Proxima: a DAG-based cooperative distributed ledger

Evaldas Drąsutis* 2025-04-15

Abstract

This paper introduces a novel architecture for a distributed ledger, commonly referred to as a blockchain, which is organized in the form of a directed acyclic graph with UTXO transactions as vertices, rather than as a chain of blocks. The consensus on the state of ledger assets is achieved through cooperative consensus: a profit-driven behavior of token holders themselves, which is viable only when they cooperate by following the biggest ledger coverage rule. The cooperative behavior is facilitated by enforcing purpose-designed UTXO transaction validity constraints.

Token holders are the only category of participants authorized to make amendments to the ledger, making participation completely permissionless - without miners, validators, committees, or stakes - and without any need of knowledge about the composition of the set of all participants in the consensus.

The setup allows to achieve high throughput and scalability together with low transaction costs, while preserving key aspects of permissionless decentralization and asynchronicity found in Bitcoin and other proof-of-work blockchains, but without unreasonable energy consumption. Sybil protection is achieved similarly to proof-of-stake blockchains, using tokens native to the ledger, yet the architecture operates in a leaderless manner without block proposers and committee selection.¹

"Large numbers of strangers can cooperate successfully by believing in common myths" 2

"Blockchains are a tool for coordinating social consensus"³

 $^{\ ^*}Contacts:\ email:\ evaldas.drasutis@mif.vu.lt,\ GitHub:\ lunfardo314,\ X/Twitter:\ @lunfardo314,\ A/Twitter:\ which is a substantial of the contact of$

¹I am grateful to Serguei Popov, Bartosz Kuśmierz and @buddhini for constructive criticism, which I believe made the whole thing better.

²Yuval Noah Harari, Sapiens: A Brief History of Humankind

³X/Twitter post by Dankrad Feist, an Ethereum researcher

Contents

1	Preface	3
2	Introduction	3
	2.1 Generic principles of the permissionless distributed ledger	3
	2.2 Proxima approach. From tangle to UTXO tangle	4
	2.3 Cooperative consensus principle	6
	2.4 The big picture	8
	2.5 Characteristics of the architecture	9
3	UTXO tangle	10
Ŭ	3.1 UTXO transaction	10
	3.2 Transaction graph. Past cone	11
	3.3 Ledger. Baseline state	11
	3.4 Definition of UTXO tangle. Multi-ledger	12
	3.5 Transaction validity constraints	12
		12
4	Nodes	14
5	Ledger time	14
6	Chains	16
7	Inflation. Incentives	16
8	Sequencing	18
	8.1 Sequencers	18
	8.2 Branches	19
	8.3 Sequencer baseline	20
	8.4 Sequencer chain building	21
	8.5 Cross-endorsement. Reverting the state	22
	8.6 Ledger coverage	22
	8.7 Sequencing strategy	24
	8.8 Non-sequencing users	26
9	Convergence	28
9	9.1 Growing the UTXO tangle	28
	9.2 Rich chain bias. Meta-stability. Random branch inflation	29
	9.3 Randomness of convergence. Heuristics	$\frac{23}{31}$
10		90
10	Security	32
	10.1 Safety	32
	10.2 Liveness	34
	10.3 Network partitioning	34
	10.4 Ultimate security. Social consensus	35
11	Spamming prevention	36
	11.1 Spamming the ledger state (state bloat)	37
	11.2 Spamming the ledger	37
	11.3 Spamming the UTXO tangle	38
G	ossarv	39

1 Preface

This whitepaper presents the Proxima design rationale at the "detailed technical vision" level. It is not intended to be an academic paper or a specification. Here, we follow a more engineering approach. To support design decisions presented in the whitepaper, we developed a testnet version of the Proxima node⁴. This whitepaper is partially based on findings while working on the node prototype and more advanced versions.

The ideas presented in the whitepaper are inspired by two main precursors: the famous *Bitcoin whitepaper* by Satoshi Nakamoto⁵ and the ideas presented in "The Tangle" whitepaper by Serguei Popov⁶. We adhere to the fundamental principles of Bitcoin design, especially the asynchronous, unbounded, and permissionless nature of the PoW consensus. The transaction DAG consensus principle, "each transaction confirms other two", is taken from The Tangle paper. We extend the original ideas of the tangle with concepts of deterministic UTXO ledger, which are naturally based on DAG. We pivot the entire reasoning around the DAG-based consensus from probabilistic to behavioral by introducing on-ledger incentives and purposefully designed ledger validity constraints, in the manner similar to Bitcoin and other blockchains. The proposed principle is called cooperative consensus.

With Proxima, we make no claims about solving all blockchain problems such as trilema or being better than any other solutions. However, we hope that it will attract interest from blockchain system developers and academia. To our best knowledge at the time of writing, cooperative consensus is the only alternative to the PoW consensus principle, which preserves the trait of permissionless decentralization, a unique selling point of crypto ledgers in general. Some aspects, convergence and security in particular, certainly require deeper mathematical modeling and analysis.

Disclaimer. Proxima is not an IOTA fork. After 2024, when IOTA pivoted and abandoned its efforts known as $coordicide^7$ and IOTA 2.08, Proxima independently continues development of the advanced DAG-based crypto ledger, started by IOTA, by approaching the problem from scratch, i.e. from the first principles of the tangle.

2 Introduction

2.1 Generic principles of the permissionless distributed ledger

The crypto ledger with the trait of permissionless decentralization can be seen as a for-profit game among an unbounded set of participants with generally unrestricted behavior. The outstanding feature is the existence of a simple rule, an optimal strategy, which leads to the game-theoretical (Nash) equilibrium in the game, i.e. the best choice for all players is to stick to it. For PoW crypto ledgers, it is the "longest chain" rule.

We aim to design a similar system, which also has an optimal strategy rule but which **does not require PoW competition**. We start from a broad perspective to derive the most generic principles of permissionless blockchain design from Bitcoin and then apply these fundamental concepts to the Proxima architecture.

A ledger update is defined as a deterministic and atomic prescription that transforms a particular ledger state S_{prev} into another ledger state, S_{next} . The term deterministic implies that the transformation always leads to S_{next} ; the process is not affected by other ledger updates that may occur before, after, or in parallel. This transformation from S_{prev} to S_{next} can also be called a state transition. An entity that produces state updates is said to be writing to the ledger. The term atomic indicates that the ledger update is applied in its entirety to the ledger state, never partially.

In Bitcoin and other blockchains, ledger updates take the form of blocks. Each block consists of an ordered set of transactions and a block header. By design, each block is deterministic and atomic.

⁴Proxima repository: https://github.com/lunfardo314/proxima

⁵Bitcoin whitepaper: https://bitcoin.org/bitcoin.pdf

 $^{^6}$ The Tangle: https://assets.ctfassets.net/r1dr6vzfxhev/2t4uxvsIqk0EUau6g2sw0g/45eae33637ca92f85dd9f4a3a218e1ec/otal_4_3.pdf

⁷The Coordicide https://files.iota.org/papers/20200120 Coordicide WP.pdf

⁸IOTA 2.0. All you need to know https://blog.iota.org/iota-2-0-all-you-need-to-know/

Ledger updates (blocks) are subject to **validity constraints** (or **ledger constraints**). Validity constraints refer to a publicly known algorithm that, when applied to the block, provides a deterministic answer: either *yes* for a valid block or *no* for an invalid one. The assumption is that the absolute majority of participants in the system consider only valid blocks and reject invalid ones immediately. The participants enjoy full freedom of what ledger updates to produce as long as they do not violate ledger constraints.

The validity constraints of a block typically involve verifying the validity of transactions within the block and checking the validity of the block header. In PoW blockchains, this includes verifying the PoW nonce, which is easy to check but difficult to produce. The criteria for transaction validity in a block are usually blockchain-specific.

A block typically includes a **reward** for the issuer in the form of native tokens on the ledger, often newly minted (causing supply inflation), or collected as fees. The rewarding rules are subject to the ledger constraints, such as the halving rules in Bitcoin.

In the blockchain, different blocks at the same height serve as competing alternatives as ledger updates, requiring each node to decide which of several conflicting blocks to apply to its local copy of the ledger state. Ledger updates are freely broadcast to all participants, via the *gossip protocol*, native to peer-to-peer systems. Each participant may choose any of them to apply to the ledger they maintain locally.

This setup leads to **competition** among block producers for their blocks to be accepted as updates to the ledger state. The **behavioral assumption** is that block producers will seek profit in the form of rewards, incentivizing them to win the competition. Given the high difficulty of PoW and the randomness of the nonce-mining process, the optimal strategy for profit-seeking block producers is to follow the longest chain. If they do not, their chances of catching up with the network diminish exponentially with each block they fall behind, decreasing their chances of receiving rewards. This is the well-known "longest chain wins" rule.

This results in a converging consensus-seeking behavior (also known as probabilistic consensus) among the permissionless, unbounded, and generally unknown set of writers to the ledger⁹.

For us, the important general observation is the following:

Observation 2.1. The "longest chain wins" consensus rule, followed by nodes, is not a primary fact or axiom, but rather derived from basic facts and assumptions as an optimal profit-seeking strategy that leads to a game-theoretical (Nash) equilibrium among participants. These base prerequisites include:

- Specific validity constraints of the ledger updates, enforced system-wide.
- The liquidity of the native token in the ledger, which incentivizes participants to seek profit.

In our opinion, the distinguishing characteristic of the **Nakamoto consensus** is its open participation and permissionless writing to the ledger, rather than a specific consensus rule, which is derived from a particular set of ledger validity constraints.

We can view the validity constraints of Bitcoin blocks, PoW nonce in particular, as purposefully designed by Satoshi Nakamoto to achieve stable profit- and consensus-seeking behavior from otherwise independent and selfish writers to the ledger, in a hostile and unreliable environment created by the shared interest in the distributed ledger. The Bitcoin protocol enables **coordination of unwritten real-world social consensus among free pseudonymous participants** through purposely designed rules of the game.

Observation 2.2. Designing a permissionless crypto ledger means designing the rules of a game: ledger validity constraints.

2.2 Proxima approach. From tangle to UTXO tangle

In Proxima, our benchmark is Bitcoin. Our goal is to design a crypto ledger "game" for a fully permission-less set of writers to the ledger, avoiding the BFT setup with committees while employing a DAG-based structure of ledger rather than blockchain.

⁹note that the probabilistic consensus, strictly speaking, is not even a consensus in a classical BFT consensus sense. The latter assumes a bounded set of writers to the ledger (the *committee*). Each consensus participant knows all other participants and is subject to a strict communication protocol, which is how opinions are shared and voted between them. Meanwhile, the Nakamoto consensus is more a "strategy" or "behavior" than a "protocol"

We aim to design a set of ledger constraints in which UTXO transactions acts as a ledger update instead of blockchain blocks. The profit-seeking behavior of independent producers of UTXO transactions, enforced by the validity constraints, should converge to a consensus on the ledger state. Similarly to the longest chain rule, the biggest ledger coverage rule emerges from the validity constraints as an optimal strategy leading to the Nash equilibrium among the participants in the consensus.

It is important to note the fundamental difference between blockchain blocks and UTXO transactions as ledger updates:

Observation 2.3. Blockchain blocks, as ledger updates, always conflict with each other, placing block producers in constant **competition**. In contrast, UTXO transactions treated as deterministic ledger updates may or may not conflict, allowing multiple UTXO transactions to update the same ledger state in parallel, creating different yet non-conflicting parallel ledger states. These states can be consolidated and treated as one, facilitating **cooperation**.

The main idea of cooperative behavior is drawn from the tangle. Let us quote the original *The Tangle* paper:

"The transactions issued by nodes constitute the site set of the tangle graph, which is the ledger for storing transactions. The edge set of the tangle is obtained in the following way: when a new transaction arrives, it must **approve two previous transactions**. These approvals are represented by directed edges [...]"

"The transactions issued by nodes constitute the site set of the tangle graph, which is the ledger for storing transactions. The edge set of the tangle is obtained in the following way: when a new transaction arrives, it must **approve two previous transactions**. These approvals are represented by directed edges [...]"

Furthermore:

"The main idea of the tangle is the following: to issue a transaction, users must work to approve other transactions. Therefore, users who issue a transaction are contributing to the network's security. It is assumed that the nodes check if the approved transactions are not conflicting. If a node finds that a transaction is in conflict with the tangle history, the node will not approve the conflicting transaction in either a direct or indirect manner"

The principle of one transaction approving two previous transactions results in a DAG-like data structure that is constructed incrementally by adding new vertices. DAG edges represent approval links. The specific number of approved transactions (two) is not essential; we generalize it to "any number from 1 to a fixed N".

We consider the principle of *one transaction approving two previous transactions* as the foundation for **cooperative behavior**, as each ledger update consolidates several non-competing ledger updates into one history, unlike in the blockchain, which chooses one of many competing paths.

It is important to note that the original concept of the tangle was not specific about the ledger model it used, nor how the ledger relates to the tangle DAG. It is also ambiguous about which entities can add new transactions (vertices) to the tangle. In this context, it mentions users (token holders) and nodes, but these are different categories of entities, with only token holders possessing private keys required to sign a transaction.

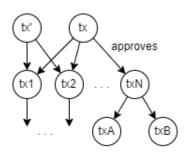


Figure 1: Tangle principle

We aim to fill these gaps by extending the generic tangle to the UTXO tangle. The well-known UTXO ledgers (Bitcoin, Cardano) already form a DAG, with vertices as transactions and edges representing consumed outputs of other transactions. We expand this model by allowing optional endorsement links to be added to the UTXO transaction. These endorsement links resemble both the original tangle vertex approval links and the references of the blockchain block to the predecessor blocks. Endorsement link indicate a declared and enforced consistency of the ledger update with the referenced ledger updates.

These transactions form a DAG with two types of edges: (a) **consuming** the output of other transactions, and (b) **endorsing** other transactions. This data structure is known as the UTXO tangle.

Endorsements are an atomic part of transaction, signed by the private key of the same entity that

moves tokens. Their position in the DAG is fixed by the token holder; the transaction cannot be "reattached" by anyone else.

Here is our interpretation of the UTXO tangle (see figure 2):

- (a) Each vertex of the UTXO tangle represents a UTXO transaction that **consumes** outputs from other vertices/transactions and may optionally **endorse** a chosen set of other vertices.
- (b) Each vertex represents a separate ledger state resulting from the mutation of the consolidated state. The consolidated state is consistent among all inputs of the transaction, including endorsed ledger states
- (c) The UTXO tangle represents multiple ledger states. Any two ledger states (vertices) in the UTXO tangle may or may not be a conflict. The past cone of each vertex is always conflict-free. It represents the history of ledger updates that leads to the ledger state defined in a vertex.
- (d) By adding a vertex to the UTXO tangle, another version of ledger is created, a new "fork" of the state. Thus, the growth of the UTXO tangle involves the creation of forks and the consolidation of them.

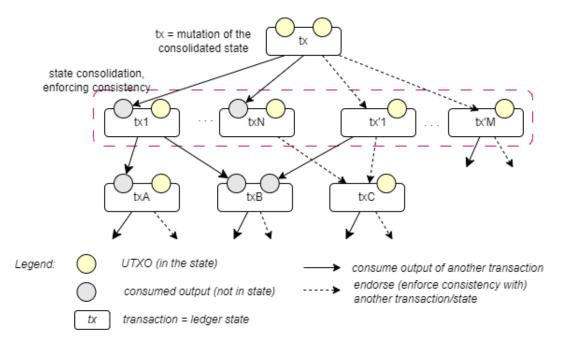


Figure 2: UTXO tangle

In the UTXO tangle, we are specific about who can create a new vertex and add it to the tangle: the token holder and no one else. The token holders are the sole writers to the ledger. Thus, each vertex of the UTXO tangle bears the identity of the issuer in the form of a signature on the vertex data.

2.3 Cooperative consensus principle

The main principle of cooperative consensus is the biggest ledger coverage rule. The token holders are constantly maximizing the amount of capital involved in their transactions. This is analogous to the longest chain rule, when PoW miner constantly maximizes the height of the block it produces.

We introduce a special metric of the transaction (a vertex) on the UTXO tangle called ledger coverage (or just coverage).

Definition 2.1 (Ledger coverage). The ledger coverage is calculated deterministically based on the past cone of the transaction, defined as the sum of the amounts of outputs that are consumed directly or indirectly by the past cone of the transaction within the specified baseline state.

Ledger constraints guarantee that the baseline state is always deterministically defined in the context of the transaction for which ledger coverage is calculated; i.e., in the valid UTXO tangle, each transaction has its baseline state.

The *ledger coverage* reflects the amount of funds "moved" by the past cone of the transaction in the baseline state. See the precise definitions in Sections 3, 8.2 and Figure 3.

Upon seeking the cooperative consensus:

- (a) Token holders, the sole entities participating in the protocol, exchange transactions. Each token holder builds their own UTXO tangle based on the received transactions. Transactions are not guaranteed to be received by a participant in the order of their creation and may be subject to arbitrary communication latency.
- (b) UTXO tangle can contain conflicts: conflicting transactions and conflicting ledger states. Token holders share a common interest in reaching a consensus on the state of inclusion of transactions. In case of conflicts, different token holders ultimately prefer one conflicting transaction over others in the same way. This leads to consensus.
- (c) The transaction may include a reward as new tokens (the supply inflation) or other tokenized form of interest. The liquidity of the native token in the ledger drives the process toward profit-seeking behavior: token holders have economic interest in their transaction being included in the final ledger state, i.e., preventing their transaction from becoming orphaned.
- (d) The token holders want their transaction to cover as much funds moved in the past cone as possible, according to the biggest ledger coverage rule. The amount of capital involved in the ledger update indicates the vested interest the cooperating token holders have in that ledger update to become part of the final one.
- (e) By trying to maximize ledger coverage of the new transaction, the token holder aims to make the transaction more attractive to other token holders to consolidate their transactions with the one produced.
- (f) The token holder has a random and asynchronously changing set of possible choices for consumption and endorsement targets, as new transactions from other token holders arrive unpredictably. The token holder must select a non-conflicting subset of all possible inputs to produce a transaction.
- (g) The token holder aims to create the best possible outcome for the new transaction. In this way the choice of consolidation targets becomes a dynamic **optimization problem**, constantly aiming to find a non-conflicting set of inputs that maximizes an objective function, i.e. finding inputs with the largest possible ledger coverage.

Even without considering the continually changing set of possible choices, the optimization may be a resource consuming problem. The UTXO tangle graph is built in real-time, it has unbounded depth, and potentially contains many conflicting vertices. Each new transaction must contain conflict-free past cone. To adhere to real-time constraints, even with relatively low transactions per second (TPS), practical application requires heuristics. Moreover, the token holder has only a limited time to construct the new transaction; falling behind the natural growth of the UTXO tangle increases the risk of the transaction being left outside the consolidated ledger and becoming orphaned.

The ledger coverage metric also represents a heuristic of how close the transaction is to the desired ledger state of the global consensus. We use this metric as the objective function of the optimization problem the token holder will normally be solving within a fixed time interval called a slot. The maximum value of the ledger coverage has an upper bound, a constant (we skip details here). Intuitively, several non-conflicting ledger states with maximal ledger coverage (i.e., with all baseline outputs consumed) will be identical. Therefore, the growth of the ledger coverage suggests the convergence of multiple ledger states to a consensus ledger state. See below fig. 3 and section 9.Convergence.

Conclusion 2.1. The token holder aims to issue its new transaction with as large ledger coverage as possible within time constraints. This is known as the biggest ledger coverage rule.

The Nash equilibrium among token holders emerges from the fact that deviating from this strategy increases the chances that the transaction becomes less attractive to other token holders and therefore will less likely be included in the past cones of upcoming transactions which, in turn, will increase the chances of the transaction becoming orphaned.

There is a guarantee that, within the boundaries of one slot and until maximal coverage is reached, a non-empty set of token holders can keep advancing with increasing ledger coverage by bringing their tokens to the UTXO tangle with new transactions. This process will continue as long as these token holders are incentivized to create new transactions.

The process is **cooperative** because only the token holder who controls the tokens can bring the corresponding ledger coverage to the UTXO tangle. Thus, each token holder can only ensure growing coverage for their transaction by consolidating the states of other token holders, i.e. by cooperating with them.

The cooperative consensus is a Nakamoto consensus by our definition, because it occurs among an unbounded and permissionless set of profit-seeking writers to the ledger. These entities make decisions without relying on global consensus on stakes/weight distribution of voting entities, a committee of voters/quorum, stakes, a coordina-

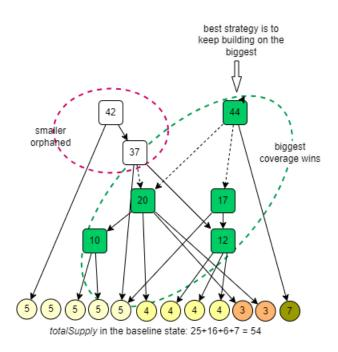


Figure 3: Ledger coverage explained

tor, or similar mechanisms. They adhere to the biggest ledger coverage rule as their optimal strategy, which is computed from their local copy of the UTXO tangle.

2.4 The big picture

The principle of cooperative consensus along with the biggest ledger coverage rule, must be enriched with many details and constraints to be applicable in an ever growing UTXO tangle. Admittedly, the design becomes significantly more complex when compared with the genius simplicity of the Bitcoin design. This is the price we must pay when we include DAG instead of blockchain in the equation. In this section, we skip many details and present a broad overview of the protocol.

In our design, all token holders are allowed to build special structures, called chains (of transactions) in the ledger. During the construction of a chain, the token holder generates inflation proportional to the amount of tokens held on chained output. This is the fundamental incentive for capital holders to actively build chains instead of being passive.

A special permissionless class of active token holders, known as sequencers, plays a distinct role in the system. Each sequencer builds a chain of special transactions called sequencer transactions, each transaction consolidating as much ledger coverage as possible. During slot, all sequencers work together to cover baseline state of the previous slot as best they can, given the time, performance, and communication delay constraints. A sequencer's success depends on its performance characteristics: its connectivity to other sequencers and the amount of on-ledger capital it can bring and offer as ledger coverage to other sequencers.

Non-sequencer token holders have their own strategies. They can tag-along their transactions with the sequencer chains of their choice, offering a small or even zero fee (a "bribe") to incentivize the sequencer to consume the tag-along output. The incentivized sequencer will "pull" the transactions to the future ledger state.

The inflation mechanism and the principle of tag-along make sequencing a profit-seeking activity.

Large token holders can also make their tokens to participate in chain building by sequencers through delegation thus receiving inflation rewards in return. "Lazy whales" ("hodlers"), who do not delegate

their holdings to some sequencer, face the opportunity cost of not earning inflation.

At the slot boundary, sequencers are given an opportunity to produce a special kind of sequencer transaction called a branch transaction or branch to enter the next slot and win the random branch inflation bonus (see section 9.2). Each branch transaction must select one branch transaction from the previous slot and consume its special output, known as the stem output. As a result, all branches on the same edge of the slot become conflicts and only one can be included in the ledger state. These constraints aim to guide the UTXO tangle towards a tree-like structure of branches and, ultimately, to a single path of branches, with the side branches quickly becoming orphaned.

At the slot boundary, sequencers compete rather than cooperate. However, in order to be competitive on the boundary of the slot, all of them must cooperate during the slot.

The ledger states corresponding to the branches are committed to the databases maintained by the nodes connected to the network of peers.

2.5 Characteristics of the architecture

To conclude the Introduction, we will highlight general characteristics of the proposed architecture.

Permissionless decentralization. Fully permissionless consensus and writing to the ledger. Token holders can issue ledger updates without requiring any permitting procedures or voting.

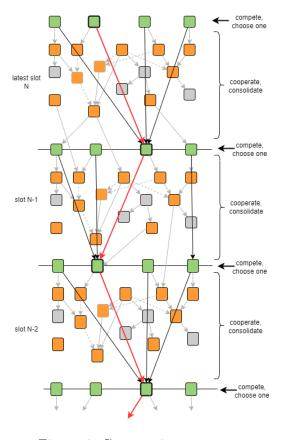


Figure 4: Cooperative consensus

Token holders is the only category of partici-

pants in the consensus. The architecture does not need special type of participants, like miners or validators, responsible for consensus. Raw transactions are the only type of message exchanged between consensus participants. The network of nodes plays the role of the technical infrastructure for the interaction of token holders.

The **cooperative consensus** is based on the assumption of liquidity of the token and on the profitseeking behavior of token holders.

Leaderless determinism. The system operates without a consensus leader or block proposers. From the point of view of the token holders, transactions are deterministic: the end state of the user assets is fully determined by the transaction.

Partial asynchrony. The architecture relies on weak assumptions about time:

- The presence of a global time reference is assumed. Node operators and token holders are incentivized to maintain approximate synchronization of local clocks with the global reference; greater accuracy is preferable but not strictly required;
- prevention of certain attacks (solidification) requires assumptions about time bounds of transaction arrival.

There are **no global registries** in the system, such as the list of participants, their stakes or rights. From the point of view of token holder, there is no global account in the ledger, but instead a non-deterministic set of controlled assets - UTXOs.

Simple, **1-tier trust assumptions**. Only vested token holders are involved in the process, as opposed to the multiple layers of trust required in other blockchain systems such as PoW (which includes users and miners) and PoS (which includes at least users, block proposers, validators, committee selection mechanism, committee).

Parallelism at the consensus level: assets converge to their final state independently. Massive parallelism at the node level. All transactions are validated in parallel at each node.

3 UTXO tangle

This section presents a more rigorous definition of UTXO tangle and its constituent elements.

3.1 UTXO transaction

The Proxima model of UTXO ledger is fundamentally similar to the well-known UTXO models of Bitcoin, Cardano (EUTXO)¹⁰, and others. However, it extends existing UTXO models with endorsements as a novel feature of the UTXO transaction, without altering the core principles.

The main concept of the UTXO ledger model is output or UTXO. The set of all outputs (UTXOs) constitutes ledger state. Each output O is uniquely identified in the ledger state by its **output ID** and has two mandatory properties: **amount** and **lock**. The *amount*, denoted as amount(O), represents the quantity of fungible tokens, native to the ledger, locked in the output O. The lock specifies the conditions necessary to unlock the output, allowing it to be spent or consumed. The most common lock is target address (hash of public keys corresponding to secret private keys)¹¹.

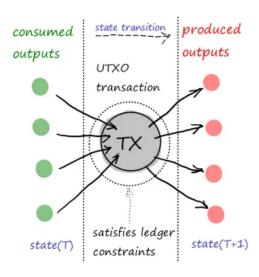


Figure 5: Classical UTXO transaction

Each transaction T is composed of:

- 1. An ordered set of outputs created by the transaction: $out(T) = (O_0^T, \dots, O_{n-1}^T)$, referred to as **produced outputs** of the transaction T. The producing transaction ID and output index constitute the *output* ID, which is unique in ledger state;
- 2. An ordered set of outputs spent by the transaction, termed **consumed outputs**: $in(T) = (O_{i_a}^{Ta}, \dots, O_{i_z}^{Tz})$. The IDs of these consumed outputs are also known as *inputs* of the transaction T. The notation $T' \leftarrow T$ denotes that the transaction T consumes some output of T'. In this case, we also say that T' is parent of T, and T is *child* or *descendant* of T';
- 3. Optionally, up to N endorsements of other transactions: $endorse(T) = (T_0, \ldots, T_k), k < N$. The notation $T' \Leftarrow T$ denotes that transaction T endorses transaction T'. Here, N is the global constant;
- 4. A timestamp, representing the ledger time of the transaction denoted as timestamp(T). This will be discussed in section 4. Nodes.
- 5. contains **input unlock data** denoted as unlock(T);
- 6. contains cryptographic **signature** (including public key) of all the data above. Ensures that all the above data are approved by the token holder. It is denoted as senderID(T);
- 7. Optionally, other auxiliary data.

Therefore, a transaction T is a tuple:

$$(in(T), out(T), endorse(T), timestamp(T), unlock(T), senderID(T))$$

The transaction ID, denoted as id(T), is a deterministic function of all the transaction data listed above. Usually, it includes the value of a one-way hash function. id(T) uniquely identifies the transaction T on the UTXO tangle.

A transaction is considered valid if it is syntactically correct and satisfies all validity constraints imposed on the consumed and produced outputs, timestamp, endorsements and on the transaction's past cone.

¹⁰The Extended UTXO Model: https://omelkonian.github.io/data/publications/eutxo.pdf

¹¹Other examples of locks in the Proxima ledger include chain locks, stem locks, delegation locks, tag-along locks, and more.

3.2 Transaction graph. Past cone

Consider a set of transactions $L = \{T_0, \ldots, T_n\}$. Let L be a vertex set of a graph. Let's also assume the edge set of the graph consists of all pairs of transactions from L, that are connected either by a consumption relation \leftarrow or endorsement relation \Leftarrow :

$$edges(L) = \{(T_a, T_b) | | T_a \leftarrow T_b \lor T_a \Leftarrow T_b \}$$

This naturally forms a directed graph in the set of transactions L.

For simplicity sake and when context allows, we will use L (or other vertex sets) for both the vertex set and for the graph (L, edges(L)) itself interchangeably ¹².

We assume that the directed graph L is also connected and acyclic, i.e. it is a transaction DAG. Then past cone of the transaction $T \in L$ we define as a subset $past(T) \subset L$, where each transaction $T' \in past(T)$ is reachable through the relations \leftarrow and \Leftarrow between the vertices.

We say that two distinct transactions $T_a, T_b \in L$ constitute double-spend or conflict, if there's an output, that is consumed by both T_a and T_b , i.e., if their consumed outputs intersect:

$$in(T_a) \cap in(T_b) \neq \emptyset$$

A set of transactions L is *consistent*, if it does not contain a double-spending pair of transactions. Similarly:

- 1. Any two transactions $T_a, T_b \in L$ constitute conflict, if union of their past cones contains a double-spend.
- 2. A set of transactions $\{T_a, T_b, \dots\} \subset L$ is **consistent**, if union of their past cones does not contain a conflicting pair of transactions.
- 3. A transaction $T \in L$ has valid past cone, if past(T) is consistent.

3.3 Ledger. Baseline state

Any consistent set of transactions $L = \{T_1, \ldots, T_n\}$ is called a ledger. Each ledger L has a corresponding set of outputs (UTXOs) denoted $S_L = \{O_1, \ldots, O_m\}$, known as ledger state.

Usually, each output in the ledger state is associated with the transaction that produced it. As an exception, we identify a set of outputs in L, called baseline state, which does not have corresponding producing transactions in the ledger. This set of outputs is denoted as G or G_L . A valid ledger can be constructed incrementally from a baseline state G by adding transactions.

Any consistent ledger state may serve as a baseline for developing a ledger on top of it. We can define a valid ledger recursively:

- The empty set of transactions is a valid ledger with a corresponding ledger state equal to the baseline state G: $S_{\emptyset} = G$.
- Suppose L is a valid ledger with the ledger state S_L . We can append a new transaction T to the ledger if:
 - All consumed inputs exist in the ledger state, i.e. $in(T) \subset S_L$
 - All endorsed transaction are on the ledger, i.e. $endorse(T) \subset L$
 - The transaction T is valid
 - The resulting set of transactions $L \cup \{T\}$ is consistent (meaning that the consolidated past cone is free of conflicts/double spends)

In this case, transaction T is said to be **applicable** to the ledger state S_L .

 $^{^{12}}$ in this paper we will relax requirements for strict mathematical notations whenever meaning can be derived from the context. In particular, each transaction T is a data structure, and the edges of the graph are one-way hash functions of transactions. So, we can often skip referencing particular sets of transactions because each constituent element of the transaction graph corresponds to an element in the global set of all possible values of the hash function and collisions are practically impossible

• The new ledger $L' = L \cup \{T\}$ is a valid ledger by definition. The corresponding ledger state $S_{L'}$ of the updated ledger L' is constructed by removing consumed outputs from S_L and adding all produced outputs to it: $S_{L'} = S_L \setminus in(T) \cup out(T)$

The valid ledger L and its state S_L is the one which can incrementally be constructed from the baseline ledger state G by adding valid transactions, that are consistent with the existing ones. This construction ensures that the ledger L is always connected and acyclic, i.e. a transaction DAG. Note that each valid ledger is free of double consumption of outputs. i.e. it is consistent.

By definition, the genesis outputs contain all tokens initially defined in the ledger, and the sum of the amounts equals the total initial supply of tokens¹³:

$$totalSupply = \sum_{O \in G} amount(O)$$

We can also look at the transaction from the **ledger state update** perspective. Let us say transaction T is *applicable* to the ledger state S. We can see T as the following atomic transformation of the ledger state S to the ledger state S':

- deleting consumed outputs in(T) from the ledger state
- adding produced outputs out(T) to the ledger state

In this way, transaction T will transform state S to S'. We can denote the resultant ledger state $S' = S^T$.

Observation 3.1. Two transactions T and T' with consumed sets that do not intersect $(in(T) \cap in(T') = \emptyset)$ in the ledger state S will be **independent and parallel**. The resulting ledger states S^T and $S^{T'}$ will be non-conflicting and can naturally be consolidated into one ledger state $S^{T,T'}$. This trait of the UTXO ledger is crucial for **parallelism of transaction validation and consensus**.

Observation 3.2. The incremental construction of UTXO ledger form its genesis ledger state is deterministic: final result does not depend on the exact order in which transactions are added to it, akin to a jigsaw puzzle.

3.4 Definition of UTXO tangle. Multi-ledger

Definition 3.1 (UTXO tangle). Let $U = \{T_1, \ldots, T_N\}$ be a finite set of transactions represented as vertices, where past cone of each transaction $T \in U$ traces back to a common genesis G. Although the set of transactions U itself may or may not be consistent, by definition we assume that the past cone of each individual transaction $T \in U$ constitutes a consistent ledger L_T . The UTXO tangle is formally defined as the transaction DAG naturally induced by the set U.

So, each vertex of the UTXO tangle represents a consistent ledger; however, UTXO tangle may contain conflicts in the consolidated past cone. In such cases, the corresponding consolidated past cones would be conflicting, and resulting ledger states will not be represented as transactions.

Thus, a UTXO tangle is a data structure that may contain multiple versions of ledgers, both conflicting and non-conflicting. This trait is known as **multi-ledger**.

3.5 Transaction validity constraints

Each transaction is subject to enforced validity rules that we denote as a value of the predicate valid(T). By definition, the validity of the transaction is equivalent to the consistency of the ledger L_T and the corresponding ledger state S_{L_T} .

So, in our definition, we include the validity of past cone in the validity of the vertex, the transaction. Therefore, the predicate valid(T) is a function of T itself and its past cone, the history of the ledger state.

Transactions always have a consistent past; otherwise, they are not transactions and cannot be added to the UTXO tangle.

¹³ strictly speaking, total supply is a function of time due to the inflation rules. This fact is not essential in the context, so we assume it is constant

3.5.1 Validity of the past cone

Validity of a transaction (a vertex) in the UTXO tangle includes requirement that its past cone is both (a) conflict-free (refer to 3.2.Transaction graph. Past cone) and (b) forms a *connected graph* (also known as being *solid*). This in particular means that each transaction is connected with the genesis by the path of consumption or endorsements relations.

3.5.2 Transaction level validity constraints

By transaction level constraints, we mean the constraints that do not depend on the entire past cone but cannot be attributed solely to individual outputs. These constraints include at least:

- Checking syntactical transaction composition.
- Enforcing token balance between inputs and outputs, including inflation constraints.
- Verification of the validity of timestamp: The timestamps of the inputs must be strictly before the transaction timestamp by a global constant called the **transaction pace**.
- Validity of the signature.
- Validity of all consumed and produced outputs. See 3.5.3

3.5.3 Validity of outputs

The absolute majority of transaction validity checks are expressed through the use of validation scripts, immutably attached to outputs in ledger state.

By definition, each output O is composed of scripts called validity constraints¹⁴: each output is vector of scripts $O = (c_1, \ldots c_n)$. Each script c_i , when evaluated, results in true, if the constraint is satisfied in the given evaluation context, or false if it is not satisfied (violated)¹⁵.

The output O is considered valid in the validation context, if all of its validation scripts $\{c_i\}$ render true when run in that context.

Each output and each of its validation scripts can be evaluated in two different contexts: as produced output and as consumed output.

- When evaluated as a produced output, the script c_i of output O is run in the context of the producing transaction $T_{prod}: O \in out(T_{prod})$. In other words, the script is provided with the data of the producing transaction T_{prod} as parameter, along with the output itself.
- When evaluated as a *consumed output*, the script c_i of output O is run in the context of the consuming transaction $T_{cons}: O \in in(T_{cons})$. This means that along with the output itself, the script is provided with the data of the consuming transaction T_{cons} as parameter.

A consumed output can be validated without requiring the corresponding transaction that produced it. This means that the inputs of the transaction can be validated independently of the past cone.

Validation scripts of the consumed outputs typically involve checking their output unlock data, which must be provided by the consuming transaction. For example, it may include verification if the address data in the lock constraint match the signature senderID(T) in the consuming transaction T.

The ledger definition contains a static library of standard scripts that are included in the ledger genesis. For example, the standard *chain constraint* is a library script, *addressED25519* lock script is a standard script, and there are many others. ¹⁶.

¹⁴we use term *constraint* to emphasize the fact that UTXO transactions, being deterministic, are never "executed", but are "validated" instead. It is different from non-deterministic model of transactions, such as Ethereum, which are "executed".

¹⁵The validation script In Proxima is computationally equivalent to Bitcoin Script or similar engine. It is intentionally non-Turing complete. We will not delve into this deeply and broad topic here

 $^{^{16}}$ Note, that each script is taking its parameter data from the context only. For example, running the script addressED25519(0x97459a12301950535caa5115af5edbc04ead272c25880c967ee522dc11bc8193) in the consumed output means checking if the output which is locked in this particular target address is unlocked in the context of the consuming transaction

The scripting capabilities and the ability to compose different scripts as "Lego blocks" in the outputs make Proxima UTXO ledger a programmable UTXO ledger¹⁷.

4 Nodes

We envision a system in which the only participating entities are token holders. Token holders produce transactions, exchange them with each other, build their local UTXO tangles and maintain consensus on the ledger state. In the Proxima narrative, the distributed ledger is maintained by token holders rather than nodes.

Of course, token holders (humans or organizations) require infrastructure support, and here comes **nodes** connected to the network. The nodes are not independent entities; they do not produce transactions, express opinions about transactions, or maintain consensus on the ledger state.

The primary function of the network of nodes is to provide a distributed infrastructure for token holders, who are responsible for achieving consensus on the ledger. The Proxima nodes do not serve the roles of a *miners* (as in PoW systems) or a *validator* (as in PoS systems).

The main functions of a Proxima node are as follows:

- Maintain Connections with Peers: nodes establish and maintain connections with other nodes in the network.
- Gossip: nodes broadcast (relay) newly received transactions to their peers on the network.
- Synchronize and maintain local UTXO tangle: nodes synchronize with the network to maintain a valid copy of the UTXO tangle locally. They solidify and verify the validity of each transaction before adding it to their local copy.
- Commit ledger states of each branch transaction (see Section 8.2) to the local database. This function may include database cleanup and state pruning.
- Provide read access to UTXO tangle, to ledger states of each branch for token holders (including sequencers) and other users.
- Provide stored raw transactions to other nodes on request.
- Synchronize local clocks: The nodes synchronize their local clocks with the global time reference and the ledger time to ensure approximate synchronicity of local clocks across the network.
- Protect against spamming attacks: nodes are responsible for protecting themselves and their peers from potential spamming attacks to maintain network integrity (see Spamming prevention).

The nodes communicate by exchanging raw transaction data: the main type of messages shared between nodes.

Token holders access the network by examining their local copy of the UTXO tangle, either from their own nodes or through public services. Token holders review their local UTXO tangle to make decisions about producing and sending transactions to the network. The nodes themselves do not have any intention or ability to issue transactions.

5 Ledger time

We assume the existence of a global world clock that serves as the time reference shared by all nodes in the network. This assumption is practical as long as the network remains on the planet Earth. We cannot guarantee perfect synchronization of local clocks across all nodes, but nodes are expected to keep their clocks reasonably close to the global reference time.

¹⁷In Proxima we use simple yet expressive functional language *EasyFL*: https://gitub.com/lunfardo314/easyfl for output constraint scripting. Almost all transaction validity constraints, needed for the Proxima consensus on the UTXO tangle, are expressed as *EasyFL* formulas

Node operators (token holders or those who profit from running public nodes) are incentivized to keep their nodes' clocks synchronized with the global clock as closely as possible. Significant deviations between the local clock and the global clock will lead to a higher risk of transactions being orphaned, therefore, token holders are incentivized to keep (or choose) nodes synchronized with the global clock. We will elaborate on this in the discussion on Sequencing.

The deviation of local clocks from the global one is expected to be symmetrically distributed around zero with small variance. The network can tolerate significant differences between local clocks of part of nodes, as long as the clocks of the largest token holders' nodes are roughly in sync.

The ledger uses a **logical clock** called ledger time, expressed in ticks. Each transaction T includes a timestamp(T), which is the number of ticks since genesis. Slot is equal to 128 ticks.

The relationship between the ledger time scale and the real time scale is established by two static ledger parameters:

- 1. **genesis time**, an absolute moment of the global clock¹⁸
- 2. tick duration on real time scale¹⁹

The correspondence between ledger time and real time is given by the formula:

$$realTime(T) = genesisTime + timestamp(T) \cdot tickDuration$$

Slot of the transaction:

$$slot(T) = |timestamp(T)/128|$$

Ticks in the transaction:

$$ticks(T) = timestamp(T) \mod 128$$

The timestamp of the transaction is subject to validity constraints at the transaction level. The timestamps of inputs and endorsed transactions must be strictly before the transaction timestamp²⁰ by at least a specified number of ticks, known as transaction pace constant.

The node's responsibility is to synchronize the ledger time of incoming transactions with its local clock. This is achieved by **delaying** the processing

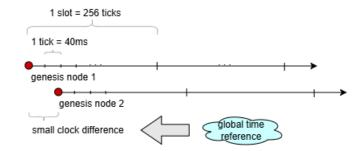


Figure 6: Local clocks and ledger time

of the transaction with a timestamp that translates to a value that precedes the node's current local clock time. The transaction is delayed until the local clock reaches the timestamp, ensuring that the node remains synchronized with the ledger time.

If a node with a local clock running ahead of schedule sends a transaction to a peer node with a local clock running behind, the receiving node will perceive the transaction as arriving from the future. Consequently, the transaction will be held in a "cool-down room" until it reaches its scheduled time according to the receiving node's local clock. This behavior is expected of the majority of nodes, ensuring an approximate synchronicity of local clocks with the ledger time throughout the network.

This behavioral assumption is considered realistic because producing a transaction either ahead of or behind the network's average can increase the chances that the transaction will be orphaned. It incentivizes token holders to keep their transactions in line with the network's time standards, ensuring better compatibility and synchronization across the network.

There is no strict need for the lower bound for ledger time of incoming transactions, except in the situation of preventing certain types of spamming attacks²¹.

¹⁸usually expressed as the so-called Unix time

¹⁹In the testnet version, tick duration is set to 80 milliseconds, making the slot duration 10.24 seconds

²⁰This implies that sorting transactions by timestamp results in a topological sorting of the DAG

²¹It may be practical to introduce a certain past time horizon for transactions too far back on the ledger time axis to be rejected by the node. In case of different reactions of nodes on the transaction due to difference of local clocks, the transaction can be requested if needed during solidification of the past cone

6 Chains

Chains play a crucial role in the Proxima ledger and consensus. It is also a base for the incentives mechanism.

Definition 6.1 (Chained output). The chained output is any output (UTXO) that has attached a standard validation script called chain constraint to it. Each chain constraint is tagged with a unique **chain ID**. The script with specific chain ID in the output O enforces the following validity constraint: output can be consumed in a transaction T only if one of the following conditions is met:

- (a) The transaction produces exactly one chained output, known as a successor, with the same chain ID. In this case, the consumed output is referred to as a predecessor.
- (b) The chain is explicitly terminated, in which case the transaction does not produce any **successor** output.

Definition 6.2 (Chain). The chain with a particular chain ID is a sequence of transactions on the UTXO tangle, where each next transaction in it produces the successor of some chained (produced) output in the previous one.

A transaction may belong to several chains. Chain has unlimited-length²²;

Outputs in the UTXO ledger are single-time transient assets that "live" until they are consumed by a transaction. The *chain* transforms a sequence of outputs into a permanent, non-fungible asset with potentially unlimited lifetime. This provides an important mechanism for continuity and permanence in the ledger. Thus, the chain constraint en-

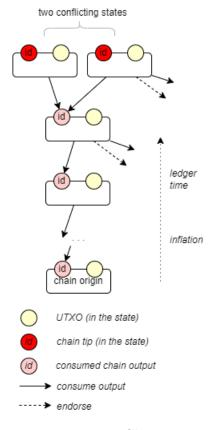


Figure 7: Chain

forces a chain of outputs on the UTXO tangle, identified by the chain ID as a unique and persistent identifier for the chain's lifetime.

The corresponding chain-constrained output, the tip of the chain, is immediately retrievable in the ledger state by the *chainID*. This makes each chain a *non-fungible asset*, which can be utilized for various purposes, such as implementing NFT-s. In Proxima, chains are primarily used to implement sequencer milestones and branch transactions (as discussed later).

Note that if two different transactions attempt to *extend* the same chained output to their respective successors, this will result in double-spend. In other words, these transactions will represent two conflicting ledger states, creating a fork in the ledger. Within one consistent ledger, chain forks are not possible.

7 Inflation. Incentives

Inflation is increasing the total supply of tokens in the ledger. In Proxima, inflation serves as the basis for an incentive mechanism and is closely related to the concept of chains. This design aims to reward participants in the network for maintaining the ledger's integrity and promoting healthy economic dynamics within the ecosystem. Proxima enables the controlled generation of new tokens over time, offering a clear and predictable structure for incentives.

Let us assume that the predecessor (chained) output O has timestamp t, and its successor output O' has timestamp $t + \Delta t$. It is obviously true that $O \leftarrow O'$.

²²The concept, known as the **chain** on the UTXO ledger, was first introduced in the IOTA's Stardust ledger specification as **Alias output**

The creation tokens "out of thin air" is given by the formula:

$$amount(O') = amount(O) + inflation(O')$$

As a general principle, we want inflation to be proportional to time and capital:

$$inflation(O') = R \times amount(O) \times \Delta t$$

where R is an inflation rate.

For practical reasons, we modify the pure linear formula above with the goal of incentivizing the desired behavior of token holders.

Let us define distance in full slots between O and O':

$$d(O, O') = \begin{cases} slot(t + \Delta t) - slot(t) & \text{if } ticks(t) \neq 0 \text{ (a branch)} \\ slot(t + \Delta t) - slot(t) + 1 & \text{if } ticks(t) = 0 \text{ (not branch)} \end{cases}$$

Then inflation is calculated according to the following rules:

Definition 7.1 (Inflation on the chained output).

$$inflation(O') = \begin{cases} BB & \text{if O' is a branch} \\ d(O, O') \times amount(O) \times R_t & \text{if } d(O, O') \leq W \text{ and O' is not a branch} \\ W \times amount(O) \times R_t & \text{if } d(O, O') > W \text{ and O' is not a branch} \end{cases}$$

Here:

- W is a ledger constant called linear inflation $slots^{23}$.
- R_t is an **inflation rate**, adjusted for the ledger time t.²⁴
- BB is branch inflation bonus. It is a **randomized value** calculated for each branch transactions. (see details in Section 9.2.Rich chain bias. Meta-stability. Random branch inflation).

The enforced inflation value gives linear growth of the inflated tokens on the chain as long as the token holder issues at least one chained output per W slots. If the gap between the chained outputs is longer than W, inflation stops growing and return-on-capital starts diminishing. Likewise, branch inflation bonus encourages token holders to issue sequencer transactions.

It is enforced that inflation on the chained output does not exceed the maximal calculated amount.

The balance validity check of input-output amounts for a transaction T ensures that the sum of the output amounts produced does not exceed the sum of the input amounts plus the total inflation of all produced chained outputs. This check is essential to maintain the integrity of the ledger and to enforce the inflation limits set by the chain constraints. Given a transaction T, the validity check can be expressed as follows:

$$\sum_{o \in in(T)} amount(o) \leq \sum_{o \in out(T)} amount(o) \leq \sum_{o \in in(T)} amount(o) + \sum_{o \in out(T)} inflation(o)$$

This inflation mechanism creates incentives for token holders to participate in constant chain creation and maintenance, as they can potentially gain additional tokens over time as long as they issue at least one chain-constrained output per *linear inflation slots* W.

Total inflation in the Proxima ledger is directly related to the activity of token holders, incentivizing participation and engagement in the network. This incentives mechanism functions through three main channels:

(a) token holders can choose to run a sequencer. By doing so, they build the sequencer chains with inflation and potentially benefit from transaction fees.

²³in the testnet *linear inflation slots* is 3 slots (≈ 30 seconds)

 $^{^{24}}$ In the testnet, the inflation rate corresponds to flat inflation (tail inflation): annual 10% on the total supply the first year and the diminishing

- (b) token holders earn inflation rewards through the delegation mechanism. The delegation effectively is lending tokens to support the sequencer's operations, while expecting a share of the generated inflation.
- (c) token holders can tag-along their transactions in a sequencer chain, aligning their activities with the sequencer's operations. This allows them to benefit from the sequencer's efficiency and potential inflation.

Inflation is proportional to the total amount of capital that is moving around in the ledger. This model mirrors traditional financial concepts such as *return on capital* and *time-is-money*, where more active and engaged token holders are rewarded. Conversely, passive holders or "lazy whales" who do not actively participate in the network's operations do not receive inflation rewards. This creates an equitable system that encourages active participation in the security of the network.

8 Sequencing

The Proxima ledger is entirely dependent on the activity and behavior of its token holders, making it a very democratic system.

It is up to token holders to choose what to do or not in the ledger, as long as their activity complies with the ledger constraints. We design Proxima as a pro-active profit-seeking game between token holders, where imposed rules (constraints) of the game lead them to cooperative and consensus-seeking behavior.

With designed ledger constraints, we want to encourage certain types of game strategies among token holders. Being a sequencer is the main strategy to follow for large token holders, while contributing to the security of the ledger.

Sequencing means building chains of sequencer milestones according to the biggest ledger coverage rule. It plays a role similar to the block production performed by miners and validators in other distributed ledger systems²⁵.

8.1 Sequencers

There is substantial evidence that distributed ledgers tend to converge towards a high concentration of capital no matter what, where a small number of entities control the vast majority of assets on the ledger²⁶. Prominent examples include major exchanges and token custodians which are entrusted to manage large amounts of on-chain assets. This appears to be a fundamental and unavoidable trend.

With Proxima, instead of worrying about "fairness" of the capital distribution or attempting to create a more equitable world, the design embraces practicalities. It assumes that a significant concentration of tokens in the hands of a few is normal and follows the power law, exhibited by many biological and social systems. Consequently, major token holders (often "wales" but primarily large exchanges and other custodians) will eventually command a substantial share of the capital, which entails a substantial amount of *skin-in-the-game*, *commitment*, and *trust* in the distributed ledger (more about this in 10.4.Ultimate security. Social consensus).

Proxima intentionally distinguishes a particular class of token holders known as sequencers, who are capable and willing to take on a significant portion of the shared ledger's responsibility in exchange for certain privileges compared to non-sequencers. A sequencer can be any entity that controls more than a minimum amount of capital. This minimum amount required for sequencing is defined as a constant in the genesis of the ledger²⁷

Definition 8.1 (Sequencer milestone). A sequencer milestone is a chained output with special sequencer constraint validation script attached to it.

²⁵Sequencing has strong similarity with the sequencing for L2 chains/rollups, hence the name. The Proxima sequencer, as an option, can be a *centralized or distributed sequencer* in the sense of L2 chains, so the name is not misleading

 $^{^{26} \}rm see$ for example How centralized is decentralized? Comparison of wealth distribution in coins and tokens: https://arxiv.org/abs/2207.01340

 $^{^{27}}$ For example, in the testnet implementation, the minimum amount on the sequencer chain is set to 1/1000 of the initial total supply, allowing for a maximum of 1000 sequencer chains. The optimal value for this constant is an open question, particularly in the context of other ways of contributing to the capital of the sequencer, such as *delegation*

Sequencer transaction is a transaction that produces a sequencer milestone. A sequencer chain is a chain composed of sequencer transactions.

Any token holder with sufficient capital can become a sequencer by issuing sequencer transactions and maintaining persistent sequencer chains. There are no registration, no on-boarding, no staking, or other preliminary steps as seen in many PoS networks. This allows for a direct and straightforward approach to becoming a sequencer by its own decision without the need for any permissions.

Sequencers, by running sequencer chains, will generate returns on their own and leveraged capital in the form of inflation, similarly to any other token holder running a chain. In addition to these returns, sequencers also have the opportunity to receive branch inflation bonus, collect tag-along fees, and earn delegation margins in exchange for their services to the network. These incentives provide sequencers with additional income streams beyond standard inflation, rewarding their active participation and support of the network.

Each sequencer milestone, enforces additional constraints on a chained output:

- (a) Only sequencer transactions are allowed to endorse other transactions, thus consolidating non-conflicting ledgers.
- (b) Cross-slot endorsements is prohibited, that is, the endorsed transaction must be in the same slot.
- (c) Only sequencers can create branch transactions. A sequencer transaction becomes a branch transaction when its timestamp is on a slot boundary (i.e., with ticks(T) = 0). Branch transactions represent baseline states for the other sequencer transaction in the slot. See Section 8.2.
- (d) Each sequencer transaction must have an **explicitly or implicitly referenced baseline state**. See Section 8.3 for more details.

8.2 Branches

Definition 8.2 (Branch transaction). A sequencer transaction T that is on the slot edge (with ticks(T) = 0) is known as a branch transaction or **branch**.

Branch transactions cannot endorse other sequencer transactions, because cross-slot endorsements are invalid.

We single out branches, as a special form of sequencer transactions, to serve several important purposes.

8.2.1 Stem output

Definition 8.3 (Stem output). The stem output is a special output produced by a branch transaction with a stem lock validation script on it. Only branches produce stem outputs.

Each branch transaction, in addition to being sequencer transaction, is required:

- to produce exactly one stem output;
- to consume exactly one stem output from some other branch, called **stem predecessor**;

Definition 8.4 (Stem predecessor). The stem predecessor of a branch transaction T is another branch transaction that produced the stem output subsequently consumed by T. This relation is denoted as stemPredecessor(T)

Note that stemPredecessor(.) makes a relation on the DAG only between branch transactions. It is different from other relations, e.g. predecessors in chains.

The important trait of the $stem \ lock$ is that it always has 0 amount of tokens on it and any branch transaction can consume it: There is no private key behind the stem lock.

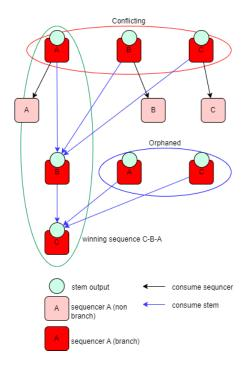


Figure 8: Tree of branches

8.2.2 Purpose of branches: committed ledger states

The primary purpose of branch transactions is to provide commitment points of the ledger state (as discussed in Section 4.Nodes).

Each branch transaction serves as a checkpoint with the *Merkle root* for ledger state committed to the node database. It establishes a clear point of reference for the committed ledger state. The *Merkle root* is a *cryptographic commitment* representing an immutable ledger state represented by the branch.

Most of the ledger states eventually become orphaned along with the branches. This creates a need for cleanup and pruning processes to manage the size and complexity of the multi-ledger database effectively (we skip technical details here).

8.2.3 Purpose of branches: enforce baseline state for each sequencer transaction

Each sequencer transaction T is enforced to directly or indirectly choose a particular branch transaction T_{branch} in its past cone in the same slot, as its baseline. We will elaborate in Section 8.3.Sequencer baseline).

8.2.4 Purpose of branches: enforce tree of committed ledger states

Definition 8.5 (Tree of branches). A sub-DAG formed by branch transactions in the UTXO tangle with stemProdecessor(.) relation as edges is called a **tree of branches**.

By design, all branches on the same edge of the slot are conflicts. It is enforced by the fact, that *stem* outputs can be consumed by many other branches as stem predecessor, thus making them double-spends.

This design ensures that only one branch transaction and one stem output can be recorded in ledger state. This, in turn, forces the sequencers to select one (preferred) branch among several competing ones to continue to the next slot.

8.2.5 Purpose: branch inflation bonus

A branch transaction rewards sequencer with a branch inflation bonus. Thus, sequencers are incentivized to issue branches.

Sequencers **compete** (participate in a cryptographic lottery) to include their branch in the future chain of ledger states to receive this bonus. The branch inflation bonus is an enforced capped pseudorandom value that sequencers cannot mine. See also Section 9.2.

8.3 Sequencer baseline

It is required that each sequencer transaction had a deterministically defined baseline state (see 8.2.3). Exactly one of the following conditions must be met for a valid sequencer transaction T:

- (a) T is itself a branch transaction and, therefore, defines its own baseline state.
- (b) The chain predecessor T_{pred} of T ($T_{pred} \leftarrow T$) is in the same slot as T. T will inherit its baseline state from T_{pred} recursively.
- (c) T endorses (see endorsement) another transaction T' on the same slot as T: $T' \Leftarrow T$. T will inherit the baseline state from T' recursively.

The enforced validity constraints outlined above ensure that for each sequencer transaction T, there is a single branch transaction, known as baseline branch, on the same slot which represents the baseline state of T with the latest timestamp.

The baseline branch is denoted as baseline(T), and the baseline state of T is denoted as G_{L_T} .

For each sequencer transaction T the following is always true: $stem(T) \in S_T$ and $stem(T) \in out(baseline(T))$.

For each branch transaction T also the following is always true: $stem(T) \in out(stemPredecessor(T))$.

The result is that each non-branch sequencer transaction T has a chain of branch transactions in its past cone along the stemPredecessor(.) relation.

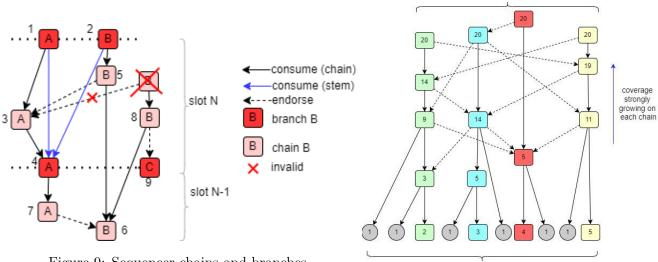


Figure 9: Sequencer chains and branches

Figure 10: Increasing coverage

total in baseline ledge state: 20

eventually reach maximum coverage

The chain of branches represents the history of ledger states since the genesis ledger state, which ends with the baseline of the transaction²⁸ of branches, is similar to the chain of blocks in a blockchain.

To conclude the above:

Statement 8.1. It is guaranteed that each sequencer transaction T in the ledger L will always have uniquely and deterministically defined:

- baseline branch transaction baseline(T)
- $stem \ output \ stem(T) = stem(baseline(T)) = stem(G_{L_T})$
- ullet baseline state G_{L_T} , accessible in the database via its Merkle root
- a chain of branches in the past cone, representing history of the baseline state

Note that for non-sequencer transactions the statement above does not hold.

8.4 Sequencer chain building

In the figure 9 you can see various ways in which a sequencer can build its chain.

There are two sequencer chains: chain A and chain B. In slot N-1, branch A extends into two conflicting branches in slot N: Branch A and Branch B. This is achieved by both chains consuming the same stem output, resulting in conflicting transactions (transactions 1 and 2) in slot N.

Transaction 3 on chain A extends its own chain from branch 4 within the same slot. Since it continues from branch 4, it inherits the baseline state, so it does not need to endorse any other transaction to reference the baseline.

Transaction 5 continues from its own milestone 6 on the previous slot, so it does not have a baseline defined in slot N. Therefore, it chooses to endorse milestone 3 in another chain. This action defines the baseline of Transaction 5 as branch 4.

The sequencer chain B also continued by creating another milestone 8, following the same predecessor 6 from the previous slot. However, milestone 8 endorsed a different branch 9, which resulted in the two milestones of the sequencer chain B in the N slot conflicting: i.e., 5 and 6 are conflicting.

²⁸chain

8.5 Cross-endorsement. Reverting the state

The important implication of sequencer chain building is that any sequencer chain can create its next milestone, by endorsing any other sequencer transaction on another chain by gradually increasing ledger coverage (see 8.6.Ledger coverage)

In the conflict-less situation between sequencer chains, sequencers will simply advance by crossendorsing each other, as in figure 10 where numbers means ledger coverage. However, in a distributed system, forks and conflicting choices made without full information, also due to intentional double spending, are the norm. In that case endorsement by one sequencer transaction of some particular transaction of another sequencer may not be possible.

If the chosen endorsement target conflicts with the latest milestone of the sequencer chain, in order to advance, the sequencer must revert back from its latest state on the chain to a previous state. This requires the sequencer to essentially undo some of its chain progress to reach a state where it can appropriately endorse the chosen target.

The ability to endorse any other sequencer chain with greater ledger coverage (see also 8.6.Ledger coverage and 9.Convergence) means that a sequencer can continuously increase its ledger coverage by consolidating its state with the states of other sequencer chains. This process of consolidation allows the sequencer to continuously expand its reach and influence over the ledger, providing greater overall contribution to the consensus within the network.

In the scenario described in figure 9 in the previous section, the sequencer B has just produced milestone 8 but now wants to continue by endorsing milestone 3. However, because milestone 8 conflicts with milestone 3, the sequencer B cannot continue from milestone 8.

Instead, the sequencer B must return (revert) to an earlier state that is consistent with milestone 3. It does this by finding its own chain output (milestone) with *chain ID B* in the baseline state of transaction 3 (the branch 4). Since there is a unique and consistent milestone with *chain ID B* in any state, sequencer B identifies milestone 6 as the own milestone in its past chain that is consistent with the baseline of milestone 3.

Milestone 6 is consistent with milestone 3 because it is within the past cone of branch 4. By reverting to milestone 6, sequencer B can create milestone 5 from milestone 6 and endorse milestone 3. This process is effectively equivalent to reverting the state from milestone 8 to milestone 6 and then continuing from milestone 6.

As a result, milestones 5 and 8 will represent different and conflicting state forks of the sequencer B. This situation illustrates how sequencers can revert to earlier states to reconcile conflicts and make consistent progress within the ledger.

It is important to note that the sequencer B does not require the entire transaction 6 to produce transaction 5; it only needs the sequencer output, which is still part of the state. Meanwhile, transaction 6 itself can already be pruned from the UTXO tangle.

In summary, the example above illustrates how sequencers can revert to a previous state to create a new sequencer transaction that endorses another sequencer transaction on a different chain. Reverting to a prior state, sequencers can resolve conflicts and continue their chains in a consistent manner, ensuring that their milestones remain connected and aligned with the overall ledger state.

8.6 Ledger coverage

The ledger coverage of the sequencer milestone T is a function of transaction itself and its past cone. Each participant in the distributed system determines it deterministically.

To define the value of ledger coverage, we first define a partial value called ledger coverage delta (or simply coverage delta) of the sequencer transaction T in the ledger L_T with the baseline state G_{L_T} . The coverage delta is the total amount of outputs that are directly and indirectly consumed by the transaction T in its baseline state G_{L_T} .

We will denote it by $coverage\Delta(T)$. The past cone of the sequencer transaction T "ends" at baseline state G_{L_T} . See also Figure 3.

Definition 8.6 (Rooted outputs of the sequencer transaction). Let us assume seq(T) is a sequencer output produced by the baseline(T). Then rooted outputs of the transaction T is a set:

$$rooted(T) = \{O \in G_{L_T} || \exists T' \in L_T \text{ where } O \in in(T')\} \cup \{seq(T)\}$$

The output $O \in rooted(T)$ is said to be rooted.

The sequencer output produced by baseline(T) may or may not be consumed in the past cone of T. However, it is included in the set rooted(T) by definition.

The rooted outputs (except maybe the sequencer output produced by baseline(T)) are those that were removed from the baseline ledger state G_{L_T} by the transactions of L_T ; therefore, they are absent in the final ledger state S_{L_T} . rooted(T) is the subset of the baseline ledger state that is **covered** by the past cone of T.

Definition 8.7 (Ledger coverage delta of a sequencer transaction). Ledger coverage delta (or simply coverage delta) of transaction T is the sum of the amounts of the rooted outputs:

$$coverage \Delta(T) = \sum_{O \in rooted(T)} amount(O)$$

Some observations:

- amount of sequencer output produced by baseline(T) is always included into the $coverage\Delta(T)$. So, the minimal value of $coverage\Delta(T)$ is the amount of the sequencer output seq(T) produced by baseline(T);
- if $T \leftarrow T'$ then $coverage\Delta(T) \leq coverage\Delta(T')$: monotonicity of ledger coverage along consumption references;
- if $T \Leftarrow T'$ then $coverage\Delta(T) \leq coverage\Delta(T')$: monotonicity of ledger coverage along endorsement references. Note, that endorsement references are only possible within one slot;
- let's say token holder controls baseline output O on the ledger. It can consume this single output in the new transaction T, so it's coverage will be $coverage\Delta(T) = amount(O)$. If the token holder chooses to endorse any other transaction T', $coverage\Delta(T) = amount(O) + coverage\Delta(T') > amount(O)$. So, by consolidating own output with some independent transaction in one state, the token holder will increase ledger coverage of the new transaction;
- the coverage delta is capped by the totalSupply on the baseline state: $coverage\Delta(T) \leq totalSupply$. So, it cannot grow forever on a given baseline state;

We define full *ledger coverage* as a weighted sum of the coverage deltas of the sequence of past branches, with weights that decrease exponentially as they go further back in the sequence. *Ledger coverage* is undefined for non-sequencer transactions.

Definition 8.8 (Ledger coverage of a sequencer transaction). The ledger coverage (or simply coverage) of the transaction T we define in the recursive form:

$$coverage(T) = \begin{cases} initialSupply & slot(T) = 1 \\ coverage\Delta(T) + \frac{coverage\Delta(baseline(T))}{2^{slot(T) - slot(baseline(T)) + 1}} & T \text{ is not a branch} \\ coverage\Delta(T) + \frac{coverage\Delta(stemPredecessor(T))}{2^{slot(T) - slot(stemPredecessor(T))}} & T \text{ is a branch} \end{cases}$$

Let us say $T = B_N$ is a branch transaction and $B_N, B_{N-1}, \dots B_0$ is a chain of branches back to genesis, $B_{i-1} = stemPredecessor(B_i), i = 1 \dots N$. (note that some slots may not contain a branch). Then the above recursive definition for branch transaction T translates into to following:

$$coverage(T) = 2 \cdot \sum_{i=1}^{N} \frac{coverage\Delta(B_i)}{2^{slot(B_i) - slot(B_{i-1})}}$$

For practical reasons, we use integer arithmetic and assume that the values of *coverage* fit 64-bit integers; therefore, we can restrict summing along the maximum N = 64 slots back.

 $coverage\Delta(T) \leq totalSupply$. In means

$$coverage(T) \leq totalSupply \cdot (1 + \frac{1}{2} + \dots + \frac{1}{2^{63}}) = C \cdot (2 - \frac{1}{2^{63}}) < 2 \cdot totalSupply$$

Note that in the same manner as above, we can define $coverage\Delta(\cdot)$ and $coverage(\cdot)$ for the set of transactions with the consistent past and the same baseline, by taking the union of $rooted(\cdot)$. In that case, we will use notation $coverage\Delta(\{T_1, \ldots T_K\})$ and $coverage(\{T_1, \ldots T_K\})$ respectively.

8.7 Sequencing strategy

We introduced the general idea in the section 2.3. Here, we provide a more detailed discussion.

The sequencing strategy is a complex, implementation-intensive, and heuristic-based problem. Although we strive to present the approach in a generic manner which is based on the implementation of testnet, we acknowledge the lack of a deeper mathematical model and a generic framework for the sequencer strategy at this time. The testnet implementation demonstrates the feasibility of practical sequencer strategies, and we anticipate ongoing research and continuous improvement of existing strategies.

It is important to note that the sequencer, just as any token holder, is free to choose any strategy it likes, as long as it conforms to the ledger constraints. The Proxima can be seen as a for-profit game among token holders with rules defined in the form of ledger constraints. In theory, multiple strategies are possible, each with pros and cons. According to our claim, all of them are based on the biggest ledger coverage rule.

The **sequencing strategy** refers to the algorithm or behavioral pattern used by a program (or, potentially, an AI agent) to guide the actions and decisions of a sequencer within the network. In the provided algorithm (Generic sequencer), a generic form of one possible strategy is described: GENERICSEQUENCER(.).

Our hypothesis is that more efficient strategies will have only marginal advantage against the generic one in terms of the profitability, or, if not, they will be immediately copied by other sequencers.

Technically, sequencer is an automated process that typically has access to the private key that controls the token holder's tokens. It also interacts with the UTXO tangle and other services provided by the node. In practice, a sequencer is a program that runs as (an optional) part of the node.

A sequencer must build a sequencer chain in the ledger by maximizing interests of the token holder, aiming for profit and return on capital, based on income from inflation, tag-along fees and delegation margin (see also Non-sequencing users).

The sequencer is constantly monitoring the local UTXO tangle, which is dynamically updated with new transactions as they arrive, and continuously producing sequencer transactions in real time to build on the sequencer chain.

There are two primary tasks that define the sequencer's strategy: $DECIDETIMESTAMPTARGET(\cdot)$ and $SELECTINPUTS(\cdot)$ (see descriptions below).

The task SELECTINPUTS(\cdot) can be computationally expensive in high-load situations (high transactions-per-second).

These tasks may impose significant real-time constraints on the sequencer, affecting its overall performance.

Algorithm 1 Generic sequencer

```
1: procedure GENERICSEQUENCER(sequencerID, privateKey, utxoTangle, localClock)
2:
       timestampTarget \leftarrow 0
       loop
3:
          bestCandidate \leftarrow nil
                                                                               \triangleright assume coverage(nil) = 0
4:
          timestampTarget \leftarrow \text{DECIDETIMESTAMPTARGET}(localClock.now, timestampTarget))
5:
          while localClock.now < timestampTarget.realTimeValue do
6:
              chainTip, endorse, consume \leftarrow \text{SelectInputs}(sequencerID, timestampTarget, utxoTangle)
7:
              candidate \leftarrow \text{MAKETRANSACTION}(privateKey, timestampTarget, chainTip, endorse, consume)
8:
              if coverage(candidate) > coverage(bestCandidate) then
9:
                 bestCandidate \leftarrow candidate
10:
              end if
11:
12:
          end while
          if bestCandidate \neq nil then
13:
              SUBMITTRANSACTION(bestCandidate)
14:
          end if
15:
       end loop
16:
17: end procedure
```

8.7.1 Pace of the sequencer chain

Function DECIDETIMESTAMPTARGET(\cdot) is responsible for calculating the timestamp of the next sequencer transaction, effectively setting the pace of the chain. The optimal pace, or frequency of sequencer transactions, is a matter of strategy and optimization, and the sequencer must consider the following factors.

- (a) Transactions are subject to a minimum interval between timestamps, defined by the **transaction** pace validity constraint. This constraint sets a lower bound on the timestamp for the next sequencer transaction based on the given inputs. One of objectives behind pace constraints, is to put a cap on maximum transaction issuance rate per token holder (see Spamming prevention).
- (b) The sequencer must produce the next sequencer transaction in real time without issuing transactions too frequently or with excessive gaps between them. Producing transactions too frequently may hinder consolidation of ledger coverage and disrupt synchronization with other sequencers. Conversely, long gaps between transactions may limit the sequencer's ability to process tag-along and delegation outputs and disrupt other sequencers' ability to catch up.
- (c) The target timestamp cannot be too far ahead or behind real time (see Nodes) to avoid that sequencer transactions are placed on hold (if ahead of time) or ignored (if perceived being late).
- (d) The sequencer aims to generate a branch transaction on the edge of the slot with the maximum possible coverage.

Taking into account the above factors, choosing an optimal next-timestamp target typically relies on heuristics. Fortunately, experiments on the testnet have shown that reasonable heuristics exist, providing a foundation for optimization.

8.7.2 Select inputs for the transaction

When the ticks(timestampTarget) = 0, the sequencer is simply creating a branch transaction. There is little to optimize in this scenario, as the only inputs needed for the branch transaction are the chain predecessor and the stem output of the predecessor's baseline state.

In other cases, the function $SELECTINPUTS(\cdot)$ analyzes the UTXO tangle and returns a collection of consistent inputs needed to construct the transaction optimally. There can be a large number of such collections, and the function is stateful, keeping track of all the collections it has previously returned. Subsequent calls to $SELECTINPUTS(\cdot)$ enumerate all or a reasonable majority of all possible collections and return them in heuristic order, prioritizing those that provide the most significant ledger coverage first.

The function $SELECTINPUTS(\cdot)$ must choose the following inputs from the UTXO tangle for each candidate transaction:

- This output will be used as a predecessor in the transaction and will form the basis for the chain.
- The function should identify and select a set of endorsement targets, which are transactions that maximize the ledger coverage of the future transaction. This selection should prioritize maximizing coverage to the greatest extent possible.
- Tag-along outputs provide income for the sequencer and increase ledger coverage. The function should strive to maximize the consumption of tag-along and delegation outputs to enhance the sequencer's income and coverage.

The function SELECTINPUTS(·) must ensure that the entire set of selected inputs does not contain double-spends in the consolidated past cone. As conflict detection has high algorithmic complexity in transaction DAG, it is a challenge to minimize latencies when analyzing the UTXO tangle.

Suppose that at some point in time, the UTXO tangle contains N sequencer milestones, M tag-along outputs, K delegation outputs that can be potentially consumed by the sequencer. In addition, there are E potential endorsement targets, out of which P we want to endorse in the transaction (P usually is 1 or several). There are a vast number of possible combinations for the collection, candidates for selection: $O(N \cdot 2^M \cdot 2^K \cdot \binom{E}{P})$.

For each of these combinations, the function will have to check if the combination does not contain double-spends in the past cone. In this way the task of selecting the optimal combination may become too computationally costly for real-time optimization. This points to the importance of the heuristics.

To avoid complexities, we will skip details of SELECTINPUTS(\cdot) as it is implemented in the testnet version

In general: SELECTINPUTS(\cdot) first finds the heaviest other sequencer transaction in the slot and iterates over its own past milestones to find the best one to be combined with the heaviest milestone. At least one own milestone consistent with the endorsement target always exists, but it may not be the heaviest one, so the sequencer needs to try a set of possibilities to select the best consistent extent/endorse pairs.

Then, for each potential extent/endorse combination, the sequencer collects as much pending tagalong and delegation outputs as it fits into the transaction. Each of those combinations is verified to have a conflict-free past cone. The consistent collection is returned.

Note that repetitive call to SELECTINPUTS(\cdot) will return different results because the situation on the UTXO tangle is constantly evolving.

This simple strategy assumes only one endorsement target. It results in a minimal rate of state consolidation and coverage growth with each transaction. Experiments show that even with this limitation, the convergence of the state toward consensus is relatively fast. Strategies that consolidate two or more sequencer chains, as well as strategies that are more adaptive to the current situation on the network and, therefore, significantly increase the rate of convergence (see also Convergence).

8.8 Non-sequencing users

The sequencers will be the primary proactive participants in the network. Network security depends on the cooperation and agreement of the main players. However, what about other users who cannot or do not want to be sequencers for various reasons?

Two types of special lock constraints—tag-along lock and delegation lock—allow non-sequencer users to contribute to the consensus on the ledger state and earn inflation rewards.

Each output in the ledger must include a mandatory *lock constraint* that enforces certain requirements for the consuming transaction, such as unlocking conditions. A common example is the *addressED25519* lock, where the output can be unlocked with a transaction signature corresponding to a specific address, or a *chain lock*, where the output can be unlocked with the signature on a transaction that unlocks a chain output with a specified *chain ID* in the same transaction, that is, the chain controller's signature.

8.8.1 Tagging-along. Feeless option

If Alice wants to transfer an amount of tokens to Bob and Alice is not a sequencer, she can create a transaction T that consumes some of her outputs and produces an output of amount A with the target lock constraint set to addressED25519 using Bob's wallet address. Additionally, T would produce a remainder output that goes back to Alice's wallet.

However, if Alice submits T to the network, the transaction will not be processed because there is no sequencer to include the output in the consensus ledger state. As a result, T will become orphaned, i.e., it will be ignored by the network.

To fix that, in the transaction T, Alice produces an additional output with an amount of tokens ϕ and chain-locks it to make it unlockable by a sequencer with the specified sequencerID. In this way, the transaction T produces three outputs: (1) with amount A to Bob's address, (2) with amount ϕ to chain sequencerID and (3) the remainder.

The output (2) with the amount ϕ that is chain-locked to the sequencer with sequencerID is known as tag-along output. The amount ϕ is called tag-along fee, and the sequencer with sequencerID is known as the target tag-along sequencer.

When Alice creates a transaction T that includes a tag-along output targeted at a specific sequencer, the sequencer becomes interested in consuming that output because it provides income in the form of tag-along fee. Consequently, the sequencer naturally includes the tag-along output in its own sequencer transaction.

By incorporating the transaction T into its own transaction, the sequencer ensures that T becomes part of its ledger state, which is likely to be consolidated with other ledger states. This allows Bob to

receive his tokens as intended, and the sequencer earns tag-along fee. In this way, Alice's transaction is successfully processed, and both the target recipient (Bob) and the sequencer benefit from the transaction.

The amount ϕ of the tag-along fee is generally small compared to the amount being transferred to Bob (A), which can vary in size. The amount of the tag-along fee is determined by the sequencer and, ultimately, by market forces.

Alice is naturally motivated to choose tag-along sequencers that offer smaller fees, as this will minimize her transaction costs and make her transaction more cost-effective. This market-driven competition among sequencers to provide lower fees encourages efficiency and cost effectiveness in the network, benefiting users like Alice.

If Alice is running her own sequencer, she will obviously choose to tag her transaction along her own sequencer and pay the fee to herself, thus making the transaction feeless.

It is important to recognize that Alice contributes to the ledger coverage of the sequencer transaction with the full amount of the transaction, not just the tag-along fee ϕ . This contribution to coverage can include the amount transferred to Bob (A) and any remaining funds returned to Alice as change.

Sequencers have an inherent interest in maximizing ledger coverage to improve their chain's reach and influence within the network. This dynamic creates the potential for larger transfers to be entirely feeless. Since sequencers have an independent interest in attracting more coverage to their chains, they may choose to process larger transactions without imposing a fee to gain the associated ledger coverage benefits.

The tag-along mechanism allows non-sequencer users to earn inflation just like sequencers. *Alice* produces transaction with the chain transition and inflation on it. She tags-along the transaction to some sequencer. If the tag-along fee is less than the inflated amount, the transaction will be profitable for *Alice*.

Leaving tag-along output with zero or very small fees creates also a problem of $dusting^{29}$. We will elaborate on the solution for that problem in section 11. Spamming prevention.

8.8.2 Delegation

Delegation allows passive capital to be involved in cooperative consensus without the token holder actively participating in sequencing. This is achieved by allowing the token holder to delegate the rights to use their capital as ledger coverage to a sequencer while maintaining ownership and control over their tokens.

Key points regarding delegation:

- (a) Through delegation, the token holder grants the sequencer the right to use their tokens as part of the sequencer's ledger coverage. This boosts the sequencer's ability to participate in consensus and increases their potential earnings.
- (b) Delegation does not involve transferring custody of the tokens from the token holder to the sequencer. The token holder retains ownership of the tokens and can revoke the delegation at any time.
- (c) In exchange for delegating their tokens, the token holder can earn a share of the inflation rewards or other earnings generated by the sequencer's activities.
- (d) Delegation allows more capital to be involved in the consensus process, contributing to network security and stability. This helps improve consensus efficiency.
- (e) Sequencers benefit from having access to capital leverage to increase their ledger coverage, which can improve their chances of successful contribution to the consensus and earning rewards.

In summary, delegation is a useful mechanism for involving passive capital in cooperative consensus, providing benefits to both the token holder and the sequencer while maintaining security and ownership of the assets.

²⁹huge number of small amount UTXOs which bloat the database

The delegation lock constraint enables the target sequencer to unlock a the output without the risk of the sequencer stealing the funds. Additionally, it allows the delegated capital to be returned to its owner if and when necessary.

Let us say chained output O is locked with the target sequencerID. The lock script is called delegationLock. As part of the lock, the owner provides $return\ specification$. The delegation output can be unlocked by the target chain sequencerID if the transaction that consumes O as a predecessor satisfies the following conditions:

- produces the successor output with exactly the same set of constraints as the predecessor, except that the amount may increase with inflation, possibly minus a delegation margin.
- The consuming transaction and the successor output satisfy the return specification.

Normally, the *return specification* is a deadline by which the tokens must be returned to the owner. This allows the owner to unlock the output and reclaim the tokens after the deadline. Another return option could involve specifying periodic return time windows; for example, the owner can consume the output and withdraw tokens during the last 10 minutes of each hour.

9 Convergence

9.1 Growing the UTXO tangle

This section explains how sequencers can build UTXO tangle continuously, forever.

For clarity, we consider a simplified scenario where tagging-along and delegation are absent, and every existing sequencer is present in any relevant branch ledger state. However, the following reasoning remains valid even without these simplifications.

Statement 9.1. Every sequencer can create a sequencer transaction in the slot, which starts with at least one branch transaction.

Proof. Let us say that we have N branches that start the slot: $B_1, \ldots B_N$. For a sequencer with ID A, there are two (non-exclusive) possibilities:

- (a) one of transactions B_i belongs to the sequencer A. In this case, the sequencer just creates the successor T_{next} of the transaction B_i in the same slot by consuming its sequencer milestone of B_i as the predecessor. The baseline of the transaction will be the branch itself: $baseline(T_{next}) = B_i$
- (b) sequencer A has its tip in at least one of branches ledger states, say B_i : $tip_{B_i}(A)$. The tip is guaranteed to be unique. The sequencer A can always create successor T_{next} by consuming $tip_{B_i}(A)$ and endorsing B_i . The latter becomes the baseline of T_{next}

Definition 9.1 (Full sequencer coverage). We say that full sequencer coverage is reached in the slot τ by a transaction T when the set rooted(T) contains all sequencer milestones in the state baseline(T) (in other words, when transaction T covers all sequencers in its baseline).

When full sequencer coverage is reached in the slot by some transaction T, coverage of any new transaction (assuming no tag-along and delegation inputs) cannot be greater than the reached maximum $coverage\Delta(T)$.

Statement 9.2. Maximal coverage among transactions of the UTXO tangle in one slot can grow as long as full sequencer coverage is not reached in that slot and time constraints permit

Proof. Let us say T is the transaction with the biggest coverage in the slot. By assumption, some sequencer A is not covered by T, that is, $tip_{baseline(T)}(A) \notin rooted(T)$.

The sequencer A can always create transaction T_{next} by consuming its own milestone $tip_{baseline(T)}(A)$ and endorsing T. The coverage of the new transaction will be:

$$coverage\Delta(T_{next}) = coverage\Delta(T) + amount(tip_{baseline(T)}(A)) > coverage\Delta(T)$$

Statement 9.3. Sequencers can build UTXO tangle continuously

Proof. We start with some slot τ . According to the statements above, each sequencer can create transactions in the slot. After adding a new transaction to the slot, one of transactions will have maximal coverage. Until full sequencer coverage is reached and ledger time constraints permit, new transactions can keep increasing ledger coverage.

After reaching full sequencer coverage or the end of the slot τ , sequencers can create branches at the edge of the next slot $\tau + 1$.

This process can be repeated again and again.

9.2 Rich chain bias. Meta-stability. Random branch inflation

Each sequencer is trying to reach as large ledger coverage in the slot as possible. This leads to the conclusion that it is highly likely that the ledger coverages of branches on the next slot will be close to each other or even equal. It can lead to a situation of meta-stability.

Meta-stability in this context refers to a state where the system is stuck or oscillates between different branches without a clear preference for any single one due to their equal coverages. While meta-stability may be broken by other random factors, in theory it could lead to slower convergence or even in parallel chains of branches (forks) with approximately equal coverage. This may create a problem, known as **nothing-at-stake**, when sequencers, by blindly following biggest ledger coverage, same time maintain several conflicting chains of branches (forks) in parallel.

The naive approach to address this problem would be, in case of equal coverage, to prefer higher transaction hash. However, this leads to an undesirable hash mining competition among sequencers.

Let us consider the figure 11 (T_i will designate the transaction with the number i in the picture). Let us say that sequencer milestones of the sequencers A (T_4) and B (T_9) at the end of the previous slot have respective token amounts $amount_A$ and $amount_B$. Furthermore, let us assume that the ledger coverages of the transactions (T_4) and (T_9) are equal. This means that the coverages of branches A and B are also equal:

$$coverage(T_3) = coverage(T_8) = C$$

The amounts in sequencer milestones of the branches A (T_3) and B (T_8) are $amount_A + I_A$ and $amount_B + I_B$, where I_A and I_B are branch inflation bonus amounts.

Now let us consider two options, labeled as \mathbf{red} and \mathbf{green} , for how the sequencer A could continue with a sequencer transaction to the next slot:

- The red option means that A will consume its own branch as a predecessor and continue with the red transaction T_1 that endorses T_2 as successor. The coverage of it will be: $coverage(T_1) = amount_A + I_A + amount_B + \frac{C}{2}$.
- The green option means that A will endorse the branch of B, T_8 , and will consume its own output as the predecessor T_4 from the baseline state of B,

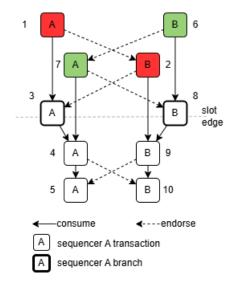


Figure 11: Preferring greater branch inflation

baseline(T_8). The coverage of the transaction T_6 will be $coverage(T_7) = amount_A + amount_B + I_B + \frac{C}{2}$

Between the two possible options T_1 and T_7 the sequencer A and all subsequent sequencers will choose the one with the largest coverage, which, in this case, is the one with the greater branch inflation bonus. Symmetrically, the same situation will occur with the sequencer B.

In case of $I_A > I_B$, the red option will win while the green option will never appear or will be orphaned. In case of $I_A < I_B$, the green option will prevail.

Conclusion 9.1. In the frequent situation where ledger coverages are equal between branches, the branch with the larger branch inflation bonus will prevail, i.e. the biggest ledger coverage rule, followed by sequencers, will point to the one with bigger branch inflation bonus. The amount of tokens on the sequencer milestones does not influence the outcome.

If $I_A = I_B$, the situation will be indecisive, that is, may lead to a meta-stability. We conclude that fixed (as ledger constant) branch inflation bonus would not be a good idea because of this reason.

On the other hand, if we assume the branch inflation bonus is proportional to the on-chain balance (the same way inflation is calculated inside the slot), it would result in a situation where the richer chain will always win the branch inflation bonus, i.e., what we call *rich chain bias*. While this may not pose a security problem, though it would be an unfair reward distribution which would disincentivize smaller sequencers from issuing branches.

We introduce an enforced pseudo random branch inflation bonus to address both problems: metastability **and** rich chain bias. The random branch inflation bonus removes any advantage for the richer sequencer, and it also breaks meta-stability.

The biggest ledger coverage rule becomes two-fold:

- 1. If coverages are different, the transaction with the bigger one prevails.
- 2. If coverages are equal (rare case), the transaction T with the largest transaction hash id(T) prevails.

We also want to make any transaction hash mining race impractical by making Option 2 above (collision of two coverages equal) a highly unlikely event.

We adopt the approach of Verifiable Random Function $(VRF)^{30}$:

- Each sequencer derives its secret key SK, used in VRF, from its private key, used for transaction signatures. For simplicity, here we assume that verification key VK, used in VRF functions is the same public key ED25519 used in signatures and therefore always available on transaction (if this is not technically true, it does not change the principle).
- with each branch transaction, sequencer computes two values:

$$Evaluate(SK, s) \rightarrow (rnd, proof)$$

where $s = VRF_{pred}||slot|$ is the value of VRF of the predecessor branch transaction concatenated with the slot number, and rnd is generated random value, proof is the cryptographic proof of randomness. (s is enforced and never repeats)

- The value $I = rnd \mod (I_{max} + 1)$ is used as branch inflation bonus.
- The following constraint on values *proof* and *rnd* is enforced on the produced sequencer milestone:

$$Verify(VK, s, rnd, proof) = true \& I = rnd \mod (I_{max} + 1)$$

The constant I_{max} is a ledger constant of the maximum possible branch inflation bonus.

In this way, each branch will have an enforced pseudo-random value of the inflation bonus in the interval $0 < I \le I_{max}$, which is derived by each sequencer for its branch transaction from its private key.

The properties of the VRF guarantee that the sequencer cannot produce different values of rnd for the same VK (the public key) by manipulation. Chances that two equal inflation bonus collide in the same slot is one in I_{max}^2 . This makes any attempt to gain advantage by mining the transaction ID impractical.

 $^{^{30} \}rm https://medium.com/algorand/algorand-releases-first-open-source-code-of-verifiable-random-function-93c2960abd61 <math display="inline">^{31} \approx 10^{-14}$ in the testnet

9.3 Randomness of convergence. Heuristics

The growth of the UTXO tangle is a random process not only because of the random branch inflation bonus, but also due to other unpredictable variables, such as communication delays, the random time needed to produce the transaction and sequencer strategy. Each sequencer selects inputs for the next transaction in the chain from an asynchronously changing set of transactions that arrive at random intervals and in random order from other sequencers. The produced transaction reaches other sequencers after a random time interval.

The mathematical modeling of this random process is beyond the scope of this paper. Meanwhile, we use our common judgment to come up with some general guidelines for the sequencers.

Figure 12 illustrates a possible situation on the UTXO tangle. For simplicity's sake, the diagram assumes that all sequencer transactions share the same baseline state.

Each sequencer is separated from other sequencers by network communication delays. Sequencers B and C successfully cover the entire baseline state, with all outputs except 2. Thus, their coverage will be equal (largest), causing them to compete as branches. The branches of B and C have good chances to be extended even further.

Meanwhile, the sequencers A and D did not cover all possible outputs in the baseline due to network delays. Their coverage will be smaller, and their branches and respective ledger states will have no chance of being chosen as preferred, so they will eventually be orphaned.

The non-sequencer output 1 was tagged along with sequencer A and then endorsed by sequencers

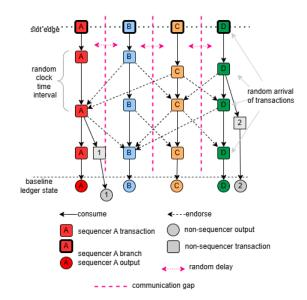


Figure 12: Random converging

B and C, so it will make it into the ledger state in the next slot anyway, even if sequencer A has no chance of producing the preferred branch and regardless of which of the two heaviest branches wins. The output 2 was tagged along to sequencer D but will not be included in the state in the next slot (although it can be tagged along in the next slot).

Observation 9.1.

- 1. Sequencer transactions with more tokens are more likely to be chosen as endorsement targets by others, leading to faster inclusion in the (future) ledger state.
- 2. Employing delegated capital in the sequencer and consuming tag-along inputs helps the sequencer transaction to be included in the (future) ledger state more quickly.
- 3. Endorsing more other sequencer chains generally leads to faster convergence than endorsing fewer.
- 4. Smaller communication delays between the heaviest sequencers favor convergence.
- 5. Submitting a transaction later (in real terms) than its timestamp may result in it being no longer the heaviest by the time it reaches other sequencers. Therefore, a local clock that is behind the average is unfavorable for convergence.
- 6. Submitting a transaction too early (in real terms) than its timestamp may result in the nodes putting it on hold, causing the submitting node to lose the opportunity to wait a few extra milliseconds and endorse a heavier transaction. Therefore, a local clock that is ahead of the average is unfavorable for convergence.
- 7. The sequencer must consume the tag-along outputs as early as possible, making the sequencer chain heavier, thus boosting convergence.

- 8. Many sequencers will likely come to the end of the slot with equal (or almost equal) ledger coverage, which is close to the maximum possible. This will lead to multiple competing branches with equal coverage at the slot edge.
- 9. To be competitive for the branch inflation bonus, sequencers must cooperate in advance.
- 10. Lazy, isolated, or non-cooperative sequencers have a smaller chance of winning the branch bonus, if any.

10 Security

Here, we present a sketch of the security model. Deeper modeling, which takes into account more aspects of safety and liveness is a topic of future research.

Unlike the BFT committee, where participants can deduce the finality of a transaction from voting data collected from other participants, in the system with an unbounded and unknown set of participants, the finality of the transaction is probabilistic. That is, if *Alice* sends transaction to *Bob*, he must **assess** the chances of the transaction being reverted. Only if the likelihood to be reverted becomes negligible, *Bob* can release goods or money to *Alice*.

The finality rule in a probabilistic consensus is defined by *Bob* himself. An example of a subjective finality rule often used in Bitcoin is waiting for a transaction to be buried under at least 6 blocks as per the "six-block rule. Let us define a similar subjective finality rule for cooperative consensus.

Definition 10.1 (Finality rule with parameter θ). To accept the transaction T as final, Bob waits for a branch B_0 with finite sequence of branches $B = (B_0, B_1, \dots B_{N-1})$ where $B_{i+1} = stemPredecessor(B_i)$ for $i = 0, \dots N-2$ and $T \in B_i$, $i = 0, \dots N-1$ and for which:

$$\beta_T(B_0, \theta) = \sum_{i=0}^{N-1} \frac{coverage\Delta(B_i)}{2^i} > 2 \cdot \theta \cdot totalSupply$$

where $1/2 < \theta < 1$ is a parameter assumed by *Bob*.

Note that we can assume that the chain of branches $B_0, ..., B_{N-1}$ is "longest" in a sense that for $B_N = stemPredecesor(B_{N-1}), T \notin B_N$. In this case:

$$coverage(B_0) = \beta_T(B_0, \theta) + \frac{coverage(B_N)}{2^N}$$

Obviously, $coverage(B_0) - \beta_T(B_0, \theta) = \frac{coverage(B_N)}{2^N} < \frac{totalSupply}{2^{N-1}} \to 0$, so $\beta_T(B_0, \theta) \approx coverage(B_0)$ for large N.

10.1 Safety

Let us assume Bob receives branch B_0 that satisfies the finality criterion above and $slot(B_0) = \tau$. We assume that branch timestamps are closely synchronized with real-time reference time, as perceived by Bob's local clock (see 5 Ledger time).

The branches with timestamp τ arrive at Bob in a random order. Among the branches that satisfy the finality criterion, we assume B_0 exhibits the largest ledger coverage.

The central question is under what conditions could an alternative branch B'_0 arrive within the duration of the slot τ , where $\text{slot}(B'_0) = \tau$ and $\text{coverage}(B'_0) > \text{coverage}(B_0)$, but without containing transaction T (i.e., $T \notin B'_0$)?

A potential adversary, Eve, could construct B'_0 to induce the network to adopt this branch instead, thus excluding Bob's transaction T. This attack can be regarded as a variant of a long-range attack.

To analyze the feasibility of such an attack, we seek to establish a lower bound on the amount of capital, under *Eve*'s control, required to successfully execute it. We observe that the quantity

$$H = 2 \cdot totalSupply - coverage(B_0)$$

represents tokens that did not participate in the past cone of B_0 . These tokens could potentially be included in B'_0 without altering their position in T. Such tokens may be considered uninformed or innocent, as they were excluded from B_0 due to communication failures, network partitioning, or similar reasons.

The essence of the attack involves isolating these *innocent* tokens from the influence of the broader token-holding majority while covertly consolidating a sufficient fraction of malicious tokens—previously contributing to the coverage of T with the innocent tokens. The objective is to ensure that T is excluded from the resulting ledger coverage.

Let us denote $coverage(B'_0) = H + M$, where M is "malicious" coverage which includes T in B_0 but excludes it in B_0' :

$$M = coverage(B_0') - H = coverage(B_0') - 2 \cdot totalSupply + coverage(B_0) > 2 \cdot (coverage(B_0) - totalSupply) + (coverage(B_0') -$$

or

$$M > 2 \cdot (coverage(B_0) - totalSupply) > 2 \cdot totalSupply \cdot (2 \cdot \theta - 1)$$

So, the amount of coverage M needed to flip the branch B_0 grows together with $coverage(B_0)$. It may be too small when $coverage(B_0)$ is close to totalSupply (or θ is close to 1/2). The requirement can become excessively high if $coverage(B_0)$ is close to the maximum possible value $2 \cdot totalSupply$ (or θ is close to 1).

Let us assume $B_N = B'_N$ is the branch which is shared by chains $\{B_i\}$ and $\{B'_i\}$ in their past cone: the "point of fork", because $T \notin B_N$.

Let us define the value $\beta' = coverage(B'_0) - \frac{coverage(B_N)}{2^N}$ To satisfy condition $coverage(B'_0) > coverage(B_0)$, we need $\beta' > \beta_T(B_0, \theta)$.

We can represent β' as sum

$$\beta' = \sum_{i=0}^{N-1} \frac{coverage\Delta(B_i')}{2^{slot(B_0) - slot(B_i')}}$$

over the chain of branches $B' = (B'_0, B'_1 \dots B'_{N-1})$, where $T \notin B'_i$, which is parallel to chain B_0, \dots by assuming $B_i = nil$ (a special symbol of absence) and $coverage\Delta(nil) = 0$ for the branches missing in the slot i. This way:

$$\beta' = \sum_{i=0}^{N-1} \frac{coverage\Delta(B_i')}{2^i} > \sum_{i=0}^{N-1} \frac{coverage\Delta(B_i)}{2^i} = \beta_T(B_0, \theta)$$

We should assume $coverage\Delta(B'_i) \leq coverage\Delta(B_i)$ for $i \geq 1$ because otherwise chain B would have been overtaken by chain B' earlier. Obviously, then $coverage\Delta(B_0) > coverage\Delta(B_0)$.

We can look at M as a function $M(B'_0, \dots B'_{N-1})$ of the vector B'. We want to assess under what values of B' the function M reaches the lower bound, which would be the most comfortable situation for the attacker Eve. This leads to a linear programming problem with the constraints given in the previous paragraph and the objective function $M(B'_0, \dots B'_{N-1})$, which should be minimized. We **conjecture** here that $M(B'_0, \dots B'_{N-1})$ reaches the minimum when $coverage\Delta(B'_i) = coverage\Delta(B_i)$ for $i = 1 \dots N-1$.

Based on the above, it means that the best scenario for the attacker is when all "malicious" tokens are concentrated in branch B'_0 , however, she will need to secure enough amounts of malicious capital to satisfy $coverage\Delta(B_i) = coverage\Delta(B_i)$. Thus, the lower bound μ of the amount of "malicious" tokens needed to overtake B_0 is given by

$$\mu = \min_{0 \le i \le N-1} \{ 2 \cdot coverage \Delta(B_i) - totalSupply \}$$

Note that assessment of the lower bound of "malicious" capital needed for the attacker does not give the full picture, because it is reasonable to assume that tokens cannot easily "collude" when ownership of tokens is split over multiple (at least hundreds) sequencers and other token holders. This must be an assumption of the full model. Also, all the values of $coverage\Delta(B_i)$, as well as the "innocent" tokens H that are isolated from the rest, must be assumed to be random variables.

We are unable to build a complete model that also takes into account the randomness of the process; therefore, here we limit ourselves to the following **conjectures**:

- In the optimal situation for the attacker, *Eve* must ensure the amount of "malicious" capital close to the overtaking threshold **in every slot**. This is not difficult due to fragmentation of the token holdings; See also consideration in case of high concentration of the capital in 10.4
- The probability P of consolidating enough malicious capital in a slot is small. The probability of reaching that amount in the N slots is $O(P^N)$, that is, it is decreasing exponentially with the length of the chain of branches which contain T.

10.2 Liveness

The confirmation rule introduced in the previous section requires at least $2 \cdot \theta$ total Supply of coverage actively contributing to the ledger coverage. If less than θ of the total on-ledger capital participates, Bob may be waiting indefinitely for the $\beta_T(B_0, \theta)$ to reach the desired value. He will perceive the situation as a **liveness problem**, meaning his transactions would cease to be confirmed.

Inflation is a stringent incentive for tokens to participate in the ledger coverage. It is feasible to expect high capital participation in the consensus, possibly approaching total Supply.

One potential approach to alleviating liveness issues is to exclude dormant capital from the calculation of ledger coverage. By introducing additional ledger validity constraints, "sleeping" capital would need to be "awaken", and only after some period of time could it be included in ledger coverage. This could allow for the reduction of the malicious token threshold to a fraction of the active capital.

10.3 Network partitioning

When participants of the distributed ledger cannot communicate with the rest of the network, we have the situation of dividing (partitioning) the network into several parts. We want to analyze implications of of partitioning to security of the ledger in Proxima.

When a network is partitioned due to communication failures between miners (in PoW), validators (in PoS, BFT), or token holders (in cooperative consensus), each distributed ledger principle behaves differently. We will roughly compare how system behaves in each of the three principles described above. Our intention is to point to the fundamental differences between approaches with respective assumptions and to position Proxima with this regard.

10.3.1 BFT, PoS

PoS setup (which ultimately always relies on BFT) always assumes a bounded set of validators, a committee. A committee will continue operating as long as the largest partition of the network contains at least $\lfloor 2/3 \rfloor + 1$ of validators. If this condition is not met, the system stops producing blocks, leading to a liveness issue. However, the system remains secure in the sense that the transactions included in the ledger are considered valid and irreversible³². This property is known as deterministic consensus.

It is said, that BFT-based systems prioritize safety over liveness.

10.3.2 PoW. Bitcoin and similar

In PoW systems such as Bitcoin, the response to network partitions differs significantly from PoS systems. If the miners are isolated into separate partitions, each partition will continue to produce blocks at a reduced rate (due to a lower hashrate in the partition) until the PoW difficulty adjusts accordingly. Consequently, each partition will maintain its own version or fork of the ledger. This situation can persist unnoticed until the network reunites (which will mean that all but one fork will be orphaned and ledger states reverted).

It is said, that **Nakamoto systems prioritize liveness over safety**. Users risk having their transactions included in a partition that might later be reverted.

It is important to note that Nakamoto (PoW) systems possess an automatic "self-healing" capability once communication barriers are resolved. Conversely, the process of "healing" in complex BFT/PoS systems may involve more intricate mechanisms.

 $^{^{32}}$ this is highly simplified model, because many PoS systems employ intricate committee rotation mechanisms which makes liveness analysis not so straightforward

10.3.3 Safety and liveness in Proxima

In cooperative consensus, the behavior during network partitioning – specifically among token holders – is akin to that observed in PoW systems.

When isolated into partitions, each partition in Proxima will continue to follow the biggest ledger coverage rule, maintaining its own chain of branches at the pre-split pace. This results in each partition representing its own **fork** of the ledger state.

Upon reconnecting the network partitions and resuming transaction exchange, the nodes will synchronize their UTXO tangles. The biggest ledger coverage rule dictates that sequencers in partitions with a smaller ledger coverage must revert their chains and start anew from the baseline state of the branch with the highest ledger coverage. Forks with lesser coverage will be orphaned, illustrating a form of "self-healing."

Thus, cooperative consensus in Proxima exhibits behavior similar to PoW consensus systems, **prioritizing liveness over safety**, which is characteristic of Nakamoto consensus.

However, there are crucial safety-related distinctions between cooperative consensus and PoW.

In PoW systems such as Bitcoin, users typically employ a "6 block rule" to ensure transaction safety, assuming the transaction is secure once buried under six blocks. This indirectly relies on the assumption that the user's chain is part of the partition with at least 51% of the global hashrate, a presumption lacking objective verification.

In the cooperative consensus, token holders will adopt a similar acceptance rule: waiting until all branches with ledger coverage exceeding 51% of the total token supply include their transaction T (see Section 10.1.Safety).

Unlike PoW, Proxima users know the partition's token weight, allowing them to withhold confirmation until a sufficient majority threshold is met. This means that if the partition is smaller than 51% of the total supply, the user will not consider their transaction confirmed and will wait for the network partitions to reunite.

Therefore, the perception of liveness in Proxima is tightly linked to safety assumptions.

Observation 10.1. In cooperative consensus, users consider the network non-operational until their transactions are deemed safe by the dominating amount of capital to approve it. This is different from PoW.

Moreover, Proxima introduces considerations of malicious behavior among token holders. Security measures rely on economic incentives, where each token holder acts in their most profitable interest. This setup assumes legitimate behavior but requires precautions against economically motivated attacks, such as **long range attack** described in Section 10.1.

To attack the network, the attacker would have to be a large token holder with significant funds in their possession. That significant stake implies considerable financial risk for the attacker itself, dissuading most attackers due to potential losses outweighing gains.

Analogous to why 2 or 3 dominant Bitcoin mining pools do not collude to alter ledger rules like halving, Proxima's ledger security hinges on significant token holder commitment, emphasizing the importance of "skin-in-the-game" among stakeholders.

In summary, Proxima's cooperative consensus model merges aspects of PoW robustness with novel mechanisms for managing safety and liveness during network partitions, incorporating economic incentives to maintain network integrity.

10.4 Ultimate security. Social consensus

Token holders exchange transactions, which is the only category of messages on the network. Sequencers are distinct from other token holders only in the specific way they contribute to the shared ledger.

Token holders who control the dominant majority of the on-ledger capital define the global consensus on the ledger state. The rest of the network follows the ledger version with the largest coverage, which is secured by the majority.

A set of token holders controlling the dominant majority of the total supply can decide on any option allowed by the ledger validity constraints: censoring transactions, creating forks, running parallel forks, abandoning one fork, continuing with another, and so on. As in all distributed ledgers, the protocol cannot prevent this, usually undesirable, possibility. However, in the cooperative consensus of Proxima, forking and stitching forks together is a routine, low-cost process by design.

The security aspect of a distributed ledger is closely related to decentralization, which in turn is closely associated with permissionless writing to the ledger (open participation), although these concepts are not equivalent.

Observation 10.2. Over time, open participation usually leads to high concentration of influence on the network, such as hashrate in PoW networks, which may result in less decentralization rather than more.

In PoS networks, joining and leaving the committee of validators is not as straightforward, which paradoxically can lead to more decentralized influence compared to completely permissionless PoW networks (although this also depends on other factors, such as how exactly decentralization of the committee is ensured). There are no ultimate decentralization metrics in a BFT/PoS system.

The observation above is also consistent with the **demonstration of the social consensus** among the dominant Bitcoin miners, who understand that the vast majority of Bitcoin's real value stems from trust in the network and its expected future. 2-3 largest block proposers (miners) could easily fork the network, for example, with the purpose of changing halving rules. However, they are aware that undermining the trust publicly by compromising decentralization through a protocol fork supported by the majority of hashrate would have unknown consequences, likely resulting in irreversible damage to the Bitcoin narrative and substantial losses for everyone invested in it. Therefore, **the fundamental source of Bitcoin's myth (and, ultimately, its market value) is the strong social consensus among dominant miners**. The ledger consensus protocol serves as a tool for coordinating that real-world (social) consensus.

This leads us to another universal observation:

Observation 10.3. The security of any distributed ledger is proportional to the vested interest of (quantifiable) amount of skin-in-the-game committed by a limited set of dominant stakeholders.

The following statement can be useful as an universal assumption about the ultimate cause of security in the distributed ledgers³³:

Assumption 10.1. The security of the distributed ledger ultimately depends on the **social consensus** among entities with the dominant skin-in-the-game.

The cooperative consensus very likely will follow the universal patterns and will converge to a high capital concentration pattern, similar to other fully open-participation networks.

As stated earlier, the Proxima design assumes that capital concentration is inevitable and that the network will be run by a limited number (several dozen, probably up to 100-200) of sequencers, supported by a substantial amount of capital delegated to sequencers by other token holders. In fact, the amount of delegated capital is likely to dominate the capital owned by the sequencers³⁴.

So, the fate of the distributed ledger will depend on the social consensus among these dominant players, such as major crypto exchanges, established L2 chains, and other capital custodians that attract other capital through delegation by non-sequencing token holders.

The bootstrap process of such a network begins with the distribution of the genesis supply to a selected group of initial token holders, typically around half a dozen to a dozen. These initial token holders will launch sequencers following the initial coin offering (ICO). The further decentralization of the network will then be driven by the dynamics of the market.

11 Spamming prevention

By *spamming*, we mean all kinds of DDoS-like or *storage bloat* attack that aims to overwhelm the network and disrupt its operation. We identify several different targets for such attacks and respective countermeasures.

³³Despite of the imprecise definition and speculative nature of the very idea of the *social consensus*

³⁴we can see strong analogies with how banking sector operates, which normally employs much more leveraged capital than equity in their balance sheets

In general, we rely on two main principles for the spamming-prevention: Sybil protection and limit on transaction-per-second rate per user.

The *Sybil protection* means, that in related attack vectors, the attacker will need to split its holdings among many different fake token holders (addresses) and that will incur cost of storage deposit (see below).

11.1 Spamming the ledger state (state bloat)

Ledger state spamming refers to the act of issuing many small-amount outputs, commonly known as **dust**. It is also known as the *state bloat* and is a potential attack vector. The large amount of dust is highly undesirable because it inflates the size of ledger state with a large number of useless UTXOs that never move, because the cost of consumption exceeds the value of locked tokens.

There are well-known strategies to prevent the dusting of the ledger state. The most efficient method is to enforce a minimal number of tokens on each output, based on the size of it in bytes. This is known as a **storage deposit**. For a token holder, the storage deposit becomes a minimal amount of its holdings. The storage deposit is "refunded" when multiple outputs are compacted into one output.

Proxima adopts the same strategy for dust prevention by enforcing a storage deposit in mandatory output constraints. The token cost per byte is typically a constant in the ledger. However, it may also depend on other deterministic variables, such as the total number of outputs in the ledger state. This allows the cost per byte to increase as the number of outputs approaches certain limits.

The minimal storage deposit may lead to suboptimal consequences in the context of tag-along fees, which may be very small or even zero. Using an ordinary *chain-locked* output as a tag-along output, a portion of the output is essentially paid as a fee to the sequencer. This can potentially create problems, such as:

- The fee cannot be less than the storage deposit, which may result in an excessively high fee;
- If, for some reason, the target sequencer never consumes tag-along output, but the transaction is recorded in the ledger for other reasons, the storage deposit may be lost for the sender.

To address the problem, a special type of lock constraint script called the tag-along lock script is introduced. It possesses the following properties:

- There is no minimum amount for the output; it can also be a zero-amount output.
- The target chain can consume a tag-along output for the first 12 slots (approximately 2 min).
- If it is not consumed within 12 slots, the sender can unlock it for the next 100 slots. This allows the sender to recover any unused fee.
- If the output is still not consumed, it becomes consumable by any transaction, enabling a "vacuum cleaning" process to remove any remaining dust.

11.2 Spamming the ledger

By sending tokens in a consume/produce loop, one can issue an overwhelming number of chained transactions that would all be included in the ledger on the UTXO tangle yet without spamming the ledger state. That could negatively impact node performance.

To prevent this attack vector, we introduce the **transaction pace** constraint for transaction timestamps. The *transaction pace* is a ledger constant that defines the minimum number of ticks between consumed and consumed transactions, as well as between endorsing and endorsed transactions. This limits the number of chained transactions that can fit in one slot. It is reasonable to have different paces for sequencer milestones and user transactions: smaller for sequencers and more significant for users³⁵.

 $^{^{35}}$ in the testnet implementation sequencer milestone pace is 1 tick, non-sequencer transaction pace is 25 ticks (10 transactions per slot)

11.3 Spanning the UTXO tangle

Spamming with conflicts cannot be prevented by ledger constraints, as an attacker could produce potentially unlimited amounts of double-spends from one output and post them to the UTXO tangle. In this way, UTXO tangle will have to insert an unbounded number of vertices. It is an attach vector.

Our approach to prevent spamming the UTXO tangle is to implement rate limits per user (per token holder). This is possible because each transaction (which also is the message between nodes) is signed and identified by the sender's public key.

The nodes are responsible for enforcing the rate limits. If a node receives several transactions from the same sender in a real-time period equal to the transaction pace according to its local clock, subsequent transactions from the user are delayed as a form of punishment. The strategy must be applied subtly; for example, transactions should not be punished with delay if they were pulled by the node itself.

Repeated transactions with the same small interval will cause them to be orphaned. If, due to asynchronicity of the network, some transaction will be removed from some nodes and will remain on other nodes, the consistency of the tangle will be restored by the routine *solidification mechanism*. This is possible because *cooperative consensus*, being a *probabilistic consensus* with non-deterministic finality, does not rely on the concepts of transaction being confirmed or rejected.

This punishing strategy would limit transaction rates per token holder to, for example, one transaction per second or even less, which is reasonable for non-sequencer transactions. The natural Sybil-protection of token holders and minimum storage deposit means that every attempt to bypass the rate limiter by creating many accounts will have the cost for the attacking entity.

Determining the optimal constants for the minimum storage deposit and the rate limits is subject to simulation and modeling.

Vilnius, 2024, 2025

Glossary

- baseline state also, baseline ledger state. A chosen ledger state, from which the past cone of certain transaction T can be built by incrementally applying transactions. Baseline state is usually specified as a branch transaction. For a given T, more than one possible baseline states exist and they form a chain of branches. Genesis ledger state can be a baseline for any T in the UTXO tangle. In the context of sequencer milestone T, the baseline state is assumed to be a branch transaction with the latest timestamp in the past cone of T.
- **BFT** Byzantine Fault Tolerant consensus protocol, which stems from seminal works of Lamport et al.³⁶. We assume BFT is inherently based on globally known set of participants, also known as committee. The PoS systems at their core are usually built around BFT consensus protocols.
- biggest ledger coverage is a rule followed by sequencers in the cooperative consensus. Sequencers produce sequencer transactions by maximizing their ledger coverage. In Proxima, biggest ledger coverage rule plays same role as the longest chain rule in the PoW consensus.
- blockchain is a data structure, which represents a tree of blocks, whereas each block represents a deterministic update to the ledger. Blockchain always have single longest chain of blocks which represents the most probable consensus ledger state. Blocks which does not belong to the longest chain are ultimately orphaned, i.e. are not included into the history of the ledger. The crypto ledger and DLT are commonly used as synonyms of blockchain in most contexts.
- branch inflation bonus is an enforced verifiably random value of inflation on the branch transaction.
- branch transaction also branch. A sequencer transaction on a slot edge. Branch transaction represents a ledger state committed to the database of the node in the form of the Merkle root of the ledger state. Branch transactions are used as baseline states of sequencer transactions. Two branch transactions, when one is not a descendant of another, are conflicts by design, i.e. consumes same output in their past cones.
- **chain** in the context of the UTXO tangle, a sequence of chained transactions. Chains cannot be "forked" in the ledger due to the chain constraints.
- **chain constraint** is a specific validity constraint script attached to the UTXO. It is tagged with unique *ID*, which becomes the immutable *ID* of the chain. *Chain constraint* enforces every consuming transaction to produce exactly one successor: a chained output with the same *ID*.
- **chained output** is a UTXO with chain constraint attached to it. *Chained output* represents a persistent non-fungible asset on the ledger, uniquely identified by the *chain ID*.

chained transaction is a transaction which produces or consumes a chained output.

conflict see double-spend.

cooperative consensus is a principle of probabilistic consensus introduced in this paper. It preserves permissionless decentralization without employing PoW.

crypto ledger in the context of this paper, a synonym of DLT.

- **DAG** directed acyclic graph, a mathematical model for partially ordered structures. In the context of crypto ledgers, it is used as an alternative to the totally ordered structure of the blockchain.
- delegation Making tokens available to the sequencer so that it could include them into the ledger coverage of their transactions but without possibility to steal them.
- deterministic is a trait in the distributed system, which assumes that every participant perceives (interprets) a particular data structure or other things exactly the same way.

 $^{^{36}}$ The Byzantine Generals Problem https://dl.acm.org/doi/10.1145/357172.357176

- **DLT** stands for the *Distributed Ledger Technology*, a generalization of terms blockchain and crypto ledger.
- double-spend also conflict. It is a situation when several transactions consume same UTXO. Double-spend can't happen in a consistent ledger. The ledger is always conflict-free, however the UTXO tangle commonly contains multiple conflicts. Each double-spend means "fork", a split of the ledger to several conflicting ledgers.
- endorsement is an asymmetric relation (a directed edge in the DAG) between two sequencer transactions. In addition to the consumption relation between UTXO transactions, endorsements form edge set of the DAG. Endorsements in the Proxima ledger model is en extension of the well known UTXO ledger models such as the ones used by of Bitcoin and Cardano (EUTXO). Technically, endorsement is a hash of the parent transaction and is part of the signed data of the transaction.
- genesis ledger state a list of UTXOs, from which the UTXO tangle and, therefore, any other ledger state in it, can be build by incrementally adding transactions.
- **inflation** creating tokens on the ledger "out of thin air", as enabled by the mechanism of chains. Inflation increases total supply of tokens on the ledger state. See Section 7.
- **ledger** in general, is a set of transactions, which transforms genesis ledger state to a particular ledger state. UTXO ledger consists of UTXO transactions.
- **ledger coverage** is a deterministic value, calculated for each sequencer transaction. It is a sum of amounts of UTXOs consumed by the past cone of the sequencer transaction in its baseline state. See more in 2.1.
- ledger state in general, is a list of accounts or non-fungible assets with their corresponding owners.

 Ledger state of the UTXO ledger is a set of UTXOs. Past cone of every vertex of the UTXO tangle represents a ledger and a ledger state.
- ledger time is a logical clock, similar to block height. Smallest value of the ledger time axis is one tick.
- **liquidity** is the ability to convert fungible crypto tokens native to the ledger to fiat currency and/or goods any time and in a permissionless way. Liquidity of the crypto token is equivalent to saying that the token has real world value.
- Nakamoto consensus is usually used as a synonym of probabilistic consensus. The Nakamoto consensus has the trait of permissionless decentralization. Proxima introduces the cooperative consensus, a Nakamoto consensus which does not use PoW.
- **non-deterministic** is the opposite to being deterministic. i.e. perception of a data structure depends on the participant and the random factors.
- **orphaned** means ultimately not included into the ledger of consideration. In a probabilistic consensus, being orphaned is a non-deterministic trait.
- **output** in the context of the UTXO ledger model, it is a synonym of UTXO.
- past cone is a sub-graph of the UTXO tangle, reachable from a certain vertex. Usually it is considered with respect to a chosen baseline state. In the latter case, all transactions which belong to the baseline state, are considered *rooted* and are excluded from the past cone of consideration. Past cone is deterministic, i.e. when fully reconstructed (solidified), it is perceived equally by all participants in the asynchronous distributed system.
- permissionless decentralization is a trait of a distributed crypto ledger where consensus on the ledger state is achieved by a permissionless, unbounded and generally unknown set of participants. We see this trait as the defining trait of the Nakamoto consensus. PoS crypto ledgers usually does not have this trait.

PoS proof-of-stake, a consensus principle used in distributed crypto ledgers. By our definition, it includes dPoS (delegated PoS) and other variations. We assume PoS requires Byzantine agreement on the stakes of participants, therefore inherently rely on BFT consensus protocols (admittedly, there may be broader definitions of PoS).

PoW proof-of-work, a principle of probabilistic consensus introduced by Satoshi Nakamoto in Bitcoin.

probabilistic consensus is a consensus principle which makes a set of participants converge to the same perception of the ledger state with big probability but without guarantee of reaching it. It is different from the BFT consensus due to assumed unbounded and non-deterministic set of participants in the consensus.

sequencer is a particular strategy of the token holder on the Proxima ledger. It allows the token holder to gain inflation and other rewards by pro-actively consolidating other UTXO transactions into the ledger state through cooperation with other token holders. Technically, the sequencer is a program, which have access to the private key of the token holder and builds chain of sequencer milestones on behalf of the token holder. See Section 8.Sequencing.

sequencer milestone is a chained output with additional sequencer constraints on it (see in the text).

Sequencer milestones form sequencer chain. Sequencer milestones are issued by sequencers.

sequencer transaction a transaction which produces a sequencer milestone.

slot is 128 ticks on the ledger time axis.

stem output or *stem* is a UTXO with special *stem constraint* on it. Each branch transaction consumes exactly one stem output (predecessor) and produces exactly one successor of it. This makes all branch transactions conflicting. The purpose of the *stem* is to enforce tree structure among branches.

tag-along means sending small amount, a tag-along fee to a sequencer of choice to motivate it to include the transaction into its ledger. The tag-along fee is sent as an amount in the tag-along output.

tag-along fee small amount on the UTXO, a fee ("bribe"), which motivates sequencer to consume the output.

tag-along output is an UTXO with the amount of tag-along fee sent to a sequencer.

tick is the smallest value on the ledger time axis.

timestamp is a value of the ledger time stored as a part of the transaction. Timestamp is 0 ticks at genesis. It is said timestamp τ is on the slot edge when τ mod 128 = 0.

token holder is an entity which controls assets on the ledger with their private keys.

transaction in the context of Proxima, it is a UTXO transaction: a deterministic prescription which transforms a ledger state by removing particular UTXOs (consumed outputs) from it and creating new UTXOs (produced outputs) on the next one.

transaction DAG is a DAG with transactions as vertices. In this paper, it is UTXO tangle. In contrast to the $block\ DAG$, the $transaction\ DAG$ is built by token holders rather than $block\ producers$.

UTXO stands for Unspent TransaXtion Output, an one-time non-fungible asset on the ledger state, controlled by some token holder. In many contexts it is a synonym of output. See 3.1.

UTXO ledger is a name of the model of the crypto ledger, where ledger state consists of **UTXOs**. It is an alternative to the **account-based** ledger model, where ledger state consists of accounts.

UTXO tangle is a transaction DAG with output consumption and endorsement relations as its edges. It is the main data structure of the cooperative consensus and an alternative to blockchain. Past cone of every vertex of the *UTXO tangle* represents a consistent UTXO ledger.

validity constraint or just constraint is a validation script (formula) in *EasyFL* language, an immutable part of the UTXO. It is evaluated in the context of the transaction, which consumes or produces it. A transaction is valid if and only if all constraints in its context evaluates to *true*.