MolReFlect: Towards In-Context Fine-grained Alignments between Molecules and Texts

Jiatong Li¹ Yunqing Liu¹ Wei Liu^{2,3} Jingdi Lei³ Di Zhang³ Wenqi Fan¹ Dongzhan Zhou³ Yuqiang Li³ Qing Li¹

¹The Hong Kong Polytechnic University ²Shanghai Jiao Tong University

³Charachai ALLah

³Shanghai AI Lab

{jiatong.li, yunqing617.liu}@connect.polyu.hk, captain.130@sjtu.edu.cn,

kyrie.jd.lei@gmail.com, di.zhang@ustc.edu

wenqifan03@gmail.com, {zhoudongzhan, liyuqiang}@pjlab.org.cn, csqli@comp.polyu.edu.hk

Abstract

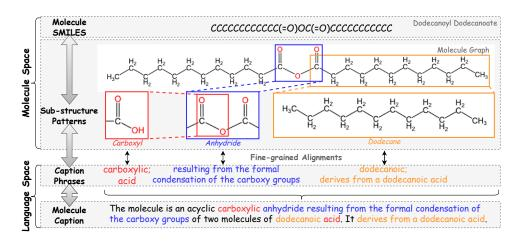
Molecule discovery is a pivotal research field, impacting everything from the medicines we take to the materials we use. Recently, Large Language Models (LLMs) have been widely adopted in molecule understanding and generation, yet the alignments between molecules and their corresponding captions remain a significant challenge. Previous endeavours often treat the molecule as a general SMILES string or molecular graph, neglecting the finegrained alignments between the molecular substructures and the descriptive textual phrases, which are crucial for accurate and explainable predictions. In this case, we introduce MolRe-Flect, a novel teacher-student framework designed to contextually perform the moleculecaption alignments in a fine-grained way. Our approach initially leverages a larger teacher LLM to label the detailed alignments by directly extracting critical phrases from molecule captions or SMILES strings and implying them to corresponding sub-structures or characteristics. To refine these alignments, we propose In-Context Selective Reflection, which retrieves previous extraction results as context examples for teacher LLM to reflect and lets a smaller student LLM select from in-context reflection and previous extraction results. Finally, we enhance the learning process of the student LLM through Chain-of-Thought In-Context Molecule Tuning, integrating the fine-grained alignments and the reasoning processes within the Chain-of-Thought format. Our experimental results demonstrate that MolReFlect enables LLMs like Mistral-7B to significantly outperform the previous baselines, achieving SOTA performance on the ChEBI-20 dataset. This advancement not only enhances the generative capabilities of LLMs in the molecule-caption translation task, but also contributes to a more explainable framework.

1 Introduction

Molecules are the fundamental units of matter, which normally consist of atoms held together by chemical bonds. In various chemical and biological processes, molecules play a critical role in participating in reactions (Grozinger and Schreiber, 2002), transmitting signals (Raymo and Giordani, 2001), and maintaining the structure and function of living organisms (Konieczny et al., 2023). It is important to study molecules and their properties, which could benefit a wide range of fields, including Pharmacology (Keiser et al., 2010), Agriculture (Twyman et al., 2003; Basaran and Rodríguez-Cerezo, 2008), Material science (Higuchi et al., 2023), and Environmental Ecology (Nguyen et al., 2017; Valavanidis et al., 2006).

As molecules can be represented by textual systems like SMILES (Weininger, 1988) and SELF-IES (Krenn et al., 2020), it is natural to adopt Large Language Models (LLMs) in molecule-related tasks (Zhang et al., 2024). Specifically, LLMs could predict the molecular properties based on the SMILES or SELFIES representations and generate molecules with desired properties, making them helpful assistants for chemists. Correspondingly, (Edwards et al., 2022) propose the moleculecaption translation task to bridge the gap between molecular and natural language space, which includes molecule captioning (Mol2Cap) and textbased de novo molecule generation (Cap2Mol). In addition to text, several multi-modal methods, like MoMu (Su et al., 2022) and MolCA (Liu et al., 2023), have been explored by introducing extra information from different modalities to the LLMs. However, challenges still exist in the alignments between molecules and texts.

Current methods typically require an extra modality alignment stage, which suffers from the lack of high-quality molecule-caption pairs. Furthermore, these methods still treat the whole molecule as a general textual string or molecular graph, neglecting the granularity of alignments and the explainability of their methods. Specifically, sub-structures in the molecule, such as functional



groups, exactly determine the characteristics of the molecule described in the molecule caption. Similarly, the characteristics described in the molecule caption also directly refer to specific sub-structures of the molecule. For example, as shown in Figure 1, the molecule *Dodecanoyl Dodecanoate* is the reaction production of the formal condensation of two dodecanoic acids, which turns two carboxyls (RC(=O)OH) into an anhydride (RC(=O)OC(=O)R). Thus, it has an anhydride group and there are 12 carbon atoms on each side of the central oxygen atom. If LLMs could notice these patterns, they are more likely to make accurate predictions. In this case, it is crucial to pay attention to the fine-grained alignments between molecules and texts by focusing on decisive sub-structures and caption phrases. Nevertheless, few works have paid attention to refining the granularity of alignments between molecular sub-structures and their corresponding descriptive texts, as such fine-grained alignments often require domain experts for the labelling, which is both costly and time-consuming.

To resolve the above challenges, we propose MolReFlect, a teacher-student framework inspired by reflection tuning (Li et al., 2024b), which enables a larger teacher LLM to collaborate with a smaller student LLM for in-context fine-grained alignments in the molecule-caption translation task. The detailed model structure is shown in Figure 3. Generally, MolReFlect includes three stages: Zero-shot Alignment Extraction, In-Context Selective Reflection, and Chain-of-Thought In-Context Molecule Tuning (CoT-ICMT). Initially, the larger teacher LLM generates zero-shot alignments by extracting important phrases from the molecule SMILES representations or molecule captions and implies them to corresponding characteristics or sub-structure patterns in a zero-shot manner. To improve the quality of the alignments, we further introduce In-Context Selective Reflection, which first retrieves similar samples and their corresponding zero-shot alignments as in-context few-shot examples so that the teacher LLM can reflect on them and then refine its responses. Following this, the student LLM selects between the zero-shot alignments and reflected alignments with lower perplexities to ensure that they could understand the knowledge taught by the teacher LLM and further relieve the noises in the alignments. Finally, to help the student LLM better learn from the fine-grained alignments, we develop a new finetuning paradigm, Chain-of-Thought In-Context Molecule Tuning (CoT-ICMT). By reformatting the context examples within a thought chain of $input \rightarrow alignments \rightarrow target$, the reasoning capabilities of LLMs can be better utilized.

To verify the effectiveness of our method and study the mechanisms behind MolReFlect, we design a series of experiments on the ChEBI-20 dataset (Edwards et al., 2022). Experimental results have shown that our method achieves state-ofthe-art (SOTA) performance against all the baseline methods in both the Mol2Cap and Cap2Mol tasks. Meanwhile, the ablation studies also demonstrate the effectiveness and mechanism of different stages in MolReFlect. Furthermore, detailed case studies are provided in Appendix C to explain how the finegrained alignments between molecules and texts improve the overall performance on the moleculecaption translation task with real cases. To summarize, our contributions mainly lie in:

- MolReFlect explores the fine-grained alignments between molecules and texts in a human-free manner. Our method can work with general LLMs without domain-specific pre-training, providing a new solution to relieve the data hunger in the biochemical field.
- By integrating fine-grained alignments into the fine-tuning process of LLMs in the molecule-caption translation task, MolRe-Flect contributes to a more explainable framework, helping LLMs better understand the translation process between molecules and texts.
- MolReFlect achieves the SOTA performance in the molecule-caption translation task without introducing extra modalities and intricate structures, further demonstrating the importance of in-context fine-grained alignments between molecules and texts.

2 Related Work

LLMs have demonstrated great potential in Molecule Discovery, including molecule understanding (Qian et al., 2023), optimization (Ye et al., 2023), and generation (Irwin et al., 2022). To align molecule representation with natural language texts, the MoIT5 study first proposed the molecule-caption translation task, introducing a new dataset, ChEBI-20, with pairs of molecule SMILES representations and their textual captions that describe the structural patterns and chemical properties (Edwards et al., 2021). Subsequent research has intensified the focus on this task, branching out in two primary directions.

On one trajectory, the research leverages the incontext learning capability of LLMs and the similarity principle of molecules to help LLMs learn the molecule-text alignment in context (Li et al., 2023a). Advancing this approach, ICMA has developed In-Context Molecule Tuning (ICMT), significantly enhancing the capabilities of LLMs in the molecule-caption translation task and reducing the reliance on domain-specific pre-training (Li et al., 2024a). Concurrently, the other works involve incorporating additional information from different modalities into LLMs. For instance, MoMu (Su et al., 2022) adopts contrastive learning to align the output distribution of the text encoder with the graph encoder, while the CLIP structure (Radford et al., 2021) is not good at generative tasks. In this case, MolCA (Liu et al., 2023) introduce the 2D molecular graph with a Q-Former structure (Li et al., 2023b) to enhance the performance of LLMs in the molecule captioning task. However, the 2D molecular graphs do not actually bring extra information. as the conversion between the molecule SMILES representation and its molecule graph is lossless. Meanwhile, 3D-MoLM (Li et al., 2024c) adopts the similar Q-Former structure, but introduces 3D molecule information to LLMs. However, the 3D information generated by RDKit (Landrum, 2013) is not accurate enough and is not closely related to the molecule properties described in molecule captions.

3 Preliminaries

Initially, we explain the differences between three previous fine-tuning paradigms illustrated in Figure 2 (a-c), including Naive-Supervised Fine-tuning, Instruction Tuning (Wei et al., 2021), and Incontext Molecule Tuning (Li et al., 2024a). Generally, given an LLM and its parameters θ , supposing that the training set is D and $(x, y) \in D$ denotes a molecule-caption pair from the training set, the LLM ought to generate the response $y \sim p_{\theta}(.|x)$ based on the input text x. Notably, in this paper, xrefers to both the input molecule and input caption, while y refers to the corresponding target caption and target molecule. Naive supervised fine-tuning (naive-SFT) learns the mapping from input to target $x \to y$ directly. Accordingly, the loss function of naive-SFT could be represented as follows:

$$L^{nft}(\theta) = \sum_{(x,y)\in D} \left[-\log p_{\theta}(y|x) \right].$$
(1)

Different from naive-SFT, Instruction Tuning (Wei et al., 2021) introduces instructions to guide the generation of LLMs. Normally, instructions contain task-related information such as role identification and additional knowledge. Formally, given the task instruction I, the loss function of Instruction Tuning can be denoted as:

$$L^{it}(\theta) = \sum_{(x,y)\in D} \left[-\log p_{\theta}(y|x,I) \right].$$
 (2)

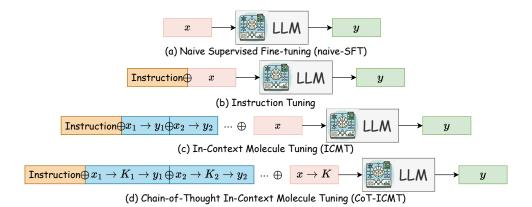


Figure 2: Comparisons of four different fine-tuning paradigms, including (a) Naive Supervised Fine-tuning (naive-SFT), (b) Instruction Tuning (Wei et al., 2021), (c) In-Context Molecule Tuning (ICMT) (Li et al., 2024a), and (d) our proposed Chain-of-Thought In-Context Molecule Tuning (CoT-ICMT).

Inspired by In-Context Tuning (Chen et al., 2022), (Li et al., 2024a) take a step further and propose In-Context Molecule Tuning (ICMT) as a crucial stage of In-Context Molecule Adaptation (ICMA), which introduces n similar molecule-caption examples $\{(x_i, y_i)\}_{i=1}^n \subset D$. Therefore, the LLM will make predictions based on the text content $C_{x \to y} = \{\mathcal{P}(x_i, y_i)\}_{i=1}^n$ and the mappings $F_{x \to y} = \{f_i := x_i \to y_i\}_{i=1}^n$ behind the context examples, where \mathcal{P} denotes the prompt template. Thus, as illustrated in Figure 2 (c), the loss function of ICMT can be written as:

$$L^{icmt}(\theta) = \sum_{(x,y)\in D} \left[-\log p_{\theta}(y|x, [C_{x\to y}, F_{x\to y}], I) \right],$$
(3)

4 MolReFlect

In this section, we introduce the MolReFlect framework. As depicted in Figure 3, MolReFlect employs a teacher-student architecture, where an advanced (larger) language model serves as the teacher, and a less sophisticated (smaller) language model acts as the student. The teacher LLM collaborates with the student LLM to fine-grain the in-context alignment between molecules and texts, thereby enhancing the overall efficacy in the molecule-caption translation task. The MolReFlect framework is organized into three principal stages: Zero-Shot Alignment Extraction, In-Context Selective Reflection, and CoT-ICMT. We proceed to elaborate on each of these stages in sequence.

4.1 Zero-shot Alignment Extraction

Previously, the molecule-caption translation task treats a molecule as a general SMILES string m and

tries to let LLMs learn the direct mappings $m \leftrightarrow c$ between the molecule SMILES string m and the textual caption c. To refine the alignments, several multi-modal methods like MolCA (Liu et al., 2023) have been proposed to incorporate molecule graph information g_m and learn the direct mapping $(m, g_m) \rightarrow c$ for the Mol2Cap task. Nevertheless, these methods still treat the molecule as a general SMILES sequence or molecular graph while ignoring the significance of detailed molecular substructures.

Instead of directly learning the mappings from molecules to captions, MolReFlect aims to extract fine-grained alignments K between the molecule SMILES strings and molecule captions, thereby learning the mapping chains $m \to K \to c$ and $c \rightarrow K \rightarrow m$. Typically, the fine-grained alignments should be labeled by professional chemists, which is not only challenging but also financially prohibitive. As a result, LLMs have emerged as a viable alternative due to their advanced reasoning capabilities and a certain degree of chemical knowledge. Within MolReFlect, we have developed a zero-shot prompting strategy to empower the teacher LLM to engage in chain-of-thought (CoT) reasoning (Wei et al., 2022). This allows the teacher LLM to distill critical fragments from the molecule SMILES representations or captions, offering implications to their corresponding properties or sub-structure patterns. Formally, we have:

$$K_c^0 = p_{\theta_T}(.|c,I), \ K_m^0 = p_{\theta_T}(.|m,I),$$
 (4)

where θ_T represents the parameters of the larger teacher LLM, *I* is the CoT instruction, and K_c^0 and K_m^0 signify the alignments extracted in a zero-shot manner from the molecule caption and SMILES

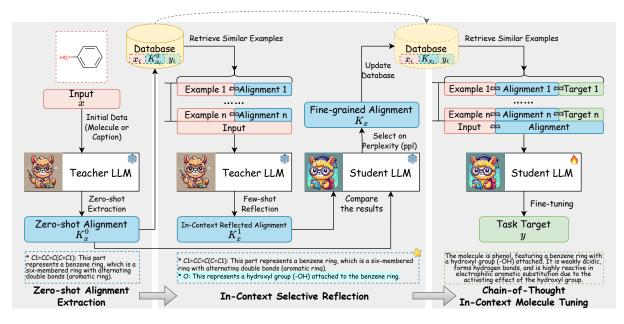


Figure 3: The overall framework of MolReFlect.

string, respectively.

4.2 In-Context Selective Reflection

Despite the powerful capabilities of LLMs, they can still generate answers with hallucinations (Yao et al., 2023). Their knowledge of chemistry is also limited due to the absence of domain pretraining on chemical corpora, which can introduce noises into the zero-shot alignments. To mitigate these potential noises and enhance the quality of zero-shot alignments, we propose a strategy that allows the larger teacher LLM to self-reflect on the zero-shot extraction results through in-context few-shot learning, where the previous zero-shot alignments are retrieved by similarity and serve as context examples for reflection. From the perspective of the molecular similarity principle, we do not calculate the similarity among the fine-grained alignments but follow the retrieval strategy adopted in (Li et al., 2024a). For caption-based retrieval, we calculate the caption similarities based on the BM25 algorithm (Robertson et al., 2009) and retrieve top n similar captions $\{c_1, c_2, ..., c_n\}$ ranked by the BM25 scores and their corresponding zeroshot alignments $\{K_{c_1}^0, K_{c_2}^0, ..., K_{c_n}^0\}$ for the input caption c to form the context examples C_c :

$$C_c = \{ (c_1, K_{c_1}^0), (c_2, K_{c_2}^0), ..., (c_n, K_{c_n}^0) \}$$
(5)

Similarly, for molecule retrieval, we employ a pre-trained Mole-BERT (Xia et al., 2022) as the graph encoder and calculate the cosine similarities between the molecule graph embed-

dings. Top *n* similar molecules $\{m_1, m_2, ..., m_n\}$ and their corresponding zero-shot alignments $\{K_{m_1}^0, K_{m_2}^0, ..., K_{m_n}^0\}$ are retrieved for the input molecule *m* as the context examples C_m :

$$C_m = \{ (m_1, K_{m_1}^0), (m_2, K_{m_2}^0), ..., (m_n, K_{m_n}^0) \}$$
(6)

Based on the input c or m, context examples C_c or C_m , and instruction I, we could obtain the incontext reflected alignments K_c^1 or K_m^1 through the teacher LLM. Notably, the zero-shot alignments of the current input are not wrapped into the context to prevent the LLM from directly repeating it, and maintain consistent prompt formats across all instances:

$$K_{c}^{1} = p_{\theta_{T}}(.|c, C_{c}, I), \ K_{m}^{1} = p_{\theta_{T}}(.|m, C_{m}, I), \quad (7)$$

However, the context examples might also introduce noises that could misguide the reflection process, potentially leading to a decline in the quality of the reflected alignments K^1 compared to the zero-shot alignments K^0 . Furthermore, the alignments generated by the teacher LLM can sometimes be too complex for the smaller student LLM to comprehend. Therefore, choosing the superior one between K^0 and K^1 is essential. To avoid possible information leaks, an unsupervised metric is required for selection. Specifically, we adopt the perplexity ppl as the metric from the information theory perspective:

$$ppl(K_x, x) = \log\left[-p_{\theta_S}(K_x|x)\right], \qquad (8)$$

where x is the input, K_x denotes the corresponding alignments, and θ_S is the original parameters of the smaller student LLM. Higher perplexity scores suggest the presence of information that conflicts with the existing knowledge of LLMs. Therefore, the student LLM used for perplexity calculation is better to have some chemical knowledge like Galactiva-125M (Taylor et al., 2022) and can be different from the student LLM used for CoT-ICMT. Between the zero-shot alignment and the in-context reflected alignment, the one with lower perplexity will be selected:

$$K_{c} = \begin{cases} K_{c}^{0} & \text{if } \operatorname{ppl}(K_{c}^{0}, c) < \operatorname{ppl}(K_{c}^{1}, c), \\ K_{c}^{1} & \text{elsewise}, \end{cases}$$

$$K_{m} = \begin{cases} K_{m}^{0} & \text{if } \operatorname{ppl}(K_{m}^{0}, m) < \operatorname{ppl}(K_{m}^{1}, m), \\ K_{m}^{1} & \text{elsewise}, \end{cases}$$

$$(10)$$

4.3 Chain-of-Thought In-Context Molecule Tuning

While it is technically possible to leverage finegrained alignments as contexts to allow the larger teacher LLM to generate final predictions directly in a CoT manner, the teacher LLM still lacks specialized pre-training on chemical corpora and is unfamiliar with the specific output distribution of the dataset. Consequently, directly querying the larger teacher LLM for final generations usually leads to unsatisfactory results. Furthermore, the cost of directly fine-tuning the larger teacher LLM is prohibitively high, making it unaffordable for most institutions. Instead, we fine-tune the smaller student LLM to learn from the fine-grained alignments provided by the larger teacher LLM. Notably, in this phase, we prioritize the reasoning capabilities of the student LLM over their knowledge of chemistry, so it can differ from the student LLM used to calculate perplexity.

In contrast to In-Context Molecule Tuning (Li et al., 2024a), CoT-ICMT organizes the finegrained alignments of both the input x and the context examples C_x into the CoT format. This CoT format empowers LLMs to learn from the finegrained alignments and the reasoning processes behind the context examples, thereby facilitating more explainable training. During the process of CoT-ICMT, top-n similar examples are retrieved via the same retrieval strategies mentioned in Section 3.2 and then organized into the context with the CoT format to fine-tune the parameters of the smaller student LLM. Formally, similar to Eq. 3, the loss function can be represented as follows:

$$L^{\alpha t-i c n t}(\theta) = \sum_{(x,y) \in D} \left[-\log p_{\theta}(y|x, K_{x}, [C_{x \to K_x \to y}, F_{x \to K_x \to y}], I) \right],$$
(11)

where K_x denotes the fine-grained alignments of input x, $C_{x \to K_x \to y} = \{\mathcal{P}(x_i, K_{x_i}, y_i)\}_{i=1}^n$ represents the text content of context examples organized by the CoT format prompt \mathcal{P} , and $F_{x \to K_x \to y} = \{f_i := x_i \to K_{x_i} \to y_i\}_{i=1}^n$ denotes the mapping chains behind the context examples, which map the original inputs to the fine-grained alignments and then further map the fine-grained alignments to the final targets.

5 Experiments

In this section, we first present our experiment setups and compare MolReFlect against existing baselines. Then, we conduct a series of ablation experiments to validate our proposed framework, focusing on the following specific research questions: (**RQ1**) <u>Do fine-grained alignments</u> improve the performance in the molecule-caption translation task, and if so, how? (**RQ2**) <u>Why</u> is it necessary to reflect and select between the zero-shot alignments and in-context reflected alignments? (**RQ3**) <u>What is the necessity of</u> adopting a teacher-student framework?

5.1 Experiment Setups

Implementation Details. For the larger teacher LLM, we adopt the powerful Llama-3-70B-Instruct model (Dubey et al., 2024), as its competitive performance against GPT-4 (Achiam et al., 2023) makes it well-suited for the role of teacher. For the smaller student LLM, we mainly adopt Mistral-7B-Instruct-v0.2 (Mistral-7B for short) (Jiang et al., 2023) for fair comparisons to ICMA (Li et al., 2024a). In this work, we focus on the ChEBI-20 dataset (Edwards et al., 2022) and all the experiments are conducted on Nvidia RTX A6000 and A100 GPUs. Appendix A provides more implementation details and hyper-parameter lists.

Metrics. Regarding the evaluation metrics, we adopt the same settings as ICMA. We employ translation metrics for the Mol2Cap task, including BLEU-2,4 scores, ROUGE-1,2,L scores, and ME-TEOR scores. Higher values in these metrics indicate that the generated molecule captions are more aligned with the ground truth. For the Cap2Mol

task, we employ a combination of translation and molecule-specific metrics for evaluation, which includes BLEU, Exact Match, Levenshtein, three Molecule Fingerprints scores, and a validity score. Except for the Levenshtein score, where a lower value is preferable, higher scores across these metrics generally signify better model performance.

5.2 Overall Performance Comparison

We compare our method with the baseline models across the two sub-tasks of the ChEBI-20 dataset. Specifically, we select MolT5-large (Edwards et al., 2022), MolReGPT (Li et al., 2023a), MolCA (for the Mol2Cap task only) (Liu et al., 2023), BioT5 (Pei et al., 2023), and ICMA (Li et al., 2024a) as the baseline models. Notably, we adopt Mistral-7B as the smaller student LLM in the CoT-ICMT stage of MolReFlect. The overall results are presented in Table 1 for the Mol2Cap task and in Table 2 for the Cap2Mol task. We will proceed to discuss the outcomes for each sub-task individually.

Mol2Cap Task. As indicated in Table 1, MolRe-Flect achieves the top scores across all evaluation metrics. Significantly, with the same backbone model Mistral-7B, MolReFlect obtains a BLEU-2 score of 0.676 and a BLEU-4 score of 0.608, representing improvements of 3.8% and 4.6% over ICMA, while maintaining superior ROUGE scores. In comparison to domain-specific pre-training approaches such as BioT5 and multi-modal strategies like MolCA, MolReFlect still exhibits superior performance using a general-purpose LLM without any extra domain-pre-training or modality alignment stages, thereby underscoring the importance of in-context fine-grained alignments between molecules and texts.

Cap2Mol Task. As evidenced in Table 2, Mol-ReFlect also exhibits superior performance in the Cap2Mol task. Compared to previous baselines such as ICMA, MolReFlect achieves a BLEU score of 0.903 and generates a remarkable 51% exact matched molecules while obtaining a lower Levenshtein score. Moreover, MolReFlect achieves the highest molecule fingerprint scores, indicating that the generations are more similar to the ground truths. Only the validity of generations is slightly below the 100% validity of BioT5, as MolReFlect employs the SMILES representation of molecules. However, using SMILES strings offers the advantage of requiring an extension of the tokenizer vo-

cabulary, which preserves the information from pre-training, and this limitation can be addressed through various sampling and string-filtering strategies. Given the size of the test set, the validity of MolReFlect is quite satisfying, with only 60 incorrect SMILES out of 3300 generations.

Therefore, across both the Mol2Cap and Cap2Mol tasks, MolReFlect consistently demonstrates state-of-the-art or comparable performance, affirming the effectiveness of our approach.

5.3 Ablation Study & Discussion

To enable a better understanding of MolReFlect, we conduct a series of ablation studies to resolve the research questions that have been raised for discussion.

RQ1: Do fine-grained alignments improve the performance in the molecule-caption translation task, and if so, how?

For this question, we conduct an ablation study on MolReFlect by removing context examples and fine-grained alignments, downgrading MolRe-Flect to Instruction Tuning and ICMT, respectively. Meanwhile, we also provide the naive-SFT performance of Mistral-7B. The results are presented in Table 3 and Table 4. It is evident that the naive-SFT results are actually unsatisfying as Mistral-7B lacks specific pre-training on chemical corpora. Meanwhile, when only the context examples are removed, the performances drop slightly but attain a BLEU-4 score of 0.539 on the Mol2Cap task and a BLEU score of 0.886 on the Cap2Mol task, demonstrating a significant performance improvement compared to naive-SFT. Notably, in the Cap2Mol task, the exact match score nearly doubles compared to naive-SFT, indicating that the fine-grained alignments indeed convey much molecular structure information to the student LLM. Furthermore, when fine-grained alignments are removed during the fine-tuning phase, the performances drop in both Mol2Cap and Cap2Mol tasks. This suggests that the LLMs are able to learn molecule-text alignments more effectively from the fine-grained alignments in the context examples, leading to better final generations.

We also include several cases in Appendix C and conduct a series of extensive experiments in Appendix B for better explanation. As depicted in Figure 5, the larger teacher LLM can generate preliminary indications towards the final target and even directly figure out the molecular structure in

Table 1: Overall performance comparison for the Mol2Cap task on the ChEBI-20 dataset (**Best**, <u>Second Best</u>). Except for MolReGPT, all the other methods involve fine-tuning LLMs on the ChEBI-20 dataset.

Method	BLEU-2↑	BLEU-4↑	ROUGE-1↑	ROUGE-2↑	ROUGE-L↑	METEOR↑
MolT5-large	0.594	0.508	0.654	0.510	0.594	0.614
MolReGPT	0.607	0.525	0.634	0.476	0.562	0.610
MolCA	0.639	0.555	<u>0.697</u>	0.558	<u>0.636</u>	0.669
BioT5	0.635	0.556	0.692	<u>0.559</u>	0.633	0.656
ICMA	<u>0.651</u>	<u>0.581</u>	0.686	0.550	0.625	0.661
MolReFlect	0.676	0.608	0.703	0.571	0.644	0.680

Table 2: Overall performance comparison for the Cap2Mol task on the ChEBI-20 dataset (**Best**, <u>Second Best</u>). Except for MolReGPT, all the other methods involve fine-tuning LLMs on the ChEBI-20 dataset.

Method	BLEU↑	EM↑	Levenshtein↓	MACCS FTS↑	RDK FTS	Morgan FTS↑	Validity↑
MolT5-large	0.854	0.311	16.07	0.834	0.746	0.684	0.905
MolReGPT	0.857	0.280	17.14	0.903	0.805	0.739	0.899
BioT5	<u>0.867</u>	0.413	<u>15.10</u>	0.886	0.801	0.734	1.000
ICMA	0.855	<u>0.460</u>	18.73	<u>0.916</u>	<u>0.837</u>	<u>0.789</u>	0.958
MolReFlect	0.903	0.510	11.84	0.929	0.860	0.813	0.977

fine-grained alignments. However, some of these indications might be inaccurate. With CoT-ICMT, the smaller student LLM could learn from the input distribution, identify these errors, and correct them in the final generation process. In this case, as illustrated in Figure 4, the output distribution generated by MolReFlect aligns better with the ground truth. Conversely, MolT5 and ICMA fail to achieve this owing to the lack of fine-grained alignments.

RQ2: Why is it necessary to reflect and select between the zero-shot alignments and in-context reflected alignments?

To resolve this question, we ablate MolReFlect by removing the in-context reflection and the selection processes, which is equivalent to replacing the fine-grained alignments with zero-shot alignments and in-context reflected alignments, respectively. The details are shown in the last two rows of Table 3 (for the Mol2Cap task) and Table 4 (for the Cap2Mol task). From Table 3, we can observe that the results without in-context reflection lead to sub-optimal performance as the teacher LLM could make mistakes or yield hallucinations, underscoring the necessity of in-context reflection. However, the in-context reflected alignments are not necessarily better than zero-shot alignments, as evidenced by Table 4. Sometimes, the zero-shot alignments of similar molecules/captions may contain more noises, like hallucinations and factual errors, than

helpful information and inadvertently become part of the context in the in-context reflection phase. The inaccuracies could then carry over to the incontext reflected alignments, potentially harming the final performance. In this case, the zero-shot alignments can be more helpful as the context examples do not pollute them. Therefore, choosing between zero-shot alignments and in-context reflection alignments is imperative to ensure the quality of fine-grained alignments.

From the information theory perspective, our objective is to provide LLMs with more helpful information and less noise while rigorously preventing any disclosure of information about the target. Therefore, perplexity, an unsupervised metric, is an ideal criterion for the selection process. Higher perplexity scores suggest the presence of information that conflicts with the existing knowledge of LLMs, making it a reliable indicator for discerning the quality of the generated alignments. In this work, we utilize the Galactica-125M as the student model to calculate perplexity, which is particularly adept at chemical tasks and offers rapid computation. The alignments with the lower perplexity scores are selected as the fine-grained alignments. According to Table 3 and 4, across both the Cap2Mol and Mol2Cap tasks, MolReFlect consistently demonstrates superior performance compared to those without in-context reflection or se-

Table 3: Ablation analysis of MolReFlect for the Mol2Cap task performance (Mistral-7B-Instruct-v0.2 as backbone). Above: Mistral-7B(naive-SFT) and MolReFlect; Middle: Ablating Context Examples and Fine-grained Alignments; Below: Ablating In-Context Reflection and Selection.

Method	BLEU-2↑	BLEU-4↑	ROUGE-1↑	ROUGE-2↑	ROUGE-L↑	METEOR↑
Mistral-7B(naive-SFT)	0.566	0.478	0.614	0.449	0.547	0.572
MolReFlect	0.676	0.608	0.703	0.571	0.644	0.680
w/o Context Examples	0.617	0.539	0.657	0.510	0.593	0.623
w/o Fine-grained Alignments	0.651	0.581	0.686	0.550	0.625	0.661
w/o In-Context Reflection	0.648	0.580	0.700(8)	0.568(3)	0.640(7)	0.678
w/o Selection	0.672	0.604	0.701(1)	0.568(1)	0.640(9)	0.677

lection, thereby substantiating the effectiveness of In-Context Selective Reflection and Selection.

RQ3: What is the necessity of adopting a teacher-student framework?

In this part, we address the last research question by removing the student model and completing the tasks using only the teacher LLM (i.e., Llama-3-70B). Since the cost of fine-tuning the teacher LLM is unaffordable for most institutions, we only test the performance of teacher LLM with prompt engineering to avoid modifications of their parameters. Various prompting strategies are implemented to enable the teacher LLM to undertake the molecule-caption translation tasks independently, including direct prompting, chain-ofthought prompting, few-shot prompting, and fewshot chain-of-thought prompting. Notably, in the chain-of-thought and few-shot chain-of-thought prompting, we utilize the fine-grained alignments produced by the teacher LLM itself as context information. The results of these experiments are detailed in Table 5 and 6.

It can be observed that while Llama-3-70B is a powerful LLM, its performance under direct prompting is notably weak, as it is not trained on the ChEBI-20 or a lot of chemical corpora, ensuring that the information of the ChEBI-20 dataset is not leaked in its pre-training stage. In the Mol2Cap task, the chain-of-thought strategy enhances the performance by introducing fine-grained alignments. However, in the Cap2Mol task, the performance declines by 1.05%, indicating that the teacher LLM struggles to filter out the noise inherent in the fine-grained alignments without explicit supervisory signals. Similarly, in the fewshot setting, the fine-grained alignments also do not contribute to a significant performance boost for the teacher LLM. In contrast, the student LLM proves to be indispensable and could benefit from

the CoT-ICMT process by enabling a better understanding of molecule-text alignments and identifying the noises behind fine-grained alignments. As shown in Table 3 and 4, the Instruction Tuning (i.e., w/o Context Examples) performance increases by 9.94% and 14.22% in the Mol2Cap and Cap2Mol tasks, respectively, compared to the naive-SFT. This further underscores the necessity of discerning and mitigating noise within the finegrained alignments, suggesting that LLMs must engage in fine-tuning to learn from the fine-grained alignments effectively. Thus, the teacher-student framework proves to be indispensable. It enables the smaller student LLM to learn from the input distribution, discern noise in the content generated by the teacher, and absorb valuable information to inform the final generation process.

6 Conclusion

In this study, we present MolReFlect, a novel teacher-student framework designed to refine the in-context alignments between molecular substructures and their corresponding textual descriptions. MolReFlect comprises three stages: Zero-shot Alignment Extraction, In-Context Selective Reflection, and Chain-of-Thought In-Context Molecule Tuning. Fine-tuned with the fine-grained alignments taught by the teacher LLM, the student LLM could benefit from the detailed alignments between molecules and texts, enhancing the overall performance and contributing to a more explainable framework. Our experimental results reveal that MolReFlect outperforms all existing baselines. Additionally, we also substantiate the superior explainability via comprehensive case studies. We believe this work could inspire future works to focus on the granularity of molecule-text alignments in this promising field.

Table 4: Ablation analysis of MolReFlect for the Cap2Mol task performance (Mistral-7B-Instruct-v0.2 as backbone). Above: Mistral-7B(naive-SFT) and MolReFlect; Middle: Ablating Context Examples and Fine-grained Alignments; Below: Ablating In-Context Reflection and Selection.

Method	BLEU↑	EM↑	Levenshtein↓	MACCS FTS↑	RDK FTS↑	Morgan FTS↑	Validity↑
Mistral-7B(naive-SFT)	0.767	0.234	27.39	0.852	0.718	0.649	0.918
MolReFlect	0.903	0.510	11.84	0.929	0.860	0.813	0.977
w/o Context Examples	0.886	0.430	13.99	0.916	0.828	0.775	0.981
w/o Fine-grained Alignments	0.855		18.73	0.916	0.837	0.789	0.958
w/o In-Context Reflection	0.900(3)	0.502	11.94	0.926	0.855	0.807	0.979
w/o Selection	0.900(1)	0.496	12.86	0.927	0.858	0.808	0.980

Table 5: Performance comparison of prompting strategies for the teacher LLM (Llama-3-70B-Instruct) to perform the Mol2Cap task independently.

Method	BLEU-2↑	BLEU-4↑	ROUGE-1↑	ROUGE-2↑	ROUGE-L↑	METEOR↑	AVG IMP
Direct Prompting	0.071	0.038	0.220	0.093	0.192	0.139	-
Chain-of-Thought	0.149	0.075	0.249	0.089	0.204	0.179	41.80%
Few-shot Prompting	0.457	0.389	0.556	0.399	0.492	0.481	-
Few-shot Chain-of-Thought	0.474	0.382	0.523	0.349	0.449	0.476	-4.41%

References

- Josh Achiam, Steven Adler, Sandhini Agarwal, Lama Ahmad, Ilge Akkaya, Florencia Leoni Aleman, Diogo Almeida, Janko Altenschmidt, Sam Altman, Shyamal Anadkat, et al. 2023. Gpt-4 technical report. arXiv preprint arXiv:2303.08774.
- Pervin Basaran and Emilio Rodríguez-Cerezo. 2008. Plant molecular farming: opportunities and challenges. <u>Critical reviews in biotechnology</u>, 28(3):153–172.
- Yanda Chen, Ruiqi Zhong, Sheng Zha, George Karypis, and He He. 2022. Meta-learning via language model in-context tuning. In <u>Proceedings</u> of the 60th Annual Meeting of the Association for Computational Linguistics (Volume 1: Long Papers), pages 719–730.
- Dimitrios Christofidellis, Giorgio Giannone, Jannis Born, Ole Winther, Teodoro Laino, and Matteo Manica. 2023. Unifying molecular and textual representations via multi-task language modelling. <u>arXiv</u> preprint arXiv:2301.12586.
- Abhimanyu Dubey, Abhinav Jauhri, Abhinav Pandey, Abhishek Kadian, Ahmad Al-Dahle, Aiesha Letman, Akhil Mathur, Alan Schelten, Amy Yang, Angela Fan, et al. 2024. The Ilama 3 herd of models. <u>arXiv</u> preprint arXiv:2407.21783.
- Carl Edwards, Tuan Lai, Kevin Ros, Garrett Honke, Kyunghyun Cho, and Heng Ji. 2022. Translation between molecules and natural language. In Proceedings of the 2022 Conference on Empirical Methods in Natural Language Processing, pages 375–413, Abu Dhabi, United Arab Emirates. Association for Computational Linguistics.

- Carl Edwards, ChengXiang Zhai, and Heng Ji. 2021. Text2mol: Cross-modal molecule retrieval with natural language queries. In <u>Proceedings of the</u> 2021 Conference on Empirical Methods in Natural Language Processing, pages 595–607.
- Veronika Ganeeva, Kuzma Khrabrov, Artur Kadurin, Andrey Savchenko, and Elena Tutubalina. Chemical language models have problems with chemistry: A case study on molecule captioning task. In <u>The</u> Second Tiny Papers Track at ICLR 2024.
- Christina M Grozinger and Stuart L Schreiber. 2002. Deacetylase enzymes: biological functions and the use of small-molecule inhibitors. <u>Chemistry &</u> biology, 9(1):3–16.
- Akon Higuchi, Tzu-Cheng Sung, Ting Wang, Qing-Dong Ling, S Suresh Kumar, Shih-Tien Hsu, and Akihiro Umezawa. 2023. Material design for nextgeneration mrna vaccines using lipid nanoparticles. Polymer Reviews, 63(2):394–436.
- Edward J Hu, Phillip Wallis, Zeyuan Allen-Zhu, Yuanzhi Li, Shean Wang, Lu Wang, Weizhu Chen, et al. 2021. Lora: Low-rank adaptation of large language models. In <u>International Conference on</u> Learning Representations.
- Ross Irwin, Spyridon Dimitriadis, Jiazhen He, and Esben Jannik Bjerrum. 2022. Chemformer: a pre-trained transformer for computational chemistry. <u>Machine Learning: Science and Technology</u>, 3(1):015022.
- Albert Q Jiang, Alexandre Sablayrolles, Arthur Mensch, Chris Bamford, Devendra Singh Chaplot, Diego de las Casas, Florian Bressand, Gianna Lengyel, Guillaume Lample, Lucile Saulnier, et al. 2023. Mistral 7b. arXiv preprint arXiv:2310.06825.

Method	BLEU↑	EM↑	Levenshtein↓	MACCS FTS↑	RDK FTS↑	Morgan FTS↑	Validity↑	AVG IMP
Direct Prompting	0.417	0.032	46.91	0.711	0.474	0.411	0.666	-
Chain-of-Thought	0.380	0.033	47.46	0.708	0.476	0.407	0.683	-1.05%
Few-shot Prompting	0.773	0.134	22.53	0.869	0.748	0.679	0.751	-
Few-shot Chain-of-Thought	0.759	0.129	23.13	0.872	0.752	0.679	0.766	0.749

Table 6: Performance comparison of prompting strategies for the teacher LLM (Llama-3-70B-Instruct) to perform the Cap2Mol task independently.

- Michael J Keiser, John J Irwin, and Brian K Shoichet. 2010. The chemical basis of pharmacology. Biochemistry, 49(48):10267–10276.
- Leszek Konieczny, Irena Roterman-Konieczna, and Paweł Spólnik. 2023. The structure and function of living organisms. In <u>Systems Biology:</u> <u>Functional Strategies of Living Organisms</u>, pages 1– 52. Springer.
- Mario Krenn, Florian Häse, AkshatKumar Nigam, Pascal Friederich, and Alan Aspuru-Guzik. 2020. Selfreferencing embedded strings (selfies): A 100% robust molecular string representation. <u>Machine</u> Learning: Science and Technology, 1(4):045024.
- Greg Landrum. 2013. Rdkit documentation. <u>Release</u>, 1(1-79):4.
- Jiatong Li, Wei Liu, Zhihao Ding, Wenqi Fan, Yuqiang Li, and Qing Li. 2024a. Large language models are in-context molecule learners. <u>arXiv preprint</u> arXiv:2403.04197.
- Jiatong Li, Yunqing Liu, Wenqi Fan, Xiao-Yong Wei, Hui Liu, Jiliang Tang, and Qing Li. 2023a. Empowering molecule discovery for molecule-caption translation with large language models: A chatgpt perspective. arXiv preprint arXiv:2306.06615.
- Junnan Li, Dongxu Li, Silvio Savarese, and Steven Hoi. 2023b. Blip-2: Bootstrapping language-image pretraining with frozen image encoders and large language models. arXiv preprint arXiv:2301.12597.
- Ming Li, Lichang Chen, Jiuhai Chen, Shwai He, Jiuxiang Gu, and Tianyi Zhou. 2024b. Selective reflection-tuning: Student-selected data recycling for llm instruction-tuning. <u>arXiv preprint</u> arXiv:2402.10110.
- Sihang Li, Zhiyuan Liu, Yanchen Luo, Xiang Wang, Xiangnan He, Kenji Kawaguchi, Tat-Seng Chua, and Qi Tian. 2024c. Towards 3d molecule-text interpretation in language models. <u>arXiv preprint</u> arXiv:2401.13923.
- Zhiyuan Liu, Sihang Li, Yanchen Luo, Hao Fei, Yixin Cao, Kenji Kawaguchi, Xiang Wang, and Tat-Seng Chua. 2023. Molca: Molecular graph-language modeling with cross-modal projector and uni-modal adapter. In Proceedings of the 2023 Conference on Empirical Methods in Natural Language Processing, pages 15623–15638.

- Van-Thuan Nguyen, Young Seop Kwon, and Man Bock Gu. 2017. Aptamer-based environmental biosensors for small molecule contaminants. <u>Current opinion in</u> biotechnology, 45:15–23.
- Qizhi Pei, Wei Zhang, Jinhua Zhu, Kehan Wu, Kaiyuan Gao, Lijun Wu, Yingce Xia, and Rui Yan. 2023. Biot5: Enriching cross-modal integration in biology with chemical knowledge and natural language associations. In Proceedings of the 2023 Conference on Empirical Methods in Natural Language Processing, pages 1102–1123.
- Chen Qian, Huayi Tang, Zhirui Yang, Hong Liang, and Yong Liu. 2023. Can large language models empower molecular property prediction? <u>arXiv preprint</u> arXiv:2307.07443.
- Alec Radford, Jong Wook Kim, Chris Hallacy, Aditya Ramesh, Gabriel Goh, Sandhini Agarwal, Girish Sastry, Amanda Askell, Pamela Mishkin, Jack Clark, et al. 2021. Learning transferable visual models from natural language supervision. In <u>International</u> <u>conference on machine learning</u>, pages 8748–8763. <u>PMLR</u>.
- Françisco M Raymo and Silvia Giordani. 2001. Signal processing at the molecular level. Journal of the American Chemical Society, 123(19):4651–4652.
- Nils Reimers and Iryna Gurevych. 2019. Sentencebert: Sentence embeddings using siamese bertnetworks. In Proceedings of the 2019 Conference on Empirical Methods in Natural Language Processing and the 9th International Joint Conference on Natural Language Processing (EMNLP-IJCNLP), pages 3982–3992.
- Stephen Robertson, Hugo Zaragoza, et al. 2009. The probabilistic relevance framework: Bm25 and beyond. <u>Foundations and Trends® in Information</u> Retrieval, 3(4):333–389.
- Bing Su, Dazhao Du, Zhao Yang, Yujie Zhou, Jiangmeng Li, Anyi Rao, Hao Sun, Zhiwu Lu, and Ji-Rong Wen. 2022. A molecular multimodal foundation model associating molecule graphs with natural language. <u>arXiv preprint arXiv:2209.05481</u>.
- Ross Taylor, Marcin Kardas, Guillem Cucurull, Thomas Scialom, Anthony Hartshorn, Elvis Saravia, Andrew Poulton, Viktor Kerkez, and Robert Stojnic. 2022. Galactica: A large language model for science. <u>arXiv</u> preprint arXiv:2211.09085.

- Richard M Twyman, Eva Stoger, Stefan Schillberg, Paul Christou, and Rainer Fischer. 2003. Molecular farming in plants: host systems and expression technology. TRENDS in Biotechnology, 21(12):570–578.
- Athanasios Valavanidis, Thomais Vlahogianni, Manos Dassenakis, and Michael Scoullos. 2006. Molecular biomarkers of oxidative stress in aquatic organisms in relation to toxic environmental pollutants. <u>Ecotoxicology and environmental safety</u>, 64(2):178– 189.
- Jason Wei, Maarten Bosma, Vincent Y Zhao, Kelvin Guu, Adams Wei Yu, Brian Lester, Nan Du, Andrew M Dai, and Quoc V Le. 2021. Finetuned language models are zero-shot learners. <u>arXiv preprint</u> arXiv:2109.01652.
- Jason Wei, Xuezhi Wang, Dale Schuurmans, Maarten Bosma, Fei Xia, Ed Chi, Quoc V Le, Denny Zhou, et al. 2022. Chain-of-thought prompting elicits reasoning in large language models. <u>Advances in neural</u> information processing systems, <u>35:24824–24837</u>.
- David Weininger. 1988. Smiles, a chemical language and information system. 1. introduction to methodology and encoding rules. Journal of chemical information and computer sciences, 28(1):31–36.
- Zhenqin Wu, Bharath Ramsundar, Evan N Feinberg, Joseph Gomes, Caleb Geniesse, Aneesh S Pappu, Karl Leswing, and Vijay Pande. 2018. Moleculenet: a benchmark for molecular machine learning. Chemical science, 9(2):513–530.
- Jun Xia, Chengshuai Zhao, Bozhen Hu, Zhangyang Gao, Cheng Tan, Yue Liu, Siyuan Li, and Stan Z Li. 2022. Mole-bert: Rethinking pre-training graph neural networks for molecules. In <u>The Eleventh International</u> Conference on Learning Representations.
- Jia-Yu Yao, Kun-Peng Ning, Zhen-Hui Liu, Mu-Nan Ning, and Li Yuan. 2023. Llm lies: Hallucinations are not bugs, but features as adversarial examples. arXiv preprint arXiv:2310.01469.
- Geyan Ye, Xibao Cai, Houtim Lai, Xing Wang, Junhong Huang, Longyue Wang, Wei Liu, and Xiangxiang Zeng. 2023. Drugassist: A large language model for molecule optimization. <u>arXiv preprint</u> <u>arXiv:2401.10334</u>.
- Di Zhang, Wei Liu, Qian Tan, Jingdan Chen, Hang Yan, Yuliang Yan, Jiatong Li, Weiran Huang, Xiangyu Yue, Dongzhan Zhou, et al. 2024. Chemllm: A chemical large language model. <u>arXiv preprint</u> arXiv:2402.06852.

A Detailed Experiment Setup

Completions. For the larger teacher LLM, we adopt the vllm¹ framework to deploy the int4 quantized llama-3-70B-Instruct on the local devices as OpenAI compatible server². On the other hand, for the smaller student LLM, we utilize the hugging-face transformers³ and Lora adapters (Hu et al., 2021) for the fine-tuning process.

Table 7: Hyper-parameters for the larger teacher LLM.

Item	Value
int4	True
temperature	0.75
top_p	0.85
top_k	40
num_return_sequences	1
max_new_tokens	512
number-of-examples	2

Table 8: Hyper-parameters for the smaller student LLM.

Item	Value
macro batch size	32
micro batch size	1
steps	8000
warm-up steps	1000
cutoff length	4096
number-of-examples	2
learning rate	2e-4
lora_r	32
lora_alpha	64
lora_dropout	0.1
int8	True
fp16	True
temperature	0.75
top_p	0.85
top_k	40
num_return_sequences	1
max_new_tokens	512

Hyper-parameters. For reproduction, we list all the hyper-parameters used in our framework, including Table 7 for the prompting of the teacher LLM and Table 8 for the fine-tuning and testing of the student LLM. Notably, we incorporate n = 2examples in both in-context selective reflection and Chain-of-Thought In-Context Molecule Tuning. Furthermore, the Llama-3-70B-Instruct is int4 quantized to allow inference on a single NVIDIA A6000 GPU for data-parallel acceleration, while the Mistral-7B-Instruct-v0.2 is int8 and fp16 quantized during the fine-tuning process. We keep similar generation parameters for both the teacher LLM and the student LLM.

¹https://github.com/vllm-project/vllm

²https://platform.openai.com/docs/guides/ chat-completions

³https://huggingface.co

B Extensive Experiments

B.1 Statistics of Fine-grained Alignments

We evaluate the quality of fine-grained alignments with perplexity and an additional metric, semantic similarity, calculated by sentencebert (Reimers and Gurevych, 2019). As shown in Table 9 and 10, as we select the fine-grained alignments by perplexity, the fine-grained alignments naturally inherit the lowest perplexity score. However, it is interesting to see that for the Mol2Cap task, the lower perplexity even indicates better semantic similarity to some extent, which is crucial for the generation of captions. Meanwhile, in the Cap2Mol task, selecting by lower perplexity also relieves the decreased semantic similarity of the in-context reflected alignments, further justifying our design.

Table 9: Average semantic similarity and perplexity scores of different alignments and the original molecules in the training set for the Mol2Cap task.

Item	semantic similarity	perplexity	
molecules	0.2483	2.246	
zero-shot alignments	0.4983	2.066	
in-context reflected alignments	0.4985	2.070	
fine-grained alignments	0.5029	1.995	

Table 10: Average semantic similarity and perplexity scores of different alignments and the original molecule captions in the training set for the Cap2Mol task.

Item	semantic similarity	perplexity
captions	0.2483	2.758
zero-shot alignments	0.2721	2.426
in-context reflected alignments	0.2377	2.351
fine-grained alignments	0.2524	2.230

B.2 Potential in Molecule Property Prediction

Although our work is mainly focused on the molecule-caption translation task, we find its potential in molecule property prediction tasks. Here, we evaluate the MolReFlect performance on the BACE and BBBP tasks (Wu et al., 2018). The results are listed in Table 11. Here, we select Mistral-7B, ICMA(Mistral-7B), and MolReFlect (Mistral-7B) to ensure a fair comparison.

The results show that MolReFlect achieves the best performance on the two molecule property prediction tasks, showing the potential in generalizing to molecule property prediction tasks.

Table 11: ROC-AUC (%) scores of MolReFlect on the BACE and BBBP task from the MoleculeNet dataset (Wu et al., 2018) (**Best**, <u>Second Best</u>).

Tasks	BACE	BBBP
Mistral7B	0.4926	0.4829
ICMA	<u>0.7995</u>	<u>0.6775</u>
MolReFlect	0.8795	0.8925

B.3 PubChem Performance

To illustrate the generalization performance of MolReFlect, we conduct extensive experiments on the PubChem dataset (Liu et al., 2023). The results are shown in Table 12 and Table 13.

Table 12: Mol2Cap Performance of MolReFlect on the PubChem dataset (**Best**, <u>Second Best</u>). Here, Mistral-7B serves as the backbone LLM.

Method	BLEU-2↑	BLEU-4↑	ROUGE-1↑	ROUGE-2↑	ROUGE-L↑	METEOR↑
Mistral-7B	0.361	0.288	0.471	0.325	0.419	0.421
MolReFlect w/o CoT-ICMT	<u>0.369</u>	<u>0.297</u>	<u>0.482</u>	<u>0.342</u>	<u>0.433</u>	<u>0.431</u>
MolReFlect	0.414	0.343	0.511	0.374	0.458	0.470

Table 13: Cap2Mol Performance of MolReFlect on the PubChem dataset (**Best**, <u>Second Best</u>). Here, Mistral-7B serves as the backbone LLM.

Method	BLEU↑	$\mathbf{EM}\uparrow$	Levenshtein↓	MACCS FTS↑	RDK FTS↑	Morgan FTS↑	Validity↑
Mistral-7B	43.84	8.2	74.16	73.08	57.72	47.19	86.6
MolReFlect w/o CoT-ICMT	74.39	14.45	<u>30.23</u>	<u>79.87</u>	<u>66.24</u>	<u>56.02</u>	<u>95.5</u>
MolReFlect	76.32	17.15	27.69	80.6	67.76	57.65	96.2

On both Mol2Cap and Cap2Mol tasks, MolReFlect demonstrates the best performance, significantly boosting the generation quality. Meanwhile, the results also show a similar pattern to the ChEBI-20 dataset, which proves the generalization of MolReFlect.

B.4 Model Agnosticism

To verify the model agnosticism of MolReFlect, we also conduct experiments on a different student LLM, Llama-3-8B-Instruct. We also remove the context examples and fine-grained alignments for ablation purposes. The results are shown in Table 14 and 15. We could observe similar patterns in Llama-3-8B-Instruct compared to Mistral-7B: MolReFlect still achieves the best performance, and when removing context examples and fine-grained alignments, the performance all drops. Meanwhile, MolReFlect also empowers Llama-3-8B-Instruct to achieve SOTA performance on the ChEBI-20 dataset, further demonstrating the model agnosticism of our method.

Table 14: Mol2Cap Performance of MolReFlect when Llama-3-8B-Instruct serves as the student LLM (**Best**, <u>Second Best</u>). We also compare the performance by removing the context examples and fine-grained alignments for ablation purposes.

Method	BLEU-2↑	BLEU-4↑	ROUGE-1↑	ROUGE-2↑	ROUGE-L↑	METEOR↑
MolReFlect	0.672	0.605	0.703	0.571	0.644	0.678
w/o Context Examples w/o Fine-grained Alignments	0.617 <u>0.665</u>	0.540 <u>0.595</u>	0.661 <u>0.693</u>	0.515 <u>0.559</u>	0.598 <u>0.633</u>	0.622 <u>0.669</u>

B.5 Output Distribution

We also visualize the output distributions of different methods and the ground truth via sentencebert embeddings (Reimers and Gurevych, 2019), which are shown in Figure 4. It is evident that the output distributions of MolT5 and ICMA are quite different: the caption distribution of MolT5 is more dense, while the caption distribution of ICMA is more sparse. However, MolReFlect generates a similar output distribution compared to the ground truth, better comprehending the mappings between molecules and texts.

Table 15: Cap2Mol Performance of MolReFlect when Llama-3-8B-Instruct serves as the student LLM (**Best**, <u>Second Best</u>). We also compare the performance by removing the context examples and fine-grained alignments for ablation purposes.

Method	BLEU↑	EM↑	Levenshtein↓	MACCS FTS↑	RDK FTS↑	Morgan FTS↑	Validity↑
MolReFlect	0.896	0.472	13.33	0.925	0.846	0.797	0.979
w/o Context Examples w/o Fine-grained Alignments	$\begin{array}{ c c c c c c c c c c c c c c c c c c c$	0.395 <u>0.445</u>	<u>16.13</u> 19.27	0.904 <u>0.915</u>	0.815 <u>0.836</u>	0.754 <u>0.785</u>	$\frac{0.964}{0.958}$

Table 16: Results of robustness probing test. The performance on the original test set is labelled as "original". The best performance is **bold** and the second-best performance is <u>underlined</u>.

Probing Test MolT5-base		Text+Chem T5-base		MolT5-large		Text+Chem T5-augm		MolReFlect		
ribbilig lest	ROUGE-2	METEOR	ROUGE-2	METEOR	ROUGE-2	METEOR	ROUGE-2	METEOR	ROUGE-2	METEOR
original	0.481	0.583	0.498	0.604	0.510	0.614	0.543	0.648	0.571	0.680
canonical	0.315	0.450	0.381	0.515	0.390	0.532	0.377	0.514	0.416	0.543
hydrogen	0.199	0.329	0.187	0.314	0.174	0.318	0.201	0.336	0.305	0.435
kekulization	0.333	0.475	0.413	0.574	0.405	0.546	0.410	0.546	0.443	0.569
cycles	0.417	0.540	0.483	0.600	0.566	<u>0.603</u>	0.4575	0.581	<u>0.545</u>	0.658

B.6 Study of Model Robustness

To verify the robustness of MolReFlect, we perform the probing test, following the work of (Ganeeva et al.) by transforming molecular SMILES into equivalent variants. Specifically, four different rules are applied:

- canonicalization: Transforming a SMILES string into the RDKIT canonical SMILES string.
- hydrogen: Adding explicit hydrogen atoms into the SMILES string.
- kekulization: Transforming a SMILES string into the kekulized SMILES string.
- cycles: Randomly replacing cycle numerical identifiers with other random numbers.

Here, we compare MolReFlect with the following baselines: MolT5-base, MolT5-large (Edwards et al., 2022), Text+Chem T5-base, and Text+Chem T5-augm (Christofidellis et al., 2023). The results are shown in Table 16.

The results show that although Text+Chem T5-augm achieves better original performance than MolT5large, the augmentation makes it unrobust to the variance of molecule SMILES. However, MolReFlect not only achieves the highest score on the original test set but also shows the best robustness across the four SMILES variants, further proving the superiority of our MolReFlect.

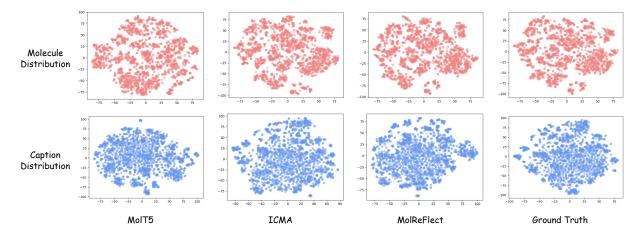


Figure 4: Embedding distributions of molecules and captions.

C Case Studies

C.1 Fine-grained Alignment Cases




Figure 5: Cases of Fine-grained Alignments. We could observe that the molecule structure and characteristics have already been mentioned and aligned by the fine-grained alignments, which will surely benefit the final generations.

C.2 Customized Cases

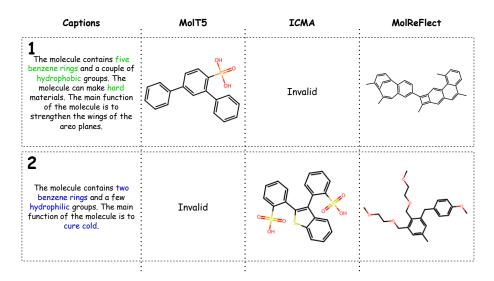


Figure 6: Cases of Customized Examples for the Cap2Mol task. We follow the customized examples in (Li et al., 2023a). Obviously, MolReFlect generates correct molecules in general, matching the requirements mentioned in the customized cases, while MolT5 and ICMA fail to meet the requirements.

C.3 Mol2Cap Cases

Molecules	MolT5-large	ICMA (Mistral-7B)	MolReFlect (Mistral-7B)	Ground Truth
	The molecule is one of three isomeric monoterpenes differing in the positions of their two double bonds (beta- and gamma- terpinene being the others). In alpha-terpinene the double bonds are at the 1- and 3-positions of the p-menthene skeleton. If has a role as a volatile oil component and a plant metabolite. It is a monoterpene and a cyclohexadiene.	The molecule is a cyclic ketone and a ketone body. It has a role as a human metabolite and an angiogenesis inhibitor. It derives from a cyclohexanone and a fumagalone.	The molecule is an alicyclic ketone that is cyclohexanone in which the pro-5 hydrogens at positions 2, 3, and 4 are substituted by methoxy, (2E)-6- methylikept-2-en-2-yl, and acetyl groups, respectively. It has a role as an angiogenesis inhibitor. It derives from a fumagalone.	The molecule is an alicyclic ketone that is cyclohexanone in which the pro-S hydrogens at positions 2, 3, and 4 are substituted by methoxy, (2E)-6- methylhept-2-en-2-yl, and acetyl groups, respectively. It has a role as an angiogenesis inhibitor. It derives from a fumagalone.
2 Girift	The molecule is an amino tetrasaccharide in which an alpha-L-fucosyl residue is linked (1-2) to the middle galactosyl residue of an N-acetyl-alpha-D- galactosyminy(1-4)-beta-D- galactosyminy(1-4)-beta-D- galactosymine oligosaccharide, a galactosamine oligosaccharide an galactosamine oligosaccharide an an amino tetrasaccharide.	The molecule is an indolylmethylglucosinolate that is the conjugate base of 4- methoxyglucobrassicin. It is a conjugate base of a 4- methoxyglucobrassicin.	The molecule is an indolylmethylglucosinolate that is the conjugate base of 4- methoxyglucobrassicin, obtained by deprotrantion of the sulfo group. It is a conjugate base of a 4-methoxyglucobrassicin.	The molecule is an indolylmethylglucosinolate that is the conjugate base of 4- methoxyglucobrassicin, obtained by deprotrantion of the sulfo group. It is a conjugate base of a 4-methoxyglucobrassicin.
3 H0 H0 H0	The molecule is a branched amino tetrasaccharide comprising N- acetyl-D-galactosamine at the reducing and with an alpha-D- galactarsyl-(1-3)-labha-L- fucosyl-(1-32)-beta-D-galactosyl moiety attached at the 3- position. It is an amino tetrasaccharide and a galactosamine oligosaccharide.	The molecule is the dihydrate of the sodium solt of loxoprofer. A prodrug that is rapidly converted to its active trans-alcohol metabolite following oral administration. It has a role as progra a non-dancotic company, and orage a non-dancotic company, and orage a non-dancotic company. (prostaglandin-endoperoxide synthase) inibitor and a prodrug. It contains a loxoprofen sodium. It derives from a loxoprofer.	The molecule is a hydrate that is the dihydrate form of loxoprofen sodium. A prodrug that is rapidly converted to its active trans-alcohol metabolite following oral administration. It has a role as an antipyretic, a non-narcotic analgesic, a non- steroidal anti-inflammatory drug and an EC 114 991 (prostaglandin-endoperoxide synthase) inhibitor. It contains a loxoprofen sodium.	The molecule is a hydrate that is the dihydrate form of loxoprofen sodium. The parent acid, loxoprofen is a prodrug that is rapidly comformed and that is rapidly comformed and that is rapidly comformed and the solid acid new start radia acid new start radia acid new start radia acid new start inflammatory drug, a non- narcotic analgesic, and EC 114.991 (prostaglandm-endoperoxide synthase) inhibitor and an antipyretic. It contains a loxoprofen sodium.
4	The molecule is a tricyclic triterpenoid isolated from Poria coces. The a role as a fungal metabolite. It is a dicarboxylic acid, a secondary alcohol and a tricyclic triterpenoid.	The molecule is a member of the class of formamides that is formamide in which one of the amino hydrogens has been replaced by a butyl group.	The molecule is a member of the class of caprolactams that is epsilon-caprolactam which has been formally dehydrogenated to give the corresponding aldehyde. It has a role as a metabolite. It is an aldehyde and a member of caprolactams. It derives from an epsilon-caprolactam.	The molecule is a member of the class of formamides that is formamide substituted by a butyl group at the N atom. It has a role as a human metabolite. It derives from a formamide.
5 но он он	The molecule is an arabinaric acid. It is a conjugate acid of a L-arabinarate(1). It is an enantiomer of a D-arabinaric acid,	The molecule is the (5)- enantiomer of 3-sulfolactic acid. If is a conjugate acid of a (5)- sulfontalactrate[2-). It is an enantiomer of a (R)-3-sulfolactic acid.	The molecule is the (R)- enantiomer of 3-sulfolactic acid. It is a conjugate acid of a (R)- sulfonatolactate[2-). It is an enantiomer of a (5)-3-sulfolactic acid.	The molecule is the (R)- enantioner of 3-sulfolactic acid. It is a conjugate acid of a (R)-3 sulfolactate. It is an enantioner of a (S)-3-sulfolactic acid.
	The molecule is an optically active form of tyrosine having L configuration. It has a role as an EC 13.143 (arogeneta dehydrogenesa) minhiotor, a natraceutical, a minhiotor, a natraceutical metabolite. It is an erythrose 4- phosphate/phosphaeralpyruote family amino acid, a protenogenic amino acid, a tyrosine and L-alpha- amino acid, a tyrosine and L-alpha- amino acid, a tyrosine and L-hytosinum. L+tyrosinum, It is a conjugate base of a contained a D-hytosine. It is a tautomer of a L-hytosine. It is a tautomer of a L-hytosine zwitterion.	The molecule is an amino trisaccharide that is 2- acetamido-2-deaxy-D- glucopyranose in which the hydroxy groups at positions 3 and 4 have been converted into the corresponding beta-D- galactopyranosyl and lajha-L- fucopyranosyl derivatives, respectively. It is an amino trisaccharide and a member of acetamides. It derives from an alpha-L-Fucp-(1-4)-D-GicpNAc.	The molecule is an amino trisaccharide consisting of N- acetylquecosmine having a fucosyl residue attached at the 4-position via a beta-linkage and a galactosyl residue attached at the 3-position via an alpha- linkage. It has a role as an epitope. It is an amino trisaccharide and a glucosamine oligosaccharide.	The molecule is an amino trisaccharide consisting of N- acetylglucosamine having a fucosyl residue attached at the 4-position via an alpha-linkage and a galactosyl residue attached at the 3-position via a beta- linkage. It has a role as an epitope and an antigen. It is an amino trisaccharide and a glucosamine oligosaccharide.

Figure 7: Cases for the Mol2Cap task.

C.4 Cap2Mol Cases

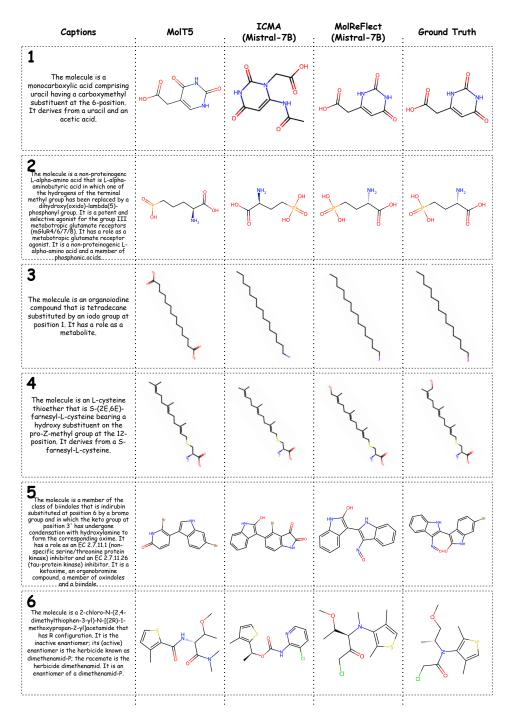


Figure 8: Cases for the Cap2Mol task.

D Prompt Templates

We list all the prompt templates applied in our work here. Figure 9 is the prompt template for Zero-shot Alignment Extraction, while Figure 10 shows the prompt templates for In-Context Selective Reflection. Additionally, Figure 11 shows the templates for MolReFlect without context examples, and Figure 12 illustrates the prompt templates for CoT-ICMT. All the templates are designed to fit the chat template of LLMs with roles including system, user, and assistant.

<System>: You are an assitant of a chemist user. Please follow the instruction of the chemist and complete the chemistry tasks.

<User>: Here is a molecule represented by SMILES strings:

{molecule}

Please help extract fine-grained alignments from the molecule structure. The fine-grained alignments should indicate the structure patterns, such as important functional groups, number of carbon atoms, configuration, group/family, derivatives, and anything that may affect the chemical features of the molecule. Your answer should follow the markdown format, using '*' to organize your answer into several points.

(a) Mol2Cap

<System>: You are an assitant of a chemist user. Please follow the instruction of the chemist and complete the chemistry tasks.

<User>: Here is a molecule caption that describes the properties of the molecule:

{caption}

Please help extract fine-grained alignments from the molecule caption. The fine-grained alignments should describe the structure and chemical features of the molecule. Your answer should follow the markdown format, using '*' to organize your answer into several points.

(b) Cap2Mol

Figure 9: Prompt templates for Zero-shot Alignment Extraction.

<System>: You are an assitant of a chemist user. Please follow the instruction of the chemist and complete the chemistry tasks.

<User>: Example {n}:

• • • •

Molecule: {molecule_n} Molecule fine-grained alignments: {alignments_n}

Based on above examples, now, here is a molecule represented by SMILES strings:

{molecule}

Please help extract fine-grained alignments from the molecule structure. The fine-grained alignments should indicate the structure patterns, such as important functional groups, number of carbon atoms, configuration, group/family, derivatives, and anything that may affect the chemical features of the molecule. You could gain insight from the similar examples, but the examples are not necessarily correct. You could first analyse the examples then give your final answer. Notably, your answer should follow the markdown format, using '*' to organize your answer into several points.

(a) Mol2Cap

<System>: You are an assitant of a chemist user. Please follow the instruction of the chemist and complete the chemistry tasks.

<User>: Example {n}:

Molecule Caption: {caption_n} Caption fine-grained alignments: {alignments_n}

Based on above examples, now, here is a molecule caption that describes the properties of the molecule:

{caption}

Please help extract fine-grained alignments from the molecule caption. The fine-grained alignments should describe the structure and chemical features of the molecule. You could gain insight from the similar examples, but the examples are not necessarily correct. You could first analyse the examples then give your final answer. Notably, your answer should follow the markdown format, using '*' to organize your answer into several points.

(b) Cap2Mol

Figure 10: Prompt templates for In-Context Selective Reflection.

<System>: You are an assitant of a chemist user. Please follow the instruction of the chemist and complete the chemistry tasks.

«User»: Here is a molecule represented by SMILES strings:

{molecule}

Please help extract fine-grained alignments from the molecule structure. The fine-grained alignments should indicate the structure patterns, such as important functional groups, number of carbon atoms, configuration, group/family, derivatives, and anything that may affect the chemical features of the molecule.

<Assistant>: {alignments}

 Vow please generate the molecule caption. You answer should be concluded to the JSON format, such as {'caption': The molecule is 'MOLECULE CAPTION CONTENT'}.

(a) Mol2Cap

<System>: You are an assitant of a chemist user. Please follow the instruction of the chemist and complete the chemistry tasks.

User>: Here is a molecule caption that describes the properties of the molecule:

{caption}

• • •

Please help extract fine-grained alignments from the molecule caption. The fine-grained alignments should describe the structure and chemical features of the molecule.

<Assistant>: {alignments}

<User>: Now please generate the SMILES representation of the molecule. You answer should be concluded to the JSON format, such as {'molecule': 'MOLECULE SMILES'}.

(b) Cap2Mol

Figure 11: Prompt templates for MolReFlect (w/o Fine-grained Alignments).

<System>: You are an assitant of a chemist user. Please follow the instruction of the chemist and complete the chemistry tasks.

<User>: Example {n}:

Molecule: {molecule_n} Molecule fine-grained alignments: {alignments_n} Molecule Caption: {caption_n}

Based on above examples, now, here is a molecule represented by SMILES strings:

{molecule}

Please help extract fine-grained alignments from the molecule structure. The fine-grained alignments should indicate the structure patterns, such as important functional groups, number of carbon atoms, configuration, group/family, derivatives, and anything that may affect the chemical features of the molecule.

<Assistant>: {alignments}

User>: Now please generate the molecule caption. You could gain insight from the similar examples, but the examples are not necessarily correct.

(a) Mol2Cap

<System>: You are an assitant of a chemist user. Please follow the instruction of the chemist and complete the chemistry tasks.

<User>: Example {n}:

• • • •

Molecule Caption: {caption_n} Caption fine-grained alignments: {alignments_n} Molecule: {molecule_n}

Based on above examples, now, here is a molecule caption that describes the properties of the molecule:

• • •

{caption}

Please help extract fine-grained alignments from the molecule caption. The fine-grained alignments should describe the structure and chemical features of the molecule.

<Assistant>: {alignments}

Vser>: Now please generate the SMILES representation of the molecule. You could gain insight from the similar examples, but the examples are not necessarily correct.

(b) Cap2Mol

Figure 12: Prompt templates for Chain-of-Thought In-Context Molecule Tuning (CoT-ICMT).