# Step Guided Reasoning: Improving Mathematical Reasoning using Guidance Generation and Step Reasoning

Lang Cao, Chao Peng, Renhong Chen, Wu Ning, Yingtian Zou, Yitong Li\*

Huawei Technologies Co., Ltd., China

{caolang4, pengchao28, chenrenhong2, ningwu1, zouyingtian, liyitong3}@huawei.com

#### Abstract

Mathematical reasoning has been challenging for large language models (LLMs). However, the introduction of step-by-step Chain-of-Thought (CoT) inference has significantly advanced the mathematical capabilities of LLMs. Despite this progress, current approaches either necessitate extensive inference datasets for training or depend on few-shot methods that frequently compromise computational accuracy. To address these bottlenecks in mathematical reasoning, we propose a novel method called Step Guidied Reasoning, which is more stable and generalizable than few-shot methods and does not involve further fine-tuning of the model. In this approach, LLMs reflect on small reasoning steps, similar to how humans deliberate and focus attention on what to do next. By incorporating this reflective process into the inference stage, LLMs can effectively guide their reasoning from one step to the next. Through extensive experiments, we demonstrate the significant effect of Step Guidied Reasoning in augmenting mathematical performance in state-of-the-art language models. Owen2-72B-Instruct outperforms its math-specific counterpart, Qwen2.5-72B-Math-Instruct, on MMLU-STEM with a score of 90.9%, compared to 87.3%. The average scores of Owen2-7B-Instruct and Qwen2-72B-Instruct increase from 27.1% to 36.3% and from 36.5% to 47.4% on the mathematics domain, respectively.

#### 1 Introduction

Since the introduction of Chain-of-Thought (CoT) (Wei et al., 2022) reasoning on LLMs (Yang et al., 2024c; Zhao et al., 2023; Vaswani et al., 2017), it has been demonstrated how reasoning abilities naturally emerge in sufficiently large language models through a simple technique called thought chaining prompts. This approach involves enriching the prompts (Sahoo et al., 2024) with thought chaining examples, which serve as demonstrations to guide the model's reasoning process. However, complex mathematical reasoning remains a significant challenge for LLMs (He et al., 2024a). Even though the accuracy of LLMs in mathematical reasoning can be improved with the scaling of model parameters and that of the training data, the amount of high-quality CoT data (Cheng et al., 2024) becomes the bottleneck (Hoffmann et al., 2022).

There are several approaches to tackle these challenges in the inference stage, and the methods discussed below significantly enhance the model's performance on both mathematical reasoning and MMLU-STEM benchmarks (Hendrycks et al., 2021a). Cumulative reasoning (Zhang et al., 2023) has been proposed to make great improvements over MATH datasets (Hendrycks et al., 2021b). Cumulative reasoning significantly enhances problem-solving by decomposing the task into smaller, more manageable elements and builds upon prior propositions, improving the overall effectiveness of problem-solving. Additionally, Zheng et al. proposed a "Take a Step Back" method, which introduced overall concepts and principles to guide model reasoning using results from highlevel descriptions of original questions. Both of these schemes improve the accuracy of mathematical reasoning by generating intermediate but useful contexts, namely "scratchpad" (Nye et al., 2021), during the inference phase.

Another approach to enhancing mathematical reasoning ability involves methods that increase computation during the inference stage (Zhang et al., 2024; Gao et al., 2024; Yao et al., 2024; Snell et al., 2024). These approaches enable LLMs to explore multiple possible reasoning paths and select the most likely correct ones. To be more specific, techniques such as Best-of-N (BoN) (Cobbe et al., 2021; Dong et al., 2023) and Tree-of-Thought (ToT) (Yao et al., 2024) have also been explored. By scoring intermediate reasoning steps or evaluating the entire final result, the highest-scoring outcome by the reward model (RM) (Ouyang et al.,

2022) is selected as the final answer. These strategies have been shown to effectively improve the model's mathematical reasoning ability, allowing it to tackle more complex problems with better accuracy and reliability.

However, when coming to challenging math problems, such as competition-level math (AI-MO, 2024b,a), neither of them works well, and approaches like ToT and BoN require an additional reward model for scoring. To be more specific, we observed that more challenging math tasks often require more thoughtful reasoning steps (see analysis of Figure 2) to complete the answer. Inspired by these observations, we propose a method called Step Guidied Reasoning (SGR) that introduces guided thought in step-by-step reasoning, and SGR can improve challenging math problems without finetuning (Parthasarathy et al., 2024) the model and without the need for a reward model like BoN. In each reasoning step of our approach, the model is prompted to self-question (Renze and Guven, 2024) what to do next, self-answer this question which can help the next-step generation, and use this reflection to guide the subsequent generation process. Through this method, we observed substantial improvements in solving complex problems, particularly in multi-step tasks such as the Olympic Mathematical Challenge (He et al., 2024b), where the model already demonstrates a certain level of accuracy on the test dataset through 0-shot CoT (Kojima et al., 2022).

By applying our method, Qwen2-7B-Instruct improved the accuracy on the MATH dataset Level 5 (Hendrycks et al., 2021b), the most difficult level, from 37.1% to 58.6%, while Qwen2-Math-7B-Instruct achieved an accuracy of 52.0%. Similarly, Qwen2-72B-Instruct achieved an improvement from 35.8% to 41.2% on the OlympiaBench (He et al., 2024a) open-ended, no-image English Math Competition test set, with Qwen2-Math-72B-Instruct achieving an accuracy of 42.5%.

To summarise our contributions, we present a generalized approach that facilitates autonomous inference strategies in mathematical reasoning without requiring fine-tuning in the domain of mathematical logic, leading to substantial improvements on challenging math datasets.

# 2 Method

Step Guidied Reasoning (SGR) method employs a series of reasoning steps during inference, each

step consisting of generating two key components: a *step guidance* and a *step answer*.<sup>1</sup> The *step guidance* distills the most crucial logical elements and generates inferential cues. Functioning as a more sophisticated prompt signal, it fortifies every reasoning step. The *step answer* then harnesses these cues comprehensively to yield more refined intermediate step responses. As a result, the overall reasoning becomes more efficient and impactful.

As illustrated in Figure 1, SGR incorporates a multi-round iterative reasoning mechanism. At the first iteration (Stage-I) of the reasoning, upon receiving a math query, we first direct the model to formulate a *Step Guidance Question*. Subsequently, we prompt the model to engage in in-depth deliberation and response, thus eliciting a *step guidance*. This enables the model to generate a high-quality *step answer* autonomously. In the following iterative cycles (Stage-II), we gradually leverage the step answer obtained from the preceding round to refine the step answer at the k-th step, until the model outputs a satisfactory result.

SGR method provides a simple guidance mechanism effectively promotes the model's thinking process and significantly enhances its reasoning capabilities. By following this multi-round iterative reasoning mechanism, the model can break down complex mathematical problems into more manageable steps, leading to more accurate and logical reasoning.

# 2.1 Reasoning Step

SGR consisits of multiple iterations as the reasoning steps to instruct LLMs during inference. As shown in Figure 1, the first step initiates a reasoning cycle (Stage I), and the subsequent steps (Stage II) iteratively refine the current step answer. Each "step" can be defined at various granularities, including token-level (Zelikman et al., 2024), sentence-level (Jarrahi et al., 2023), paragraphlevel (Chalkidis et al., 2021; Zhang et al., 2021), or block-level, typically annotated by human experts (Lightman et al., 2024). In this paper, we opt to define a step as a paragraph level, since our approach focuses on challenging mathematical problems which generally require answers spanning thousands of tokens (Fu et al., 2023). Selecting appropriate granularity for math domain ensures the effectiveness of instructing without losing coherence or logical flow while minimizing computa-

<sup>&</sup>lt;sup>1</sup>All used prompts are listed in Appendix A.1.

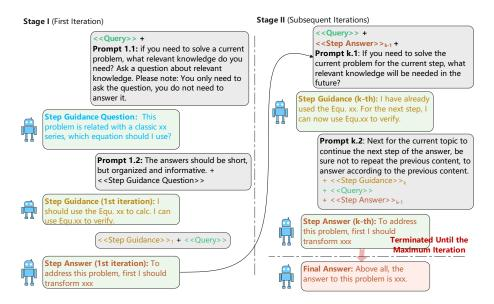


Figure 1: Illustration of how our proposed SGR method generates step guidance and step answer for each iteration k. In stage I (k = 1), **Prompt 1.1** questions the model to search for relevant knowledge. Subsequently, **Prompt 1.2** elicits a guidance from the model by getting it to answer the step guidance question. Original query with such a step guidance empowers the model to generate a more accurate and well-reasoned step answer. In stage II ( $1 < k \le N$ ), the step answer at step k is refined by reiterating the process from step answer k - 1 with **Prompt k.1** and **k.2**. We iteratively enhance the step answer until a satisfactory final answer is obtained.

tional overhead.

In practice, we found delimiter ".\n\n" serves as an effective boundary for logical inference for most instruct models, such as GPT-4/GPT-40, Qwen, and LLaMA. However, directly splitting reasoning at every occurrence of ".\n\n" can lead to repeated patterns in the model generation, causing the model to reanalyze the first step instead of progressing to the next. This issue arises because the model may interpret each split as a signal to reanalyze the problem, rather than advancing through the reasoning process.

To mitigate this problem, we introduce a step length constraint, where each step, delimited by ".\n\n", must contain a minimum number of characters. This helps ensure that each step contains sufficient information for meaningful reasoning and reduces the tendency for the model to repeat earlier analyses. Although this constraint addresses some of the repetition, LLMs could still exhibit long repetitive patterns in subsequent steps by chance, which would be fixed by fine-tuning to improve instruction following.

In theory, the step length required for different problems may vary, and even within a single problem, the length of steps may differ depending on the complexity of the reasoning required. Ideally, finetuning the language models over manually labelled data with a special step token could explicitly distinguish between steps, providing further clarity and precision in the reasoning process. However, this approach is not considered in the current paper, as our focus remains on leveraging an instructionbased model that requires no additional fine-tuning.

## 2.2 Step Guidance

For each iteration, the prompt guides the LLM to think about what relevant knowledge is needed next as *step guidance*, and the model is then asked to generate the corresponding reasoning as the *step answer*. The model does not revisit or retain *previous step guidance*; instead, each generated *step guidance* is used exclusively for the current step, ensuring that each step is handled independently without carrying over unnecessary context.

For the first iteration, we adopt the SBP approach (Zheng et al., 2024) by using a question to obtain a more general *step guidance*. Specifically, in the first iteration, the model is prompted to independently generate a question related to the query as the *step guidance question*, and then the LLM answers this *step guidance question*, with the answer serving as the *step guidance*.

### 2.3 Step Answer

To generate the result of k-th reasoning step, both the generated *step guidance* at step k and the previously accumulated << step answer  $>>_{k-1}$  are incorporated into the prompt to support continued reasoning. The generation process is halted once the model reaches the token ". $\n\n$ " with a minimum length, which indicates the completion of the current step. This serves as a natural delimiter, ensuring that each step is sufficiently detailed and self-contained.

To ensure the quality of generation of the << step answer  $>>_k$ , we explicitly emphasized that "not to repeat the previous content" in the **Prompt k.2**. However, such repetitions still occurred. To address this, whenever a duplicate of the current step is detected, it is removed and the model is prompted to resample and generate a new response. This trick ensures a streamlined reasoning process that eliminates unnecessary repetition, enabling the model to advance smoothly through each step without redundancy.

Unlike **Retrieval-Augmented** Generation (RAG) (Gao et al., 2023), which leverages additional pre-existing or externally-retrieved context to enhance reasoning, our step answer mechanism hinges on step guidance where the additional context is generated autonomously by the Large Language Model (LLM) itself, rather than being sourced from external repositories. This unique characteristic of dynamic context generation endows our method with greater flexibility and adaptability during real-time reasoning processes, enabling the model to adjust its reasoning strategies according to the evolving requirements of the task at hand.

### **3** Experiments

## 3.1 Experimental Setups

**Datasets** For evaluation, we use four representative challenging math benchmarks, AMC23 (AI-MO, 2024a), MATH (Hendrycks et al., 2021b), AIME24 (AI-MO, 2024b) and OlympiadBench (OLY) (He et al., 2024b) with the openended, no-image English Math Competition (OE\_TO\_maths\_en\_COMP) tag. The selected mathematics test sets are all challenging and include competition-level questions (See A.2).

To assess the scalability of our method—whether it can also be effective in domains beyond mathematical logical reasoning—we selected MMLU (Hendrycks et al., 2021a) with STEM tags (MMLU-STEM) for evaluation. STEM, which encompasses the fields of Science, Technology, Engineering, and Mathematics, often requires specialized problem-solving skills. Each of the four datasets provides the problem as a query along with a reference answer, and we report the accuracy by comparing the final output of the LLM with the reference answer. Specifically, for the MMLU-STEM test dataset, a multiple-choice dataset, we determine accuracy by comparing the final selected answer option with the reference answer. For the other test sets, we first accurately extract the final answer from the reference answer and then compare this extracted final answer with the answer generated by the model to ensure that the model's output aligns with the intended task objectives. To ensure the reliability and consistency of our evaluation, we employ GPT-4 (OpenAI et al., 2024) as our validation tool, a model that has demonstrated near-human-level evaluation capabilities (Sottana et al., 2023).

**Models** Given that the SGR method demands that LLMs display remarkably strong and comprehensive capabilities, we choose Qwen2-72B-Instruct, Qwen2-7B-Instruct (Yang et al., 2024a), LLaMA3.1-8B-Instruct (Dubey et al., 2024) and LLaMA2-70B-Instruct (Touvron et al., 2023) as our experimental model. We also use a distilled version of DeepSeek-R1 of Qwen-7b and LLaMA2-8b (DeepSeek-AI et al., 2025) to compare with Qwen-7b and LLaMA2-8B as the base instruct models promoted by our method.

We then compared our method to the stateof-the-art models QwQ-32B-Preview (Team, 2024), Qwen2-Math-7B-Instruct, Qwen2-Math-72B-Instruct (Yang et al., 2024a), Qwen2.5-Math-7B-Instruct, Qwen2.5-Math-72B-Instruct (Yang et al., 2024b), and GPT-40 (OpenAI, 2023). Note that we do not use these models because they are specifically fine-tuned for mathematics, which has led to a loss of its instruction-following capabilities. Therefore, this disables the model to follow guidance effectively.

Alongside the 0-shot CoT results for LLMs, we also provide a comparison with two representative methods: Best-of-N (BoN) (Cobbe et al., 2021) and "Take a Step Back Prompt"(SBP) (Zheng et al., 2024). For the BoN method, sampling 16 or 32 times for each problem using Qwen2-7B-Instruct. The Qwen2.5-Math-RM-72B (Yang et al., 2024b) model was then used to score these responses, with the one receiving the highest score selected as the final result. For SBP, we utilized the original prompt template from the SBP method along with the ex-

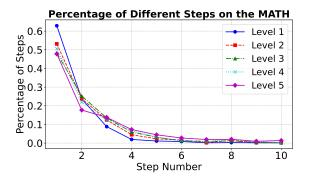


Figure 2: This figure illustrates the proportion of different steps at which the correct answer first appears for problems across various difficulty levels (Level) in the MATH dataset. The result represents the average accuracy of the outputs from Qwen2-7b-Instruct with top\_p values of 0.7 and 1.0.

ample provided in the appendix to construct a 5shot prompt. This prompt was employed to generate both the principal and the final answer.

**Hyperparamters** For the decoding strategy, we use temperature as 1.0 and set top\_p to 1.0 and 0.7 for sampling.<sup>2</sup> All experimental results are reported as the average accuracy scores under top p values of 0.7 and 1.0. The step length constraint for MATH and MMLU-STEM was specified as 300, while for the AIME24 dataset, it was set to 500. We use a maximum of 10 iterations for all test sets. If there is a duplication between steps, it will delete and re-sample the solution in the current step. We conducted the experiment using 8 V100 GPUs, with each problem in the test dataset generating an average output of 6,384 tokens from the MATH dataset by the Qwen2-7B-Instruct. We use float32 precision for the LLaMA3.1-8B-Instruct/Qwen2-7B-Instruct model, but float16 precision for the Owen2-72B-Instruct model, leading to some degree of performance degradation. The native float16 precision is utilized for the LLaMA2-70B-Instruct model.

### **3.2 Experimental Results**

Table 1 shows comparison results of our method and the SOTA, demonstrating distinct performance of SGR across different datasets. In the MATH dataset, SGR improves more than 10% over 0-shot CoT, with the exception of LLaMA2-70B-Instruct model. On hard reasoning tasks, (like MATH L5), SGR greatly stimulates the potential of LLaMA3.1-

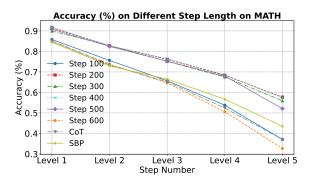


Figure 3: As the change of step length thresholds, our SGR accuracy on the MATH dataset by Qwen2-7B-Instruct. The 0-shot Chain of Thought (CoT) and Step-Back Prompt (SBP) generated by the same model are compared as the baseline.

8B-Instruct, leading to 188% improvement. Unlike BoN, which exhibits uniform growth across the entire difficulty spectrum of the test set across different domains, SGR outperforms methods like BoN on more difficult test sets (MATH Level 4 and Level 5). It shows that our method effectively enhanced the mathematical reasoning on hard problems. Although these base models show poor performances on AIME24 dataset, applying SGR again lifts the reasoning abilities.

Beyond the math domain, we also test our method on the MMLU-STEM dataset, showing that SGR method consistently achieves the SOTA. In Table 1, SGR outforms than BoN methods consistently on Qwen2-7B-inst model. The accuracy of Qwen2-72B-Instruct + our method reaches 90.9%, which is comparable to QwQ-32B-Preview (91.8%), a strong baseline fine-tuned with slow thinking. Moreover, we conduct a further investigation into the slow-thinking-enhanced Qwen2-7B and LLaMA3.1-8B models that incorporate distilled data from DeepSeek-R1. As demonstrated in Table 3, our method confers greater capabilities to the vanilla instruction models compared to the distilled models, which acquire advanced reasoning abilities from a powerful pre-trained model, highlighting the superiority and effectiveness of our proposed method.

#### 3.3 Analysis

**Step Analysis** We analyse the number of steps to the first appearance of the answer in different levels (see Figure 2) on MATH. As illustrated in the chart, higher-level problems generally require more steps to reach a final solution compared to lower-level problems.

<sup>&</sup>lt;sup>2</sup>We observed that top\_p decoding tends to mitigate repetition compared with greedy decoding.

	Method	Method MATH						AMC23	AIME24	OLY	Average
	method	L1	L2	L3	L4	L5	Average	1101020		011	
Slow-Thinking Model											
QwQ-32B-Preview		97.5	96.4	95.4	91.8	84.9	92.2	85.0	50.0	67.4	73.7
Math-Specific Models											
Qwen2-Math-7b-inst		93.1	87.2	82.6	72.4	52.0	73.8	62.5	13.3	34.1	45.9
Qwen2-Math-72b-inst		95.0	94.1	90.5	83.7	67.7	83.9	60.0	20.0	42.5	51.7
Qwen2.5-Math-7b-inst		95.4	93.0	89.7	82.7	67.4	83.2	62.5	33.3	37.3	54.1
Qwen2.5-Math-72b-inst		96.3	93.5	90.9	84.9	73.3	85.7	70.0	43.3	60.6	65.5
General Models											
GPT-40	CoT	95.0	91.7	86.0	74.9	53.8	76.6	15.0	10.0	43.3	36.2
01 1-40	SBP	91.3	88.3	81.1	71.5	51.2	73.0	15.0	6.7	43.3	34.4 (-1.8)
	CoT	85.1	73.4	65.2	52.4	37.1	57.8	28.8	1.5	20.1	27.1
	SBP	84.2	71.8	64.1	52.1	38.4	57.5	22.5	0.0	27.3	26.8 (-0.3)
Qwen2-7b-inst	SGR	90.2	81.3	74.6	68.3	58.6	71.4	38.8	1.5	33.3	36.3 (+9.2)
	BoN@16	91.5	84.6	76.4	62.7	40.3	66.4	46.3	5.0	31.7	37.4 (+10.3)
	BoN@32	92.8	85.5	79.7	66.8	44.5	69.4	52.5	10.0	34.4	<b>41.6</b> (+14.5)
	СоТ	91.4	85.3	77.3	66.9	46.1	69.2	35.0	6.0	35.8	36.5
Qwen2-72b-inst	SBP	88.6	82.2	72.1	60.2	38.7	63.6	36.3	1.7	32.7	33.6 (-2.9)
	SGR	93.9	89.3	83.7	76.9	65.6	79.2	61.3	8.0	41.2	<b>47.4</b> (+10.9)
	СоТ	76.2	61.2	50.8	36.6	21.2	43.7	20.0	8.0	14.4	21.5
LLaMA3.1-8b-inst	SBP	75.3	59.3	48.1	36.4	21.2	42.5	11.3	5.0	18.5	19.3 (-2.2)
	SGR	81.7	76.8	71.5	66.8	61.2	69.5	18.8	6.0	50.0       67.4         13.3       34.1         20.0       42.5         33.3       37.3         43.3       60.6         10.0       43.3         6.7       43.3         1.5       20.1         0.0       27.3         1.5       33.3         5.0       31.7         3.0       34.4         6.0       35.8         1.7       32.7         8.0       14.4         5.0       18.5         6.0       22.7         0.0       2.3         0.0       5.1	<b>29.2</b> (+7.7)
	СоТ	44.5	25.4	15.8	9.6	5.2	15.7	4.0	0.0	2.3	5.5
LLaMA2-70b-inst	SBP	39.8	26.1	19.1	14.8	14.7	19.9	6.3	0.0	5.1	7.8 (+2.3)
	SGR	38.7	25.3	16.8	11.3	7.1	16.3	5.0	3.3	2.7	6.8 (+1.3)

	Method				MMLU-STEM			
	method	Physics	Chemistry	Biology	Computer Science	Math	Engineer	Average
Slow-Thinking Model								
QwQ-32B-Preview		93.9	83.1	94.0	88.8	95.1	86.1	91.8
Math-Specific Models								
Qwen2-Math-7b-inst		69.1	57.5	64.4	65.3	84.3	62.5	71.5
Qwen2-Math-72b-inst		87.3	78.1	88.1	81.9	90.7	79.9	86.2
Qwen2.5-Math-7b-inst		71.3	61.1	61.9	66.7	86.8	61.1	73.0
Qwen2.5-Math-72b-inst		88.2	78.7	86.9	83.9	92.6	81.2	87.3
General Models								
GPT-40	CoT	90.0	64.8	94.7	85.3	87.8	83.3	86.1
011-40	SBP	89.6	82.1	95.1	87.0	87.9	95.1       86.1         84.3       62.5         90.7       79.9         86.8       61.1         92.6       81.2         87.8       83.3         87.9       77.8         73.2       62.2         70.6       65.3         84.1       74.0         82.1       59.7         83.9       61.5         86.5       75.3         82.7       71.9         92.7       78.8         61.2       64.9         65.4       65.7         85.9       81.1         38.7       51.8         52.1       61.5	<b>87.8</b> (+1.7
	CoT	65.9	56.0	79.5	64.7	73.2	62.2	64.9
	SBP	65.4	54.7	76.2	65.2	70.6	65.3	67.5 (+2.9
Qwen2-7b-inst	SGR	79.2	72.3	88.9	85.2	84.1	74.0	<b>82.3</b> (+17.
	BoN@16	67.9	56.1	80.0	66.1	82.1	59.7	73.0 (+8.1
	BoN@32	71.2	60.8	82.2	67.2	83.9	86.1           62.5           79.9           61.1           81.2           83.3           77.8           62.2           65.3           74.0           59.7           61.5           75.3           71.9           78.8           64.9           65.7           81.1           51.8	75.4 (+10.
	CoT	86.3	74.9	93.8	81.8	86.5	75.3	85.3
Qwen2-72b-inst	SBP	81.8	70.6	91.4	80.3	82.7	71.9	81.5 (-3.8
	SGR	90.7	83.2	<b>95.1</b>	91.3	92.7	86.1         62.5         79.9         61.1         81.2         83.3         77.8         62.2         65.3         74.0         59.7         61.5         75.3         71.9         78.8         64.9         65.7         81.1         51.8         61.5	<b>90.9</b> (+5.6
	СоТ	59.4	62.4	56.1	78.4	61.2	64.9	69.2
LLaMA3.1-8b-inst	SBP	62.7	57.7	77.6	60.2	65.4	65.7	64.9 (-4.3
	SGR	77.7	82.1	78.6	89.2	85.9	86.1         62.5         79.9         61.1         81.2         83.3         77.8         62.2         65.3         74.0         59.7         61.5         75.3         71.9         78.8         64.9         65.7         81.1         51.8         61.5	<b>82.4</b> (+13.)
	СоТ	46.0	39.4	72.0	55.9	38.7	51.8	48.1
LLaMA2-70b-inst	SBP	63.4	58.7	75.3	63.2	52.1	61.5	60.3 (+12.
	SGR	69.3	62.3	83.1	75.3	57.9	71.5	<b>67.3</b> (+19.

Table 1: Accuracy comparison (%) of CoT, SBP(5-shot) and our SGR methods with the SOTA over MATH (Level 1 to Level 5), AMC23, AIME24, MMLU-STEM and OLY datasets. We also report the results of open-sourced SOTA math-specific models - the QwQ, Qwen-Math models and GPT-40. The best results are in **Bold** for each base and **Red** denotes the highest score in the current test set. Green indicates lower results compared to CoT, while **Red** denotes higher results.

	Method		MATH						AMC23	AIME24	Average
	method	L1	L2	L3	L4	L5	Average	OLY	1111020		
	CoT	85.1	73.4	65.2	52.4	37.1	57.8	20.1	28.8	1.5	27.1
Owen2-7b-inst	Stage I	84.5	72.9	66.5	56.7	43.5	60.8	20.7	32.5	3.0	29.3 (+2.2)
Qwell2-70-llist	Stage II	88.6	77.7	68.8	58.4	40.1	62.3	40.9	27.5	0	32.7 (+5.6)
	SGR	90.2	81.3	74.6	68.3	58.6	71.4	33.3	38.8	1.5	36.3 (+9.2)
	CoT	91.4	85.3	77.3	66.9	46.1	69.2	35.8	35.0	6.0	36.5
Qwen2-72b-inst	Stage I	88.1	80.4	74.1	62.7	46.8	66.5	31.6	37.5	5.0	35.2 (-1.3)
	Stage II	93.9	87.6	82.1	71.6	53.9	74.0	50.0	45.0	6.7	43.9 (+7.4
	SGR	93.9	<b>89.3</b>	83.7	<b>76.9</b>	65.6	79.2	41.2	61.3	8.0	<b>47.4</b> (+10.9
	CoT	76.2	61.2	50.8	36.6	21.2	43.7	14.4	20.0	8.0	21.5
LLaMA3.1-8b-inst	Stage I	69.1	53.6	45.3	33.5	22.6	40.1	12.6	18.8	8.0	19.9 (-1.6)
LLawiA5.1-00-mst	Stage II	77.6	66.0	55.6	43.5	27.6	49.1	26.8	23.8	5.0	26.2 (+5.1)
	SGR	81.7	76.8	71.5	66.8	61.2	69.5	22.7	18.8	6.0	<b>29.3</b> (+7.8)
	CoT	44.5	25.4	15.8	9.6	5.2	15.7	2.3	4.0	0.0	5.5
LLaMA2-70b-inst	Stage I	34.8	18.6	11.2	6.0	3.1	11.2	3.8	0.0	2.7	4.4 (-1.1)
LLaiv1712-700-1118t	Stage II	43.6	27.9	17.4	12.1	6.4	17.4	7.5	8.3	4.1	<b>9.3</b> (+3.8)
	SGR	38.7	25.3	16.8	11.3	7.1	16.3	2.7	5.0	3.3	6.8 (+1.3)

	Method	MethodMMLU-STEM								
	method	Physics	Chemistry	Biology	Computer Science	Math	Engineer	Average		
	CoT	65.9	56.0	79.5	64.7	73.2	62.2	64.9		
Qwen2-7b-inst	Stage I	65.7	55.1	77.7	65.0	72.5	58.3	62.9 (-2.0)		
	Stage II	77.0	71.6	85.6	84.2	84.9	73.6	81.0 (16.1)		
	SGR	79.2	72.3	88.9	85.2	84.1	74.0	<b>82.3</b> (17.4)		
Qwen2-72b-inst	СоТ	86.3	74.9	93.8	81.8	86.5	75.3	85.3		
	Stage I	84.8	71.1	90.7	79.8	83.6	70.5	82.9 (-2.4)		
	Stage II	<b>92.6</b>	<b>88.4</b>	95.6	92.7	92.0	79.9	<b>91.5</b> (+6.2)		
	SGR	90.7	83.2	95.1	91.3	<b>92.7</b>	78.8	90.9 (+5.6)		
	СоТ	59.4	62.4	56.1	78.4	61.2	64.9	69.2		
LLaMA3.1-8b-inst	Stage I	59.7	61.4	54.0	77.0	62.0	60.9	67.9 (-1.3)		
LLawA3.1-00-mst	Stage II	82.8	77.3	91.7	87.8	82.4	79.9	83.7 (+14.5		
	SGR	77.7	82.1	78.6	89.2	85.9	81.1	82.4 (+13.2		
	CoT	46.0	39.4	72.0	55.9	38.7	51.8	48.1		
LLaMA2-70b-inst	Stage I	49.9	40.0	74.2	55.7	37.1	55.6	48.9 (+0.9)		
LLawin2-700-Illst	Stage II	71.3	65.0	85.1	76.5	61.7	75.4	<b>70.0</b> (+21.9		
	SGR	69.3	62.3	83.1	75.3	57.9	71.5	67.3 (+19.2		

Table 2: Accuracy(%) results for Qwen2-7B-Instruct, Qwen2-72B-Instruct, LLaMA3.1-8B-Instruct and LLaMA2-70B-Instruct using different prompting methods on MATH, AMC23, AIME24, OLY and MMLU-STEM test datasets. The stage I refers to the initial iteration within SGR framework (0-shot). The stage II is the second SGR involves enhancing the first iteration by prompting the model from the outset to decide what action to take next. For this part of the experiment, we utilized a top\_p sampling method with a value of 0.7 and 1.0. We report the average of the accuracy. The best results are in **Bold** for each base and **Red** denotes the highest score in the current test set. Green indicates lower results compared to CoT, while **Red** denotes higher results.

**Comparison of Token Numbers** Figure 4 illustrates the relationship between the average number of tokens per query and the accuracy generated by the Qwen2-7B-Instruct model on the MATH and MMLU-STEM test sets using different methods. It is evident that with our method, we achieve better results than BoN@32 while using less than half the number of tokens on MATH.

**Step Length Thresholds Analysis** We evaluate model performance using different step lengths, ranging from 100 to 600, on the MATH dataset.

As illustrated in Figure 3, we observe that for step lengths ranging from 200 to 400, the accuracy is significantly higher compared to the baseline, with only minor variations in accuracy across this range. The step length serves as a crucial hyperparameter, where the exact split point is dynamically determined by the first occurrence of the sequence ". \n\n" following the initially specified step length. When the step length varies between 200 and 400, the results of step division show little difference.

	Method	MMLU-STEM								
	method	Physics	Chemistry	Biology	Computer Science	Math	Engineer	Average		
Qwen2-7b-inst	CoT SGR	65.9 79.2	56.0 72.3	79.5 <b>88.9</b>	64.7 <b>85.2</b>	73.2 84.1	62.2 <b>74.0</b>	64.9 <b>82.3</b> (+17.4)		
DeepSeek-R1-Distill-Qwen-7b	СоТ	81.0	75.1	71.7	72.4	90.8	72.2	80.6 (+12.3)		
LLaMA3.1-8b-inst	CoT SGR	59.4 77.7	62.4 82.1	56.1 78.6	78.4 <b>89.2</b>	61.2 <b>85.9</b>	64.9 <b>81.1</b>	69.2 82.4 (+13.2)		
DeepSeek-R1-Distill-Llama-8b	CoT	74.9	75.1	81.2	70.7	82.5	65.3	77.2 (+12.3)		

Table 3: This figure compares the MMLU-STEM accuracy (%) of LLaMA3.1-8B-series and Qwen2-7B-series under three conditions: (1) the Chain of Thought (CoT) results using the instruct model as baseline, (2) the results after applying the SGR method through instruct models, and (3) the performance following distillation with DeepSeek-r1 (DeepSeek-AI et al., 2025). The best results are in **Bold** for each base and **Red** denotes the highest score in the current test set. Green indicates lower results compared to CoT, while **Red** denotes higher results.




Figure 4: The scatter plot shows the relationship between the token numbers per query and accuracy for the MATH and MMLU-STEM datasets by Qwen2-7B-Instruct in different methods and QwQ-32B-Preview.

**Case Study** To understand how our method improves the reasoning procedure, we demonstrate an example in Figure 5. Compared to CoT at step 1, when calculating the "second train", the step guidance generated by SGR can help the model to carry out the correct logical reasoning, while CoT reasoning makes an error. The full contents of this example are included in the Appendix A.3.

### 3.4 Ablation

As shown in Figure 1, to explore the impact of each individual component, we evaluate the results of using each stage independently. Therefore, our approach is divided into two stages. In stage I, we prompt the LLMs to ask a step guidance question without employing a few-shot template, allowing the model to answer the step guidance question directly as the step guidance. In stage II, we directly ask the model what knowledge it needs to use next and continue the process iteratively as step guidance. All results are presented in Table 2.

When we check the step guidance and step answer, we find that for particularly challenging problems (OLY), the LLM struggles to generate the step guidance question, often repeating the query. This severely undermines the effectiveness of step guidance. However, when the LLM is allowed to directly use the prompt from Stage II to generate step guidance, the quality of the step guidance is significantly improved compared to Stage I. As a result, the OLY achieved higher accuracy using only Stage II, outperforming the full SGR. However, we do not consider Stage I to be ineffective. This is because, compared with using the complete SGR method, it can bring about a more significant improvement in the overall performance in MATH.

# 4 Conclusion

We propose a step-by-step reasoning method that incorporates guidance generation within each step for multiple problem tasks. Our method, applicable to general instruction LLMs without the need for further fine-tuning, employs self-questioning and self-answering at each reasoning step, where the model generates and answers to guide the step answer, enhancing the overall reasoning process. When the model demonstrates a certain level of accuracy through CoT, it can significantly improve performance on challenging mathematical and logical reasoning problems. In the mathematical domain, we achieved significant improvements with different-sized and series of models. Compared with the SOTA methods, our approach can achieve stable improvements without the need for the Reward Model (RM), nor does it require fine-tuning.

# Limitations

Due to the limitations of our computing resources, we were unable to fully utilize the capabilities of Qwen2-72B-Instruct. Since applying SGR generates very long responses, the 8 \* V100 GPU memory was insufficient to run float32, likely resulting in the lower accuracy of Qwen2-72B-Instruct than its potential. We have verified that the SGR method leads to improvements across STEM domains, but we have not yet tested whether our method can achieve similar results in more challenging AIGC tasks.

### References

- AI-MO. 2024a. Aimo validation amc dataset on hugging face.
- AI-MO. 2024b. Aimo validation dataset on hugging face.
- Ilias Chalkidis, Manos Fergadiotis, Dimitrios Tsarapatsanis, Nikolaos Aletras, Ion Androutsopoulos, and Prodromos Malakasiotis. 2021. Paragraph-level rationale extraction through regularization: A case study on european court of human rights cases. In Proceedings of the 2021 Conference of the North American Chapter of the Association for Computational Linguistics: Human Language Technologies, NAACL-HLT 2021, Online, June 6-11, 2021, pages 226–241. Association for Computational Linguistics.
- Xiaoxue Cheng, Junyi Li, Wayne Xin Zhao, and Ji-Rong Wen. 2024. Chainlm: Empowering large language models with improved chain-of-thought prompting. In Proceedings of the 2024 Joint International Conference on Computational Linguistics, Language Resources and Evaluation, LREC/COLING 2024, 20-25 May, 2024, Torino, Italy, pages 2969–2983. ELRA and ICCL.
- Karl Cobbe, Vineet Kosaraju, Mohammad Bavarian, Mark Chen, Heewoo Jun, Lukasz Kaiser, Matthias Plappert, Jerry Tworek, Jacob Hilton, Reiichiro Nakano, Christopher Hesse, and John Schulman. 2021. Training verifiers to solve math word problems. *CoRR*, abs/2110.14168.
- DeepSeek-AI, Daya Guo, Dejian Yang, Haowei Zhang, Junxiao Song, Ruoyu Zhang, Runxin Xu, Qihao Zhu, Shirong Ma, Peiyi Wang, Xiao Bi, Xiaokang Zhang, Xingkai Yu, Yu Wu, Z. F. Wu, Zhibin Gou, Zhihong Shao, Zhuoshu Li, Ziyi Gao, Aixin Liu, Bing Xue, Bingxuan Wang, Bochao Wu, Bei Feng, Chengda Lu, Chenggang Zhao, Chengqi Deng, Chenyu Zhang, Chong Ruan, Damai Dai, Deli Chen, Dongjie Ji, Erhang Li, Fangyun Lin, Fucong Dai, Fuli Luo, Guangbo Hao, Guanting Chen, Guowei Li, H. Zhang, Han Bao, Hanwei Xu, Haocheng Wang, Honghui Ding, Huajian Xin, Huazuo Gao, Hui Qu, Hui Li, Jianzhong Guo, Jiashi Li, Jiawei Wang, Jingchang

Chen, Jingyang Yuan, Junjie Qiu, Junlong Li, J. L. Cai, Jiaqi Ni, Jian Liang, Jin Chen, Kai Dong, Kai Hu, Kaige Gao, Kang Guan, Kexin Huang, Kuai Yu, Lean Wang, Lecong Zhang, Liang Zhao, Litong Wang, Liyue Zhang, Lei Xu, Leyi Xia, Mingchuan Zhang, Minghua Zhang, Minghui Tang, Meng Li, Miaojun Wang, Mingming Li, Ning Tian, Panpan Huang, Peng Zhang, Qiancheng Wang, Qinyu Chen, Qiushi Du, Ruiqi Ge, Ruisong Zhang, Ruizhe Pan, Runji Wang, R. J. Chen, R. L. Jin, Ruyi Chen, Shanghao Lu, Shangyan Zhou, Shanhuang Chen, Shengfeng Ye, Shiyu Wang, Shuiping Yu, Shunfeng Zhou, Shuting Pan, S. S. Li, Shuang Zhou, Shaoqing Wu, Shengfeng Ye, Tao Yun, Tian Pei, Tianyu Sun, T. Wang, Wangding Zeng, Wanjia Zhao, Wen Liu, Wenfeng Liang, Wenjun Gao, Wenqin Yu, Wentao Zhang, W. L. Xiao, Wei An, Xiaodong Liu, Xiaohan Wang, Xiaokang Chen, Xiaotao Nie, Xin Cheng, Xin Liu, Xin Xie, Xingchao Liu, Xinyu Yang, Xinyuan Li, Xuecheng Su, Xuheng Lin, X. Q. Li, Xiangyue Jin, Xiaojin Shen, Xiaosha Chen, Xiaowen Sun, Xiaoxiang Wang, Xinnan Song, Xinyi Zhou, Xianzu Wang, Xinxia Shan, Y. K. Li, Y. Q. Wang, Y. X. Wei, Yang Zhang, Yanhong Xu, Yao Li, Yao Zhao, Yaofeng Sun, Yaohui Wang, Yi Yu, Yichao Zhang, Yifan Shi, Yiliang Xiong, Ying He, Yishi Piao, Yisong Wang, Yixuan Tan, Yiyang Ma, Yiyuan Liu, Yongqiang Guo, Yuan Ou, Yuduan Wang, Yue Gong, Yuheng Zou, Yujia He, Yunfan Xiong, Yuxiang Luo, Yuxiang You, Yuxuan Liu, Yuyang Zhou, Y. X. Zhu, Yanhong Xu, Yanping Huang, Yaohui Li, Yi Zheng, Yuchen Zhu, Yunxian Ma, Ying Tang, Yukun Zha, Yuting Yan, Z. Z. Ren, Zehui Ren, Zhangli Sha, Zhe Fu, Zhean Xu, Zhenda Xie, Zhengyan Zhang, Zhewen Hao, Zhicheng Ma, Zhigang Yan, Zhiyu Wu, Zihui Gu, Zijia Zhu, Zijun Liu, Zilin Li, Ziwei Xie, Ziyang Song, Zizheng Pan, Zhen Huang, Zhipeng Xu, Zhongyu Zhang, and Zhen Zhang. 2025. Deepseek-r1: Incentivizing reasoning capability in llms via reinforcement learning. Preprint, arXiv:2501.12948.

- Hanze Dong, Wei Xiong, Deepanshu Goyal, Yihan Zhang, Winnie Chow, Rui Pan, Shizhe Diao, Jipeng Zhang, Kashun Shum, and Tong Zhang. 2023. RAFT: reward ranked finetuning for generative foundation model alignment. *Trans. Mach. Learn. Res.*, 2023.
- Abhimanyu Dubey, Abhinav Jauhri, Abhinav Pandey, Abhishek Kadian, Ahmad Al-Dahle, Aiesha Letman, Akhil Mathur, Alan Schelten, Amy Yang, Angela Fan, Anirudh Goyal, Anthony Hartshorn, Aobo Yang, Archi Mitra, Archie Sravankumar, Artem Korenev, Arthur Hinsvark, Arun Rao, Aston Zhang, Aurélien Rodriguez, Austen Gregerson, Ava Spataru, Baptiste Rozière, Bethany Biron, Binh Tang, Bobbie Chern, Charlotte Caucheteux, Chaya Nayak, Chloe Bi, Chris Marra, Chris McConnell, Christian Keller, Christophe Touret, Chunyang Wu, Corinne Wong, Cristian Canton Ferrer, Cyrus Nikolaidis, Damien Allonsius, Daniel Song, Danielle Pintz, Danny Livshits, David Esiobu, Dhruv Choudhary, Dhruv Mahajan, Diego Garcia-Olano, Diego Perino, Dieuwke Hupkes, Egor Lakomkin, Ehab AlBadawy, Elina Lobanova, Emily Dinan, Eric Michael Smith, Filip Radenovic,

Frank Zhang, Gabriel Synnaeve, Gabrielle Lee, Georgia Lewis Anderson, Graeme Nail, Grégoire Mialon, Guan Pang, Guillem Cucurell, Hailey Nguyen, Hannah Korevaar, Hu Xu, Hugo Touvron, Iliyan Zarov, Imanol Arrieta Ibarra, Isabel M. Kloumann, Ishan Misra, Ivan Evtimov, Jade Copet, Jaewon Lee, Jan Geffert, Jana Vranes, Jason Park, Jay Mahadeokar, Jeet Shah, Jelmer van der Linde, Jennifer Billock, Jenny Hong, Jenya Lee, Jeremy Fu, Jianfeng Chi, Jianyu Huang, Jiawen Liu, Jie Wang, Jiecao Yu, Joanna Bitton, Joe Spisak, Jongsoo Park, Joseph Rocca, Joshua Johnstun, Joshua Saxe, Junteng Jia, Kalyan Vasuden Alwala, Kartikeya Upasani, Kate Plawiak, Ke Li, Kenneth Heafield, Kevin Stone, and et al. 2024. The llama 3 herd of models. CoRR, abs/2407.21783.

- Yao Fu, Hao Peng, Ashish Sabharwal, Peter Clark, and Tushar Khot. 2023. Complexity-based prompting for multi-step reasoning. In *The Eleventh International Conference on Learning Representations, ICLR 2023, Kigali, Rwanda, May 1-5, 2023.* OpenReview.net.
- Yunfan Gao, Yun Xiong, Xinyu Gao, Kangxiang Jia, Jinliu Pan, Yuxi Bi, Yi Dai, Jiawei Sun, Qianyu Guo, Meng Wang, and Haofen Wang. 2023. Retrievalaugmented generation for large language models: A survey. *CoRR*, abs/2312.10997.
- Zitian Gao, Boye Niu, Xuzheng He, Haotian Xu, Hongzhang Liu, Aiwei Liu, Xuming Hu, and Lijie Wen. 2024. Interpretable contrastive monte carlo tree search reasoning. *CoRR*, abs/2410.01707.
- Chaoqun He, Renjie Luo, Yuzhuo Bai, Shengding Hu, Zhen Leng Thai, Junhao Shen, Jinyi Hu, Xu Han, Yujie Huang, Yuxiang Zhang, Jie Liu, Lei Qi, Zhiyuan Liu, and Maosong Sun. 2024a. Olympiadbench: A challenging benchmark for promoting AGI with olympiad-level bilingual multimodal scientific problems. In Proceedings of the 62nd Annual Meeting of the Association for Computational Linguistics (Volume 1: Long Papers), ACL 2024, Bangkok, Thailand, August 11-16, 2024, pages 3828–3850. Association for Computational Linguistics.
- Chaoqun He, Renjie Luo, Yuzhuo Bai, Shengding Hu, Zhen Leng Thai, Junhao Shen, Jinyi Hu, Xu Han, Yujie Huang, Yuxiang Zhang, Jie Liu, Lei Qi, Zhiyuan Liu, and Maosong Sun. 2024b. Olympiadbench: A challenging benchmark for promoting AGI with olympiad-level bilingual multimodal scientific problems. In Proceedings of the 62nd Annual Meeting of the Association for Computational Linguistics (Volume 1: Long Papers), ACL 2024, Bangkok, Thailand, August 11-16, 2024, pages 3828–3850. Association for Computational Linguistics.
- Dan Hendrycks, Collin Burns, Steven Basart, Andy Zou, Mantas Mazeika, Dawn Song, and Jacob Steinhardt. 2021a. Measuring massive multitask language understanding. In 9th International Conference on Learning Representations, ICLR 2021, Virtual Event, Austria, May 3-7, 2021. OpenReview.net.

- Dan Hendrycks, Collin Burns, Saurav Kadavath, Akul Arora, Steven Basart, Eric Tang, Dawn Song, and Jacob Steinhardt. 2021b. Measuring mathematical problem solving with the MATH dataset. In Proceedings of the Neural Information Processing Systems Track on Datasets and Benchmarks 1, NeurIPS Datasets and Benchmarks 2021, December 2021, virtual.
- Jordan Hoffmann, Sebastian Borgeaud, Arthur Mensch, Elena Buchatskaya, Trevor Cai, Eliza Rutherford, Diego de Las Casas, Lisa Anne Hendricks, Johannes Welbl, Aidan Clark, Tom Hennigan, Eric Noland, Katie Millican, George van den Driessche, Bogdan Damoc, Aurelia Guy, Simon Osindero, Karen Simonyan, Erich Elsen, Jack W. Rae, Oriol Vinyals, and Laurent Sifre. 2022. Training compute-optimal large language models. *CoRR*, abs/2203.15556.
- Ali Jarrahi, Ramin Mousa, and Leila Safari. 2023. SLCNN: sentence-level convolutional neural network for text classification. *CoRR*, abs/2301.11696.
- Takeshi Kojima, Shixiang Shane Gu, Machel Reid, Yutaka Matsuo, and Yusuke Iwasawa. 2022. Large language models are zero-shot reasoners. In Advances in Neural Information Processing Systems 35: Annual Conference on Neural Information Processing Systems 2022, NeurIPS 2022, New Orleans, LA, USA, November 28 - December 9, 2022.
- Hunter Lightman, Vineet Kosaraju, Yuri Burda, Harrison Edwards, Bowen Baker, Teddy Lee, Jan Leike, John Schulman, Ilya Sutskever, and Karl Cobbe. 2024. Let's verify step by step. In *The Twelfth In*ternational Conference on Learning Representations, ICLR 2024, Vienna, Austria, May 7-11, 2024. Open-Review.net.
- Maxwell I. Nye, Anders Johan Andreassen, Guy Gur-Ari, Henryk Michalewski, Jacob Austin, David Bieber, David Dohan, Aitor Lewkowycz, Maarten Bosma, David Luan, Charles Sutton, and Augustus Odena. 2021. Show your work: Scratchpads for intermediate computation with language models. *CoRR*, abs/2112.00114.
- OpenAI. 2023. Gpt-4o: Contributions. https://
  openai.com/gpt-4o-contributions/. Accessed:
  2025-01-21.
- OpenAI, Josh Achiam, Steven Adler, Sandhini Agarwal, Lama Ahmad, Ilge Akkaya, Florencia Leoni Aleman, Diogo Almeida, Janko Altenschmidt, Sam Altman, Shyamal Anadkat, Red Avila, Igor Babuschkin, Suchir Balaji, Valerie Balcom, Paul Baltescu, Haiming Bao, Mohammad Bavarian, Jeff Belgum, Irwan Bello, Jake Berdine, Gabriel Bernadett-Shapiro, Christopher Berner, Lenny Bogdonoff, Oleg Boiko, Madelaine Boyd, Anna-Luisa Brakman, Greg Brockman, Tim Brooks, Miles Brundage, Kevin Button, Trevor Cai, Rosie Campbell, Andrew Cann, Brittany Carey, Chelsea Carlson, Rory Carmichael, Brooke Chan, Che Chang, Fotis Chantzis, Derek Chen, Sully Chen, Ruby Chen, Jason Chen, Mark Chen, Ben

Chess, Chester Cho, Casey Chu, Hyung Won Chung, Dave Cummings, Jeremiah Currier, Yunxing Dai, Cory Decareaux, Thomas Degry, Noah Deutsch, Damien Deville, Arka Dhar, David Dohan, Steve Dowling, Sheila Dunning, Adrien Ecoffet, Atty Eleti, Tyna Eloundou, David Farhi, Liam Fedus, Niko Felix, Simón Posada Fishman, Juston Forte, Isabella Fulford, Leo Gao, Elie Georges, Christian Gibson, Vik Goel, Tarun Gogineni, Gabriel Goh, Rapha Gontijo-Lopes, Jonathan Gordon, Morgan Grafstein, Scott Gray, Ryan Greene, Joshua Gross, Shixiang Shane Gu, Yufei Guo, Chris Hallacy, Jesse Han, Jeff Harris, Yuchen He, Mike Heaton, Johannes Heidecke, Chris Hesse, Alan Hickey, Wade Hickey, Peter Hoeschele, Brandon Houghton, Kenny Hsu, Shengli Hu, Xin Hu, Joost Huizinga, Shantanu Jain, Shawn Jain, Joanne Jang, Angela Jiang, Roger Jiang, Haozhun Jin, Denny Jin, Shino Jomoto, Billie Jonn, Heewoo Jun, Tomer Kaftan, Łukasz Kaiser, Ali Kamali, Ingmar Kanitscheider, Nitish Shirish Keskar, Tabarak Khan, Logan Kilpatrick, Jong Wook Kim, Christina Kim, Yongjik Kim, Jan Hendrik Kirchner, Jamie Kiros, Matt Knight, Daniel Kokotajlo, Łukasz Kondraciuk, Andrew Kondrich, Aris Konstantinidis, Kyle Kosic, Gretchen Krueger, Vishal Kuo, Michael Lampe, Ikai Lan, Teddy Lee, Jan Leike, Jade Leung, Daniel Levy, Chak Ming Li, Rachel Lim, Molly Lin, Stephanie Lin, Mateusz Litwin, Theresa Lopez, Ryan Lowe, Patricia Lue, Anna Makanju, Kim Malfacini, Sam Manning, Todor Markov, Yaniv Markovski, Bianca Martin, Katie Mayer, Andrew Mayne, Bob McGrew, Scott Mayer McKinney, Christine McLeavey, Paul McMillan, Jake McNeil, David Medina, Aalok Mehta, Jacob Menick, Luke Metz, Andrey Mishchenko, Pamela Mishkin, Vinnie Monaco, Evan Morikawa, Daniel Mossing, Tong Mu, Mira Murati, Oleg Murk, David Mély, Ashvin Nair, Reiichiro Nakano, Rajeev Nayak, Arvind Neelakantan, Richard Ngo, Hyeonwoo Noh, Long Ouyang, Cullen O'Keefe, Jakub Pachocki, Alex Paino, Joe Palermo, Ashley Pantuliano, Giambattista Parascandolo, Joel Parish, Emy Parparita, Alex Passos, Mikhail Pavlov, Andrew Peng, Adam Perelman, Filipe de Avila Belbute Peres, Michael Petrov, Henrique Ponde de Oliveira Pinto, Michael, Pokorny, Michelle Pokrass, Vitchyr H. Pong, Tolly Powell, Alethea Power, Boris Power, Elizabeth Proehl, Raul Puri, Alec Radford, Jack Rae, Aditya Ramesh, Cameron Raymond, Francis Real, Kendra Rimbach, Carl Ross, Bob Rotsted, Henri Roussez, Nick Ryder, Mario Saltarelli, Ted Sanders, Shibani Santurkar, Girish Sastry, Heather Schmidt, David Schnurr, John Schulman, Daniel Selsam, Kyla Sheppard, Toki Sherbakov, Jessica Shieh, Sarah Shoker, Pranav Shyam, Szymon Sidor, Eric Sigler, Maddie Simens, Jordan Sitkin, Katarina Slama, Ian Sohl, Benjamin Sokolowsky, Yang Song, Natalie Staudacher, Felipe Petroski Such, Natalie Summers, Ilya Sutskever, Jie Tang, Nikolas Tezak, Madeleine B. Thompson, Phil Tillet, Amin Tootoonchian, Elizabeth Tseng, Preston Tuggle, Nick Turley, Jerry Tworek, Juan Felipe Cerón Uribe, Andrea Vallone, Arun Vijayvergiya, Chelsea Voss, Carroll Wainwright, Justin Jay Wang, Alvin Wang, Ben Wang, Jonathan Ward, Jason Wei,

CJ Weinmann, Akila Welihinda, Peter Welinder, Jiayi Weng, Lilian Weng, Matt Wiethoff, Dave Willner, Clemens Winter, Samuel Wolrich, Hannah Wong, Lauren Workman, Sherwin Wu, Jeff Wu, Michael Wu, Kai Xiao, Tao Xu, Sarah Yoo, Kevin Yu, Qiming Yuan, Wojciech Zaremba, Rowan Zellers, Chong Zhang, Marvin Zhang, Shengjia Zhao, Tianhao Zheng, Juntang Zhuang, William Zhuk, and Barret Zoph. 2024. Gpt-4 technical report. *Preprint*, arXiv:2303.08774.

- Long Ouyang, Jeffrey Wu, Xu Jiang, Diogo Almeida, Carroll L. Wainwright, Pamela Mishkin, Chong Zhang, Sandhini Agarwal, Katarina Slama, Alex Ray, John Schulman, Jacob Hilton, Fraser Kelton, Luke Miller, Maddie Simens, Amanda Askell, Peter Welinder, Paul F. Christiano, Jan Leike, and Ryan Lowe. 2022. Training language models to follow instructions with human feedback. In Advances in Neural Information Processing Systems 35: Annual Conference on Neural Information Processing Systems 2022, NeurIPS 2022, New Orleans, LA, USA, November 28 - December 9, 2022.
- Venkatesh Balavadhani Parthasarathy, Ahtsham Zafar, Aafaq Iqbal khan, and Arsalan Shahid. 2024. The ultimate guide to fine-tuning llms from basics to breakthroughs: An exhaustive review of technologies, research, best practices, applied research challenges and opportunities. *CoRR*, abs/2408.13296.
- Matthew Renze and Erhan Guven. 2024. Self-reflection in LLM agents: Effects on problem-solving performance. *CoRR*, abs/2405.06682.
- Pranab Sahoo, Ayush Kumar Singh, Sriparna Saha, Vinija Jain, Samrat Mondal, and Aman Chadha. 2024. A systematic survey of prompt engineering in large language models: Techniques and applications. *CoRR*, abs/2402.07927.
- Charlie Snell, Jaehoon Lee, Kelvin Xu, and Aviral Kumar. 2024. Scaling LLM test-time compute optimally can be more effective than scaling model parameters. *CoRR*, abs/2408.03314.
- Andrea Sottana, Bin Liang, Kai Zou, and Zheng Yuan. 2023. Evaluation metrics in the era of GPT-4: reliably evaluating large language models on sequence to sequence tasks. In Proceedings of the 2023 Conference on Empirical Methods in Natural Language Processing, EMNLP 2023, Singapore, December 6-10, 2023, pages 8776–8788. Association for Computational Linguistics.
- Qwen Team. 2024. Qwq: Reflect deeply on the boundaries of the unknown.
- Hugo Touvron, Louis Martin, Kevin Stone, Peter Albert, Amjad Almahairi, Yasmine Babaei, Nikolay Bashlykov, Soumya Batra, Prajjwal Bhargava, Shruti Bhosale, Dan Bikel, Lukas Blecher, Cristian Canton-Ferrer, Moya Chen, Guillem Cucurull, David Esiobu, Jude Fernandes, Jeremy Fu, Wenyin Fu, Brian Fuller, Cynthia Gao, Vedanuj Goswami, Naman Goyal, Anthony Hartshorn, Saghar Hosseini, Rui Hou, Hakan

Inan, Marcin Kardas, Viktor Kerkez, Madian Khabsa, Isabel Kloumann, Artem Korenev, Punit Singh Koura, Marie-Anne Lachaux, Thibaut Lavril, Jenya Lee, Diana Liskovich, Yinghai Lu, Yuning Mao, Xavier Martinet, Todor Mihaylov, Pushkar Mishra, Igor Molybog, Yixin Nie, Andrew Poulton, Jeremy Reizenstein, Rashi Rungta, Kalyan Saladi, Alan Schelten, Ruan Silva, Eric Michael Smith, Ranjan Subramanian, Xiaoqing Ellen Tan, Binh Tang, Ross Taylor, Adina Williams, Jian Xiang Kuan, Puxin Xu, Zheng Yan, Iliyan Zarov, Yuchen Zhang, Angela Fan, Melanie Kambadur, Sharan Narang, Aurélien Rodriguez, Robert Stojnic, Sergey Edunov, and Thomas Scialom. 2023. Llama 2: Open foundation and finetuned chat models. *CoRR*, abs/2307.09288.

- Ashish Vaswani, Noam Shazeer, Niki Parmar, Jakob Uszkoreit, Llion Jones, Aidan N. Gomez, Lukasz Kaiser, and Illia Polosukhin. 2017. Attention is all you need. In Advances in Neural Information Processing Systems 30: Annual Conference on Neural Information Processing Systems 2017, December 4-9, 2017, Long Beach, CA, USA, pages 5998–6008.
- Jason Wei, Xuezhi Wang, Dale Schuurmans, Maarten Bosma, Fei Xia, Ed Chi, Quoc V Le, Denny Zhou, et al. 2022. Chain-of-thought prompting elicits reasoning in large language models. *Advances in neural information processing systems*, 35:24824–24837.
- An Yang, Baosong Yang, Binyuan Hui, Bo Zheng, Bowen Yu, Chang Zhou, Chengpeng Li, Chengyuan Li, Daviheng Liu, Fei Huang, Guanting Dong, Haoran Wei, Huan Lin, Jialong Tang, Jialin Wang, Jian Yang, Jianhong Tu, Jianwei Zhang, Jianxin Ma, Jianxin Yang, Jin Xu, Jingren Zhou, Jinze Bai, Jinzheng He, Junyang Lin, Kai Dang, Keming Lu, Keqin Chen, Kexin Yang, Mei Li, Mingfeng Xue, Na Ni, Pei Zhang, Peng Wang, Ru Peng, Rui Men, Ruize Gao, Runji Lin, Shijie Wang, Shuai Bai, Sinan Tan, Tianhang Zhu, Tianhao Li, Tianyu Liu, Wenbin Ge, Xiaodong Deng, Xiaohuan Zhou, Xingzhang Ren, Xinyu Zhang, Xipin Wei, Xuancheng Ren, Xuejing Liu, Yang Fan, Yang Yao, Yichang Zhang, Yu Wan, Yunfei Chu, Yuqiong Liu, Zeyu Cui, Zhenru Zhang, Zhifang Guo, and Zhihao Fan. 2024a. Qwen2 technical report. CoRR, abs/2407.10671.
- An Yang, Beichen Zhang, Binyuan Hui, Bofei Gao, Bowen Yu, Chengpeng Li, Dayiheng Liu, Jianhong Tu, Jingren Zhou, Junyang Lin, Keming Lu, Mingfeng Xue, Runji Lin, Tianyu Liu, Xingzhang Ren, and Zhenru Zhang. 2024b. Qwen2.5-math technical report: Toward mathematical expert model via self-improvement. *CoRR*, abs/2409.12122.
- Haomiao Yang, Kunlan Xiang, Mengyu Ge, Hongwei Li, Rongxing Lu, and Shui Yu. 2024c. A comprehensive overview of backdoor attacks in large language models within communication networks. *IEEE Netw.*, 38(6):211–218.
- Shunyu Yao, Dian Yu, Jeffrey Zhao, Izhak Shafran, Tom Griffiths, Yuan Cao, and Karthik Narasimhan. 2024. Tree of thoughts: Deliberate problem solving

with large language models. *Advances in Neural Information Processing Systems*, 36.

- Eric Zelikman, Georges Harik, Yijia Shao, Varuna Jayasiri, Nick Haber, and Noah D. Goodman. 2024. Quiet-star: Language models can teach themselves to think before speaking. *CoRR*, abs/2403.09629.
- Dan Zhang, Sining Zhoubian, Yisong Yue, Yuxiao Dong, and Jie Tang. 2024. Rest-mcts\*: LLM self-training via process reward guided tree search. *CoRR*, abs/2406.03816.
- Qinglin Zhang, Qian Chen, Yali Li, Jiaqing Liu, and Wen Wang. 2021. Sequence model with self-adaptive sliding window for efficient spoken document segmentation. In *IEEE Automatic Speech Recognition* and Understanding Workshop, ASRU 2021, Cartagena, Colombia, December 13-17, 2021, pages 411– 418. IEEE.
- Yifan Zhang, Jingqin Yang, Yang Yuan, and Andrew Chi-Chih Yao. 2023. Cumulative reasoning with large language models. *CoRR*, abs/2308.04371.
- Wayne Xin Zhao, Kun Zhou, Junyi Li, Tianyi Tang, Xiaolei Wang, Yupeng Hou, Yingqian Min, Beichen Zhang, Junjie Zhang, Zican Dong, Yifan Du, Chen Yang, Yushuo Chen, Zhipeng Chen, Jinhao Jiang, Ruiyang Ren, Yifan Li, Xinyu Tang, Zikang Liu, Peiyu Liu, Jian-Yun Nie, and Ji-Rong Wen. 2023. A survey of large language models. *CoRR*, abs/2303.18223.
- Huaixiu Steven Zheng, Swaroop Mishra, Xinyun Chen, Heng-Tze Cheng, Ed H. Chi, Quoc V Le, and Denny Zhou. 2024. Take a step back: Evoking reasoning via abstraction in large language models. In *The Twelfth International Conference on Learning Representations*.

### **A** Appendix

#### A.1 Prompt

Prompt 1:

«question»

If you need to solve a current problem for a current problem, what relevant knowledge do you need? Ask a question about relevant knowledge. Please note: You only need to ask the question, you do not need to answer it.

#### Prompt 2:

The answers should be short, but organized and informative.

«Step Guider Question»

#### Prompt 3:

If you need to solve the current problem for the current step, what relevant knowledge will be needed in the future?

# Prompt 4:

Next for the current topic to continue the next step of the answer, be sure not to repeat the previous content, to answer according to the previous content.

«Step Guidance»

# A.2 Dataset

- MATH The MATH dataset comprises a substantial collection of 12,500 high school-level mathematical problems, meticulously curated to cover a wide range of topics and difficulty levels. In our study, we selected the MATH dataset's test data (5,000 problems) to evaluate our model's performance across diverse mathematical topics and difficulty levels, ensuring a robust assessment of its generalization and problem-solving capabilities.
- AMC23 It contains 40 data items, each including a question and an answer.
- AIME24 The AIME24 test set is from the 2024 American Invitational Mathematics Examination. It has 30 questions, each with an answer. Among all our test sets, AIME24 is the most difficult.
- MMLU-STEM MMLU, or Massive Multitask Language Understanding, is a crucial benchmark for evaluating large language models. We have selected a test set with the MMLU-STEM label, which consists of a total of 3,018 problems.
- Olympiadbench OlympiadBench is a bilingual and multimodal scientific evaluation dataset at the Olympiad level jointly, which contains 8,952 math and physics questions from international Olympiads, Chinese Olympiads, Chinese college entrance examinations, and mock exams. We have selected a dataset with the "OE\_TO\_maths\_en\_COMP" tag, and there are a total of 675 problems in this dataset.

# A.3 A full Context of Example

# Question

Paul is at a train station and is waiting for his train. He isn't sure how long he needs to wait, but he knows that the fourth train scheduled to arrive at the station is the one he needs to get on. The first train is scheduled to arrive in 10 minutes, and this train will stay in the station for 20 minutes. The second train is to arrive half an hour after the first train leaves the station, and this second train will stay in the station for a quarter of the amount of time that the first train stayed in the station. The third train is to arrive an hour after the second train leaves the station, and this third train is to leave the station immediately after it arrives. The fourth train will arrive 20 minutes after the third train leaves, and this is the train Paul will board. In total, how long, in minutes, will Paul wait for his train?

- The First iteration
  - Step Guidance Question

What is the schedule and duration of stay for each train arriving at the station before Paul's train, and how does this affect the total waiting time for Paul's train?

- Step Guidance

To answer your question, I would need more specific information about which station and which trains you are referring to. However, I can provide a general explanation of how train schedules and durations of stay can affect waiting times.

The schedule of each train arriving at a station is typically determined by the train operator and can be found on their website or at the station. The duration of stay for each train, also known as the dwell time, is the time the train spends at the station for passengers to board and disembark. This can vary depending on the number of passengers and the type of train.

If Paul's train is scheduled to arrive after several other trains, the total waiting time for his train may be affected by the dwell times of the previous trains. If the previous trains have longer dwell times, this can cause delays for subsequent trains, including Paul's train. However, if the previous trains have shorter dwell times and are on schedule, Paul's train may arrive on time or even early.

Overall, the schedule and duration of stay for each train can have a significant impact on the waiting time for subsequent trains, and it's important for train operators to manage these factors to minimize delays and ensure on-time performance.

- Response for the First iteration

To calculate the total waiting time for Paul, we need to consider the arrival and departure times of each train and the duration of stay for each train.

1. The first train arrives in 10 minutes and stays for 20 minutes. Therefore, it will depart 30 minutes after its arrival.

2. The second train arrives 30 minutes after the first train leaves. Since the first train leaves 30 minutes after its arrival, the second train arrives 60 minutes after the first train's arrival. The second train stays for a quarter of the time the first train stayed, which is 5 minutes (20 minutes / 4). Therefore, the second train will depart 65 minutes after the first train's arrival.

- The Second iteration
  - Step Guidance

3. The third train arrives an hour after the second train leaves. Since the second train leaves 65 minutes after the first train's arrival, the third train arrives 125 minutes after the first train's arrival (65 minutes + 60 minutes). The third train leaves immediately after it arrives, so it doesn't add any additional waiting time for Paul.

4. The fourth train, which is Paul's train, arrives 20 minutes after the third train leaves. Since the third train leaves immediately after it arrives, the fourth train arrives 145 minutes after the first train's arrival (125 minutes + 20 minutes).

To find out how long Paul waits for his train, we need to calculate the time from when he arrives at the station to when the fourth train arrives. Since the first train arrives in 10 minutes, Paul arrives at the station at this time. Therefore, Paul waits for his train for 135 minutes (145 minutes - 10 minutes).

In the future, to solve similar problems, you will need to know: - The schedule of the trains, including arrival and departure times. - The duration of stay for each train. - The sequence of the trains that Paul needs to board. - The time Paul arrives at the station.

With this information, you can calculate the total waiting time by determining the arrival time of the required train and subtracting the time Paul arrives at the station.

 Response for the Second iteration Given the information provided:

1. The first train arrives in 10 minutes and stays for 20 minutes, so it departs 30 minutes after its arrival.

2. The second train arrives 30 minutes after the first train leaves, which is 60 minutes after the first train's arrival. It stays for 5 minutes (a quarter of the first train's stay), so it departs 65 minutes after the first train's arrival.

- The third iteration
  - Step Guidance

3. The third train arrives an hour after the second train leaves. Since the second train departs 65 minutes after the first train's arrival, the third train arrives 125 minutes after the first train's arrival (65 minutes + 60 minutes). The third train leaves immediately after it arrives, so it doesn't add any additional waiting time for Paul.

4. The fourth train, which is Paul's train, arrives 20 minutes after the third train leaves. Since the third train arrives and leaves immediately, the fourth train arrives 145 minutes after the first train's arrival (125 minutes + 20 minutes).

To find out how long Paul waits for his train, we need to calculate the time from when Paul arrives at the station to when the fourth train arrives. Since Paul arrives at the station at the same time the first train is scheduled to arrive (10 minutes from now), we can subtract the 10 minutes from the 145 minutes to find Paul's total waiting time.

Paul's total waiting time = 145 minutes - 10 minutes = 135 minutes.

Therefore, Paul will wait for 135 minutes for his train to arrive. The relevant knowledge needed for future steps would be the ability to calculate time intervals, understand schedules, and perform basic arithmetic operations. Additionally, understanding the concept of elapsed time and how to calculate it based on given schedules would be beneficial.

Response for the third iteration
 Continuing from the previous steps:

3. The third train arrives an hour after the second train leaves. Since the second train departs 65 minutes after the first train's arrival, the third train arrives 125 minutes after the first train's arrival (65 minutes + 60 minutes). The third train leaves immediately after it arrives, so it doesn't add any additional waiting time for Paul.

- The Forth iteration
  - Step Guidance

4. The fourth train, which is Paul's train, arrives 20 minutes after the third train leaves. Since the third train arrives and leaves at the same time, which is 125 minutes after the first train's arrival, the fourth train arrives 145 minutes after the first train's arrival.

To find out how long Paul waits for his train, we need to consider when he arrives at the station. Since the problem doesn't specify when Paul arrives, we can assume he arrives just before the first train is scheduled to arrive, which is at the 10-minute mark. Therefore, Paul's waiting time is the time from his arrival until the fourth train arrives.

Given that Paul arrives just before the first train arrives (at the 10-minute mark) and the fourth train arrives 145 minutes after the first train's arrival, Paul's total waiting time is 145 minutes.

However, since Paul arrives 10 minutes before the first train, we need to subtract those 10 minutes from the 145 minutes to find the total time Paul actually waits from his arrival. Therefore, Paul's total waiting time is 135 minutes (145 minutes - 10 minutes).

In summary, the relevant knowledge needed to solve this problem includes understanding the schedule of each train, calculating the departure times based on arrival and stay times, and determining the total waiting time for Paul based on his arrival time and the arrival time of his train.

- Response for the Fourth iteration

Given the sequence of events and the timing for each train's arrival and departure: 1. The first train arrives 10 minutes after Paul's arrival and stays for 20 minutes, departing 30 minutes after Paul's arrival. 2. The second train arrives 30 minutes after the first train leaves, which is 60 minutes after Paul's arrival, and stays for 5 minutes, departing 65 minutes after Paul's arrival. 3. The third train arrives an hour after the second train leaves, which is 125 minutes after Paul's arrival, and departs immediately.

- The Fifth iteration
  - Step Guidance

To find out how long Paul will wait for his train, we need to calculate the arrival time of the fourth train and compare it to the time Paul arrived at the station. Here's the breakdown:

1. \*\*First Train:\*\* - Arrives 10 minutes after Paul's arrival. - Stays for 20 minutes. - Departs 30 minutes after Paul's arrival.

2. \*\*Second Train:\*\* - Arrives 30 minutes after the first train leaves, which is 60 minutes after Paul's arrival. - Stays for 5 minutes (a quarter of the first train's stay). - Departs 65 minutes after Paul's arrival.

3. \*\*Third Train:\*\* - Arrives an hour after the second train leaves. - Since the second train departs 65 minutes after Paul's arrival, the third train arrives 125 minutes after Paul's arrival (65 minutes + 60 minutes). - Leaves immediately after it arrives.

4. \*\*Fourth Train:\*\* - Arrives 20 minutes after the third train leaves. - Since the third train arrives 125 minutes after Paul's arrival and leaves immediately, the fourth train arrives 145 minutes after Paul's arrival.

Given that Paul arrived at the station at time 0, the total waiting time for Paul is

the time the fourth train arrives, which is 145 minutes. Therefore, Paul will wait for 145 minutes for his train to arrive. This calculation takes into account the arrival and departure times of each train and the duration of stay for each train, as well as the time between the departure of one train and the arrival of the next. This information is necessary to determine the exact waiting time for Paul.

 Response for the Fifth iteration Continuing from the established sequence:

4. The fourth train, which is the one Paul is waiting for, arrives 20 minutes after the third train leaves. Since the third train arrives 125 minutes after Paul's arrival and departs immediately, the fourth train arrives 145 minutes after Paul's arrival.

Therefore, Paul's total waiting time is 145 minutes, which is the time it takes for the fourth train to arrive after he initially arrives at the station. This total includes the waiting times for all the preceding trains to arrive, depart, and the intervals between their departures and the arrivals of the subsequent trains.

# A.4 Comparison with CoT and SGR




Figure 5: The comparison above shows the results of models using direct answering versus the SGR approach. The red sections in the direct answers indicate errors, while the corresponding red sections in the SGR answers are correct. Each step of the SGR-generated answer is enclosed in a box.