Online Dynamic Pricing for Electric Vehicle Charging Stations with Reservations

Jan Mrkos*, Antonín Komenda, David Fiedler, and Jiří Vokřínek*

November 14, 2024

Abstract

The transition to electric vehicles (EVs), coupled with the rise of renewable energy sources, will significantly impact the electric grid. Unlike conventional fuel sources, electricity for EVs is constrained by grid capacity, price fluctuations, and long EV charging times, requiring new pricing solutions to manage demand and supply. This paper proposes a model for online dynamic pricing of reserved EV charging services, including reservation, parking, and charging as a bundled service priced as a whole. Our approach focuses on the individual charging station operator, employing a stochastic demand model and online dynamic pricing based on expected demand. The proposed model uses a Markov Decision Process (MDP) formulation to optimize sequential pricing decisions for charging session requests. A key contribution is the novel definition and quantification of discretization error introduced by the discretization of the Poisson process for use in the MDP. The model's viability is demonstrated with a heuristic solution method based on Monte-Carlo tree search, offering a viable path for real-world application.

1 Introduction

The mass electrification of personal transportation, concurrent with the introduction of green energy resources, will significantly impact the electric

^{*}Faculty of Electrical Engineering Czech Technical University in Prague, Karlovo náměstí 13. Prague 2, 121 $35\,$

[†]Corresponding author, mrkosja1@fel.cvut.cz

grid. Most likely, these changes will mean that drivers will need to adapt to a new way of using their soon-to-be electric vehicles. Unlike gasoline and diesel, electricity is not as easily stored in the charging location. Therefore, charging electric vehicles is subject to grid constraints and varying prices of electricity.

To make the allocation of the charging capacity more efficient, it is reasonable to price the charging of EVs dynamically. This way, the price signals coming from the energy markets and grid operators can propagate to the EV users. Additionally, dynamic pricing can help charging station (CS) operators maximize revenue and reduce congestion by responding to the changing demand for charging.

The benefits of dynamic pricing of EV charging are clear when applied to, e.g., overnight charging at home. However, when it comes to traveling long distances, EV charging is already more complicated than refueling a gasoline car and takes a lot more planning. Adding price uncertainty to the mix could make planning and travel even more difficult.

However, if EV charging could be reserved ahead of time, then the price could be fixed at the time of reservation. This way, the driver could plan the whole trip and know the exact cost of charging. This is the idea behind the dynamic pricing model we propose in this paper. This type of dynamically priced, reserved EV charging session is not common in the EV pricing literature.

There are three things that set this work apart from the previous works: First, the product we consider is charging session reservations, which include the energy delivered to the EV, time spent at the charging station, and the parking spot. While other works often make use of some form of reservations [1]–[4], they are often a byproduct of a top-down allocation scheme that assigns charging slots to EV drivers.

Second, the pricing of these products happens online and is fully dynamic; the price of each requested reservation can be different, reflecting the current state of the charging station, the parameters of the request, and the expected future demand for charging. Many previous works are a lot more conservative in the variability and complexity of pricing [2], [5]–[7], either because their product is different, such as "charged kWh," or because of the computational complexity of optimizing such pricing.

Finally, we focus on revenue maximization for the seller, operator of a single charging location. This point of view has become more popular in recent years [6], [8] as many realized that the transition to and sustainability of electric mobility is not feasible without profitable EV charging stations.

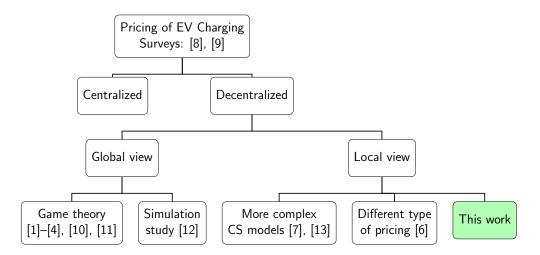


Figure 1: Structure of the literature survey.

Arguably, focusing on a single location is limiting, and many works explore the problem on a much larger scale. However, limiting our focus makes the complexity raised by the first two points manageable.

To summarize, in this paper, we present a model of dynamic pricing of electric vehicle charging that relies on the full reservation of the charging service, including the parking, and prices this service as a complete product. We consider fully dynamic pricing that reflects the charging requests' parameters, the charging stations' state, and expected future demand. We optimize this pricing to maximize revenue for the charging station operator.

We do this by explicitly formulating a discrete, finite-horizon Markov Decision Process (MDP) of the dynamic pricing problem in Section 3, where we model the demand as a mix of Poisson processes. Since discretization of the Poisson process introduces an error to the model, we derive this error in Section 4 to make sure our model is theoretically sound. To validate the feasibility of our approach, we develop a heuristic solution method for dynamic pricing based on Monte-Carlo tree search (MCTS) in Section 5, and we use it to solve a number of generated problem instances, comparing its performance to a number of baselines in Section 6.

2 Literature review

Pricing of EV charging is an active research topic, with many papers tackling the problem from different points of view. We provide an overview of the structure of our literature survey in Figure 1.

The works on the pricing of EV charging are commonly divided between centralized and decentralized approaches, as is also the case in the surveys [8], [9]. A centralized approach collects all the inputs with a central authority who then makes and distributes decisions. On the other hand, the decentralized approach allows the participants to make decisions independently. As centralization is practically problematic in the context of public EV charging, many works, ours included, focus on decentralized approaches.

One branch of decentralized research takes a "global" view of the EV charging ecosystem, modeling both EV drivers and CSs individually in their interactions in the transportation network. The second branch of research, which includes this work as well, focuses on the "local" viewpoint of a single actor in the ecosystem, such as the charging station, without the ambition of optimizing some ecosystem-wide criteria.

The first segment of papers that take the "global" view uses a game theoretical approach to the problem of EV charging. In [2]–[4], [10], [11], the allocation arises as part of iterative negotiation between the charging stations and the EV drivers. Price changes are used as signals to influence the decisions of the drivers and to guarantee some useful properties, such as individual rationality [2], [3] or incentive compatibility and preservation of privacy [2]. While these approaches do not rely on a central authority to make decisions, they require a widespread consensus on the rules and protocols of the system. An additional drawback of this approach is that it requires many iterations of negotiation between drivers and the CSs. This can be addressed by having agents in the form of, e.g., smartphone applications perform the negotiation on drivers' behalf. Overall, these approaches are often not practically scalable, as the required consensus between CS owners and EV drivers is difficult to achieve.

Other works that take the "global" view of electromobility look at the EV drivers and CSs individually without applying game theoretical concepts. For example, Seyedyazdi, Mohammadi, and Farjah [12] proposes a selection algorithm for EV drivers to choose the best charging station based on the trip price travel time, as well as a pricing algorithm that considers previously reserved pricing requests and day-ahead pricing of electricity. The proposed

algorithms are then allowed to interact in a simulation. Simulation results show that the proposed solution improves upon the selected baselines. However, the work suffers from the same coordinational weaknesses as the game-theoretical approaches; it assumes all the EV drivers and CSs are all using the proposed algorithms.

2.1 Local view of pricing

We follow the "local" branch of research, focusing on an individual charging station or charging station operator and their pricing strategy. Here, the EV drivers' needs are abstracted into a much simpler model, usually a stochastic demand model. This approach is useful when the charging stations are modeled in greater detail or when the interactions are more complex. Representatives of this approach are, for example, Zhang, You, and Cai [13] and Abdalrahman and Zhuang [7], who propose a model of pricing EV charging that considers different charging speeds and prices them differently.

Within the local focus on the charging stations point of view, we are interested in reservations and the form that the dynamic pricing of these reservations has.

2.1.1 Reservations

Reservations are not common in the EV charging industry. However, for example, charging station operator EVgo [14] has recently introduced a reservation system for their charging stations. Reservation systems are useful for CS operators as they can better plan the utilization of their resources. For EV drivers, reservations reduce uncertainty about their trips.

In the "local" literature on EV charging, reservations are not particularly common either. They are present implicitly or explicitly in the auction-like mechanisms that result in the allocation of the charging capacity, such as [1], [3], [10]. Other works assume a less organized EV ecosystem and model reservations explicitly, such as [6], [15]. Fang, Lu, Hong, et al. [6] is of most interest to us as it studies the pricing of a single CS that offers reservations, and the pricing responds to previously reserved demand.

2.1.2 Dynamic pricing

Dynamic pricing is a relatively common feature of papers on EV charging, as illustrated in the survey [9]. However, there are big differences between the dynamic pricing schemes. First, different works price different products. Second, dynamic pricing can mean different things in different papers. Some works apply dynamic pricing to the electricity price [13]. In that case, the common choice of pricing is extending the smart-grid concept of time-of-use pricing to EV charging [16], which works by setting different prices per kWh for different time intervals, usually well ahead of time. Other works apply dynamic pricing to the per-minute fee, which is viewed as an improvement over the current state of charging per kWh as it incentivizes drivers to disconnect when their vehicle is sufficiently charged [17]. Others don't look at the charging and instead focus on the pricing of parking reservations, e.g., Fang, Lu, Hong, et al. [6] and Lei and Ouyang [18].

2.2 Contributions

In this work, we focus on the full reservations (following the taxonomy proposed in Basmadjian, Kirpes, Mrkos, et al. [19]), and we price these reservations as a complete product, including the delivered electricity and the parking spot. De-facto full reservations are common with papers that take the global view of EV pricing and result in allocations. Our approach is most similar to Boateng, Si, Xia, et al. [1], who let drivers reserve charging stations before their arrival at the charging location and proposes a dynamic pricing scheme to manage demand. However, Boateng, Si, Xia, et al. [1] focuses on autonomous vehicles and takes the global view of the problem, with both customers and service provider constantly adjusting their strategies to maximize their individual utilities.

In the pricing, our work is most similar to Fang, Lu, Hong, et al. [6], who take the local approach to pricing. In this work, the pricing is also dynamic in the sense that the price changes in 1-hour timesteps based on demand. The price updates are broadcast to all potential customers. In contrast, our protocol has the customers request charging reservations, and the station responds with a price.

The main contributions of this work are:

1. MDP-based model of online dynamic pricing of reserved EV charging service that includes the parking spot and delivered charge and that is

based on available charging capacity and expected customer demand, modeled as a possibly time-dependent Poisson process,

- 2. Definition of a novel error metric that quantifies the error introduced by the discretization of the Poisson process in the MDP model,
- 3. Scalable heuristic solution method for the model based on Monte-Carlo tree search for pricing of the EV charging service reservations.

While reservations reduce uncertainty for both the EV drivers and the CS operators, they also introduce a new layer of complexity and reduce flexibility for the EV drivers. However, this complexity can be reduced by the use of driver assistant technologies, such as smartphone apps, to make reservations on behalf of the drivers. For example, routing algorithms for EVs can plan whole trips, including the charging stops, and let the driver select the best tradeoff between the trip time and the cost [20]. Reservations are a natural extension of this approach.

3 MDP model for dynamic pricing

In our work, the pricing of EV charging is a question of sequential pricing decisions for incoming charging reservation requests. As such, MDP is a natural model for the problem. MDP is model of choice for other dynamic pricing works, especially when combined with reinforcement learning [7], [12], [21]. In these works, the state space is constructed with as many state variables as possible, and the pricing policy is learned from the data. However, we systematically avoid the use of reinforcement learning in our work due to the large computing requirements to train the model and the currently low availability of representative data to train the model on. Instead, we focus on a concise model of the problem and a scalable heuristic solution method.

Lastly, the demand model in our work uses a Poisson process to model the arrival of the charging requests. This is a relatively common choice in the literature on dynamic pricing of EV charging, used by [6], [12], [13]. By applying the Poisson process to our discrete-time model of online dynamic pricing, we introduce a discretization error. This error is described and quantified in Section 4.

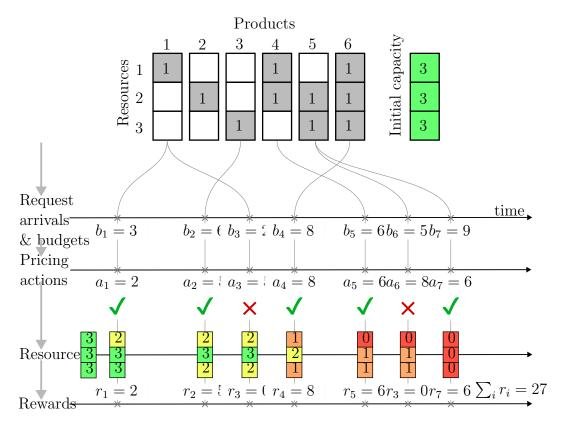


Figure 2: Illustration of the online dynamic pricing of EV charging. The charging products being priced are vertical columns in the resource matrix on top. For example, product [1,1,0] represents consecutive charging in the first time slot (resource) and second time slot out of the three. In the EV charging problem, we assume each product contains every resource (the charging slot capacity in a time interval) only once and that products contain only consecutive time intervals (i.e., there is no product [1,0,1]). Below the matrix, the request arrivals and budgets show customers requesting different products at different times and their budgets $(b_1 \text{ to } b_7)$. The next line below shows pricing actions a_1 to a_7 taken by the seller. When a customer accepts the price (i.e., when $b_i \geq a_i$, shown as green \checkmark), the seller accumulates a reward r_i , and his resource capacity is reduced by the product requirements, this is shown on the two bottom lines.

3.1 Pricing Problem Description

In this work, dynamic pricing of EV charging involves setting optimal or near-optimal prices online for different charging products as customer requests for these products arrive, one after another. Seller, the CS operator, combines his resources, the charging capacity of a set of charging stations, into products offered to customers, such as half-day charging of an EV. In our case, the product is a charging session, and the different resources it consists of are charging capacities in different time slots.

Although the demand for these products is unknown beforehand, the seller has historical data about customer request arrivals and a model of customer responses to changing prices. The seller's goal is to price each arriving product request in a way that maximizes its objective function, considering demand uncertainty. The objective function can be maximizing either revenue or efficiency, such as for CS operated by public utilities. This optimization occurs over a finite time horizon, after which the resources can no longer be sold.

Here, we give a minimalist formal description of the pricing problem by considering first the supply side that puts constraints on the seller and the demand side that prompts the seller's actions. The description is illustrated by Figure 2.

The supply side of the problem is formed by a set of n resources that can be combined into m products available for sale. Each product is represented by a vector $\mathbf{p} \in \mathbb{N}_0^n$, elements of which prescribe the number of individual resources used in the product. The availability of these products is constrained by the initial capacity of the resources $\mathbf{c}_0 \in \mathbb{N}^n$ and the lengths of selling periods of different resources $\mathbf{T} \in \mathbb{R}^+$ that determine the time after which each resource and product, it is part of, can no longer be sold.

The demand side of the problem is modeled by a non-homogeneous, compound Poisson counting process $N(\tau)$, $\tau \in (0, \max(\mathbf{T}))$ that models the arrivals of requests for different products in time and distributions of finite internal customer valuations for different products, $\{\beta_{\mathbf{p}}|\mathbf{p}\in P\}$. The customers accept the offered price for the requested product if it is below their internal valuation. Otherwise, they reject the offer and leave the system.

Realized demand takes the form of a sequence of timestamped product requests (pair (\boldsymbol{p}, τ)) associated with hidden customer valuations of products, $b_i \sim \beta_{\boldsymbol{p}_i}$:

$$d = ((\mathbf{p}_1, \tau_1, b_1), (\mathbf{p}_2, \tau_2, b_2), \ldots)$$
(1)

The service provider needs to process these requests individually as they arrive. The protocol for a single interaction between the seller and customers is following:

- 1. An ith customer requests product p_i from the seller at time τ_i .
- 2. If the request is feasible, that is, if $\tau_i \leq T_{\boldsymbol{p}_i}$ and the resource capacity is greater than the products resource requirements, $\boldsymbol{c} \geq \boldsymbol{p}_i$ in all components, then the seller proposes price $a \in A \subset \mathbb{R}$ to the customer. Otherwise, the seller rejects the request (equivalent to proposing an infinite price for the product).
- 3. The customer compares the price a against their internal valuation of the product b_i , and if $a \leq b_i$, then the customer pays the price and buys the product. Otherwise, the customer rejects the price a and leaves the system.

Crucially, the seller does not know the values of the customer's valuations b_i . Each customer requests a single product and leaves the system after accepting or rejecting the offered price.

3.2 MDP Model

Having described the dynamic pricing problem, we will now develop the MDP model to determine the pricing policy π . The pricing policy is a mapping that assigns price a to the product-time pair (\boldsymbol{p},τ) combined with the currently available and planned future capacity c of the seller's resources.

In our MDP, defined as a 5-tuple $(S, \mathcal{T}, R, A, s_0)$, the seller starts in some initial state $s_0 \in S$. Each state captures the current timestep, what product is being requested, and how many resources are currently available. The seller offers a price $a \in A$ for the requested product, taking an action that results in a transition to a new state $s' \in S$. However, the transition is not deterministic because it is unknown whether the customer will accept or reject the price and what the next product request will be. By fitting the random demand process $N(\tau)$ and distributions of the customer internal valuations $\{\beta_p|p\in P\}$ to the historical data, we can estimate the transition probability $\mathcal{T}(s'|a,s)$, which determines the likelihood of reaching state s' when taking action s in the state s. The transition between states also generates rewards for the seller, determined by the function R(s,a,s').

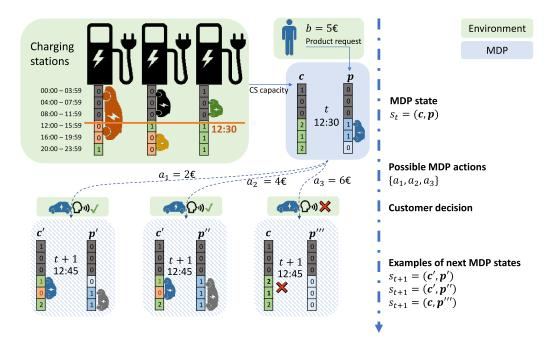


Figure 3: Illustration of the MDP states for the dynamic pricing of EV charging. Unlike Figure 2, this figure illustrates the expiration of resources after their selling period ends (grey in the capacity and product vectors). The blue squares represent the MDP states. At timestep t, the capacity of the charging station is expressed by the capacity vector c_t . Elements of the vector represent available charging capacity in corresponding timeslots (time ranges in the green square). Possible charging session reservation requests arriving since the previous timestep is expressed by the vector p_t , with ones representing the requested timeslots. Based on the three state variables c_t, t, p_t , the pricing policy provides an action a, the price for charging, that the user either accepts (the first two states at the bottom) or rejects (the state on the right). The state then transitions into the next timestep (details of the transition function are illustrated by Figure 4). The accepted charging request leads to reduced capacity values. The next charging session reservation is entered into the new state. Note that the timesteps must have much finer resolution than the charging timeslots. The gray color shows past information regarding the charging capacity and session vectors c_t and p_t , respectively.

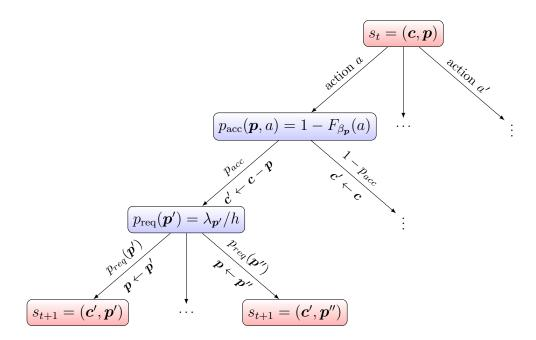


Figure 4: The structure of the transition function \mathcal{T} . Given state s_t , the probability of getting to the next state s_{t+1} is given by multiplying the probabilities along the edges. States are the decision nodes (in red), and chance states are in blue and contain the definition of the probability used along the edge.

3.2.1 State Space

The MDP state space S consists of states s = (c, t, p) (we also use the notation $s_t = (c, p)$). That is, the state is defined by the supply of all the resources c at time step t and the product p being requested by some customer at time step t. By discretizing the selling period $(0, \max(T))$ into k time steps, we make sure the state space is finite.

While continuous-time MDP formulation [22] is possible, it complicates the description of the problem, making it less intuitive and the solution more complex. The arrival time of customer product requests is continuous; the service provider can't influence these arrival times. However, they arrive as discrete events. Additionally, in pricing problems we are interested in, we assume that customer product requests arriving at similar times will mostly exhibit similar types of behavior. That is to say that we expect demand to depend on time in a piecewise continuous fashion with a finite number of discontinuities, where the discretization can be made to match these discontinuities. Additionally, as discussed in Section 4, the discretization only needs to be fine enough to ensure that the probability of multiple requests arriving in a single timestep remains low.

The time step t increases by one with every transition, so $s_t = (\boldsymbol{c}, \boldsymbol{p})$ is always followed by some $s_{t+1} = (\boldsymbol{c}', \boldsymbol{p})$.

3.2.2 Action Space

The MDP action space $A \subset \mathbb{R}$ is a set of possible prices that the seller can offer customers. This set can principally be continuous, but we assume the prices to form a finite set for our experiments.

Similarly, as with continuous time, our model could accommodate for continuous action spaces [23]. Doing so could improve the sellers' objectives, as the proposed prices could get closer to the internal customer's product valuation b. Most current service providers¹ selling directly to customers, however, offer discrete service prices. Therefore, it seems to be a natural simplification in our case as well. Furthermore, where possible, we compare

¹Recent exception in the context of dynamic pricing in network revenue management is Lufthansa, which introduced continuous pricing in 2020 [24]. The reasons service providers use discrete prices in dynamic pricing are part technical (systems in airline revenue management have historically used discrete prices), part psychological/marketing to simplify customer choices.

our heuristic solution to optimal baselines only applicable to finite action spaces.

One special price is the infinite price $a = \infty$, which effectively forms the reject action since no customer will have infinite funds. This action is used when the seller lacks the resources to provide the requested product.

3.2.3 Reward Function

The MDP reward function $R(s_t, a, s_{t+1})$ determines the reward obtained by transitioning from s_t to s_{t+1} by taking action a. If the seller's goal is revenue maximization, the reward is the price offered for the product. The reward has the value of the action a if the customer accepts the offered price a and 0 otherwise. Formally:

$$R(s_t, a, s_{t+1}) = \begin{cases} a, & \text{if } b > a \\ 0, & \text{otherwise} \end{cases}$$

Here, a on the right-hand side of the equation is the value of the action a. b > a means that the customers budget b is greater than the price a, meaning customer accepts the price. Note that a successful sale implies capacity is reduced between $s_t = (\mathbf{c}, \mathbf{p})$ and s_{t+1} from \mathbf{c} to $\mathbf{c} - \mathbf{p}$ in s_{t+1} , which brings us to the definition of the transition function.

3.2.4 Transition Function

The transition function $\mathcal{T}(s_t, a, s_{t+1})$ is the most complex component of the MDP model. It determines the state s_{t+1} the system develops into from state s_t when the service provider takes action a. The transition function \mathcal{T} is determined by two factors: the customer arrival processes D(t) and the distributions of customer internal valuations $\{\beta_p | p \in P\}$. The structure of the transition function and how it combines these two components is shown in Figure 4.

In some state $s_t = (c, p)$ (the root of the tree in Figure 4), the seller picks a price a for product p requested by a customer with a hidden internal valuation of the product. Since the customer accepts the offered price only if his internal valuation (modeled by a random variable $X \sim \beta_p$ of the product p) is greater than the offered price a, the probability of a customer accepting the offered price is given by the complementary cumulative density function

$$F_{\beta_{\mathbf{p}}}$$
 of $\beta_{\mathbf{p}}$ as
$$p_{\mathrm{acc}}(\mathbf{p}, a) = P(X > a) = 1 - F_{\beta_{\mathbf{p}}}(a) \tag{2}$$

This is shown in the second level of the tree in Figure 4. The budget distribution β_p could also be time-dependent, but we assume it is not for simplicity.

Independently of whether the product p is sold at time step t in Figure 4, some product p' could be requested at time step t+1. The demand model D(t) that determines the probability of a product request at time step t is derived from the compound Poisson counting process $N(\tau)$ with rate λ .

The choice of the Poisson process to model arrival is a natural consequence of the so-called memoryless property that assumes that, at any point, the time until the next customer request does not depend on how much time has passed since the last customer request. Fortunately, this assumption holds in many pricing problems, since the assumed customer populations are large and customers act independently. For this reason, as well as its simplicity and useful properties, the Poisson process is a popular choice for modeling customer arrivals.

In our case, $N(\tau)$ counts the arrival of a request for any product, and is created by merging independent, product-specific Poisson counting processes $N_{p}(\tau)$ with rates λ_{p} into a single combined process.

For the sake of explanation and without the loss of generality, we assume these processes are homogenous, i.e., the intensity λ does not depend on time. Thus, the intensity of each product subprocess is λ_{p} and is constant, and from the properties of the Poisson process, we have $\sum_{p\in P} \lambda_{p} = \lambda$.

However, in our MDP definition, we discretize the selling period (0,T) into k intervals, the timesteps². Assuming for now that each timestep in the discretization has constant length $\frac{T}{k}$, we approximate the Poisson process with a discrete demand process D(t), $t \in \{1, 2, 3, ..., k\}$. D(t) gives the probability of product arrivals in each timestep. However, it allows for at most one product to be requested at any timestep. D(t) is a multi-class extension of the Bernoulli process with |P| + 1 possible outcomes, with +1 for no (empty) product request arriving in a timestep. The probabilities of

 $^{^2}Timesteps$ are not to be confused with the timeslots that form the resources used in the charging products, and that can have coarser discretization.

the different products at timestep t in D(t) are chosen in the following way:

$$p_{\text{req}}(\boldsymbol{p},t) = \begin{cases} \frac{\lambda_{\boldsymbol{p}}}{k}, & \boldsymbol{p} \in P\\ 1 - \sum_{j \in P} (\frac{\lambda_{j}}{k}), & \boldsymbol{p} = \emptyset \end{cases}$$
(3)

See Section 4 for details on how the discrete demand process with product request probabilities chosen this way behaves concerning the compound Poisson process $N(\tau)$ and what is the quality of this approximation.

We consider the approximation of $N(\tau)$ by D(t) to be acceptable for a given number of timesteps k and the expected number of requests λT under one condition. D(t) can generate at most 1 request in any interval of the discretization. In contrast, $N(\tau)$ can generate any positive number of requests in any interval. Thus, for D(t) to approximate $N(\tau)$ well, we want the expected number of requests assigned to different intervals between D(t) and $N(\tau)$ to be low. Specifically, we want to pick k so that the error term $\frac{Err_2(k,\lambda)}{\lambda}$ is small. In the next section, we explain what we mean by Err_2 and justify this approximation.

4 Properties of the Demand Approximation in the MDP Model

Here, we formalize the definition of the discrete demand process used in our MDP model and quantify how well it approximates the assumed Poisson demand process.

4.1 Convergence of the Discrete Demand Process

In this section, we will assume that the selling period (0,T) is a unit interval (0,1), which is without a loss of generality through simple rescaling of the timeline. Next, let us describe the Poisson demand process obtained by combining the Poisson sub-processes for each product. We assume there is a Poisson counting process $N_p(\tau)$ for each product $p \in P$, defined by the rate λ_p , generating arrival times of requests for that specific product. From the convenient properties of Poisson processes, the arrival times of all product requests can be considered as coming from a single compound Poisson process $N(\tau)$ with intensity $\lambda = \sum_{p \in P} \lambda_p$. The compound Poisson process generates arrivals of requests for any product.

However, since we discretize the time into k timesteps, we have to approximate the arrivals generated by the Poisson process by the discrete Bernoulli process. The Bernoulli process is a sequence of Bernoulli trials, defined by the number of trials k and the probability of arrival of any request in a single trial p. The approximation is based on the fact that the Poisson process is a limit of a sequence of Bernoulli processes created by keeping the product $kp = \lambda$ constant and taking $k \to +\infty$.

We can reconstruct the arrival process for individual products by assigning product indices to the arrivals according to the probabilities $\frac{\lambda_1}{\lambda}, \frac{\lambda_2}{\lambda}, \dots, \frac{\lambda_m}{\lambda}$. Arrival in the Bernoulli process can then be assigned a product type by sampling a discrete distribution with probabilities $\frac{\lambda_1}{\lambda}, \frac{\lambda_2}{\lambda}, \dots, \frac{\lambda_m}{\lambda}$, one for each product. We refer to the resulting object as discrete demand process with m+1 outcomes, where m outcomes correspond to the m possible products and m+1 outcome corresponds to no request being made. We call this process the discrete demand process $D_{\lambda}^k(t)$ in k time steps and demand intensities $\lambda = [\lambda_1, \dots, \lambda_m]$.

Proposition 1. For given $\lambda = [\lambda_1, ..., \lambda_m]$, let $D_{\lambda}^k(t)$ be a discrete demand process with k steps, $k \geq \sum_{i=1}^m \lambda_i$, and m+1 distinct possible values with outcomes $i \in \{1, ..., m, \emptyset\}$ occurring with probability:

$$p_i = \begin{cases} \frac{\lambda_i}{k}, & i \in \{1, ..., m\} \\ 1 - \sum_{i=1}^m \frac{\lambda_i}{k}, & i = \emptyset \end{cases}$$

Then, the sequence of the discrete demand processes $D_{\lambda}^{k}(t)$ converges with $k \to +\infty$ to the compound Poisson process with arrival intensity $\lambda = \sum_{i=1}^{m} \lambda_{i}$ and discrete jump size distribution with probabilities $\frac{\lambda_{1}}{\lambda}, \frac{\lambda_{2}}{\lambda}, \dots, \frac{\lambda_{m}}{\lambda}$.

Proof. Consider the discrete demand process for a single product, which is a Bernoulli process $B^k(t,p_i)$ with k steps and probability of success $p_i = \lambda_i/k$. This is a sequence of k i.i.d. binary random variables with the probability of success p_i . We know that with $k \to +\infty$, the sequence $B^k(t, \lambda_i/k)$ converges to a Poisson process with intensity λ_i . Combining the m Poisson processes with $\lambda_i, i \in \{1, \ldots, m\}$ gives a Poisson process with intensity $\lambda = \sum_{i=1}^m \lambda_i$ with the required jump size distribution by the properties of combined Poisson processes.

Then, the issue is whether these individual Bernoulli processes combine into the required discrete demand process $D_{\lambda}^{k}(t)$ and whether this process converges to the same Poisson process as the combination of their limits.

We show this using two Bernoulli processes consisting of i.i.d. random variables X_i and Y_i , $i \leq k$. The success probability in the first process is p_1 and p_2 in the second process. These two processes can be combined into a new Bernoulli process with success probability $p = p_1 + p_2$, and a random variable Z that determines the success class in the combined process with class probabilities $\frac{p_1}{p}, \frac{p_2}{p}$. However, unlike in the case of the Poisson process, the arrival classes are no longer independent since success in X_j implies failure in Y_j . For separate processes, the event $\{X_j = 1, Y_j = 1\}$ for some j has probability p_1p_2 . Nevertheless, since we have $p_1 = \frac{\lambda_1}{k}, p_2 = \frac{\lambda_2}{k}$, the probability is $P(X_j = 1, Y_j = 1) = \frac{\lambda_1\lambda_2}{k^2}$. Since $P(X_j = 1, Y_j = 1)$ goes to 0 with $\frac{1}{k^2}$ while p_1 and p_2 go to 0 with $\frac{1}{k}$, the sequence of combined Bernoulli schemes approaches the desired Poisson process in the limit $k \to +\infty$.

To summarize, we use a discrete demand process in the MDP model. The demand process consists of k die-rolls with m+1 sided unbalanced die. Each die roll corresponds to a random arrival of a product request in some timestep. The m sides of the die correspond to the different product requests made in different timesteps, and the m+1 side represents no request done by the customer in the given step. The proposition means that the demand process defined this way approximates the assumed naturally occurring Poisson arrival processes that generate arrivals of m different products on a real timeline.

4.2 Approximation Quality

The approximation quality depends on the value of k that represents the number of timesteps the continuous selling period (0,1) is split into. However, the discrete demand process with the probability of any arrival $p = \sum_{i=1}^{m} \frac{\lambda_i}{k}$ is defined so that the expected number of requests in k steps, which has binomial distribution and expected value $\mathbb{E}(Bin(k,p)) = pk$, exactly matches the expected number of arrivals from the Poisson process, $\mathbb{E}(Pois(\lambda)) = \lambda$, in the (0,1) interval. Therefore, the Poisson and the approximating discrete processes do not differ in this metric.

Thus, the approximation error is more nuanced. By definition, the discrete demand process allows only for 0 or 1 arrival in every timestep. However, the Poisson process can generate more than one arrival in any real interval. This means that the discrete demand model systematically underestimates the probability of more than one arrival (by effectively setting this probability to 0) while simultaneously overestimating the probability of exactly one arrival

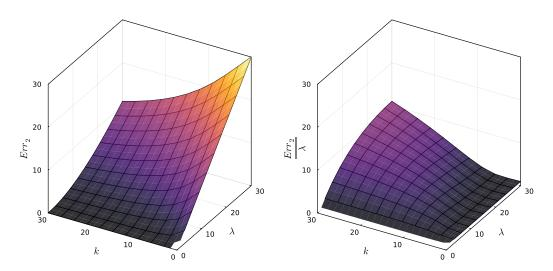


Figure 5: Visualization of the error term $Err_2(k,\lambda)$ (left) and the relative error $\frac{Err_2(k,\lambda)}{\lambda}$ (right) for different values of k and λ . Err_2 is defined in Proposition 2 and represents the number of ignored events caused by the discretization of the Poisson process. With the number of timesteps k approaching 0, the number of ignored events approaches the expected number of events λ . The relative error term $\frac{Err_2(k,\lambda)}{\lambda}$ (Equation (10)) represents the number of ignored events relative to the expected number of events.

in every timestep of the discretization. This over- and under-estimation can be understood from the distribution of the number of arrivals in an interval of length 1/k in the Poisson process. We will denote this random variable X and note that it is Poisson distributed³:

$$P(X = j) = \frac{\left(\frac{\lambda}{k}\right)^{j} e^{-\lambda/k}}{j!}$$

We get the approximation error through Taylor expansion of this term for different values of j corresponding to the probabilities of 0, 1 and 2 or more arrivals:

$$P(X = 0) = e^{-\lambda/k} = 1 - \frac{\lambda}{k} + o(\frac{\lambda}{k})$$

$$P(X = 1) = (\frac{\lambda}{k})e^{-\lambda/k} = \frac{\lambda}{k} + o(\frac{\lambda}{k})$$

$$P(X > 1) = o(\frac{\lambda}{k})$$

Therefore, the approximation error in one timestep is in $o(\frac{\lambda}{k})$ and gets smaller with k increasing. However, we want to ensure not only that the error in one timestep is small but also that the accumulated error over all timesteps is acceptable.

To this end, we define two error metrics. Err_1 is the expected number of intervals in the discrete demand process where the Poisson process would have more than one arrival. That is, the expected value of a Binomial distribution Bin(p,k) with p being the probability of 2 or more arrivals from the Poisson process in an interval of length $\frac{\lambda}{k}$.

However, Err_1 only gives an expected number of *intervals* where we have a problem with more than one arrival, not the number of arrivals ignored by the discrete demand process, which could be higher. For this reason, we define Err_2 , which gives the *expected number of arrivals missed in all*

³Unfortunately, the terminology here is historically misleading. In the discrete case, we have a sequence of Bernoulli distributed random variables (sequence of coin tosses), which is called a Bernoulli process. The process's number of successes (heads) is distributed according to a Binomial distribution. However, in the continuous case, we have a sequence of exponentially distributed random variables that form a Poisson process, and the number of arrivals in the process that is Poisson distributed.

timesteps caused by ignoring additional (over one) arrivals in every timestep. By symmetry argument from $\mathbb{E}(Pois(\lambda)) = \mathbb{E}(Bin(k, \frac{\lambda}{k}))$, this is also the expected number of timesteps with one arrival added by the discrete demand process over the Poisson process. Err_2 is formally given as:

$$Err_2 = Err_1(k, \lambda) \mathbb{E}_{Pois(\lambda/k)}[X - 1|X > 1]$$

where $X \sim Pois(\frac{\lambda}{k})$ is the Poisson distributed random variable that describes the number of arrivals in an interval of length $\frac{1}{k}$. $\mathbb{E}[X-1|X>1]$ is then the expected number of arrivals over one, conditional on more than one arrival.

The following proposition gives formulas for these two kinds of errors.

Proposition 2. Let $D_{\lambda}^{k}(t)$ be a Bernoulli demand process that converges to a Poisson process with intensity λ on a unit interval when the discretization of time into k timesteps is refined in the limit $k \to +\infty$.

Then, the expected number of timesteps in which the Poisson process will register more than one arrival is

$$Err_1(k,\lambda) = k - (k+\lambda)e^{-\lambda/k}$$
 (4)

The expected number of arrivals over one, summed across all timesteps, is

$$Err_2(k,\lambda) = \lambda e^{-\lambda/k} + (\lambda - k)(1 - e^{-\lambda/k})$$
 (5)

Proof. Equation (4) is easily seen from the definition. The expected value of Bin(p,k) is kp, substituting the probability of two or more events in Poisson as $p = 1 - P(X = 0) - P(X = 1) = 1 - e^{-\lambda/k} - \frac{\lambda}{k}e^{-\lambda/k}$ and simplifying the expressions immediately provides the result.

To show Equation (5), we need to express the conditional expectation

$$\mathbb{E}_{Pois(\lambda/k)}\left[X - 1|X > 1\right]$$

of a Poisson distributed random variable $X \sim Pois(\frac{\lambda}{k})$:

$$\mathbb{E}[X-1|X>1] = \sum_{j=0}^{+\infty} jP(X-1=j|X>1)$$
 (6)

$$= \sum_{j=0}^{+\infty} j \frac{P(X-1=j \land X>1)}{P(X>1)}$$
 (7)

$$= \frac{1}{1 - P(X=0) - P(X=1)} \sum_{j=2}^{+\infty} (j-1)P(X=j)$$
 (8)

$$=\frac{\left(\frac{\lambda}{k}-\lambda e^{-\lambda/k}\right)-\left(1-e^{-\lambda/k}-\lambda e^{-\lambda/k}\right)}{1-e^{-\lambda/k}-\lambda e^{-\lambda/k}}\tag{9}$$

We use the fact that $\mathbb{E}\left[Pois(\frac{\lambda}{k})\right] = \frac{\lambda}{k}$. We get the desired term by multiplying the last line by Err1 and simplifying.

In Proposition 1, we show that the discrete demand process converges to the Poisson process when refining the discretization of time. However, it does not tell us about the quality of the approximation for a given k. Proposition 2 explicitly quantifies the two kinds of errors in the approximation in terms of the number of timesteps k and the expected number of requests λ . Since the error depends on the expected number of requests λ , in experiments, we will use the relative error

$$\frac{Err_2(k,\lambda)}{\lambda} \tag{10}$$

to quantify the quality of the approximation. The interpretation of this relative error is *number of missed additional requests per expected request*. As mentioned above, in the discrete model, these requests are not actually missed; they show up as "hallucinated" additional requests at different timesteps.

5 Dynamic Pricing Algorithm Using MCTS

This section describes the method we use to derive the dynamic pricing policies. Our solution method of choice for large-scale problems is MCTS. Unlike tabular methods, such as Value Iteration (VI) or policy iteration, MCTS does not need to enumerate the whole state space. Instead, it looks for the best action from the current state and expands only to states that the

Algorithm 1 Dynamic pricing MCTS algorithm for MDPs. Based on [25], [26].

```
1: procedure MCTS(state; c, d_{\text{max}}, n_{\text{iter}})
 2:
           n \leftarrow 0
           while n < n_{\text{iter}} \text{ do}
 3:
                n \leftarrow n + 1
 4:
                s_0 \leftarrow \text{state}
 5:
                r_0 \leftarrow 0
 6:
 7:
                d \leftarrow 0
                for i = 1 to d_{\text{max}} do \triangleright Selection-Expansion loop to max. tree
 8:
                 depth d_{max}
                      if s not encountered yet then
                                                                                                      \triangleright Expansion
 9:
                           n_s \leftarrow 0
10:
                           for a \in A do
11:
12:
                                 n_{s,a} \leftarrow 0
                                 q_{s,a} \leftarrow 0
13:
                      d \leftarrow i
14:
                      if \exists a \in A \text{ s.t. } n_{s,a} = 0 \text{ then } \triangleright Avoids undefined operation on
15:
                      line 18
                           a_i \leftarrow a
16:
17:
                      else
                          a_i \leftarrow \arg\max_{a \in A} q_{s,a} - c\sqrt{\frac{\ln(n_s)}{n_{s,a}}} > Selection (using UCB1)
18:
                      s' \leftarrow \mathcal{T}(s'|a_i, s) \Rightarrow Sample execution of action a in s
19:
                      r_i \leftarrow r_{i-1} + R(s, a_i, s') \triangleright Cumulative reward received up to it-
20:
                      eration i
                      s_i \leftarrow s
21:
22:
                      s \leftarrow s'
                      if s terminal or n_{s,a_i} = 0 then
23:
                     break
24:
                                                                                            \triangleright Value estimation
                r_d \leftarrow r_{d-1} + \text{ROLLOUT}(s)
25:
                for i = 1 to d do
                                                                                            \triangleright Backpropagation
26:
                      q_{s_i,a_i} \leftarrow \frac{n_{s_i,a_i}q_{s_i,a_i} + (r_d - r_{i-1})}{n_{s_i,a_i} + 1} \triangleright Average \ q_{s,a} \ with \ reward \ from \ lev-
27:
                      els below
28:
                      n_{s_i} \leftarrow n_{s_i} + 1
                      n_{s_i,a_i} \leftarrow n_{s_i,a_i} + 1
29:
30:
           return \arg \max_{a \in A} q_{s_0,a}
```

Algorithm 2 Rollout algorithm used in Algorithm 1

```
1: procedure ROLLOUT(state = (c, t, p))
 2:
           s \leftarrow \text{state}
          r \leftarrow 0
 3:
           while s is not terminal do
 4:
                a' \leftarrow \text{select random action from } A
 5:
                s' = (\boldsymbol{c}', t', \boldsymbol{p}') \leftarrow \mathcal{T}(s'|a_i, s)
                                                                    \triangleright sample result of action a' in s
 6:
 7:
                r \leftarrow r + R(s, a', s')
                \Delta t \leftarrow sample inter-arrival time distribution of demand at timestep
 8:
                p' \leftarrow \text{sample product request at } t + \Delta t
 9:
                s \leftarrow (\boldsymbol{c}', t + \Delta t, \boldsymbol{p}')
10:
          return r
11:
```

system is likely to develop into. However, unlike VI, for every state, MCTS only approximates best actions. MCTS improves its approximations of best action with the number of iterations.

Nonetheless, it can be stopped anytime to provide currently the best approximation of optimal action. These properties make it a helpful methodology in dynamic pricing. With MCTS, we can quickly apply changes in the environment to the solver. Even in large systems, the price offer can be generated quickly enough for a reasonable customer response time. To the best of our knowledge, this is the first attempt to solve the EV charging dynamic pricing problem using MDP and MCTS.

In our MCTS implementation, we use the popular Upper Confidence-bound for Trees (UCT) variant of MCTS [25], [27], [28] that treats each node as a bandit problem and uses the upper confidence bound formula to make the exploration-exploitation trade-off. We split the presentation of the algorithm into two parts. The first part covers the the selection and expansion of tree nodes that form the tree policy and backpropagation. This part of the algorithm is shown in Algorithm 1. The second part of the algorithm is the rollout policy, which is shown in Algorithm 2.

5.1 Tree Policy and Backpropagation

The input of Algorithm 1 is the current state for which we seek to estimate the best action a. The algorithm has three parameters, the exploration constant

c, the number of iterations n_{iter} , and the tree depth limit d_{max} .

The input state corresponds to a tree's root from which the MCTS algorithm builds the search tree. Each tree node corresponds to a state s of the MDP, and for each node, we keep track of how many times was the given node visited, n_s , how many times was action a used in given state, $n_{s,a}$ and a running average of the q-value of each state-action pair, $q_{s,a}$. These values are iteratively updated during the run of the algorithm.

Each iteration of the MCTS algorithm works in 4 stages: selection, expansion, value estimation, and backpropagation. The existing tree nodes are first traversed in the Selection step (Lines 8-24). Each tree node selects an action using the UCB formula (Line 18). The exploration constant c sets the appropriate exploration-exploitation trade-off between selecting actions with high q-value averages and actions that were not yet tried often. The node to transition to is determined by sampling the MDP transition function \mathcal{T} for the outcome of action a in the state s (Line 19)⁴. If the resulting state has already initialized tree node variable n_s , the same process is repeated from this node. This process is repeated for d_{max} iterations or until a node corresponding to a terminal state is reached or until a state that does not yet have a corresponding tree node is encountered.

When a previously unseen state is encountered, the tree is Expanded with a new node corresponding to this state (Line 9). Additionally, the stat-action counters and q-values are initialized for this node for all possible $a \in A$. However, for the freshly expanded node, the exploration term in the UCB formula on Line 18 has an undefined value. Therefore, if there is an untried action in some state s, we first try any unused action a with $n_{s,a} = 0$ (Line 16). Additionally, when we encounter an untried action, we terminate the selection-expansion stage, even if the tree depth limit has not been reached yet (Line 23). As a result, our MCTS implementation proceeds in a breadth-first manner.

During the selection phase of the algorithm, the cumulative reward collected up to *i*th iteration is recorded (Line 20). The estimated value of the newly explored state-action pair $q_{s,a}$ is then calculated in the *Value estimation* stage of the iteration using the rollout (Line 25).

 $^{^4}$ The description of the algorithm may lead one to expect that during the selection phase of the algorithm, each selection leads to a new state and one level lower in the tree. This is not necessarily true for all MDPs since the transition from state s in ith step in the selection loop can result in a state encountered in some previous step. However, this cannot happen in our finite-horizon MDP as it includes timestep as a state variable.

The fourth stage of the MCTS iteration is the backpropagation (Lines 26). Here, the cumulative rewards are used to update the average q-value of the node on the *i*th level of the tree, q_{s_i,a_i} . The value is updated with $r_d - ri - 1$, all reward collected below the *i*th level in the tree, including the reward from the rollout. The update is done by averaging the previous update values with the new value (Line 27).

The four stages (selection—expansion—value estimation—backpropagation) are repeated as many times as allowed. Finally, when the main loop terminates, the algorithm estimates the best action based on the q-value of actions in the tree's root (Line 30).

5.2 Rollout Policy

Algorithm 2 presents the second part of the MCTS algorithm, the rollout. It is applied from state-action pairs that were used for the first time in the tree policy. The rollout approximates the reward of the selected action by quickly reaching the terminal state. In our experiments, we use the uniformly random rollout policy that applies random actions until a terminal state in the MDP is reached.

Because we use the Poisson process (Bernoulli processes after discretization) as the customer arrival process, we can speed up the rollout by sampling the time to the next arrival from the inter-arrival distribution. It has a geometric distribution in the discretization (Line 8 in Algorithm 2). Therefore, we can arrive at the terminal state in fewer steps. In the rollout, we simulate actions without storing their resulting states until reaching a terminal state. When the terminal state is reached, the rollout terminates immediately, returning the accumulated reward.

5.2.1 Implementation

Our implementation is based on the MCTS implementation in the POMDPs.jl[26] library that uses recursion when traversing the tree, unlike the description in Algorithm 1. We provide the unrolled iterative description for clarity.

The implementation we use reuses the constructed decision tree between the steps of the "real" MDP that happen outside of the MCTS algorithm, improving the convergence speed. In our experiments, we build the tree to the maximum depth $d_{\text{max}} = 3$ with the exploration constant set to c = 1. The number of iterations is capped at $n_{\text{iter}} = 800$. We find that these low

numbers are sufficient for sufficiently good performance in our experiments and result in a reasonable computation time.

6 Experiments and Results

We compare our MCTS pricing solution against multiple baselines on artificially generated problem instances modeled on a real-life charging station dataset provided by a local German charging station operator.

The main goal of the experiments is to demonstrate the viability of the MCTS dynamic pricing algorithm for EV charging. To show this, we run a number of simulations with problem instances created using different problem parameters and compare the average performance of the MCTS algorithm with the baseline methods.

6.1 Problem Instances

Table 1: Overview of the problem instance parameters.

Instance property	Structure	Parameters
Fixed parameters		
Request length [h]	Exponential distribution	$\theta = 3$
Request start time [h]	Normal distribution	$\mu = 12, \sigma = 3$
Customer budget [1/h]	Normal distribution	$\mu = 1, \sigma = 0.5$
Instance duration [h]		00:00 to 23:59
Varied parameters		
Request arrivals $[\#/24\mathrm{h}]$	Discretized Poisson proc.	6 to 288
Timeslot length [h]	discrete value range	$15\mathrm{min}$ to $12\mathrm{h}$
Timestep length [h]	discrete value range	$2\mathrm{min}$ to $1.5\mathrm{h}$

While the generated instances are simple, the approach is flexible, and it can accommodate much more complicated inputs. We use basic distributions with parameters fitted to our EV charging dataset. The user budgets are sampled from the user budget distribution for the given charging session

length. As we did not have any data on user budgets, the choice of parameters is arbitrary. We set the charging session start times to follow the normal distribution and the charging session length to follow the exponential distribution. We set both distributions to be independent. While this is not true in practice, it is sufficient to showcase our method and make the definition of the instances simpler.

The request arrival times are obtained from a discretized homogeneous Poisson process, as described in Section 4. Time-variable Poisson demand process intensity that appears in the real world would be handled by a simple transformation of the timeline, resulting in discrete variable-length timesteps, which lead to a constant probability of request arrival in the discretized arrival process. Therefore, using a homogenous Poisson demand process is without the loss of generality. Where available, we set their parameters based on the data analysis of our dataset; these values are collected in Table 1.

Each problem instance has a form of a charging request sequence, as shown by Equation (1). Each pricing method, including the baseline methods described below, then prices the requests in the order they come in. The accumulated reward is averaged across 100 simulated runs to measure the performance of each method for comparison with other methods.

6.2 Baseline Methods

Because of the difficulties of evaluating the dynamic pricing policies, we evaluate our proposed MCTS solution against three baseline methods: flat rate, MDP-optimal VI, and Oracle pricing methods. The flat rate represents the lower bound on the revenue we might expect from a dynamic pricing solution. The VI baseline returns an optimal pricing policy and represents the best possible pricing method for the MDP model. Finally, the Oracle policy represents the unachievable upper bound on dynamic pricing performance. Oracle provides the best possible allocation by assuming the CS operator has a perfect knowledge of future requests and EV users' budgets, which is unrealistic in real-world use cases.

6.2.1 Flatrate

This baseline provides a lower bound for our MCTS pricing method and a reference for showing how much improvement dynamic pricing could bring.

The Flatrate baseline is a single flat price per minute of charging that is used for all charging requests.

The flat price is determined from a set of "training" pricing problem instances that take the form of sequences shown in Equation (1). In each each problem instance, we evaluate every possible flat-rate price that corresponds to an action in the MDP, and measure the resulting revenue. The price that maximizes the average revenue across all training sequences is then used as the flat-rate price in the testing simulation runs. This pricing method still uses reservations and the reservations are allocated in in sequence, resulting in first-requested, first-reserved allocation.

6.2.2 Value Iteration (VI)

Our second baseline pricing method is the optimal MDP policy generated by a VI algorithm [29]. VI is a simple yet accurate method for solving MDPs that converges to an optimal policy for any initialization. The advantage of VI is that it quickly converges to a complete near-optimal pricing policy at the cost of enumerating the whole state space in memory.

Based on the structure of our MDP state, the state-space size of our MDP model is $kc_0^n 2^n$, where k is the number of timesteps, n is the number of charging timeslots and c_0 is the initial charging capacity. If we limit the reservations to contain only the contiguous timeslots, as we do, the state-space size reduces to $kc_0^n n(n+1)/2$. This gives VI an exponential space complexity in the number of timeslots. Thus, it does not scale well to larger problem instances. Therefore, we use VI only to obtain optimal policies on smaller problem instances to validate the heuristic approach of MCTS.

Note that there are other exact solution methods for MDP problems than VI, such as policy iteration or linear programming. All these methods can provide the same optimal pricing policy as VI. However, just like VI, all these methods require enumeration of the whole state space. Our choice of VI is, therefore, arbitrary in this sense.

Since VI gives optimal pricing policy, we use it to benchmark the performance of our MCTS approach, which, since it is heuristic, is expected to provide worse results. How much worse is the question we want to answer by comparing the performance of the two methods on small-enough instances that VI can solve.

6.2.3 Oracle

Finally, we compare our MCTS-based pricing method against the *Oracle* baseline strategy. It's important to note that the Oracle strategy, while used for benchmarking, isn't practically applicable due to its nature. Unlike other pricing strategies, Oracle relies on having prior knowledge of the entire request sequence and the budgets of EV users to determine prices.

Using this knowledge, Oracle maximizes the optimization metric to provide a theoretical upper bound on the revenue and resource usage achievable by any pricing-based allocation strategy. It works for large and small problem instances; therefore, we can use it to track the performance of MCTS across a wide range of problem sizes.

The Oracle pricing solution is obtained from a linear program. For kth sequence of charging requests d_k with requests indexed by i, the optimum revenue is the result of a simple binary integer program:

maximize
$$\sum_{i \in \{1...|d_k|\}} x_i \lfloor b_i \rfloor_A$$
, subject to: (11)

$$\sum_{i \in \{1...|d_k|\}} x_i \mathbf{p}_i^j \le \mathbf{c}_0^j \qquad j = 1, ..., |R| \qquad (12)$$

$$x_i \in \{0, 1\} \qquad i = 1, ..., |d_k|.$$

where, x_i are the binary decision variables that determine which requests from d_k are accepted by the CS operator. In the objective function (Equation (11)), the term $\lfloor b_i \rfloor_A = \max_{a \in A, a \leq b_i} a$ denotes the fact that the budget values in the sequence d_k are mapped to the closest lower values in the action space A. Conditions (Equation (12)) mean that the accepted charging sessions have to use fewer resources than the initial supply c_0 .

6.3 Results

We evaluate the proposed MCTS pricing method in the experiments against the baselines described in Section 6. First, we analyze the performance of the MCTS algorithm in a set of small instances to select the best hyperparameters. Then, we compare the performance of the MCTS algorithm with the Flatrate, VI, and Oracle baselines in a set of different instances, ranging from instances with a small state space where VI can still generate results to instances with a larger state space.

39.4130.0020.0050.0085.0120.0020.002Avg. Instance 0.002 0.003 0.007 0.0020.0031.46710.905 0.002Runtime [s] 0.001 0.0010.001 93.557 450.417Average num. of 7.15 accepted requests 35.73 7.7413.16 17.35 25.75 43.84 16.12 23.59 27.86 38.75 5.16 7.06 20.14 29.81 45.31 30.91 12.01 Table 2: Selected results of the experiments. Values are averaged from 100 instances. Avg. num. of requests 36.67 76.28 92.8618.98 36.6749.9576.2892.8623.96 18.9849.95 76.28 92.869.0018.98 18.98 49.9523.96 36.67 23.96 13.94 Utilization [h] 53.58 50.5950.4949.52 48.7247.5245.96 44.07 43.8241.96 45.48 44.85 45.22 44.20 44.13 42.75 49.44 44.76 Revenue [1] 67.4564.31 62.6657.9155.58 51.6739.33 38.36 40.14 38.4938.27 36.6444.01 43.1540.68 39.99 38.51 43.71 7.50 2.501.67 0.83 [5.00]7.505.002.501.670.83 15.00 7.50 5.002.50 1.670.83 Len.[min] 15.00 Timestep Num. 192 288 576864 728 192288 576864 728 192 288 576 864 96 96 72 180 180 360 180 40 20 360 720 Len. [min] 120 09 40 20 120 09120 09 180 Timeslot Num. ∞ 12 24 36 24 36 2 4 ∞ 12 $\frac{2}{2}$ ∞ 12 24 ω Flatrate Method MCTS Oracle N

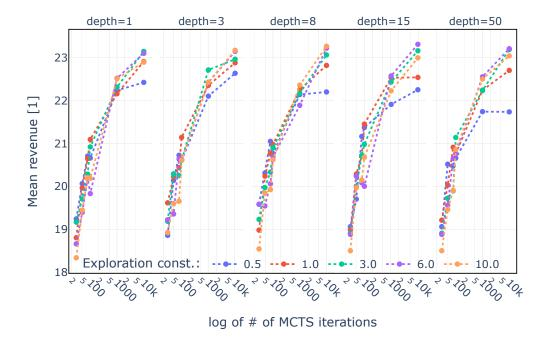


Figure 6: Figure showing the *performance* of the MCTS algorithm on the same problem instance with varied hyperparameters. The plots show means from 100 different request sequences.

6.3.1 MCTS Hyperparameter Grid Search

The MCTS algorithm (Algorithm 1) has three parameters, the number of iterations n_{iter} , the exploration constant c, and the tree depth limit d_{max} . To determine its hyperparameters, we use a modestly sized instance with 12 timeslots and 96 timesteps, three charging stations, and expected 24 charging requests.

We perform a full grid search with discretized sequences of these parameters. The results of the grid search are shown in Figure 6. The results are averaged from 100 sampled request sequences. The main takeaway from the grid search is that the number of iterations has the most significant impact on the performance of the algorithm. The exploration constant and the tree depth limit have a much smaller impact. However, the number of iterations and the tree depth have the highest impact on the computation time, as seen in Figure 7. Therefore, in the following experiments, we set the number of

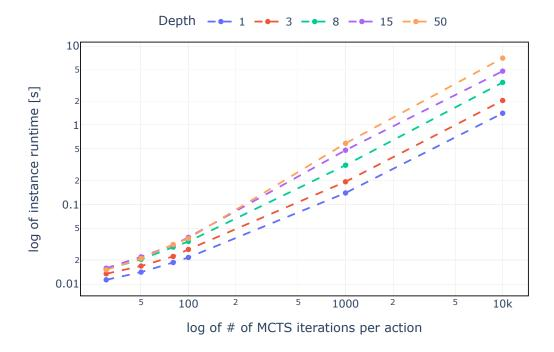


Figure 7: Figure showing the *runtime* of the MCTS algorithm on the same problem instance with varied hyperparameters and exploration constant fixed at 0.3. Changing the exploration constant has a negligible effect on the resulting runtime. The plots show means from 100 different request sequences.

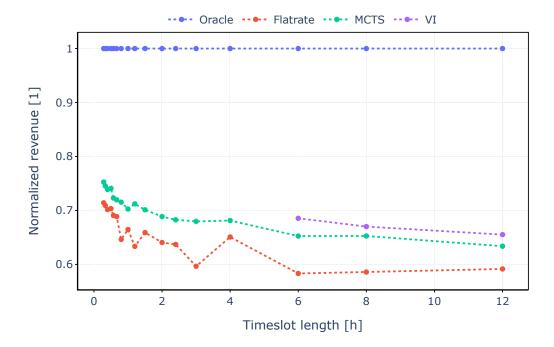


Figure 8: Performance of the evaluated methods when refining the discretization of the charging resources (and reducing timeslot length) in the 24 hour charging window with fixed expected charging demand (24 hours of charging). VI runs out of memory for a timeslot shorter than 6 hours. The demand process discretization error is kept constant by increasing the number of timesteps.

iterations to $n_{\text{iter}} = 10000$, the tree depth to $d_{\text{max}} = 10$, and the exploration constant to c = 3.

6.3.2 Varying Timeslot Length

In the next experiments, we evaluate the performance of the MCTS algorithm against the Flatrate, VI, and Oracle baselines in a set of instances with varying timeslot and timestep lengths to demonstrate the scalability of our approach. The problem instance again models a charging station with three chargers in a 24 hour day and expected demand for 24 hours of charging. The number of charging timeslots is varied from 2 timeslots, each 12 h, to 240 timeslots at 15 min each. The number of timesteps in each instance is then calculated

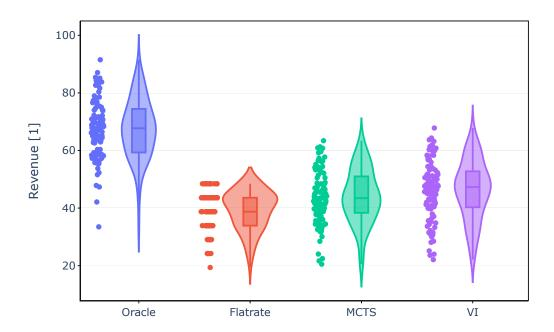


Figure 9: Violin plot showing the performance of the MCTS algorithm compared to the Flatrate, VI, and Oracle baselines in small instances. The vertical axis is the mean revenue averaged over 100 instances. The Oracle baseline provides a theoretical bound on the best achievable performance.

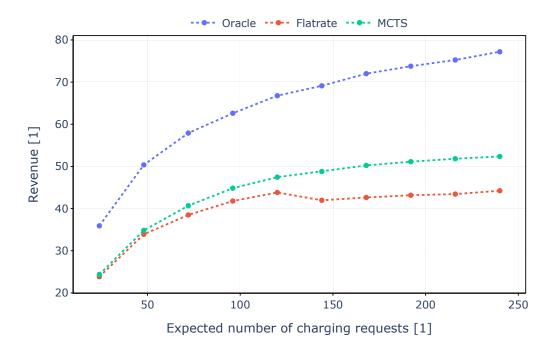


Figure 10: Performance of the evaluated methods when increasing demand. Number of timeslots is fixed at 24. VI does not run for these problem instances due to memory constraints.

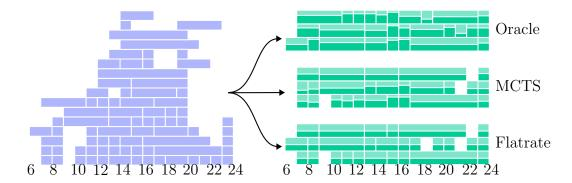


Figure 11: Allocation of the charging requests in a single instance of the problem. The left-hand side (blue) is all the charging requests in the instance. The right-hand side shows the allocation of the requests by the different methods, with the revenue from each request illustrated by the proportion of the darker color. The horizontal axis is the time of the day; the vertical axis is the charging station. The row also roughly corresponds to the order of request arrivals, that is, the later the charging request was made, the higher it is in the figure.

using Equation (10) to make the relative discretization error constant at 0.06 missed charging requests per one expected request. Therefore, the number of timesteps varies between 16 timesteps at 1.5 h each to 768 approximately 2 min timesteps.

Detailed results are shown in Table 2, the table shows averages from 100 instances. For VI, we show all results, for the rest of the methods, we show results for instances with timeslots of lentgh 20 min and its multiples. Figure 8 shows the performance of the evaluated methods, averaged from 100 runs, normalized to the oracle baseline. The optimal VI baseline runs out of memory for more than 4 resources. Performance of all methods improves with as timeslot length decreases. The Flatrate baseline performs the worst, as expected. The MCTS algorithm keeps close to the performance of the VI baseline and outperforms the Flatrate baseline.

For the 100 instances with 6 h timeslots, we also give a sense of the variance of the results in Figure 9, which shows that the MCTS algorithm, stochastic by nature, does not significantly increases the variance of the results over the other baselines.

6.3.3 Varying Expected Demand

For the second experiment, we fix the timeslot length at 1 h, and we vary the expected number of requests. The results of this experiment are presented in Figure 10. As can be expected, the revenue of all the pricing methods increases with increasing demand, and the gap between MCTS and Flatrate grows with demand. The VI baseline does not run in these instances.

The number of expected requests directly influences the error caused by the discretization of the demand process (see Equation (10)). Therefore, to control the error, we have to vary the number of timesteps in this experiment. We calculate the number of timesteps and their length to keep the relative error constant again at 0.06 ignored charging requests per one expected request. This results in 192 timesteps at 7.5 min each for the instances with the smallest demand, and 1920 timesteps, each 45 s, for the instances with the highest number of expected requests.

6.3.4 Focusing on Single Instance

The mechanism by which the MCTS and Oracle baseline outperform the Flatrate is illustrated in Figure 11. The figure shows the allocation of the charging requests in a single instance of the problem with a timeslot length of one hour. In this high-demand instance, all pricing strategies allocate almost all of the available capacity (3 charging stations). However, the MCTS algorithm and the Oracle baseline manage to extract more revenue either from the same requests or from requests that the Flatrate baseline does not allocate as it runs out of capacity earlier.

7 Conclusions

In conclusion, we have described an MDP based model for dynamic pricing of reserved EV charging service, a type of charging service that is not well-studied in the literature, but which could be an important part of the future EV charging infrastructure as more EVs get on roads. This charging service allows the CS operator to maximize his revenue while providing a guaranteed charging service to EV drivers who plan their trips in advance.

We model the customer demand as a Poisson process, a common choice in the literature. However, to apply that to the MDP model, we need to discretize the process into discrete steps. We show that the discretization introduces error and that this error can be controlled by increasing the number of timesteps, as we describe in the experiments. But this also increases the computational complexity of the problem. By quantifying this error, we can control the tradeoff between the approximation error and computational complexity, offering a practical tool for future researchers working on similar models.

To solve our MDP model, we propose an MCTS heuristic algorithm that optimizes the pricing decisions. We show that this pricing algorithm outperforms the Flatrate baseline, and is competitive with the optimal VI baseline in instances where this baseline is available. We also show that this MCTS algorithm is scalable to larger instances and that its performance does not deteriorate with regard to the globally optimal Oracle baseline.

For the future work, we see two main directions. First, we do not fit the model to the real-world data, but rather use the data to generate the problem instances. If appropriate training data becomes available, we can fit the demand model to the data and evaluate the performance of the pricing algorithm on the real-world data. This will allow us to verify the impact of the discretization error on the performance of the pricing algorithm. Second, we would like to validate the approach of dynamic pricing of the reserved charging services in combination with the multi-criterial optimization of the driver trips [30]. Joining the two techniques in a multi-agent simulation, such as in [31], would allow us to evaluate the impact of our pricing scheme on the drivers as well as the CS operator.

8 Acknowledgments

This work was supported by the project of CTU no. SGS/22/168/OHK3/3T/13, "Decision-making in large, dynamic multi-agent scenarios 2".

References

[1] G. O. Boateng, H. Si, H. Xia, et al., "Automated Valet Parking and Charging: A Dynamic Pricing and Reservation-Based Framework Leveraging Multi-Agent Reinforcement Learning," *IEEE Transactions on Intelligent Vehicles*, pp. 1–18, 2024, ISSN: 2379-8904. DOI: 10.1109/TIV.

- 2024.3421524. [Online]. Available: https://ieeexplore.ieee.org/abstract/document/10582308 (visited on 08/09/2024).
- [2] J. Zhang, S. Li, and C. Wang, "Range-Constrained and Stable Federated Charging Scheme for Electricity Vehicles," *IEEE Transactions on Intelligent Transportation Systems*, pp. 1–11, 2024, ISSN: 1558-0016. DOI: 10.1109/TITS.2024.3435001. [Online]. Available: https://ieeexplore.ieee.org/document/10623910 (visited on 08/08/2024).
- [3] J. Gao, T. Wong, C. Wang, and J. Y. Yu, "A Price-Based Iterative Double Auction for Charger Sharing Markets," *IEEE Transactions on Intelligent Transportation Systems*, vol. 23, no. 6, pp. 5116–5127, Jun. 2022, ISSN: 1558-0016. DOI: 10.1109/TITS.2020.3047984. [Online]. Available: https://ieeexplore.ieee.org/document/9325919 (visited on 08/09/2024).
- [4] L. Hou, J. Yan, C. Wang, and L. Ge, "A Simultaneous Multi-Round Auction Design for Scheduling Multiple Charges of Battery Electric Vehicles on Highways," *IEEE Transactions on Intelligent Transportation Systems*, vol. 23, no. 7, pp. 8024–8036, Jul. 2022, ISSN: 1558-0016. DOI: 10.1109/TITS.2021.3075202. [Online]. Available: https://ieeexplore.ieee.org/document/9424480 (visited on 08/08/2024).
- [5] C. Yao, S. Chen, M. Salazar, and Z. Yang, "Joint Routing and Charging Problem of Electric Vehicles With Incentive-Aware Customers Considering Spatio-Temporal Charging Prices," *IEEE Transactions on Intelligent Transportation Systems*, vol. 24, no. 11, pp. 12215–12226, Nov. 2023, ISSN: 1558-0016. DOI: 10.1109/TITS.2023.3286952. [Online]. Available: https://ieeexplore.ieee.org/document/10164169 (visited on 08/09/2024).
- [6] C. Fang, H. Lu, Y. Hong, S. Liu, and J. Chang, "Dynamic Pricing for Electric Vehicle Extreme Fast Charging," *IEEE Transactions on Intel*ligent Transportation Systems, vol. 22, no. 1, pp. 531–541, Jan. 2021, ISSN: 1558-0016. DOI: 10.1109/TITS.2020.2983385. [Online]. Available: https://ieeexplore.ieee.org/document/9057557 (visited on 08/08/2024).
- [7] A. Abdalrahman and W. Zhuang, "Dynamic Pricing for Differentiated PEV Charging Services Using Deep Reinforcement Learning," *IEEE Transactions on Intelligent Transportation Systems*, vol. 23, no. 2, pp. 1415–1427, Feb. 2022, ISSN: 1558-0016. DOI: 10.1109/TITS.

- 2020.3025832. [Online]. Available: https://ieeexplore.ieee.org/document/9210540 (visited on 08/09/2024).
- [8] P. V. Dahiwale, Z. H. Rather, and I. Mitra, "A Comprehensive Review of Smart Charging Strategies for Electric Vehicles and Way Forward," *IEEE Transactions on Intelligent Transportation Systems*, pp. 1–21, 2024, ISSN: 1558-0016. DOI: 10.1109/TITS.2024.3365581. [Online]. Available: https://ieeexplore.ieee.org/document/10457989 (visited on 08/08/2024).
- [9] E. S. Rigas, S. D. Ramchurn, and N. Bassiliades, "Managing Electric Vehicles in the Smart Grid Using Artificial Intelligence: A Survey," *IEEE Transactions on Intelligent Transportation Systems*, vol. 16, no. 4, pp. 1619–1635, Aug. 2015, ISSN: 1558-0016. DOI: 10.1109/TITS. 2014.2376873. [Online]. Available: https://ieeexplore.ieee.org/document/7000557 (visited on 08/08/2024).
- [10] Y. Yu, C. Su, X. Tang, et al., "Hierarchical Game for Networked Electric Vehicle Public Charging Under Time-Based Billing Model," IEEE Transactions on Intelligent Transportation Systems, vol. 22, no. 1, pp. 518–530, Jan. 2021, ISSN: 1558-0016. DOI: 10.1109/TITS.2020.2994192. [Online]. Available: https://ieeexplore.ieee.org/document/9102356 (visited on 08/08/2024).
- [11] L. Hou, C. Wang, and J. Yan, "Bidding for Preferred Timing: An Auction Design for Electric Vehicle Charging Station Scheduling," *IEEE Transactions on Intelligent Transportation Systems*, vol. 21, no. 8, pp. 3332–3343, Aug. 2020, ISSN: 1558-0016. DOI: 10.1109/TITS.2019.2926336. [Online]. Available: https://ieeexplore.ieee.org/document/8759942 (visited on 08/08/2024).
- [12] M. Seyedyazdi, M. Mohammadi, and E. Farjah, "A Combined Driver-Station Interactive Algorithm for a Maximum Mutual Interest in Charging Market," *IEEE Transactions on Intelligent Transportation Systems*, vol. 21, no. 6, pp. 2534–2544, Jun. 2020, ISSN: 1558-0016. DOI: 10.1109/TITS.2019.2919934. [Online]. Available: https://ieeexplore.ieee.org/document/8736505 (visited on 08/09/2024).
- [13] Y. Zhang, P. You, and L. Cai, "Optimal Charging Scheduling by Pricing for EV Charging Station With Dual Charging Modes," *IEEE Transactions on Intelligent Transportation Systems*, vol. 20, no. 9, pp. 3386–3396,

- Sep. 2019, ISSN: 1558-0016. DOI: 10.1109/TITS.2018.2876287. [Online]. Available: https://ieeexplore.ieee.org/document/8520744 (visited on 08/09/2024).
- [14] S. Edelstein. "Do EV fast-charging reservations make sense? EVgo thinks so," Green Car Reports. (Jun. 2, 2021), [Online]. Available: https://www.greencarreports.com/news/1132440_do-ev-fast-charging-reservations-make-sense-evgo-thinks-so (visited on 08/28/2024).
- [15] N. Kumar, R. Chaudhry, O. Kaiwartya, and N. Kumar, "ChaseMe: A Heuristic Scheme for Electric Vehicles Mobility Management on Charging Stations in a Smart City Scenario," *IEEE Transactions on Intelligent Transportation Systems*, vol. 23, no. 9, pp. 16048–16058, Sep. 2022, ISSN: 1558-0016. DOI: 10.1109/TITS.2022.3147685. [Online]. Available: https://ieeexplore.ieee.org/document/9762651 (visited on 08/08/2024).
- [16] W. Wu, Y. Lin, R. Liu, et al., "Online EV Charge Scheduling Based on Time-of-Use Pricing and Peak Load Minimization: Properties and Efficient Algorithms," *IEEE Transactions on Intelligent Transportation Systems*, vol. 23, no. 1, pp. 572–586, Jan. 2022, ISSN: 1558-0016. DOI: 10. 1109/TITS.2020.3014088. [Online]. Available: https://ieeexplore.ieee.org/document/9185026 (visited on 08/09/2024).
- [17] A. Bakhtiari, A. U. Zaman Patwary, F. Ciari, A. Moeini, and A. Hajebrahimi, "A Comparative Analysis of Time-Based and Hybrid Pricing Models for Electric Vehicle Charging," *Procedia Computer Science*, The 15th International Conference on Ambient Systems, Networks and Technologies Networks (ANT) / The 7th International Conference on Emerging Data and Industry 4.0 (EDI40), April 23-25, 2024, Hasselt University, Belgium, vol. 238, pp. 757-762, Jan. 1, 2024, ISSN: 1877-0509. DOI: 10.1016/j.procs.2024.06.088. [Online]. Available: https://www.sciencedirect.com/science/article/pii/S1877050924013243 (visited on 10/02/2024).
- [18] C. Lei and Y. Ouyang, "Dynamic pricing and reservation for intelligent urban parking management," *Transportation Research Part C: Emerging Technologies*, vol. 77, pp. 226–244, Apr. 1, 2017, ISSN: 0968-090X. DOI: 10.1016/j.trc.2017.01.016. [Online]. Available: https://www.

- sciencedirect.com/science/article/pii/S0968090X17300232 (visited on 08/09/2024).
- [19] R. Basmadjian, B. Kirpes, J. Mrkos, M. Cuchý, and S. Rastegar, "An Interoperable Reservation System for Public Electric Vehicle Charging Stations: A Case Study in Germany," in *Proceedings of the 1st ACM International Workshop on Technology Enablers and Innovative Applications for Smart Cities and Communities*, ser. TESCA'19, New York, NY, USA: Association for Computing Machinery, Nov. 13, 2019, pp. 22–29, ISBN: 978-1-4503-7015-8. DOI: 10.1145/3364544.3364825. [Online]. Available: https://doi.org/10.1145/3364544.3364825 (visited on 02/10/2020).
- [20] M. Cuchý, J. Vokřínek, and M. Jakob, "Multi-Objective Electric Vehicle Route and Charging Planning with Contraction Hierarchies," Proceedings of the International Conference on Automated Planning and Scheduling, vol. 34, pp. 114-122, May 30, 2024, ISSN: 2334-0843. DOI: 10.1609/icaps.v34i1.31467. [Online]. Available: https://ojs.aaai.org/index.php/ICAPS/article/view/31467 (visited on 08/29/2024).
- [21] Z. Zhang, Y. Wan, J. Qin, W. Fu, and Y. Kang, "A Deep RL-Based Algorithm for Coordinated Charging of Electric Vehicles," *IEEE Transactions on Intelligent Transportation Systems*, vol. 23, no. 10, pp. 18774–18784, Oct. 2022, ISSN: 1558-0016. DOI: 10.1109/TITS.2022.3170000. [Online]. Available: https://ieeexplore.ieee.org/document/9766186 (visited on 08/09/2024).
- [22] X. Guo and O. Hernández-Lerma, "Continuous-Time Markov Decision Processes," in *Continuous-Time Markov Decision Processes: Theory and Applications*, ser. Stochastic Modelling and Applied Probability, X. Guo and O. Hernández-Lerma, Eds., Berlin, Heidelberg: Springer, 2009, pp. 9–18, ISBN: 978-3-642-02547-1. DOI: 10.1007/978-3-642-02547-1_2. [Online]. Available: https://doi.org/10.1007/978-3-642-02547-1_2 (visited on 03/09/2023).
- [23] J. Lee, W. Jeon, G.-H. Kim, and K.-E. Kim, "Monte-Carlo Tree Search in Continuous Action Spaces with Value Gradients," *Proceedings of the AAAI Conference on Artificial Intelligence*, vol. 34, no. 04, pp. 4561–4568, 04 Apr. 3, 2020, ISSN: 2374-3468. DOI: 10.1609/aaai.v34i04.

- 5885. [Online]. Available: https://ojs.aaai.org/index.php/AAAI/article/view/5885 (visited on 03/09/2023).
- [24] Continous Pricing, Lufthansa Group, Oct. 2020. [Online]. Available: https://www.lufthansaexperts.com/shared/files/lufthansa/public/mcms/folder_102/folder_3212/folder_4994/file_148593.pdf.
- [25] Mausam and A. Kolobov, *Planning with Markov Decision Processes:*An AI Perspective. Dec. 18, 2016. [Online]. Available: https://www.microsoft.com/en-us/research/publication/planning-markov-decision-processes-ai-perspective/ (visited on 11/06/2019).
- [26] M. Egorov, Z. N. Sunberg, E. Balaban, et al., "POMDPs.jl: A framework for sequential decision making under uncertainty," Journal of Machine Learning Research, vol. 18, no. 26, pp. 1–5, 2017. [Online]. Available: http://jmlr.org/papers/v18/16-300.html.
- [27] P. Auer, N. Cesa-Bianchi, and P. Fischer, "Finite-time Analysis of the Multiarmed Bandit Problem," *Machine Learning*, vol. 47, no. 2, pp. 235–256, May 1, 2002, ISSN: 1573-0565. DOI: 10.1023/A:1013689704352.
 [Online]. Available: https://doi.org/10.1023/A:1013689704352 (visited on 12/05/2022).
- [28] R. Coulom, "Efficient selectivity and backup operators in Monte-Carlo tree search," in *International Conference on Computers and Games*, Springer, 2006, pp. 72–83.
- [29] S. Russell and P. Norvig, Artificial Intelligence: A Modern Approach, Third edition. Prentice Hall, 1995. [Online]. Available: http://cumincad.scix.net/cgi-bin/works/Show?1bb0.
- [30] M. Cuchỳ, J. Vokřínek, and M. Jakob, "Multi-Objective Electric Vehicle Route and Charging Planning with Contraction Hierarchies," in *Proceedings of the International Conference on Automated Planning and Scheduling*, vol. 34, 2024, pp. 114-122. [Online]. Available: https://ojs.aaai.org/index.php/ICAPS/article/view/31467 (visited on 08/29/2024).
- [31] R. Basmadjian, B. Kirpes, J. Mrkos, and M. Cuchý, "A Reference Architecture for Interoperable Reservation Systems in Electric Vehicle Charging," *Smart Cities*, vol. 3, no. 4, pp. 1405–1428, 4 Dec. 2020.

DOI: 10.3390/smartcities3040067. [Online]. Available: https://www.mdpi.com/2624-6511/3/4/67 (visited on 11/22/2020).