Online Posterior Sampling with a Diffusion Prior

Branislav Kveton AWS AI Labs Boris Oreshkin Amazon Youngsuk Park AWS AI Labs Aniket Deshmukh AWS AI Labs Rui Song Amazon

Abstract

Posterior sampling in contextual bandits with a Gaussian prior can be implemented exactly or approximately using the Laplace approximation. The Gaussian prior is computationally efficient but it cannot describe complex distributions. In this work, we propose approximate posterior sampling algorithms for contextual bandits with a diffusion model prior. The key idea is to sample from a chain of approximate conditional posteriors, one for each stage of the reverse process, which are estimated in a closed form using the Laplace approximation. Our approximations are motivated by posterior sampling with a Gaussian prior, and inherit its simplicity and efficiency. They are asymptotically consistent and perform well empirically on a variety of contextual bandit problems.

1 Introduction

A *multi-armed bandit* [26, 6, 29] is an online learning problem where an agent sequentially interacts with an environment over *n* rounds with the goal of maximizing its rewards. In each round, it takes an *action* and receives its *stochastic reward*. The mean rewards of the actions are unknown *a priori* and must be learned. This leads to the *exploration-exploitation dilemma: explore* actions to learn about them or *exploit* the action with the highest estimated reward. Bandits have been successfully applied to problems where uncertainty modeling and adaptation to it are beneficial, such as in recommender systems [31, 53, 24, 34] and hyper-parameter optimization [33].

Contextual bandits [28, 31] with linear [13, 1] and generalized linear models (GLMs) [16, 32, 2, 25] have become popular due to the their flexibility and efficiency. The features in these models can be hand-crafted or learned from historic data [39], and the models can be also updated incrementally [1, 23]. While the original algorithms for linear and GLM bandits were based on upper confidence bounds (UCBs) [13, 1, 16], Thompson sampling (TS) is more popular in practice [11, 3, 41, 43]. The key idea in TS is to explore by sampling from the posterior distribution of model parameter θ_* . TS uses the prior knowledge about θ_* to speed up exploration [11, 39, 35, 9, 20, 19, 5]. When the prior is a multivariate Gaussian, the posterior of θ_* can be updated and sampled from efficiently [11]. Unfortunately, this prior has limited expressive power, because it cannot even represent multimodal distributions. To address this limitation, we study posterior sampling with complex priors.

We make the following contributions. First, we propose novel posterior sampling approximations for linear models and GLMs with a diffusion model prior. The key idea is to sample from a chain of approximate conditional posteriors, one for each stage of the reverse process, which are estimated in a closed form. In linear models, each conditional is a product of two Gaussians, representing prior knowledge and diffused evidence (Theorem 2). In GLMs, each conditional is obtained by a Laplace approximation, which mixes prior knowledge and evidence (Theorem 4). Our approximations are motivated by posterior sampling with a Gaussian prior, and inherit its simplicity and efficiency. The prior works (Section 7) rely on the score of the likelihood of observations. In online learning, the likelihood score tends to infinity as the number of observations increases, which causes divergence of the existing approximations (Section 6.2).

38th Conference on Neural Information Processing Systems (NeurIPS 2024).

Our second major contribution is in theory. More specifically, we prove that our posterior approximation is asymptotically consistent (Theorem 3). The key idea in the proof is that the conditional posteriors in Theorem 2 concentrate at a scaled unknown model parameter as the number of observations increases. While this claim is asymptotic, it is an expected property of a posterior distribution. Many prior works, such as Chung et al. [12], do not poses this property.

Our last contribution is empirical evaluation on contextual bandit problems. We focus on bandits because the ability to represent all levels of uncertainty well is critical for exploration. Our experiments (Section 6.2) show that a score-based method fails to do so. Note that our posterior approximations are general and not restricted to bandits.

2 Setting

We start with introducing our notation. Random variables are capitalized, except for Greek letters like θ . We denote the marginal and conditional probabilities under probability measure p by p(X = x) and $p(X = x \mid Y = y)$, respectively. When the random variables are clear from context, we write p(x) and $p(x \mid y)$. We denote by $X_{n:m}$ and $x_{n:m}$ a collection of random variables and their values, respectively. For a positive integer n, we define $[n] = \{1, \ldots, n\}$. The indicator function is $\mathbb{1}\{\cdot\}$. The *i*-th entry of vector v is v_i . If the vector is already indexed, such as v_j , we write $v_{j,i}$. We denote the maximum and minimum eigenvalues of matrix $M \in \mathbb{R}^{d \times d}$ by $\lambda_1(M)$ and $\lambda_d(M)$, respectively.

The posterior sampling problem can be formalized as follows. Let $\theta_* \in \Theta$ be an unknown *model* parameter and $\Theta \subseteq \mathbb{R}^d$ be the space of model parameters. Let $h = \{(\phi_\ell, y_\ell)\}_{\ell \in [N]}$ be the history of N noisy observations of θ_* , where $\phi_\ell \in \mathbb{R}^d$ is the feature vector for $y_\ell \in \mathbb{R}$. We assume that

$$y_{\ell} = g(\phi_{\ell}^{\top} \theta_*) + \varepsilon_{\ell} , \qquad (1)$$

where $g : \mathbb{R} \to \mathbb{R}$ is the *mean function* and ε_{ℓ} is independent zero-mean σ^2 -sub-Gaussian noise for $\sigma > 0$. Let $p(h \mid \theta_*)$ be the *likelihood* of observations in history h under model parameter θ_* and $p(\theta_*)$ be its *prior probability*. By Bayes' rule, the posterior distribution of θ_* given h is

$$p(\theta_* \mid h) \propto p(h \mid \theta_*) \, p(\theta_*). \tag{2}$$

We want to sample from $p(\cdot | h)$ efficiently when the prior distribution is represented by a diffusion model. As a stepping stone, we review existing posterior formulas for multivariate Gaussian priors. This motivates our solution for diffusion model priors.

2.1 Linear Model

The posterior of θ_* in linear models has the following form. Let $p(\theta_*) = \mathcal{N}(\theta_*; \theta_0, \Sigma_0)$ be the prior distribution, where $\theta_0 \in \mathbb{R}^d$ and $\Sigma_0 \in \mathbb{R}^{d \times d}$ are the prior mean and covariance, respectively.

Assumption 1. Let g in (1) be an identity and $\varepsilon_{\ell} \sim \mathcal{N}(0, \sigma^2)$. Then the likelihood of h under model parameter θ_* is $p(h \mid \theta_*) \propto \exp[-\sigma^{-2} \sum_{\ell=1}^N (y_{\ell} - \phi_{\ell}^\top \theta_*)^2]$.

Under these assumptions, $p(\theta_* \mid h) \propto \mathcal{N}(\theta_*; \hat{\theta}, \hat{\Sigma})$ [10], where

$$\hat{\theta} = \hat{\Sigma} (\Sigma_0^{-1} \theta_0 + \bar{\Sigma}^{-1} \bar{\theta}), \quad \hat{\Sigma} = (\Sigma_0^{-1} + \bar{\Sigma}^{-1})^{-1}, \quad (3)$$

 $\bar{\theta} = \sigma^{-2} \bar{\Sigma} \sum_{\ell=1}^{N} \phi_{\ell} y_{\ell}$, and $\bar{\Sigma}^{-1} = \sigma^{-2} \sum_{\ell=1}^{N} \phi_{\ell} \phi_{\ell}^{\top}$. Therefore, the posterior of θ_* is a product of two multivariate Gaussians, representing the prior knowledge about θ_* , given by $\mathcal{N}(\theta_0, \Sigma_0)$; and empirical evidence, given by $\mathcal{N}(\bar{\theta}, \bar{\Sigma})$.

2.2 Generalized Linear Model

Generalized linear models (GLMs) [36] extend linear models (Section 2.1) to non-linear monotone mean functions g in (1). For instance, in logistic regression, $g(u) = 1/(1 + \exp[-u])$ is a sigmoid. The likelihood of observations in GLMs has the following form [25].

Assumption 2. Let $h = \{(\phi_{\ell}, y_{\ell})\}_{\ell \in [N]}$ be a history of N observations under mean function g and the corresponding noise. Then $\log p(h | \theta_*) \propto \sum_{\ell=1}^N y_{\ell} \phi_{\ell}^\top \theta_* - b(\phi_{\ell}^\top \theta_*) + c(y_{\ell})$, where c is a real function, and b is a function whose derivative is the mean function, $\dot{b} = g$.

Algorithm 1 IRLS: Iteratively reweighted least squares.

1: Input: Prior parameters θ_0 and Σ_0 , history of observations $h = \{(\phi_\ell, y_\ell)\}_{\ell \in [N]}$

- 2: Initialize $\hat{\theta} \in \mathbb{R}^d$
- 3: repeat
- 4: for stage $\ell = 1, ..., N$ do $z_{\ell} \leftarrow \phi_{\ell}^{\top} \hat{\theta} + (y_{\ell} g(\phi_{\ell}^{\top} \hat{\theta})) / \dot{g}(\phi_{\ell}^{\top} \hat{\theta})$

5:
$$\hat{\Sigma} \leftarrow \left(\Sigma_0^{-1} + \sum_{\ell=1}^N \dot{g}(\phi_\ell^\top \hat{\theta}) \phi_\ell \phi_\ell^\top\right)^{-1}, \ \hat{\theta} \leftarrow \hat{\Sigma} \left(\Sigma_0^{-1} \theta_0 + \sum_{\ell=1}^N \dot{g}(\phi_\ell^\top \hat{\theta}) \phi_\ell z_\ell\right)$$

- 6: **until** $\hat{\theta}$ converges
- 7: **Output:** Posterior mean $\hat{\theta}$ and covariance $\hat{\Sigma}$

The posterior distribution of θ_* in GLMs does not have a closed form in general [10]. Therefore, it is often approximated by the *Laplace approximation*. Let the prior distribution of the model parameter be $p(\theta_*) = \mathcal{N}(\theta_*; \theta_0, \Sigma_0)$, as in Section 2.1. Then the Laplace approximation is $\mathcal{N}(\hat{\theta}, \hat{\Sigma})$, where $\hat{\theta}$ is the *maximum a posteriori* (*MAP*) estimate of θ_* and $\hat{\Sigma}$ is the corresponding covariance.

The MAP estimate $\hat{\theta}$ can be obtained by *iteratively reweighted least squares (IRLS)* [51], which we present in Algorithm 1. IRLS is an iterative method where the MAP estimate $\hat{\theta}$ is updated (line 5) until convergence. This is guaranteed under mild conditions due to the convexity of the problem. In the updates, \dot{g} is the derivative of the mean function and the pseudo-observation z_{ℓ} (line 4) plays the role of the observation y_{ℓ} in the empirical mean $\bar{\theta}$. The IRLS solution has a similar structure to (3). Specifically, $\mathcal{N}(\hat{\theta}, \hat{\Sigma})$ is a product of two multivariate Gaussians, representing the prior knowledge about θ_* and empirical evidence.

2.3 Towards Diffusion Model Priors

The assumption that $p(\theta_*) = \mathcal{N}(\theta_*; \theta_0, \Sigma_0)$ is limiting, for instance because it precludes multimodal priors. We relax it by representing $p(\theta_*)$ by a diffusion model, which we call a *diffusion model prior*. We propose an efficient posterior sampling approximation for this prior where the prior and empirical evidence are mixed similarly to (3) and IRLS (Section 4). Before we do this, we review diffusion models in Section 3.

3 Diffusion Models

A diffusion model [45, 18] is a generative model trained by diffusing samples from an unknown distribution. While multiple types of diffusion models exist [48], we adopt the probabilistic formulation and presentation of Ho et al. [18]. A *diffusion model* is a graphical model with T stages indexed by $t \in [T]$. Each stage t is associated with a *latent variable* $S_t \in \mathbb{R}^d$. A *sample* from the model is represented by an *observed variable* $S_0 \in \mathbb{R}^d$. We visualize the diffusion model in Figure 1. In the *forward process*, the sample s_0 is diffused through a sequence of variables S_1, \ldots, S_T . This process is used to learn the *reverse process*, where the sample s_0 is generated through a sequence of variables S_T, \ldots, S_0 . To sample s_0 from the posterior (Section 4), we add a random variable H, which represents partial information about s_0 . We introduce forward and reverse diffusion processes next. Learning of the reverse process is described in Appendix B. While this is a critical component of diffusion models, it is not necessary to introduce our posterior approximations.

Forward process. The forward process diffuses an observed sample s_0 through a chain of latent variables S_1, \ldots, S_T (Figure 1). We denote the probability measure under this process by q and define its joint probability distribution as

$$q(s_{1:T} \mid s_0) = \prod_{t=1}^{T} q(s_t \mid s_{t-1}), \quad \forall t \in [T] : q(s_t \mid s_{t-1}) = \mathcal{N}(s_t; \sqrt{\alpha_t} s_{t-1}, \beta_t I_d), \quad (4)$$

where $q(s_t | s_{t-1})$ is the conditional density of mapping a less diffused s_{t-1} to a more diffused s_t . The diffusion rate is set by parameters $\alpha_t \in (0, 1)$ and $\beta_t = 1 - \alpha_t$. We also define $\bar{\alpha}_t = \prod_{\ell=1}^t \alpha_\ell$. The forward process is sampled as follows. First, a clean sample s_0 is chosen. Then $S_t \sim q(\cdot | s_{t-1})$ are sampled, starting from t = 1 to t = T.

Forward process (probability measure q) Reverse process (probability measure p)

$$S_T \leftarrow S_{T-1} \leftarrow \cdots \leftarrow S_1 \leftarrow S_0 \rightarrow H$$
 $S_T \rightarrow S_{T-1} \rightarrow \cdots \rightarrow S_1 \rightarrow S_0 \rightarrow H$

Figure 1: Graphical models of the forward and reverse processes in the diffusion model. The variable H represents partial information about S_0 .

Reverse process. The reverse process maps a diffused sample S_T to the observed sample S_0 through a chain of variables S_T, \ldots, S_0 (Figure 1). We denote the probability measure under this process by p and define its joint probability distribution as

$$p(s_{0:T}) = p(s_T) \prod_{t=1}^{T} p(s_{t-1} \mid s_t),$$

$$p(s_T) = \mathcal{N}(s_T; \mathbf{0}_d, I_d), \quad \forall t \in [T] : p(s_{t-1} \mid s_t) = \mathcal{N}(s_{t-1}; \mu_t(s_t), \Sigma_t),$$
(5)

where $p(s_{t-1} | s_t)$ represents the conditional density of mapping a more diffused sample s_t to a less diffused sample s_{t-1} . The function μ_t predicts the mean of $S_{t-1} | s_t$ and is learned from the data (Appendix B). As in Ho et al. [18], we keep the covariance fixed at $\Sigma_t = \tilde{\beta}_t I_d$, where $\tilde{\beta}_t$ is given in (13) in Appendix B. This is also called *stable diffusion*. We make this assumption only to simplify exposition. All our derivations in Section 4 hold when Σ_t is learned, for instance as in Bao et al. [8].

The process is called reverse because it is learned by reversing the forward process. The reverse process is sampled as follows. First, a diffused sample $S_T \sim p$ is chosen. After that, $S_{t-1} \sim p(\cdot | s_t)$ are sampled, starting from t = T to t = 1.

4 Posterior Sampling

This section is organized as follows. We derive a general posterior distribution for a chain of random variables conditioned on observations in Section 4.1. After that, in Sections 4.2 and 4.4, we specialize it to the observation models in Section 2.

4.1 Chain Model Posterior

Let $h = \{(\phi_{\ell}, y_{\ell})\}_{\ell \in [N]}$ denote a *history* of N observations (Section 2) and H be the corresponding random variable. In this section, we assume that h is fixed. The Markovian structure of the reverse process in Figure 1 implies that the joint probability distribution conditioned on h factors as

$$p(s_{0:T} \mid h) = p(s_T \mid h) \prod_{t=1}^{T} p(s_{t-1} \mid s_t, h)$$

Therefore, $p(s_{0:T} \mid h)$ can be sampled from efficiently by first sampling from $p(s_T \mid h)$ and then from T conditional distributions $p(s_{t-1} \mid s_t, h)$. We derive these next.

Lemma 1. Let p be a probability measure over the reverse process (Figure 1). Then

$$p(s_{T} \mid h) \propto \int_{s_{0}} p(h \mid s_{0}) p(s_{0} \mid s_{T}) ds_{0} p(s_{T}),$$

$$\forall t \in [T] \setminus \{1\} : p(s_{t-1} \mid s_{t}, h) \propto \int_{s_{0}} p(h \mid s_{0}) p(s_{0} \mid s_{t-1}) ds_{0} p(s_{t-1} \mid s_{t}),$$

$$p(s_{0} \mid s_{1}, h) \propto p(h \mid s_{0}) p(s_{0} \mid s_{1}).$$

Proof. The claim is proved in Appendix A.1.

4.2 Linear Model Posterior

Now we specialize Lemma 1 to the diffusion model prior (Section 3) and linear models (Section 2.1). The prior distribution is the reverse process in (5),

$$p(s_T) = \mathcal{N}(s_T; \mathbf{0}_d, I_d), \quad p(s_{t-1} \mid s_t) = \mathcal{N}(s_{t-1}; \mu_t(s_t), \Sigma_t).$$

The term $p(h | s_0)$ is the likelihood of observations in Assumption 1. To fully instantiate Lemma 1, we make additional assumptions on the integrals in it.

Algorithm 2 LaplaceDPS: Laplace posterior sampling with a diffusion model prior.

1: Input: Diffusion model parameters $(\mu_t, \Sigma_t)_{t \in [T]}$, history of observations h

- 2: Initial sample $S_T \sim \mathcal{N}(\hat{\mu}_{T+1}(h), \hat{\Sigma}_{T+1}(h))$
- 3: for stage $t = T, \ldots, 1$ do $S_{t-1} \sim \mathcal{N}(\hat{\mu}_t(S_t, h), \hat{\Sigma}_t(h))$
- 4: **Output:** Posterior sample S_0

Theorem 2. Let p be a probability measure over the reverse process (Figure 1). Let $\bar{\theta}$ and $\bar{\Sigma}^{-1}$ be defined as in (3). Suppose that we approximate

$$\int_{s_0} p(h \mid s_0) \, p(s_0 \mid s_t) \, \mathrm{d}s_0 \approx p(h \mid s_t / \sqrt{\bar{\alpha}_t}) \tag{6}$$

for all $t \in [T]$. Then $p(s_T \mid h) \approx \mathcal{N}(s_T; \hat{\mu}_{T+1}(h), \hat{\Sigma}_{T+1}(h))$, where

$$\hat{\mu}_{T+1}(h) = \hat{\Sigma}_{T+1}(h) (I_d \mathbf{0}_d + \bar{\Sigma}^{-1} \bar{\theta} / \sqrt{\bar{\alpha}_T}), \quad \hat{\Sigma}_{T+1}(h) = (I_d + \bar{\Sigma}^{-1} / \bar{\alpha}_T)^{-1}.$$
(7)

For $t \in [T]$, we have $p(s_{t-1} | s_t, h) \approx \mathcal{N}(s_{t-1}; \hat{\mu}_t(s_t, h), \hat{\Sigma}_t(h))$, where

$$\hat{\mu}_t(s_t, h) = \hat{\Sigma}_t(h) (\Sigma_t^{-1} \mu_t(s_t) + \bar{\Sigma}^{-1} \bar{\theta} / \sqrt{\bar{\alpha}_{t-1}}), \quad \hat{\Sigma}_t(h) = (\Sigma_t^{-1} + \bar{\Sigma}^{-1} / \bar{\alpha}_{t-1})^{-1}.$$
(8)

Proof. The proof is in Appendix A.2 and comprises four steps. First, we fix t and apply approximation (6). Second, we rewrite the likelihood as in (3). Third, we reparameterize the likelihood, from a function of $s_t/\sqrt{\overline{\alpha}_t}$ to a function of s_t . Finally, we combine the likelihood with the Gaussian prior using Lemma 6 in Appendix A.5.

The algorithm that samples from the posterior distribution in Theorem 2 is presented in Algorithm 2. We call it *Laplace diffusion posterior sampling* (LaplaceDPS) because its generalization to GLMs utilizes the Laplace approximation. LaplaceDPS works as follows. First, S_T is sampled conditioned on evidence h (line 2) from the distribution in (7). This distribution is a product of two Gaussians, one for the prior $\mathcal{N}(\mathbf{0}_d, I_d)$ and one for the diffused evidence up to stage T, $\mathcal{N}(\sqrt{\bar{\alpha}_T\bar{\theta}}, \bar{\alpha}_T\bar{\Sigma})$. All other variables, S_{t-1} for $t \in [T]$, are sampled conditioned on s_t and evidence h (line 3) from the distribution is a gain a product of two Gaussians, one for the conditional prior $\mathcal{N}(\mu_t(s_t), \Sigma_t)$ and one for the diffused evidence up to stage t - 1, $\mathcal{N}(\sqrt{\bar{\alpha}_{t-1}\bar{\theta}}, \bar{\alpha}_{t-1}\bar{\Sigma})$. The final output S_0 is a sample from the diffusion prior.

When compared to Section 2, the prior and empirical evidence are mixed conditionally in a T-stage chain. Thus the computational cost of LaplaceDPS is T times higher than that of posterior sampling with a Gaussian prior (Section 2). We validate this empirically in Section 6.2.

4.3 Key Approximation in Theorem 2

Now we motivate our approximation in (6). Using the forward process, $s_t = \sqrt{\bar{\alpha}_t} s_0 + \sqrt{1 - \bar{\alpha}_t} \tilde{\varepsilon}_t$ for any s_0 , where $\tilde{\varepsilon}_t \sim \mathcal{N}(\mathbf{0}_d, I_d)$ is a standard Gaussian noise. This identity can be rearranged as $s_0 = (s_t - \sqrt{1 - \bar{\alpha}_t} \tilde{\varepsilon}_t) / \sqrt{\bar{\alpha}_t}$. So s_0 can be viewed as a random variable with mean $s_t / \sqrt{\bar{\alpha}_t}$, with which we replace it in (6). This approximation is a simplification of Chung et al. [12] where the score component is neglected.

Our approximation has several notable properties. First, $\sqrt{(1 - \bar{\alpha}_t)/\bar{\alpha}_t} \to 0$ as $t \to 1$. Therefore, it becomes more precise in later stages of the reverse process. Second, in the absence of evidence h, the approximation vanishes, and all posterior distributions in Theorem 2 reduce to the priors in (5). Finally, as the number of observations increases, sampling from the posterior in Theorem 2 is asymptotically consistent.

Theorem 3. Fix $\theta_* \in \mathbb{R}^d$. Let $\tilde{\theta} \leftarrow \text{LaplaceDPS}((\mu_t, \Sigma_t)_{t \in [T]}, h)$, where $h = \{(\phi_\ell, y_\ell)\}_{\ell \in [N]}$ is a history of N observations. Suppose that $\lambda_d(\bar{\Sigma}^{-1}) \to \infty$ as $N \to \infty$, where $\bar{\Sigma}$ is defined in (3). Then $\mathbb{P}\left(\lim_{N\to\infty} \|\tilde{\theta} - \theta_*\|_2 = 0\right) = 1$.

Proof. The proof is in Appendix A.3. The key idea is that the conditional posteriors in (7) and (8) concentrate at a scaled unknown model parameter θ_* as the number of observations increases, which we formalize as $\lambda_d(\bar{\Sigma}^{-1}) \to \infty$.

Algorithm 3 Contextual Thompson sampling.

1: for round $k = 1,, n$ do	
2:	Sample $\tilde{\theta}_k \sim p(\cdot \mid h_k)$, where $p(\cdot \mid h_k)$ is the posterior distribution in (2)
3:	Take action $a_k \leftarrow \arg \max_{a \in \mathcal{A}} r(x_k, a; \tilde{\theta}_k)$ and observe reward y_k

The bound in Theorem 3 can be interpreted as follows. The sampled parameter $\hat{\theta}$ approaches the true unknown parameter θ_* as the number of observations N increases. To guarantee that the posterior shrinks uniformly in all directions, we assume that the number of observations in all directions grows linearly with N. This is akin to assuming that $\lambda_d(\bar{\Sigma}^{-1}) = \Omega(N)$. This lower bound can be attained in linear models by choosing feature vectors according to the D-optimal design [38]. Since our proof is asymptotic, we can neglect some finite-time errors and this simplifies the argument.

4.4 GLM Posterior

The Laplace approximation in GLMs (Section 2.2) naturally generalizes the exact posterior distribution in linear models (Section 2.1). We generalize Theorem 2 to GLMs along the same lines.

Theorem 4. Let p be a probability measure over the reverse process (Figure 1). Suppose that we apply approximation (6) for all $t \in [T]$. Then the distribution of $S_T \mid h$ is

$$p(s_T \mid h) \approx \mathcal{N}(s_T; \hat{\mu}_{T+1}(h), \hat{\Sigma}_{T+1}(h)), \quad \hat{\mu}_{T+1}(h) = \sqrt{\bar{\alpha}_T} \dot{\theta}_{T+1}, \quad \hat{\Sigma}_{T+1}(h) = \bar{\alpha}_T \dot{\Sigma}_{T+1},$$

where $\dot{\theta}_{T+1}$, $\dot{\Sigma}_{T+1} \leftarrow \text{IRLS}(\mathbf{0}_d, I_d/\bar{\alpha}_T, h)$. For $t \in [T]$, the distribution of $S_{t-1} \mid s_t, h$ is

$$p(s_{t-1} \mid s_t, h) \approx \mathcal{N}(s_{t-1}; \hat{\mu}_t(s_t, h), \Sigma_t(h)), \quad \hat{\mu}_t(s_t, h) = \sqrt{\bar{\alpha}_{t-1}} \theta_t, \quad \bar{\Sigma}_t(h) = \bar{\alpha}_{t-1} \Sigma_t$$

where $\dot{\theta}_t, \dot{\Sigma}_t \leftarrow \text{IRLS}(\mu_t(s_t)/\sqrt{\bar{\alpha}_{t-1}}, \Sigma_t/\bar{\alpha}_{t-1}, h).$

Proof. The proof is in Appendix A.4 and comprises four steps. First, we fix t and apply approximation (6). Second, we reparameterize the prior, from a function of s_t to a function of $s_t/\sqrt{\bar{\alpha}_t}$. Third, we combine the likelihood with the prior using the Laplace approximation. Finally, we reparameterize the posterior, from a function of $s_t/\sqrt{\bar{\alpha}_t}$ to a function of s_t .

Similarly to Theorem 2, the distributions in Theorem 4 mix evidence with the diffusion model prior. However, this is done implicitly in IRLS. The posterior can be sampled from using LaplaceDPS, where the mean and covariances would be taken from Theorem 4. Note that Theorem 2 is a special case of Theorem 4 where the mean function g is an identity.

5 Application to Contextual Bandits

Now we apply our posterior sampling approximations (Section 4) to contextual bandits. A *contextual* bandit [28, 31] is a classic model for sequential decision making under uncertainty where the agent takes actions conditioned on context. We denote the *action set* by \mathcal{A} and the *context set* by \mathcal{X} . The mean reward of action $a \in \mathcal{A}$ in context $x \in \mathcal{X}$ is $r(x, a; \theta_*)$, where $r : \mathcal{X} \times \mathcal{A} \times \Theta \to \mathbb{R}$ is some reward function and $\theta_* \in \Theta$ is an unknown model parameter (Section 2). The agent interacts with the bandit for n rounds indexed by $k \in [n]$. In round k, the agent observes a *context* $x_k \in \mathcal{X}$, takes an action $a_k \in \mathcal{A}$, and observes a stochastic reward $y_k = r(x_k, a_k; \theta_*) + \varepsilon_k$, where ε_k is independent zero-mean σ^2 -sub-Gaussian noise for $\sigma > 0$. The goal of the agent is to maximize its cumulative reward in n rounds, or equivalently to minimize its cumulative regret. We define the n-round regret as $R(n) = \sum_{k=1}^{n} \mathbb{E} [r(x_k, a_{k,*}; \theta_*) - r(x_k, a_k; \theta_*)]$, where $a_{k,*}$ is the optimal action in round k.

Arguably the most popular approach to solving contextual bandit problems is Thompson sampling [49, 11, 3]. The key idea in TS is to use the posterior distribution of θ_* to explore. This is done as follows. In round k, the model parameter is drawn from the posterior, $\tilde{\theta}_k \sim p(\cdot \mid h_k)$ in (2), where h_k is the *history* of all interactions up to round k. After that, the agent takes the action with the highest mean reward under $\tilde{\theta}_k$. The pseudo-code of this algorithm is given in Algorithm 3.

A *linear bandit* [13, 1] is a contextual bandit with a linear reward function $r(x, a; \theta_*) = \phi(x, a)^\top \theta_*$, where $\phi : \mathcal{X} \times \mathcal{A} \to \mathbb{R}^d$ is a *feature extractor*. The feature extractor can be non-linear in x and a.

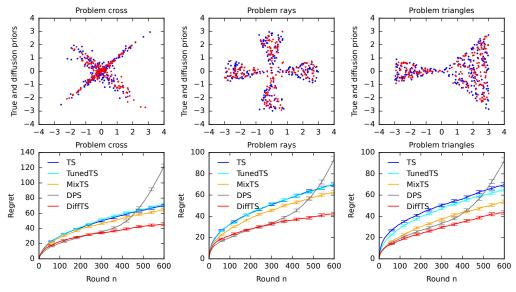


Figure 2: Evaluation of DiffTS on three synthetic problems. The first row shows samples from the true (blue) and diffusion model (red) priors. The second row shows the regret of DiffTS and the baselines as a function of round n.

Therefore, linear bandits can be applied to non-linear functions in x and a. The feature extractor can be hand-designed or learned [39]. To simplify notation, we let $\phi_{\ell} = \phi(x_{\ell}, a_{\ell})$ be the feature vector of the action in round k. So the *history* of interactions up to round k is $h_k = \{(\phi_{\ell}, y_{\ell})\}_{\ell \in [k-1]}$. When the prior distribution is a Gaussian, $p(\theta_*) = \mathcal{N}(\theta_*; \theta_0, \Sigma_0)$, the posterior in round k is a Gaussian in (3) for $h = h_k$. When the prior is a diffusion model, we propose sampling from

$$\theta_k \leftarrow \texttt{LaplaceDPS}((\mu_t, \Sigma_t)_{t \in [T]}, h_k),$$
(9)

where $\hat{\mu}_t$ and $\hat{\Sigma}_t$ in LaplaceDPS are set according to Theorem 2. We refer to the resulting algorithm as DiffTS.

A generalized linear bandit [16, 23, 32, 25] is an extension of linear bandits to generalized linear models (Section 2.2). When $p(\theta_*) = \mathcal{N}(\theta_*; \theta_0, \Sigma_0)$, the Laplace approximation to the posterior is a Gaussian (Section 2.2). When the prior distribution is a diffusion model, we propose sampling from (9), where $\hat{\mu}_t$ and $\hat{\Sigma}_t$ in LaplaceDPS are set according to Theorem 4.

6 Experiments

We conduct three experiments: synthetic problems in 2 dimensions (Section 6.2 and Appendix C.1), a recommender system (Section 6.3), and a classification problem (Appendix C.2). In addition, we conduct an ablation study in Appendix C.3, where we vary the number of training samples for the diffusion prior and the number of diffusion stages T.

6.1 Experimental Setup

We have four baselines. Three baselines are variants of contextual Thompson sampling [11, 3]: with an uninformative Gaussian prior (TS), a learned Gaussian prior (TunedTS), and a learned Gaussian mixture prior (MixTS) [21]. The last baseline is diffusion posterior sampling (DPS) of Chung et al. [12]. We implement all TS baselines as described in Section 5. The uninformative prior is $\mathcal{N}(\mathbf{0}_d, I_d)$. MixTS is used only in linear bandit experiments because the logistic regression variant does not exist. The TS baselines are chosen to cover various levels of prior information. Our implementation of DPS is described in Appendix D. We also experimented with frequentist baselines, such as LinUCB [1] and the ε -greedy policy. They performed worse than TS and thus we do not report them here.

Each experiment is set up as follows. First, the prior distribution of θ_* is specified: it can be synthetic or estimated from real-world data. Second, we learn this distribution from 10 000 samples from it. In

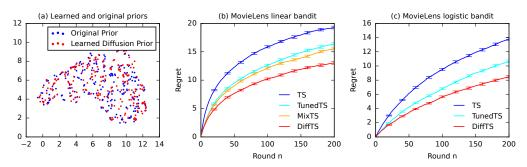


Figure 3: Evaluation of DiffTS on the MovieLens dataset.

DiffTS and DPS, we follow Appendix B. The number of stages is T = 100 and the diffusion factor is $\alpha_t = 0.97$. Since $0.97^{100} \approx 0.05$, most of the information in the training samples is diffused. The regressor in Appendix B is a 2-layer neural network with ReLU activations. In TunedTS, we fit the mean and covariance using maximum likelihood estimation. In MixTS, we fit the Gaussian mixture using SCIKIT-LEARN. All algorithms are evaluated on θ_* sampled from the true prior.

6.2 Synthetic Experiment

The first experiment is on three synthetic problems. Each problem is a linear bandit (Section 5) with K = 100 actions in d = 2 dimensions. The reward noise is $\sigma = 2$. The feature vectors of actions are sampled uniformly at random from a unit ball. The prior distributions of θ_* are shown in Figure 2. The first is a mixture of two Gaussians and the last can be approximated well by a mixture of two Gaussians. MixTS is implemented with two mixture components, which can exactly represent the first prior and approximate the last one well.

Our results are reported in Figure 2. We observe two main trends. First, samples from the diffusion prior closely resemble those from the true prior. In such cases, DiffTS is expected to perform well and even outperforms MixTS, because it has a better representation of the prior. We observe this in all problems. Second, DPS diverges as the number of rounds increases. This is because DPS relies on the score of the likelihood of observations (Section 7), which tends to infinity as the number of observations increases. This happens despite tuning (Appendix D). We report results on additional synthetic problems in Appendix C.1.

DiffTS should be T times more computationally costly than TS with a Gaussian prior (Section 4.2). We observe this empirically. As an example, the average cost of 100 runs of DiffTS on any problem in Figure 2 is 12 seconds. The average cost of TS is 0.1 seconds. The computation and accuracy can be traded off, and we investigate this in Appendix C.3. In Problem "cross", we vary the number of diffusion stages from T = 1 to T = 300. We observe that the computational cost is linear in T and the regret drops quickly from around 85 at T = 1 to 50 at T = 25.

6.3 MovieLens Experiment

In the second experiment, we learn to recommend an item to randomly arriving users. The problem is simulated using the MovieLens 1M dataset [27], with 1 million ratings for 3 706 movies from 6 040 users. As a first step, we subtract the mean rating from all ratings and complete the sparse rating matrix M by alternating least squares [14] with rank d = 5. The learned factorization is $M = UV^{\top}$. The *i*-th row of U, denoted by U_i , represents user *i*. The *j*-th row of V, denoted by V_j , represents movie *j*. We use the item embeddings V_j as unknown model parameters and the user embeddings U_i as features of the actions.

We experiment with both linear and logistic bandits. In both, an item is initially chosen randomly from V_j and K = 10 random actions are chosen from U_i in each round. In the linear bandit, the mean reward for recommending item j to user i is $U_i^{\top}V_j$. The reward noise is $\sigma = 0.75$ and estimated from data. In the logistic bandit, the mean reward is $g(U_i^{\top}V_j)$ where g is a sigmoid.

Our MovieLens results are shown in Figure 3. We observe the same trends as in Section 6.2. First, samples from the diffusion prior closely resemble those from the true prior (Figure 3a). Since the

problem is higher dimensional, we visualize the overlap using a UMAP projection [44]. Second, DiffTS has a significantly lower regret than all baselines, in both linear (Figure 3b) and logistic (Figure 3c) bandits. Finally, MixTS barely outperforms TunedTS. We observe this trend consistently in higher dimensions, which motivated our work on online learning with more complex priors.

7 Related Work

There are two lines of related works: bandits with diffusion models and posterior sampling in diffusion models. We start with the former. Hsieh et al. [22] proposed Thompson sampling with a diffusion model prior for K-armed bandits. We consider a more general setting of contextual bandits and also develop new posterior sampling approximations for it. Aouali [4] proposed and analyzed contextual bandits with a linear diffusion model prior: $\mu_t(s_t)$ in (5) is linear in s_t and $q(s_0)$ is a Gaussian. Due to this assumption, the resulting model is just a linear Gaussian model and not a general diffusion model, as in our work.

The closest related work on posterior sampling in diffusion models is DPS of Chung et al. [12]. The key idea in DPS is to sample from a diffusion model posterior by adding the score of the likelihood of observations to it. In our notation, this is $\nabla \log p(h \mid \theta)$, where $p(h \mid \theta)$ is defined in Assumptions 1 and 2. Note that $\nabla \log p(h \mid \theta)$ grows linearly in N. Therefore, DPS becomes unstable as $N \to \infty$. See our empirical results in Section 6.2 and the implementation of DPS in Appendix D, which was tuned to improve its stability. Other methods for posterior sampling in diffusion models have been proposed recently: a sequential Monte Carlo approximation for the conditional reverse process [52], a variant of DPS with an uninformative prior [37], a pseudo-inverse approximation to the likelihood of evidence [47], and posterior sampling in latent diffusion models [40]. All of these methods rely on the score of the likelihood $\nabla \log p(h \mid \theta)$ and thus become unstable as the number of observations N increases. Our posterior approximations do not have this issue because they are based on the product of prior and evidence distributions (Theorems 2 and 4), and thus gradient-free. They work well across different levels of uncertainty (Section 6) and do not require tuning.

We also wanted to note that posterior sampling is a special from of guiding generation in diffusion models. Other approaches include conditional pre-training [15], a constraint in the reverse process [17], refining the null-space content [50], solving an optimization problem that pushes the reverse process towards evidence [46], and aligning the reverse process with the prompt [7].

8 Conclusions

We propose posterior sampling approximations for diffusion models priors. These approximations are contextual, and can be implemented efficiently in linear models and GLMs. We analyze them and evaluate them empirically on contextual bandit problems.

Our work focuses on developing novel posterior approximations rather than a regret analysis. This is because the existing approximations are unstable and may diverge in the online setting (Sections 6.2 and 7). A proper regret bound for DiffTS would require analyzing two errors. The first error arises because the reverse process reverses the forward process only approximately (Appendix B). The second error arises because our posteriors are only approximate (Section 4.3). That being said, prior works already provided general insights on the utility of complex priors. For instance, Russo and Van Roy [42] proved a $O(\sqrt{\Gamma H(A_*)n})$ regret bound for a linear bandit, where Γ is the maximum ratio of regret to information gain and $H(A_*)$ is the entropy of the distribution of the optimal action under the prior. In short, the bound says that a lower entropy $H(A_*)$, which reflects how concentrated the prior is, yields a lower regret.

Finally, we believe that our ideas can be extended beyond GLMs. The key idea in Section 4.4 is to use the Laplace approximation of the likelihood. This approximation can be computed exactly in GLMs. More generally though, it is a good approximation whenever the likelihood can be approximated well by a single Gaussian distribution. By the central limit theorem, under appropriate conditions, this is expected for any observation model when the number of observations is large.

References

- Yasin Abbasi-Yadkori, David Pal, and Csaba Szepesvari. Improved algorithms for linear stochastic bandits. In Advances in Neural Information Processing Systems 24, pages 2312–2320, 2011.
- [2] Marc Abeille and Alessandro Lazaric. Linear Thompson sampling revisited. In *Proceedings of* the 20th International Conference on Artificial Intelligence and Statistics, 2017.
- [3] Shipra Agrawal and Navin Goyal. Thompson sampling for contextual bandits with linear payoffs. In *Proceedings of the 30th International Conference on Machine Learning*, pages 127–135, 2013.
- [4] Imad Aouali. Linear diffusion models meet contextual bandits with large action spaces. In *NeurIPS 2023 Workshop on Foundation Models for Decision Making Workshop*, 2023.
- [5] Imad Aouali, Branislav Kveton, and Sumeet Katariya. Mixed-effect Thompson sampling. In Proceedings of the 26th International Conference on Artificial Intelligence and Statistics, 2023.
- [6] Peter Auer, Nicolo Cesa-Bianchi, and Paul Fischer. Finite-time analysis of the multiarmed bandit problem. *Machine Learning*, 47:235–256, 2002.
- [7] Arpit Bansal, Hong-Min Chu, Avi Schwarzschild, Soumyadip Sengupta, Micah Goldblum, Jonas Geiping, and Tom Goldstein. Universal guidance for diffusion models. In *Proceedings of* the 12th International Conference on Learning Representations, 2024.
- [8] Fan Bao, Chongxuan Li, Jiacheng Sun, Jun Zhu, and Bo Zhang. Estimating the optimal covariance with imperfect mean in diffusion probabilistic models. In *Proceedings of the 39th International Conference on Machine Learning*, 2022.
- [9] Soumya Basu, Branislav Kveton, Manzil Zaheer, and Csaba Szepesvari. No regrets for learning the prior in bandits. In *Advances in Neural Information Processing Systems* 34, 2021.
- [10] Christopher Bishop. *Pattern Recognition and Machine Learning*. Springer, New York, NY, 2006.
- [11] Olivier Chapelle and Lihong Li. An empirical evaluation of Thompson sampling. In Advances in Neural Information Processing Systems 24, pages 2249–2257, 2011.
- [12] Hyungjin Chung, Jeongsol Kim, Michael Thompson Mccann, Marc Louis Klasky, and Jong Chul Ye. Diffusion posterior sampling for general noisy inverse problems. In *Proceedings of the 11th International Conference on Learning Representations*, 2023.
- [13] Varsha Dani, Thomas Hayes, and Sham Kakade. Stochastic linear optimization under bandit feedback. In *Proceedings of the 21st Annual Conference on Learning Theory*, pages 355–366, 2008.
- [14] Mark Davenport and Justin Romberg. An overview of low-rank matrix recovery from incomplete observations. *IEEE Journal of Selected Topics in Signal Processing*, 10(4):608–622, 2016.
- [15] Prafulla Dhariwal and Alexander Nichol. Diffusion models beat gans on image synthesis. In *Advances in Neural Information Processing Systems 34*, 2021.
- [16] Sarah Filippi, Olivier Cappe, Aurelien Garivier, and Csaba Szepesvari. Parametric bandits: The generalized linear case. In Advances in Neural Information Processing Systems 23, pages 586–594, 2010.
- [17] Alexandros Graikos, Nikolay Malkin, Nebojsa Jojic, and Dimitris Samaras. Diffusion models as plug-and-play priors. In Advances in Neural Information Processing Systems 35, 2022.
- [18] Jonathan Ho, Ajay Jain, and Pieter Abbeel. Denoising diffusion probabilistic models. In *Advances in Neural Information Processing Systems 33*, 2020.
- [19] Joey Hong, Branislav Kveton, Sumeet Katariya, Manzil Zaheer, and Mohammad Ghavamzadeh. Deep hierarchy in bandits. In *Proceedings of the 39th International Conference on Machine Learning*, 2022.
- [20] Joey Hong, Branislav Kveton, Manzil Zaheer, and Mohammad Ghavamzadeh. Hierarchical Bayesian bandits. In Proceedings of the 25th International Conference on Artificial Intelligence and Statistics, 2022.

- [21] Joey Hong, Branislav Kveton, Manzil Zaheer, Mohammad Ghavamzadeh, and Craig Boutilier. Thompson sampling with a mixture prior. In *Proceedings of the 25th International Conference* on Artificial Intelligence and Statistics, 2022.
- [22] Yu-Guan Hsieh, Shiva Kasiviswanathan, Branislav Kveton, and Patrick Blobaum. Thompson sampling with diffusion generative prior. In *Proceedings of the 40th International Conference* on Machine Learning, 2023.
- [23] Kwang-Sung Jun, Aniruddha Bhargava, Robert Nowak, and Rebecca Willett. Scalable generalized linear bandits: Online computation and hashing. In Advances in Neural Information Processing Systems 30, pages 98–108, 2017.
- [24] Jaya Kawale, Hung Bui, Branislav Kveton, Long Tran-Thanh, and Sanjay Chawla. Efficient Thompson sampling for online matrix-factorization recommendation. In Advances in Neural Information Processing Systems 28, pages 1297–1305, 2015.
- [25] Branislav Kveton, Manzil Zaheer, Csaba Szepesvari, Lihong Li, Mohammad Ghavamzadeh, and Craig Boutilier. Randomized exploration in generalized linear bandits. In *Proceedings of* the 23rd International Conference on Artificial Intelligence and Statistics, 2020.
- [26] Tze Leung Lai and Herbert Robbins. Asymptotically efficient adaptive allocation rules. Advances in Applied Mathematics, 6(1):4–22, 1985.
- [27] Shyong Lam and Jon Herlocker. MovieLens Dataset. http://grouplens.org/datasets/movielens/, 2016.
- [28] John Langford and Tong Zhang. The epoch-greedy algorithm for contextual multi-armed bandits. In Advances in Neural Information Processing Systems 20, pages 817–824, 2008.
- [29] Tor Lattimore and Csaba Szepesvari. Bandit Algorithms. Cambridge University Press, 2019.
- [30] Yann LeCun, Corinna Cortes, and Christopher Burges. MNIST Handwritten Digit Database. http://yann.lecun.com/exdb/mnist, 2010.
- [31] Lihong Li, Wei Chu, John Langford, and Robert Schapire. A contextual-bandit approach to personalized news article recommendation. In *Proceedings of the 19th International Conference on World Wide Web*, 2010.
- [32] Lihong Li, Yu Lu, and Dengyong Zhou. Provably optimal algorithms for generalized linear contextual bandits. In *Proceedings of the 34th International Conference on Machine Learning*, pages 2071–2080, 2017.
- [33] Lisha Li, Kevin Jamieson, Giulia DeSalvo, Afshin Rostamizadeh, and Ameet Talwalkar. Hyperband: A novel bandit-based approach to hyperparameter optimization. *Journal of Machine Learning Research*, 18(185):1–52, 2018.
- [34] Shuai Li, Alexandros Karatzoglou, and Claudio Gentile. Collaborative filtering bandits. In *Proceedings of the 39th Annual International ACM SIGIR Conference*, 2016.
- [35] Xiuyuan Lu and Benjamin Van Roy. Information-theoretic confidence bounds for reinforcement learning. In Advances in Neural Information Processing Systems 32, 2019.
- [36] P. McCullagh and J. A. Nelder. *Generalized Linear Models*. Chapman & Hall, 1989.
- [37] Xiangming Meng and Yoshiyuki Kabashima. Diffusion model based posterior sampling for noisy linear inverse problems. *CoRR*, abs/2211.12343, 2023. URL https://arxiv.org/ abs/2211.12343.
- [38] Friedrich Pukelsheim. Optimal Design of Experiments. John Wiley & Sons, 1993.
- [39] Carlos Riquelme, George Tucker, and Jasper Snoek. Deep Bayesian bandits showdown: An empirical comparison of Bayesian deep networks for Thompson sampling. In *Proceedings of the 6th International Conference on Learning Representations*, 2018.
- [40] Litu Rout, Negin Raoof, Giannis Daras, Constantine Caramanis, Alex Dimakis, and Sanjay Shakkottai. Solving linear inverse problems provably via posterior sampling with latent diffusion models. In Advances in Neural Information Processing Systems 36, 2023.
- [41] Daniel Russo and Benjamin Van Roy. Learning to optimize via posterior sampling. *Mathematics of Operations Research*, 39(4):1221–1243, 2014.
- [42] Daniel Russo and Benjamin Van Roy. An information-theoretic analysis of Thompson sampling. *Journal of Machine Learning Research*, 17(68):1–30, 2016.

- [43] Daniel Russo, Benjamin Van Roy, Abbas Kazerouni, Ian Osband, and Zheng Wen. A tutorial on Thompson sampling. *Foundations and Trends in Machine Learning*, 11(1):1–96, 2018.
- [44] Tim Sainburg, Leland McInnes, and Timothy Gentner. Parametric UMAP embeddings for representation and semisupervised learning. *Neural Computation*, 33(11):2881–2907, 2021.
- [45] Jascha Sohl-Dickstein, Eric Weiss, Niru Maheswaranathan, and Surya Ganguli. Deep unsupervised learning using nonequilibrium thermodynamics. In *Proceedings of the 32nd International Conference on Machine Learning*, pages 2256–2265, 2015.
- [46] Bowen Song, Soo Min Kwon, Zecheng Zhang, Xinyu Hu, Qing Qu, and Liyue Shen. Solving inverse problems with latent diffusion models via hard data consistency. In *Proceedings of the* 12th International Conference on Learning Representations, 2024.
- [47] Jiaming Song, Arash Vahdat, Morteza Mardani, and Jan Kautz. Pseudoinverse-guided diffusion models for inverse problems. In *Proceedings of the 11th International Conference on Learning Representations*, 2023.
- [48] Yang Song, Jascha Sohl-Dickstein, Diederik Kingma, Abhishek Kumar, Stefano Ermon, and Ben Poole. Score-based generative modeling through stochastic differential equations. In Proceedings of the 9th International Conference on Learning Representations, 2021.
- [49] William R. Thompson. On the likelihood that one unknown probability exceeds another in view of the evidence of two samples. *Biometrika*, 25(3-4):285–294, 1933.
- [50] Yinhuai Wang, Jiwen Yu, and Jian Zhang. Zero-shot image restoration using denoising diffusion null-space model. In *Proceedings of the 11th International Conference on Learning Representations*, 2023.
- [51] R. Wolke and H. Schwetlick. Iteratively reweighted least squares: Algorithms, convergence analysis, and numerical comparisons. *SIAM Journal on Scientific and Statistical Computing*, 9 (5):907–921, 1988.
- [52] Luhuan Wu, Brian Trippe, Christian Naesseth, David Blei, and John Cunningham. Practical and asymptotically exact conditional sampling in diffusion models. In Advances in Neural Information Processing Systems 36, 2023.
- [53] Xiaoxue Zhao, Weinan Zhang, and Jun Wang. Interactive collaborative filtering. In Proceedings of the 22nd ACM International Conference on Information and Knowledge Management, pages 1411–1420, 2013.

A Proofs and Supplementary Lemmas

This section contains proofs of our main claims and supporting lemmas.

A.1 Proof of Lemma 1

All derivations are based on basic rules of probability and the chain structure in Figure 1, and are exact. From Figure 1, the joint probability distribution conditioned on H = h factors as

$$p(s_{0:T} \mid h) = p(s_T \mid h) \prod_{t=1}^{T} p(s_{t-1} \mid s_{t:T}, h) = p(s_T \mid h) \prod_{t=1}^{T} p(s_{t-1} \mid s_t, h).$$

We use that $p(s_{t-1} | s_{t:T}, h) = p(s_{t-1} | s_t, h)$ in the last equality. We consider two cases.

Derivation of $p(s_{t-1} | s_t, h)$. By Bayes' rule, we get

$$p(s_{t-1} \mid s_t, h) = \frac{p(h \mid s_{t-1}, s_t) \, p(s_{t-1} \mid s_t)}{p(h \mid s_t)} \propto p(h \mid s_{t-1}) \, p(s_{t-1} \mid s_t) \,.$$

In the last step, we use that $p(h | s_t)$ is a constant, since s_t and h are fixed, and that $p(h | s_{t-1}, s_t) = p(h | s_{t-1})$. Note that the last term $p(s_{t-1} | s_t)$ is the conditional prior distribution. Let t > 1. Then we rewrite the first term as

$$p(h \mid s_{t-1}) = \int_{s_0} p(h, s_0 \mid s_{t-1}) \, \mathrm{d}s_0$$

=
$$\int_{s_0} p(h \mid s_0, s_{t-1}) \, p(s_0 \mid s_{t-1}) \, \mathrm{d}s_0$$

=
$$\int_{s_0} p(h \mid s_0) \, p(s_0 \mid s_{t-1}) \, \mathrm{d}s_0 \, .$$

In the last equality, we use that our graphical model is a chain (Figure 1), and thus $p(h | s_0, s_{t-1}) = p(h | s_0)$. Finally, we chain all identities and get that

$$p(s_{t-1} \mid s_t, h) \propto \int_{s_0} p(h \mid s_0) \, p(s_0 \mid s_{t-1}) \, \mathrm{d}s_0 \, p(s_{t-1} \mid s_t) \,. \tag{10}$$

Derivation of $p(s_T \mid h)$. By Bayes' rule, we get

$$p(s_T \mid h) = \frac{p(h \mid s_T) \, p(s_T)}{p(h)} \propto p(h \mid s_T) \, p(s_T) \,.$$

In the last step, we use that p(h) is a constant, since h is fixed. The first term can be rewritten as

$$p(h \mid s_T) = \int_{s_0} p(h, s_0 \mid s_T) \, \mathrm{d}s_0$$

= $\int_{s_0} p(h \mid s_0, s_T) \, p(s_0 \mid s_T) \, \mathrm{d}s_0$
= $\int_{s_0} p(h \mid s_0) \, p(s_0 \mid s_T) \, \mathrm{d}s_0$.

Finally, we chain all identities and get that

$$p(s_T \mid h) \propto \int_{s_0} p(h \mid s_0) \, p(s_0 \mid s_T) \, \mathrm{d}s_0 \, p(s_T) \,. \tag{11}$$

This completes the derivations.

A.2 Proof of Theorem 2

This proof has two parts.

Derivation of $p(s_{t-1} | s_t, h)$. From $p(h | s_0) \propto \mathcal{N}(s_0; \bar{\theta}, \bar{\Sigma})$ and (6), it immediately follows that

$$\int_{s_0} p(h \mid s_0) \, p(s_0 \mid s_{t-1}) \, \mathrm{d}s_0 \approx \mathcal{N}(s_{t-1}/\sqrt{\bar{\alpha}_{t-1}}; \bar{\theta}, \bar{\Sigma}) \propto \mathcal{N}(s_{t-1}; \sqrt{\bar{\alpha}_{t-1}}\bar{\theta}, \bar{\alpha}_{t-1}\bar{\Sigma}) \,.$$

The last step treats $\bar{\alpha}_{t-1}$ and $\bar{\Sigma}$ as constants, because the forward process, t, and evidence are fixed. Now we apply Lemma 6 to distributions

$$p(s_{t-1} \mid s_t) = \mathcal{N}(s_{t-1}; \mu_t(s_t), \Sigma_t), \quad \mathcal{N}(s_{t-1}; \sqrt{\bar{\alpha}_{t-1}}\bar{\theta}, \bar{\alpha}_{t-1}\bar{\Sigma}),$$

and get that

$$p(s_{t-1} \mid s_t, h) \approx \mathcal{N}(s_{t-1}; \hat{\mu}_t(s_t, h), \hat{\Sigma}_t(h))$$

where $\hat{\mu}_t(s_t, h)$ and $\hat{\Sigma}_t(h)$ are defined in the claim. This distribution is a product of two Gaussians: the prior with mean $\mu_t(s_t)$ and covariance Σ_t , and the evidence with mean $\bar{\theta}$ and covariance $\bar{\Sigma}$.

Derivation of $p(s_T \mid h)$. Analogously to the derivation of $p(s_{t-1} \mid s_t, h)$, we establish that

$$\int_{s_0} p(h \mid s_0) \, p(s_0 \mid s_T) \, \mathrm{d}s_0 \approx \mathcal{N}(s_T; \sqrt{\bar{\alpha}_T} \bar{\theta}, \bar{\alpha}_T \bar{\Sigma}) \, .$$

Then we apply Lemma 6 to distributions

$$p(s_T) = \mathcal{N}(s_T; \mathbf{0}_d, I_d), \quad \mathcal{N}(s_T; \sqrt{\bar{\alpha}_T}\bar{\theta}, \bar{\alpha}_T \bar{\Sigma}),$$

and get that

$$p(s_T \mid h) \approx \mathcal{N}(s_T; \hat{\mu}_{T+1}(h), \hat{\Sigma}_{T+1}(h)),$$

where $\hat{\mu}_{T+1}(h)$ and $\hat{\Sigma}_{T+1}(h)$ are given in the claim. This distribution is a product of two Gaussians: the prior with mean $\mathbf{0}_d$ and covariance I_d , and the evidence with mean $\bar{\theta}$ and covariance $\bar{\Sigma}$.

A.3 Proof of Theorem 3

We start with the triangle inequality

$$\|\tilde{\theta} - \theta_*\|_2 = \|\tilde{\theta} - \bar{\theta} + \bar{\theta} - \theta_*\|_2 \le \|\tilde{\theta} - \bar{\theta}\|_2 + \|\bar{\theta} - \theta_*\|_2$$

where we introduce $\bar{\theta}$ from Section 2.1. Now we bound each term on the right-hand side.

Upper bound on $\|\tilde{\theta} - \bar{\theta}\|_2$. This part of the proof is based on analyzing the asymptotic behavior of the conditional densities in Theorem 2.

As a first step, note that $S_T \sim \mathcal{N}(\hat{\mu}_{T+1}(h), \hat{\Sigma}_{T+1}(h))$, where

$$\hat{\mu}_{T+1}(h) = \hat{\Sigma}_{T+1}(h) (I_d \,\mathbf{0}_d + \bar{\Sigma}^{-1} \bar{\theta} / \sqrt{\bar{\alpha}_T}) \,, \quad \hat{\Sigma}_{T+1}(h) = (I_d + \bar{\Sigma}^{-1} / \bar{\alpha}_T)^{-1} \,.$$

Since $\lambda_d(\bar{\Sigma}^{-1}) \to \infty$, we get

$$\hat{\Sigma}_{T+1}(h) \to \bar{\alpha}_T \bar{\Sigma}, \quad \hat{\mu}_{T+1}(h) \to \sqrt{\bar{\alpha}_T} \bar{\theta}.$$

Moreover, $\lambda_d(\bar{\Sigma}^{-1}) \to \infty$ implies $\lambda_1(\bar{\Sigma}) \to 0$, and thus $\lim_{N\to\infty} \|S_T - \sqrt{\bar{\alpha}_T}\bar{\theta}\|_2 = 0$.

The same argument can be applied inductively to later stages of the reverse process. Specifically, for any $t \in [T]$, $S_{t-1} \sim \mathcal{N}(\hat{\mu}_t(S_t, h), \hat{\Sigma}_t(h))$, where

$$\hat{\mu}_t(S_t, h) = \hat{\Sigma}_t(h) (\Sigma_t^{-1} \mu_t(S_t) + \bar{\Sigma}^{-1} \bar{\theta} / \sqrt{\bar{\alpha}_{t-1}}), \quad \hat{\Sigma}_t(h) = (\Sigma_t^{-1} + \bar{\Sigma}^{-1} / \bar{\alpha}_{t-1})^{-1}.$$

Since $\lambda_d(\bar{\Sigma}^{-1}) \to \infty$ and $S_t \to \sqrt{\bar{\alpha}_t}\bar{\theta}$ by induction, we get

$$\hat{\Sigma}_t(h) \to \bar{\alpha}_{t-1} \bar{\Sigma}, \quad \hat{\mu}_t(S_t, h) \to \sqrt{\bar{\alpha}_{t-1}} \bar{\theta}.$$

Moreover, $\lambda_d(\bar{\Sigma}^{-1}) \to \infty$ implies $\lambda_1(\bar{\Sigma}) \to 0$, and thus $\lim_{N \to \infty} \|S_{t-1} - \sqrt{\bar{\alpha}_{t-1}}\bar{\theta}\|_2 = 0$.

In the last stage, t = 1, $\bar{\alpha}_0 = 1$, and $S_0 = \tilde{\theta}$, which implies that

$$\lim_{N \to \infty} \|\tilde{\theta} - \bar{\theta}\|_2 \to 0.$$

Upper bound on $\|\bar{\theta} - \theta_*\|_2$. This part of the proof uses the definition of $\bar{\theta}$ in Section 2.1 and that $\varepsilon_{\ell} \sim \mathcal{N}(0, \sigma^2)$ is independent noise. By definition,

$$\bar{\theta} - \theta_* = \sigma^{-2} \bar{\Sigma} \sum_{\ell=1}^N \phi_\ell y_\ell - \theta_* = \sigma^{-2} \bar{\Sigma} \sum_{\ell=1}^N \phi_\ell (\phi_\ell^\top \theta_* + \varepsilon_\ell) - \theta_* = \sigma^{-2} \bar{\Sigma} \sum_{\ell=1}^N \phi_\ell \varepsilon_\ell \,.$$

Since ε_{ℓ} is independent zero-mean Gaussian noise with variance σ^2 , $\bar{\theta} - \theta_*$ is a Gaussian random variable with mean $\mathbf{0}_d$ and covariance

$$\operatorname{cov}\left[\sigma^{-2}\bar{\Sigma}\sum_{\ell=1}^{N}\phi_{\ell}\varepsilon_{\ell}\right] = \sigma^{-4}\bar{\Sigma}\left(\sum_{\ell=1}^{N}\phi_{\ell}\operatorname{var}\left[\varepsilon_{\ell}\right]\phi_{\ell}^{\top}\right)\bar{\Sigma} = \bar{\Sigma}\frac{\sum_{\ell=1}^{N}\phi_{\ell}\phi_{\ell}^{\top}}{\sigma^{2}}\bar{\Sigma} = \bar{\Sigma}.$$

Since $\lambda_d(\bar{\Sigma}^{-1}) \to \infty$ implies $\lambda_1(\bar{\Sigma}) \to 0$, we get

$$\lim_{N \to \infty} \|\bar{\theta} - \theta_*\|_2 = 0.$$

This completes the proof.

A.4 Proof of Theorem 4

This proof has two parts.

Derivation of $p(s_{t-1} \mid s_t, h)$ **.** From (6), we have

$$\int_{s_0} p(h \mid s_0) \, p(s_0 \mid s_{t-1}) \, \mathrm{d}s_0 \approx p(h \mid s_{t-1}/\sqrt{\bar{\alpha}_{t-1}})$$

Since $p(s_{t-1} \mid s_t)$ is a Gaussian, we have

$$p(s_{t-1} \mid s_t) = \mathcal{N}(s_{t-1}; \mu_t(s_t), \Sigma_t) \propto \mathcal{N}(\gamma s_{t-1}; \gamma \mu_t(s_t), \gamma^2 \Sigma_t)$$

for $\gamma = 1/\sqrt{\bar{\alpha}_{t-1}}$. Then by the Laplace approximation,

$$p(h \mid \gamma s_{t-1}) \mathcal{N}(\gamma s_{t-1}; \gamma \mu_t(s_t), \gamma^2 \Sigma_t) = \mathcal{N}(\gamma s_{t-1}; \dot{\theta}_t, \dot{\Sigma}_t) \propto \mathcal{N}(s_{t-1}; \dot{\theta}_t/\gamma, \dot{\Sigma}_t/\gamma^2),$$

where $\dot{\theta}_t, \dot{\Sigma}_t \leftarrow \text{IRLS}(\gamma \mu_t(s_t), \gamma^2 \Sigma_t, h).$

Derivation of $p(s_T \mid h)$. Analogously to the derivation of $p(s_{t-1} \mid s_t, h)$, we establish that

$$\int_{s_0} p(h \mid s_0) \, p(s_0 \mid s_T) \, \mathrm{d}s_0 \approx p(h \mid s_T / \sqrt{\bar{\alpha}_T})$$

Then by the Laplace approximation for $\gamma = 1/\sqrt{\bar{\alpha}_T}$, we get

$$p(h \mid \gamma s_{t-1}) \mathcal{N}(s_{t-1}; \mathbf{0}_d, I_d) \propto \mathcal{N}(s_{t-1}; \dot{\theta}_{T+1} / \gamma, \dot{\Sigma}_{T+1} / \gamma^2)$$

where $\dot{\theta}_{T+1}, \dot{\Sigma}_{T+1} \leftarrow \text{IRLS}(\mathbf{0}_d, \gamma^2 I_d, h).$

A.5 Supplementary Lemmas

We state and prove our supplementary lemmas next.

Lemma 5. Let $p(x) = \mathcal{N}(x; \mu_1, \Sigma_1)$ and $q(x) = \mathcal{N}(x; \mu_2, \Sigma_2)$, where $\mu_1, \mu_2 \in \mathbb{R}^d$ and $\Sigma_1, \Sigma_2 \in \mathbb{R}^{d \times d}$. Then

$$d(p,q) = \frac{1}{2} \left((\mu_2 - \mu_1)^\top \Sigma_2^{-1} (\mu_2 - \mu_1) + \operatorname{tr}(\Sigma_2^{-1} \Sigma_1) - \log \frac{\operatorname{det}(\Sigma_1)}{\operatorname{det}(\Sigma_2)} - d \right) \,.$$

Moreover, when $\Sigma_1 = \Sigma_2$,

$$d(p,q) = \frac{1}{2}(\mu_2 - \mu_1)^{\top} \Sigma_2^{-1}(\mu_2 - \mu_1).$$

Proof. The proof follows from the definitions of KL divergence and multivariate Gaussians. \Box Lemma 6. Fix $\mu_1 \in \mathbb{R}^d$, $\Sigma_1 \succeq 0$, $\mu_2 \in \mathbb{R}^d$, and $\Sigma_2 \succeq 0$. Then

$$\mathcal{N}(x;\mu_1,\Sigma_1)\mathcal{N}(x;\mu_2,\Sigma_2)\propto \mathcal{N}(x;\mu,\Sigma),$$

where

$$\mu = \Sigma(\Sigma_1^{-1}\mu_1 + \Sigma_2^{-1}\mu_2), \quad \Sigma = (\Sigma_1^{-1} + \Sigma_2^{-1})^{-1}.$$

Proof. This is a classic result, which is proved as

$$\mathcal{N}(x;\mu_{1},\Sigma_{1})\mathcal{N}(x;\mu_{2},\Sigma_{2}) \propto \exp\left[-\frac{1}{2}((x-\mu_{1})^{\top}\Sigma_{1}^{-1}(x-\mu_{1}) + (x-\mu_{2})^{\top}\Sigma_{2}^{-1}(x-\mu_{2}))\right]$$

$$\propto \exp\left[-\frac{1}{2}(x^{\top}\Sigma_{1}^{-1}x - 2x^{\top}\Sigma_{1}^{-1}\mu_{1} + x^{\top}\Sigma_{2}^{-1}x - 2x^{\top}\Sigma_{2}^{-1}\mu_{2})\right]$$

$$= \exp\left[-\frac{1}{2}(x^{\top}\Sigma^{-1}x - 2x^{\top}\Sigma^{-1}\Sigma(\Sigma_{1}^{-1}\mu_{1} + \Sigma_{2}^{-1}\mu_{2}))\right]$$

$$\propto \exp\left[-\frac{1}{2}(x-\mu)^{\top}\Sigma^{-1}(x-\mu)\right] \propto \mathcal{N}(x;\mu,\Sigma).$$

The neglected factors depend on μ_1, μ_2, Σ_1 , and Σ_2 . This completes the proof.

B Learning the Reverse Process

One property of our model is that $q(s_T) \approx \mathcal{N}(s_T; \mathbf{0}_d, I_d)$ when T is sufficiently large [18]. Since S_T is initialized to the same distribution in the reverse process p, p can be learned from the forward process q by simply reversing it. This is done as follows. Using the definition of the forward process in (4), Ho et al. [18] showed that

$$q(s_{t-1} \mid s_t, s_0) = \mathcal{N}(s_{t-1}; \tilde{\mu}_t(s_t, s_0), \beta_t I_d)$$
(12)

holds for any s_0 and s_t , where

$$\tilde{\mu}_t(s_t, s_0) = \frac{\sqrt{\bar{\alpha}_{t-1}}\beta_t}{1 - \bar{\alpha}_t} s_0 + \frac{\sqrt{\alpha_t}(1 - \bar{\alpha}_{t-1})}{1 - \bar{\alpha}_t} s_t , \quad \tilde{\beta}_t = \frac{1 - \bar{\alpha}_{t-1}}{1 - \bar{\alpha}_t} \beta_t , \quad \bar{\alpha}_t = \prod_{\ell=1}^t \alpha_\ell .$$
(13)

Therefore, the latent variable in stage t - 1, S_{t-1} , is easy to sample when s_t and s_0 are known. To estimate s_0 , which is unknown when sampling from the reverse process, we use the forward process again. In particular, (4) implies that $s_t = \sqrt{\bar{\alpha}_t} s_0 + \sqrt{1 - \bar{\alpha}_t} \tilde{\varepsilon}_t$ for any s_0 , where $\tilde{\varepsilon}_t \sim \mathcal{N}(\mathbf{0}_d, I_d)$ is a standard Gaussian noise. This identity can be rearranged as

$$s_0 = \frac{1}{\sqrt{\bar{\alpha}_t}} (s_t - \sqrt{1 - \bar{\alpha}_t} \tilde{\varepsilon}_t) \,,$$

To obtain $\tilde{\varepsilon}_t$, which is unknown when sampling from p, we learn to regress it from s_t [18].

The regressor is learned as follows. Let $\varepsilon_t(\cdot; \psi)$ be a regressor of $\tilde{\varepsilon}_t$ parameterized by ψ and $\mathcal{D} = \{s_0\}$ be a dataset of training examples. We sample s_0 uniformly at random from \mathcal{D} and then solve

$$\psi_t = \arg\min_{\psi} \mathbb{E}_q \left[\|\tilde{\varepsilon}_t - \varepsilon_t(S_t; \psi)\|_2^2 \right]$$
(14)

per stage. The expectation is approximated by an empirical average over sampled s_0 . Note that we slightly depart from Ho et al. [18]. Since each ε_t has its own parameters, the original optimization problem over T stages decomposes into T subproblems.

C Additional Experiments

This section contains three additional experiments.

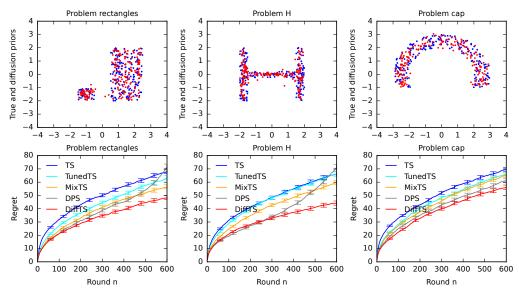


Figure 4: Evaluation of DiffTS on another three synthetic problems. The first row shows samples from the true (blue) and diffusion model (red) priors. The second row shows the regret of DiffTS and the baselines as a function of round n.

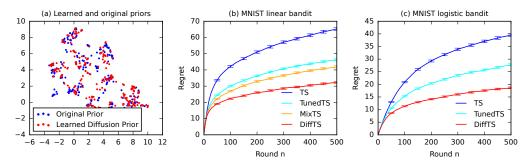


Figure 5: Evaluation of DiffTS on the MNIST dataset.

C.1 Additional Synthetic Problems

In Section 6.2, we show results for three hand-selected problems out of six. We report results on the other three problems in Figure 4. We observe the same trends as in Section 6.2. The only minor change is that DPS does not diverge on the last problem.

C.2 MNIST Experiment

The next experiment is on the MNIST dataset [30], where the mean reward is estimated by a classifier. We start with learning an MLP-based multi-way classifier for digits and extract d = 8 dimensional embeddings of all digits in the dataset, which are used as feature vectors in our experiment. We generate a distribution over model parameters θ_* as follows: (1) we choose a random positive label, assign it reward 1, and assign reward -1 to all other labels; (2) we subsample a random dataset of size 20, with 50% positive and 50% negative labels; (3) we train a linear model, which gives us a single θ_* . We repeat this 10 000 times and get a distribution over θ_* .

We consider both linear and logistic bandits. In both, the model parameter θ_* is initially sampled from the prior. In each round, K = 10 random actions are chosen randomly from all digits. In the linear bandit, the mean reward for digit x is $x^{\top}\theta_*$ and the reward noise is $\sigma = 1$. In the logistic bandit, the mean reward is $g(x^{\top}\theta_*)$ where g is a sigmoid.

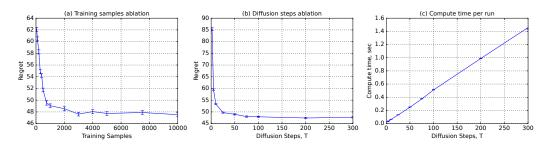


Figure 6: An ablation study of DiffTS on the cross problem: (a) regret with a varying number of samples for training the diffusion prior, (b) regret with a varying number of diffusion stages T, and (c) computation time with a varying number of diffusion stages T.

 Algorithm 4 DPS of Chung et al. [12].

 1: Input: Model parameters $\tilde{\sigma}_t$ and ζ_t

 2: Initial sample $S_T \sim \mathcal{N}(\mathbf{0}_d, I_d)$

 3: for stage $t = T, \dots, 1$ do

 4: $\hat{S} \leftarrow \frac{\varepsilon_t(S_t;\psi_t)}{\sqrt{1-\bar{\alpha}_t}}$

 5: $\hat{S}_0 \leftarrow \frac{1}{\sqrt{\bar{\alpha}_t}}(S_t + (1-\bar{\alpha}_t)\hat{S})$

 6: $Z \sim \mathcal{N}(\mathbf{0}_d, I_d)$

 7: $S_{t-1} \leftarrow \frac{\sqrt{\bar{\alpha}_{t-1}\beta_t}}{1-\bar{\alpha}_t}\hat{S}_0 + \frac{\sqrt{\alpha_t}(1-\bar{\alpha}_{t-1})}{1-\bar{\alpha}_t}S_t + \tilde{\sigma}_t Z - \zeta_t \nabla \sum_{\ell=1}^N (y_\ell - \phi_\ell^\top \hat{S}_0)^2$

 8: Output: Posterior sample S_0

Our MNIST results are reported in Figure 5. We observe again that DiffTS has a lower regret than all baselines, because the learned prior captures the underlying distribution of θ_* well. We note that both the prior and diffusion prior distributions exhibit a strong cluster structure (Figure 5a), where each cluster represents one label.

C.3 Ablation Studies

We conduct three ablation studies on the cross problem in Figure 2.

In all experiments, the number of samples for training diffusion priors was $10\,000$. In Figure 6a, we vary it from 100 to $10\,000$. We observe that the regret decreases as the number of samples increases, due to learning a more accurate prior approximation. It stabilizes around $3\,000$ training samples. We conclude that the quality of the learned prior approximation has a major impact on regret.

In all experiments, the number of diffusion stages was T = 100. In Figure 6b, we vary it from 1 to 300 and observe its impact on regret. The regret at T = 1 is high, but then it drops quickly up to T = 25. It stabilizes around T = 100, which we used in our experiments. In Figure 6c, we vary T from 1 to 300 and observe its impact on the computation time of posterior sampling. As suggested in Section 4.2, it increases linearly with T. The main contribution to the computation time are T calls to the neural network regressor.

D Implementation of Chung et al. [12]

In our experiments, we compare to diffusion posterior sampling (DPS) with a Gaussian observation noise (Algorithm 1 in Chung et al. [12]). We implement it as shown in Algorithm 4. The score is $\hat{S} = \varepsilon_t (S_t; \psi_t) / \sqrt{1 - \bar{\alpha}_t}$ because we regress $\tilde{\varepsilon}_t$ in Appendix B. We set $\tilde{\sigma}_t = \sqrt{\tilde{\beta}_t}$, which is the same noise as in our reverse process (Section 3). The term

$$\nabla \sum_{\ell=1}^{N} (y_{\ell} - \phi_{\ell}^{\top} \hat{S}_0)^2$$

is the gradient of the negative log-likelihood with respect to S_t evaluated at \hat{S}_0 .

As noted in Appendices C.2 and D.1 of Chung et al. [12], ζ_t in DPS needs to be tuned for good performance. We also observed this in our experiments (Section 6.2). To make DPS work well, we follow Chung et al. [12] and set

$$\zeta_t = \frac{1}{\sqrt{\sum_{\ell=1}^N (y_\ell - \phi_\ell^\top \hat{S}_0)^2}} \,.$$

While this significantly improves the performance of DPS, it does not prevent failures. The fundamental problem is that gradient-based optimization is sensitive to the step size, especially when the optimized function is steep. We do not have any such hyper-parameter in our algorithm.