Jiehui Jia Huan Zhang Jinhua Liang

Queen Mary University of London, Centre for Digital Music, London, United Kingdom

jessiejia27@gmail.com, jinhua.liang@qmul.ac.uk

Abstract—In the domain of human-computer interaction, accurately recognizing and interpreting human emotions is crucial yet challenging due to the complexity and subtlety of emotional expressions. This study explores the potential for detecting a rich and flexible range of emotions through a multimodal approach which integrates facial expressions, voice tones, and transcript from video clips. We propose a novel framework that maps variety of emotions in a three-dimensional Valence-Arousal-Dominance (VAD) space, which could reflect the fluctuations and positivity/negativity of emotions to enable a more variety and comprehensive representation of emotional states. We employed K-means clustering to transit emotions from traditional discrete categorization to a continuous labeling system and built a classifier for emotion recognition upon this system. The effectiveness of the proposed model is evaluated using the MER2024 dataset, which contains culturally consistent video clips from Chinese movies and TV series, annotated with both discrete and open-vocabulary emotion labels. Our experiment successfully achieved the transformation between discrete and continuous models, and the proposed model generated a more diverse and comprehensive set of emotion vocabulary while maintaining strong accuracy.

Index Terms—Multimodal emotion recognition, Emotional variability, Valence-Arousal-Dominance (VAD) framework, Machine learning in emotion detection

I. INTRODUCTION

Human emotions are complex and described through diverse vocabularies across languages, reflecting our thoughts, feelings, and reactions via facial expressions, body language, voice tone, and speech. [1]. Accurate comprehension and response to human emotions by machines can significantly benefit areas such as marketing, music, mental health monitoring, and human-computer interaction [2]–[5]. Thus, developing systems capable of precisely identifying varieties of human emotions is essential.

However, the challenge in emotion detection lies in the subjective nature of emotions. It is hard to set a clear boundary to categorize emotions, so as to choose a 'basic' emotion group [6]. Moreover, emotion datasets vary in their annotation schemes (e.g., differing discrete labels) and domains, hindering direct comparisons across previous works. These variations restrict prior research to specific data sources, limiting their generalizability to real-world applications [7].

Recognizing the challenges, this paper proposes a multimodal framework that transforms different discrete emotion labels into one continuous emotion label framework. We propose to use a fixed emotion Valence, Arousal, and Dominance rating scale to standardize the scoring of a variety of emotion labels in a multidimensional space. By using K-means clustering, we build a classifier which could transit discrete emotion with continuous emotions which suits both close-set and open set emotion recognition. In our case, we grouped the emotion labels into six clusters based on the six basic emotion labels which been annotated for the dataset we chosen. We built a multimodal model that integrates facial expressions, voice tones, and transcript from video clips to predict the Valence-Arousal-Dominance (VAD) scores of the emotions. Finally the VAD score was mapped back to the original emotion labels for evaluation. We also generated open-vocabulary emotional responses from discrete emotion inputs

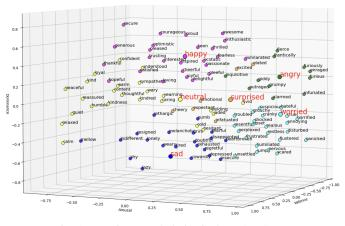


Fig. 1: Emotion Vocabularies in 3D VAD Space

to explore the possibility of a more dynamic and adaptable emotion recognition system.

The experimental results demonstrate that the framework successfully achieved the transformation between discrete and continuous models. By comparing their evaluation metrics, we conclude that the proposed framework performs the transformation with a comparable level of accuracy. We also compared the similarity score between the generated open emotion vocabulary set and the original dataset's open set, achieving a high score that indicates significant semantic overlap. This shows that our model can reliably produce a nuanced and flexible emotion vocabulary, which could be effectively applied to tasks requiring more detailed emotion recognition and analysis.

The contribution of this paper is summarized as follows:

- We introduce a multimodal system that aligns with human perception by mapping emotions into a continuous hidden space. The proposed framework outperforms existing classifier in the close-set dataset.
- We incorporate VAD rating system with an emotion classifier, which learns a more nuance representation of emotion states than learning from discrete categories.
- We benchmark the open-set emotion classification task by applying the wav2vec model. Experiments demonstrate a high correlation between the ground truth and our proposed model.

II. RELATED WORK

Multimodal emotion detection methods primarily differ in two key areas: the approaches to categorizing and measuring emotions, and the techniques used to extract and integrate features from various modalities.

A. The measurement of emotion

There are two main approaches to measuring emotions: the discrete method and the multidimensional approach [8]. The discrete method classifies emotions into a few fundamental categories believed to be universal. Proponents argue that combinations of these basic emotions can explain complex emotional states. For instance, fear, surprise, happiness, disgust, anger, and sadness has been identified as the six basic emotions [9].

Building upon these basic feelings, a thorough emotional model known as Plutchik's wheel of emotions has been developed [10], which consists of eight main emotions. It is believed that different intensities of these main emotions might mix to create additional related feelings. Studies have been conducted on dataset with 15 Compound emotion mixed with two basic emotions and 7 Basic facial emotions as a way for compound emotion detection [11]. In some situations, the discrete method works well enough with a simplified emotional assessment [12], [13]. For example, when it comes to driving systems in vehicles, determining a driver's stress level can be accomplished by concentrating just on the most fundamentally feelings, like anger and happiness [13].

The multidimensional approach, on the other hand, uses continuous dimensions—valence, arousal, and sometimes dominance—to map emotions. Valence measures positivity or negativity, arousal indicates the level of activity, and dominance reflects control over the emotional state [14]. This creates a nuanced two- or three-dimensional emotional space, often referred to as the circumplex model of affect [15].

B. Multimodal Emotion Detection

Multimodal methods have been widely chosen in research because they can extract features from various modalities [16]–[19]. While basic emotions like happy or angry are readily expressed through body language or facial expressions, complex emotions such as jealousy, pride, or hope require additional context and language for accurate interpretation [16]. Multimodal methods are thus preferable to unimodal ones for recognizing such emotions. This approach allows researchers to analyze data from different sources—such as visual, audio, and textual inputs—in ways that enhance the accuracy and robustness of emotion detection systems. By utilizing these different streams of information, multimodal methods capture a more comprehensive understanding of emotional states, accommodating variations and subtleties that might be missed by unimodal approaches [17].

Visual, audio, and textual features are captured separately using different methods. Visual features primarily focus on facial expressions, which can be seen as facial muscle movements. The Facial Action Coding System (FACS) [20] has been developed to manually code facial expressions using action units (AUs) based on specific muscle movements. Inspired by their work, many researchers have utilized image and video processing to analyze and categorize facial expressions by tracking features and measuring movement, applying these methods to the "basic expressions" identified in multimodal emotion studies [21]-[24]. Similar to other audio domains [25]-[27], emotion-related features consist of two main categories: linguistic information, which pertains to the content of speech, and paralinguistic information, which captures emotions through the tone and manner of delivery [28]. In addition to commonly used models like CNN, RNN, and LSTM [29], [30], other approaches also make promising prediction. For instance, the use of features such as mel-frequency cepstral coefficient (MFCC), perceptual linear prediction coefficient (PLPC), and perceptual minimum variance distortionless response (PMVDR) coefficient [31] . Textual emotions are expressed through speech and can be abstract by transcripts. Traditional techniques such as the bagof-words (BoW) model [32], [33] have been commonly used. Then word embedding methods like tf-idf, word2vec [34] and GloVe [35] were based mainly on syntactic contexts. For handling larger text, BERT (Bidirectional Encoder Representations from Transformers) uses transformer-based encoders that assess both preceding and subsequent contexts to better predict words in sentences [36].

III. METHODOLOGY

The project aims to bridge discrete and continuous emotion systems, using a multimodal model to detect emotions and produce more nuanced emotion labels beyond the basic six. This approach allows for working with diverse datasets and improves the variety and depth of emotion detection.

We first transformed discrete emotion labels into continuous emotion labels, then applied and refined several models for the task. The first model, Multimodal End-to-End Sparse Model (ME2E) [37], is a multimodal emotion detection model that uses discrete emotion labels as input and outputs corresponding discrete emotions, serving as our baseline. The second, ME2E Lite model, a refined version of ME2E to better align with our dataset for improved performance. The third, Proposed VAD, builds on the ME2E Lite pipeline but uses 3D VAD score as input, outputting continuous VAD scores that can be mapped to discrete emotions while also generating a broader range of nuanced emotion vocabularies.

A. The K-means clustering classifier - Transformation between discrete emotion labels and continuous emotion labels

To transition from discrete to multidimensional emotion methods, we developed a classifier that enables the transformation between discrete and continuous emotion labels using the NRC-VAD lexicon [38].

We extracted 195 emotion vocabularies with assigned VAD scores from the 20,000-vocabularies NRC-VAD lexicon, using the polar term based on a -1 to 1 scale, as taking the absolute values of these scores is likely to yield better features than those derived from a 0 to 1 scale. The six basic emotions selected—happy, sad, worried, surprised, angry, and neutral—align with the categories used in our dataset. As VAD scores are available for all selected basic emotions except neutral, we assigned a VAD score of (0,0,0) to neutral, reflecting a lack of significant emotional fluctuations typically associated with this state.

At this stage, each basic emotion can be transformed into a 3D VAD score, but to enable the inversion from the continuous emotions to discrete labels, we employed a K-means clustering classifier. By setting k to 6, the classifier is configured to convert continuous VAD scores back into six basic emotion categories.

To build the emotion classifier, we first mapped the 195 extracted emotion vocabularies, along with their associated VAD scores, into a 3D emotion space. The six basic emotions—happy, sad, worried, surprised, angry, and neutral—were set as the initial cluster centers. We then set the number of clusters to six, corresponding to the number of basic emotions.

The underlying assumption is that people experiencing similar emotions will exhibit similar VAD scores, meaning their emotional reactions should cluster closely in the VAD space. By applying Kmeans clustering, we grouped these similar emotions into clusters. Each cluster represents a collection of VAD scores that align with one of the basic emotions. After clustering, the centroid of each cluster corresponds to a discrete emotion, allowing us to map continuous VAD scores back to a specific emotion category.

This approach effectively allows us to bridge continuous and discrete emotional labels, with the results of the clustering visualized in Figure 1 and Table I, demonstrating how similar emotions are grouped together based on their VAD scores.

B. ME2E - Baseline Model

The ME2E model processes data from video, audio, and text modalities. Facial features are extracted from video frames using the MTCNN model from FaceNet [39], while both these facial features and audio spectrograms are then processed through convolutional layers. These features are further analyzed using a Transformer [40]

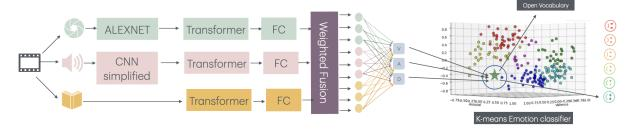


Fig. 2: VAD Model Pipline

TABLE I: Emotion Clustering

Emotion Name	Sampled Emotion in Cluster
Happy	delighted, inspired, glad, humorous, cheerful
Sad	fatigued, mournful, vulnerable, doubtful, regretful
Worried	guilty, offended, wounded, annoyed, frightened
Neutral	kind, warm, thoughtful, sympathetic, humble
Surprised	emotional, elated, expectant, curious, impressed
Angry	grumpy, vengeful, moody, offended, frantic

to capture temporal and contextual nuances. Text data is processed through ALBERT [41], which optimized for short sentences and requiring fewer parameters than BERT. Finally, features from each modality are individually processed and merged via a weighted fusion mechanism, producing a final emotion prediction across six possible outcomes: happy, angry, sad, neutral, worried, or surprised.

C. ME2E Lite - The refined Model

Building on the work of [37], we revised the architecture in our ME2E Lite model by replacing the original 11-layer CNN+VGG video path with AlexNet [42], and simplified the audio path's CNN by removing one VGG layer, effectively halving the processed parameters to better suit our smaller dataset.

D. Proposed VAD Model – The model bridges the gap between discrete and continuous emotions

The proposed VAD model shown in Figure 2 uses VAD scores as input, making it compatible with both continuous labels and discrete emotions which been represented by VAD scores using the NRC-VAD lexicon. We employed the same pipeline as ME2E Lite but replaced the softmax function with mean squared error (MSE) as the loss function. The model features a fully connected layer that directly outputs three continuous values corresponding to the VAD dimensions

This model independently processes each of these dimensions by predicting the distribution for valence, arousal, and dominance, then identifying the most likely score for each. These predicted VAD scores are then mapped to the K-means clustering classifier. By determining which emotion cluster each result falls into, we can transform the continuous VAD scores into discrete emotion labels for evaluation. This allows for a comparison of the continuous emotion model's performance against the discrete emotion model. Alternatively, by selecting the emotion close to the predicted VAD score, we can generate a broader, open set of possible emotions, offering more nuanced emotion representations.

IV. DATASET

We have selected the MER2024 dataset [43] for our study. This dataset consists of raw video clips collected from Chinese movies and TV series, ensuring cultural consistency. The raw video samples were split into smaller video clips, each containing a complete segment from the same character. The dataset has been labeled

with six discrete emotions: happy, angry, sad, neutral, worried, and surprised. Additionally, there is a subset of open-vocabulary labels and explanations [44], which allows us to evaluate a more dynamic emotion output. Each sample contains audio data with a sampling rate of 44.1 kHz, text transcript and video frames. The video operates at 25 frames per second (FPS), and the frames are sampled every 500 milliseconds which result in capturing about two frames each second.We created a dataloader to split the data into training (70%), validation (15%), and test sets (15%).The details of our data split are shown in Table II.

TABLE II: Dataset Distribution

Emotion	Total	Train	Val	Test	Clip Avg	Words Avg
Нарру	931	538	120	113	3.51s	12.18
Angry	1100	683	141	116	3.90s	15.49
Sad	564	282	42	80	5.66s	12.70
Neutral	1142	679	153	150	3.81s	13.88
Worried	585	282	75	68	4.54s	15.23
Surprised	183	108	20	25	2.92s	8.05

V. EXPERIMENTS SETUP AND EVALUATION

For all three models, the SGD optimizer was employed. To mitigate initial overfitting, batch normalization and dropout layers were added after each convolution layer, coupled with ReLU activation functions to add non-linearity. The learning rate was dynamically adjusted during training using the CosineAnnealingLR scheduler to help the model steer clear of local minima. The model has been trained on a single NVIDIA Tesla V40 GPU with 48GB of memory, spanning 30 epochs and completing in about 1.2 hours.

The ME2E and ME2E Lite models We used a batch size of 32, achieving the best performance with a learning rate of 0.0001 and a weight decay of 0.005. As it is a single-label, multi-class task for these two models, we employed the Cross-Entropy loss function, given by $L = -\sum_{i=1}^{N} y_i \log(p_i)$, where L is the loss for an example, N is the number of classes, y_i is the binary indicator for correct class classification, and p_i is the predicted probability for class *i*. We applied Softmax activation which ensures a probability distribution over classes for classification. Evaluation metrics include precision, recall, F1 score, and Accuracy.

The Proposed VAD model We used a batch size of 8, reaching optimal performance with a learning rate of 0.0005 and a weight decay of 0.0001. Since it is a continuous task, we used Mean Squared Error (MSE) as the loss function and evaluation metric. We also evaluate using L2 distance, Mean Absolute Error (MAE), and Pearson Correlation Coefficient (PCC) to assess the linear relationship between predictions and actual values, where PCC = $\frac{\sum_{i=1}^{N}(y_i - \mu_y)(\hat{y}_i - \mu_{\hat{y}})}{\sqrt{\sum_{i=1}^{M}(y_i - \mu_y)^2} \cdot \sqrt{\sum_{i=1}^{M}(\hat{y}_i - \mu_{\hat{y}})^2}}.$

VI. RESULTS ANALYSIS

We have trained the baseline model, ME2E Lite model and the proposed VAD model on the MER2024 dataset and evaluated their performance using the metrics described above.

A. Model performance on continuous emotion detection

Table III illustrates the performance of proposed VAD model which deals with the continuous VAD emotion labels. The L2 distance of 0.64 suggests that the model's predictions are relatively close to the actual values, while the MSE of 0.19 and MAE of 0.36 indicate that the model's predictions are generally accurate. The PCC of 0.47 further confirms that the model has learned to predict the emotional values and has achieved a reasonable level of correlation between the predicted and actual values.

TABLE III: Result on Continuous Emotion Detection

Model	L2 distance	MSE	MAE	PCC
Raw VAD Model	0.96	0.38	0.48	-0.01
Proposed VAD model	0.64	0.19	0.36	0.47

B. Model performance comparison on discrete emotion detection

To assess the performance on discrete emotion detection, we transformed the continuous VAD outputs from the proposed VAD model back into discrete emotion labels. We then evaluated these results alongside the ME2E and ME2E Lite models using F1 score, precision, and recall as performance metrics.

Table IV shows that the the proposed VAD model stands out with higher precision (0.49) and recall (0.45), suggesting it is more effective in accurately identifying and capturing emotions. ME2E Lite model also performs well, with an F1 score of 0.42, and balanced precision and recall at 0.42 and 0.43, respectively. The baseline ME2E model had the lowest performance, with an F1 score of 0.33 and lower precision and recall (both at 0.32).

While both the ME2E Lite and proposed VAD models share the same F1 score of 0.42, the VAD model's higher precision indicates it predicts relevant emotions more accurately, and its higher recall means it identifies a greater proportion of true positive emotions.

TABLE IV: Result on Discrete Emotion Detection

Model	F1	Precision	Recall
ME2E (Baseline)	0.33	0.32	0.32
ME2E Lite	0.42	0.42	0.43
Proposed VAD model	0.42	0.49	0.45

C. Open-vocabulary exploration

At the final stage of our study, we explored the possibility of generating open-vocabulary emotional responses based on six discrete emotion classes. For this, we utilized a subset of 68 samples from the MER2024 dataset which contains the open-vocabulary outputs. We then applied our proposed VAD model to this subset and mapped the resulting VAD labels into the 3D emotion word space showed in the Introduction.

To output the final dataset, we used an L2 distance threshold of 0.25, calculated based on the distance which could output an average of five emotion vocabularies from our 3D Emotion Vocabulary Space.

Our finds (see supplementary material for details) indicate that our model effectively predicts nuanced emotional states. For instance, in Sample 00000368, the MER2024 dataset listed emotions like 'Alert,' 'Excited,' 'Confused,' and 'Curious,' and our model predicted 'Shocked.' This aligns well as 'Shocked' can encapsulate alertness, excitement, and confusion. In Sample 0002419, the dataset included 'Calm,' 'Relaxed,' and 'Happy,' while our model suggested 'Caring' and 'Curious.' These predictions are compatible, with 'Caring' reflecting a relaxed and content state. Full output list of To further examine the alignment of our open vocabulary, we assess the semantic similarity across various model's output of emotion labels.

Similarity between open-set vocabularies: We employed the pretrained Word2Vec model from Google News [45]. This model enabled us to compare the word sets by converting them into vector representations and calculating their cosine similarity based on of the vector space embeddings.

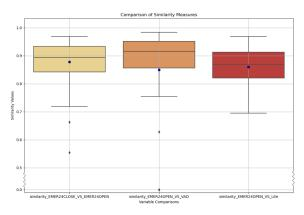


Fig. 3: Emotion Vocabularies in 3D VAD Space

We began by assessing the similarity between EMER24's discrete emotion ground truth and the EMER24 OPEN emotion set, achieving a mean similarity of approximately 0.879. This establishes a benchmark, indicating that ideal model performance should aim for this level to ensure consistent ground truth alignment.

We then evaluated the similarity between the EMER24 OPEN set and the proposed VAD open set, resulting in a lower mean value of 0.85. This decrease was mainly due to outliers with a similarity of 0, stemming from an insufficient emotion vocabulary in the 3D emotion space affecting the VAD score distribution, due to the distribution of emotion lexicon. Despite this, the median similarity in this comparison is higher, illustrating a strong central tendency that supports the VAD set's reliability.

Lastly, we compared the EMER24 OPEN set with the ME2E Lite model's predictions, observing a slightly higher mean similarity of 0.86. This suggests a marginally better alignment compared to the VAD set, indicating that the ME2E Lite model also produces a consistent and reliable outputs.

VII. CONCLUSION

Emotions, inherently complex, can be effectively analyzed through a three-dimensional representation, offering a nuanced approach to categorization adaptable to various needs and contexts. The spatial representation within the VAD framework allows for precise, quantitative analysis and easier conversion between different labeling systems, enhancing our understanding of emotional expressions across multiple modalities.

However, our study has limitations, including suboptimal model performance and a small dataset that may hinder generalization. The reliance on the NRC-VAD lexicon, primarily based on English, introduces potential biases in other linguistic or cultural settings.

Future work could focus on enhancing model performance through larger, more diverse datasets, advanced modeling techniques, and cross-cultural adaptations to better capture the variability in emotional expressions. Further exploration into multimodal integration and more flexible emotion labeling could also provide deeper insights and improve model robustness. Lastly, applying time series analysis to track emotional shifts over time could offer valuable perspectives on emotional dynamics.

References

- R. Pally, "Emotional processing; the mind-body connection," *The International journal of psycho-analysis*, vol. 79, no. 2, p. 349, 1998.
- [2] A. Esposito, A. M. Esposito, and C. Vogel, "Needs and challenges in human computer interaction for processing social emotional information," *Pattern Recognition Letters*, vol. 66, pp. 41–51, 2015.
- [3] A. Thieme, D. Belgrave, and G. Doherty, "Machine learning in mental health: A systematic review of the hci literature to support the development of effective and implementable ml systems," ACM Transactions on Computer-Human Interaction (TOCHI), vol. 27, no. 5, pp. 1–53, 2020.
- [4] M. M. Mariani, R. Perez-Vega, and J. Wirtz, "Ai in marketing, consumer research and psychology: A systematic literature review and research agenda," *Psychology & Marketing*, vol. 39, no. 4, pp. 755–776, 2022.
- [5] H. Zhang, S. Chowdhury, C. E. Cancino-Chacón, J. Liang, S. Dixon, and G. Widmer, "Dexter: Learning and controlling performance expression with diffusion models," *Applied Sciences*, vol. 14, no. 15, 2024. [Online]. Available: https://www.mdpi.com/2076-3417/14/15/6543
- [6] J. Prinz, "Which emotions are basic," *Emotion, evolution, and rationality*, vol. 69, p. 88, 2004.
- [7] L. A. M. Oberländer and R. Klinger, "An analysis of annotated corpora for emotion classification in text," in *Proceedings of the 27th international conference on computational linguistics*, 2018, pp. 2104–2119.
- [8] S. K. Khare, V. Blanes-Vidal, E. S. Nadimi, and U. R. Acharya, "Emotion recognition and artificial intelligence: A systematic review (2014–2023) and research recommendations," *Information Fusion*, vol. 102, p. 102019, 2024.
- [9] P. Ekman and W. V. Friesen, "Constants across cultures in the face and emotion." *Journal of personality and social psychology*, vol. 17, no. 2, p. 124, 1971.
- [10] R. Plutchik, "The nature of emotions: Human emotions have deep evolutionary roots, a fact that may explain their complexity and provide tools for clinical practice," *American scientist*, vol. 89, no. 4, pp. 344–350, 2001.
- [11] P. Heenakausar, N. Sushma, R. Sandeep, K. Lubna, and V. Saurabh, "Compound emotions: A mixed emotion detection (may 26, 2022)." *Proceedings of the International Conference on Innovative Computing* and Communication (ICICC), 2022.
- [12] A. Mitchell, E. Brown, R. Deo, Y. Hou, J. Kirton-Wingate, J. Liang, A. Sheinkman, C. Soelistyo, H. Sood, A. Wongprommoon, K. Xing, W. Yip, and F. Aletta, "Deep learning techniques for noise annoyance detection: Results from an intensive workshop at the Alan Turing Institute," *The Journal of the Acoustical Society of America*, vol. 153, 03 2023.
- [13] W. Li, B. Zhang, P. Wang, C. Sun, G. Zeng, Q. Tang, G. Guo, and D. Cao, "Visual-attribute-based emotion regulation of angry driving behaviors," *IEEE Intelligent Transportation Systems Magazine*, vol. 14, no. 3, pp. 10–28, 2022.
- [14] S. PS and G. Mahalakshmi, "Emotion models: a review," *International Journal of Control Theory and Applications*, vol. 10, no. 8, pp. 651–657, 2017.
- [15] J. A. Russell, "A circumplex model of affect." Journal of personality and social psychology, vol. 39, no. 6, p. 1161, 1980.
- [16] A. Kazemzadeh, "Natural language description of emotion," Ph.D. dissertation, University of Southern California, 2013.
- [17] H. Lian, C. Lu, S. Li, Y. Zhao, C. Tang, and Y. Zong, "A survey of deep learning-based multimodal emotion recognition: Speech, text, and face," *Entropy*, vol. 25, no. 10, p. 1440, 2023.
- [18] J. Liang, X. Liu, H. Liu, H. Phan, E. Benetos, M. D. Plumbley, and W. Wang, "Adapting language-audio models as few-shot audio learners," in *INTERSPEECH 2023*, 2023, pp. 276–280.
- [19] J. Liang, X. Liu, W. Wang, M. D. Plumbley, H. Phan, and E. Benetos, "Acoustic prompt tuning: Empowering large language models with audition capabilities," 2023.
- [20] P. Ekman and W. V. Friesen, "Facial action coding system," *Environmental Psychology & Nonverbal Behavior*, 1978.
- [21] Z. Zhang, J. M. Girard, Y. Wu, X. Zhang, P. Liu, U. Ciftci, S. Canavan, M. Reale, A. Horowitz, H. Yang *et al.*, "Multimodal spontaneous emotion corpus for human behavior analysis," in *Proceedings of the IEEE conference on computer vision and pattern recognition*, 2016, pp. 3438–3446.
- [22] D. Keltner and D. T. Cordaro, "Understanding multimodal emotional expressions," *The science of facial expression*, 1798.
- [23] P. Metri, J. Ghorpade, and A. Butalia, "Facial emotion recognition using context based multimodal approach," 2011.
- [24] S. Thushara and S. Veni, "A multimodal emotion recognition system from video," in 2016 International Conference on Circuit, Power and Computing Technologies (ICCPCT). IEEE, 2016, pp. 1–5.

- [25] B. Ding, T. Zhang, C. Wang, G. Liu, J. Liang, R. Hu, Y. Wu, and D. Guo, "Acoustic scene classification: A comprehensive survey," *Expert Systems with Applications*, vol. 238, p. 121902, 2024.
- [26] H. Zhang, E. Karystinaios, S. Dixon, G. Widmer, and C. E. Cancino-Chacón, "Symbolic music representations for classification tasks: A systematic evaluation," in *Proceeding of the 24th International Society* on *Music Information Retrieval (ISMIR)*, Milan, Italy, 2023.
- [27] J. Liang, H. Phan, and E. Benetos, "Learning from taxonomy: Multi-label few-shot classification for everyday sound recognition," in *ICASSP 2024* - 2024 IEEE International Conference on Acoustics, Speech and Signal Processing (ICASSP), 2024, pp. 771–775.
- [28] M. El Ayadi, M. S. Kamel, and F. Karray, "Survey on speech emotion recognition: Features, classification schemes, and databases," *Pattern recognition*, vol. 44, no. 3, pp. 572–587, 2011.
- [29] W. Lim, D. Jang, and T. Lee, "Speech emotion recognition using convolutional and recurrent neural networks," in 2016 Asia-Pacific signal and information processing association annual summit and conference (APSIPA). IEEE, 2016, pp. 1–4.
- [30] A. Satt, S. Rozenberg, R. Hoory *et al.*, "Efficient emotion recognition from speech using deep learning on spectrograms." in *Interspeech*, 2017, pp. 1089–1093.
- [31] F. Daneshfar, S. J. Kabudian, and A. Neekabadi, "Speech emotion recognition using hybrid spectral-prosodic features of speech signal/glottal waveform, metaheuristic-based dimensionality reduction, and gaussian elliptical basis function network classifier," *Applied Acoustics*, vol. 166, p. 107360, 2020.
- [32] M. Schmitt, F. Ringeval, and B. Schuller, "At the border of acoustics and linguistics: Bag-of-audio-words for the recognition of emotions in speech," 2016.
- [33] E. Spyrou, T. Giannakopoulos, D. Sgouropoulos, and M. Papakostas, "Extracting emotions from speech using a bag-of-visual-words approach," in 2017 12th International Workshop on Semantic and Social Media Adaptation and Personalization (SMAP). IEEE, 2017, pp. 80–83.
- [34] D. E. Cahyani and I. Patasik, "Performance comparison of tf-idf and word2vec models for emotion text classification," *Bulletin of Electrical Engineering and Informatics*, vol. 10, no. 5, pp. 2780–2788, 2021.
- [35] P. Gupta, I. Roy, G. Batra, and A. K. Dubey, "Decoding emotions in text using glove embeddings," in 2021 International Conference on Computing, Communication, and Intelligent Systems (ICCCIS). IEEE, 2021, pp. 36–40.
- [36] J. Devlin, "Bert: Pre-training of deep bidirectional transformers for language understanding," arXiv preprint arXiv:1810.04805, 2018.
- [37] W. Dai, S. Cahyawijaya, Z. Liu, and P. Fung, "Multimodal end-to-end sparse model for emotion recognition," in *Proceedings of the 2021 Conference of the North American Chapter of the Association for Computational Linguistics: Human Language Technologies*. Online: Association for Computational Linguistics, Jun. 2021, pp. 5305–5316.
- [38] S. Mohammad, "Obtaining reliable human ratings of valence, arousal, and dominance for 20,000 english words," in *Proceedings of the 56th annual meeting of the association for computational linguistics (volume* 1: Long papers), 2018, pp. 174–184.
- [39] F. Schroff, D. Kalenichenko, and J. Philbin, "Facenet: A unified embedding for face recognition and clustering," in *Proceedings of the IEEE conference on computer vision and pattern recognition*, 2015, pp. 815–823.
- [40] A. Vaswani, N. Shazeer, N. Parmar, J. Uszkoreit, L. Jones, A. N. Gomez, L. u. Kaiser, and I. Polosukhin, "Attention is all you need," in *Advances in Neural Information Processing Systems*, I. Guyon, U. V. Luxburg, S. Bengio, H. Wallach, R. Fergus, S. Vishwanathan, and R. Garnett, Eds., vol. 30. Curran Associates, Inc., 2017.
- [41] Z. Lan, M. Chen, S. Goodman, K. Gimpel, P. Sharma, and R. Soricut, "Albert: A lite bert for self-supervised learning of language representations," 2020. [Online]. Available: https: //arxiv.org/abs/1909.11942
- [42] A. Krizhevsky, I. Sutskever, and G. E. Hinton, "Imagenet classification with deep convolutional neural networks," *Advances in neural information* processing systems, vol. 25, 2012.
- [43] Z. Lian, H. Sun, L. Sun, Z. Wen, S. Zhang, S. Chen, H. Gu, J. Zhao, Z. Ma, X. Chen *et al.*, "Mer 2024: Semi-supervised learning, noise robustness, and open-vocabulary multimodal emotion recognition," *arXiv* preprint arXiv:2404.17113, 2024.
- [44] Z. Lian, L. Sun, M. Xu, H. Sun, K. Xu, Z. Wen, S. Chen, B. Liu, and J. Tao, "Explainable multimodal emotion reasoning," arXiv preprint arXiv:2306.15401, 2023.
- [45] T. Mikolov, K. Chen, G. Corrado, and J. Dean, "Efficient estimation of word representations in vector space," 2013. [Online]. Available: https://arxiv.org/abs/1301.3781