A universal implementation of radiative effects in neutrino event generators

Júlia Tena-Vidal^a, Adi Ashkenazi^a, L. B. Weinstein^b, Peter Blunden^c, Steven Dytman^d, Noah Steinberg^e

^a Tel Aviv University, Tel Aviv 69978, Israel ^b Old Dominion University, Norfolk, VA, USA ^c University of Manitoba, Winnipeg, MB R3T 2N2, Canada ^d University of Pittsburgh, Department of Physics and Astronomy, Pittsburgh, PA 15260, USA ^e Fermi National Accelerator Laboratory, Batavia, IL, USA

Abstract

Due to the similarities between electron-nucleus (eA) and neutrino-nucleus scattering (νA) , eA data can contribute key information to improve cross-section modeling in eA and hence in νA event generators. However, to compare data and generated events, either the data must be radiatively corrected or radiative effects need to be included in the event generators. We implemented a universal radiative corrections program that can be used with all reaction mechanisms and any eA event generator. Our program includes real photon radiation by the incident and scattered electrons, and virtual photon exchange and photon vacuum polarization diagrams. It uses the "extended peaking" approximation for electron radiation and neglects charged hadron radiation. This method, validated with GENIE, can also be extended to simulate νA radiative effects. This work facilitates data-event-generator comparisons used to improve νA event generators for the next-generation of neutrino experiments.

Keywords: Electron-Scattering; Radiative Effects; Neutrino-Scattering;

1. Introduction

Future long-baseline neutrino oscillation experiments, such as the Deep Underground Neutrino Experiment (DUNE) [1], aim to measure neutrino oscillation parameters with unprecedented precision. Such precision demands correspondingly precise reconstruction of the incoming neutrino flux as a function of neutrino energy, which relies on comprehensive neutrino-nucleus (νA) cross-section models, typically encapsulated in event generators. In the absence of a comprehensive theoretical description of all νA scattering, these event generators rely on a combination of nuclear theory, νA data [2], and electron-nucleus (eA) data [3, 4].

Extracting cross-section information from the νA data is complicated by the broad energy spread of neutrino beams and by low statistics. However, due to the similarities between νA and eA interactions, we can use eA data to constrain νA cross section models. Neutrinos interact via weak vector and axial-vector currents, whereas for electrons the electromagnetic vector current interaction dominates. Both can interact through quasielastic scattering (QEL) on single nucleons, two-body currents knocking out pairs of nucleons (MEC), exciting single nucleons to a $\Delta(1232)$ or higher resonance (RES) or by deep inelastic scattering from a quark in the nucleon (DIS). Both eA and νA require precise knowledge of the nuclear ground state and outgoing hadrons undergo final-state interactions (FSI) in the residual nucleus. Several collaborations are working to provide eA data [3, 5–9].

Electron-nucleus scattering is significantly affected by radiative effects and QED nuclear medium effects [10–12]. The incoming and scattered electrons, as well as any emitted charged hadron, can radiate real and virtual photons, see Fig. 1. Real photon radiation, Fig. 1(b-c), changes the observed event kinematics and hence the cross section by changing the incident and/or scattered electron energy and angle. Virtual photon radiation, Fig. 1(d-f) changes the cross section but not the event kinematics [13–15]. In charged-current (CC) neutrino scattering, the incident neutrino does not radiate. However, the final-state charged lepton exchanges virtual and real photons, leading to radiative effects of a similar magnitude to those observed in electron scattering [16, 17].

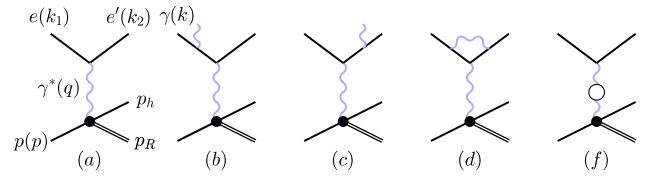


Figure 1: Target-independent gauge-invariant set of radiative correction diagrams. (a) The incident electron $e(k_1)$ exchanges a virtual photon $\gamma^*(q)$ with the nucleus p(p), with a scattered electron $e'(k_2)$ and a nuclear final state (shown as p_h and p_R). (b) and (c) emission of a real photon by the incident and scattered electrons, respectively. (d) exchange of a virtual photon between the incident and scattered electrons (vertex correction and (f) virtual pair production (vacuum polarization). Not shown is the exchange of a low energy second virtual photon from one of the electrons to the nucleus or the radiation of a real photon by the nucleus or one of the hadrons.

Neutrino event generators aim to simulate νA interactions for all interaction mechanisms and targets. Some neutrino event generators, such as GENIE [18, 3] and GIBUU [19], can also simulate eA interactions with the analogous interaction models. They aim to utilize consistent nuclear, interaction, and FSI models for both electrons and neutrinos. Other neutrino event generators such as NEUT [20, 21], NuWRO [22] and Achilles [23] can describe νA and eA QEL interactions and are working towards the implementation of eA RES and DIS models. None of the existing neutrino event generators account for either νA or eAradiative effects.

Published eA cross sections are typically corrected for radiative effects using event generators. The procedure to compute radiative effects for inclusive electron scattering was first derived by J. Schwinger [13] and was later modified by Mo and Tsai for (e, e'p) reactions [14]. A compilation of radiative correction programs can be found at the Jefferson Laboratory (JLAB) website [24]. An widely used code is the SIMC Monte Carlo, used in Hall C/A analyses [25]. However, existing radiative correction codes, such as SIMC, are usually process, topology specific and are restricted to a limited phase space which matches the spectrometer acceptance. Hence, they cannot be used to correct radiative effects for more general semi-inclusive and exclusive eA measurements, which include a wide range of reaction mechanisms.

Incorporating radiative effects in event generators is difficult and generator dependent. Radiative effects are usually accounted for by applying weights to generated weighted events, but this is not supported by all available event generators. The Electrons for Neutrinos collaboration $(e4\nu)$ is analyzing eA data [3, 5] using the large acceptance CLAS6 and CLAS12 [26, 27] spectrometers at the Thomas Jefferson National Accelerator Facility. While there is a lot of inclusive eA data, there is very little hadron electroproduction data [8, 6, 7]. $e4\nu$ focused on quasi-elastic like signatures [5, 28]. Ref. [5] used Ref. [29] approach to account for radiative effects in QEL events using GENIE. Looking ahead, $e4\nu$ is working towards a comprehensive electron scattering cross-section library that includes more complex final states and nuclear targets with direct impact on the neutrino community. In order to extend Ref. [5]'s implementation to all interaction mechanisms and experimental conditions, radiative effects must be implemented in a more general way.

In this paper we propose a general approach based on Ref. [29, 15] to implement radiative effects for eA event generators without modifying the generators themselves. It accounts for radiation of a real photon by the electron either before or after scattering, for radiation and re-absorption of a virtual photon (vertex correction), and for virtual pair production by the exchanged photon (vacuum polarization), see Fig. 1. It includes both internal radiation in the Coulomb field of the interacting nucleus, external radiation from other nuclei, interference between initial and final state radiation, and the emission of multiple virtual photons. It uses the "extended peaking" approximation, which assumes the outgoing photons are emitted in the same directions as the electrons. It considers only radiation by the electrons; it neglects hadron radiation of a real photon by the nucleus or one of the hadrons. It also assumes the ultra-relativistic limit, $Q^2 \gg m_e^2$. In the future this concept can be extended to radiative effects in νA interactions.

The implementation is available on https://github.com/e4nu/emMCRadCorr.git for all neutrino event generators via the standardized NuHepMC output format [30], available in all the existing neutrino event generators to date.

The paper is organized as follows. The new radiative method is described in Sec. 2. The implementation for (e, e'p) events is described in Sec. 3 and validated against H(e, e'p) data and a SIMC calculation using GENIE in Sec. 4. Sec. 5 describes the method implications for non-QEL processes. Sec. 6 discusses the uncertainties due to the approximations used.

2. Methodology

This code treats the incoming electron radiation, the modification of the cross section due to virtual photon emission and outgoing electron radiation separately. The probability of the incoming electron emitting a real bremsstrahlung photon, with energy $E_{\gamma} > \Delta E_m$, depends only on the electron energy and direction [29]. The procedure is as follows:

1. Given an incident electron flux (typically mono-chromatic), compute the incoming electron radiation and the resulting modified incident electron flux,

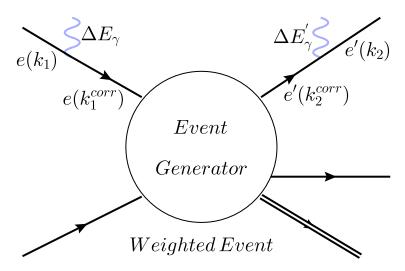


Figure 2: Representation of the emMCRadCorr workflow, which modifies the incoming $(e(k_1))$ and outgoing electron $(e'(k_2))$ four-momenta for real-photon radiation (with energies ΔE_{γ} and $\Delta E'_{\gamma}$), and for weighting the cross section to correct for vertex, two-photon and vacuum polarization effects. The program can apply radiative effects to any event generator.

- 2. Generate electron scattering events on the target and processes of interest using your preferred event generator,
- 3. Store the events in NuHEPMC data format,
- 4. Generate the real photon (if any) radiated by the scattered electron,
- 5. Use the event kinematics to calculate the appropriate weight to account for vertex, vacuum polarization and virtual photon emission effects,
- 6. Modify the NuHEPMC event record to include the incoming and outgoing electron radiation and the weight.

The cross-section and outgoing electron kinematics are modified following the usual weighting approach [15, 24, 14, 29]. A graphic representation of the methodology is given in Fig. 2. The model implementation depends on the experimental setup. External radiation depends on the target and other material thicknesses. Internal radiation depends on the target material. The user can adapt the method to their experiment setup using the software configuration.

Several radiative correction calculations are available. Changes in the radiative method affect the results by less than 1% in quasi-elastic interactions when using the models from Ref. [15, 24, 14, 29]. Additional models can be implemented as long as the emitted real photon distribution is decoupled from event kinematics and the radiation weights are computed using the event information.

3. Implementation

This section implements the radiative correction method derived from Ref. [29] using the procedure of Sec. 2 and GENIE neutrino event generator [18]. This method is then used to calculate radiative effects for electron scattering elastic (EL) interactions on hydrogen at 10.6 GeV. This simulation, with radiative effects, is used in Sec. 4 to validate the method against H(e, e'p) data [31] and SIMC, which implementation is also based on Ref. [29].

First we compute the energy spectra of the real photons emitted by the incoming electron due to internal and external bremsstrahlung. Internal bremsstrahlung describes photon emission due to the Coulomb field of the target nucleus, while external bremsstrahlung describes photon emission in the field of nuclei other than the one participating in the scattering. We assume that photons are emitted in the direction of the incoming and outgoing electrons [29], the "extended peaking" approximation for single photon bremsstrahlung. Under this approximation, the corrected incident-electron four momentum kinematics is:

$$k_1^{corr} = (0, 0, E_1 - \Delta E_\gamma, E_1 - \Delta E_\gamma), \tag{1}$$

where E_1 is the original electron energy, ΔE_{γ} is the emitted photon energy, and the electron is traveling in the \hat{z} direction. We select ΔE_{γ} by randomly sampling the energy loss distribution G [29] between E_{max} and $1 \cdot 10^{-25}$ GeV,

$$G = \frac{g \left(\Delta E_{\gamma}\right)^{g-1}}{E_{max}^g - (\Delta E_m)^g},\tag{2}$$

where E_{max} and ΔE_m are detector-dependent limits on the incident or scattered electron and

$$g \equiv bt + \lambda_1,\tag{3}$$

where t is the target thickness in radiation lengths (for external bremsstrahlung), and λ_1 is a parameter describing incident electron internal bremsstrahlung:

$$\lambda_1 \equiv \frac{\alpha}{\pi} \left[\ln\left(\frac{4|\vec{k}_1|^2}{m_e^2}\right) + 2\ln\left(\frac{|\vec{k}_1|}{|\vec{k}_2|}\right) - 1 \right] \simeq \frac{\alpha}{\pi} \left[\ln\left(\frac{4|\vec{k}_1|^2}{m_e^2}\right) - 1 \right]. \tag{4}$$

Here $|\vec{k_1}|$ and m_e are the incoming electron momentum and mass, respectively, and $|\vec{k_2}|$ is the outgoing electron momentum already corrected for radiative effects, see Fig. 2. The momentum $|\vec{k_2}|$ is not known before the interaction takes place. However, the $2\ln(|\vec{k_1}|/|\vec{k_2}|)$ term contributes $\leq 1\%$ to the total correction and has been neglected. This correction was estimated using the kinematics of the outgoing electron from a GENIE simulation. The parameter *b* depends on the atomic charge *Z* of the target material as [29]:

$$b = \frac{1}{9} \left(12 + \frac{Z+1}{ZL_1 + L_2} \right), \tag{5}$$

$$L_1 = \ln(184.15) - \frac{1}{3}\ln(Z), \tag{6}$$

$$L_2 = \ln(1194) - \frac{2}{3}\ln(Z).$$
(7)

The target thickness, t, and the maximum real photon energy, E_{max} , are experiment dependent and configurable. All photons with $E_{\gamma} < \Delta E_m$ are treated as virtual photons and not included in the final flux histogram. This allows us to use the flux to account for the correct photon emission probability as well as a flag to determine whether or not to radiate the

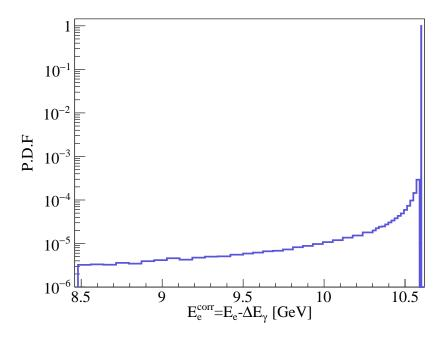


Figure 3: Incident electron energy distribution corrected for radiative effects due to radiation of real photons, for 10.6 GeV electrons incident on a 0.0113 radiation-length hydrogen target, a maximum emitted photon energy of $0.2E_1$ and a minimum energy of 10 MeV. The distribution peaks at the beam energy with a long radiative tail.

electron. In this calculation, t = 0.0113, $E_{max} = 0.2E_1$ and $\Delta E_m = 10$ MeV. Eq. 2 is independent of event kinematics, so that the corrected incident electron flux can be precomputed, see, e.g., Fig. 3.

After determining the radiated flux, we generated elastic eH scattering events from that flux using an event generator. In this case we used GENIE with the G18_10a_00_000 comprehensive configuration [3], which utilizes the Rosenbluth model to simulate EL interactions. The generated events provide the information at the interaction vertex without correcting the cross section or the outgoing electron kinematics for radiative effects.

Next, we accounted for the outgoing-electron internal and external real radiation by:

$$E_2 = E_2^{corr} - \Delta E_{\gamma'},\tag{8}$$

where $\Delta E_{\gamma'}$ is sampled using Eq. 2, computed using the corrected outgoing-electron kinematics. In this case, the outgoing electron is not parallel to the beam. This adds an additional term to the λ_2 definition which describes the outgoing electron internal bremsstrahlung:

$$\lambda_2 \simeq \frac{\alpha}{\pi} \left[\ln\left(\frac{4|\vec{k}_2|^2}{m_e^2}\right) - 1 + 2\ln\left(\frac{1-\cos\theta_2}{2}\right) \right]. \tag{9}$$

The last term in Eq. 9 represents the contribution of a nonpeaked term, as discussed in the text surrounding Eq. 62 of Ref. [29]. In Ref. [29], the nonpeaked term is split evenly between the electron peaks, and appears in both λ_1 and λ_2 . In order to generate initial-state radiation independently of the scattered electron direction, we have chosen to include the nonpeaked term only in λ_2 . Therefore in order to preserve the total strength of the nonpeaked contribution we have multiplied this term by a factor of 2. In practice this effect is relatively small. For the outgoing electron, $g \equiv bt + \lambda_2$. The outgoing-electron momenta and emitted photon energies, ΔE_{γ} and $\Delta E_{\gamma'}$, are added to the event record. We define the "true" (i.e., vertex) momentum-transferred squared as $Q^2 = -(k_1^{corr} - k_2^{corr})^2$. This corresponds to the value used in the event generation to compute the primary vertex interaction.

Lastly, we calculate the cross-section correction factor due to virtual-photon emission, vertex, and vacuum polarization effects. The cross sections of interest are the cross section for an electron to scatter off into a solid angle $d\Omega_e$ and produce photons with energies E_{γ} and $E_{\gamma'}$,

$$\frac{d\sigma}{d\Omega_e dE_{\gamma} dE_{\gamma'}} = \left. \frac{d\sigma}{d\Omega_e} \right|_{ep} \left(1 - \delta(Q^2) \right) W_1^{rad} W_2^{rad} \Phi_1^{ext} \Phi_2^{ext},\tag{10}$$

and the cross section for an electron to scatter off a proton without emitting visible photons with energy greater than ΔE_m ,

$$\frac{d\sigma}{d\Omega_e}(\omega < \Delta E_m) = \left. \frac{d\sigma}{d\Omega_e} \right|_{ep} \left(1 - \delta(Q^2) \right) e^{-\delta'(Q^2, \Delta E_m)}.$$
(11)

where $\frac{d\sigma}{d\Omega_e}\Big|_{ep}$ is the Born eH elastic cross section, δ is a second order virtual photon correction factor that includes vertex, vacuum polarization effects and two-photon exchange, see Fig. 1(d) and (f), $\delta'(\Delta E_m)$ accounts for one photon bremsstrahlung, W_i^{rad} account for the probability of virtual photon emission for the incoming and outgoing electrons, and Φ_i^{ext} are additional factors due to external radiation. Both relate to the Born cross section with a scaling factor which is applied as an event-per-event weight. We compute the weights following Ref. [29]:

$$\delta(Q^2) = 2\alpha \left[\frac{1}{\pi} - \frac{3}{4\pi} \ln \left(\frac{Q^2}{m_e^2} \right) - \sum_j \delta_{\text{vac}}^j(Q^2, m_j) \right],\tag{12}$$

$$\delta_{\text{vac}}^{j}(Q^{2}, m_{j}) = \frac{1}{3\pi} \left[-\frac{5}{3} + u_{j} + \left(1 - \frac{u_{j}}{2}\right)\sqrt{1 + u_{j}} \log\left(\frac{\sqrt{1 + u_{j}} + 1}{\sqrt{1 + u_{j}} - 1}\right) \right], \quad u_{j} = \frac{4m_{j}^{2}}{Q^{2}}, \quad (13)$$

$$\delta'(Q^2, \Delta E_m) = \frac{\alpha}{\pi} \ln\left(\frac{E_1 E_2}{(\Delta E_m)^2}\right) \left[\ln\left(\frac{Q^2}{m_e^2}\right) - 1\right],\tag{14}$$

$$W_i^{rad} = \frac{E_{max}^g - (\Delta E_m)^g}{\Gamma(1+bt)k_i^{bt}(\sqrt{k_1k_2})^{\lambda_i}}; i = 1, 2,$$
(15)

and

$$\Phi_i^{ext} = 1 - \frac{bt}{bt + \lambda_i} \frac{E_{\gamma_i}}{k_i}; i = 1, 2.$$

$$(16)$$

Eq. 12 includes the leading order vacuum polarization contribution $\delta_{\text{vac}}^{j}(Q^{2}, m_{j})$ from different flavors j of leptons with mass m_{j} . In addition we include the hadronic contribution to vacuum polarization from the hadr5x19.f code of Jegerlehner [32], which is based on a dispersive

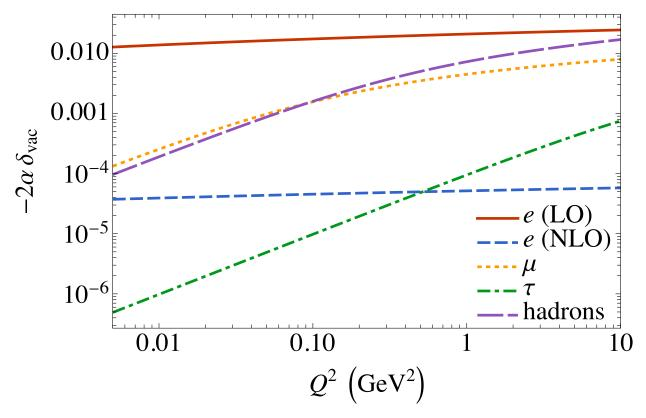


Figure 4: Contribution to the total vacuum polarization from leading order (LO) and next-to-leading order (NLO) electron pairs, muon, tau, and hadrons.

analysis of $e^+e^- \rightarrow$ hadrons data. We found an excellent parametrization of this contribution can be achieved by the simple functional form

$$\delta_{\rm vac}^q = a_1 \delta_{\rm vac}(Q^2, m_1) + a_2 \delta_{\rm vac}(Q^2, m_2), \tag{17}$$

with $m_1 = 0.209$ GeV, $m_2 = 1.706$ GeV, $a_1 = 2.730$ and $a_2 = 1.1115$. The contribution from each pair as a function of Q^2 is shown in Fig. 4. While the leading order (LO) electron contribution is dominant, the contribution from muon and hadronic pairs at high Q^2 is also significant. The tau and next-to-leading order (NLO) electron contributions are effectively negligible at the kinematics of interest. Note that $W_{e_i}^{rad}$ correction factors are computed assuming that the integral over the real photon energy of the emission probability is the unity. However, this is not the case in our calculation, as we normalize the incident electron flux, which includes unradiated events, to one. Hence, we add an additional weighting factor corresponding to the inverse of the integral of the incident electron flux $(1/I_{tail})$ from $E_e - E_{max}$ to $E_e - \Delta E_m$. Similarly, we add an additional factor for the virtual photon emission events of $1/(1 - I_{tail})$. With this final step, radiative effects have been completely integrated into the simulation.

We computed $E_{\text{miss}} = E_1 - E_2 - T_p$ and $p_{\text{miss}} = |\vec{k}_1 - \vec{k}_2 - \vec{p}_p|$ where T_p and \vec{p}_p are the outgoing proton kinetic energy and momentum, for H(e, e'p) EL events using GENIE, see Fig. 5. Radiative effects cause a "radiative" tail, which is absent in the unradiated GENIE simulation, which is a δ -function at $E_{miss} = p_{miss} = 0$.

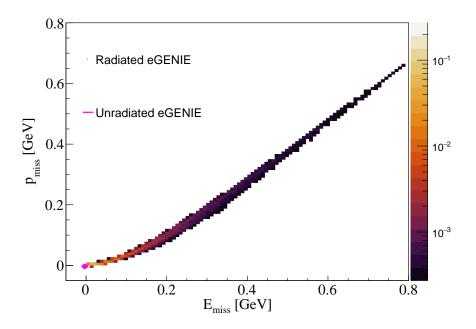


Figure 5: Area-normalized 10.6 GeV H(e, e'p) event rate as a function of missing energy and momenta for radiated and unradiated (magenta) events.

The code implementation is based on the NuHepMC event record format, available for all neutrino event generators. This guarantees widespread and long-term usability of the code. An event graph from a GENIE event with radiative effects is shown in Fig. 6. In this particular example, only the incoming electron radiates a bremsstrahlung photon. Radiative correction calculations are contained within the "Radiated Vertex," while the generated GE-NIE event corresponds to the kinematics of the "Primary Vertex". The complete hierarchy among particles in the event is maintained.

4. Validation

We validated this radiative correction procedure, detailed in Sec. 3, by comparing it to a SIMC Monte Carlo [25], to a radiated GENIE calculation, and to Jefferson Lab (JLab) Hall C 10.6 GeV H(e, e') data [33]. The main difference between the two simulations is in their treatment of the detected outgoing electron. The SIMC includes multiple scattering of the detected electron in the electron spectrometer and the effects of finite detector resolution. We accounted for these effects in the GENIE calculation by smearing the detected electron momentum using a simple Gaussian function. In order to compare both simulations, we scale each prediction by the integral of the corresponding unradiated distributions, which are unweighted. The data is scaled by its integral. The results from Fig. 7 shows a considerable improvement between the radiated GENIE, the SIMC calculation and Hall C data [33]. Differences due to the different treatment of the experimental resolution exist mostly at the peaks of the distributions ($0.91 < W_{reco} < 0.96 GeV$), which differ even before accounting for radiative effects. This also affects the unradiated SIMC distribution, which has a small tail at $W_{reco} > 0.96$ GeV due to the experimental resolution treatment. Consequently, it also has a small effect on the the SIMC radiative tail.

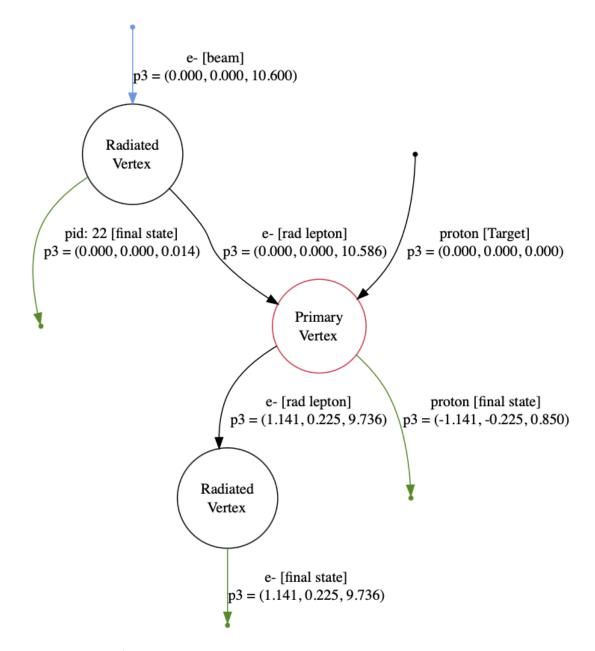


Figure 6: Radiated (e, e'p) NuHepMC event graph. Primary vertex kinematics were generated using the GENIE implementation of the Rosenbluth EL model [3]. All particles momenta are in GeV. Radiative effects were accounted for using emMCRadCorr, as described in Sec. 3. The fixed energy 10.6 GeV incoming electron (beam) is shown in blue, the corrected electrons and struck target are shown in black. Final-state particles are shown in green. The incident electron radiated a 14 MeV photon at the upper Radiated Vertex. The electron then interacted with a stationary proton at the Primary Vertex.

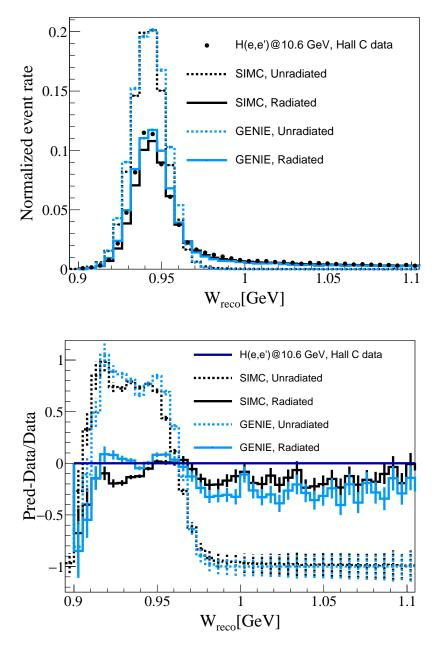


Figure 7: Comparison of 10.6 GeV H(e, e') Hall C data against two H(e, e') Monte Carlo calculations, SIMC and GENIE with radiative effects, as a function of the reconstructed invariant mass, $W_{reco} = \sqrt{(k_1 - k_2 + p)^2}$ (top plot). The ratio between the predictions and the data is also shown (bottom plot). A cut on the outgoing electron angle, $7.4 < \theta_{e'} < 9.7$ deg, is applied to both data and MC to account for the detector acceptance. We cut on events with $Q^2 < 1.4$ GeV² on both data and simulation. The corresponding unradiated distributions are also shown. The EL peak is smeared to account for the outgoing electron momentum resolution of 1 MeV. The GENIE prediction is computed with the G18_10a_00_000 model. Statistical errors for both data and MC are included but not visible in the normalized event rate distribution.

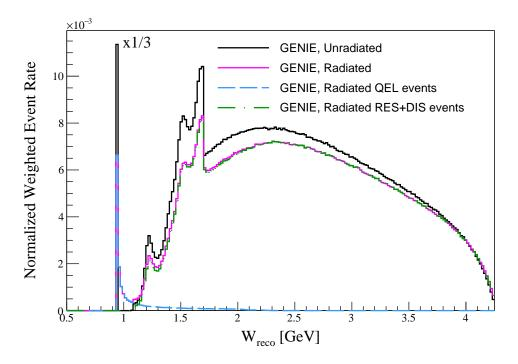


Figure 8: Comparison of H(e, e') GENIE 10 GeV events with (pink) and without (black) radiative effects as a function of the reconstructed invariant mass, W_{reco} . In the absence of radiative effects, elastic events contribute at $W = M_p$, while pion production events (RES and DIS) occur at $W \ge M_p + m_{\pi}$. The breakdown into EL events (blue) and RES and DIS events (green) is illustrated for radiated events. The elastic peak has been scaled by 1/3. Both predictions include statistical error bars although negligible. The event weight is accounted for in the calculation. The GENIE calculation is computing using a Q^2 cut of 1.4 GeV².

5. Implications for non-QEL processes

The emMCRadCorr approach, which is not taking into account hadron radiation, is independent of reaction mechanism and extending it to non-QEL processes is straightforward. Fig. 8 illustrates the influence of radiative effects on other reaction mechanisms. It considers a GENIE simulation of H(e, e') at 10 GeV. The reconstructed invariant mass is $W_{reco} = \sqrt{(k_1 - k_2 + p)^2}$ where k_1, k_2 , and p are the four momenta of the incident electron before radiation, the detected scattered electron after radiation, and the stationary proton. When neglecting radiative effects, the invariant mass is clearly defined for each mechanism $(W = W_{reco})$: in elastic events as $W = M_p$, and in resonant and deep-inelastic scattering events as $W > M_p + m_{\pi}$. Radiative effects smear W the distribution. This manifests as a tail in the W_{reco} distribution, particularly noticeable in elastic events. However radiation also shifts the RES and DIS events to higher invariant mass, depleting the resonance peaks at lower W_{reco} and increasing the strength at larger W_{reco} . Radiative effects also show a decrease in the overall normalization. Both predictions show a drop at $W_{reco} = 1.7 \text{ GeV}$ due to the treatment of the transition region between the RES and DIS regions [2]. The emMCRadCorr method adeptly accommodates potential alterations in interaction mechanisms resulting from the loss of energy by the incoming electron after bremsstrahlung emission. In terms of the interaction mechanism, we observe a reduction of DIS events of 9 %, along with decreases of RES ($W_{reco} < 1.7 \text{ GeV}$) and QEL of 10 %.

6. Systematic uncertainties

The proposed method relies on several approximations which introduce uncertainties in the calculated correction factors. Photon emission from emitted charged hadrons is neglected. This causes an uncertainty of 5-20 % in the radiative correction factor [29, 34, 35]. An estimate of the uncertainty as a function of Q^2 can be found in Tab. IV from Ref. [29]. Cross-terms arising from electron-pion interference are also neglected. Drawing a parallel to the effects needed for two-photon exchange in electron-proton scattering [15], it's anticipated that the absence of cross-terms effects should introduce an error of no more than 3-5% [34, 35]. The underlying theory is developed under the ultra-relativistic limit, $Q^2 \gg m_e^2$. This adds an uncertainty less than 2% for $Q^2 > 1$ GeV² [29].

7. Conclusions

Electron scattering data (eA) is a key input in neutrino event generators. To compare it against calculations, radiative effects must be unfolded from the data or incorporated in the simulation. Neutrino event generators, which also handle electron beams, do not account for this effect.

This paper presents a generator-independent package designed to account for radiative effects in eA event generators. The method accounts for real photon radiation by either the incident or scattered electron, and modifications to the bare cross section due to vertex, vacuum polarization and virtual photon emission effects. The code was validated against Jefferson Lab Hall C H(e, e') data [33] and the SIMC Monte Carlo [25] using the GENIE Monte Carlo event generator [18, 36]. The results demonstrate improved description of the data and agreement with existing event generator codes from the eA community. The method relies on several approximations which include a 5-20 % uncertainty in the correction factor.

By providing a generator-independent method of approximately including radiative effects, this package will greatly ease the precise comparison between electron-nucleus scattering data and neutrino event generators in electron scattering mode. This will facilitate the use of eA data to improve νA event generators.

The emMCRadCorr package exploits the standardized NuHepMC format [30] used by all neutrino event generators. This ensures its widespread usability and integration within the scientific community. In the future, the code can be extended to account for radiative effects in neutrino experiments.

8. CRediT author statement

Júlia Tena-Vidal: Ideas, Methodology, Software, Validation, Writing - Original Draft, Visualization. Adi Ashkenazi: Ideas, Validation, Supervision, Funding acquisition, Writing - Original Draft. L. B. Weinstein: Ideas, Validation, Supervision, Writing - Original Draft. Peter Blunden: Ideas, Supervision, Writing - Review and Editing. Steven Dytman: Writing - Review and Editing. Noah Steinberg: Writing - Review and Editing.

9. Acknowledgements

We express our gratitude to Axel Schmidt, from George Washington University, and Oleksandr Tomalak for their support and contributions during the review of the new radiative correction method and their assistance in estimating the method's systematic uncertainties. Additionally, we want to thank Luke Pickering, at STFC Rutherford Appleton Laboratory, Josh Isaacson and Steven Gardiner, at Fermilab, for their assistance in integrating the NuMCHep tool with the emMCRadCorr package. We thank the Jefferson Lab CaFe experiment (Dien Nguyen, Holly Szumila-Vance, Noah Swan, Carlos Yero, and Florian Hauenstein) for use of their unpublished H(e, e') data. The collection of this data was supported by the U.S. Department of Energy, Office of Science, Office of Nuclear Physics under contract DE-AC05-06OR23177, collected under DOE Contract No. DE-AC05-06OR23177. This work is supported by ERC grant (NeutrinoNuclei, 101078772) and the Raymond and Beverly Sackler scholarship.

References

- Andrea Falcone. Deep Underground Neutrino Experiment: DUNE. Nucl. Instrum. Meth. A, 1041:167217, 2022.
- Júlia Tena-Vidal et al. Neutrino-nucleon cross-section model tuning in GENIE v3. Phys. Rev. D, 104:072009, Oct 2021.
- [3] A. Papadopoulou et al. Inclusive electron scattering and the GENIE neutrino event generator. *Phys. Rev. D*, 103:113003, Jun 2021.
- [4] M. Murphy et al. Measurement of the cross sections for inclusive electron scattering in the E12-14-012 experiment at Jefferson Lab. *Phys. Rev. C*, 100:054606, Nov 2019.
- [5] M Khachatryan et al. Electron-beam energy reconstruction for neutrino oscillation measurements. *Nature*, 599(7886):565–570, 2021.
- [6] L. Gu et al. Measurement of the Ar(e,e' p) and Ti(e,e' p) cross sections in Jefferson Lab Hall A. Phys. Rev. C, 103(3):034604, 2021.
- [7] L. Jiang et al. Determination of the argon spectral function from (e,e'p) data. *Phys. Rev. D*, 105(11):112002, 2022.
- [8] L. Jiang et al. Determination of the titanium spectral function from (e, e'p) data. Phys. Rev. D, 107(1):012005, 2023.
- [9] A. M. Ankowski et al. Electron scattering and neutrino physics. *Journal of Physics G: Nuclear and Particle Physics*, 50(12):120501, October 2023.
- [10] Oleksandr Tomalak and Ivan Vitev. QED medium effects in (anti)neutrino-nucleus and electron-nucleus scattering: Elastic scattering on nucleons. *Phys. Lett. B*, 835:137492, 2022.

- [11] Oleksandr Tomalak and Ivan Vitev. Broadening of particle distributions in electron-, neutrino-, and antineutrino-nucleus scattering from QED interactions. *Phys. Rev. D*, 108(9):093003, 2023.
- [12] Oleksandr Tomalak and Ivan Vitev. Medium-induced photon bremsstrahlung in neutrino-nucleus, antineutrino-nucleus, and electron-nucleus scattering from multiple QED interactions. *Phys. Rev. D*, 109(7):073010, 2024.
- [13] Julian Schwinger. Quantum electrodynamics. the electromagnetic properties of the electron radiative corrections to scattering. *Phys. Rev.*, 76:790–817, Sep 1949.
- [14] L. W. Mo and Y. S. Tsai. Radiative corrections to elastic and inelastic ep and νp scattering. *Rev. Mod. Phys.*, 41:205–235, Jan 1969.
- [15] M. Vanderhaeghen, J. M. Friedrich, D. Lhuillier, D. Marchand, L. Van Hoorebeke, and J. Van de Wiele. QED radiative corrections to virtual compton scattering. *Physical Review C*, 62(2), July 2000.
- [16] Oleksandr Tomalak, Qing Chen, Richard J. Hill, and Kevin S. McFarland. QED radiative corrections for accelerator neutrinos. *Nature Commun.*, 13(1):5286, 2022.
- [17] Oleksandr Tomalak, Qing Chen, Richard J. Hill, Kevin S. McFarland, and Clarence Wret. Theory of QED radiative corrections to neutrino scattering at accelerator energies. *Phys. Rev. D*, 106(9):093006, 2022.
- [18] Costas Andreopoulos et al. The GENIE neutrino Monte Carlo generator: physics and user manual, 2015.
- [19] U. Mosel and K. Gallmeister. Cross sections for A(e,e')X reactions. Phys. Rev. C, 99(6):064605, 2019.
- [20] Yoshinari Hayato and Luke Pickering. The NEUT neutrino interaction simulation program library. The European Physical Journal Special Topics, 230(24):4469–4481, October 2021.
- [21] S. Dolan et al. Electron-nucleus scattering in the NEUT event generator, 2023.
- [22] T. Golan et al. NuWro: the Wrocław Monte Carlo generator of neutrino interactions. Nuclear Physics B - Proceedings Supplements, 229-232:499, 2012. Neutrino 2010.
- [23] Joshua Isaacson, William I. Jay, Alessandro Lovato, Pedro A. N. Machado, and Noemi Rocco. Introducing a novel event generator for electron-nucleus and neutrino-nucleus scattering. *Physical Review D*, 107(3), February 2023.
- [24] Radiative corrections JLab working group. Radiative corrections hepdesk. https://www.jlab.org/RC/, 2020.
- [25] SHMS MC Working Group. SIMC monte carlo.

- [26] B. A. Mecking et al. The CEBAF Large Acceptance Spectrometer (CLAS). Nucl. Instrum. Meth. A, 503:513–553, 2003.
- [27] V.D. Burkert et al. The CLAS12 Spectrometer at Jefferson Laboratory. Nuclear Instruments and Methods in Physics Research Section A: Accelerators, Spectrometers, Detectors and Associated Equipment, 959:163419, 2020.
- [28] S. Dytman et al. New methods and results for proton transparency in nuclei, in preparation.
- [29] R. Ent et al. Radiative corrections for (e, e'p) reactions at GeV energies. *Phys. Rev. C*, 64:054610, Oct 2001.
- [30] S. Gardiner et al. NuHepMC: A standardized event record format for neutrino event generators, 2023.
- [31] R. Cruz-Torres et al. Comparing proton momentum distributions in A=2 and 3 nuclei via ²H ³H and ³He (e,e'p) measurements. *Physics Letters B*, 797:134890, 2019.
- [32] F. Jegerlehner. $\alpha_{QED,eff}(s)$ for precision physics at the FCC-ee/ILC. CERN Yellow Reports: Monographs, 3:9–37, 2020.
- [33] O. Hen, F. Hauenstein, D. Higinbotham, and L.B. Weinstein. The CaFe experiment: Short-range pairing mechanisms in heavy nuclei, 2017. Jefferson Lab Experiment E12-17-005.
- [34] O. Tomalak. Private communication.
- [35] Oleksandr Tomalak. Two-photon exchange corrections in elastic lepton-proton scattering. PhD thesis, Mainz U., 2016.
- [36] Luis Alvarez-Ruso et al. Recent highlights from GENIE v3. The European Physical Journal Special Topics, 230(24):4449–4467, December 2021.