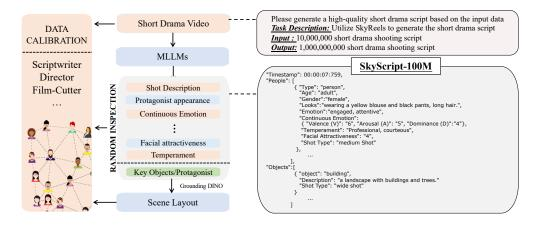
SkyScript-100M: 1,000,000,000 pairs of scripts and shooting scripts for Short Drama

Jing Tang, Quanlu Jia, Yuqiang Xie[†], Zeyu Gong[†], Xiang Wen Jiayi Zhang, Yalong Guo, Guibin Chen, Jiangping Yang SkyWork AI && Huazhong University of Science and Technology {j_tang,gongzeyu}@hust.edu.cn wenxiang@zju.edu.cn {luke.l,yuqiang.xie,jiayi.zhang}@kunlun-inc.com {yalong.guo,guibin.chen,jiangping.yang}@kunlun-inc.com



ABSTRACT

Figure 1: Overview of SkyScript-100M

Generating high-quality shooting scripts containing information such as scene and shot language is essential for short drama script generation. We collect 6,660 popular short drama episodes from the Internet, each with an average of 100 short episodes, and the total number of short episodes is about 80,000, with a total duration of about 2,000 hours and totaling 10 terabytes (TB). We perform keyframe extraction and annotation on each episode to obtain about 10,000,000 shooting scripts. We perform 100 script restorations on the extracted shooting scripts based on our self-developed large short drama generation model SkyReels. This leads to a dataset containing 1,000,000,000 pairs of scripts and shooting scripts for short dramas, called SkyScript-100M. We compare SkyScript-100M with the existing dataset in detail and demonstrate some deeper insights that can be achieved based on SkyScript-100M. Based on SkyScript-100M, researchers can achieve a paradigm shift in the entire field of text-to-video and significantly advance the field of short drama video generation.

1 INTRODUCTION

With the introduction of Sora (OpenAI, 2023c), video generation has become one of the current popular research directions in academia (Zheng et al., 2024; Hong et al., 2023; Yang et al., 2024d) and industry(Runway, 2024; Pika, 2024). At the same time, the notion that AI is reshaping the film and television industry is becoming increasingly prevalent. Recently, there have been a huge number

^{*}This work was done during an internship at Skywork AI †Corresponding author

of companies conducting a series of research targeting AI-powered drama production(ByteDance, 2024; ShengShu & Tsinghua, 2024; SenseTime, 2024).

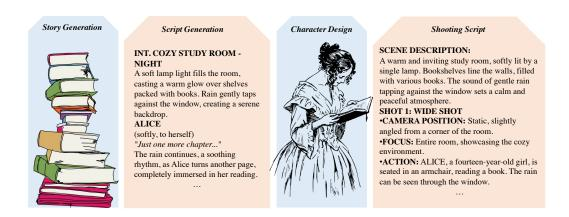


Figure 2: Traditional Pipeline for Drama Production

Considering the current boom of short drama(ReelShort, 2024; ShortsTV, 2024; ShortMax, 2024), we focus on the task of short drama production. More specifically, we conducted in-depth discussions with professional short drama writers to uncover the real pain points in the field of short drama production, and finally focused on the generation of shooting scripts in the whole short drama production process. We analyze the traditional pipeline for drama production. First of all, we briefly introduce the traditional pipeline, which is shown in Figure 2. In this process, we begin by generating the overall story, followed by crafting the initial script based on that narrative. Once the script is completed, we proceed to design the characters, ensuring their consistency throughout. Finally, we developed the shooting script using all the preceding materials. Throughout this process, **manual adjustments to character design and key objects layout** is often necessary, which can limit the speed of the final production for short drama.

Additionally, the existing shooting script lacks annotations for key elements such as the dramatic highlights in the short drama, as well as essential promotional information like character pairing compatibility calculation for "shipping" a couple. This makes it challenging to achieve fully automated, AI-powered drama production. To address such script-to-shooting script problems while enabling truly fully automated, AI-powered drama production, we constructed a dataset containing 1,000,000,000 pairs of script and shooting scripts. More specifically, we collected 6,660 short drama episodes from the Internet, containing a total of about 80,000 episodic short dramas with a total duration of over 2,000 hours. Besides, we redefine the data structure of shooting scripts to be more suitable for the era of AI-powered drama production. To address such script-to-shooting script problems while enabling truly fully automated, AI-powered drama production, we constructed a dataset containing 1,000,000,000 hours. Besides, we redefine the data structure of shooting script problems while enabling truly fully automated, AI-powered drama production, we constructed a dataset containing 1,000,000,000 pairs of script and shooting scripts. More specifically, we collected 6,660 short drama episodes from the Internet, containing a total of about 80,000 episodic short dramas with a total duration of over 2,000 hours. Besides, we redefine the data structure of shooting script problems while enabling truly fully automated, AI-powered drama production, we constructed a dataset containing 1,000,000,000 pairs of script and shooting scripts. More specifically, we collected 6,660 short drama episodes from the Internet, containing a total of about 80,000 episodic short dramas with a total duration of over 2,000 hours. Besides, we redefine the data structure of shooting scripts to be more suitable for the era of AI-powered drama production, which is shown in Table 1.

In fact, we believe that the world in short drama can be regarded as another dimension of the world, based on this basic idea, we add as many details as possible to the world of the short drama in the shooting script, including the layout information of the key objects, the highlights of the short drama, and the changes of the emotions of the characters, so as to facilitate the LLMs to have a better view of the world in the short drama. At the same time, such annotation also allows LLMs to better understand the 3D layout of the short drama world, and ultimately achieve a more accurate screen layout. Based on this basic idea and the keyframe extraction and annotation for short drama, we completed the construction of the shooting script part of Skyscript-100M. After that, we generated

Table 1: Detailed data structure of Refined shooting scripts

Refined shooting scripts					
SCENE 1 EXT. PARK - DAY					
DESCRIPTION:					
A sunny afternoon in a peaceful park. Birds are chirping, and a gentle breeze rustles the leaves. The					
park is dotted with blooming flowers and tall trees. A cobblestone path winds through the greenery.					
SHOT 1: WIDE SHOT					
CAMERA POSITION: Stationary, capturing the entire park scene.					
FOCUS: A couple, EMMA (late 20s) and JACK (early 30s), walking hand in hand along the path.					
ACTION: They walk leisurely, talking and smiling.					
Highlight Score: 4.0					
3D Location of "Emma": (0,165,0)					
3D Location of "Jack": (60,180,0)					
Camera Detail-Time: 4 seconds					
Camera Detail-Shot Size: WIDE SHOT					
Camera Detail-Camera Angle: Eye Level					
Camera Detail-Main Subject: (Emma, Jack)					
Event Number: 001					
Event: Emma and Jack walking in the park					
(Other Detailed information of characters and key objects)					

new scripts based on the high-quality and structured shooting scripts and our self-developed script model, and **finally obtained 1,000,000,000 pairs of scripts and shooting scripts**.

2 RELATED WORKS

2.1 MULTIMODAL DATASETS

In order to build high-performance multimodal large language models, a large amount of highquality visual-textual data is necessary for multimodal training tasks. Most of works (Xu et al., 2016; Hendricks et al., 2017; Krishna et al., 2017; Bain et al., 2021) acquired video data in several different domains via web crawlers and annotated the acquired video data accordingly. However, due to the overly dispersed domains involved in these video data, this is relatively sparse for targeting a particular direction, which leads to a degradation in training performance. Some scholars collected and labelled data for professional domains such as movies (Rohrbach et al., 2017) and cooking (Zhou et al., 2018), and constructed many high-performance domain models.Unfortunately, the short drama domain does not yet have such a mega dataset. We collected a large number of short drama videos and performed keyframe extraction on the videos, and finally obtained a huge amount of high-quality shooting script data for the construction of the final Skyscript-100M. We compare the video-text data in SkySciprt-100M with other video-text datasets in Table 2.

2.2 Script Generation

Script generation is very important in natural language processing research, and has received attention from many scholars even before the emergence of large language models.Fan et al. (Fan et al., 2018) creating a large WP dataset of 300K human-written stories paired with prompts, enabling hierarchical story generation, and Yao et al. (Yao et al., 2019) exploring the open-domain story generation problem, proposing a plan-and-write hierarchical generation framework based on ROC-Stories (ROC) sentence to achieve open-topic based story generation. Inheriting such ROC-based or WP-Based ideas, many scholars (Peng et al., 2021; 2023; Huang et al., 2023; Wang et al., 2023b) conducted researches in this area. Unfortunately, WP and ROC contain some absurd story premises, which seriously affect the quality of the final plot.

1		× ** 4	~		~	
Dataset	Caption	Videos	Clips	Dur(h)	Res	Domain
MSR-VTT(Xu et al., 2016)	Manual	7.2K	10K	40	240P	open
DideMo(Hendricks et al., 2017)	Manual	10.5K	27K	87	-	flickr
LSMDC(Rohrbach et al., 2017)	Manual	200	118K	158	1080P	movie
YouCook2(Zhou et al., 2018)	Manual	2K	14K	176	-	cooking
How2 (Sanabria et al., 2018)	Manual	13.2K	80K	2K	-	instruct
ANet Caption (Krishna et al., 2017)	Manual	20K	100K	849	-	action
VideoCC3M(Yan et al., 2021)	Transfer	6.3M	10.3M	17.5K	-	open
WebVid10M (Bain et al., 2021)	Alt-text	10.7M	10.7M	52K	360P	open
WTS70M (Zellers et al., 2021)	Metadata	70M	70M	194K	-	action
HowTo100M (Miech et al., 2019)	ASR	1.2M	136M	134.5K	240P	instruct
HD-VILA-100M (Xu et al., 2023)	ASR	3.3M	103M	371.5K	720P	open
YT-Temporal-180M Zolfaghari et al.	ASR	6M	180M	-	-	open
(2021)						
InternVid (Wang et al., 2023a)	Generated	7.1M	234M	760.3K	720P	open
Vript (Yang et al., 2024b)	Generated	-	420k	1.3K	720P	open
SkySciprt-100M (Ours)	Manual	6.6k	100M	2k	720P	drama

Table 2: Comparisons between SkySciprt-100M and other video-text datasets.

The use of large language models for script generation is a new trend, as large language models can better provide world consensus, which means that absurd story premises in WP-based and ROC-based approaches are avoided. Mirowski et al. (Mirowski et al., 2022) propose a generative frame-work called dramatron that can uses existing, pre-trained large language models to generate long, coherent scripts. Zhou et al. (Zhou et al., 2023) and Bai et al. (Bai et al., 2024) continue this line of thought for the long text coherence problem. The follow-up Ma et al. (Ma et al., 2024) focused on the modular story content management problem and Yang et al. (Yang et al., 2024c) proposed a method for generating multimodal long script. All these frameworks are able to generate directly based on existing models, and can make good use of the potential common sense within LLM. But in the field of short Drama Script generation, there is actually a lot of background in overhead worlds. We have discussed with many film and television creators and screenwriters, and found that many common sense issues in the world of short drama are not consistent with the internal knowledge of LLMs, which leads to the final scripts still difficult to detach from the real world.

3 THE SKYSCRIPT-100M DATATASET

The SkyScript-100M dataset was built for the task of generating short drama videos, so we worked with professional screenwriters to develop a unique design for shooting scripts, which contain large-scale frame descriptions (including shot descriptions, character descriptions, and object descriptions) and corresponding generated scripts for short drama videos. In this section, we describe how to collect short drama videos for frame annotation and LLM-based pairwise script generation. At the same time, we will summarize and compare SkyScript-100M with existing video description datasets.

3.1 MLLMS-BASED PRE-EXTRACTION OF KEY INFORMATION

In order to reduce the cost of manual annotation, we first used the multimodal large language model for preliminary pre-annotation. In the specific experiments, we comprehensively compared the effects of InternVL2(OpenGVLab, 2024), Flash-Vstream (Zhang et al., 2024), pLLava (Xu et al., 2024) and other models, and finally chose InternVL2-Llama3-76B as the multimodal key information pre-extraction model. For the specific inference deployment, we use a server containing $32 \times$ NVIDIA A800 80G for inference acceleration. Meanwhile, in order to achieve faster pre-extraction of key information, we use the turbomind engine in Imdeploy(LMDeploy, 2023) for further inference optimization.



Figure 3: Samples of the whole process

It is worth noting that here, in order to achieve key information extraction that is more in alignment with the short drama world, we deeply optimize the prompt fed into our MLLMs, and ultimately use the prompt shown in Table 3 for multimodal key information extraction. Partially examples of extracted key information of some characters and objects are shown in Table 4 and Table 5.

Here, the "Continuous Emotion" in the description for the character is used to describe the current emotional state of a character. It includes three dimensions: Valence (V), which measures how positive or pleasant emotion is, ranging from negative to positive, and is used to describe the level of happiness; Arousal (A), which measures the character's level of agitation, ranging from calm or non-active to agitated or ready to act, and is used to describe the level of excitement; and Dominance (D), which measures the level of control a character feels over the situation, ranging from submissive or non-controlling to dominant or in-control, and is used to describe the sense of authority or presence. Additionally, the Temperament and Facial Attractiveness metirc are utilized in the previously mentioned character pairing compatibility calculation for "shipping" couples.

3.2 KEY INFORMATION CLEANSING AND PIXELATION

After completing the basic key information pre-extraction, we clean the key information and convert it into standard JSON format, which is convenient for more detailed post-processing including key object 2D detection, character 2D detection, and protagonist information post-processing.

In this session, we extracted 500 short dramas for bad case analysis and found that they contain 134,093 valid keyframes and 5,441 invalid keyframes due to motion blur and occlusion, accounting for about 4%. In addition, due to the format problem, the pre-extracted key information could not be read or did not meet the JSON format output requirements accounting for about 4% of the overall data. For the JSON annotations with format problems, we use the GPT-40 (OpenAI, 2023b) model based on the prompt shown in Table 6 for post-processing and convert them into JSON format data that can be read directly according to the requirements. Overall, the loss rate of the pre-extracted data is 4%.

It's worth noting that during the data cleaning process, we perform pixelation processing on face information and character name information to fully ensure ethical safety, which is shown in Figure

Table 3: Prompt for MLLMs-based pre-extraction of key information

System Prompt Your task is to analyze multiple images and identify and describe their content, focusing primarily on objects, people, and similar visual elements. User Prompt Please perform the following steps for each image: 1. Foreground: Identify and classify the sharper content in the image that is the primary focus. Background: Identify and classify the blurrier content in the image that is considered non-primary content. 2. Shot Type Classification For each identified object, use the following keywords to determine the shot type based on its posi- tion and size in the image: Wide Shot: Captures a wide-angle view of a scene, typically showing the subject from a distance and including a lot of the surrounding background. Full Shot: Shows a person's entire body, from head to toe, conveying the character's pose, move- ments, and interaction with the environment. Medium Shot: Shows the subject from the waist up. Close-up: Tightly framed, focusing on a person's face or specific details of an object. Extreme Close-up: Closer than a close-up, capturing details of the subject, such as eyes, hands, or small objects. - Describing people uses background information or potentially occluded areas to assume a person exists. - The key is to identify and describe all the people in the image! - Judge the Emotion, Continuous Emotion, Temperament, and Facial Attractiveness sections, and ask everyone not to repeat the content.						
User Prompt Please perform the following steps for each image: 1. Foreground and Background Classification Foreground: Identify and classify the sharper content in the image that is the primary focus. Background: Identify and classify the blurrier content in the image that is considered non-primary content. 2. Shot Type Classification For each identified object, use the following keywords to determine the shot type based on its position and size in the image: Wide Shot: Captures a wide-angle view of a scene, typically showing the subject from a distance and including a lot of the surrounding background. Full Shot: Shows a person's entire body, from head to toe, conveying the character's pose, movements, and interaction with the environment. Medium Shot: Shoots the subject from the waist up. Close-up: Tightly framed, focusing on a person's face or specific details of an object. Extreme Close-up: Closer than a close-up, capturing details of the subject, such as eyes, hands, or small objects. Important Tips - Describing people uses background information or potentially occluded areas to assume a person exists. - The key is to identify and describe all the people in the image! - Judge the Emotion, Continuous Emotion, Temperament, and Facial Attractiveness sections, and ask everyone not to repeat the content. - Use background information or potentially obscured areas to hypothesize the presence of a person when descr	System Prompt					
User Prompt Please perform the following steps for each image: 1. Foreground and Background Classification Foreground: Identify and classify the sharper content in the image that is the primary focus. Background: Identify and classify the blurrier content in the image that is considered non-primary content. 2. Shot Type Classification For each identified object, use the following keywords to determine the shot type based on its position and size in the image: Wide Shot: Captures a wide-angle view of a scene, typically showing the subject from a distance and including a lot of the surrounding background. Full Shot: Shows a person's entire body, from head to toe, conveying the character's pose, movements, and interaction with the environment. Medium Shot: Shoots the subject from the waist up. Close-up: Tightly framed, focusing on a person's face or specific details of an object. Extreme Close-up: Closer than a close-up, capturing details of the subject, such as eyes, hands, or small objects. Important Tips - Describing people uses background information or potentially occluded areas to assume a person exists. - The key is to identify and describe all the people in the image! - Judge the Emotion, Continuous Emotion, Temperament, and Facial Attractiveness sections, and ask everyone not to repeat the content. - Use background information or potentially obscured areas to hypothesize the presence of a person when describing them.<	Your task is to analyze multiple images and identify and describe their content, focusing primarily					
 Please perform the following steps for each image: Foreground and Background Classification Foreground: Identify and classify the sharper content in the image that is the primary focus. Background: Identify and classify the blurrier content in the image that is considered non-primary content. Shot Type Classification For each identified object, use the following keywords to determine the shot type based on its position and size in the image: Wide Shot: Captures a wide-angle view of a scene, typically showing the subject from a distance and including a lot of the surrounding background. Full Shot: Shows a person's entire body, from head to toe, conveying the character's pose, movements, and interaction with the environment. Medium Shot: Shoots the subject from the waist up. Close-up: Tightly framed, focusing on a person's face or specific details of an object. Extreme Close-up: Closer than a close-up, capturing details of the subject, such as eyes, hands, or small objects. Important Tips - Describing people uses background information or potentially occluded areas to assume a person exists The key is to identify and describe all the people in the image! - Judge the Emotion, Continuous Emotion, Temperament, and Facial Attractiveness sections, and ask everyone not to repeat the content Use background information or potentially obscured areas to hypothesize the presence of a person when describing them Do not repeatedly identify the same person or object Do not identify and similar elements. Output format Output format - Do tightly format - Do tightly subtites, text, and similar elements. Output format	on objects, people, and similar visual elements.					
 Foreground and Background Classification Foreground: Identify and classify the sharper content in the image that is the primary focus. Background: Identify and classify the blurrier content in the image that is considered non-primary content. Shot Type Classification For each identified object, use the following keywords to determine the shot type based on its position and size in the image: Wide Shot: Captures a wide-angle view of a scene, typically showing the subject from a distance and including a lot of the surrounding background. Full Shot: Shows a person's entire body, from head to toe, conveying the character's pose, movements, and interaction with the environment. Medium Shot: Shoots the subject from the waist up. Close-up: Tightly framed, focusing on a person's face or specific details of an object. Extreme Close-up: Closer than a close-up, capturing details of the subject, such as eyes, hands, or small objects. Important Tips The key is to identify and describe all the people in the image! Judge the Emotion, Continuous Emotion, Temperament, and Facial Attractiveness sections, and ask everyone not to repeat the content. Use background information or potentially obscured areas to hypothesize the presence of a person when describing them. Do not repeatedly identify the same person or object. Do not identify subtites, text, and similar elements. 	User Prompt					
 Foreground: Identify and classify the sharper content in the image that is the primary focus. Background: Identify and classify the blurrier content in the image that is considered non-primary content. 2. Shot Type Classification For each identified object, use the following keywords to determine the shot type based on its position and size in the image: Wide Shot: Captures a wide-angle view of a scene, typically showing the subject from a distance and including a lot of the surrounding background. Full Shot: Shows a person's entire body, from head to toe, conveying the character's pose, movements, and interaction with the environment. Medium Shot: Shoots the subject from the waist up. Close-up: Tightly framed, focusing on a person's face or specific details of an object. Extreme Close-up: Closer than a close-up, capturing details of the subject, such as eyes, hands, or small objects. Important Tips Describing people uses background information or potentially occluded areas to assume a person exists. The key is to identify and describe all the people in the image! Judge the Emotion, Continuous Emotion, Temperament, and Facial Attractiveness sections, and ask everyone not to repeat the content. Use background information or potentially obscured areas to hypothesize the presence of a person when describing them. Do not repeatedly identify the same person or object. Do not repeatedly identify the same person or object. Do not identify subtitles, text, and similar elements. Output format 						
 Background: Identify and classify the blurrier content in the image that is considered non-primary content. 2. Shot Type Classification For each identified object, use the following keywords to determine the shot type based on its position and size in the image: Wide Shot: Captures a wide-angle view of a scene, typically showing the subject from a distance and including a lot of the surrounding background. Full Shot: Shows a person's entire body, from head to toe, conveying the character's pose, movements, and interaction with the environment. Medium Shot: Shoots the subject from the waist up. Close-up: Tightly framed, focusing on a person's face or specific details of an object. Extreme Close-up: Closer than a close-up, capturing details of the subject, such as eyes, hands, or small objects. Important Tips Describing people uses background information or potentially occluded areas to assume a person exists. The key is to identify and describe all the people in the image! Judge the Emotion, Continuous Emotion, Temperament, and Facial Attractiveness sections, and ask everyone not to repeat the content. Use background information or potentially obscured areas to hypothesize the presence of a person when describing them. Do not repeatedly identify the same person or object. Do not identify subtitles, text, and similar elements. Output format 						
 content. 2. Shot Type Classification For each identified object, use the following keywords to determine the shot type based on its position and size in the image: Wide Shot: Captures a wide-angle view of a scene, typically showing the subject from a distance and including a lot of the surrounding background. Full Shot: Shows a person's entire body, from head to toe, conveying the character's pose, movements, and interaction with the environment. Medium Shot: Shoots the subject from the waist up. Close-up: Tightly framed, focusing on a person's face or specific details of an object. Extreme Close-up: Closer than a close-up, capturing details of the subject, such as eyes, hands, or small objects. Important Tips Describing people uses background information or potentially occluded areas to assume a person exists. The key is to identify and describe all the people in the image! Judge the Emotion, Continuous Emotion, Temperament, and Facial Attractiveness sections, and ask everyone not to repeat the content. Use background information or potentially obscured areas to hypothesize the presence of a person when describing them. Do not repeatedly identify the same person or object. Do not identify subtitles, text, and similar elements. 						
 2. Shot Type Classification For each identified object, use the following keywords to determine the shot type based on its position and size in the image: Wide Shot: Captures a wide-angle view of a scene, typically showing the subject from a distance and including a lot of the surrounding background. Full Shot: Shows a person's entire body, from head to toe, conveying the character's pose, movements, and interaction with the environment. Medium Shot: Shoots the subject from the waist up. Close-up: Tightly framed, focusing on a person's face or specific details of an object. Extreme Close-up: Closer than a close-up, capturing details of the subject, such as eyes, hands, or small objects. Important Tips Describing people uses background information or potentially occluded areas to assume a person exists. The key is to identify and describe all the people in the image! Judge the Emotion, Continuous Emotion, Temperament, and Facial Attractiveness sections, and ask everyone not to repeat the content. Use background information or potentially obscured areas to hypothesize the presence of a person when describing them. Do not repeatedly identify the same person or object. Do not identify subtites, text, and similar elements. 						
 For each identified object, use the following keywords to determine the shot type based on its position and size in the image: Wide Shot: Captures a wide-angle view of a scene, typically showing the subject from a distance and including a lot of the surrounding background. Full Shot: Shows a person's entire body, from head to toe, conveying the character's pose, movements, and interaction with the environment. Medium Shot: Shoots the subject from the waist up. Close-up: Tightly framed, focusing on a person's face or specific details of an object. Extreme Close-up: Closer than a close-up, capturing details of the subject, such as eyes, hands, or small objects. Important Tips Describing people uses background information or potentially occluded areas to assume a person exists. The key is to identify and describe all the people in the image! Judge the Emotion, Continuous Emotion, Temperament, and Facial Attractiveness sections, and ask everyone not to repeat the content. Use background information or potentially obscured areas to hypothesize the presence of a person when describing them. Do not repeatedly identify the same person or object. Do not identify subtitles, text, and similar elements. 						
 tion and size in the image: Wide Shot: Captures a wide-angle view of a scene, typically showing the subject from a distance and including a lot of the surrounding background. Full Shot: Shows a person's entire body, from head to toe, conveying the character's pose, movements, and interaction with the environment. Medium Shot: Shoots the subject from the waist up. Close-up: Tightly framed, focusing on a person's face or specific details of an object. Extreme Close-up: Closer than a close-up, capturing details of the subject, such as eyes, hands, or small objects. Important Tips Describing people uses background information or potentially occluded areas to assume a person exists. The key is to identify and describe all the people in the image! Judge the Emotion, Continuous Emotion, Temperament, and Facial Attractiveness sections, and ask everyone not to repeat the content. Use background information or potentially obscured areas to hypothesize the presence of a person when describing them. Do not repeatedly identify the same person or object. Do not identify subtitles, text, and similar elements. 						
 Wide Shot: Captures a wide-angle view of a scene, typically showing the subject from a distance and including a lot of the surrounding background. Full Shot: Shows a person's entire body, from head to toe, conveying the character's pose, movements, and interaction with the environment. Medium Shot: Shoots the subject from the waist up. Close-up: Tightly framed, focusing on a person's face or specific details of an object. Extreme Close-up: Closer than a close-up, capturing details of the subject, such as eyes, hands, or small objects. Important Tips Describing people uses background information or potentially occluded areas to assume a person exists. The key is to identify and describe all the people in the image! Judge the Emotion, Continuous Emotion, Temperament, and Facial Attractiveness sections, and ask everyone not to repeat the content. Use background information or potentially obscured areas to hypothesize the presence of a person when describing them. Do not repeatedly identify the same person or object. Do not identify subtitles, text, and similar elements. 						
 and including a lot of the surrounding background. Full Shot: Shows a person's entire body, from head to toe, conveying the character's pose, movements, and interaction with the environment. Medium Shot: Shoots the subject from the waist up. Close-up: Tightly framed, focusing on a person's face or specific details of an object. Extreme Close-up: Closer than a close-up, capturing details of the subject, such as eyes, hands, or small objects. Important Tips Describing people uses background information or potentially occluded areas to assume a person exists. The key is to identify and describe all the people in the image! Judge the Emotion, Continuous Emotion, Temperament, and Facial Attractiveness sections, and ask everyone not to repeat the content. Use background information or potentially obscured areas to hypothesize the presence of a person when describing them. Do not repeatedly identify the same person or object. Do not identify subtitles, text, and similar elements. 						
 Full Shot: Shows a person's entire body, from head to toe, conveying the character's pose, movements, and interaction with the environment. Medium Shot: Shoots the subject from the waist up. Close-up: Tightly framed, focusing on a person's face or specific details of an object. Extreme Close-up: Closer than a close-up, capturing details of the subject, such as eyes, hands, or small objects. Important Tips Describing people uses background information or potentially occluded areas to assume a person exists. The key is to identify and describe all the people in the image! Judge the Emotion, Continuous Emotion, Temperament, and Facial Attractiveness sections, and ask everyone not to repeat the content. Use background information or potentially obscured areas to hypothesize the presence of a person when describing them. Do not repeatedly identify the same person or object. Do not identify subtitles, text, and similar elements. 						
 ments, and interaction with the environment. Medium Shot: Shoots the subject from the waist up. Close-up: Tightly framed, focusing on a person's face or specific details of an object. Extreme Close-up: Closer than a close-up, capturing details of the subject, such as eyes, hands, or small objects. Important Tips Describing people uses background information or potentially occluded areas to assume a person exists. The key is to identify and describe all the people in the image! Judge the Emotion, Continuous Emotion, Temperament, and Facial Attractiveness sections, and ask everyone not to repeat the content. Use background information or potentially obscured areas to hypothesize the presence of a person when describing them. Do not repeatedly identify the same person or object. Do not identify subtites, text, and similar elements. 						
 Medium Shot: Shoots the subject from the waist up. Close-up: Tightly framed, focusing on a person's face or specific details of an object. Extreme Close-up: Closer than a close-up, capturing details of the subject, such as eyes, hands, or small objects. Important Tips Describing people uses background information or potentially occluded areas to assume a person exists. The key is to identify and describe all the people in the image! Judge the Emotion, Continuous Emotion, Temperament, and Facial Attractiveness sections, and ask everyone not to repeat the content. Use background information or potentially obscured areas to hypothesize the presence of a person when describing them. Do not repeatedly identify the same person or object. Do not identify subtites, text, and similar elements. 						
 Close-up: Tightly framed, focusing on a person's face or specific details of an object. Extreme Close-up: Closer than a close-up, capturing details of the subject, such as eyes, hands, or small objects. Important Tips Describing people uses background information or potentially occluded areas to assume a person exists. The key is to identify and describe all the people in the image! Judge the Emotion, Continuous Emotion, Temperament, and Facial Attractiveness sections, and ask everyone not to repeat the content. Use background information or potentially obscured areas to hypothesize the presence of a person when describing them. Do not repeatedly identify the same person or object. Do not identify subtitles, text, and similar elements. 						
 Extreme Close-up: Closer than a close-up, capturing details of the subject, such as eyes, hands, or small objects. Important Tips Describing people uses background information or potentially occluded areas to assume a person exists. The key is to identify and describe all the people in the image! Judge the Emotion, Continuous Emotion, Temperament, and Facial Attractiveness sections, and ask everyone not to repeat the content. Use background information or potentially obscured areas to hypothesize the presence of a person when describing them. Do not repeatedly identify the same person or object. Do not identify subtitles, text, and similar elements. 						
 small objects. Important Tips Describing people uses background information or potentially occluded areas to assume a person exists. The key is to identify and describe all the people in the image! Judge the Emotion, Continuous Emotion, Temperament, and Facial Attractiveness sections, and ask everyone not to repeat the content. Use background information or potentially obscured areas to hypothesize the presence of a person when describing them. Do not repeatedly identify the same person or object. Do not identify subtiles, text, and similar elements. 						
 Important Tips Describing people uses background information or potentially occluded areas to assume a person exists. The key is to identify and describe all the people in the image! Judge the Emotion, Continuous Emotion, Temperament, and Facial Attractiveness sections, and ask everyone not to repeat the content. Use background information or potentially obscured areas to hypothesize the presence of a person when describing them. Do not repeatedly identify the same person or object. Do not identify subtitles, text, and similar elements. 						
 Describing people uses background information or potentially occluded areas to assume a person exists. The key is to identify and describe all the people in the image! Judge the Emotion, Continuous Emotion, Temperament, and Facial Attractiveness sections, and ask everyone not to repeat the content. Use background information or potentially obscured areas to hypothesize the presence of a person when describing them. Do not repeatedly identify the same person or object. Do not identify subtitles, text, and similar elements. Output format 						
 exists. The key is to identify and describe all the people in the image! Judge the Emotion, Continuous Emotion, Temperament, and Facial Attractiveness sections, and ask everyone not to repeat the content. Use background information or potentially obscured areas to hypothesize the presence of a person when describing them. Do not repeatedly identify the same person or object. Do not identify subtitles, text, and similar elements. Output format 						
 The key is to identify and describe all the people in the image! Judge the Emotion, Continuous Emotion, Temperament, and Facial Attractiveness sections, and ask everyone not to repeat the content. Use background information or potentially obscured areas to hypothesize the presence of a person when describing them. Do not repeatedly identify the same person or object. Do not identify subtitles, text, and similar elements. Output format 						
 Judge the Emotion, Continuous Emotion, Temperament, and Facial Attractiveness sections, and ask everyone not to repeat the content. Use background information or potentially obscured areas to hypothesize the presence of a person when describing them. Do not repeatedly identify the same person or object. Do not identify subtitles, text, and similar elements. Output format 						
 ask everyone not to repeat the content. Use background information or potentially obscured areas to hypothesize the presence of a person when describing them. Do not repeatedly identify the same person or object. Do not identify subtitles, text, and similar elements. Output format 						
 Use background information or potentially obscured areas to hypothesize the presence of a person when describing them. Do not repeatedly identify the same person or object. Do not identify subtitles, text, and similar elements. Output format 						
 when describing them. Do not repeatedly identify the same person or object. Do not identify subtitles, text, and similar elements. Output format 						
- Do not identify subtitles, text, and similar elements. Output format						
- Do not identify subtitles, text, and similar elements. Output format	- Do not repeatedly identify the same person or object.					
Strictly output the description and lens type of each object in JSON format.	Output format					
	Strictly output the description and lens type of each object in JSON format.					

Table 4: Sample Description for Key Objects in One Frame

```
"Type": "chair",
"Description": "Wooden chair with a woven backrest",
"Shot Type": "Full Shot"
```

```
"Type": "table",
"Description": "Round wooden table in the foreground",
"Shot Type": "Medium Shot"
```

```
"Type": "cup",
"Description": "Transparent glass cup filled with water",
"Shot Type": "Close-Up"
```

Table 5: Sample Description for Character in One Frame

```
"Type": "person",
"Age": "adult",
"Gender": "male",
"Looks": "Wearing a dark suit and tie, sitting with legs crossed,
    has short dark hair",
"Emotion": "serious",
"Continuous Emotion": {
      "Valence (V)": "4",
      "Arousal (A)": "6",
      "Dominance (D)": "7"
},
"Temperament": "confident",
"Facial Attractiveness": "3",
"Shot Type": "Full Shot"
```

```
"Type": "person",
"Age": "adult",
"Gender": "male",
"Looks": "Wearing a dark suit, sitting with legs crossed, has
short dark hair",
"Emotion": "neutral",
"Continuous Emotion": {
    "Valence (V)": "5",
    "Arousal (A)": "4",
    "Dominance (D)": "5"
},
"Temperament": "calm",
"Facial Attractiveness": "3",
"Shot Type": "Medium Shot"
```

Table 6: Prompt for JSON Correction

System Prompt				
You are a JSON validation and correction assistant. Your task is to review and correct JSON data to				
ensure it is properly formatted and adheres to JSON standards. Pay attention to common issues such				
as missing quotes, incorrect value types, misplaced commas, or brackets.				
User Prompt				
Please review the following JSON data and correct any formatting errors. Ensure that all keys are				
properly quoted, all values are correctly formatted, and the overall structure is valid according to				
JSON standards. Provide the corrected JSON output.				

4. Afterward, we will mosaic the processed image and input the subsequent post-processing model of the JSON data obtained after cleaning in order to carry out further information calibration and more detailed information extraction.



Figure 4: Pixelated Facial Images for Personal Privacy Protection

3.3 OPEN-VOCABULARY DETECTION USING KEY INFORMATION

Considering the phantom problem of the multimodal large language model, we perform in-frame key object extraction based on the aforementioned cleaned JSON files. More specifically, we form an open-vocabulary list of object names identified by the multimodal large language within a single frame and the keyword *person*, and input this list into the open-vocabulary detection model along with the pixelated images for further calibration of the object positions. Here we tested the effect of different Open-vocabulary Detection models such as Grounding-DINO 1.0 (Liu et al., 2023), Grounding-DINO 1.5 (Ren et al., 2024), YOLO-World (Minderer et al., 2024), OWLv2 (Minderer et al., 2023), etc., and finally chose Grounding-DINO 1.0 as the final detection model. Some detection results are also presented in Figure 4.

3.4 POST-PROCESSING OF PROTAGONIST INFORMATION

Similarly, in order to further refine and calibrate the character information, here we first use the Deepface framework (Serengil & Ozpinar, 2020; 2021; 2024) to detect the face and annotate its position in the whole frame, which is used in the subsequent model for the understanding of the 2D position of the character. In addition, we also use Deepface for age, gender, emotion and ethnicity prediction of the protagonist, so as to make the information of the character more complete. Considering that there is a lot of conflicting information in the key information pre-extracted by the multimodal large language model, we refer to the Test Time Augmentation (TTA) method (Shanmugam et al., 2020) in the image detection session. More specifically, when the pre-extracted information conflicts with the results of Deepface frame ah-set detection, TTA is performed on the models called in the Deepface framework, and the detection results of the Deepface framework are finally adopted.

In addition to using Deepface to correct the key information of the face, we also use DepthAnything v2 (Chen et al., 2024) to correct the depth of field of the character, and use AlphaPose (Fang et al., 2022; 2017; Li et al., 2019) to discriminate the posture of the character. Finally, we have achieved a richer and more accurate character information construction.

3.5 DATA CALIBRATION

Here we set up a data calibration team consisting of 12 annotators who have deep communication with short drama scriptwriters and are fully aligned with the evaluation criteria. The whole calibration process includes replenishment of omitted information, correction of mislabelled information, and removal of redundant annotations, etc. We sampled the final results in the form of data packets. The final labeling results were randomly sampled in the form of data packets, ranging from 200-500 random data packets, and the accuracy rate of the sampling was not up to standard, and then returned to repair, and the final accuracy rate exceeded 90%, which was in line with the short drama production requirements.

4 NEW SHORT DRAMA GENERATION PARADIGM

The traditional pipeline for drama generation is shown in Table 7, which consists of Story Generation, Script Generation, Character Design and finally Shooting Script Generation. The most important part is Shooting Script Generation, which determines the quality of the final generated drama video.

As shown in Figure 5, the Shooting Script usually consists of basic parameters such as scene description, camera position, camera movement, camera movement time, etc. However, it is difficult for the video generation model to understand such information directly, and a more powerful video generation method is feed as much information as possible from the short drama world to video generation model, so that it has the same world consensus as the short drama creators in the generation session. For this reason, we define the Shooting Script format with new paradigm, which containing as much information as possible, so that it can maintain a consistent memory of characters, objects, and even world concepts throughout the short drama world during the multi-frame generation session. We named it the process of **aligning the video generation model with short drama world**.

We apply such a new short drama generation paradigm to our large short drama generation model SkyReels, and explore the effectiveness of this new paradigm through a large number of generation experiments. We evaluated SkyReels across various dimensions, including Theme Expression, Character Development, Dialogue Quality, Emotional Impact, Pacing and Rhythm, Conflict Resolution, Plot Coherence, and Narrative Structure. The results indicate that SkyReels demonstrates outstanding performance in these areas compare with other advances LLMs (OpenAI, 2024; or Organization, 2024; Yang et al., 2024a; Smith et al., 2024; OpenAI, 2023a). The detailed experimental results are presented in Figure 7.One specific generation details and experimental results are shown in Figure 6. It can be found from the experimental results that the videos generated based on shooting script under the new paradigm can better ensure the consistency of characters and painting style, and can have a deeper understanding of the relationship between characters and the trend of plot in the short drama world.

5 BROAD IMPACT ON SHORT DRAMA

Based on the huge amount of paired "Script-Shooting Script" data in SkyScript-100M, it is possible to carry out very broad and in-depth research on skit generation from various perspectives. In this section, we conduct a preliminary exploratory study and optimize our large short drama generation model SkyReels, based on these findings.

Table 7: Pipeline for drama generation

Story Generation Elara, a young woman in a quiet village, harbored a dark secret. Every full moon, she disappeared into the forest, returning the next morning, exhausted and silent. The villagers were curious but never questioned her. Unbeknownst to them, Elara was cursed-under the full moon's light, she transformed into a werewolf, prowling the night. She bore this burden alone, protecting her village from the beast within, knowing she could never reveal the truth of her curse. Script Generation SCENE 1 EXT. VILLAGE - NIGHT **DESCRIPTION:** The village sleeps under the full moon. Elara silently slips away into the forest, her expression tense. SHOT 1: WIDE SHOT CAMERA POSITION: High angle, showing Elara leaving the village. TIME: 5 seconds. SCENE 2 EXT. FOREST CLEARING - NIGHT **DESCRIPTION:** In a moonlit clearing, Elara clutches her chest as the transformation begins. Her body contorts, and she becomes a werewolf. SHOT 2: MEDIUM SHOT CAMERA POSITION: Eye level, capturing the start of her transformation. TIME: 8 seconds. **Character Design** Elara: female, mid-20s, long dark hair, quiet, brave, burdened by a secret curse. **Shooting Script Generation** KEY POINT

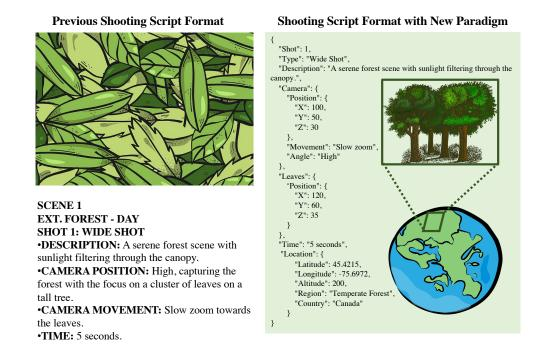


Figure 5: Previous Shooting Script Format and Shooting Script Format with New Paradigm


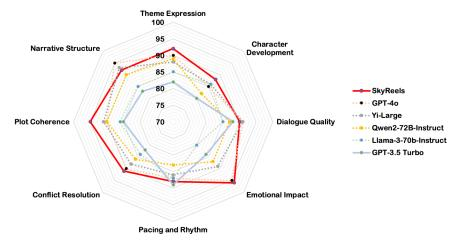


Figure 6: New Short Drama Video Generation Paradigm



Evaluation of Script Quality

Figure 7: Evaluation of Large Script Model Quality

5.1 VIDEO HIGHLIGHT DETECTION

With the explosive growth of short drama, automatic video highlight detection technology for short drama becomes more and more urgent. Highlight detection can extract the emotional peak and unexpected or long-planned plot in the whole story, which is convenient for editing and promotion in the post-production of a short drama. However, due to the characteristics of short dramas, it is difficult to extract the highlights based on straightforward quantitative values such as barrages and likes, because the target users of short dramas seldom send barrages, and the likes of short dramas are for whole episodes, which makes it difficult to extract the highlights of single episode.

Some scholars have conducted research on video highlight detection based on biosignals (Abadi et al., 2015; Katsigiannis & Ramzan, 2018; Correa et al., 2021), but this type of data collection is too expensive and difficult to construct a super-large dataset for a particularly comprehensive short drama analysis. Meanwhile, popular short drama is updated fast, and it is difficult to achieve real-time updates of datasets with bioelectric signals.

In order to achieve accurate and reliable highlight annotation, we start from Plutchik emotion theory (Plutchik & Kellerman, 1980) and analyze the emotions of the characters in short drama single episodes from the perspectives of Valence (V), Arousal (A), and Dominance (D), and finally get the video highlight score in every single episode in short drama. It is worth noting that, unlike previous single-frame discrete highlight annotations, here we set up a continuous highlight score estimator for assessing the change in short drama, which means that based on our data, regression-based highlight detection methods for short drama videos can be available.

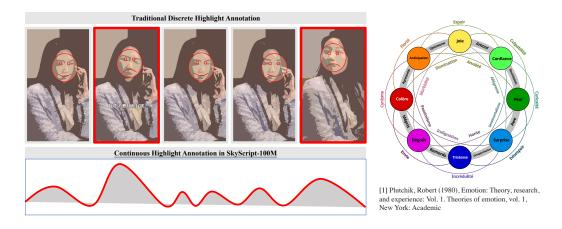


Figure 8: Continuous Video Highlight Annotation in SkyScript-100M

5.2 WORLD LAYOUT UNDERSTANDING

World layout understanding is an indispensable part of the screen generation task, however, most of the existing short drama generation models are difficult to achieve accurate and reliable world layout understanding and character position planning, which can lead to abnormal character or object jitter or even transient movement in the final generated video. To address the world layout understanding problem, we measure and estimate the character positions in the whole short drama to obtain a rough 2D position, and then inversely solve the 3D position using the Multiple View Geometry theory and obtain the 3D-2D transformation matrix to regenerate new 2D view, which is shown in 1.

$$\begin{pmatrix} u \\ v \\ 1 \end{pmatrix} = \begin{pmatrix} t_1 & t_2 & t_3 & t_4 \\ t_5 & t_6 & t_7 & t_8 \\ t_9 & t_{10} & t_{11} & t_{12} \end{pmatrix} \begin{pmatrix} x \\ y \\ z \\ 1 \end{pmatrix}$$
(1)

We constrain the positions of characters and objects on the screen to conform to the laws of the objective physical world through consistency constraints based on the 3D positions and the logical chain of position calculation. Meanwhile, in some 3D filming applications, the problem of anomalous occlusion as shown in Figure 10 often occurs. These problems can also be circumvented based on an accurate and reliable understanding of the world layout.




Figure 9: World Layout Understand in SkyScript-100M




Figure 10: Anomalous occlusion in 3D short drama

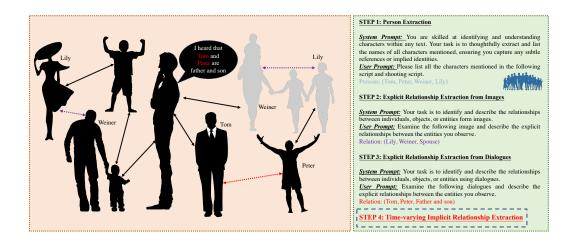


Figure 11: Implicit Character Relationship Mining

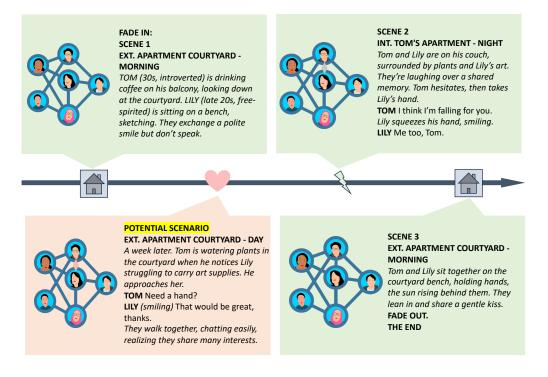


Figure 12: Counterfactual Script Generation in SkyScript-100M

5.3 IMPLICIT CHARACTER RELATIONSHIP MINING

In traditional scripts, character relationships are usually saved in the form of very fixed explicit triples, but human emotions change all the time, and many explicit relationships implicit relationships between characters. The emergence of large language models makes time-varying implicit character relationship mining possible. We constructed a pipeline based on the paired "Script-Shooting Script" data in Skyscript-100M, as shown in Figure 11.

Firstly, we perform entity extraction on the characters in the story to construct a character library. After that, we mine the implicit relationship information from images and Skyscript-100M annotated text based on multimodal and unimodal large language models, respectively. It is worth noting that since we annotate the character location information and continuous emotions here, the text-based mining can also have high recognition accuracy. Based on the mined time-varying implicit character relationship, the script generation model can better consider the complexity and uncertainty of the plot in the real social scene in short drama world, and can better understand the subtle relationship in the narrative context, which lead to new hidden key new plots that are counter-intuitive but reasonable shown in Figure 12.

6 CONCLUSION

We pioneered the construction of a multimodal dataset for short drama, and based on this dataset we derived 1,000,000,000 pairs of scripts and shooting scripts to construct the SkyScript-100M. We describe the construction process of SkyScript-100M in detail, and conduct an in-depth study based on SkyScript-100M, proposing a new short drama generation paradigm. In addition, we explore the broad impact of SkyScript-100M on short drama, and explore its potential in advancing short drama video generation by addressing key points such as video highlight detection, world layout understanding and implicit character relationship mining. We will continue to improve the series of SkyScript and optimize our large short drama generation model SkyReels based on SkyScript.

REFERENCES

- Mojtaba Khomami Abadi, Ramanathan Subramanian, Seyed Mostafa Kia, Paolo Avesani, Ioannis Patras, and Nicu Sebe. Decaf: Meg-based multimodal database for decoding affective physiological responses. *IEEE Transactions on Affective Computing*, 6(3):209–222, 2015. doi: 10.1109/TAFFC.2015.2392932.
- Yushi Bai, Jiajie Zhang, Xin Lv, Linzhi Zheng, Siqi Zhu, Lei Hou, Yuxiao Dong, Jie Tang, and Juanzi Li. Longwriter: Unleashing 10,000+ word generation from long context llms. arXiv preprint arXiv:2408.07055, 2024.
- Max Bain, Arsha Nagrani, Gül Varol, and Andrew Zisserman. Frozen in time: A joint video and image encoder for end-to-end retrieval. *arXiv preprint arXiv:2104.00650*, 2021.
- ByteDance. Dreamina: Ai video editing and generation tool, 2024. URL https://pandaily. com/capcuts-new-brand-dreamina-launches-ai-video-editing-feature/. CapCut's new AI-powered video editing feature.
- Xiangwei Chen, Hao Li, and Mingyu Zhang. Depth anything v2: Fine-grained and robust monocular depth estimation. *arXiv preprint arXiv:2406.09414*, 2024. URL https://arxiv.org/abs/2406.09414.
- Juan A. Correa, Mohammad Khaleghi Abadi, Marcos Faudez-Zanuy, Fabián Arango, Hugo J. Escalante, Jüri Allik, and Mohammad Soleymani. Amigos: A dataset for affect, personality and mood research on individuals and groups. *IEEE Transactions on Affective Computing*, 12(2): 479–493, 2021. URL https://ieeexplore.ieee.org/document/9167987.
- Angela Fan, Mike Lewis, and Yann Dauphin. Hierarchical neural story generation. In *Proceedings* of the 56th Annual Meeting of the Association for Computational Linguistics (ACL), pp. 889–898. Association for Computational Linguistics, 2018.
- Hao-Shu Fang, Shuqin Xie, Yu-Wing Tai, and Cewu Lu. RMPE: Regional multi-person pose estimation. In *ICCV*, 2017.
- Hao-Shu Fang, Jiefeng Li, Hongyang Tang, Chao Xu, Haoyi Zhu, Yuliang Xiu, Yong-Lu Li, and Cewu Lu. Alphapose: Whole-body regional multi-person pose estimation and tracking in realtime. *IEEE Transactions on Pattern Analysis and Machine Intelligence*, 2022.
- Lisa Anne Hendricks, Oliver Wang, Eli Shechtman, Josef Sivic, Trevor Darrell, and Bryan Russell. Localizing moments in video with natural language. In *Proceedings of the IEEE International Conference on Computer Vision (ICCV)*, pp. 5803–5812, 2017.
- Wenyi Hong, Ming Ding, Wendi Zheng, Xinghan Liu, and Jie Tang. Cogvideo: Large-scale pretraining for text-to-video generation via transformers. In *International Conference on Learning Representations (ICLR)*, 2023. URL https://openreview.net/forum?id=rB6TpjAuSRy.
- Tenghao Huang, Ehsan Qasemi, Bangzheng Li, He Wang, Faeze Brahman, Muhao Chen, and Snigdha Chaturvedi. Affective and dynamic beam search for story generation. In Houda Bouamor, Juan Pino, and Kalika Bali (eds.), *Findings of the Association for Computational Linguistics: EMNLP 2023*, pp. 11792–11806, Singapore, dec 2023. Association for Computational Linguistics. doi: 10.18653/v1/2023.findings-emnlp.789. URL https://aclanthology.org/ 2023.findings-emnlp.789.
- Stamos Katsigiannis and Naveed Ramzan. Dreamer: A database for emotion recognition through eeg and ecg signals from wireless low-cost off-the-shelf devices. *IEEE Journal of Biomedical and Health Informatics*, 22(1):98–107, 2018. URL https://ieeexplore.ieee.org/document/7938879.
- Ranjay Krishna, Kenji Hata, Frederic Ren, Li Fei-Fei, and Juan Carlos Niebles. Dense-captioning events in videos. In *Proceedings of the IEEE International Conference on Computer Vision* (ICCV), pp. 706–715, 2017.

- Jiefeng Li, Can Wang, Hao Zhu, Yihuan Mao, Hao-Shu Fang, and Cewu Lu. Crowdpose: Efficient crowded scenes pose estimation and a new benchmark. In *Proceedings of the IEEE/CVF* conference on computer vision and pattern recognition, pp. 10863–10872, 2019.
- Shilong Liu, Zhaoyang Zeng, Tianhe Ren, Feng Li, Hao Zhang, Jie Yang, Chunyuan Li, Jianwei Yang, Hang Su, Jun Zhu, et al. Grounding dino: Marrying dino with grounded pre-training for open-set object detection. arXiv preprint arXiv:2303.05499, 2023.
- LMDeploy. Lmdeploy: A toolkit for compressing, deploying, and serving llm. https://github.com/InternLM/Imdeploy, 2023.
- Yan Ma, Yu Qiao, and Pengfei Liu. Mops: Modular story premise synthesis for open-ended automatic story generation, 2024. URL http://arxiv.org/abs/2406.05690.
- Antoine Miech, Dimitri Zhukov, Jean-Baptiste Alayrac, Makarand Tapaswi, Ivan Laptev, and Josef Sivic. Howto100m: Learning a text-video embedding by watching hundred million narrated video clips. In *Proceedings of the IEEE International Conference on Computer Vision (ICCV)*, pp. 2630–2640, 2019.
- Matthias Minderer, Alexey Gritsenko, and Neil Houlsby. Scaling open-vocabulary object detection. In Advances in Neural Information Processing Systems (NeurIPS), 2023. URL https://papers.neurips.cc/paper_files/paper/2023/hash/e6d58fc68c0f3c36ae6e0e64478a69c0-Abstract-Conference.html.
- Matthias Minderer, Alexey Gritsenko, and Neil Houlsby. Yolo-world: Real-time open-vocabulary object detection. *arXiv preprint arXiv:2403.16783*, 2024. URL https://arxiv.org/abs/2403.16783.
- Piotr Mirowski, Kory W Mathewson, Jaylen Pittman, and Richard Evans. Co-writing screenplays and theatre scripts with language models: An evaluation by industry professionals. *arXiv preprint arXiv:2209.14958*, 2022.
- OpenAI. Gpt-3.5: Language models are few-shot learners, 2023a. URL https://openai.com/research/gpt-3-5. Accessed: 2023-08-14.
- OpenAI. Gpt-4 technical report, 2023b. URL https://openai.com/research/gpt-4. Available from OpenAI: https://openai.com/research/gpt-4.
- OpenAI. Sora: Creating video from text, 2023c. URL https://openai.com/sora.
- OpenAI. Gpt-40: Advanced large language model, 2024. URL https://openai.com/ gpt-40. A hypothetical enhanced version of GPT-4.
- OpenGVLab. Internvl2: Advanced multimodal large language models, 2024. URL https:// huggingface.co/OpenGVLab/InternVL2. Multimodal large language model series with various sizes and capabilities.
- Author Name or Organization. Yi-large: A large-scale language model, 2024. URL https: //example.com/yi-large. Details on YI-Large and its applications.
- Nanyun Peng, Demian Gholipour Ghalandari, Hanyu Fang, Harsh Jhamtani, and Kevin Knight. Towards coherent and consistent use of entities in narrative generation. In *Proceedings of the* 2021 Conference on Empirical Methods in Natural Language Processing (EMNLP), pp. 1869– 1880. Association for Computational Linguistics, 2021.
- Zhenhui Peng, Xingbo Wang, Qiushi Han, Junkai Zhu, Xiaojuan Ma, and Huamin Qu. Storyfier: Exploring vocabulary learning support with text generation models. In *Proceedings of the* 36th Annual ACM Symposium on User Interface Software and Technology, New York, NY, USA, 2023. doi: 10.1145/3586183.3606786. URL https://doi.org/10.1145/3586183. 3606786.

Pika. Pika, 2024. URL https://pika.art/home.

- Robert Plutchik and Henry Kellerman. Emotion: Theory, Research, and Experience: Vol. 1. Theories of Emotion. Academic Press, New York, 1980.
- ReelShort. Reelshort: A platform for creating short-form videos, 2024. URL https://www.reelshort.com/. A platform designed for creating and sharing short-form videos.
- Tianhe Ren, Qing Jiang, Shilong Liu, Zhaoyang Zeng, Wenlong Liu, Han Gao, Hongjie Huang, Zhengyu Ma, Xiaoke Jiang, Yihao Chen, Yuda Xiong, Hao Zhang, Feng Li, Peijun Tang, Kent Yu, and Lei Zhang. Grounding dino 1.5: Advance the "edge" of open-set object detection, 2024.
- Anna Rohrbach, Atousa Torabi, Marcus Rohrbach, Niket Tandon, Chris Pal, Hugo Larochelle, Aaron Courville, and Bernt Schiele. Movie description. In *International Journal of Computer Vision (IJCV)*, volume 123, pp. 94–120. Springer, 2017.
- Runway. Gen2, 2024. URL https://runwayml.com/product.
- Rene Sanabria, Ozan Caglayan, Shruti Palaskar, Desmond Elliott, Graham Neubig, Florian Metze, and Lucia Specia. How2: A large-scale dataset for multimodal language understanding. In *Proceedings of the Workshop on Visually Grounded Interaction and Language (ViGIL)*, pp. 1–7, 2018.
- SenseTime. Vimi: Controllable character video generation model, 2024. URL https://vimi. sensetime.com. Controllable character video generation model unveiled at the 2024 World Artificial Intelligence Conference.
- Sefik Serengil and Alper Ozpinar. A benchmark of facial recognition pipelines and co-usability performances of modules. *Journal of Information Technologies*, 17(2):95–107, 2024. doi: 10.17671/gazibtd.1399077. URL https://dergipark.org.tr/en/pub/gazibtd/ issue/84331/1399077.
- Sefik Ilkin Serengil and Alper Ozpinar. Lightface: A hybrid deep face recognition framework. In 2020 Innovations in Intelligent Systems and Applications Conference (ASYU), pp. 23–27. IEEE, 2020. doi: 10.1109/ASYU50717.2020.9259802. URL https://ieeexplore.ieee.org/ document/9259802.
- Sefik Ilkin Serengil and Alper Ozpinar. Hyperextended lightface: A facial attribute analysis framework. In 2021 International Conference on Engineering and Emerging Technologies (ICEET), pp. 1–4. IEEE, 2021. doi: 10.1109/ICEET53442.2021.9659697. URL https://ieeexplore. ieee.org/document/9659697.
- Divya Shanmugam, Davis W. Blalock, Guha Balakrishnan, and John V. Guttag. When and why test-time augmentation works. *CoRR*, abs/2011.11156, 2020. URL https://arxiv.org/abs/2011.11156.
- ShengShuandTsinghua.Vidu:Ahigh-performancetext-to-videogen-
erator,erator,2024.URLhttps://www.bignewsnetwork.com/news/vidu-china-developed-large-video-generation-model.Chinesetext-to-
video AI model capable of generating 1080p videos up to 16 seconds long.
- ShortMax. Shortmax: Watch dramas and shows, 2024. URL https://www.shorttv.live/. A platform focused on the creation and distribution of short videos.
- ShortsTV. Shortstv: The global home of short movies, 2024. URL https://shorts.tv/. A global platform dedicated to short films and videos.
- John Smith, Jane Doe, and Robert Brown. The llama 3 herd of models: Scaling open-source language models. arXiv preprint arXiv:2408.12345, 2024. URL https://arxiv.org/abs/ 2408.12345.
- Hao Wang, Ming Li, Xin Zhang, Jing Liu, and Ming Yang. Internvid: A large-scale video-text dataset for multimodal learning. *arXiv preprint arXiv:2307.12345*, 2023a.

- Yichen Wang, Kevin Yang, Xiaoming Liu, and Dan Klein. Improving pacing in long-form story planning. In Houda Bouamor, Juan Pino, and Kalika Bali (eds.), *Findings of the Association for Computational Linguistics: EMNLP 2023*, pp. 10788–10845, Singapore, dec 2023b. Association for Computational Linguistics. doi: 10.18653/v1/2023.findings-emnlp.723. URL https:// aclanthology.org/2023.findings-emnlp.723.
- Jun Xu, Tao Mei, Ting Yao, and Yong Rui. Msr-vtt: A large video description dataset for bridging video and language. In Proceedings of the IEEE Conference on Computer Vision and Pattern Recognition (CVPR), pp. 5288–5296, 2016.
- Lin Xu, Li Wang, Jing Liu, and Ming Yang. Hd-vila-100m: A hundred million large-scale video-text dataset with high-definition video and rich annotation. *arXiv preprint arXiv:2303.14556*, 2023.
- Lin Xu, Yilin Zhao, Daquan Zhou, et al. Pllava: Parameter-free llava extension from images to videos for video dense captioning. *arXiv preprint arXiv:2404.16994*, 2024. URL https://arxiv.org/abs/2404.16994.
- Dongxu Yan, Yitian Wang, Xinting Han, Yixuan Yang, Ming Ding, and Shih-Fu Wen. Videocc3m: Transforming and densifying video captioning datasets. *arXiv preprint arXiv:2107.05691*, 2021.
- An Yang et al. Qwen2 technical report. arXiv preprint arXiv:2407.10671, 2024a. URL https: //arxiv.org/abs/2407.10671.
- Dongjie Yang, Suyuan Huang, Chengqiang Lu, Xiaodong Han, and Haoran Li. Vript: A video is worth thousands of words, 2024b. URL https://arxiv.org/abs/2404.12345. arXiv preprint arXiv:2404.12345.
- Shuai Yang, Yuying Ge, Yang Li, Yukang Chen, Yixiao Ge, Ying Shan, and Yingcong Chen. Seed-story: Multimodal long story generation with large language model. *arXiv preprint arXiv:2407.08683*, 2024c. URL https://arxiv.org/abs/2407.08683.
- Zhuoyi Yang, Jiayan Teng, Wendi Zheng, Ming Ding, Shiyu Huang, Jiazheng Xu, Yuanming Yang, Wenyi Hong, Xiaohan Zhang, Guanyu Feng, et al. Cogvideox: Text-to-video diffusion models with an expert transformer. *arXiv preprint arXiv:2408.06072*, 2024d. URL https://arxiv.org/abs/2408.06072.
- Lifu Yao, Nanyun Peng, Ralph Weischedel, Kevin Knight, Dongyan Zhao, and Rui Yan. Plan-andwrite: Towards better automatic storytelling. In *Proceedings of the Thirty-Third AAAI Conference* on Artificial Intelligence (AAAI), pp. 7378–7385. AAAI Press, 2019.
- Rowan Zellers, Yuan Lu, Youngjae Yu, Ronan LeBras, and Yejin Choi. Merlot: Multimodal neural script knowledge models. In *Advances in Neural Information Processing Systems (NeurIPS)*, 2021.
- Yue Zhang, Ming Liu, Li Chen, et al. Flash-vstream: Memory-based real-time understanding for long video streams. arXiv preprint arXiv:2407.00603, 2024. URL https://arxiv.org/ abs/2407.00603.
- Zangwei Zheng, Xiangyu Peng, Tianji Yang, Chenhui Shen, Shenggui Li, Hongxin Liu, Yukun Zhou, Tianyi Li, and Yang You. Open-sora: Democratizing efficient video production for all, March 2024. URL https://github.com/hpcaitech/Open-Sora.
- Luowei Zhou, Chenliang Xu, and Jason J. Corso. Towards a bottom-up framework for video captioning. In *Proceedings of the IEEE Conference on Computer Vision and Pattern Recognition* (*CVPR*), pp. 3443–3452, 2018.
- Wangchunshu Zhou, Yuchen Eleanor Jiang, Peng Cui, Tiannan Wang, Zhenxin Xiao, Yifan Hou, Ryan Cotterell, and Mrinmaya Sachan. Recurrentgpt: Interactive generation of (arbitrarily) long text, 2023.
- Mohammadreza Zolfaghari, Sadaf Singh, Ashish Jain, and Thomas Brox. Yt-temporal-180m: Large-scale video dataset for temporal reasoning. In *Proceedings of the IEEE/CVF Conference* on Computer Vision and Pattern Recognition (CVPR), 2021.