A Study of PHOC Spatial Region Configurations for Math Formula Retrieval

Matt Langsenkamp* ml2513@rit.edu Rochester Institute of Technology Rochester, New York, USA Bryan Amador* Rochester Institute of Technology Rochester, New York, USA ma2339@rit.edu Richard Zanibbi Rochester Institute of Technology Rochester, New York, USA rxzvcs@rit.edu

ABSTRACT

A Pyramidal Histogram Of Characters (PHOC) represents the spatial location of symbols as binary vectors. The vectors are composed of levels that split a formula into equal-sized regions of one or more types (e.g., rectangles or ellipses). For each region type, this produces a pyramid of overlapping regions, where the first level contains the entire formula, and the final level the finest-grained regions. In this work, we introduce concentric rectangles for regions, and analyze whether subsequent PHOC levels encode redundant information by omitting levels from PHOC configurations. As a baseline, we include a bag of words PHOC containing only the first whole-formula level. Finally, using the ARQMath-3 formula retrieval benchmark, we demonstrate that some levels encoded in the original PHOC configurations are redundant, that PHOC models with rectangular regions outperform earlier PHOC models, and that despite their simplicity, PHOC models are surprisingly competitive with the state-of-the-art. PHOC is not math-specific, and might be used for chemical diagrams, charts, or other graphics.

CCS CONCEPTS

• Information systems → Mathematics retrieval; Image search; Similarity measures; Content ranking; Content analysis and feature selection.

KEYWORDS

Pyramidal Histogram of Characters (PHOC), math formula retrieval, spatial retrieval, Math Information Retrieval (MIR)

ACM Reference Format:

1 INTRODUCTION

In Mathematical Information Retrieval (MIR) [11, 25], search is performed using both mathematical notation and text. In documents

Conference'17, July 2017, Washington, DC, USA

© 2023 Association for Computing Machinery.

ACM ISBN 978-1-4503-XXXX-X/18/06...\$15.00

https://doi.org/XXXXXXXXXXXXXXX

retrieval retrieval retrieval Level 1 Level 2 Level 2 Level 3

Figure 1: Pyramidal Histogram of Character (PHOC) Regions for the Word *retrieval*. Histograms or binary vectors are computed for regions obtained by evenly splitting the character sequence iteratively. The binary PHOC for 'r' in regions above (left-to-right, levels separated by spaces) is [1 10 110]

containing math, mathematical notation is most commonly represented using $\mathbb{E}T_{\mathbb{E}}X$ or an XML encoding (e.g., Presentation MathML). In this work we are concerned with queries consisting of a single formula. For example, when a user wants to learn or refind the name and definition of a formula (e.g., the Golden Ratio, $\frac{1+\sqrt{5}}{2}$). Our focus is this query-by-expression task.

We explore visual retrieval using only symbol labels and locations. This has the advantages of being close to how one might consider formulas when searching based on appearance without deeply considering their structure, and might be closer to how a non-expert may interpret formulas (e.g., where operations and their interaction is unknown). With a symbol-based visual model, formula retrieval may be performed directly using symbols from detected formula regions in a PDF, without the need to interpret formula structure [3].

The Pyramidal Histogram Of Characters (PHOC) was introduced by Almazán et al. [1, 2] for *word spotting* in images of handwritten text and text in natural scenes. The original motivation for PHOC was to retrieve words in the presence of OCR errors, by assigning characters to hierarchically-tiled spatial regions (see Figure 1). Avenoso et al. [4] modified PHOC to include vertical and horizontal directions for use in formula retrieval, obtaining symbol locations from Scalable Vector Graphics (SVG) files produced from &TEX using MathJax¹. Despite its simplicity, XY-PHOC scored within 8% of the top system and exceeding the baseline system by 1.4% for P'@10 in the ARQMath 2021 Formula Retrieval task [18]. The XY-PHOC model was later extended to include elliptical regions, and incorporate a simple form of inverse document frequency (IDF) in scoring [4, 13, 15].

In this work we adapt this PHOC model through the addition of concentric rectangle regions, and explore the effect of omitting region levels in PHOC vectors. We believe that some information in adjacent levels is redundant for formula retrieval. Also, omitting bits from levels allows less data to be stored in the inverted index

^{*}The first two authors contributed equally to this research.

Permission to make digital or hard copies of all or part of this work for personal or classroom use is granted without fee provided that copies are not made or distributed for profit or commercial advantage and that copies bear this notice and the full citation on the first page. Copyrights for components of this work owned by others than ACM must be honored. Abstracting with credit is permitted. To copy otherwise, or republish, to post on servers or to redistribute to lists, requires prior specific permission and/or a fee. Request permissions from permissions@acm.org.

¹https://www.mathjax.org/

used to retrieve PHOCs for symbols. The main research questions we seek to answer in this work are as follows.

- Is the addition of concentric rectangle regions beneficial for formula retrieval?
- (2) Does omitting even levels (i.e., levels 2,4,...) from PHOC vectors degrade retrieval effectiveness?
- (3) Does omitting all PHOC levels except for final levels with the largest number of regions impact retrieval effectiveness?

2 RELATED WORK

Math Formula Retrieval Models: The earliest formula retrieval systems indexed LATEX tokens, substituting certain LATEX structures with special tokens, and then performing retrieval with traditional textual vector space models such as TF-IDF [8, 19, 23, 28]. With this approach, variables and operators are indexed as if they were words in natural language.

Other approaches exploit the inherent visual and semantic graph structures of mathematics. Math can be modeled by graphs including operator trees (OPT), symbol layout trees (SLT), baseline structure trees (BST), and line-of-sight graphs (LOS) [6, 7, 12, 24, 26, 31]. Approaches such as Tangent[24] index formulas using pairs of SLT symbols with their distances or spatial relationships in the SLT. This technique was later extended to OPT and LOS graphs in Tangent-S and Tangent-V respectively [6, 7]. These graphs all describe relationships between symbols, and whether represent variables or operators, and by indexing symbol on can effectively retrieve using local context within formulas. Candidate formulas are retrieved based on symbol pairs, and custom sub-tree matching algorithms are used to re-rank the results.

Neural embedding models haven been applied to retrieve formulas [9, 17, 20, 29]. Tangent-CFT [17] embeds tuples of symbols in the formulas using their paths in SLT and OPT trees. Systems like MathBERT [20] and MathAMR [16] apply embeddings that also take context into consideration (e.g., surrounding text).

Formula retrieval models that directly use graph structures and neural embeddings have appealing aspects: graphs-based models utilize structure explicitly, and machine learning techniques automatically discover patterns that humans struggle to enumerate. However, both approaches also have drawbacks. When graph structures are used, additional functions are needed to score subgraph matches that can be difficult to interpret and design effectively. Embedding models can be expensive and time consuming to train, especially when using modern transformer architectures [5]. This does not mean we should abandon graph-based or embeddingbased models, but does strongly motivate continuing to explore new, simpler ways to represent formulas for search.

Pyramidal Histogram of Characters (PHOC): Pyramidal Histograms of Characters is a binary representation for character locations in words, first introduced to address the problem of wordspotting in handwritten document images [2]. A word image is split into horizontal regions of equal size, iteratively increasing the number of regions at each level of splitting. In Figure 1, this starts with the whole word (Level 1), then splitting into two halves (Level 2), then three horizontal regions (Level 3) and so on, which produces a pyramid of spatial regions within the word image. For each character in the word, its PHOC is a binary vector representing the regions containing that character. The model is simple, requiring only symbol labels and their ordering or spatial locations. Spatial locations for characters in images may be defined using connected component analysis in images [10], or symbol bounding boxes in vector graphics formats such as PDF [22] or SVG [4].

PHOC was expanded to two dimensions by Avenoso for use in formula retrieval and auto-completion in the XY-PHOC model used for the ARQMath-2 competition [4]. Avenoso added splits perpendicular to the Y-axis (Y direction) and used the horizontal span of characters centered at their centroid to determine region membership in SVG formula images. Splits were expanded to level 5 in both the X and Y direction. In this model, a formula PHOC vector **a** concatenates PHOCs for all individual symbols *s* in symbol vocabulary *V* in a fixed order.

Avenoso also modifies the cosine similarity function as shown in Equation 1 to use bit operations, and take advantage of the query vector being fixed for all candidates. In Equation 1 **a** and **b** are the formula query and formula candidate PHOC vectors respectively, while $|\cdot|_1$ represents the Hamming weight and \wedge is logical AND.

$$\cos(\mathbf{a}, \mathbf{b}) \stackrel{rank}{=} b\cos(\mathbf{a}, \mathbf{b}) = \frac{1}{\sqrt{|\mathbf{b}|_1}} |\mathbf{a} \wedge \mathbf{b}|_1 \tag{1}$$

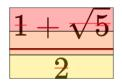
For the ARQMath 3 task, this work was extended to allow for new concentric ellipse regions, and the inclusion of inverse document frequencies for symbols. Ellipse regions were added to account for cases where the placement of symbols is inverted, for example x + y + z = 1 and 1 = z + y + x.

Figure 2 shows a formula split up to level 3 using horizontal and vertical splits, nested ellipses, and the concentric rectangles introduced in this paper as a new PHOC region type. To represent PHOC configurations, we use the notation of Langsenkamp et al. [13] where letters denote region type (x, y, r or o) and integers after letters indicate the level that the preceding sequence of region types (letters) are expanded to. For example, xy5 denotes a PHOC configuration in which vertically split regions and horizontally split regions are expanded to the fifth level. As another example, x2r7 vertically splits regions to the second level, and rectangular regions are expanded to the seventh level.

ARQMath Formula Retrieval Task: In 2020 the ARQMath competition was introduced to further the field of MIR [27]. The competition made use of data from Math Stack Exchange $(MSE)^2$, a popular mathematics question answering forum from 2010-2018 as the test collection. Queries where then taken from questions appearing on MSE in 2019, ensuring that no test questions appeared in the training set. Two tasks where established for ARQMath 1; an answer retrieval task and a formula retrieval task. The formula retrieval task asks participants to return the top 1000 formulas given a formula query taken from a test question post. Returned formulas from all participants where then pooled and evaluated for relevance by math undergraduate and graduate students, taking the context of the post containing a retrieved formula into account. The full ARQMath dataset contains around 28 million formulae; approximately 9.3 million formulas are visually unique. The AR-QMath competition was held in 2020, 2021, and 2022 denoted by

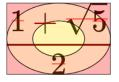
²https://math.stackexchange.com/

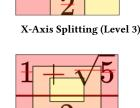
A Study of PHOC Spatial Region Configurations for Math Formula Retrieval



 $1+\sqrt{5}$

Y-Axis Splitting (Level 3)





Concentric Ellipses (Level 3)

Conc. Rectangles (Level 3)

Figure 2: PHOC Spatial Regions for the Golden Ratio. Shown is Level 3 for concentric ellipses, X and Y-Axis partitions, and concentric rectangles.

AQRMath-1, ARQMath-2, and ARQMath-3, respectively; each year taking a new set of test queries from the proceeding calendar year.

3 RECTANGULAR REGIONS AND LEVEL SKIPPING

Rectangular Regions: Originally horizontal and vertical regions (see Figure 2) were used for formula PHOCs. Concentric elliptical regions were later added to capture symmetry in symbol positions [13] (e.g., so that 'x+y' and 'y+x' can have similar/identical PHOCs). In this paper we introduce concentric rectangles: the nested rectangular regions capture similar information as the ellipses, and are less expensive to compute (roughly 50% faster for rectangles vs. ellipses). Figure 2 shows the difference between concentric rectangular regions and concentric elliptical regions.

Level Skipping: The pyramidal nature of PHOCs leads to subsequent levels often encoding similar spatial information to the preceedings level. To test whether or not all levels are needed, we produce configurations in which even levels are omitted and configurations in which all levels except for the very last one are omitted. These configurations are named *odd* and *last* configurations respectively. Figure 3 shows an R3 configuration, with green check-marks indicating the levels present in each of the R3-full, R3-odd and R3-last PHOC model. Note that the R3-full has 6 bits in total, while R3-odd has 4 bits, and R3-last has 3 bits.

4 EXPERIMENTAL SETUP AND RESULTS

To test whether some PHOC levels are redundant, we perform two experiments. First, we test for differences between various PHOC configurations and X1, which is the same as a Bag of Words (BoW), using precision@k metrics P'@10, P'@5, and P'@1, as well as MAP' and nDCG'@1000. Following ARQMath [14], we use the "prime" metrics introduced by Sakai [21], that considers only judged documents for scoring. Next, we test for differences when PHOC levels are omitted for 'odd' and 'last' PHOC configurations (see Figure 3) using the same metrics. Conference'17, July 2017, Washington, DC, USA

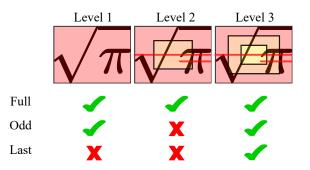


Figure 3: Concentric Rectangular 3-Level PHOC (R3) PHOC with levels shown left-to-right. Check marks indicate levels present in R3-full, R3-odd, and R3-last PHOC models.

Configuration Selection: The space of possible PHOC configurations is large. Considering our 4 different region types (X, Y, O and R) and pruning configurations with more than 64 bits (a word size on many modern machines), we find ourselves with 5620 possible configurations. Running indexing and retrieval with the full ARQMath [14] test collection takes around 5 hours on our systems, and so we cannot test all of these configurations. The purpose of this work is not to find the *best* possible PHOC configuration, but rather to analyze the information signals encoded within certain *levels*. Nonetheless, we need to choose some promising configurations for our analysis. To do this, we restrict the number of regions we will explore, as well as the amount of data indexed when selecting models, and perform a grid search to find three suitable configurations for study.

In our experiments we use PHOC configurations yr7, yr7o3 and x5y3r9. These were selected using a grid search over all combinations of X, Y, R, and O regions using at most 9 levels for each region type, and only odd levels for the maximum level. All configurations must also fit within 64 bits. In total there was 272 configurations. Each configuration was used to index the collection of evaluated formulas from the ARQMath [14] collection, and evaluated using the 2021 ARQMath Task 2 Topics. We then chose the configurations which had the best nDCG' @1000 (71.86%, y7r7) and P' @10 (48.97%, x5y3r9), the official ARQMath rank metrics, and wanted both deep and shallow rank metrics. Finally we took the mean-reciprocal rank of the system rankings for the two metrics, to identify configurations performing well for deep and shallow metrics: x5y3r9 and y7r7 were strongest here again. For additional information, we included the third-best model with reciprocal rank 56.25%, y7r7o3.

Level Skipping: To test the effect of skipping levels, even levels (i.e., 2, 4, etc.) were omitted. Odd levels were not skipped, in part because this matches the baseline X1 (bag of words) model. Configurations where only the final level for each region type was kept (i.e., the largest number of regions for each type) were also examined to observe how much information is provided in the final levels alone. By comparing all configurations with the bag of words, we can see whether adding spatial information yields significant differences, and by comparing configurations with omitted levels to the original configurations, we can observe whether subsequent

levels contain redundant information, and how the finest-grained region partitioning perform on their own.

Implementation. We take TREC run files produced by running our experiments, and load them into PyTerrier³ to perform our statistical analysis. PyTerrier also reports queries that perform better or worse relative to the baseline in each condition. We ran the experiments on a Ubuntu 20.04 machine with a 64 core Intel(R) Xeon(R) Gold 6326 CPU @ 2.90GHz, an NVIDIA A40 GPU and 3.5TB of disk space. An OpenSearch instance was instantiated on this system using 10 shards.

Results. All PHOC configurations are used to index the full ARQMath formula test collection, and 100 test queries were run from the 2022 ARQMath Task 2 topic file. We used Bonferronicorrected T-tests with a required significance level of p = 0.05 for each experiment. In Tables 1 and 2 we use an asterisk (*) to denote metrics which are statistically significant from the baseline.

In Table 1 we clearly see that all metrics are significantly higher than the BoW baseline for yr7, yr7o3 and x5y3r9. This provides strong evidence that adding spatial information to the BoW model is beneficial, as well as using rectangular regions. As seen in Table 3, this additional effectiveness requires an increase in storage, as each configuration stores more than 50 bits than the BoW. For example, the BoW index takes up 985.2 MB on disk compared to 3.5 GB for x5y3r9. While each of these configurations is significantly different than the BoW baseline, there is not as much difference amongst them. When using the next smallest model in terms of bits, yr7, as a baseline and testing for statistical significance we find that only x5y3r9 sees a significant decrease in metrics, and only for nDCG'and MAP'.

In Table 2, we see that for each full PHOC configuration, when compared with their corresponding odd-levels-only and last-level-only counterparts, omitting levels impacts metrics measured on full rankings, but is less likely to affect shallow precision-based metrics. yr7o3-last decreased by ~ 2.6 percent for P'@10 relative to yr7o3-full, which is notable as it was the only metric to see a significant change in regards to precision-based metrics. Even with this decrease for P'@10, yr7o3-last obtains the highest P'@1 out of all configurations, showing that even though there was a significant drop for P'@10, omitting all but the last level had little effect on precision overall. The final levels of each configuration will have the largest number and smallest region sizes, and thus will reward exact matches, which will tend to increase precision because exact matches are usually highly relevant.

When analysing metrics at lower ranks (nDCG' @1000 and MAP') we see multiple configurations where there is a significant decrease. yr7-odd, yr7-last, yr703-odd and yr703-last all produce lower nDCG' @1000 and MAP' scores, while x5y3r9-odd shows a decrease in nDCG' @1000. Compared to the shallow metrics we see a more consistent drop in metrics, especially with configurations which only keep the last level. This likely means that these early levels are important for collecting formulas which are partially relevant and may appear further down the ranking list. This makes sense: if a formula shares certain symbols with a query (e.g., for a specific fraction), but are in a different spatial locations, the lower levels will provide additional matches in their larger regions.

Table 1: Comparing Bag of Words (X1) and different PHOC configurations. * indicates statistically significant results.

Model	Levels	Bits	NDCG'	MAP'	P'@10	P'@5	P'@1
X1 (BoW)	Full		0.4651				
yr7	Full	55	0.6228*	0.4336*	0.6092*	0.6605*	0.8026*
yr7o3	Full	60	0.6227*	0.4338^{*}	0.6092*	0.6711*	0.7895*
x5y3r9	Full	64	0.5904*	0.4024^{*}	0.5974*	0.6816*	0.8026*

Table 2: Effects Of Level Skipping. Underlined models represent baselines. * indicates statistically significant results.

Model	Levels	Bits	NDCG'	MAP'	P'@10	P'@5	P'@1
yr7	Full	55	0.6228	0.4336	0.6092	0.6605	0.8026
yr7	Odd	31	0.6183	0.4282	0.6092	0.6632	0.7500
yr7	Last	14	0.5792*	0.3914*	0.5868	0.6447	0.7763
yr7o3	Full	60	0.6227	0.4338	0.6092	0.6711	0.7895
yr7o3	Odd	34	0.6180	0.4280	0.6053	0.6711	0.7763
yr7o3	Last	17	0.5837*	0.3945*	0.5829*	0.6526	0.8158
x5y3r9	Full	64	0.5904	0.4024	0.5974	0.6816	0.8026
x5y3r9	Odd	36	0.5833*	0.3989	0.5947	0.6711	0.8026
x5y3r9	Last	17	0.5813	0.3974	0.5961	0.6684	0.8026

Table 3: Index sizes and retrieval times for all models.

Model	Levels	Bits	Index Size (GB)	MRT (Seconds)
X1 (BoW)	Full	1	0.99	0.70
yr7	Full	55	2.6	0.76
yr7	Odd	31	2.1	0.77
yr7	Last	14	1.6	0.75
yr7o3	Full	60	3	0.76
yr7o3	Odd	34	2.3	0.75
yr7o3	Last	17	1.7	0.75
x5y3r9	Full	64	3.5	0.74
x5y3r9	Odd	36	2.4	0.72
x5y3r9	Last	17	1.8	0.74

Table 3 shows how index sizes on disk increase with the number of bits in a PHOC model. Retrieval times (MRT) are consistent across configurations, because in our implementation each symbol PHOC vector is stored and used for scoring in a 64 bit long integer within OpenSearch.

The best performing system for Task 2 in ARQMath-3 was Approach0 [30]; having scores of 72% for nDCG', 56.8% for MAP' and 68.8% for P'@10. The best PHOC-based model presented in this competition (xy7o4) scored 47.2% for nDCG', 30.9% for MAP' and 56.8% for P'@10. Our smallest full PHOC configuration tested (yr7) produces improvements of over 10% for nDCG' and MAP', and roughly 4% for P'@10. While xy7 has weaker effectiveness compared to Approach0 (reductions of 9.72%, 13.44%, and 7.88% for nDCG', MAP' and P'@10 respectively), these differences are smaller than expected given the simplicity of the PHOC model, which matches specific symbols in space without synonymns (e.g.,

³https://github.com/terrier-org/pyterrier

A Study of PHOC Spatial Region Configurations for Math Formula Retrieval

variable substitution) or weighting (e.g., symbol IDF). In contrast, A0 combines dense and sparse techniques in its retrieval model.

5 CONCLUSION

We introduce rectangular regions for PHOC math formula retrieval and analyze the effect of omitting levels in PHOC models. We demonstrate that rectangular regions help improve earlier PHOC models, and that the resulting models obtain strong results relative to state-of-the-art formula retrieval models in the ARQMath-3 formula retrieval task. We also show that while additional spatial information from PHOCs with larger numbers of levels is helpful, it is unnecessary to encode every level, as similar results can be obtained using fewer spatial regions. Future work includes applying PHOC models in neural embeddings and retrieval models.

ACKNOWLEDGMENTS

This work was partially supported by the Alfred P. Sloan Foundation under Grant No. G-2017-9827 and the National Science Foundation (USA) under Grant No. IIS-1717997.

REFERENCES

- Jon Almazán, Albert Gordo, Alicia Fornés, and Ernest Valveny. 2013. Handwritten Word Spotting with Corrected Attributes. In *ICCV*. IEEE Computer Society, 1017– 1024.
- [2] Jon Almazán, Albert Gordo, Alicia Fornés, and Ernest Valveny. 2014. Word Spotting and Recognition with Embedded Attributes. *IEEE Trans. Pattern Anal. Mach. Intell.* 36, 12 (2014), 2552–2566. https://doi.org/10.1109/TPAMI.2014.2339814
- [3] Robin Avenoso. 2021. Spatial vs. Graph-Based Formula Retrieval. Theses (May 2021). https://scholarworks.rit.edu/theses/10784
- [4] Robin Avenoso, Behrooz Mansouri, and Richard Zanibbi. 2021. XY-PHOC Symbol Location Embeddings for Math Formula Retrieval and Autocompletion. In Proceedings of the Working Notes of CLEF 2021 - Conference and Labs of the Evaluation Forum (CEUR Workshop Proceedings, Vol. 2936), Guglielmo Faggioli, Nicola Ferro, Alexis Joly, Maria Maistro, and Florina Piroi (Eds.). CEUR, Bucharest, Romania, 25–35. http://ceur-ws.org/Vol-2936/#paper-02 ISSN: 1613-0073.
- [5] Emily M. Bender, Timnit Gebru, Angelina McMillan-Major, and Shmargaret Shmitchell. 2021. On the Dangers of Stochastic Parrots: Can Language Models Be Too Big?. In FAccT '21: 2021 ACM Conference on Fairness, Accountability, and Transparency, Virtual Event / Toronto, Canada, March 3-10, 2021, Madeleine Clare Elish, William Isaac, and Richard S. Zemel (Eds.). ACM, 610–623. https://doi.org/ 10.1145/3442188.3445922
- [6] Kenny Davila Castellanos. 2017. Symbolic and Visual Retrieval of Mathematical Notation using Formula Graph Symbol Pair Matching and Structural Alignment.
- [7] Kenny Davila and Richard Zanibbi. 2017. Layout and Semantics: Combining Representations for Mathematical Formula Search. In Proceedings of the 40th International ACM SIGIR Conference on Research and Development in Information Retrieval, Shinjuku, Tokyo, Japan, August 7-11, 2017, Noriko Kando, Tetsuya Sakai, Hideo Joho, Hang Li, Arjen P. de Vries, and Ryen W. White (Eds.). ACM, 1165– 1168. https://doi.org/10.1145/3077136.3080748
- [8] Dallas J. Fraser, Andrew Kane, and Frank Wm. Tompa. 2018. Choosing Math Features for BM25 Ranking with Tangent-L. In Proceedings of the ACM Symposium on Document Engineering 2018, DocEng 2018, Halifax, NS, Canada, August 28-31, 2018. ACM, 17:1–17:10. https://doi.org/10.1145/3209280.3209527
- [9] Liangcai Gao, Zhuoren Jiang, Yue Yin, Ke Yuan, Zuoyu Yan, and Zhi Tang. 2017. Preliminary Exploration of Formula Embedding for Mathematical Information Retrieval: can mathematical formulae be embedded like a natural language? *CoRR* abs/1707.05154 (2017). arXiv:1707.05154 http://arxiv.org/abs/1707.05154
- [10] Suman K. Ghosh and Ernest Valveny. 2015. Query by string word spotting based on character bi-gram indexing. In *ICDAR*. IEEE Computer Society, 881–885.
- [11] Ferruccio Guidi and Claudio Sacerdoti Coen. 2016. A Survey on Retrieval of Mathematical Knowledge. Math. Comput. Sci. 10, 4 (2016), 409–427. https: //doi.org/10.1007/s11786-016-0274-0
- [12] Giovanni Yoko Kristianto, Goran Topic, and Akiko Aizawa. 2016. MCAT Math Retrieval System for NTCIR-12 MathIR Task.. In NTCIR.
- [13] Matt Langsenkamp, Behrooz Mansouri, and Richard Zanibbi. 2022. Expanding Spatial Regions and Incorporating IDF for PHOC-Based Math Formula Retrieval at ARQMath-3. In Proceedings of the Working Notes of CLEF 2022 - Conference and Labs of the Evaluation Forum, Bologna, Italy, September 5th - to - 8th, 2022 (CEUR Workshop Proceedings, Vol. 3180), Guglielmo Faggioli, Nicola Ferro, Allan

Hanbury, and Martin Potthast (Eds.). CEUR-WS.org, 63-82. http://ceur-ws.org/ Vol-3180/paper-04.pdf

- [14] Behrooz Mansouri, Vít Novotný, Anurag Agarwal, Douglas W. Oard, and Richard Zanibbi. 2022. Overview of ARQMath-3 (2022): Third CLEF Lab on Answer Retrieval for Questions on Math. In Experimental IR Meets Multilinguality, Multimodality, and Interaction - 13th International Conference of the CLEF Association, CLEF 2022, Bologna, Italy, September 5-8, 2022, Proceedings (Lecture Notes in Computer Science, Vol. 13390), Alberto Barrón-Cedeño, Giovanni Da San Martino, Mirko Degli Esposti, Fabrizio Sebastiani, Craig Macdonald, Gabriella Pasi, Allan Hanbury, Martin Potthast, Guglielmo Faggioli, and Nicola Ferro (Eds.). Springer, 286–310. https://doi.org/10.1007/978-3-031-13643-6_20
- [15] Behrooz Mansouri, Vít Novotný, Anurag Agarwal, Douglas W. Oard, and Richard Zanibbi. 2022. Overview of ARQMath-3 (2022): Third CLEF Lab on Answer Retrieval for Questions on Math (Working Notes Version). In Proceedings of the Working Notes of CLEF 2022 - Conference and Labs of the Evaluation Forum, Bologna, Italy, September 5th - to - 8th, 2022 (CEUR Workshop Proceedings, Vol. 3180), Guglielmo Faggioli, Nicola Ferro, Allan Hanbury, and Martin Potthast (Eds.). CEUR-WS.org, 1–27. http://ceur-ws.org/Vol-3180/paper-01.pdf
- [16] Behrooz Mansouri, Douglas W Oard, and Richard Zanibbi. 2021. DPRL Systems in the CLEF 2022 ARQMath Lab: Introducing MathAMR for Math-Aware Search. Proceedings of the Working Notes of CLEF 2022 (2021), 5–8.
- [17] Behrooz Mansouri, Shaurya Rohatgi, Douglas W. Oard, Jian Wu, C. Lee Giles, and Richard Zanibbi. 2019. Tangent-CFT: An Embedding Model for Mathematical Formulas. In Proceedings of the 2019 ACM SIGIR International Conference on Theory of Information Retrieval, ICTIR 2019, Santa Clara, CA, USA, October 2-5, 2019, Yi Fang, Yi Zhang, James Allan, Krisztian Balog, Ben Carterette, and Jiafeng Guo (Eds.). ACM, 11–18. https://doi.org/10.1145/3341981.3344235
- [18] Behrooz Mansouri, Richard Zanibbi, Douglas W. Oard, and Anurag Agarwal. 2021. Overview of ARQMath-2 (2021): Second CLEF Lab on Answer Retrieval for Questions on Math. In Experimental IR Meets Multilinguality, Multimodality, and Interaction - 12th International Conference of the CLEF Association, CLEF 2021, Virtual Event, September 21-24, 2021, Proceedings (Lecture Notes in Computer Science, Vol. 12880), K. Selçuk Candan, Bogdan Ionescu, Lorraine Goeuriot, Birger Larsen, Henning Müller, Alexis Joly, Maria Maistro, Florina Piroi, Guglielmo Faggioli, and Nicola Ferro (Eds.). Springer, 215–238. https://doi.org/10.1007/978-3-030-85251-1_17
- [19] Bruce R. Miller and Abdou Youssef. 2003. Technical Aspects of the Digital Library of Mathematical Functions. Ann. Math. Artif. Intell. 38, 1-3 (2003), 121–136. https://doi.org/10.1023/A:1022967814992
- [20] Shuai Peng, Ke Yuan, Liangcai Gao, and Zhi Tang. 2021. MathBERT: A Pre-Trained Model for Mathematical Formula Understanding. CoRR abs/2105.00377 (2021). arXiv:2105.00377 https://arXiv.org/abs/2105.00377
- [21] Tetsuya Sakai and Noriko Kando. 2008. On information retrieval metrics designed for evaluation with incomplete relevance assessments. *Inf. Retr.* 11, 5 (2008), 447– 470. https://doi.org/10.1007/s10791-008-9059-7
- [22] Ayush Kumar Shah, Abhisek Dey, and Richard Zanibbi. 2021. A Math Formula Extraction and Evaluation Framework for PDF Documents. In *Document Analysis* and Recognition – ICDAR 2021, Josep Lladós, Daniel Lopresti, and Seiichi Uchida (Eds.). Vol. 12822. Springer International Publishing, Cham, 19–34. https:// doi.org/10.1007/978-3-030-86331-9_2 Series Title: Lecture Notes in Computer Science.
- [23] Petr Sojka and Martin Líska. 2011. The art of mathematics retrieval. In Proceedings of the 2011 ACM Symposium on Document Engineering, Mountain View, CA, USA, September 19-22, 2011, Matthew R. B. Hardy and Frank Wm. Tompa (Eds.). ACM, 57–60. https://doi.org/10.1145/2034691.2034703
- [24] David Stalnaker and Richard Zanibbi. 2015. Math expression retrieval using an inverted index over symbol pairs, Eric K. Ringger and Bart Lamiroy (Eds.). San Francisco, California, USA, 940207. https://doi.org/10.1117/12.2074084
- [25] Richard Zanibbi and Dorothea Blostein. 2012. Recognition and retrieval of mathematical expressions. Int. J. Document Anal. Recognit. 15, 4 (2012), 331–357. https://doi.org/10.1007/s10032-011-0174-4
- [26] Richard Zanibbi, Dorothea Blostein, and James R. Cordy. 2001. Baseline structure analysis of handwritten mathematics notation. *Proceedings of Sixth International Conference on Document Analysis and Recognition* (2001), 768–773.
- [27] Richard Zanibbi, Douglas W. Oard, Anurag Agarwal, and Behrooz Mansouri. 2020. Overview of ARQMath 2020 (Updated Working Notes Version): CLEF Lab on Answer Retrieval for Questions on Math. In Working Notes of CLEF 2020 -Conference and Labs of the Evaluation Forum, Thessaloniki, Greece, September 22-25, 2020 (CEUR Workshop Proceedings, Vol. 2696), Linda Cappellato, Carsten Eickhoff, Nicola Ferro, and Aurélie Névéol (Eds.). CEUR-WS.org. http://ceurws.org/Vol-2696/paper_271.pdf
- [28] Richard Zanibbi and Bo Yuan. 2011. Keyword and image-based retrieval of mathematical expressions. In Document Recognition and Retrieval XVIII, part of the IS&T-SPIE Electronic Imaging Symposium, San Jose, CA, USA, January 26-27, 2011, Proceedings (SPIE Proceedings, Vol. 7874), Gady Agam and Christian Viard-Gaudin (Eds.). SPIE, 78740I. https://doi.org/10.1117/12.873312
- [29] Wei Zhong, Yuqing Xie, and Jimmy Lin. 2022. Applying Structural and Dense Semantic Matching for the ARQMath Lab 2022, CLEF. In Proceedings of the

Working Notes of CLEF 2022 - Conference and Labs of the Evaluation Forum, Bologna, Italy, September 5th - to - 8th, 2022 (CEUR Workshop Proceedings, Vol. 3180), Guglielmo Faggioli, Nicola Ferro, Allan Hanbury, and Martin Potthast (Eds.). CEUR-WS.org. 147-170. https://ceur-ws.org/Vol-3180/paper-09.pdf

- CEUR-WS.org, 147–170. https://ceur-ws.org/Vol-3180/paper-09.pdf
 [30] Wei Zhong, Yuqing Xie, and Jimmy Lin. 2022. Applying Structural and Dense Semantic Matching for the ARQMath Lab 2022, CLEF. Proceedings of the Working Notes of CLEF 2022 (2022), 5–8.
- [31] Wei Zhong, Xinyu Zhang, Ji Xin, Richard Zanibbi, and Jimmy Lin. 2021. Approach Zero and Anserini at the CLEF-2021 ARQMath Track: Applying Substructure

Search and BM25 on Operator Tree Path Tokens. In Proceedings of the Working Notes of CLEF 2021 - Conference and Labs of the Evaluation Forum, Bucharest, Romania, September 21st - to - 24th, 2021 (CEUR Workshop Proceedings, Vol. 2936), Guglielmon Faggioli, Nicola Ferro, Alexis Joly, Maria Maistro, and Florina Piroi (Eds.). CEUR-WS.org, 133–156. http://ceur-ws.org/Vol-2936/paper-09.pdf

Received 20 February 2007; revised 12 March 2009; accepted 5 June 2009