A Multi-Task and Multi-Label Classification Model for Implicit Discourse Relation Recognition

Nelson Filipe Costa and Leila Kosseim Computational Linguistics at Concordia (CLaC) Laboratory Department of Computer Science and Software Engineering Concordia University, Montréal, Québec, Canada nelsonfilipe.costa@mail.concordia.ca leila.kosseim@concordia.ca

Abstract

In this work, we address the inherent ambiguity in Implicit Discourse Relation Recognition (IDRR) by introducing a novel multi-task classification model capable of learning both multi-label and single-label representations of discourse relations. Leveraging the DiscoGeM corpus, we train and evaluate our model on both multi-label and traditional single-label classification tasks. To the best of our knowledge, our work presents the first truly multi-label classifier in IDRR, establishing a benchmark for multi-label classification and achieving SOTA results in single-label classification on Disco-GeM. Additionally, we evaluate our model on the PDTB 3.0 corpus for single-label classification without any prior exposure to its data. While the performance is below the current SOTA, our model demonstrates promising results indicating potential for effective transfer learning across both corpora.

1 Introduction

Discourse analysis is responsible for understanding the relations of coherence between segments of a text. While different frameworks have been proposed for the analysis of discourse, one of the most widely used ones is the Penn Discourse Treebank (PDTB) (Miltsakaki et al., 2004; Prasad et al., 2008a). In the PDTB framework, a discourse relation is established between two textual segments (called arguments) either explicitly, through the use of a discourse connective, or implicitly when there is no connective. The sense of the relation is then determined from a list of 36 senses organized hierarchically according to three levels of sense granularity (Prasad et al., 2019). The first level has four broad senses and the following levels have subsequently more detailed senses. At the implicit level, the recognition of the sense of the relation - known as implicit discourse relation recognition (IDRR) - remains arguably the hardest

task in discourse analysis. This comes as a result of the inherently subjective nature of the task, where even trained human annotators find it difficult to agree on the sense annotation of implicit discourse relations (Rohde et al., 2016; Scholman and Demberg, 2017; Hoek et al., 2021).

In fact, such ambiguity is present in most tasks where language is concerned, since different language constructs can carry different meanings or interpretations (Poesio, 2020; Basile et al., 2021; Jiang and de Marneffe, 2022). Yet, most NLP classification tasks are established on the idea that a single gold label should exist and neglect that there could be genuine human variation in labeling due to disagreement, subjective interpretation or the existence of multiple plausible answers (Pavlick and Kwiatkowski, 2019; Uma et al., 2021; Plank, 2022). In the field of discourse, the idea that discourse annotation can often be ambiguous is not new (Stede, 2008) and has been recently highlighted by the difficulties in establishing a clear mapping between implicit discourse relations across frameworks (Demberg et al., 2019; Costa et al., 2023).

For this reason, a growing body of work is considering the disagreement between humans annotators not as noise, but as an opportunity to enhance the accuracy and relevance of NLP models by capturing the complexity of human interpretations and biases (Nie et al., 2020; Uma et al., 2020; Fornaciari et al., 2021; van der Meer et al., 2024). This new perspective has lead to a recent paradigm shift in implicit discourse annotation. For instance, rather than relying on expert annotators to find a single gold label for each implicit relation, the DiscoGeM corpus (Scholman et al., 2022a) crowdsourced this task to multiple people to obtain a distribution of labels for each relation following the PDTB 3.0 framework (Prasad et al., 2019).

In this work, we try to capture the inherent ambiguity in IDRR with a novel multi-task implicit discourse relation classification model capable of learning both multi-label and single-label representations of discourse relations. We train our model on the DiscoGeM corpus (Scholman et al., 2022a) and evaluate it both on a multi-label classification task and a traditional single-label classification task. To the best of our knowledge, we are the first to develop a truly multi-label classifier for IDRR and to create a benchmark for multi-label IDRR classification. We then evaluate our model on single-label classification using the DiscoGeM corpus where we achieve SOTA results. Finally, to compare our work with most approaches in IDRR, we evaluate our model on single-label classification using the PDTB 3.0 corpus without any prior exposure to its data. Although below SOTA, we still show competitive and promising results with a model that has never seen PDTB 3.0 data in its training.

2 Previous Work

The emergence of transformer-based models (Vaswani et al., 2017) has lead to a significant improvement in performance across all NLP tasks and in IDRR in particular. While traditional model would rely on recurrent neural networks (Shi and Demberg, 2019a; Liang et al., 2020; Wu et al., 2022), recent models try to either leverage the power of pre-trained language models through fine-tuning (Kishimoto et al., 2020; Long and Webber, 2022; Liu and Strube, 2023; Wu et al., 2023) or large language models through prompt-tuning (Zhou et al., 2022; Zhao et al., 2023; Chan et al., 2023). Yet, we are quickly saturating the performance of our models.

This can be attributed to the fact that current approaches to IDRR rely on the principle that there should be a single ground truth in the interpretation of implicit discourse relations (Aroyo and Welty, 2013, 2015; Dumitrache et al., 2019). However, this is an inherently ambiguous task, often with possible multiple interpretations (Rohde et al., 2016; Scholman and Demberg, 2017; Hoek et al., 2021). A new line of work has tried to capture this source of ambiguity by pioneering new discourse annotated corpora capturing a distribution of sense labels per relation instead of single reference label (Yung et al., 2019; Pyatkin et al., 2020; Scholman et al., 2022a,b; Pyatkin et al., 2023). Recent works have tried to leverage the potential of such multi-labelled discourse relations for the IDRR task (Yung et al., 2022; Pyatkin et al., 2023; Costa and Kosseim, 2024). However, even if trained on multi-

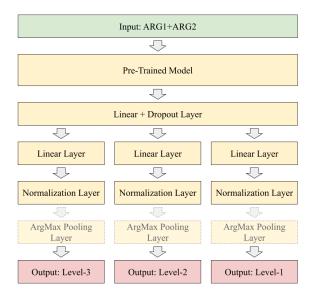


Figure 1: Our model takes as input a discourse argument pair and generates three outputs: one for each sense level in the PDTB 3.0 framework. In the multi-label setting the output is a normalized vector of probabilities over the existing labels at each level, while in the single-label setting the output is the label (selected by the pooling layer in faded colors) with the highest probability score.

labelled data, these models would still predict a single-label sense per relation. Another line of work, tries to leverage the 4.9% of implicit discourse relations in the PDTB 3.0 corpus (Prasad et al., 2019) annotated with two senses to developed classification models capable of predicting up to two senses per relation (Long et al., 2024). Yet, no previous work truly captures the full multi-label distribution of possible senses in implicit discourse relation recognition.

Although this concept is still in its early stages for IDRR, other fields of NLP (Nie et al., 2020; Uma et al., 2020; Fornaciari et al., 2021; van der Meer et al., 2024) and even computer vision (Rodrigues and Pereira, 2018; Peterson et al., 2019) have already started to take advantage of the potential information gain in using multi-labelled data to better capture human inference.

3 Our Approach

In this work we propose a multi-task classification model capable of predicting all three sense levels in the PDTB 3.0 framework. Figure 1 shows the architecture of our model, which is based on a pretrained language model. The pre-trained model takes as input a concatenated pair of discourse arguments (ARG1+ARG2) and generates an embedding for the argument pair that is then passed to a linear and dropout layer, before being fed to three separate classification heads for each of the three sense levels in the PDTB 3.0 framework. In the multi-label classification setting the classification head of each level outputs a normalized vector of predicted probabilities for each label at the corresponding sense level, while in the single-label classification setting we added a pooling layer that selects the label with the highest probability score as the predicted sense at the corresponding level.

We used the Adam optimization algorithm (Kingma and Ba, 2015) to minimize the loss function of our model, which we calculated as the sum of the loss function of each classification head in our model as follows:

$$loss(x,y) = \sum_{h}^{3} loss^{h}(x,y)$$
(1)

where $h \in \{1, 2, 3\}$ represents the classification head responsible for predicting the level-*h* sense of each discourse relation. To compute the loss of each classification head we used two different functions, depending on whether we train our model on multi-label or single-label classification.

3.1 Multi-Label Classification

To evaluate our model in the multi-label classification task, we use the Jensen-Shannon (JS) distance (Lin, 1991) which measures the similarity between a predicted and a target distribution. This metric is often used in other works involving predicting human multi-label annotations in NLP (Nie et al., 2020; Pyatkin et al., 2023; van der Meer et al., 2024). To calculate the loss in this setting, we chose the mean absolute error (MAE) loss function as it leads to smaller JS distances (see Section 5.1).

The loss function of each classification head h in Equation 1 is calculated as:

$$loss^{h}(x,y) = \frac{1}{NC^{h}} \sum_{n=1}^{N} \sum_{i=1}^{C^{h}} |x_{n,i}^{h} - y_{n,i}^{h}| \quad (2)$$

where x^h is the predicted probability distribution of the classification head h, y^h is the corresponding target distribution, C^h are the number of senses at the corresponding sense level-h and N is the number of instances in each batch.

3.2 Single-Label Classification

To evaluate our model in the single-label classification task, we calculate the weighted F1-score between the label with the highest score in the predicted probability distribution and the label with the highest score in the corresponding target distribution. To calculate the loss in this setting, we used the cross-entropy (CE) loss function as it emphasizes the correct classification of the highest probability sense label and leads to better F1-scores (see Section 5.1).

The loss function of each classification head h in Equation 1 is calculated as:

$$loss^{h}(x,y) = -\frac{1}{N} \sum_{n=1}^{N} \sum_{c=1}^{C^{h}} log\left(\frac{e^{x_{n,c}^{h}}}{\sum_{i=1}^{C^{h}} e^{x_{n,i}^{h}}}\right) y_{n,c}^{h}$$
(3)

where x^h is the predicted probability distribution of the classification head h, y^h is the corresponding target distribution, C^h are the number of senses at the corresponding sense level-h and N is the number of instances in each batch.

4 Data Preparation

In this work, we used two different discourse annotated corpora: the DiscoGeM corpus¹ (Scholman et al., 2022a) and the PDTB 3.0 (Prasad et al., 2019). The model was trained exclusively on the DiscoGeM corpus and evaluated on both the Disco-GeM (for multi and single-label classification) and on the PDTB 3.0 (for single-label classification). Although they follow different annotation methodologies and cover different textual genres, both corpora follow the same discourse framework (Webber et al., 2019). This allowed us to train a single classification model capable of working effectively with both corpora.

4.1 Multi-Label Classification

To train, validate and test our multi-label IDRR model, we used the DiscoGeM corpus (Scholman et al., 2022a). The corpus contains 6,807 inter-sentential implicit discourse relations following the PDTB 3.0 framework guidelines (Webber et al., 2019) distributed across four different genres: 2,800 implicit discourse relations in political texts, 3,060 in literary texts, 645 in encyclopedic texts and 302 implicit discourse relations extracted from the PDTB 3.0 corpus (Prasad et al., 2019) itself.

Instead of relying on expert annotators to identify a single sense label for each implicit discourse relation, each relation in the DiscoGeM corpus was

¹https://github.com/merelscholman/DiscoGeM

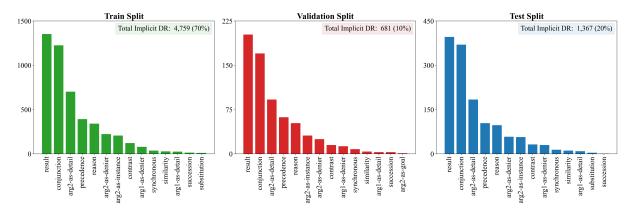


Figure 2: Distribution of majority sense labels (the sense with the highest score of the discourse relation) across all splits of the DiscoGeM corpus.

annotated by at least 10 laypeople. Each person was asked to insert a discourse connective between the two arguments of a relation from which the authors then inferred the associated senses in the PDTB 3.0^2 . Through this method, the authors were able to capture a multi-label distribution across 27 different senses for each relation.

The DiscoGeM corpus also includes two options of argument spans for each discourse relation: one with only the arguments and another with the arguments and additional textual context. In this work we considered only the arguments without the additional context as the use of the arguments alone was already shown to perform better in classification tasks (Costa and Kosseim, 2024). Contrary to the common approach in single-label IDRR classification, we kept all three sense levels when possible instead of only the first two. When there is no third-level sense, we selected the second-level as a replacement. In order to follow the standard 14-label set of second-level senses for IDRR classification in the PDTB 3.0 proposed by Kim et al. (2020), we removed the less represented secondlevel senses from our data which we then normalized following the L1 norm to keep the relative distances. Note, however, that we could not use the CAUSE+BELIEF sense from the standard set since it was not included in the DiscoGeM corpus. Instead, we replaced it by the SIMILARITY sense as it was the most represented sense from the ones not included in the standard set.

Finally, we split 70% of the data for training, 10% for validation and 20% for testing, while trying to keep the same distribution of senses across all data splits - as shown in Figure 2. To prevent data contamination on the single-label classification task (see Section 4.2), we forced all 16 relations taken from sections 21-23 of the PDTB 3.0 corpus to be included only on the test set of this multi-label classification task.

4.2 Single-Label Classification

In the single-label classification setting, we explore the efficiency of our model on the classical singlelabel classification task. To do so, we evaluate our multi-label model on different partitions of the PDTB 3.0 corpus (Prasad et al., 2019). The PDTB 3.0 corpus was annotated by expert annotators and consists of 53,631 discourse relations extracted from Wall Street Journal news articles from which 21,827 are implicit discourse relations.

While most of the relations were annotated with a single sense, 1,075 (4.9%) of the implicit discourse relations were annotated with two senses since a consensus could not be found. The common approach in single-label IDRR is to either consider only the first label of these instances, or to treat both labels as different instances (Kim et al., 2020). In this work, we considered only the first label. Following common practice, we also evaluated our model on only first and second-level senses. Due to data sparsity for some senses at the second-level, Kim et al. (2020) proposed a standardized classification set of 14 second-level senses for which there were at least 100 instances in the PDTB 3.0 corpus - similar to the standardized set of 11 second-level senses proposed by Lin et al. (2009) for the PDTB 2.0 corpus (Prasad et al., 2008b). However, as mentioned in Section 4.1, the DiscoGeM corpus did not annotate the second-level CAUSE+BELIEF sense in the proposed standardized set, so we replaced it by the SIMILARITY sense.

²except for the BELIEF and the SPEECH-ACT secondlevel senses which were harder to distinguish reliably.

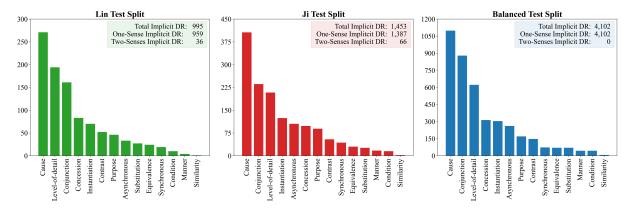


Figure 3: Distribution of sense labels across all three generated test sets. For relations annotated with two senses, we kept only the first sense.

Based on the adapted set of 14 second-level senses we generated two test sets following the typically used Lin (Lin et al., 2009) and Ji (Ji and Eisenstein, 2015) partitions. The former uses section 23 in the PDTB 3.0 corpus as the test set, while the latter uses sections 21-22. These amount to 995 and 1,453 implicit discourse relations, respectively. However, since recent works highlighted the limitations of using such small test sets to draw meaningful conclusions (Shi and Demberg, 2017; Kim et al., 2020), we also generate a balanced third test set made of 4,365 (20% of the total 21,827) relations annotated with a single sense and following the second-level sense distribution of the PDTB 3.0 corpus. Figure 3 shows the distribution of secondlevel senses across all three test sets.

Finally, we also evaluated our model in the single-label classification task using the majority first and second-level senses of the test set previously generated from the DiscoGeM corpus for the multi-label classification task (see Section 4.1).

5 Experiments

In order to obtain the best performance in terms of lower JS distances for the multi-label classification task and in terms of higher weighted F1-scores for the single-label classification task, we evaluated different configurations of our classification model (see Fig. 1) on the DiscoGeM validation set (see Fig. 2). All of the reported results are the average scores of three different runs with different random starts for 10 epochs and with a batch size of 16.

We ran all of our experiments on a 32-core compute node with 512GB of RAM and all of the code used in this paper, as well as the individual results of all of the experiments discussed in this section, can be found on GitHub³.

5.1 Model Selection

We first evaluated how the choice of the pre-trained model as backbone of our model impacted our results. Starting with the claim that models pretrained with a next sentence prediction (NSP) objective lead to better results in the IDRR task (Shi and Demberg, 2019b), we evaluated the performance of using BERT (Devlin et al., 2019) as the backbone of our model. We then compared it against using RoBERTa (Liu et al., 2019), which was used in recent works on single-label IDRR (Long and Webber, 2022; Liu and Strube, 2023) and was not pre-trained on NSP. We also experimented with distilled versions of both models (Sanh et al., 2019). All pre-trained models were initialized in their base configuration from the pre-trained checkpoint of Hugging Face⁴. Finally, while experimenting with different pre-trained models, we also evaluated how the performance of each configuration varied with respect to the chosen loss function. Table 1 shows the results of all four configurations with a MAE (see Equation 2) and a CE (see Equation 3) loss function.

Comparing the results of using BERT against RoBERTa in Table 1, we notice that for both loss functions the RoBERTa model outperforms BERT both in terms of lower JS distances in the multilabel setting and higher F1-scores in the singlelabel setting across all sense levels. This led us to believe that the NSP training objective does not necessarily lead to better results in IDRR. We also notice that both RoBERTa and BERT models outperform their distilled versions across all metrics.

³https://anonymous-link

⁴https://huggingface.co/models

| Model | Loss | JS Distance | | | F1-Score | | |
|---------------|------|-------------------|-------------------|-------------------|------------------|------------------|------------------|
| | | Level-1 | Level-2 | Level-3 | Level-1 | Level-2 | Level-3 |
| BERT | MAE | 0.314 ± 0.004 | 0.461 ± 0.007 | 0.535 ± 0.004 | 63.34 ± 1.41 | 46.44 ± 0.82 | 39.20 ± 1.82 |
| | CE | 0.328 ± 0.004 | 0.563 ± 0.002 | 0.634 ± 0.004 | 63.49 ± 1.38 | 51.42 ± 0.58 | 47.65 ± 0.92 |
| DistilBERT | MAE | 0.330 ± 0.006 | 0.472 ± 0.003 | 0.543 ± 0.003 | 61.29 ± 0.96 | 39.29 ± 0.66 | 31.75 ± 0.55 |
| | CE | 0.341 ± 0.005 | 0.571 ± 0.006 | 0.639 ± 0.003 | 60.28 ± 0.58 | 45.55 ± 1.52 | 41.19 ± 1.50 |
| RoBERTa | MAE | 0.304 ± 0.010 | 0.448 ± 0.006 | 0.530 ± 0.004 | 65.12 ± 1.20 | 51.81 ± 1.54 | 42.99 ± 1.09 |
| | CE | 0.317 ± 0.003 | 0.561 ± 0.003 | 0.630 ± 0.005 | 65.48 ± 0.82 | 53.51 ± 0.39 | 49.55 ± 0.11 |
| DistilRoBERTa | MAE | 0.318 ± 0.001 | 0.463 ± 0.003 | 0.539 ± 0.004 | 61.30 ± 0.38 | 42.75 ± 1.63 | 34.96 ± 1.29 |
| | CE | 0.329 ± 0.002 | 0.564 ± 0.005 | 0.636 ± 0.003 | 65.02 ± 0.69 | 52.83 ± 0.71 | 47.94 ± 0.88 |

Table 1: Results of experimenting with different pre-trained models and different loss functions both at the multilabel classification task (JS distance) and the single-label classification task (F1-scores). Values in bold show the best score for each metric.

Finally, the results in Table 1 also show that the choice of loss function plays an important role in the multi and single-label tasks. Training our model with the MAE loss function leads to lower JS distances in all configurations. Conversely, training our model with the CE loss function leads to better F1-scores. Since the MAE loss focuses on minimizing the absolute difference between all senses in the predicted and target vector, it leads to predictions that on average are closer to the target distribution. On the other hand, the CE loss focuses on the correct classification of the highest probability sense, which helps predict the most likely sense in the target distribution. Therefore, training our model with the MAE loss function leads to lower JS distances and is better suited for the multi-label classification task, whereas training our model with the CE loss function leads to higher F1-scores and is better suited for the single-label classification task.

5.2 Fine-Tuning

Choosing RoBERTa as the backbone of our model, we trained it separately for the multi-label classification task using the MAE loss function and for the single-label classification task using the CE loss function. To fine-tune it, we experimented with different learning rates in each setting and with linear and cosine annealing (Loshchilov and Hutter, 2017) decay functions for the two best performing learning rates. Table 2 shows the result of fine-tuning our model with the MAE loss function.

Even though the focus of Table 2 lies on the performance in terms of lower JS distances, it is clear that across all metrics there is a clear increase in performance when training our model with a learning rate of $lr = 1e^{-5}$ and $lr = 5e^{-6}$. For this reason we trained our model with the linear and cosine annealing decay functions for these two learning rates. The linear decay function was set to linearly decay the learning rate during the first 5 epochs to a final value of half of the original learning rate and the cosine annealing decay function was set to vary between the original learning rate and half of its value for two complete periods during the 10 epochs. Based on the results in Table 2 we found that the warm restart mechanism of the cosine annealing function with a learning rate $lr = 1e^{-5}$ achieved the overall best results. We conducted the same study⁵ using the CE loss function and found that the same two learning rates, $lr = 1e^{-5}$ and $lr = 5e^{-6}$ led to the best results and that the learning rate $lr = 1e^{-5}$ with a cosine annealing decay also achieved the overall best performance.

6 Results

We split our final results for multi and single-label implicit discourse relation recognition in two tables: Table 3 shows our results on the test set of the DiscoGeM corpus in the multi and single-label classification task; while Table 4 shows our results on the different test splits (see Section 4.2) of the PDTB 3.0 corpus in the single-label classification task. The only difference between the multi and single-label classification models is that the first was trained with the MAE loss function and the second with the CE loss function (see Section 3).

Since we could not find any other work on multilabel IDRR classification to compare our results, we created a random predictor to use as baseline. In order to predict a probability distribution over all the senses at each sense level, our baseline predicts a single sense for each of the three levels ten times

⁵The results of all experiments are available on our GitHub repository: https://anonymous-link

| LR Decay | Decer | | JS Distance | | F1-Score | | | |
|-----------|--------|-------------------|-------------------|-------------------|------------------|------------------|------------------|--|
| | Decay | Level-1 | Level-2 | Level-3 | Level-1 | Level-2 | Level-3 | |
| $1e^{-4}$ | _ | 0.386 ± 0.004 | 0.509 ± 0.003 | 0.569 ± 0.005 | 36.20 ± 2.95 | 21.43 ± 1.45 | 10.01 ± 2.09 | |
| $5e^{-5}$ | _ | 0.339 ± 0.041 | 0.478 ± 0.039 | 0.554 ± 0.016 | 61.49 ± 3.45 | 44.88 ± 3.83 | 36.21 ± 5.74 | |
| | | 0.304 ± 0.010 | 0.448 ± 0.006 | 0.530 ± 0.004 | 65.12 ± 1.20 | 51.81 ± 2.54 | 42.99 ± 2.09 | |
| $1e^{-5}$ | Linear | 0.305 ± 0.009 | 0.459 ± 0.007 | 0.547 ± 0.004 | 64.58 ± 1.79 | 48.84 ± 1.19 | 37.22 ± 1.17 | |
| | CosAn | 0.299 ± 0.004 | 0.447 ± 0.008 | 0.529 ± 0.008 | 65.62 ± 0.94 | 51.17 ± 1.03 | 41.57 ± 0.51 | |
| | | 0.303 ± 0.006 | 0.461 ± 0.005 | 0.548 ± 0.005 | 65.18 ± 0.88 | 48.36 ± 1.09 | 39.25 ± 0.50 | |
| $5e^{-6}$ | Linear | 0.315 ± 0.006 | 0.480 ± 0.007 | 0.566 ± 0.007 | 61.12 ± 0.64 | 42.17 ± 1.15 | 34.39 ± 0.89 | |
| | CosAn | 0.306 ± 0.003 | 0.469 ± 0.002 | 0.558 ± 0.004 | 60.83 ± 1.10 | 43.07 ± 2.90 | 35.04 ± 1.67 | |
| $1e^{-6}$ | | 0.348 ± 0.003 | 0.522 ± 0.005 | 0.613 ± 0.003 | 41.57 ± 2.38 | 30.74 ± 1.42 | 21.69 ± 3.02 | |

Table 2: Results of experimenting with different learning rates and decay functions both at the multi-label classification task (JS distance) and the single-label classification task (F1-scores). Values in bold show the best score for each metric.

per discourse relation. The probability at each time of predicting a given sense is proportional to its relative frequency in the entire DiscoGeM corpus. The ten predictions are then added together and divided by ten to get a probability distribution for each sense level. The performance of this model on the test set of the DiscoGeM corpus is used as our baseline for the multi and single-label classification tasks in Table 3.

We also compared our results to the two works we could find on single-label classification using the DiscoGeM corpus (Yung et al., 2022; Costa and Kosseim, 2024). Yung et al. (2022) used a BMGF-RoBERTa model (Liu et al., 2021) and trained and tested it on both the DiscoGeM and the PDTB 3.0 corpora at the level-2 single-label classification task⁶. When training with the DiscoGeM corpus, they generate ten single-label instances for each implicit discourse relation proportional to the distribution of senses in the original multi-label instance. Once they converted all multi-label instances to single-label instances, they then proceed with a traditional single-label classification approach. Costa and Kosseim (2024) follow a similar approach to ours in the sense that they also use the RoBERTa model and they also consider the whole distribution of labels per discourse relations in the DiscoGeM corpus to generate a probability distribution from which they select the label with highest probability as their predicted single-label. The key difference in our approaches is that their model is trained only to classify level-3 single-label senses.

Considering the results on Table 3 we see that

our model is consistently better than the baseline on all metrics and also performs better at the singlelabel classification metric for level-2 than Yung et al. (2022). If we consider the standard deviation at level-3, the results of our model are at par with Costa and Kosseim (2024). However, it is important to highlight that the model proposed by Costa and Kosseim (2024) was specifically trained to do only that specific task while our can model was trained to do multiple tasks. We also notice that the final results follow the same tendency seen throughout training - the model trained with the MAE loss performs better at multi-label classification, while the model trained with CE loss performs better at single-label classification.

In the single-label classification task using the PDTB 3.0 corpus we compare our results with the work of Yung et al. (2022) as well as the two best models we could find (Long and Webber, 2022; Liu and Strube, 2023). Both of these approaches used a RoBERTa based model and were evaluated using the Ji split (Ji and Eisenstein, 2015). Long and Webber (2022) generated positive-negative pairs of senses for each implicit discourse relation to train their model with a contrastive learning loss. They also augmented the number of implicit discourse relations in their training set by inserting an explicit connective from the meta-data of the PDTB 3.0 corpus to generate a duplicate instance for the same relation. Liu and Strube (2023) implement a twostep process to predict the sense of the implicit discourse relations: first they trained a connective generation module to generate an explicit connective for each implicit discourse relation, which they afterwards concatenated in between the arguments of the relation before feeding it to a single-label

⁶They tested their model using the standard 11-label set designed for the PDTB 2.0, while we used the adapted 14-label set designed for the PDTB 3.0 (see Section 4.2).

| Models | JS Distance (DiscoGeM) | | | F1-Score (DiscoGeM) | | |
|--------------------------|------------------------|-------------------|-------------------|---------------------|------------------|------------------|
| Wodels | Level-1 | Level-2 | Level-3 | Level-1 | Level-2 | Level-3 |
| Baseline | 0.519 ± 0.002 | 0.636 ± 0.001 | 0.714 ± 0.002 | 34.72 ± 1.63 | 22.42 ± 1.34 | 18.81 ± 0.80 |
| Yung et al. (2022) | _ | _ | _ | _ | 23.66 ± 1.19 | _ |
| Costa and Kosseim (2024) | — | — | — | - | — | $51.38\pm n/a$ |
| Ours w/ MAE | 0.299 ± 0.002 | 0.446 ± 0.003 | 0.523 ± 0.002 | 65.39 ± 0.54 | 50.13 ± 1.54 | 41.60 ± 0.59 |
| Ours w/ CE | 0.323 ± 0.003 | 0.564 ± 0.003 | 0.634 ± 0.002 | 65.89 ± 1.35 | 53.99 ± 1.73 | 50.12 ± 1.26 |

Table 3: Final results obtained with the test set of the DiscoGeM corpus both at the multi-label classification task (JS distance) and the single-label classification task (F1-scores). Values in bold show the best score for each metric.

| | F1-Score (PDTB 3.0) | | | | | |
|------------------------|---------------------|------------------|------------------|------------------|------------------|------------------|
| Models | Lin | | Ji | | Balanced | |
| | Level-1 | Level-2 | Level-1 | Level-2 | Level-1 | Level-2 |
| Yung et al. (2022) | _ | _ | _ | 38.07 ± 2.25 | _ | _ |
| Long and Webber (2022) | — | — | $70.05 \pm n/a$ | $57.62\pm n/a$ | _ | _ |
| Liu and Strube (2023) | — | — | 71.15 ± 0.47 | 54.92 ± 0.81 | _ | _ |
| Ours w/ MAE | 47.17 ± 1.16 | 27.89 ± 1.21 | 43.88 ± 1.06 | 26.29 ± 1.71 | 47.43 ± 1.91 | 29.33 ± 0.71 |
| Ours w/ CE | 50.44 ± 0.81 | 34.38 ± 0.86 | 49.43 ± 1.47 | 33.11 ± 1.57 | 48.60 ± 1.49 | 34.69 ± 0.60 |

Table 4: Final results obtained with the three test splits of the PDTB 3.0 corpus at the single-label classification task. Values in bold show the best score for each metric.

classifier to generate a final prediction.

Looking at the results in Table 4, we see that our model performed worse than the mentioned works on all metrics for which there was a reference result⁷. However, it is important to note that our model was never exposed to any PDTB 3.0 data in its training. For the 302 discourse relations coannotated by the PDTB 3.0 and DiscoGeM corpora, we calculated the agreement between their reference label in the PDTB 3.0 and the majority label in the DiscoGeM and found that they only matched on 92 (30.5%) of the instances. This does not mean that for the other cases the PDTB 3.0 reference label was not included in the DiscoGeM label distribution, but it was not the majority one. If we consider the opposing results on single-label classification obtained by our model and the one from Yung et al. (2022) in Tables 3 and 4, we can see that there is still room for future improvement. In the future, after training on the DiscoGeM corpus, we could subsequently explore training our model on the PDTB 3.0 corpus before evaluation. This should help close the gap with the SOTA models (Long and Webber, 2022; Liu and Strube, 2023).

7 Conclusion

In this work we presented a novel approach to one of the most challenging tasks in discourse analysis: implicit discourse relation recognition. We trained a multi-task classification model on the DiscoGeM corpus to learn both multi-label and single-label representations of discourse relations. Our model establishes a first benchmark on multi-label classification using the DiscoGeM corpus and reaches SOTA results on the first two sense levels in the single-label classification using the same corpus. At sense level-3 it reaches comparable performance to the SOTA (Costa and Kosseim, 2024). The same model was also evaluated on the single-label classification task using different test splits of PDTB 3.0 corpus without prior exposure to its data. In this setting our model performed worse than SOTA (Long and Webber, 2022; Liu and Strube, 2023), but showed promising results in transfer learning knowledge from one corpus to the other.

In the future, it would be valuable to observe how the same model would perform if it was subsequently fine-tuned on the PDTB 3.0 corpus before evaluation. The creators of the DiscoGeM corpus also recently released a new version of the corpus (DiscoGeM 2.0^8) with discourse relations annotated in three other languages: German, French and Czech. It would also be relevant to use this com-

⁷We could not find any work on single-label IDDR using the Lin split for the PDTB 3.0 corpus.

⁸https://github.com/merelscholman/DiscoGeM

mon repository of discourse relations in different languages to explore a multi-task, multi-label and multi-lingual classification model.

8 Limitations

Despite the promising results, there are a few limitations to our work. The first limitation is that our classification model was not trained on the PDTB 3.0 corpus before being evaluated on it this would allow us to establish a fairer comparison between our multi-task and multi-label approach against the discussed SOTA approaches (Long and Webber, 2022; Liu and Strube, 2023). Another limitation of our work comes from the fact that the CAUSE+BELIEF sense was not annotated in the DiscoGeM corpus. Therefore we could not use the standard 14-label set of second-level senses proposed for the PDTB 3.0 by Kim et al. (2020) and used by most works in IDRR. Instead we replaced it by the SIMILARITY sense - the next most available sense in the DiscoGeM corpus. There are 199 implicit discourse relations in the PDTB 3.0 annotated with the CAUSE+BELIEF sense, while there are only 28 implicit relations annotated with the SIMILARITY sense. Finally, around 4.9% of the total implicit discourse relations in the PDTB 3.0 corpus were annotated with two senses - 36 (3.6%) out of the 995 relations in the Lin test split and 66 (4.5%) out of the 1,453 relations in the Ji split. We followed the common approach in IDRR and considered only the first label, but given the multi-label nature of our classification model a better approach could have been followed.

We also acknowledge that the extensive experimental analysis conducted in this work (most of which could not be presented in this paper due to page limitations) would not have been possible without access to a high-performance computing facility - which might make it harder for others to follow on our work without similar conditions.

Acknowledgments

The authors would like to thank the anonymous reviewers for their feedback on the previous version of this paper. They would also like to thank the Linguistics Data Consortium (LDC) for providing access to the PDTB 3.0 corpus and the authors of the DiscoGeM corpus for providing free access to their corpus and help during this work. This work was financially supported by the Natural Sciences and Engineering Research Council of Canada (NSERC).

References

- Lora Aroyo and Chris Welty. 2013. Crowd Truth: Harnessing disagreement in crowdsourcing a relation extraction gold standard. In *Proceedings of the 5th Annual Association for Computing Machinery Web Science Conference (WebSci'13)*, Paris, France. Association for Computing Machinery (ACM).
- Lora Aroyo and Chris Welty. 2015. Truth Is a Lie: Crowd Truth and the Seven Myths of Human Annotation. *AI Magazine*, 36(1):15–24.
- Valerio Basile, Michael Fell, Tommaso Fornaciari, Dirk Hovy, Silviu Paun, Barbara Plank, Massimo Poesio, and Alexandra Uma. 2021. We Need to Consider Disagreement in Evaluation. In Proceedings of the 1st Workshop on Benchmarking: Past, Present and Future, pages 15–21, Online. Association for Computational Linguistics (ACL).
- Chunkit Chan, Xin Liu, Jiayang Cheng, Zihan Li, Yangqiu Song, Ginny Y Wong, and Simon See. 2023. DiscoPrompt: Path Prediction Prompt Tuning for Implicit Discourse Relation Recognition. In Proceedings of the 61st Annual Meeting of the Association for Computational Linguistics (ACL'23), pages 35–57, Toronto, Ontario, Canada. Association for Computational Linguistics (ACL).
- Nelson Filipe Costa and Leila Kosseim. 2024. Exploring Soft-Label Training for Implicit Discourse Relation Recognition. In *Proceedings of the 5th Workshop on Computational Approaches to Discourse* (*CODI*'24), pages 120–126, St. Julians, Malta. Association for Computational Linguistics (ACL).
- Nelson Filipe Costa, Nadia Sheikh, and Leila Kosseim. 2023. Mapping Explicit and Implicit Discourse Relations between the RST-DT and the PDTB 3.0. In Proceedings of the 14th International Conference on Recent Advances in Natural Language Processing (RANLP'23), pages 344–352, Varna, Bulgaria.
- Vera Demberg, Merel CJ Scholman, and Fatemeh Torabi Asr. 2019. How compatible are our discourse annotation frameworks? Insights from mapping RST-DT and PDTB annotations. *Dialogue & Discourse*, 10(1):87–135.
- Jacob Devlin, Ming-Wei Chang, Kenton Lee, and Kristina Toutanova. 2019. BERT: Pre-training of Deep Bidirectional Transformers for Language Understanding. In Proceedings of the 2019 Conference of the North American Chapter of the Association for Computational Linguistics: Human Language Technologies (NAACL-HLT'19), pages 4171–4186, Minneapolis, Minnesota, USA. Association for Computational Linguistics (ACL).
- Anca Dumitrache, Lora Aroyo, and Chris Welty. 2019. A Crowdsourced Frame Disambiguation Corpus with

Ambiguity. In Proceedings of the 2019 Conference of the North American Chapter of the Association for Computational Linguistics: Human Language Technologies (NAACL-HLT'19), pages 2164–2170, Minneapolis, Minnesota, USA. Association for Computational Linguistics (ACL).

- Tommaso Fornaciari, Alexandra Uma, Silviu Paun, Barbara Plank, Dirk Hovy, and Massimo Poesio. 2021. Beyond Black & White: Leveraging Annotator Disagreement via Soft-Label Multi-Task Learning. In Proceedings of the 2021 Conference of the North American Chapter of the Association for Computational Linguistics: Human Language Technologies (NAACL-HLT'21), pages 2591–2597, Online. Association for Computational Linguistics (ACL).
- Jet Hoek, Merel C.J. Scholman, and Ted J.M. Sanders. 2021. Is there less annotator agreement when the discourse relation is underspecified? In *Proceedings of the 1st Workshop on Integrating Perspectives on Discourse Annotation*, pages 1–6, Tübingen, Germany. Association for Computational Linguistics (ACL).
- Yangfeng Ji and Jacob Eisenstein. 2015. One Vector is Not Enough: Entity-Augmented Distributed Semantics for Discourse Relations. *Transactions of the Association for Computational Linguistics (TACL)*, 3:329–344.
- Nan-Jiang Jiang and Marie-Catherine de Marneffe. 2022. Investigating Reasons for Disagreement in Natural Language Inference. *Transactions of the Association for Computational Linguistics (TACL)*, 10:1357–1374.
- Najoung Kim, Song Feng, Chulaka Gunasekara, and Luis Lastras. 2020. Implicit Discourse Relation Classification: We Need to Talk about Evaluation. In Proceedings of the 58th Annual Meeting of the Association for Computational Linguistics (ACL'20), pages 5404–5414, Online. Association for Computational Linguistics (ACL).
- Diederik P. Kingma and Jimmy Ba. 2015. Adam: A Method for Stochastic Optimization. In Proceedings of the 3rd International Conference on Learning Representations (ICLR'15), pages 1–15, San Diego, California, USA.
- Yudai Kishimoto, Yugo Murawaki, and Sadao Kurohashi. 2020. Adapting BERT to Implicit Discourse Relation Classification with a Focus on Discourse Connectives. In *Proceedings of the 12th Language Resources and Evaluation Conference (LREC'20)*, pages 1152–1158, Marseille, France. European Language Resources Association (ELRA).
- Li Liang, Zheng Zhao, and Bonnie Webber. 2020. Extending Implicit Discourse Relation Recognition to the PDTB-3. In *Proceedings of the 1st Workshop on Computational Approaches to Discourse (CODI'20)*, pages 135–147, Online. Association for Computational Linguistics (ACL).

- Jianhua Lin. 1991. Divergence measures based on the Shannon entropy. *IEEE Transactions on Information Theory*, 37(1):145–151.
- Ziheng Lin, Min-Yen Kan, and Hwee Tou Ng. 2009. Recognizing Implicit Discourse Relations in the Penn Discourse Treebank. In *Proceedings of the 2009 Conference on Empirical Methods in Natural Language Processing (EMNLP'09)*, pages 343–351, Singapore. Association for Computational Linguistics (ACL).
- Wei Liu and Michael Strube. 2023. Annotation-Inspired Implicit Discourse Relation Classification with Auxiliary Discourse Connective Generation. In Proceedings of the 61st Annual Meeting of the Association for Computational Linguistics (ACL'23), pages 15696– 15712, Toronto, Ontario, Canada. Association for Computational Linguistics (ACL).
- Xin Liu, Jiefu Ou, Yangqiu Song, and Xin Jiang. 2021. On the Importance of Word and Sentence Representation Learning in Implicit Discourse Relation Classification. pages 3830–3836.
- Yinhan Liu, Myle Ott, Naman Goyal, Jingfei Du, Mandar Joshi, Danqi Chen, Omer Levy, Mike Lewis, Luke Zettlemoyer, and Veselin Stoyanov. 2019. RoBERTa: A Robustly Optimized BERT Pretraining Approach.
- Wanqiu Long, N Siddharth, and Bonnie Webber. 2024. Multi-Label Classification for Implicit Discourse Relation Recognition. *arXiv preprint arXiv:2406.04461*.
- Wanqiu Long and Bonnie Webber. 2022. Facilitating Contrastive Learning of Discourse Relational Senses by Exploiting the Hierarchy of Sense Relations. In Proceedings of the 2022 Conference on Empirical Methods in Natural Language Processing (EMNLP'22), pages 10704–10716, Abu Dhabi, United Arab Emirates. Association for Computational Linguistics (ACL).
- Ilya Loshchilov and Frank Hutter. 2017. SGDR: Stochastic Gradient Descent with Warm Restarts. In Proceedings of the 5th International Conference on Learning Representations (ICLR'17), pages 1–16, Toulon, France.
- Eleni Miltsakaki, Rashmi Prasad, Aravind Joshi, and Bonnie Webber. 2004. The Penn Discourse Treebank. In *Proceedings of the Fourth International Conference on Language Resources and Evaluation* (*LREC'04*), pages 2237–2240, Lisbon, Portugal. European Language Resources Association (ELRA).
- Yixin Nie, Xiang Zhou, and Mohit Bansal. 2020. What Can We Learn from Collective Human Opinions on Natural Language Inference Data? In Proceedings of the 2020 Conference on Empirical Methods in Natural Language Processing (EMNLP'20), pages 9131–9143, Online. Association for Computational Linguistics.

- Ellie Pavlick and Tom Kwiatkowski. 2019. Inherent Disagreements in Human Textual Inferences. *Transactions of the Association for Computational Linguistics (TACL)*, 7:677–694.
- Joshua C Peterson, Ruairidh M Battleday, Thomas L Griffiths, and Olga Russakovsky. 2019. Human uncertainty makes classification more robust. In *Proceedings of the IEEE/CVF International Conference on Computer Vision (ICCV'19)*, pages 9617–9626, Seoul, South Korea.
- Barbara Plank. 2022. The "Problem" of Human Label Variation: On Ground Truth in Data, Modeling and Evaluation. In *Proceedings of the 2022 Conference on Empirical Methods in Natural Language Processing (EMNLP'22)*, pages 10671–10682, Abu Dhabi, United Arab Emirates. Association for Computational Linguistics (ACL).
- Massimo Poesio. 2020. Ambiguity. *The Companion to Semantics*, pages 1–38.
- Rashmi Prasad, Nikhil Dinesh, Alan Lee, Eleni Miltsakaki, Livio Robaldo, Aravind Joshi, and Bonnie Webber. 2008a. The Penn Discourse TreeBank 2.0. In Proceedings of the Sixth International Conference on Language Resources and Evaluation (LREC'08), pages 2961–2968, Marrakech, Morocco. European Language Resources Association (ELRA).
- Rashmi Prasad, Alan Lee, Nikhil Dinesh, Eleni Miltsakaki, Geraud Campion, Aravind Joshi, and Bonnie Webber. 2008b. Penn Discourse Treebank Version 2.0. LDC2008T05. Web Download. Philadelphia: Linguistic Data Consortium.
- Rashmi Prasad, Bonnie Webber, Alan Lee, and Aravind Joshi. 2019. Penn Discourse Treebank Version 3.0. LDC2019T05. Web Download. Philadelphia: Linguistic Data Consortium.
- Valentina Pyatkin, Ayal Klein, Reut Tsarfaty, and Ido Dagan. 2020. QADiscourse - Discourse Relations as QA Pairs: Representation, Crowdsourcing and Baselines. In Proceedings of the 2020 Conference on Empirical Methods in Natural Language Processing (EMNLP'20), pages 2804–2819, Online. Association for Computational Linguistics.
- Valentina Pyatkin, Frances Yung, Merel C. J. Scholman, Reut Tsarfaty, Ido Dagan, and Vera Demberg. 2023. Design Choices for Crowdsourcing Implicit Discourse Relations: Revealing the Biases Introduced by Task Design. *Transactions of the Association for Computational Linguistics (TACL)*, 11:1014– 1032.
- Filipe Rodrigues and Francisco Pereira. 2018. Deep Learning from Crowds. In *Proceedings of the 32nd AAAI Conference on Artificial Intelligence (AAAI'18)*, volume 32, New Orleans, Louisiana, USA.
- Hannah Rohde, Anna Dickinson, Nathan Schneider, Christopher N. L. Clark, Annie Louis, and Bonnie

Webber. 2016. Filling in the Blanks in Understanding Discourse Adverbials: Consistency, Conflict, and Context-Dependence in a Crowdsourced Elicitation Task. In *Proceedings of the 10th Linguistic Annotation Workshop (LAW'16)*, pages 49–58, Berlin, Germany. Association for Computational Linguistics.

- Victor Sanh, Lysandre Debut, Julien Chaumond, and Thomas Wolf. 2019. DistilBERT, a distilled version of BERT: smaller, faster, cheaper and lighter.
- Merel Scholman and Vera Demberg. 2017. Examples and Specifications that Prove a Point: Identifying Elaborative and Argumentative Discourse Relations. *Dialogue & Discourse*, 8(2):56–83.
- Merel Scholman, Tianai Dong, Frances Yung, and Vera Demberg. 2022a. DiscoGeM: A Crowdsourced Corpus of Genre-Mixed Implicit Discourse Relations. In Proceedings of the Thirteenth Language Resources and Evaluation Conference (LREC'22), pages 3281– 3290, Marseille, France. European Language Resources Association (ELRA).
- Merel Scholman, Valentina Pyatkin, Frances Yung, Ido Dagan, Reut Tsarfaty, and Vera Demberg. 2022b. Design Choices in Crowdsourcing Discourse Relation Annotations: The Effect of Worker Selection and Training. In Proceedings of the Thirteenth Language Resources and Evaluation Conference (LREC'22), pages 2148–2156, Marseille, France. European Language Resources Association (ELRA).
- Wei Shi and Vera Demberg. 2017. On the Need of Cross Validation for Discourse Relation Classification. In Proceedings of the 15th Conference of the European Chapter of the Association for Computational Linguistics (EACL'17), pages 150–156, Valencia, Spain. Association for Computational Linguistics (ACL).
- Wei Shi and Vera Demberg. 2019a. Learning to Explicitate Connectives with Seq2Seq Network for Implicit Discourse Relation Classification. In Proceedings of the 13th International Conference on Computational Semantics (ICCS'19), pages 188–199, Gothenburg, Sweden. Association for Computational Linguistics (ACL).
- Wei Shi and Vera Demberg. 2019b. Next Sentence Prediction helps Implicit Discourse Relation Classification within and across Domains. In Proceedings of the 2019 Conference on Empirical Methods in Natural Language Processing and the 9th International Joint Conference on Natural Language Processing (EMNLP-IJCNLP'19), pages 5790–5796, Hong Kong, China. Association for Computational Linguistics (ACL).
- Manfred Stede. 2008. Disambiguating Rhetorical Structure. *Research on Language and Computation*, 6(3):311–332.
- Alexandra Uma, Tommaso Fornaciari, Dirk Hovy, Silviu Paun, Barbara Plank, and Massimo Poesio. 2020.
 A Case for Soft Loss Functions. In *Proceedings of the 8th AAAI Conference on Human Computation*

and Crowdsourcing (HCOMP'20), pages 173–177, Online.

- Alexandra N Uma, Tommaso Fornaciari, Dirk Hovy, Silviu Paun, Barbara Plank, and Massimo Poesio. 2021. Learning from Disagreement: A Survey. *Journal of Artificial Intelligence Research*, 72(1):1385–1470.
- Michiel van der Meer, Neele Falk, Pradeep K Murukannaiah, and Enrico Liscio. 2024. Annotator-Centric Active Learning for Subjective NLP Tasks. *arXiv preprint arXiv:2404.15720.*
- Ashish Vaswani, Noam Shazeer, Niki Parmar, Jakob Uszkoreit, Llion Jones, Aidan N Gomez, Łukasz Kaiser, and Illia Polosukhin. 2017. Attention Is All You Need. In Proceedings of the 31st Conference on Neural Information Processing Systems (NIPS'17), Long Beach, California, USA. Curran Associates, Inc.
- Bonnie Webber, Rashmi Prasad, Alan Lee, and Aravind Joshi. 2019. The Penn Discourse Treebank 3.0 Annotation Manual. Technical report, University of Pennsylvania.
- Changxing Wu, Liuwen Cao, Yubin Ge, Yang Liu, Min Zhang, and Jinsong Su. 2022. A Label Dependence-Aware Sequence Generation Model for Multi-Level Implicit Discourse Relation Recognition. In Proceedings of the 36th AAAI Conference on Artificial Intelligence (AAAI'22), pages 11486–11494, Online.
- Hongyi Wu, Hao Zhou, Man Lan, Yuanbin Wu, and Yadong Zhang. 2023. Connective Prediction for Implicit Discourse Relation Recognition via Knowledge Distillation. In *Proceedings of the 61st Annual Meeting of the Association for Computational Linguistics (ACL'23)*, pages 5908–5923, Toronto, Ontario, Canada. Association for Computational Linguistics (ACL).
- Frances Yung, Kaveri Anuranjana, Merel Scholman, and Vera Demberg. 2022. Label distributions help implicit discourse relation classification. In *Proceedings of the 3rd Workshop on Computational Approaches to Discourse (CODI'22)*, pages 48–53, Gyeongju, Republic of Korea. International Conference on Computational Linguistics (ICCL).
- Frances Yung, Vera Demberg, and Merel Scholman. 2019. Crowdsourcing Discourse Relation Annotations by a Two-Step Connective Insertion Task. In *Proceedings of the 13th Linguistic Annotation Workshop (LAW'19)*, pages 16–25, Florence, Italy. Association for Computational Linguistics (ACL).
- Haodong Zhao, Ruifang He, Mengnan Xiao, and Jing Xu. 2023. Infusing Hierarchical Guidance into Prompt Tuning: A Parameter-Efficient Framework for Multi-level Implicit Discourse Relation Recognition. In Proceedings of the 61st Annual Meeting of the Association for Computational Linguistics (ACL'23), pages 6477–6492, Toronto, Ontario, Canada. Association for Computational Linguistics (ACL).

Hao Zhou, Man Lan, Yuanbin Wu, Yuefeng Chen, and Meirong Ma. 2022. Prompt-based Connective Prediction Method for Fine-grained Implicit Discourse Relation Recognition. In Proceedings of the 2022 Conference on Empirical Methods in Natural Language Processing (EMNLP'22), pages 3848–3858, Abu Dhabi, United Arab Emirates. Association for Computational Linguistics (ACL).