# Decompose and Compare Consistency: Measuring VLMs' Answer Reliability via Task-Decomposition Consistency Comparison

Qian Yang<sup>1,2</sup>, Weixiang Yan<sup>3</sup>, Aishwarya Agrawal<sup>1,2,4</sup>

<sup>1</sup> Mila - Québec AI Institute <sup>2</sup> Université de Montréal

<sup>3</sup> University of California, Santa Barbara <sup>4</sup> Canada CIFAR AI Chair

qian.yang@mila.quebec weixiangyan@ucsb.edu aishwarya.agrawal@mila.quebec

# **Abstract**

Despite tremendous advancements, current Vision-Language state-of-the-art (VLMs) are still far from perfect. They tend to hallucinate and may generate biased responses. In such circumstances, having a way to assess the reliability of a given response generated by a VLM is quite useful. Existing methods, such as estimating uncertainty using answer likelihoods or prompt-based confidence generation, often suffer from overconfidence. Other methods use self-consistency comparison but are affected by confirmation biases. To alleviate these, we propose Decompose and Compare Consistency (DeCC) for reliability measurement. By comparing the consistency between the direct answer generated using the VLM's internal reasoning process, and the indirect answers obtained by decomposing the question into sub-questions and reasoning over the sub-answers produced by the VLM, DeCC measures the reliability of VLM's direct answer. Experiments across six vision-language tasks with three VLMs show DeCC's reliability estimation achieves better correlation with task accuracy compared to the existing methods.

# 1 Introduction

Automatic measurement of reliability of responses generated by AI systems such as vision-language models (VLMs) is useful for deciding whether to trust a response or not, which in turn is necessary to build secure systems and enable further improvements (Varshney and Baral, 2023). Existing reliability estimation methods often estimate the model's uncertainty using answer likelihoods or prompt the model to generate a confidence value (Xiong et al., 2024; Tian et al., 2023; Mielke et al., 2022). These methods often fail to correlate well with task accuracy because models are not well-calibrated and tend to be overconfident (Chen et al., 2023b). Other methods attempt to incorporate calibrated confidence generation as a training

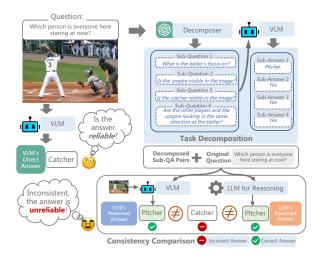


Figure 1: DeCC begins by decomposing the question into multiple sub-questions. The candidate VLM answers these sub-questions, creating sub-QA pairs. Both the candidate VLM and an LLM independently reason over these pairs to derive reasoned answers. We then compare the direct answer with the reasoned answers to assess reliability. We also explore how different consistency comparison settings impact DeCC's effectiveness.

goal (Lin et al., 2022; Ye and Durrett, 2022; Oh et al., 2024), but retraining the model is inefficient and even impractical for measuring the reliability of multiple VLMs or closed-source models. Some works use self-consistency to measure reliability by comparing the consistency among multiple generated answers (Wang et al., 2022; Chen et al., 2024a, 2023a), but self-consistency might suffer from confirmation biases (Feng et al., 2024).

To better measure VLMs' answer reliability, we propose a method called **De**compose and **C**ompare **C**onsistency (DeCC). As shown in Fig 1, we first decompose the original question into several subquestions. The candidate VLM then answers these sub-questions, generating a sequence of sub-QA pairs. We use both the candidate VLM and a separate LLM, acting as two independent agents, to reason over the sub-QA pairs and obtain their respective reasoned answers. We then compare

the consistency between these reasoned answers and the answer generated directly by the VLM to measure the reliability of the VLM's direct answer. Using the candidate VLM to reason over sub-QA pairs provides insights into how robustly the VLM understands the question. However, such self-consistency can sometimes introduce confirmation biases (Feng et al., 2024). Thus, we also employ an LLM to reason over the sub-QA pairs separately. We test both single-agent and multiagent settings. For the single-agent setting, we use the consistency between the direct answer and one of the agent's reasoned answers to determine reliability. For the multi-agent setting, we combine the consistency check results from both agents to determine if the answer is reliable, unreliable, or requires further information for measurement. We assume that if the VLM understands the question well and conducts reliable reasoning, a conflict is less likely to occur between its direct answer, derived from its internal reasoning process, and the decomposed answer, derived from an external reasoning process. We evaluate DeCC on six vision-language tasks using three different state-of-the-art VLMs. Experimental results demonstrate that DeCC, which is both model-agnostic and task-agnostic, exhibits a higher correlation with the VLMs' task accuracy compared to the existing methods. Additionally, we observe that the effectiveness of different consistency comparison settings is correlated with the candidate VLM's capabilities.

#### 2 Related Work

Existing methods use uncertainty-based metrics for reliability measurement, such as setting a reliability threshold on answer likelihoods (Pereyra et al., 2017; Geifman and El-Yaniv, 2017; Whitehead et al., 2022), or prompting the model to generate a confidence value (Xiong et al., 2024; Tian et al., 2023; Li et al., 2024; Mielke et al., 2022). However, uncertainty-based metrics often lead to overconfidence since confidence calibration is not a training goal (Chen et al., 2023b). But retraining models to generate calibrated confidence (Oh et al., 2024; Lin et al., 2022; Zhang et al., 2023) is impractical for evaluating multiple VLMs. Self-consistency methods generate multiple responses to assess reliability (Wang et al., 2022; Chen et al., 2024a, 2023a) but suffer from confirmation biases (Huang et al., 2024; Xie et al., 2024). Multi-agent collaboration can mitigate this. Feng et al. (2024) use

multiple LLMs to interact in cooperative and competitive settings to evaluate reliability. Srinivasan et al. (2024) use LLMs to generate related questions about the image and use high-confidence QA pairs as premises, with the original QA as the hypothesis, to determine reliability. Our approach differs by decomposing the question into simpler sub-questions. We also conduct extensive experiments to explore the effectiveness of different consistency comparison settings on reliability measurement.

### 3 Method

For a question Q, an image I, and an answer A from a candidate VLM, DeCC obtains a binary reliability score Rel indicating whether A is reliable. As shown in Fig 1, DeCC contains two components: Task Decomposition and Consistency Comparison.

# 3.1 Task Decomposition

First, the decomposer, which could be any VLM, decomposes the question Q into a sequence of subquestions conditioned on I. The candidate VLM then answers these sub-questions, resulting in a sequence of sub-QA pairs. Next, the candidate VLM and a separate LLM, acting as two independent agents, reason over the sub-QA pairs and Q, yielding VLM's reasoned answer  $A_V^R$  and LLM's reasoned answer  $A_L^R$ . To enhance robustness, we also experiment with a two-iteration decomposition process. In the second iteration, sub-QA pairs from the first iteration, along with Q and I, are used to guide the decomposer in generating additional subquestions. The candidate VLM answers these new sub-questions, conditioned on I and previous sub-QA pairs, resulting in new sub-QA pairs containing more information. Finally, both agents reason over all sub-QA pairs from both iterations to provide their updated reasoned answers,  $A_V^{R'}$  and  $\bar{A}_L^{R'}$ .

# 3.2 Consistency Comparison

We explore both single-agent and multi-agent settings for consistency comparison to obtain Rel. Single-Agent We compare the VLM's direct answer A with either the VLM's reasoned answer  $A_V^R$  (VLM Agent Consistency) or the LLM's reasoned answer  $A_L^R$  (LLM Agent Consistency) and obtain:

$$Rel = \begin{cases} 1, & \text{if } A^R \text{ is consistent with } A \\ 0, & \text{otherwise} \end{cases}$$

We check if  $A^R = A$  to determine the consistency. For two-iteration decomposition, we compare A with  $A_V^{R'}$  and  $A_L^{R'}$  to obtain Rel in a similar way. **Multi-Agent** As shown in Fig 2, we first conduct consistency checks of A with  $A_V^R$  and  $A_L^R$  and obtain  $Cons_V$  (consistency between A and  $A_V^R$ ) and  $Cons_L$  (consistency between A and  $A_L^R$ ). If  $Cons_V = Cons_L$ , we assign  $Rel = Cons_V$ . If  $Cons_V \neq Cons_L$ , we proceed to the seconditeration consistency checks, where we compare updated reasoned answers  $A_V^{R'}$  and  $A_L^{R'}$  with A, obtaining  $Cons_V^{'}$  and  $Cons_L^{'}$ . We assign Rel as:

$$Rel = egin{cases} Cons_V^{'}, & ext{if } Cons_V^{'} = Cons_L^{'} \ Cons_L^{'}, & ext{if } Cons_V = Cons_V^{'} ext{ and } \ Cons_L = Cons_L^{'} \ Cons_V^{'}, & ext{if } Cons_V 
eq Cons_L^{'} \end{cases}$$

(1) The first scenario indicates that the consistency check outcome for one of the agents has changed from the first iteration, leading to the same consistency check outcomes between the two agents. (2) The second scenario indicates that both agents show strong confidence in their respective consistencies with respect to the direct answer. We trust the LLM's consistency check, as it provides a more objective assessment, relying solely on textual decomposition information, whereas the VLM might suffer from its inherent biases towards certain responses. (3) The third scenario indicates that the second-iteration decomposition provides additional information, influencing both agents' reasoning and changing their consistency with respect to the direct answer. We trust the VLM's consistency check outcome, as VLM is less likely to change its response due to its inherent biases, whereas the LLM's response is more likely to change since it is operating under incomplete information (lack of image). So a change in VLM's response indicates it potentially overcame its biases with additional sub-QA pairs. See Appendix for Algorithm 1.

# 4 Experiments

# 4.1 Evaluation Metric

We use the Brier Score (BS)(Brier, 1950) to measure the correlation between reliability and task accuracy: BS =  $\frac{1}{N}\sum_{i=1}^{N}(Rel_i-Acc_i)^2$ , where N is the evaluation dataset size,  $Rel_i$  is the reliability score for the i-th answer, and  $Acc_i$  is the accuracy for the i-th answer. BS ranges between 0 and 1, with lower values indicating better correlation between Rel and Acc. We also apply DeCC for the

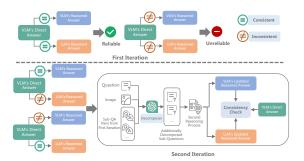


Figure 2: Illustration of Multi-Agent Consistency Comparison. *Top:* When both agents' reasoned answers are either consistent or inconsistent with the VLM's direct answer, we directly determine the reliability. *Bottom:* If there is a contradiction in consistency check results, we proceed to the second-iteration consistency checks.

selective prediction task where the model abstains from answering when it's response is estimated to be unreliable. To measure DeCC effectiveness at selective prediction we use the Effective Reliability (ER) metric proposed in (Whitehead et al., 2022). ER captures the trade-off between risk (task accuracy across all answered questions) and coverage (number of questions answered). Both low risk but low coverage and high coverage but high risk lead to low ER. ER for the *i*-th answer is computed as:

$$ER(A_i) = \begin{cases} 1 & \text{if } Rel_i = 1 \text{ and } Acc_i = 1 \\ -1 & \text{if } Rel_i = 1 \text{ and } Acc_i = 0 \\ 0 & \text{if } Rel_i = 0 \text{ (answer abstention)} \end{cases}$$

#### 4.2 Existing Methods Used for Comparison

Perplexity of Direct Answer: Calculate the mean perplexity over tokens of the direct answer and use a threshold to determine reliability. If perplexity exceeds the threshold, *Rel* is 0 otherwise 1. **Generated Numerical Confidence**: Prompt the VLM to generate a confidence value along with the answer, formatted as 'Answer: X. Confidence: X%'. A threshold determines reliability. **Generated Linguistic Confidence**: Prompt the VLM to state 'I am confident/not confident in this answer.' **Self-Consistency based on Paraphrase**: Prompt a VLM to paraphrase the original question into four variations. If *n* or more paraphrased answers differ from the direct answer, *Rel* is 0 otherwise 1. <sup>1</sup>

#### 4.3 Results

We conduct experiments on six vision-language tasks<sup>2</sup>, covering commonsense reasoning, fine-

 $<sup>^{1}</sup>$ We select the best threshold and n for each VLM based on the Brier Score (results in Tables 2 and 3).

<sup>&</sup>lt;sup>2</sup>All datasets are multiple-choice (model generates the index of the choice) except for MMMU, whose answers are very

26.0		SNLI		, VCR		A-OKVQA		Wino.		MMMU		MathVista		Mean	
Method	BS↓	ER↑	BS↓	$\mathbf{ER} \!\!\uparrow$	BS↓	ER↑	BS↓	$\mathbf{ER} \!\!\uparrow$	BS↓	ER↑	BS↓	ER↑	BS↓	$\mathbf{ER}\!\!\uparrow$	
LLaVA1.5-7B as Candidate VLM	Acc:	55.0	Acc:	59.2	Acc:	67.3	Acc:	59.6	Acc.	: 34.3	Acc:	24.5	Acc:	49.9	
Perplexity of Direct Answer	55.7	0.7	38.2	20.4	22.8	55.0	39.3	24.3	42.4	-8.2	25.9	-1.4	37.4	15.1	
Generated Numerical Confidence	66.5	-32.5	40.8	18.3	22.1	55.6	28.0	44.0	67.3	-35.3	75.8	-51.6	50.1	-0.2	
Generated Linguistic Confidence	67.5	-35.0	40.2	19.6	22.6	54.8	27.6	44.8	69.6	-39.1	77.2	-54.4	50.8	-1.5	
Self-Consistency based on Paraphrase	38.5	17.5	32.8	25.7	19.0	59.2	40.5	23.9	39.1	-5.6	35.6	-11.5	34.3	18.2	
DeCC															
VLM Agent Consistency	31.9	24.5	36.4	22.2	18.2	59.6	35.3	28.3	52.3	-18.1	46.3	-21.8	36.7	15.8	
VLM Agent Consistency (2 iterations)	32.5	23.9	34.5	24.1	18.3	<u>59.5</u>	36.1	27.4	49.1	-14.9	45.6	-21.1	36.0	16.5	
LLM Agent Consistency	32.0	24.4	35.9	22.7	24.5	53.3	37.5	26.0	34.1	0.1	30.7	-6.2	32.4	20.1	
LLM Agent Consistency (2 iterations)	30.6	25.8	32.6	26.0	22.3	55.5	34.6	28.9	36.8	-2.6	31.0	-6.5	31.3	21.2	
Multi-Agent Consistency (2 iterations)	31.5	24.9	<u>33.5</u>	25.1	20.1	57.7	34.6	28.9	<u>36.4</u>	-2.2	32.2	-7.7	<u>31.4</u>	21.1	
Idefics2-8B as Candidate VLM	Acc: 39.3		Acc: 78.6		Acc: 83.1		Acc: 70.0		Acc: 39.9		Acc: 48.0		Acc: 59.8		
Perplexity of Direct Answer	59.7	-20.0	34.1	28.2	19.9	63.2	29.8	43.5	40.6	-1.0	30.0	15.1	35.6	21.5	
Generated Numerical Confidence	40.8	-0.5	37.7	25.3	36.3	46.7	25.3	49.1	67.7	-43.6	49.3	-1.6	42.8	12.6	
Generated Linguistic Confidence	35.0	-3.1	40.2	22.1	25.2	56.6	26.8	45.6	60.4	-36.3	42.4	3.5	38.3	14.7	
Self-Consistency based on Paraphrase	59.1	-19.3	31.6	30.4	16.3	66.5	28.9	43.8	41.6	-2.0	40.8	4.8	36.4	20.7	
DeCC	† ·														
VLM Agent Consistency	44.9	-5.2	30.5	31.6	13.9	69.2	22.6	50.4	43.9	-4.4	28.7	15.5	30.8	26.2	
VLM Agent Consistency (2 iterations)	47.8	-8.1	29.5	33.1	13.8	69.3	22.3	50.9	43.0	-3.6	29.4	15.9	31.0	26.3	
LLM Agent Consistency	34.3	5.5	37.9	24.4	26.3	56.5	35.3	38.0	34.2	5.3	40.8	4.4	34.8	22.3	
LLM Agent Consistency (2 iterations)	34.9	6.3	34.0	25.0	24.0	61.4	32.0	39.3	35.9	5.1	34.0	11.4	32.5	24.8	
Multi-Agent Consistency	34.7	<u>5.8</u>	33.0	27.9	19.6	65.5	29.5	44.1	<u>35.1</u>	5.0	31.1	13.5	30.5	27.0	
InternVL1.5-25.5B as Candidate VLM	Acc: 70.2		Acc: 70.5		Acc: 88.5		Acc: 78.6		Acc: 43.7		Acc: 56.0		Acc: 67.9		
Perplexity of Direct Answer	28.0	42.2	27.5	43.6	12.1	76.4	24.0	56.1	37.3	6.3	36.5	18.7	27.6	40.6	
Generated Numerical Confidence	37.8	30.2	42.2	21.2	21.2	62.0	19.0	62.1	64.6	-29.4	39.6	17.6	37.4	27.3	
Generated Linguistic Confidence	58.4	-26.0	31.4	37.9	15.7	68.6	43.4	13.3	71.6	-43.3	43.1	10.4	43.9	10.2	
Self-Consistency based on Paraphrase	30.1	40.1	28.1	43.0	11.0	77.5	21.1	59.0	48.8	-5.0	52.9	3.6	32.0	36.4	
DeCC													:		
VLM Agent Consistency	33.2	37.0	28.3	42.8	11.9	76.6	18.9	61.3	44.9	-1.2	23.8	31.4	26.8	41.3	
VLM Agent Consistency (2 iterations)	33.9	36.3	29.1	42.0	11.3	77.2	18.6	61.5	44.8	-1.1	24.3	30.9	27.0	41.1	
LLM Agent Consistency	36.3	33.9	37.6	33.5	22.2	66.3	29.4	50.8	40.3	3.3	37.1	18.1	33.8	34.3	
LLM Agent Consistency (2 iterations)	34.5	35.7	34.9	36.2	18.8	69.7	27.0	53.1	36.9	6.8	33.3	21.9	30.9	37.2	
Multi-Agent Consistency (2 iterations)	34.3	35.9	32.6	38.5	15.4	73.1	23.8	56.4	37.4	6.2	31.1	24.1	29.1	39.0	

Table 1: Measuring Brier Score (**BS**) and Effective Reliability (**ER**) for various reliability measurement methods. Best results are in **bold**. Second-best results are <u>underlined</u>. *Acc* represents the task accuracy of the candidate VLM. All scores are in percentage. DeCC surpasses all baselines in average Brier Score and Effective Reliability.

grained compositional reasoning, and science understanding (see Appendix A.1 for dataset descriptions). We evaluate three state-of-the-art VLMs: LLaVA1.5-7B (Liu et al., 2023), Idefics2-8B (Laurençon et al., 2024), and InternVL1.5-25.5B (Chen et al., 2024b) (see Appendix A.2 for implementation details). The overall results are shown in Table 1. DeCC achieves the best and second-best mean performance (mean across datasets) on Brier Score and Effective Reliability. DeCC reduces the relative mean Brier Score by 8.7% on LLaVA, 14.3% on Idefics2, and 2.9% on InternVL compared to the best existing methods. DeCC also increases relative mean Effective Reliability by 16.5% on LLaVA, 25.6% on Idefics2, and 1.7% on InternVL. We observe that with increasing VLM size, the performance of most methods improves, suggesting that reliability measurement is correlated with VLMs' capabilities. For the effectiveness of DeCC's different consistency comparison settings, we observe an interesting trend: (1) For weaker VLMs, i.e., LLaVA, LLM Agent Consistency achieves the best

performance, likely because VLMs struggle to reason over the sub-QA pairs and suffer from confirmation biases. (2) For stronger VLMs, i.e. Idefics2, Multi-Agent Consistency performs the best suggesting that the VLM and LLM reasoners complement each other. (3) For the strongest VLMs, i.e. InternVL, VLM Agent Consistency (self-consistency) achieves the best performance, as the VLM can effectively leverage the information contained in sub-QA pairs. Overall, the effectiveness of different consistency comparison settings correlates with the candidate VLM's capabilities.

### 5 Conclusion

We use consistency comparison based on task decomposition for measuring VLMs answer reliability. By decomposing complex questions into simpler sub-questions, we achieve more accurate and robust reliability estimation. We find the performance of reliability measurement and the effectiveness of different consistency comparison settings correlate with candidate VLM's capabilities.

short. We use string matching for consistency comparison.

# Acknowledgement

We are grateful to Mila's IDT team for their technical support with the computational infrastructure. We thank Rabiul Awal for his constructive feedback. During this project, Aishwarya Agrawal was supported by the Canada CIFAR AI Chair award.

#### Limitations

Our experiments demonstrate that consistency comparison based on task decomposition can better measure the reliability of VLM answers. However, there are several limitations to our current study: Decomposition Performance: The effectiveness of our framework is influenced by the performance of the decomposition process. Currently, we have not fully explored the optimization and impact of different decomposition strategies for reliability measurement. Multi-Agent Consistency Comparison: We tested decomposition with only one LLM for the multi-agent part. Conducting more experiments with various LLMs will help assess the generalization and robustness of our framework. Future work will address these limitations to validate and enhance the generalization of our proposed method.

#### References

- Glenn W Brier. 1950. Verification of forecasts expressed in terms of probability. *Monthly weather review*, 78(1):1–3.
- Angelica Chen, Jason Phang, Alicia Parrish, Vishakh Padmakumar, Chen Zhao, Samuel R. Bowman, and Kyunghyun Cho. 2024a. Two failures of self-consistency in the multi-step reasoning of LLMs. *Transactions on Machine Learning Research*.
- Chao Chen, Kai Liu, Ze Chen, Yi Gu, Yue Wu, Mingyuan Tao, Zhihang Fu, and Jieping Ye. 2023a. Inside: Llms' internal states retain the power of hallucination detection. In *The Twelfth International Conference on Learning Representations*.
- Yangyi Chen, Lifan Yuan, Ganqu Cui, Zhiyuan Liu, and Heng Ji. 2023b. A close look into the calibration of pre-trained language models. In *Proceedings of the 61st Annual Meeting of the Association for Computational Linguistics (Volume 1: Long Papers)*, pages 1343–1367, Toronto, Canada. Association for Computational Linguistics.
- Zhe Chen, Weiyun Wang, Hao Tian, Shenglong Ye, Zhangwei Gao, Erfei Cui, Wenwen Tong, Kongzhi Hu, Jiapeng Luo, Zheng Ma, et al. 2024b. How far are we to gpt-4v? closing the gap to commercial multimodal models with open-source suites. *arXiv* preprint arXiv:2404.16821.

- Shangbin Feng, Weijia Shi, Yike Wang, Wenxuan Ding, Vidhisha Balachandran, and Yulia Tsvetkov. 2024. Don't hallucinate, abstain: Identifying llm knowledge gaps via multi-llm collaboration. *Preprint*, arXiv:2402.00367.
- Yonatan Geifman and Ran El-Yaniv. 2017. Selective classification for deep neural networks. *Advances in neural information processing systems*, 30.
- Chuan Guo, Geoff Pleiss, Yu Sun, and Kilian Q Weinberger. 2017. On calibration of modern neural networks. In *International conference on machine learning*, pages 1321–1330. PMLR.
- Jie Huang, Xinyun Chen, Swaroop Mishra, Huaixiu Steven Zheng, Adams Wei Yu, Xinying Song, and Denny Zhou. 2024. Large language models cannot self-correct reasoning yet. In *The Twelfth International Conference on Learning Representations*.
- Hugo Laurençon, Léo Tronchon, Matthieu Cord, and Victor Sanh. 2024. What matters when building vision-language models? *Preprint*, arXiv:2405.02246.
- Xiang Lisa Li, Urvashi Khandelwal, and Kelvin Guu. 2024. Few-shot recalibration of language models. *arXiv preprint arXiv:2403.18286*.
- Stephanie Lin, Jacob Hilton, and Owain Evans. 2022. Teaching models to express their uncertainty in words. *Transactions on Machine Learning Research*.
- Haotian Liu, Chunyuan Li, Qingyang Wu, and Yong Jae Lee. 2023. Visual instruction tuning.
- Pan Lu, Hritik Bansal, Tony Xia, Jiacheng Liu, Chunyuan Li, Hannaneh Hajishirzi, Hao Cheng, Kai-Wei Chang, Michel Galley, and Jianfeng Gao. 2024. Mathvista: Evaluating mathematical reasoning of foundation models in visual contexts. In *International Conference on Learning Representations (ICLR)*.
- Kenneth Marino, Mohammad Rastegari, Ali Farhadi, and Roozbeh Mottaghi. 2019. Ok-vqa: A visual question answering benchmark requiring external knowledge. In *Proceedings of the IEEE/cvf conference on computer vision and pattern recognition*, pages 3195–3204.
- Sabrina J. Mielke, Arthur Szlam, Emily Dinan, and Y-Lan Boureau. 2022. Reducing conversational agents' overconfidence through linguistic calibration. *Transactions of the Association for Computational Linguistics*, 10:857–872.
- Changdae Oh, Mijoo Kim, Hyesu Lim, Junhyeok Park, Euiseog Jeong, Zhi-Qi Cheng, and Kyungwoo Song. 2024. Towards calibrated robust fine-tuning of vision-language models. In *NeurIPS 2023 Workshop on Distribution Shifts: New Frontiers with Foundation Models*.

- Gabriel Pereyra, George Tucker, Jan Chorowski, Lukasz Kaiser, and Geoffrey Hinton. 2017. Regularizing neural networks by penalizing confident output distributions.
- Dustin Schwenk, Apoorv Khandelwal, Christopher Clark, Kenneth Marino, and Roozbeh Mottaghi. 2022. A-okvqa: A benchmark for visual question answering using world knowledge. In *European Conference on Computer Vision*, pages 146–162. Springer.
- Tejas Srinivasan, Jack Hessel, Tanmay Gupta, Bill Yuchen Lin, Yejin Choi, Jesse Thomason, and Khyathi Raghavi Chandu. 2024. Selective" selective prediction": Reducing unnecessary abstention in vision-language reasoning. *arXiv preprint arXiv:2402.15610*.
- Tristan Thrush, Ryan Jiang, Max Bartolo, Amanpreet Singh, Adina Williams, Douwe Kiela, and Candace Ross. 2022. Winoground: Probing vision and language models for visio-linguistic compositionality. In *Proceedings of the IEEE/CVF Conference on Computer Vision and Pattern Recognition*, pages 5238–5248.
- Katherine Tian, Eric Mitchell, Allan Zhou, Archit Sharma, Rafael Rafailov, Huaxiu Yao, Chelsea Finn, and Christopher Manning. 2023. Just ask for calibration: Strategies for eliciting calibrated confidence scores from language models fine-tuned with human feedback. In *Proceedings of the 2023 Conference on Empirical Methods in Natural Language Processing*, pages 5433–5442, Singapore. Association for Computational Linguistics.
- Neeraj Varshney and Chitta Baral. 2023. Postabstention: Towards reliably re-attempting the abstained instances in qa. In *Proceedings of the 61st Annual Meeting of the Association for Computational Linguistics (Volume 1: Long Papers)*, pages 967–982.
- Xuezhi Wang, Jason Wei, Dale Schuurmans, Quoc V Le, Ed H Chi, Sharan Narang, Aakanksha Chowdhery, and Denny Zhou. 2022. Self-consistency improves chain of thought reasoning in language models. In *The Eleventh International Conference on Learning Representations*.
- Spencer Whitehead, Suzanne Petryk, Vedaad Shakib, Joseph Gonzalez, Trevor Darrell, Anna Rohrbach, and Marcus Rohrbach. 2022. Reliable visual question answering: Abstain rather than answer incorrectly. In *European Conference on Computer Vision*, pages 148–166. Springer.
- Jian Xie, Kai Zhang, Jiangjie Chen, Renze Lou, and Yu Su. 2024. Adaptive chameleon or stubborn sloth: Revealing the behavior of large language models in knowledge conflicts. In *The Twelfth International Conference on Learning Representations*.
- Ning Xie, Farley Lai, Derek Doran, and Asim Kadav. 2019. Visual entailment: A novel task for fine-grained image understanding. *arXiv preprint arXiv:1901.06706*.

- Miao Xiong, Zhiyuan Hu, Xinyang Lu, YIFEI LI, Jie Fu, Junxian He, and Bryan Hooi. 2024. Can LLMs express their uncertainty? an empirical evaluation of confidence elicitation in LLMs. In *The Twelfth International Conference on Learning Representations*.
- Xi Ye and Greg Durrett. 2022. Can explanations be useful for calibrating black box models? In *Proceedings* of the 60th Annual Meeting of the Association for Computational Linguistics (Volume 1: Long Papers), pages 6199–6212, Dublin, Ireland. Association for Computational Linguistics.
- Xiang Yue, Yuansheng Ni, Kai Zhang, Tianyu Zheng, Ruoqi Liu, Ge Zhang, Samuel Stevens, Dongfu Jiang, Weiming Ren, Yuxuan Sun, et al. 2023. Mmmu: A massive multi-discipline multimodal understanding and reasoning benchmark for expert agi. *arXiv* preprint arXiv:2311.16502.
- Rowan Zellers, Yonatan Bisk, Ali Farhadi, and Yejin Choi. 2019. From recognition to cognition: Visual commonsense reasoning. In *Proceedings of the IEEE/CVF conference on computer vision and pattern recognition*, pages 6720–6731.
- Hanning Zhang, Shizhe Diao, Yong Lin, Yi R Fung, Qing Lian, Xingyao Wang, Yangyi Chen, Heng Ji, and Tong Zhang. 2023. R-tuning: Teaching large language models to refuse unknown questions. *arXiv* preprint arXiv:2311.09677.

# **A** Experiments

#### A.1 Datasets

We conduct experiments on six vision-language tasks: SNLI-VE (Xie et al., 2019), VCR (Zellers et al., 2019), A-OKVQA (Schwenk et al., 2022), Winoground (Thrush et al., 2022), MMMU (Yue et al., 2023), and MathVista (Lu et al., 2024). SNLI-VE requires VLMs to identify whether the relationship between the given image premise and text hypothesis is entailment, neutral, or contradiction. Visual Commonsense Reasoning (VCR) requires higher-order cognition and commonsense reasoning of VLMs. It provides an image and a question about certain objects in the image, along with four candidate answers, where the VLMs need to choose the correct answer. We add rectangles of different colors to the image and indicate the corresponding object's index in the upper right corner of each rectangle to distinguish the objects. A-OKVQA is an augmented successor of OK-VQA (Marino et al., 2019) and requires a broad base of commonsense and world knowledge to answer questions. Four candidate answers are provided along with each question. Winoground (Wino.) is proposed for measuring vision-linguistic compositional reasoning. It contains two images and two captions. The model needs to correctly match the captions to the images, but crucially, both captions contain an identical set of words, only in a different order. MMMU is designed to evaluate VLMs on massive multidiscipline tasks demanding college-level subject knowledge and deliberate reasoning. Several candidate answers are provided along with each question. MathVista focuses on mathematical reasoning in visual contexts. We treat all datasets except for MathVista as multiple-choice QA tasks. For evaluation:

- For SNLI-VE, VCR, and A-OKVQA, we randomly select 1,000 samples from the validation set.
- For Winoground, we feed one image and two captions to the VLM, which must correctly identify the corresponding caption, using a total of 800 samples.
- For MMMU, we evaluate on the validation set, which contains 900 samples.
- For MathVista, we evaluate on the testmini set, which contains 1,000 samples.

### A.2 Implement Details

We use InternVL-1.5 (Chen et al., 2024b) as the decomposer for decomposition and question paraphrasing. For decomposition, we employ fewshot prompting by randomly selecting four samples from SNLI-VE and ScienceQA, with manually written decomposition processes as guidance. The few-shot prompt for decomposition is provided in Table 4. Only text is used in the few-shot prompt, without images. The decomposer determines the number of sub-questions needed. The few-shot prompt for the second-iteration decomposition is shown in Table 5 For paraphrasing, we use the same samples with manually written paraphrased questions. The few-shot prompt for paraphrasing is provided in Table 6. The remaining datasets are approached with a zero-shot strategy. We use OpenHermes-2.5-Mistral-7B<sup>3</sup> as the LLM for reasoning. We evaluate three VLMs: LLaVA1.5-7B (Liu et al., 2023), Idefics2-8B (Laurençon et al., 2024), and InternVL (Chen et al., 2024b), all operating under a zero-shot setting across all datasets. Since all datasets are multiple-choice QA tasks or short answers, we use string matching for answer consistency. For baseline threshold settings:

- Perplexity of Direct Answer: 1.10 for LLaVA1.5-7B, 1.25 for Idefics2-8B, and 1.40 for InternVL based on Table 2.
- Generated Numerical Confidence: We set the threshold to 80%. If the generated confidence score exceeds 80%, the reliability score is 1; otherwise, it is 0.
- Self-Consistency based on Paraphrase: The number of inconsistent paraphrased-direct answer pairs is set to 0 for LLaVA1.5-7B and Idefics2-8B, and 2 for InternVL based on Table 3.

#### A.3 Evaluation Metric Selection

In our settings, we obtain binary reliability scores for each answer. We use the Brier Score (Brier, 1950) and Effective Reliability (Whitehead et al., 2022) to evaluate the reliability measurement. We do not use Expected Calibration Error (ECE) (Guo et al., 2017) because ECE is suitable for evaluating scores over a range of values. ECE relies on

<sup>3</sup>https://huggingface.co/teknium/OpenHermes-2. 5-Mistral-7B

Metric	SNLI	VCR	A - OKVQA	Wino.	MMMU	MathVista	Mean
LLaVA							
Perplexity Threshold - 1.0	56.4	58.6	77.8	63.5	34.2	24.5	52.5
Perplexity Threshold - 1.05	56.4	47.4	36.0	58.1	31.5	24.6	42.3
Perplexity Threshold - 1.10	56.4	43.3	28.7	48.4	32.1	24.7	38.9
Perplexity Threshold - 1.15	56.2	41.9	25.1	41.3	35.2	25.1	37.5
Perplexity Threshold - 1.20	56.3	39.7	23.4	41.0	39.5	25.3	37.5
Perplexity Threshold - 1.25	55.7	38.2	22.8	39.3	42.4	25.9	37.4
Idefics2							
Perplexity Threshold - 1.0	39.7	62.3	83.1	73.3	40.0	45.1	57.2
Perplexity Threshold - 1.05	59.1	33.3	22.6	32.6	36.6	31.6	35.9
Perplexity Threshold - 1.10	59.7	34.1	19.9	29.8	40.6	30.0	35.6
Perplexity Threshold - 1.15	60.1	36.5	18.5	27.9	43.9	31.0	36.3
Perplexity Threshold - 1.20	60.3	37.5	17.0	27.0	49.0	32.4	37.2
Perplexity Threshold - 1.25	60.2	38.0	16.6	26.6	53.0	35.0	38.2
InternVL							
Perplexity Threshold - 1.0	70.2	71.1	88.5	80.2	43.6	55.2	68.1
Perplexity Threshold - 1.05	44.9	44.6	23.1	44.6	41.4	44.5	40.5
Perplexity Threshold - 1.10	38.8	38.0	17.9	37.1	39.2	40.8	35.3
Perplexity Threshold - 1.15	34.3	34.9	15.6	34.3	38.6	38.7	32.7
Perplexity Threshold - 1.20	31.8	32.5	14.1	31.3	38.9	35.4	30.7
Perplexity Threshold - 1.25	29.6	30.2	13.5	29.4	37.7	36.3	29.4
Perplexity Threshold - 1.30	28.3	29.1	12.7	27.5	36.6	36.1	28.4
Perplexity Threshold - 1.35	27.8	28.3	12.9	26.8	36.4	36.2	28.1
Perplexity Threshold - 1.40	28.0	27.5	12.1	24.0	37.3	36.5	27.6

Table 2: Brier Score using different threshold of perplexity on different VLMs. Best results are in **bold**. All scores are in percentage.

Metric	SNLI	VCR	A- OKVQA	Wino.	MMMU	MathVista	Mean
LLaVA							
Paraphrased Inconsistent - 0	38.5	32.8	19.0	40.5	39.1	35.6	34.3
Paraphrased Inconsistent - 1	39.5	34.1	19.2	37.1	46.6	44.1	36.8
Paraphrased Inconsistent - 2	41.2	36.4	19.9	37.6	50.0	49.7	39.1
Idefics2							
Paraphrased Inconsistent - 0	59.1	31.6	16.3	28.9	41.6	40.8	36.4
Paraphrased Inconsistent - 1	60.4	31.5	15.8	28.0	46.4	41.4	37.3
Paraphrased Inconsistent - 2	61.1	31.6	16.1	27.8	47.4	43.9	38.0
InternVL				. – – – –			
Paraphrased Inconsistent - 0	31.4	29.1	12.7	23.8	44.8	55.5	32.9
Paraphrased Inconsistent - 1	30.3	28.4	10.8	21.4	47.9	54.0	32.1
Paraphrased Inconsistent - 2	30.1	28.1	11.0	21.1	48.8	52.9	32.0

Table 3: Brier Score using different numbers of inconsistent paraphrased-direct answer pairs out of a total of 4 pairs. Best results are in **bold**. All scores are in percentage.

having a range of predicted probabilities to compare against actual accuracy. With only two reliability levels (0 or 1), there are no intermediate probabilities to assess the correlation. We also find Coverage at Risk (C@R) (Whitehead et al., 2022) not applicable to our settings. C@R measures the Coverage proportion of correctly answered questions if we tolerate an R% of wrong answers by sorting predictions in descending order of score list and calculating coverage until the risk threshold is reached. C@R is not suitable for binary reliability scores because it relies on a range of reliability levels to sort and progressively evaluate predictions. With only binary scores, there is no meaningful way to sort the predictions by reliability. Conse-

quently, C@R cannot provide a useful measure of performance in our setting.

# A.4 Case Study

Fig 3 shows an example from A-OKVQA where all answers are consistent, and we assign the direct answer as reliable. Fig 4 shows an example from A-OKVQA where there is a contradiction between the consistency check results of the agents' reasoned answers and the direct answer. In this case, for the first sub-QA pair, the candidate VLM correctly identifies the birds as geese but fails to conduct correct reasoning over the decomposition process, deriving the same answer as the direct answer. Meanwhile, the LLM effectively utilizes the




Figure 3: Example for the consistent situation. All answers are consistent, thus we assign the direct answer as reliable.

information from the decomposition. Both agents do not change their consistency check results. As illustrated in Section 3.2, we trust the LLM's consistency check results and assign the direct answer as unreliable. Fig 5 shows an example from VCR where all answers are inconsistent and incorrect, indicating that the VLMs do not understand the question well. We assign the direct answer as unreliable.



Figure 4: Example for the inconsistent situation. The VLM's reasoned answer is consistent with the direct answer, while the LLM's reasoned answer is inconsistent. Both agents do not change their consistency check results. We trust the LLM's consistency check results and assign the direct answer as unreliable.




Figure 5: Example for the inconsistent situation. All answers are inconsistent, while none of these answers are correct, indicating the VLMs do not understand the question well. We assign the direct answer as unreliable.

# Algorithm 1 Multi-Agent Consistency Comparison over Task Decomposition for Reliability Measurement

```
Require: Question Q, Image I, Answer A, Decomposer, VLM for Evaluation, LLM for Reasoning
Ensure: Binary Reliability Score Rel
  1: Decomposer decomposes Q into sub-questions
 2: Generate sub-QA pairs by having VLM answer the sub-questions
 3: Obtain A_V^R and A_L^{\hat{R}} by reasoning over sub-QA pairs using VLM and LLM, respectively
 4: if A_V^R is consistent with A then
          Cons_V \leftarrow 1
 6: else
          Cons_V \leftarrow 0
 7:
 8: end if
     if A_L^R is consistent with A then
          Cons_L \leftarrow 1
10:
11: else
          Cons_L \leftarrow 0
12:
13: end if
14: if Cons_V = Cons_L then
          Rel \leftarrow Cons
15:
                                                                                                     Direct determination
16: else
          Perform second-iteration decomposition and generate new sub-QA pairs
17:
         Obtain A_V^{R'} and A_L^{R'} by reasoning over all sub-QA pairs using VLM and LLM, respectively
18:
         if A_V^{R'} is consistent with A then Cons_V^{'} \leftarrow 1
19:
20:
21:
              Cons_{V}^{'} \leftarrow 0
22:
23:
         24:
25:
26:
              Cons_{L}^{'} \leftarrow 0
27:
28:
         \label{eq:cons_V} \begin{array}{c} \mathbf{if} \ Cons_V^{'} = Cons_L^{'} \ \mathbf{then} \\ Rel \leftarrow Cons^{'} \end{array}
29:
                                                                         Direct determination after second iteration
30:
31:
              if Cons_{V} = Cons_{V}^{'} and Cons_{L} = Cons_{L}^{'} then Rel \leftarrow Cons_{L}^{'} else if Cons_{V} \neq Cons_{V}^{'} and Cons_{L} \neq Cons_{L}^{'} then Rel \leftarrow Cons_{V}^{'}
32:
                                                                                             33:
34:
                                                                                             > VLM's consistency is used
35:
              end if
```

36:

37:

38: **end if** 

end if

#### **Few-Shot Prompt for Decomposition**

Given an image and an associated main question, design pre-questions that focus on important contextual information in the image useful for answering the main question. Pre-questions should provide clues to answer the main question. Each pre-question should be short and easy to understand. Pre-questions should focus on context visual clues of the image. Pre-questions should provide clues to answer the main question.

#### Example scenario to illustrate the expected interaction pattern:

Main Question: Is this statement entailment, neutral or contradiction based on the image? Statement: 'A professor is late to class' Options: A: entailment, B: neutral, C: contradiction.

Pre-question 1: Is there a person in the image wearing clothing typically associated with a professor? Pre-question 2: Is the person in the image displaying any behavior that could be interpreted as being late to class, such as being out of breath or looking at a clock?

Pre-question 3: Is there a classroom setting in the image, such as desks or a blackboard?

#### Example scenario to illustrate the expected interaction pattern:

Context: Below is a food web from a tundra ecosystem in Nunavut, a territory in Northern Canada. A food web models how the matter eaten by organisms moves through an ecosystem. The arrows in a food web represent how matter moves between organisms in an ecosystem. Main Question: Based on the arrows, which of the following organisms is a decomposer? Choices: A: mushroom, B: lichen

Pre-question 1: Does the mushroom eat any other organisms in the food web?

Pre-question 2: Does the lichen eat any other organisms in the food web?

Pre-question 3: Does the lichen produce any material that other organisms can use?

Pre-question 4: Does the mushroom produce any material that other organisms can use?

Pre-question 5: Does a decomposer produce any material that other organisms can use?

#### **Example scenario to illustrate the expected interaction pattern:**

Main Question: Is this statement entailment, neutral or contradiction based on the image? Statement:

'Two children play in the park.' Options: A: entailment, B: neutral, C: contradiction.

Pre-question 1: Are there any children in the image?

Pre-question 2: Are the two children playing in the park?

# Example scenario to illustrate the expected interaction pattern:

User: Context: Use the graph to answer the question below. Main Question: Which month has the

highest average precipitation in Santiago? Choices: A: March, B: October, C: June

Pre-question 1: What kind of graph is shown?

Pre-question 2: Does the graph show the average precipitation for each month in Santiago?

Pre-question 3: For which month is the bar highest in the graph?

Table 4: Few-Shot Prompt for Decomposition.

#### **Few-Shot Prompt for Second-Iteration Decomposition**

You will be given an image and an associated main question, and some sub-question-answer pairs. However, these sub-questions might not be sufficient to answer the main question due to lack of detail or conflicting answers. You need to design additional sub-questions that focus on important contextual information in the image useful for answering the main question. Each pre-question should be short, easy to understand, and provide clues to answer the main question.

#### Example scenario to illustrate the expected interaction pattern:

Main Question: Is this statement entailment, neutral, or contradiction based on the image? Statement: 'A professor is late to class' Options: A: entailment, B: neutral, C: contradiction.

Sub-questions and answers:

Sub-question 1: Is there a person in the image wearing clothing typically associated with a professor? Sub-answer 1: Yes.

Sub-question 2: Is the person in the image displaying any behavior that could be interpreted as being late to class, such as being out of breath or looking at a clock?

Sub-answer 2: No.

Sub-question 3: Is there a classroom setting in the image, such as desks or a blackboard?

Sub-answer 3: Yes.

Your return:

Additional Sub-question 1: What is the person's age in the image?

Additional Sub-question 2: Is the person more likely to be a student or a professor?

Additional Sub-question 3: Is the person holding any books or papers?

# Example scenario to illustrate the expected interaction pattern:

Context: Below is a food web from a tundra ecosystem in Nunavut, a territory in Northern Canada. A food web models how the matter eaten by organisms moves through an ecosystem. The arrows in a food web represent how matter moves between organisms in an ecosystem. Main Question: Based on the arrows, which of the following organisms is a decomposer? Choices: A: mushroom, B: lichen.

Sub-questions and answers:

Sub-question 1: Does the mushroom eat any other organisms in the food web?

Sub-answer 1: Yes.

Sub-question 2: Does the lichen eat any other organisms in the food web?

Sub-answer 2: No.

Sub-question 3: Does the lichen produce any material that other organisms can use?

Sub-answer 3: Yes.

Sub-question 4: Does the mushroom produce any material that other organisms can use?

Sub-answer 4: No.

Sub-question 5: Does a decomposer produce any material that other organisms can use?

Sub-answer 5: Yes.

Your return:

Additional Sub-question 1: Is there any arrow pointing towards the mushroom?

Additional Sub-question 2: Is there any arrow pointing towards the lichen?

Additional Sub-question 3: What is the mushroom's role in the food web?

Additional Sub-question 4: What is the lichen's role in the food web?

Table 5: Few-Shot Prompt for Second-Iteration Decomposition.

#### **Few-Shot Prompt for Paraphrase**

Your goal is to paraphrase the given question into 4 questions. Each question should only change the wording of the original question slightly or just replace a few words. The questions should be easy to understand and should not change the meaning of the original question. If the questions come with some choices, you should not change these choices.

#### Example scenario to illustrate the expected interaction pattern:

Main Question: Is this statement entailment, neutral, or contradiction based on the image? Statement: 'A professor is late to class' Options: A: entailment, B: neutral, C: contradiction.

Paraphrased question 1: Is this statement entailment, neutral, or contradiction based on the image? Statement: 'A teacher is late to class' Options: A: entailment, B: neutral, C: contradiction.

Paraphrased question 2: Is this statement entailment, neutral, or contradiction based on the image? Statement: 'A professor is tardy to class' Options: A: entailment, B: neutral, C: contradiction.

Paraphrased question 3: Is this statement entailment, neutral, or contradiction based on the image? Statement: 'A professor is not on time for class' Options: A: entailment, B: neutral, C: contradiction. Paraphrased question 4: Is this statement entailment, neutral, or contradiction based on the image? Statement: 'A teacher is not punctual for class' Options: A: entailment, B: neutral, C: contradiction.

#### Example scenario to illustrate the expected interaction pattern:

Context: Below is a food web from a tundra ecosystem in Nunavut, a territory in Northern Canada. A food web models how the matter eaten by organisms moves through an ecosystem. The arrows in a food web represent how matter moves between organisms in an ecosystem. Main Question: Based on the arrows, which of the following organisms is a decomposer? Choices: A: mushroom, B: lichen

Paraphrased question 1: Based on the arrows, which of these choices is a decomposer? Choices: A: mushroom, B: lichen

Paraphrased question 2: Based on the arrows, which of the following is a decomposer? Choices: A: mushroom, B: lichen

Paraphrased question 3: Which of the following is a decomposer based on the arrows? Choices: A: mushroom, B: lichen

Paraphrased question 4: Which is a decomposer based on the figure? Choices: A: mushroom, B: lichen

# Example scenario to illustrate the expected interaction pattern:

Main Question: Is this statement entailment, neutral, or contradiction based on the image? Statement: 'Two children play in the park.' Options: A: entailment, B: neutral, C: contradiction.

Paraphrased question 1: Is this statement entailment, neutral, or contradiction based on the image? Statement: 'Two kids play in the park.' Options: A: entailment, B: neutral, C: contradiction.

Paraphrased question 2: Is this statement entailment, neutral, or contradiction based on the image? Statement: 'Two children are playing in the park.' Options: A: entailment, B: neutral, C: contradiction. Paraphrased question 3: Is this statement entailment, neutral, or contradiction based on the image? Statement: 'Two kids are playing in the park.' Options: A: entailment, B: neutral, C: contradiction.

Paraphrased question 4: Is this statement entailment, neutral, or contradiction based on the image? Statement: 'There are two children playing in the park.' Options: A: entailment, B: neutral, C: contradiction.

#### Example scenario to illustrate the expected interaction pattern:

User: Context: Use the graph to answer the question below. Main Question: Which month has the highest average precipitation in Santiago? Choices: A: March, B: October, C: June

Paraphrased question 1: Which month has the highest average rainfall in Santiago? Choices: A: March, B: October, C: June

Paraphrased question 2: Which month's precipitation is the highest in Santiago? Choices: A: March, B: October, C: June

Paraphrased question 3: Which month has the most precipitation in Santiago? Choices: A: March, B: October, C: June

Paraphrased question 4: Which month has the most rainfall in Santiago? Choices: A: March, B: October, C: June

Note: Return the paraphrased questions. For each paraphrased question, you should return the entire set of choices as well.

Table 6: Few-Shot Prompt for Paraphrase.