WORLDAPIS: The World Is Worth How Many APIs? A Thought Experiment

Jiefu Ou, Arda Uzunoğlu, Benjamin Van Durme, Daniel Khashabi

Johns Hopkins University

{jou6, auzunog1, vandurme, danielk}@jhu.edu

Abstract

AI systems make decisions in physical environments through primitive actions or affordances that are accessed via API calls. While deploying AI agents in the real world involves *numerous* high-level actions, existing embodied simulators offer *a limited set* of domain-salient APIs. This naturally brings up the questions: *how many primitive actions* (*APIs*) are needed for *a versatile embodied agent, and what should they look like*?

We explore this via a thought experiment: assuming that wikiHow tutorials cover a wide variety of human-written tasks, what is the space of APIs needed to cover these instructions? We propose a framework to iteratively induce new APIs by grounding wikiHow instruction to situated agent policies. Inspired by recent successes in large language models (LLMs) for embodied planning, we propose a few-shot prompting to steer GPT-4 to generate Pythonic programs as agent policies and bootstrap a universe of APIs by 1) reusing a seed set of APIs; and then 2) fabricate new API calls when necessary. The focus of this thought experiment is on defining these APIs rather than their executability.

We apply the proposed pipeline on instructions from wikiHow tutorials. On a small fraction (0.5%) of tutorials, we induce an action space of 300+ APIs necessary for capturing the rich variety of tasks in the physical world. A detailed automatic and human analysis of the induction output reveals that the proposed pipeline enables effective reuse and creation of APIs. Moreover, a manual review revealed that existing simulators support only a small subset of the induced APIs (9 of the top 50 frequent APIs), motivating the development of action-rich embodied environments.

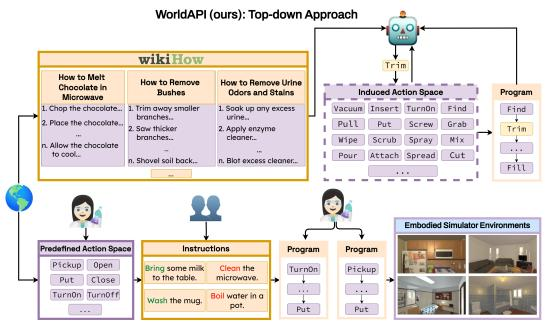
1 Introduction

Developing versatile and capable AI agents that follow natural language instructions for task execution in the real world has been an important research objective. A series of efforts (Ahn et al., 2022; Singh et al., 2022a; Song et al., 2022) have been made towards this goal, with a notable upsurge of work on harnessing the power of large language models (LLMs) to generate task plans and policies for embodied agents.

The backbones of such success are benchmarks and simulations of embodied environments. (Anderson et al., 2018; Thomason et al., 2019a; Puig et al., 2018a; Shridhar et al., 2020; Ku et al., 2020). However, most of these existing embodied environments suffer from the limited hand-crafted action spaces. Such restraint diminishes action diversity, leading to the oversaturation of a small group of basic actions. For example, as shown in Figure 1, existing embodied simulators/environments often define a small and closed set of actions an agent can perform. As a result, the possible instructions it can carry out are highly constrained by the limited action space. However, carrying out tasks in realworld scenarios across different domains requires a much larger and more diverse action space. To bridge this gap between embodied agent learning and real-world deployment, it is natural to ask the following questions: To build a versatile embodied agent that can carry out daily tasks in the physical world, how many primitive actions (APIs) should such an agent be equipped with, and what do they look like?

In this work, we make the first step towards answering these questions by proposing WORL-DAPIS(§3), a thought experiment that aims to approximate a realistic pool of agent-executable primitive actions (APIs)¹, the composition of which enables agents to accomplish diverse and realis-

¹In this work we refer to APIs as interfaces to affordances of agents that could be deployed in the real world. Upon calling an API, the agent can carry out a corresponding physical primitive action. We use APIs and primitive actions and APIs interchangeably henceforth



Previous Work: Bottom-up Approach

Figure 1: **Top**: WORLDAPIS, the proposed thought experiment that takes a top-down approach. Starting from daily tasks with sequences of instruction steps in wikiHow, and a seed action space (API pool), we iteratively prompt LLMs to generate agent programs and add the induced (hallucinated) APIs in generated programs to the API pool. **Bottom**: in contrast, most of the prior work in building embodied environments often adopts a bottom-up approach. The simulation and collection of instructions and programs are all based on a close set of predefined actions.

tic goals specified by high-level procedural natural language instructions. As shown in Figure 1, in contrast to prior work, we propose to induce an open action space from diverse and realistic procedural instructions.

To create the action space, we propose a pipeline (§4) for bootstrapping the API pool and corresponding agent policies as Pythonic programs that 1) iteratively generate semi-executable agent policies as Pythonic programs via few-shot prompting LLMs with procedural natural language tutorials. 2) parse generated programs, filter and add full/snippets of programs to the pool of demonstrations. The proposed pipeline steers the LLMs to 1) reuse existing APIs when possible and 2) hallucinate (induce) new APIs when the instruction cannot be covered with existing APIs when converting a natural language instruction into a composition of APIs. While hallucination is often regarded as a pitfall of LLMs, in this work we harness it as a constructive capability to synthesize novel APIs that are semantically and stylistically consistent with our pre-defined APIs.

We conduct preliminary experiments (§5) to induce agent policies and action spaces on wikiHow², a rich semi-structured online resource of humanwritten procedural instructions covering daily tasks from a wide spectrum of domains. The set of APIs saturated after running the iterative induction pipeline on less than 0.5% of wikiHow tutorials, yielding a self-contained pool of over 300 frequently-evoked APIs (§6.2). This provides an approximation of the lower bound of the primitive action space. Human and automatic evaluations (§6.1) demonstrate the proposed pipeline's effectiveness in inducing APIs necessary to carry out diverse wikiHow instructions. Further comparison with existing embodied environments (Shridhar et al., 2020; Puig et al., 2018b) highlights the limited coverage of our induced APIs in existing environments (§6.2), thus encouraging further efforts to enrich the action space of embodied simulations.

2 Related Work

Embodied planning and simulation. The literature deals with enabling agents to navigate and manipulate their environments. Although LLMs are shown to be effective foundations for plan generation (Song et al., 2023; Huang et al., 2022, 2023), embodied planning usually requires more than textual data due to its interactive nature. Thus, creating a reflection of the real world (e.g., simulation or benchmarks) has been an important aspect of the progress. These simulators enable interactive learning and evaluation on a proxy of the world.

Various simulators have been developed for sim-

²https://www.wikihow.com

Resource	Size of Action Space	Domain
PHYSICAL WORLD SIMULATORS		
ALFRED (Shridhar et al., 2020)	13	Household Tasks
VirtualHome (Puig et al., 2018b)	12	Household Tasks
TEACh (Padmakumar et al., 2021)	16	Household Tasks
LACMA (Yang et al., 2023)	10	Household Tasks
BEHAVIOR (Srivastava et al.,	6	Household Tasks
2021)		
BEHAVIOR-1K (Li et al., 2024)	6	Household Tasks
Mini-BEHAVIOR (Jin et al., 2023)	15	Household Tasks
House3D (Wu et al., 2018)	12	Navigation
R2R (Anderson et al., 2018)	6	Navigation
CVDN (Thomason et al., 2019b)	6	Navigation
HM3D (Ramakrishnan et al., 2021)	4	Navigation
ThreeDWorld (Gan et al., 2021b)	6	Navigation, Manipulation
CHAI (Misra et al., 2019)	5	Navigation, Manipulation
CALVIN (Mees et al., 2021)	12	Manipulation
Overcooked (Carroll et al., 2019)	6	Cooking
VRKitchen (Gao et al., 2019)	6	Cooking
KITchen (Younes and Asfour,	12	Household & Cooking
2024) SmartPlay (Wu et al., 2023)	37	Games
DIGITAL SIMULATORS		
ToolAlpaca (Tang et al., 2023)	400	Function Call
API-Bank (Li et al., 2023)	53	Function Call
API-Bench (Patil et al., 2023)	1.6K	Function Call
API-Pack (Guo et al., 2024)	11.2K	Function Call
ToolBench (Xu et al., 2023)	232	Function Call
ToolLLM (Qin et al., 2023)	16.4K	Function Call
WORLDAPIS (ours)	300+	Household Tasks & Cooking & Crafts, etc

Table 1: Existing resources, their sizes and domains.

ulating human activities (Kolve et al., 2017; Savva et al., 2019; Xia et al., 2018; Gan et al., 2021a; Nasiriany et al., 2024), each with distinct advantages. Yet, they are intrinsically confined to a set of interactions based on factors such as the feasibility of rendering actions, computational limitations, constraints of the physics engine, etc. These benchmarks for embodied reasoning (summarized in Table 1) can be split into two groups: (i) grounded in *physical* world and (ii) grounded in *software* world.

The first group of simulators is concerned with various real-world tasks such as navigation. In most of these works, plan execution resources are mostly limited to household and adjacent domains and rely on a hand-crafted small action space. Such limitations of the action space diminish the diversity of the tasks that can be executed with the given actions. Thus, they fail to capture the authenticity of real-world tasks due to their dependency on an extremely restrictive set of actions and incomplete modeling of the real world in virtual environments. In contrast, here, we ignore the concerns regarding the action (API) executability to allow us to broadly explore the space of various actions needed in the world.

The second category of benchmarks deals with executing APIs in digital spaces (e.g., interacting

with web pages) without correspondence in the real world. We have highlighted notable works in this category, even though the focus of our thought experiment is on APIs needed to interact with the physical world.

Procedural language understanding. There is a broad range of works that focus on procedures, including reasoning on procedures (Zhang et al., 2020; Yang et al., 2021; Uzunoglu et al., 2024), generating procedures (Sakaguchi et al., 2021; Lyu et al., 2021), and so forth. Most of this literature is confined to unimodal tasks, and the multimodal approaches are limited (Wu et al., 2022; Zhou et al., 2023; Zellers et al., 2021). Similarly, the focus has been on individual tasks, even though collective benchmarks that cover different tasks exist (Uzunoglu and Sahin, 2023; Onoe et al., 2021; Wu et al., 2022). Therefore, most works are confined to shallow textual and visual representations. This leads to the lack of procedural data grounded in real-world tasks and scenarios. Similar to what we aspire to achieve, Puig et al. (2018a) utilizes wikiHow to convert high-level procedures to executable actions in virtual environments. However, its breadth is highly narrow due to its limited domain and predefined action space of 12 actions.

3 Defining a Hypothetical World

Our goal is to formulate simulations that allow us to approximate the action space of versatile robots physical world.

Unlike prior work that takes a *bottom-up* approach (i.e., first define the action space and then build the simulator), we adopt a *top-down* formalism: we first collect diverse and realistic instructions from online resources (§3.1), then define *hypothetical* environment and agent that are capable of carrying out these instructions (§3.2), and finally induce agent programs and action spaces jointly (§4).

3.1 Collecting instructions from wikiHow

We leverage wikiHow, a prominent web platform with 200K+ professionally curated "how-to" tutorials across a diverse set of domains. Each wiki-How tutorial presents a sequence of instructional paragraphs in natural language that aim to accomplish a certain goal (see Figure 1 for an example). We follow prior work (Zhang et al., 2020; Zhou et al., 2022) to use the tutorial title as the goal, the paragraph headline as instruction steps, and the paragraph body as additional descriptions.

Crucially, wikiHow is curated to be used by humans. It contains a significant diversity of tasks that require seemingly similar actions (cutting vs. pruning, tying vs. fastening, etc.) with subtly different physical control specifications, making it a rich source of tasks for simulating embodied agents of the real world.

While wikiHow covers a wide range of domains, we choose *Home & Garden* as our domain due to its feasibility to be a test bed for embodied agents and its ample action space reflective of the real world. Thus, we exclude categories that are abstract and social (i.e. *Relationships* and *Youth*), contain actions that would not be expected to be performed by embodied agents (i.e. *Work World*), or have repetitive actions that fail to illustrate the scale of realistic action space (i.e. *Computers & Electronics*).

3.2 A Text-based Hypothetical Environment based on wikiHow Instructions

In our formulation, a text-based hypothetical environment is defined by each wikiHow tutorial. The instructions in the tutorials provide all the objects explicitly or implicitly required to complete the task inferred by commonsense knowledge.

Since we are not building a real simulator, we make the following simplifications to the environment: 1) Scenery and spatial details are omitted and simplified to object receptacle relations. For example, liquid/powder is within the container; 2) As a result of spatial simplification, navigation, and object detection are simplified to a find API, which directs the agent to locate and navigate to the vicinity (within intractable distance) of a target object.

3.3 Principles for Translating Language Instructions to Pythonic Policies and Actions

Inspired by recent work (Liang et al., 2022; Singh et al., 2022a), we jointly induce primitive actions (APIs) and policies (Pythonic programs) via prompting LLMs with few-shot demonstrations (details in §4). The demonstrations provide information about the hypothetical environment to the LLMs: available objects, primitive actions (APIs), as well as how to interact with objects through API calls and state checking. We create an annotation guideline that defines the semantic formalism of objects and APIs for the hypothetical environment. We annotate the programs for a small set of wiki-How tutorials as seed demonstrations.

Overview. The example in Listing 1 shows a demonstration that translates the first wikiHow tutorial in the top-left of Figure 1, i.e. "How to Melt Chocolate in Microwave". After specifying the tutorial (TASK) and numbered instruction steps (INSTRUCTIONS), the following PROGRAM lists the objects and primitive actions through import, specifies object relations with receptacles, and incorporates instruction steps and sub-steps in comments for policy specification.

```
TASK ·
How to Melt Chocolate in Microwave
INSTRUCTIONS:
1. Chop the chocolate ...
2. Place the chocolate ...
PROGRAM
# primitive APIs
from utils import find, grab, put, put_back ...
# objects
from objects_pool import chocolate_0, knife_0 ...
# object-object relation specification
faucet_0.receptacles.append(sink_0)
. . .
# program
def robot_program():
    # 1. Chop the chocolate into small pieces with a
      serrated knife.
    # find and grab chocolate
    find(obj=chocolate_0)
    grab(obj=chocolate_0)
    # find and grab kni
find(obj=knife_0)
    grab(obj=knife_0)
      find cutting board
    find(obj=cutting_board_0)
    # chop chocolate until it's into small pieces
    while chocolate_0.material_properties[`form'] !=
      small piece
        chop(obj=chocolate_0, tool=knife_0, on=
     cutting_board_0)
    put_back(obj=knife_0)
    # 2. Place the chocolate into a microwave-safe
     bowl.
# execute the program
robot_program()
```

Listing 1: Our in-context demonstrations for decomposing wikiHow tasks into API calls.

Defining objects. Following Kolve et al. (2017), we unify all the objects under the WorldObject class that is defined with two types of properties as described below:

Actionable properties define the set of permitted APIs that the agent can evoke to interact with a particular object. For example, a grab API can take an object as the argument if and only if the object has an actionable property grabbable.

Material properties define the properties of an object that are not directly associated with any

interaction but can be changed/affected as a result of participating in API calls. For example, the chocolate object in Listing 1 with a material property { 'form': 'bar'} can be changed to { 'form': 'small pieces'} after participating in a chop API.

Object-object relationships can be specified via receptacles and receptacles_of, when necessary. We refer readers to §A.1 for the complete definition of WorldObject.

Defining primitive actions (APIs). While there are numerous potential ways to define the action spaces, we seek to strike a balance in our definition among 1) stylistically and semantically similar to existing embodied environments (Shridhar et al., 2020); 2) simple and informative such that LLMs can effectively leverage its parametric knowledge of code generation to predict agent policies as programs for unseen instructions; 3) easily extendable where LLMs are capable of hallucinating new APIs that are consistent to the available APIs specified in the demonstrations. Specifically, we focus on the following aspects:

<u>Base APIs</u>: To form a comparable basis with existing work, a set of base APIs that are commonly evoked in carrying out wikiHow instructions are provided, such as find, put, open_obj, turn_on, etc. We provide details of base APIs in §A.2.1.

<u>Granularity</u>: It is challenging to precisely define the right abstraction level of actions. Nevertheless, in our definitions, we aim to strike a balance between the following two principles: (Further details on these principles in §A.2.2)

- Avoiding overly-abstract actions: We prefer to have tasks broken into actions that directly interact with the objects. For example, given the task of "dry your clothes with a drier," we avoid distilling it to a single dry action. Instead, break up this task into sub-steps (e.g., "the dryer can be opened and turned on to perform drying"), each appropriate action.
- Avoiding too low-level actions: We prefer to avoid actions that involve low-level physics. For instance in Listing 1, given the instruction substep "chop chocolate until it 's into small pieces", we will define chop(obj=chocolate_0, tool=knife_0, on=cutting_board_0), instead of move_held_object(moveMagnitude=0.1).
 State checking and feedback loop: Similar to

prior work (Singh et al., 2022b), in our demonstrations we implement steps where the agent collects feedback from the environments by checking the object state (material properties) and acting accordingly. (details in §A.2.3)

Actionability: At times we might encounter instructions that are either too broad, subjective, or under-specified to be programmed by any existing/new APIs. For example, actions that involve personal feelings, or subjective preferences. Whenever we encounter such instructions, we skip them with a comment **#** skip this instruction.

4 Inducing the Action/Policy Space in the Hypothetical World

Following our definition of the hypothetical world (§3), we develop a pipeline for inducing action/policy of wikiHow tutorials via iterative few-shot code generation with LLMs. As depicted in Figure 2, at each step of induction, a random tutorial is sampled from wikiHow. Given the input tutorial, a prompt is constructed with a system instruction, retrieved programs, and API use cases that are used as demonstrations to guide LLM generation. The LLMs process this prompt, after which we verify the syntactic well-formedness of the generated program. If it passes the verification, we add the full program and the extracted API into the pool of demonstrations. This is done iteratively, monotonically expanding the pool of APIs/programs. At each round, LLM leverages the program examples generated by itself in previous steps, essentially bootstrapping from its prior output.

Prompt construction. The prompts provided to LLM start with a system instruction that specifies the task requirements and the WorldObject definition. The system prompt is followed by a sequence of k (we use k = 10) in-context examples. These examples are pairs of instructions and their corresponding programs, retrieved based on the semantic similarity to a particular instruction in the given tutorial. (see Figure 5 for an abridged example).

```
# Use Case of squeeze
# bring the sponge to the sink and squeeze out the
   water
   find(obj=sink_0)
   while sponge_0.material_properties['filled'] !=
        'empty':
        squeeze(obj=sponge_0, target=sink_0)
# Use Case of insert
# attach hose attachment to vacuum
insert(obj=hose_attachment_0, target=vacuum_0)
```

Listing 2: Example API use cases

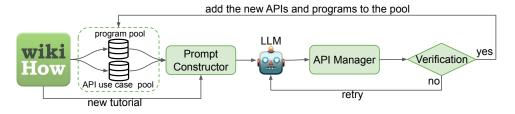


Figure 2: Proposed pipeline that jointly induces new APIs and programs.

API use cases. To provide more complete information about all existing APIs, we prepend use cases of all APIs discovered thus far to the input prompt. The use cases are the most similar use cases of each API retrieved from the pool. The sequence of use cases is inserted before the full programs as extra demonstrations. The use case of API f is a program snippet starting from a sub-step comment and ending at the line that calls f.

Expanding the pool of demonstrations and APIs.

We perform rejection sampling on program generation. Specifically, a program that either contains syntactic errors (i.e. failed in AST parsing) or does not fully follow the instructions (i.e. does not contain comments of every numbered instruction step) will be rejected and the LLM will regenerate the program. For all the verified programs, we extract the full program and all the code snippets as API use cases and add them to the corresponding pools.

Leveraging action descriptions in wikiHow. While most of the prior work only uses the headline of each instructional paragraph in wikiHow, we find that their descriptions contain beneficial details to decompose and ground the instructions into primitive actions. For example, the header "*Combine the sugar, cocoa powder, and salt in a saucepan*" omits the action of mixing the ingredients that are specified in the description body "*Pour the sugar into a small saucepan. Add the unsweetened cocoa powder and a dash of salt. Stir everything together with a whisk.*" We, therefore, include these descriptions as part of the input instructions.

5 Experiment & Evaluation Metrics

We apply the proposed induction pipeline to the Home and Garden category of wikiHow tutorials.

5.1 Experimental Setup

We perform human annotation on 19 randomly sampled tutorials according to the annotation guideline, which serves as the seed demonstrations. We then sample 1000 random tutorials to represent the diverse procedural instructions from users in realworld scenarios. Then, we evaluate 3 variants of our pipeline on the sampled set:

- The **Base** variant takes in only pairs of (instruction steps, full program) as in-context demonstrations.
- The **Base + Use Case** version that additionally takes in code snippets of API use cases as demonstrations.
- The **Base + Use Case + Description** version that includes API use cases in demonstrations and adds descriptions to each instruction step (discussed in §4).

For all the pipeline variants, we use OpenAI gpt-4-1106-preview as the backbone LLM, with temperature = 0. In prompt construction, we use top k = 10 similar full-program and use the top-1 similar use case for every API provided/induced so far at each step as in-context demonstrations. When selecting demonstrations, we measure retrieval similarity based on the embedding similarity of the concatenation of the tutorial name and instruction steps of the full program demonstrations and the leading comment of the API use case demonstrations. We use OpenAI text-embedding-ada-002-v2 to obtain text embeddings.

We run all the pipeline variants for the first 50 tutorials within samples for human evaluation and apply **Base + Use Case + Description** to induce the action space on the full set of 1000 tutorials to induce the action space.

5.2 Evaluation Metrics

We evaluate the quality of the induced APIs and policies by the proposed pipeline with human evaluations and characterize the resulting action space through the length of several automatic statistics.

Human evaluation. Since we do not have a simulator environment to realize the defined/induced APIs and unroll the induced policies, we manually evaluate the programs and APIs induced on the first 50 tutorials by each pipeline variant. We define two metrics to assess the quality of APIs and programs, which aim to approximate real execution:

Redundancy: In principle, we want the resulting pool of APIs to have low redundancy: each API should be atomic and unique in its functionality. For each new API, we quantify its redundancy with a 0 - 0.5 - 1 scale measurement. An API is considered fully redundant with a score of 1 if there exist straightforward composition(s) of existing APIs that can replicate the functionality of that new API; fully useful with a score of 0 if there does not exist such compositions; and partially redundant/useful with a score of 0.5 for all the other cases - which includes complicated action where decomposition is complicated without expert knowledge (e.g. install electrical conduit), synonyms that are similar to existing APIs semantically but require different low-level physical specifications (e.g. wipe vs. scrub, cut vs. snip).

Faithfulness: We approximate the simulator execution-based evaluation of generated programs with faithfulness measurement of 0 - 0.5 - 1 scale. We define faithfulness on each individual instruction step: the objects are assumed to be in good initial conditions (e.g. the goal condition of successfully performing the previous step) at the beginning of each instruction step. Under this setup, a subprogram of its corresponding instruction step is fully faithful with a score of 1 if all the goal conditions will be met upon execution; 0.5 if only part of the goal conditions can be met, and 0 if non of the goal condition will be met. In addition to the absolute scores, we also evaluate the faithfulness across pipeline variants based on relative ranking. For each instruction, we ask the annotators to rank the code snippets of different configurations based on their relative faithfulness.

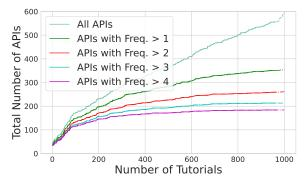


Figure 3: Size of API pool vs. # of tutorials. Lines represent different frequency thresholds used to filter the APIs. With increasing thresholds, the size of the pool of frequently-evoked APIs stabilized after inducing ~ 600 tutorials.

Automatic evaluation. We further quantify the characteristics of the induced API pool with the following statistics:

Size of API Pool that records the total number of unique APIs defined and induced after each induction step.

New API Induction Ratio that measures the fraction of induced APIs over all the unique APIs evoked at each induction step.

API frequency that counts the number of calls on each API over the full induction

6 Results & Analysis

6.1 Human Evaluation

Table 2 shows the human evaluation results of running the induction pipeline variants on the first 50 wikiHow tutorials from the 1000 test samples. In addition to the absolute redundancy score, we also report the redundancy scores when converting all the partially redundant APIs that are either too complicated to be further decomposed without expert knowledge (-Complex), or synonyms to existing APIs (-Synonym) to fully useful. As we believe in practice the further optimization of these APIs should be done at the implementation level. As indicated by the results, adding API use cases as demonstrations significantly reduces the number of new APIs induced and also decreases the redundancy. Further incorporating detailed wikiHow descriptions improves the faithfulness of the generated program.

6.2 Automatic Evaluation

We illustrate in Figure 3 the expansion of the API pool while iteratively inducing on the sampled 1000 wikiHow tutorials, with filtering of infrequent APIs. At all levels of filtering, the pool of APIs demonstrates a diminishing increase in size and reaches a plateau after ~ 600 steps of inductions. This indicates the induction pipeline approximates the **stabilized** space of frequently-evoked primitive actions to be $\sim 200 - 400$. Moreover, the saturation of the action space also indicates that as induction proceeds, LLMs shift from frequently inducing new APIs to largely reusing existing APIs. We provide in Figure 6 the average ratio of induced APIs at each step of the induction.

Figure 4 displays the top 50 most frequently evoked APIs in the induced action space. It can be observed that the induced APIs cover a wide variety of physical actions that are necessary for carrying

		Redundancy↓		Faithfulness↑ APIs		
Induction Pipelines	Score	-Complex	-Complex -Synonym	Score	Ranking	Avg. #
Full (a)	46.50	38.11	35.32	82.0	1.756	2.88
+UseCase	43.44	36.07	34.43	81.0	1.732	1.24
+UseCase+Desc	47.46	36.59	33.70	84.0	1.439	1.74

Table 2: Human evaluation results on the output of 50 wikiHow tutorials. For redundancy, "Score" is the full score, and "-Complex"/"-Synonyms" refers to rescoring all the new APIs that are too complicated to be further decomposed/synonyms to existing APIs from 0.5 (partially redundant) to 1 (fully use full), respectively. For faithfulness, "Score" is the absolute score, and "Rank" is the preference-based ranking. "Avg. #" of APIs lists the average number of new APIs induced per tutorial. Adding API use case demonstrations helps decrease redundancy and significantly reduce the creation of new APIs, and further adding descriptions improves faithfulness.

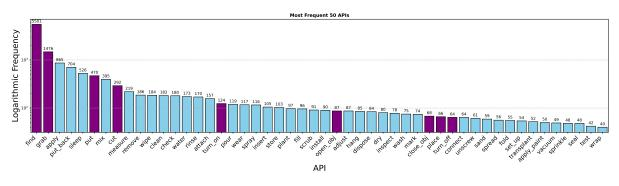


Figure 4: Top-50 most frequent APIs in the induced action space, with frequency in log scale. We use **m** to mark the APIs with exact/overlapping affordance to the primitive actions in existing embodied environments (Shridhar et al., 2020; Puig et al., 2018b) and use **m** to mark APIs that are beyond the action space of exiting environments.

out the rich space of tasks in the real world. It is worth noting that the induction is only performed on a diverse yet very small fraction (< 0.5%) of wikiHow tutorials. And with such limited scale yields a space of hundreds of APIs. The find suggests that the approximated $\sim 200 - 400$ frequent primitive actions can only serve as a proxy of the lower bound of a potentially much larger action space reflected in wikiHow.

Furthermore, we highlight with the induced APIs whose affordances are covered/supported by primitive actions of existing embodied environments (Shridhar et al., 2020; Puig et al., 2018b). The limited coverage (9 out of 50) provides evidence of the gap between action spaces of simulations and the real world, and motivates future work on simulations with richer primitive actions.

7 Conclusion and Limitations

In this work, we attempt to approximate the size and properties of the action space of a versatile embodied agent that can carry out diverse tasks in the real world. We design a thought experiment with an induction pipeline to jointly induce primitive actions as APIs and agent policies as Pythonic programs, based on the hypothetical environments defined with wikiHow tutorials. Human and automatic evaluation verifies the usability of our induced APIs and provides an approximation of the lower bound of the realistic action space (300+). Moreover, our analysis highlights the deficiency in action diversity of existing embodied environments and motivates the development of action-rich simulations.

On the other hand, the induced action space is still noisy with a relatively high portion of redundant APIs, and it is challenging to scale up the evaluation without realizing APIs and executing policies induced by our pipeline. These limitations motivate future work in several interesting directions including reducing redundancy via selfcorrection (Madaan et al., 2023; Jiang et al., 2024) and evaluation in video-based embodied simulations (Du et al., 2023).

Acknowledgement

This work is in-part supported by ONR grant N00014-241-2089, and generous gifts from Ama-

zon and the Allen Institute for AI. We are also grateful to the broader JHU CLSP community and our anonymous reviewers for their support and constructive feedback

References

- Michael Ahn, Anthony Brohan, Noah Brown, Yevgen Chebotar, Omar Cortes, Byron David, Chelsea Finn, Keerthana Gopalakrishnan, Karol Hausman, Alexander Herzog, Daniel Ho, Jasmine Hsu, Julian Ibarz, Brian Ichter, Alex Irpan, Eric Jang, Rosario Jauregui Ruano, Kyle Jeffrey, Sally Jesmonth, Nikhil Jayant Joshi, Ryan C. Julian, Dmitry Kalashnikov, Yuheng Kuang, Kuang-Huei Lee, Sergey Levine, Yao Lu, Linda Luu, Carolina Parada, Peter Pastor, Jornell Quiambao, Kanishka Rao, Jarek Rettinghouse, Diego M Reyes, Pierre Sermanet, Nicolas Sievers, Clayton Tan, Alexander Toshev, Vincent Vanhoucke, F. Xia, Ted Xiao, Peng Xu, Sichun Xu, and Mengyuan Yan. 2022. Do as i can, not as i say: Grounding language in robotic affordances. In Conference on Robot Learning.
- Peter Anderson, Qi Wu, Damien Teney, Jake Bruce, Mark Johnson, Niko Sünderhauf, Ian Reid, Stephen Gould, and Anton van den Hengel. 2018. Visionand-language navigation: Interpreting visuallygrounded navigation instructions in real environments. *Preprint*, arXiv:1711.07280.
- Micah Carroll, Rohin Shah, Mark K. Ho, Thomas L. Griffiths, Sanjit A. Seshia, P. Abbeel, and Anca D. Dragan. 2019. On the utility of learning about humans for human-ai coordination. *ArXiv*, abs/1910.05789.
- Yilun Du, Mengjiao Yang, Bo Dai, Hanjun Dai, Ofir Nachum, Joshua B. Tenenbaum, Dale Schuurmans, and P. Abbeel. 2023. Learning universal policies via text-guided video generation. *ArXiv*, abs/2302.00111.
- Chuang Gan, Jeremy Schwartz, Seth Alter, Damian Mrowca, Martin Schrimpf, James Traer, Julian De Freitas, Jonas Kubilius, Abhishek Bhandwaldar, Nick Haber, Megumi Sano, Kuno Kim, Elias Wang, Michael Lingelbach, Aidan Curtis, Kevin Feigelis, Daniel M. Bear, Dan Gutfreund, David Cox, Antonio Torralba, James J. DiCarlo, Joshua B. Tenenbaum, Josh H. McDermott, and Daniel L. K. Yamins. 2021a. Threedworld: A platform for interactive multi-modal physical simulation. *Preprint*, arXiv:2007.04954.
- Chuang Gan, Siyuan Zhou, Jeremy Schwartz, Seth Alter, Abhishek Bhandwaldar, Dan Gutfreund, Daniel L. K. Yamins, James J. DiCarlo, Josh H. McDermott, Antonio Torralba, and Joshua B. Tenenbaum. 2021b. The threedworld transport challenge: A visually guided task-and-motion planning benchmark towards physically realistic embodied ai. 2022 International Conference on Robotics and Automation (ICRA), pages 8847–8854.

- Xiaofeng Gao, Ran Gong, Tianmin Shu, Xu Xie, Shu Wang, and Song-Chun Zhu. 2019. Vrkitchen: an interactive 3d virtual environment for task-oriented learning. *ArXiv*, abs/1903.05757.
- Zhen Guo, Adriana Meza Soria, Wei Sun, Yikang Shen, and Rameswar Panda. 2024. Api pack: A massive multilingual dataset for api call generation. *ArXiv*, abs/2402.09615.
- Wenlong Huang, Pieter Abbeel, Deepak Pathak, and Igor Mordatch. 2022. Language models as zero-shot planners: Extracting actionable knowledge for embodied agents. arXiv preprint arXiv:2201.07207.
- Wenlong Huang, Fei Xia, Dhruv Shah, Danny Driess, Andy Zeng, Yao Lu, Pete Florence, Igor Mordatch, Sergey Levine, Karol Hausman, and Brian Ichter. 2023. Grounded decoding: Guiding text generation with grounded models for embodied agents. In *Neural Information Processing Systems*.
- Dongwei Jiang, Jingyu Zhang, Orion Weller, Nathaniel Weir, Benjamin Van Durme, and Daniel Khashabi. 2024. Self-[in]correct: Llms struggle with refining self-generated responses. *ArXiv*, abs/2404.04298.
- Emily Jin, Jiaheng Hu, Zhuoyi Huang, Ruohan Zhang, Jiajun Wu, Fei-Fei Li, and Roberto Mart'in-Mart'in. 2023. Mini-behavior: A procedurally generated benchmark for long-horizon decision-making in embodied ai. ArXiv, abs/2310.01824.
- Eric Kolve, Roozbeh Mottaghi, Winson Han, Eli VanderBilt, Luca Weihs, Alvaro Herrasti, Matt Deitke, Kiana Ehsani, Daniel Gordon, Yuke Zhu, Aniruddha Kembhavi, Abhinav Kumar Gupta, and Ali Farhadi. 2017. Ai2-thor: An interactive 3d environment for visual ai. *ArXiv*, abs/1712.05474.
- Alexander Ku, Peter Anderson, Roma Patel, Eugene Ie, and Jason Baldridge. 2020. Room-acrossroom: Multilingual vision-and-language navigation with dense spatiotemporal grounding. *Preprint*, arXiv:2010.07954.
- Chengshu Li, Ruohan Zhang, J. Wong, Cem Gokmen, Sanjana Srivastava, Roberto Martín-Martín, Chen Wang, Gabrael Levine, Wensi Ai, Benjamin Martinez, Hang Yin, Michael Lingelbach, Minjune Hwang, Ayano Hiranaka, Sujay S. Garlanka, Arman Aydin, Sharon Lee, Jiankai Sun, Mona Anvari, Manasi Sharma, Dhruva Bansal, Samuel Hunter, Kyu-Young Kim, Alan Lou, Caleb R. Matthews, Ivan Villa-Renteria, Jerry Huayang Tang, Claire Tang, Fei Xia, Yunzhu Li, Silvio Savarese, Hyowon Gweon, C. Karen Liu, Jiajun Wu, Fei-Fei Li, and Salesforce Research. 2024. Behavior-1k: A human-centered, embodied ai benchmark with 1,000 everyday activities and realistic simulation.
- Minghao Li, Yingxiu Zhao, Bowen Yu, Feifan Song, Hangyu Li, Haiyang Yu, Zhoujun Li, Fei Huang, and Yongbin Li. 2023. Api-bank: A comprehensive benchmark for tool-augmented llms. *Preprint*, arXiv:2304.08244.

- Jacky Liang, Wenlong Huang, F. Xia, Peng Xu, Karol Hausman, Brian Ichter, Peter R. Florence, and Andy Zeng. 2022. Code as policies: Language model programs for embodied control. 2023 IEEE International Conference on Robotics and Automation (ICRA), pages 9493–9500.
- Qing Lyu, Li Zhang, and Chris Callison-Burch. 2021. Goal-oriented script construction. In Proceedings of the 14th International Conference on Natural Language Generation, pages 184–200, Aberdeen, Scotland, UK. Association for Computational Linguistics.
- Aman Madaan, Niket Tandon, Prakhar Gupta, Skyler Hallinan, Luyu Gao, Sarah Wiegreffe, Uri Alon, Nouha Dziri, Shrimai Prabhumoye, Yiming Yang, et al. 2023. Self-refine: Iterative refinement with self-feedback. *arXiv preprint arXiv:2303.17651*.
- Oier Mees, Lukás Hermann, Erick Rosete-Beas, and Wolfram Burgard. 2021. Calvin: A benchmark for language-conditioned policy learning for longhorizon robot manipulation tasks. *IEEE Robotics and Automation Letters*, 7:7327–7334.
- Dipendra Misra, Andrew Bennett, Valts Blukis, Eyvind Niklasson, Max Shatkhin, and Yoav Artzi. 2019. Mapping instructions to actions in 3d environments with visual goal prediction. *Preprint*, arXiv:1809.00786.
- Soroush Nasiriany, Abhiram Maddukuri, Lance Zhang, Adeet Parikh, Aaron Lo, Abhishek Joshi, Ajay Mandlekar, and Yuke Zhu. 2024. Robocasa: Large-scale simulation of everyday tasks for generalist robots.
- Yasumasa Onoe, Michael J. Q. Zhang, Eunsol Choi, and Greg Durrett. 2021. Creak: A dataset for commonsense reasoning over entity knowledge. *Preprint*, arXiv:2109.01653.
- Aishwarya Padmakumar, Jesse Thomason, Ayush Shrivastava, Patrick Lange, Anjali Narayan-Chen, Spandana Gella, Robinson Piramuthu, Gokhan Tur, and Dilek Hakkani-Tur. 2021. Teach: Task-driven embodied agents that chat. *Preprint*, arXiv:2110.00534.
- Shishir G. Patil, Tianjun Zhang, Xin Wang, and Joseph E. Gonzalez. 2023. Gorilla: Large language model connected with massive apis. *ArXiv*, abs/2305.15334.
- Xavier Puig, Kevin Ra, Marko Boben, Jiaman Li, Tingwu Wang, Sanja Fidler, and Antonio Torralba. 2018a. Virtualhome: Simulating household activities via programs. *Preprint*, arXiv:1806.07011.
- Xavier Puig, Kevin Kyunghwan Ra, Marko Boben, Jiaman Li, Tingwu Wang, Sanja Fidler, and Antonio Torralba. 2018b. Virtualhome: Simulating household activities via programs. 2018 IEEE/CVF Conference on Computer Vision and Pattern Recognition, pages 8494–8502.

- Yujia Qin, Shi Liang, Yining Ye, Kunlun Zhu, Lan Yan, Ya-Ting Lu, Yankai Lin, Xin Cong, Xiangru Tang, Bill Qian, Sihan Zhao, Runchu Tian, Ruobing Xie, Jie Zhou, Marc H. Gerstein, Dahai Li, Zhiyuan Liu, and Maosong Sun. 2023. Toolllm: Facilitating large language models to master 16000+ real-world apis. *ArXiv*, abs/2307.16789.
- Santhosh K. Ramakrishnan, Aaron Gokaslan, Erik Wijmans, Oleksandr Maksymets, Alexander Clegg, John Turner, Eric Undersander, Wojciech Galuba, Andrew Westbury, Angel X. Chang, Manolis Savva, Yili Zhao, and Dhruv Batra. 2021. Habitat-matterport 3d dataset (hm3d): 1000 large-scale 3d environments for embodied ai. ArXiv, abs/2109.08238.
- Keisuke Sakaguchi, Chandra Bhagavatula, Ronan Le Bras, Niket Tandon, Peter Clark, and Yejin Choi. 2021. proScript: Partially ordered scripts generation. In *Findings of the Association for Computational Linguistics: EMNLP 2021*, pages 2138–2149, Punta Cana, Dominican Republic. Association for Computational Linguistics.
- Manolis Savva, Abhishek Kadian, Oleksandr Maksymets, Yili Zhao, Erik Wijmans, Bhavana Jain, Julian Straub, Jia Liu, Vladlen Koltun, Jitendra Malik, Devi Parikh, and Dhruv Batra. 2019. Habitat: A platform for embodied ai research. *Preprint*, arXiv:1904.01201.
- Mohit Shridhar, Jesse Thomason, Daniel Gordon, Yonatan Bisk, Winson Han, Roozbeh Mottaghi, Luke Zettlemoyer, and Dieter Fox. 2020. Alfred: A benchmark for interpreting grounded instructions for everyday tasks. In 2020 IEEE/CVF Conference on Computer Vision and Pattern Recognition (CVPR), pages 10737–10746.
- Ishika Singh, Valts Blukis, Arsalan Mousavian, Ankit Goyal, Danfei Xu, Jonathan Tremblay, Dieter Fox, Jesse Thomason, and Animesh Garg. 2022a. Progprompt: Generating situated robot task plans using large language models. 2023 IEEE International Conference on Robotics and Automation (ICRA), pages 11523–11530.
- Ishika Singh, Valts Blukis, Arsalan Mousavian, Ankit Goyal, Danfei Xu, Jonathan Tremblay, Dieter Fox, Jesse Thomason, and Animesh Garg. 2022b. Progprompt: Generating situated robot task plans using large language models. *Preprint*, arXiv:2209.11302.
- Chan Hee Song, Jiaman Wu, Clay Washington, Brian M. Sadler, Wei-Lun Chao, and Yu Su. 2022. Llmplanner: Few-shot grounded planning for embodied agents with large language models. 2023 IEEE/CVF International Conference on Computer Vision (ICCV), pages 2986–2997.
- Chan Hee Song, Jiaman Wu, Clayton Washington, Brian M. Sadler, Wei-Lun Chao, and Yu Su. 2023. Llm-planner: Few-shot grounded planning for embodied agents with large language models. In Proceedings of the IEEE/CVF International Conference on Computer Vision (ICCV).

- Sanjana Srivastava, Chengshu Li, Michael Lingelbach, Roberto Mart'in-Mart'in, Fei Xia, Kent Vainio, Zheng Lian, Cem Gokmen, S. Buch, C. Karen Liu, Silvio Savarese, Hyowon Gweon, Jiajun Wu, and Li Fei-Fei. 2021. Behavior: Benchmark for everyday household activities in virtual, interactive, and ecological environments. In *Conference on Robot Learning*.
- Qiaoyu Tang, Ziliang Deng, Hongyu Lin, Xianpei Han, Qiao Liang, Boxi Cao, and Le Sun. 2023. Toolalpaca: Generalized tool learning for language models with 3000 simulated cases. *ArXiv*, abs/2306.05301.
- Jesse Thomason, Daniel Gordon, and Yonatan Bisk. 2019a. Shifting the baseline: Single modality performance on visual navigation & qa. *Preprint*, arXiv:1811.00613.
- Jesse Thomason, Michael Murray, Maya Cakmak, and Luke Zettlemoyer. 2019b. Vision-and-dialog navigation. *Preprint*, arXiv:1907.04957.
- Arda Uzunoglu, Abdalfatah Rashid Safa, and Gözde Gül Şahin. 2024. Paradise: Evaluating implicit planning skills of language models with procedural warnings and tips dataset. *Preprint*, arXiv:2403.03167.
- Arda Uzunoglu and Gözde Şahin. 2023. Benchmarking procedural language understanding for low-resource languages: A case study on Turkish. In Proceedings of the 13th International Joint Conference on Natural Language Processing and the 3rd Conference of the Asia-Pacific Chapter of the Association for Computational Linguistics (Volume 1: Long Papers), pages 804–819, Nusa Dua, Bali. Association for Computational Linguistics.
- Te-Lin Wu, Alex Spangher, Pegah Alipoormolabashi, Marjorie Freedman, Ralph Weischedel, and Nanyun Peng. 2022. Understanding multimodal procedural knowledge by sequencing multimodal instructional manuals. In Proceedings of the 60th Annual Meeting of the Association for Computational Linguistics (Volume 1: Long Papers), pages 4525–4542, Dublin, Ireland. Association for Computational Linguistics.
- Yi Wu, Yuxin Wu, Georgia Gkioxari, and Yuandong Tian. 2018. Building generalizable agents with a realistic and rich 3d environment. *ArXiv*, abs/1801.02209.
- Yue Wu, Xuan Tang, Tom M. Mitchell, and Yuanzhi Li. 2023. Smartplay : A benchmark for llms as intelligent agents. *ArXiv*, abs/2310.01557.
- Fei Xia, Amir Zamir, Zhi-Yang He, Alexander Sax, Jitendra Malik, and Silvio Savarese. 2018. Gibson env: Real-world perception for embodied agents. *Preprint*, arXiv:1808.10654.
- Qiantong Xu, Fenglu Hong, B. Li, Changran Hu, Zhe Chen, and Jian Zhang. 2023. On the tool manipulation capability of open-source large language models. *ArXiv*, abs/2305.16504.

- Cheng Yang, Yen-Chun Chen, Jianwei Yang, Xiyang Dai, Lu Yuan, Yu-Chiang Frank Wang, and Kai-Wei Chang. 2023. Lacma: Language-aligning contrastive learning with meta-actions for embodied instruction following. *ArXiv*, abs/2310.12344.
- Yue Yang, Artemis Panagopoulou, Qing Lyu, Li Zhang, Mark Yatskar, and Chris Callison-Burch. 2021. Visual goal-step inference using wikiHow. In Proceedings of the 2021 Conference on Empirical Methods in Natural Language Processing, pages 2167–2179, Online and Punta Cana, Dominican Republic. Association for Computational Linguistics.
- Abdelrahman Younes and Tamim Asfour. 2024. Kitchen: A real-world benchmark and dataset for 6d object pose estimation in kitchen environments.
- Rowan Zellers, Ximing Lu, Jack Hessel, Youngjae Yu, Jae Sung Park, Jize Cao, Ali Farhadi, and Yejin Choi. 2021. Merlot: Multimodal neural script knowledge models. In Advances in Neural Information Processing Systems 34.
- Li Zhang, Qing Lyu, and Chris Callison-Burch. 2020. Reasoning about goals, steps, and temporal ordering with WikiHow. In *Proceedings of the 2020 Conference on Empirical Methods in Natural Language Processing (EMNLP)*, pages 4630–4639, Online. Association for Computational Linguistics.
- Honglu Zhou, Roberto Martín-Martín, Mubbasir Kapadia, Silvio Savarese, and Juan Carlos Niebles. 2023. Procedure-aware pretraining for instructional video understanding. *Preprint*, arXiv:2303.18230.
- Shuyan Zhou, Li Zhang, Yue Yang, Qing Lyu, Pengcheng Yin, Chris Callison-Burch, and Graham Neubig. 2022. Show me more details: Discovering hierarchies of procedures from semi-structured web data. In Proceedings of the 60th Annual Meeting of the Association for Computational Linguistics (Volume 1: Long Papers), pages 2998–3012, Dublin, Ireland. Association for Computational Linguistics.

A Annotation Guideline

A.1 Defining Objects

Below is the Pythonic object definition of the WorldObject class.

```
# Pythonic object definition
class WorldObject:
   def __init__(self
                 obj_id: str,
                 actionable_properties: List[str],
                 material_properties: Dict[str, Any],
                 receptacles: List[Any],
                 receptacles_of: List[Any]
                ):
       self.id = obj_id
       # actionable properties: properties that define what API calls can take this
    object as an argument
       self.actionable_properties = actionable_properties
       # material properties: properties that describe the physical attributes of
   the object
       # can be manipulated by api calls
       self.material_properties = material_properties
       # the containers of this object
       self.receptacles = receptacles
       # other objects that are contained in the current object
       self.receptacles_of = receptacles_of
```

Listing 3: Object Definition

A.2 Defining Primitive actions (APIs)

A.2.1 Base APIs

Here is the list of base APIs we defined, similar to existing simulators like (cite here)

```
# Navigation: find
# Navigate to the vicinity (interactable distance) of the target object (e.g.
   chocolate bar)
find(obj=chocolate_0)
# Picking up and putting down objects: grab, put
# pick up objects
grab(obj=cup_0)
# put down grabbed objects on/into the target object
put(obj=cup_0, target=sink_0)
# Basic interactions with objects: open_obj, close_obj, turn_on, turn_off,
# open and close the target object
open_obj(obj=microwave_owen_0)
close_obj(obj=microwave_owen_0)
# switch on and off the target object, with optional arguments such as power level
turn_on(obj=burner_0, power="high")
turn_off(obj=burner_0)
# API that turns the agent into standby for a given duration, e.g. waiting for the
   current process: sleep
sleep(duration="300s")
# Putting the target object back to its original receptacles
put_back(obj=plate_0)
```

Listing 4: base APIs

A.2.2 Granularity

Granularity - Avoiding overly-abstract actions: Many of the wikiHow instructions describe scenarios/situations in which the agent is expected to participate and perform certain action(s). For example "Dry the denim using high heat." One straightforward way of creating APIs would be a parsing-like method that identifies the predicate(s) in these situations and converts them into API definitions accordingly:

```
# Dry the denim using high heat.
dry(obj=denim_0, dryer=dryer_0, temperature="high")
```

Listing 5: Situation-based API definition

However, we argue that it is not a desired approach to create the action space since it degrades the agent planning task into semantic parsing (e.g. the dry API can be viewed as the Cause_to_be_dry frame in FrameNet (cite here), with dryer_0 be the Instrument frame element). While linguistically grounded, it creates APIs at a problematic level of granularity from an action perspective - drying something with a dryer requires a totally different set of actions to drying something with iron or air-drying. In practice, it causes an extra layer of confusion and complexity in implementing/learning the API for a simulated/real robot.

We instead adopt an *affordance-based* approach: whenever it is possible, define APIs according to how can the agent interact with the objects based on their affordance (e.g. the dryer can be opened and turned on to perform drying)

```
# Dry the denim using high heat.
open_obj(obj=dryer_0)
put(obj=denim_0, target=dryer_0)
close_obj(obj=dryer_0)
turn_on(obj=dryer_0, power="high", duration="1200s")
sleep(duration='1200s')
```

Listing 6: Affordance-based API definition

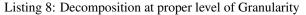
Granularity - Avoiding too low-level actions: We aim at defining the APIs to maximize atomicity in a decomposition-based manner. Whenever it is possible, we decompose a candidate API into sub-actions that are more atomic. To an extreme, this always leads to decomposing any API into low-level controls. For example, "pour the water into the bowl" and "wipe the table" can be annotated as AI2-ThOR type of controls:

```
# pour the water into the bowl.
grab(cup_0)
find(bowl_0)
move_held_object(ahead=0.0, right=0.0, up=0.5)
rotate_held_object(pitch=0, yaw=0, roll=45)
# wipe the table
grab(paper_towel_0)
find(table_0)
move_held_object(ahead=0.0, right=0.0, up=-0.5)
move_held_object(ahead=0.5, right=0.5, up=0.0)
move_held_object(ahead=-1.0, right=-1.0, up=0.0)
```

Listing 7: Decomposition into low-Level controls

This degrades the action space into just a handful of control APIs with complicated spatial-temporal argument realization, which is infeasible in our hypothetical environment without explicit spatial relation specification, and harms the reusability of learned APIs in practice. We thus regulate the decomposition process such that any candidate API is considered as atomic (thus eligible to be added to the action space) if any further decomposition involves low-level controls. Accordingly, for the examples above we define the following APIs

```
1 # pour the water into the bowl.
2 grab(cup_0)
3 find(bowl_0)
4 pour(obj=cup_0, target=bowl_0)
5
6 # wipe the table
7 grab(paper_towel_0)
8 find(table_0)
9 wipe(obj=table_0, tool=paper_towel_0)
```



A.2.3 State Checking and Feedback Loop

In addition to linear chains of actions, agent planning also involves collecting feedback from the environment and performing actions accordingly. Similar to prior work, we adapt feedback loops to check the object states and carry out conditional actions.

```
# if the chocolate is not smooth, heat it in the microwave for 10 seconds
if chocolate_0.material_properties['form'] != 'smooth':
    find(obj=microwave_owen_0)
    open_obj(obj=microwave_owen_0)
    put(obj=bowl_0, target=microwave_owen_0)
    close_obj(obj=microwave_owen_0)
    turn_on(obj=microwave_owen_0, power="low", duration="10s")
```

Listing 9: Feedback loop

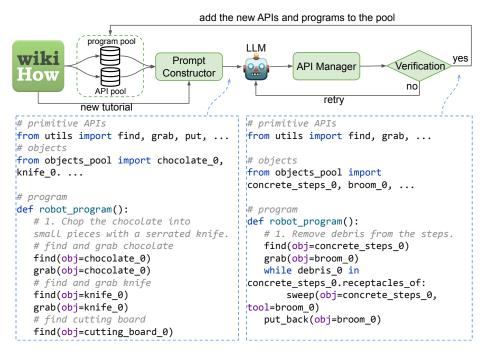


Figure 5: Proposed pipeline that jointly induces new APIs and programs.

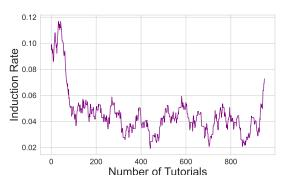


Figure 6: Moving average induction ratio with a window size of 50 tutorials. For an induction step, the induction ratio is defined as the fraction of hallucinated new APIs over the total number of unique APIs being evoked in the generated program. We calculate the moving average induction rate with a look-ahead window with a size of 50 steps. The spike at the tail is caused by the regeneration with the tutorials with a high initial induction ratio.




Figure 7: t-SNE representation of the APIs via BERT embeddings.