Multipartite dark matter in a gauge theory of leptons

Utkarsh Patel^a , Avnish^b , Sudhanwa Patra^a , Kirtiman Ghosh^{c,d}

^aDepartment of Physics, Indian Institute of Technology Bhilai, Durg 491002, India

E-mail: utkarshp@iitbhilai.ac.in, avnish.ephy@gmail.com, sudhanwa@iitbhilai.ac.in, kirti.gh@gmail.com, kirtiman.ghosh@iopb.res.in

ABSTRACT: The classical conservation of the lepton number is an accidental symmetry present in the Standard Model (SM). Thus, we consider here a scenario where the SM is extended with a U(1) gauge group, promoting the lepton number to a local symmetry. The gauge anomaly cancellations necessitate the extension of the particle spectrum with several beyond the SM (BSM) particle fields. The extended lepton gauge group breaks around the TeV scale via spontaneous symmetry breaking, and a Z_2 symmetry remains, which ensures the stability of the light Z_2 odd BSM particles. Interestingly, the particle spectrum of the model has two distinct dark sectors with one having a Dirac type DM and the other one containing a Majorana type DM, thus resulting in a multipartite dark matter scenario. We have explored the available parameter space consistent with the observed dark matter relic density and direct detection measurements for both of the DM particles. Having a Majorana dark matter, we have also studied for the gamma line signatures to constraint the parameter space from the indirect dark matter detection experiments like FermiLAT and CTA.

^bDepartment of Physics, Indian Institute of Technology Guwahati, North Guwahati, Assam 781039, India

^cInstitute of Physics, Sachivalaya Marg, Bhubaneswar

^dHomi Bhabha National Institute, Training School Complex, Anushakti Nagar, Mumbai 400085, India

Contents

1	Intr	roduct	ion	2
2	Mo	del Fra	amework	3
	2.1	A nev	v $U(1)_{\ell}$ gauged model without right-handed neutrinos	4
3	The	e Lagra	angian and particle interactions	6
	3.1	The s	calar sector and symmetry breaking	6
	3.2	Exoti	c fermion sector	8
		3.2.1	Dirac type dark matter	9
		3.2.2	Majorana type dark matter	10
2 3 4 5 6	Dark Matter Phenomenology			
	4.1	Relic	Density	12
		4.1.1	Relic Contributing channels	12
		4.1.2	Numerical Analysis	14
	4.2	Direct	t Detection prospects	20
		4.2.1	SIDD cross-section analysis	22
		4.2.2	Allowed parameter space	24
	4.3	Indire	ect Searches	25
		4.3.1	DM annihilations	25
		4.3.2	Gamma lines signature	27
		4.3.3	Results and Discussions	29
5	Cor	nclusio	n	31
6	Ack	nowle	dgement	32
\mathbf{A}	•		diagrams	33
			DM (χ_1)	33
	A.2	Major	rana DM $(\mathbf{N_1^0})$	35

1 Introduction

After the recent experimental detection of 125 GeV massive Higgs boson at the Large Hadron Collider (LHC) experiment [1, 2], yet undetermined nature of dark matter (DM) is among the most pressing fundamental questions that are motivating the searches for physics beyond the Standard Model (SM). In the literature, there is a plethora of theoretical frameworks to address the issue of DM [3–23]. On the experimental frontier, in the last decades, massive efforts have been put into detecting these non-luminous and elusive particles in various experiments: direct detection [24–26], indirect detection [27, 28], and collider experiments [29–31]. See Ref. [32] for a detailed discussion on DM.

Among the various extensions of the SM, simple gauge extensions of the SM gauge group $SU(3)_C \times SU(2)_L \times U(1)_Y$ provide the most straightforward avenue to investigate beyond the Standard Model (BSM) physics. In the SM, the classical conservation of the baryon and lepton numbers are accidental symmetries. Recently, Ref. [33] has promoted these accidental symmetries as local symmetries to obtain cosmologically viable candidate for dark matter. A significant interest in such extensions is observed in recent years [34– 55]. Usually, in these theories with typical gauge group structure $SU(3)_C \times SU(2)_L \times$ $U(1)_Y \times U'(1)$, the extended gauge group U'(1) is broken around the TeV scale to have collider detectable signatures and a remnant Z_2 symmetry ensures the stability of cold dark matter candidate. Arguably, these simplified extensions of the SM must be self-consistent by being anomaly-free. The particle spectrum of these BSM scenarios are usually motivated from the requirements of anomaly cancellation.

In this article, we have explored the dark matter phenomenology in a simplified model with gauged lepton number. The gauge anomaly cancellation is ensured by introducing a number of fermions instead of a three-generation right-handed neutrino within the particle spectrum given in the appendix of Ref. [56]. These fermions are charged under $U(1)_{\ell}$ and get mass through the spontaneous breaking of $U(1)_{\ell}$. The remnant Z_2 symmetry ensures the stability of the lightest Z_2 -odd fermion. The most striking feature of this framework is that both Dirac and Majorana-type dark matter candidates are available. In this multiparticle dark matter framework, there is a significant contribution in dark matter relic density (RD) from both Dirac and Majorana-type dark matter, we get gamma lines as smoking gun signatures in the dark matter indirect detection experiments.

The structure of this article is as follows: Sec. 2 introduces the gauge theory of leptons with different gauge anomalies and presents the particle spectrum for this work. Sec. 3 describes the interaction Lagrangian and discusses the mass generation and mixings among fields. Phenomenological aspects associated with the DM candidates from relic analysis and direct-indirect searches are addressed in Sec. 4. Finally, we conclude this article in the conclusion.

2 Model Framework

The model framework in this work is based on the gauge theory of leptophilic forces. The gauge group of such a construct is given as

$$G_{LF} = SU(3)_C \otimes SU(2)_L \otimes U(1)_Y \otimes U(1)_\ell, \qquad (2.1)$$

where, the usual SM has been extended by a $U(1)_{\ell}$ gauge symmetry. The SM fermionic fields and their transformations under this gauge group are presented in Table 1.

The addition of extra gauge symmetry other than the usual SM gauge group allows room for non-zero triangle anomalies in a quantum theory. Thus, the cancellation of such anomalies needs to be ensured before proceeding with the framework. In a $U(1)_{\ell}$ model as described above, the newly introduced gauge anomalies are listed as:

 $\begin{aligned} \mathcal{A}[SU(3)_C^2 \otimes U(1)_\ell], & \mathcal{A}[SU(2)_L^2 \otimes U(1)_\ell], \\ \mathcal{A}[U(1)_Y^2 \otimes U(1)_\ell], & \mathcal{A}[U(1)_Y \otimes U(1)_\ell^2], \\ \mathcal{A}[U(1)_Y^2 \otimes U(1)_\ell], & \mathcal{A}[U(1)_Y \otimes U(1)_\ell^2]. \end{aligned}$

Out of these, the vanishing gauge anomalies are:

$$\mathcal{A}[SU(3)_C^2 \otimes U(1)_\ell], \qquad \mathcal{A}[U(1)_Y \otimes U(1)_\ell^2].$$
(2.2)

and the non-vanishing ones are given as:

$$\mathcal{A}[SU(2)_{L}^{2} \otimes U(1)_{\ell}] = \frac{3}{2}, \qquad \mathcal{A}[U(1)_{\ell}^{3}] = 3, \mathcal{A}[U(1)_{Y}^{2} \otimes U(1)_{\ell}] = -\frac{3}{2}, \qquad \mathcal{A}[\operatorname{gravity}^{2} \otimes U(1)_{\ell}] = 3.$$
(2.3)

There have been attempts in the literature previously, to extend the SM with locally gauged Baryon and Lepton numbers [39, 43]. Also, the simplest possible self-consistent gauge theory that could be constructed using such local symmetries is the extension of SM with a U(1) symmetry of the difference between Baryon and Lepton number, i.e., $U(1)_{B-\ell}$. Such extension is readily incorporated in higher-scale theories such as left-right symmetric theories and unification models [57–64]. In this context, for the case where only Lepton number is promoted as a gauge symmetry, the generated vanishing and non-vanishing anomalies are provided in Eqs. (2.2) and (2.3). Refs. [34, 40, 44, 56, 65] are some of the notable works that have considered a leptophilic extension of SM.

In Ref. [56], anomaly cancellation for leptophilic gauge group as shown in Eq. (2.1) is tackled by introducing three generations of SM singlet right-handed neutrinos, ν_{Ri} , a pair of $SU(2)_L$ doublet fermions (Ψ_L and Ψ_R), a left-handed isospin triplet (Σ_L) and a left-handed singlet under SM (ρ_L) along with an extended scalar sector consisting of Higgs and a scalar (S_L) required to break the high scale Lepton symmetry. These fermions along with their transformations under $SU(3)_C \otimes SU(2)_L \otimes U(1)_Y \otimes U(1)_\ell$ gauge group are listed as:

$$\Psi_L = \begin{pmatrix} \Psi_L^+ \\ \Psi_L^0 \end{pmatrix} \equiv [1, 2, 1/2, 3/2], \qquad \qquad \Psi_R = \begin{pmatrix} \Psi_R^+ \\ \Psi_R^0 \end{pmatrix} \equiv [1, 2, 1/2, -3/2],$$

	$SU(3)_C$	$SU(2)_L$	$\mathrm{U}(1)_Y$	$U(1)_{\ell}$
Gauge fields	$\frac{\mathrm{SU}(3)_C}{\vec{G}_{\mu}}$	$ec{W}_{\mu}$	B_{μ}	Z'_{μ}
<u>SM Fermions:</u>				
$Q_L = \begin{pmatrix} u_L \\ d_L \end{pmatrix}$	3	2	1/6	0
u_R	3	1	2/3	0
d_R	3	1	-1/3	0
$\ell_L = egin{pmatrix} u_L \ e_L \end{pmatrix}$	1	2	-1/2	1
e_R	1	1	-1	1

Table 1: The SM quarks and leptons with their transformations under the leptophilic gauge group extension given as $SU(3)_C \otimes SU(2)_L \otimes U(1)_Y \otimes U(1)_\ell$. The generation indices for all fermions have been omitted here and the electric charge (Q) is expressed as, $Q = T^3 + Y$ with T^3 associated to the isospin and Y being the hypercharge.

$$\Sigma_L = \frac{1}{\sqrt{2}} \begin{pmatrix} \Sigma_L^0 & \sqrt{2}\Sigma_L^+ \\ \sqrt{2}\Sigma_L^- & -\Sigma_L^0 \end{pmatrix} \equiv [1, 3, 0, -3/2],$$

$$\nu_{Ri} \ (i = 1, 2, 3) \equiv [1, 1, 0, 1], \qquad \rho_L \equiv [1, 1, 0, -3/2].$$

Taking motivation from the works [34, 56], we in the following propose an alternative way of canceling the gauge anomalies without invoking right-handed neutrinos. In doing so, this novel scenario provides us with a dark sector that has two stable DM candidates with one being Dirac and the other Majorana in nature.

2.1 A new $U(1)_{\ell}$ gauged model without right-handed neutrinos

The right-handed neutrinos ν_{Ri} (i = 1, 2, 3) are revoked by introducing instead a set of four exotic chiral fermions $(\xi_L, \eta_L, \zeta_{1R}, \zeta_{2R})$ as listed in Table 2. Table 2 also contains the complete list of exotic fermions present in our framework. In addition to this, the model also modifies the scalar sector by introducing two $SU(2)_L$ singlet scalars ϕ_1 and ϕ_2 to provide masses to the exotic fermions via their VEVs, along with the usual $SU(2)_L$ doublet Higgs (H) scalar as presented in Table 3. The substitution of right-handed neutrinos with exotic chiral fermions fulfils a three-fold motivation summarized below.

- The newly substituted fermions exactly cancels the non-zero gauge anomalies remaining in the framework and thus provides an alternative constitution for an anomaly-free leptophilic extension of SM.
- These four chiral fermions $(\xi_L, \eta_L, \zeta_{1R}, \zeta_{2R})$ after mass matrix diagonalization, give a set of 2 Dirac fermions, where the lightest among them is a plausible DM candidate. The leptophilic quantum numbers of these exotic fermions are chosen such that they can decay only into a lighter exotic fermion in association with one or more SM

	$\mathrm{SU}(2)_L$	$\mathrm{U}(1)_Y$	$\mathrm{U}(1)_{\ell}$
$\Psi_L = egin{pmatrix} \Psi_L^+ \ \Psi_L^0 \end{pmatrix}$	2	1/2	3/2
$\Psi_R = egin{pmatrix} \Psi_R^+ \ \Psi_R^0 \end{pmatrix}$	2	1/2	-3/2
$\Sigma_L = \frac{1}{\sqrt{2}} \begin{pmatrix} \Sigma_L^0 & \sqrt{2}\Sigma_L^+ \\ \sqrt{2}\Psi_L^- & -\Sigma_L^0 \end{pmatrix}$	3	0	-3/2
ρ_L	1	0	-3/2
Newly Introduced fermions:			
ξ_L	1	0	-4/3
η_L	1	0	-1/3
ζ_{1R}	1	0	2/3
ζ_{2R}	1	0	2/3

Table 2: Complete list of exotic fermions in our framework for a anomaly free leptophilic gauge group given in Eq. (2.1). The newly introduced four neutral fermions with fractional leptonic charges replace the 3-generation right-handed neutrino (ν_R) in the model from Ref. [34]. All the particles in this table are color singlets.

	$\mathrm{SU}(2)_L$	$\mathrm{U}(1)_Y$	$\mathrm{U}(1)_{\ell}$
Scalar fields			
$H = \begin{pmatrix} H^0 \\ H^- \end{pmatrix}$	2	1/2	0
ϕ_1	1	0	1
ϕ_2	1	0	2

Table 3: Scalar sector for our framework. Here, H is the electroweak (EW) symmetry breaking Higgs particle and ϕ_1 , ϕ_2 are the newly introduced scalars that take non-zero VEVs and break $U(1)_{\ell}$ symmetry. All these particles are color singlets.

particles. In absence of any kinematically allowed decay modes for the lightest exotic fermion, it remains stable and hence, can be a candidate for DM.

• The DM candidate (the lighter among the 2 Dirac fermions) is a WIMP type and thus its correct relic density value is obtained around the TeV scale DM mass range. This ensures that the $U(1)_{\ell}$ breaking scale should also lie close to TeV and, therefore, not far from the LHC reach allowing the testability of the framework from the current and near-future collider experiments.

3 The Lagrangian and particle interactions

In this section, we present the relevant interaction Lagrangian for the fields in our model. We also derive here the expressions for the physical eigenstates of the various scalars and fermions present in the theory. The masses and mixings of the DM states are also discussed here.

3.1 The scalar sector and symmetry breaking

The relevant part of the most general Lagrangian associated with exotic bosons can be given by:

$$\mathscr{L} = -\frac{1}{4} F_{Z^{\ell}}^{\mu\nu} F_{\mu\nu}^{Z^{\ell}} - \frac{1}{2} \kappa F_{Z^{\ell}}^{\mu\nu} F_{\mu\nu}^{B} + (\mathcal{D}^{\mu}H)^{\dagger} (\mathcal{D}_{\mu}H) + |\left(\partial_{\mu} + i \, g_{\ell} \, Z_{\mu}^{\ell}\right) \phi_{1}|^{2} + |\left(\partial_{\mu} + 2 \, i \, g_{\ell} \, Z_{\mu}^{\ell}\right) \phi_{2}|^{2} - V(H, \phi_{1}, \phi_{2}),$$
(3.1)

where κ denotes the kinetic mixing term between $U(1)_Y$ and $U(1)_\ell$ gauge bosons Z and Z^ℓ , respectively. Also, the relevant scalar potential involving H, ϕ_1 and ϕ_2 invariant under the gauge symmetry reads as,

$$V(H,\phi_{1},\phi_{2}) = \mu_{H}^{2}H^{\dagger}H + \lambda_{H}(H^{\dagger}H)^{2} + \mu_{1}^{2}\phi_{1}^{\dagger}\phi_{1} + \lambda_{1}(\phi_{1}^{\dagger}\phi_{1})^{2} + \mu_{2}^{2}\phi_{2}^{\dagger}\phi_{2} + \lambda_{2}(\phi_{2}^{\dagger}\phi_{2})^{2} + \lambda_{4}(H^{\dagger}H)(\phi_{1}^{\dagger}\phi_{1}) + \lambda_{5}(H^{\dagger}H)(\phi_{2}^{\dagger}\phi_{2}) + \lambda_{3}(\phi_{1}^{\dagger}\phi_{1})(\phi_{2}^{\dagger}\phi_{2}) + \mu_{12}\left(\phi_{2}\phi_{1}^{\dagger^{2}} + \phi_{2}^{\dagger}\phi_{1}^{2}\right).$$
(3.2)

The necessary conditions to bound this potential from below are given as,

$$\lambda_H, \lambda_1, \lambda_2 \ge 0, \ \lambda_4 + \sqrt{\lambda_H \lambda_1} \ge 0, \ \lambda_5 + \sqrt{\lambda_H \lambda_2} \ge 0, \ \lambda_3 + \sqrt{\lambda_1 \lambda_2} \ge 0.$$
 (3.3)

The spontaneous symmetry breaking (SSB) of the gauge group $SU(2)_L \times U(1)_Y \times U(1)_\ell$ to the electromagnetism (EM) gauge group $U(1)_{\rm EM}$ proceeds in two stages. At first, the gauge group $SU(2)_L \times U(1)_Y \times U(1)_\ell$ break down to the EW symmetry $SU(2)_L \times U(1)_Y$ through non-zero vacuum expectation values (VEVs) to the scalars ϕ_1 and ϕ_2 at a scale much higher than the EWSB. Subsequently, $SU(2)_L \times U(1)_Y$ breaks down to $U(1)_{\rm EM}$ via a non-zero VEV of the neutral component (H^0) of the Higgs scalar doublet.

One can parameterize the scalar fields H^0 , ϕ_1 , and ϕ_2 in terms of the real and pseudo scalars as:

$$H^{0} = \frac{1}{\sqrt{2}}(v+h) + \frac{i}{\sqrt{2}}G^{0},$$

$$\phi_{1} = \frac{1}{\sqrt{2}}(v_{1}+h_{1}) + \frac{i}{\sqrt{2}}A_{1},$$

$$\phi_{2} = \frac{1}{\sqrt{2}}(v_{2}+h_{2}) + \frac{i}{\sqrt{2}}A_{2}.$$
(3.4)

where $\langle H^0 \rangle = v/\sqrt{2}$, $\langle \phi_1 \rangle = v_1/\sqrt{2}$, $\langle \phi_2 \rangle = v_2/\sqrt{2}$ are denoting the VEVs of the scalar fields H^0 , ϕ_1 , and ϕ_2 , respectively. One important parameter relevant for dark matter

phenomenology is $\tan \beta = \frac{v_1}{v_2}$, which is the ratio between the VEVs of the exotic scalars ϕ_1 and ϕ_2 .

The minimization of scalar potential results in the following

$$\mu_{H}^{2} = -\left(\lambda_{H}v^{2} + \frac{\lambda_{4}}{2}v_{1}^{2} + \frac{\lambda_{5}}{2}v_{2}^{2}\right),$$

$$\mu_{1}^{2} = -\left(\lambda_{1}v_{1}^{2} + \frac{\lambda_{3}}{2}v_{2}^{2} + \frac{\lambda_{4}}{2}v^{2} + \sqrt{2}v_{2}\mu_{12}\right),$$

$$\mu_{2}^{2} = -\left(\lambda_{2}v_{2}^{2} + \frac{\lambda_{3}}{2}v_{1}^{2} + \frac{\lambda_{5}}{2}v^{2} + \frac{1}{\sqrt{2}}\frac{v_{1}^{2}\mu_{12}}{v_{2}}\right).$$
(3.5)

Being charged under the $U(1)_{\ell}$, non-zero VEVs of ϕ_1 and ϕ_2 breaks the $U(1)_{\ell}$ symmetry and lead to a massive gauge boson, Z^{ℓ} . Under a negligible kinetic mixing approximation¹ for the groups $U(1)_Y$ and $U(1)_{\ell}$, the gauge and mass eigen states of $U(1)_{\ell}$ gauge boson aligns to each other i.e. $Z^{\ell} \simeq Z'$. Hence, throughout the remainder of this article, we will use Z' to denote the exotic gauge state unless explicitly stated otherwise. Under this zero kinetic mixing approximation, Z' mass simply reads as,

$$M_{Z'}^2 = g_\ell^2 \left(v_1^2 + 4v_2^2 \right). \tag{3.6}$$

For our future convenience, we recast it in terms of $\tan \beta$, the ratio between the VEVs of the scalars ϕ_1 and ϕ_2 . Hence, Z' mass is given by,

$$M_{Z'}^2 = g_\ell^2 v_2^2 \left(4 + \tan^2 \beta \right).$$
(3.7)

Since, Z' directly couples to the SM leptons, given they are charged under $U(1)_{\ell}$, the constraints on its mass can be determined at the collider experiments. The bounds on $M_{Z'}$ from the LEP II experiment [67] reads as,

$$\frac{M_{Z'}}{g_{\ell}} \gtrsim 7 \text{ TeV.}$$
 (3.8)

where, g_{ℓ} is the gauge coupling strength associated with $U(1)_{\ell}$. The scalar potential terms associated with λ_4 and λ_5 in Eq. (3.2) invoke the mixing of the SM Higgs boson with the other two scalar fields. Since the properties (decay modes, branching ratios, production rates etc.) of the CMS and the ATLAS observed scalar boson with mass 125 GeV is in fair agreement with the properties of the SM Higgs boson, these mixings must be minuscule. Hence, for simplicity, we have neglected such mixing in our work by effectively fixing the values of λ_4 and λ_5 to zero.

In addition to the SM Higgs boson, the CP-even scalar spectrum consists of two other states that mix with each other and their mass matrix before diagonalization is given as,

$$\mathcal{M}_{\text{Higgs}}^2 = \begin{pmatrix} 2\lambda_1 v_1^2 & v_1(\lambda_3 v_2 + \sqrt{2}\mu_{12}) \\ v_1(\lambda_3 v_2 + \sqrt{2}\mu_{12}) & 2\lambda_2 v_2^2 - \frac{\mu v_1^2}{\sqrt{2}v_2} \end{pmatrix}$$
(3.9)

¹The bounds on the kinetic mixing parameter (ϵ) between the SM hypercharge gauge boson Z and any new abelian vector boson Z' from precision measurements can be referred from Ref. [66]. The strong constraints on ϵ parameter specifically in the context of a $U(1)_{\ell}$ extension of the SM can be referred from Ref. [40].

in the basis (h_1, h_2) . The resultant mass eigenstates of CP-even scalars are denoted by H_1 and H_2 with M_{H_1} and M_{H_2} , respectively. The eigenstates $h_{1,2}$ and $H_{1,2}$ are associated to each other as

$$\begin{pmatrix} h_1 \\ h_2 \end{pmatrix} = \begin{pmatrix} \cos\theta & \sin\theta \\ -\sin\theta & \cos\theta \end{pmatrix} \begin{pmatrix} H_1 \\ H_2 \end{pmatrix},$$
(3.10)

where θ is the mixing angle. In this work, we have taken the physical masses and mixing angle as the free parameters in the scalar sector and hence, the couplings can be re-expressed in their terms as following

$$\lambda_1 = \frac{1}{2v_1^2} \left[\cos^2 \theta \, M_{H_1}^2 + \sin^2 \theta \, M_{H_2}^2 \right], \tag{3.11}$$

$$\lambda_2 = \frac{1}{2v_2^2} \left[\sin^2 \theta \, M_{H_1}^2 + \cos^2 \theta \, M_{H_2}^2 + \frac{\mu_{12} v_1^2}{\sqrt{2} v_2} \right], \tag{3.12}$$

and
$$\lambda_3 = \frac{1}{v_1 v_2} \left[\sin \theta \cos \theta (M_{H_2}^2 - M_{H_1}^2) - \sqrt{2} \mu_{12} v_1 \right].$$
 (3.13)

There are also two CP-odd scalars denoted by A_1 and A_2 for which the mass matrix can be given by:

$$\mathcal{M}_{\text{CP-odd}}^2 = \begin{pmatrix} -2\sqrt{2}v_2\mu_{12} \ \sqrt{2}v_1\mu_{12} \\ \sqrt{2}v_1\mu_{12} \ -\frac{v_1^2}{\sqrt{2}}\frac{\mu_{12}}{v_2} \end{pmatrix},\tag{3.14}$$

As expected, one of the resulting mass eigenstates has zero mass eigenvalue and is recognized as the Goldstone boson of Z'. Here, the mixing angle (α) between the CP-odd scalars A_1 and A_2 is completely determinable in terms of the VEVs: $\sin \alpha = \sqrt{4v_2^2/(v_1^2 + 4v_2^2)}$. The only physical CP-odd eigenstate is represented by A and has mass M_A . The parameter μ_{12} in Eq. (3.9) is expressed as

$$\mu_{12} = -\frac{M_A^2 \sin^2 \alpha}{2\sqrt{2}v_2} \,. \tag{3.15}$$

Hence, the scalar sector of this model contains three BSM Higgs: H_1 , H_2 , and A, which might be probed at the collider experiments for having gauge interactions with the Z', and the Yukawa interactions with exotic fermions.

3.2 Exotic fermion sector

Apart from the SM Lagrangian, the kinetic terms associated with the new fermion fields required for a consistent gauge theory are given by,

Here, $D \!\!\!/$ denotes the covariant derivative and its general form is given as:

$$D = \partial + ig_L \frac{\sigma^i}{2} W^i_\mu + ig_Y Y B_\mu + i g_\ell n_\ell Z^\ell_\mu$$
(3.17)

with g_L , g_Y , and g_ℓ being weak, hypercharge, and leptophilic couplings, respectively. In addition to this, Y represents usual hypercharge, and n_ℓ represents corresponding $U(1)_\ell$ charge. In our framework, we replace right-handed neutrinos (RHNs) ν_R with four exotic chiral fermions. This substitution provides a unique scenario with two independently stable dark sectors. The four new fermions $(\xi_L, \eta_L, \zeta_{1R}, \zeta_{2R})$ interact among each other but doesn't interact with the other exotic fermions $(\Psi_L, \Psi_R, \Sigma_L, \rho_L)$ in the model. Thus, both the sectors evolve independently of each other. Consequently, the lightest stable state from both these sectors serves as viable dark matter (DM) candidates. Thus, in this work, we analyze the DM interactions and their relevant phenomenological aspects for a two candidate DM scenario. The exact nature of these DM states is determined by the relative strengths of various Yukawa and gauge couplings involved. In 3.2.1 and 3.2.2, we discuss the two independent fermionic DM sectors separately in detail.

3.2.1 Dirac type dark matter

The relevant Yukawa interaction terms concerning the exotic fermions $(\eta_L, \xi_L, \zeta_{1R}, \zeta_{2R})$ are given by

$$\mathscr{L}_{\text{Yuk}}^{\text{DM}_1} = -\left(\alpha_i \,\overline{\xi_L} \zeta_{i\,R} \,\phi_2^* + \beta_i \,\overline{\eta_L} \zeta_{i\,R} \,\phi_1^* + h.c.\right). \tag{3.18}$$

Here, we are keeping the notations the same as the ones used in the Ref. [68] for the clarity of the reader. Thus, α_i , β_i are new fermion Yukawa couplings, and the rest of the notations have their usual meaning as defined in the preceding sections. The exotic fermions in Eq. (3.18) being charged under $U(1)_{\ell}$ can not have bare mass term. The spontaneous breaking of $U(1)_{\ell}$ by the VEVs of ϕ_1 and ϕ_2 leads to the masses for these exotic fermions. Therefore, the masses of these fermions are determined by $U(1)_{\ell}$ symmetry breaking scale. The mass matrix for these fermions is presented in Eq. (3.19), where the lightest mass eigenstate remains stable and thus can serve as a DM candidate.

$$M_{\rm NF}^{\rm DM_1} = \left(\overline{\xi_L} \ \overline{\eta_L}\right) \begin{pmatrix} \alpha_1 \langle \phi_2 \rangle \ \alpha_2 \langle \phi_2 \rangle \\ \beta_1 \langle \phi_1 \rangle \ \beta_2 \langle \phi_1 \rangle \end{pmatrix} \begin{pmatrix} \zeta_{1R} \\ \zeta_{2R} \end{pmatrix} + h.c.$$
(3.19)

The chiral gauge eigenstates (η_L, ξ_L) and (ζ_{1R}, ζ_{2R}) given in Eq. (3.19) form chiral mass eigenstates via mixing matrices U_L and U_R that diagonalize the fermion mass matrix as:

$$\begin{pmatrix} \xi_L \\ \eta_L \end{pmatrix} = U_L \begin{pmatrix} \chi_{1\,L} \\ \chi_{2\,L} \end{pmatrix}, \qquad \begin{pmatrix} \zeta_{1\,R} \\ \zeta_{2\,R} \end{pmatrix} = U_R \begin{pmatrix} \chi_{1\,R} \\ \chi_{2\,R} \end{pmatrix}, \qquad (3.20)$$

These chiral mass eigenstates can be expressed as two Dirac eigenstates given by χ_1 and χ_2 , with $\chi_1 = \chi_{1L} + \chi_{1R}$ and $\chi_2 = \chi_{2L} + \chi_{2R}$, and $U_{L,R}$ can each be parameterized by a mixing angle $\theta_{L,R}$ as

$$U_{L,R} = \begin{pmatrix} \cos \theta_{L,R} & \sin \theta_{L,R} \\ -\sin \theta_{L,R} & \cos \theta_{L,R} \end{pmatrix}.$$
 (3.21)

Taking the couplings α_i and β_i (with $i \in \{1, 2\}$) as free parameters to decide the final fermion masses is a convenient measure. Thus, we write couplings $\alpha_{1,2}$ and $\beta_{1,2}$ in terms

of M_{χ_1,χ_2} and the two mixing angles $\theta_{L,R}$; hence given as:

$$\alpha_1 = \frac{\sqrt{2}}{v_2} \left(\cos \theta_L \cos \theta_R M_{\chi_1} + \sin \theta_L \sin \theta_R M_{\chi_2} \right), \qquad (3.22)$$

$$\alpha_2 = \frac{\sqrt{2}}{v_2} \left(-\cos\theta_L \sin\theta_R M_{\chi_1} + \sin\theta_L \cos\theta_R M_{\chi_2} \right), \qquad (3.23)$$

$$\beta_1 = \frac{\sqrt{2}}{v_1} \left(-\sin\theta_L \cos\theta_R M_{\chi_1} + \cos\theta_L \sin\theta_R M_{\chi_2} \right), \qquad (3.24)$$

and
$$\beta_2 = \frac{\sqrt{2}}{v_1} \left(\sin \theta_L \sin \theta_R M_{\chi_1} + \cos \theta_L \cos \theta_R M_{\chi_2} \right).$$
 (3.25)

The interaction terms between the Dirac fermions $(\chi_{1,2})$ and the Z' are given, in the mass eigenstate basis, by

$$\mathscr{L}_{\chi Z'} = \frac{g_{\ell}}{6} \left[\overline{\chi_1} \gamma^{\mu} \left\{ \left(5 + 3\cos 2\theta_L \right) P_L - 4P_R \right\} \chi_1 + \overline{\chi_2} \gamma^{\mu} \left\{ \left(5 - 3\cos 2\theta_L \right) P_L - 4P_R \right\} \chi_2 + \overline{\chi_1} \gamma^{\mu} \left(3\sin 2\theta_L \right) P_L \chi_2 + \overline{\chi_2} \gamma^{\mu} \left(3\sin 2\theta_L \right) P_L \chi_1 \right] Z'_{\mu}, \qquad (3.26)$$

where we see no dependence on θ_R in the final expression. To keep things simple for the reader, we have considered χ_1 to be lighter than χ_2 throughout this work and, therefore, is a viable DM candidate. Also, as χ_1 is Dirac type, so for the phenomenological analysis, we refer to the mass of χ_1 as M_{DM}^D interchangeably with M_{χ_1} in the later sections of this article. Thus, M_{DM}^D and M_{χ_1} convey the same meaning. Now, the obtained vector $(g_{\chi V})$ and axial $(g_{\chi A})$ couplings of the Dirac DM particle χ_1 to the Z' are similar in their form with the ones given in Ref. [68], except an overall negative sign in the axial-vector coupling. These play a crucial role in the dark matter phenomenology, and we express them here as:

$$g_{\chi V} = \frac{g_{\ell}}{12} \left(6 \cos^2 \theta_L - 2 \right), \quad g_{\chi A} = \frac{g_{\ell}}{2} \left(\cos^2 \theta_L + 1 \right).$$
 (3.27)

3.2.2 Majorana type dark matter

The relevant Yukawa interactions associated to the other exotic fermions $(\Psi_L, \Psi_R, \Sigma_L, \rho_L)$ are given as,

$$\mathscr{L}_{\text{Yuk}}^{\text{DM}_2} = Y_{\Psi\rho}\overline{\Psi}_L^c \widetilde{H}\rho_L + Y'_{\Psi\rho}\overline{\Psi}_R H\rho_L + Y_{\Psi\Sigma}\overline{\Sigma}_L^c \widetilde{H}\Psi_L + Y'_{\Psi\Sigma}\overline{\Psi}_R H\Sigma_L + \frac{\lambda_{\Psi}}{\Lambda}\overline{\Psi}_R\Psi_L\phi_1^*\phi_2^* + \frac{\lambda_{\rho}}{\Lambda}\overline{\rho}_L^c\rho_L\phi_1\phi_2 + \frac{\lambda_{\Sigma}}{\Lambda}\text{Tr}[\overline{\Sigma}_L^c\Sigma_L]\phi_1\phi_2.$$
(3.28)

These exotic fermions not only solves anomaly conditions but also provides a novel possibility of an additional DM candidate. As the possibility of a Dirac DM has already been discussed in 3.2.1, so here we focus on the possibility of a Majorana-type dark matter arising from the combinations of Ψ_L , Ψ_R , Σ_L and ρ_L . From Eq. (3.28), it can be seen that dimension-5 operators (suppressed by some new physics scale Λ) are required to generate bare masses to $\Psi_{L,R}, \Sigma_L, \rho_L$ after $U(1)_\ell$ breaking. The resulting mass matrix of neutral fermions reads as,

$$M_{\rm NF}^{\rm DM_2} = \begin{pmatrix} \overline{\Psi_L^0} & \overline{\Psi_R^0}^c & \overline{\Sigma_L^0} & \overline{\rho_L} \\ 0 & \frac{\lambda_{\Psi} v_1 v_2}{2\Lambda} & \frac{Y_{\Psi\rho} v}{2} & \frac{Y_{\Psi\rho} v}{\sqrt{2}} & \Psi_L^0 \\ \frac{\lambda_{\Psi} v_1 v_2}{2\Lambda} & 0 & \frac{Y'_{\Psi\Sigma} v}{2} & \frac{Y'_{\Psi\rho} v}{\sqrt{2}} & \Psi_R^0 \\ \frac{Y_{\Psi\Sigma} v}{2} & \frac{Y'_{\Psi\Sigma} v}{2} & \frac{\lambda_{\Sigma} v_1 v_2}{\Lambda} & 0 & \Sigma_L^0 \\ \frac{Y_{\Psi\rho} v}{\sqrt{2}} & \frac{Y'_{\Psi\rho} v}{\sqrt{2}} & 0 & \frac{\lambda_{\rho} v_1 v_2}{\Lambda} & \rho_L^c \end{pmatrix}$$
(3.29)

For the limit, where all the Yukawa couplings $(Y \text{ and } Y') \rightarrow 0$ in Eq. (3.29), the diagonalization of the mass matrix $(M_{\rm NF}^{\rm DM_2})$ leads to a Dirac fermion $(\Psi = \Psi_L + \Psi_R)$ with mass $M_{\Psi} = \frac{\lambda_{\Psi} v_1 v_2}{\Lambda}$, and two Majorana fermions with masses $M_{\Sigma} = \frac{\lambda_{\Sigma} v_1 v_2}{\Lambda}$ and $M_{\rho} = \frac{\lambda_{\rho} v_1 v_2}{\Lambda}$. Now, if we allow non-zero Yukawa couplings for these exotic fermions, then it leads to a contribution from off-diagonal terms to the final mass eigenstates for these Dirac and Majorana fermions. Although, as the value of SM Higgs VEV (v) is much smaller than the VEVs v_1, v_2 of scalars ϕ_1 and ϕ_2 , respectively, so the contributions from the off-diagonal terms (which are proportional to the value of v) to the final mass eigenstates are fairly sub-dominant. We represent the final mass eigenstates as N_1^0 , N_2^0 , N_3^0 and N_4^0 with an ascending mass ordering, and the diagonalized matrix in these basis is labelled as $M_{\rm NF}^{\rm diag}$. Thus, by choosing a suitable combination of values for the parameters $\lambda_{\Psi}, \lambda_{\Sigma}, \lambda_{\rho}$ and by setting all the Yukawa couplings at zero in Eq. (3.29), we keep a mass hierarchy where the mass of Majorana particle ρ_L is lowest i.e. $M_{N_1^0} \simeq M_{\rho_L}$ and thus it becomes a viable Majorana type DM candidate. Similarly, for the case of non-zero Yukawa couplings in Eq. (3.29), we may again carefully choose the various parameter values in a way that for the lowest mass eigenstate $M_{N_1^0}$, the major dominance comes from the Majorana mass term of ρ_L given by $\frac{\lambda_{\rho} v_1 v_2}{\Lambda}$. Also, as the nature of N_1^0 is majorly Majorana type, so for the phenomenological analysis, we refer to the mass of N_1^0 as $M_{\rm DM}^M$ interchangeably with $M_{N_1^0}$ in the later sections of this article. Thus, $M_{\rm DM}^M$ and $M_{N_1^0}$ convey the same meaning. Similar to the neutral fermions, the mass matrix structure for the charged exotic fermions in Eq. (3.28) can be expressed as,

$$M_{\rm CF} = \begin{pmatrix} \overline{\Psi_L^+} & \overline{\Sigma_L^+} \\ \hline \frac{\lambda_{\Psi} v_1 v_2}{2\Lambda} & \frac{Y_{\Psi\Sigma} v}{\sqrt{2}} \\ \hline \frac{Y_{\Psi\Sigma} v}{\sqrt{2}} & \frac{\lambda_{\Sigma} v_1 v_2}{\Lambda} \\ \hline \\ \frac{Y_{\Psi\Sigma} v}{\sqrt{2}} & \frac{\lambda_{\Sigma} v_1 v_2}{\Lambda} \\ \hline \\ \end{bmatrix} .$$
(3.30)

After the diagonalization of matrix $M_{\rm CF}$, we have a diagonalized matrix $M_{\rm CF}^{\rm diag}$ with two mass eigenstates namely Ψ_1^+ and Ψ_2^+ . The diagonalizations for both the neutral sector and the charged sector mass matrices (expressed in Eqs. (3.29) and (3.30), respectively) can be generally viewed in a structure given as,

$$M_{\rm NF}^{\rm diag} = R^T M_{\rm NF}^{\rm DM_2} R,$$

and $M_{\rm CF}^{\rm diag} = V_L^{\dagger} M_{\rm CF} V_R,$ (3.31)

where R is an orthogonal matrix, and V_L and V_R are the unitary matrices. For having zero $U(1)_{\ell}$ charge, the SM quarks do not interact with new gauge boson Z' directly at tree level, while the interaction of Z' with the charged SM leptons having unit leptonic charge is given by,

$$g_{\ell} Z_{\ell_{\mu}}' \sum_{l} \left(\overline{\ell_L} \gamma^{\mu} \ell_L + \overline{\ell_R} \gamma^{\mu} \ell_R \right).$$
(3.32)

As we have now discussed the possible interactions among exotic fermions and scalars, and have also laid down the mass matrices containing Yukawa couplings and other relevant parameters for both the DM sectors, thus in the next section we present our results for the phenomenological analysis of both DM candidates from relic density and direct-indirect searches.

4 Dark Matter Phenomenology

In this section, we first focus on constraining the model's parameter space from the observed DM relic abundance requirements. Additionally, we perform direct and indirect detection searches for DM particles. Direct detection involves observing DM particles interacting with ordinary matter in controlled laboratory settings, offering valuable experimental insights, and the indirect techniques entail observing the consequences of dark matter annihilation into the SM particles or decay in cosmic rays or astrophysical phenomena.

4.1 Relic Density

In this section, we perform the relic density analysis for both the DM candidates separately while fixing the mass of other one at a particular value. For proper treatment, we have relied on the micrOMEGAs [69] for all the numerical analysis associated to DM phenomenology by first implementing our model on SARAH [70] package and then generating the compatible calcHEP [71] and SPheno [72] input files.

4.1.1 Relic Contributing channels

Before discussing the relic abundances for DM candidates explicitly, here we first focus our discussion on the various parameters that may directly or indirectly affect this relic abundance in our framework. As mentioned in 3.2, the model contains two separately stable dark matter states, namely χ_1 as a Dirac type candidate and N_1^0 as a Majorana type. The exotic fermions added instead of right-handed neutrinos, mix together to form χ_1 and χ_2 mass eigenstates, among which the lighter component χ_1 being neutral and stable is a viable cold DM candidate. Similarly, among the remaining neutral exotic fermions, mass eigenstate N_1^0 can be made lightest, stable, and dominantly Majorana by choosing the right set of exotic Yukawa couplings. The state χ_1 is formed via particles that have zero hypercharge, and thus it can only annihilate to SM states via Z' mediated channels and not via Z mediated vector boson channels, whereas N_1^0 may annihilate to SM states via both Z and Z' vector bosons. Both DM states can also annihilate via scalar interactions mediated by the SM Higgs (h) or the new scalars H_1 and H_2 . The strength of these interactions (DM annihilations and co-annihilations) relative to the Hubble's expansion rate (H_m) in the early universe plays a role in deciding the DM freeze-out temperature and its relic abundance. We depict these interactions at tree level via various possible Feynman diagrams in Figs. 15 and 16 for χ_1 in Appendix A.1 and in Figs. 17, 18 and 19 for N_1^0 in Appendix A.2. For DM phenomenology associated to χ_1 , the relevant model parameters are listed below:

$$M_{\chi_1}, \quad M_{Z'}, \quad \theta_L, \quad g_\ell, \quad \tan\beta.$$
 (4.1)

Here, M_{χ_1} is the mass of Dirac DM candidate (χ_1) , $M_{Z'}$ denotes the mass of exotic gauge boson (Z'), θ_L refers to the DM mixing angle, g_ℓ is the exotic gauge coupling and $\tan \beta$ is the VEVs ratio for the SM singlet scalars ϕ_1 and ϕ_2 . These parameters affect the various annihilation channels for Dirac DM and thus can be tweaked around to study their effect on the resultant DM relic density obtained via freeze-out. The major annihilation channels available for χ_1 in our framework are:

$$\overline{\chi_1}\chi_1 \to \overline{l}l, \ \overline{\nu}\nu, \ Z'Z', \ Z'h, \ Z'H_i, \ W^+W^-,$$

$$(4.2)$$

where *i* runs from 1 to 2 for the two exotic scalar states, *l* refers to SM-charged leptons, and all the other symbols have their usual meaning. For DM phenomenology associated to N_1^0 , the relevant parameters are:

$$M_{N_1^0}, \quad M_{Z'}, \quad g_\ell, \quad \lambda_\Psi, \quad \lambda_\rho, \quad Y_\Psi, \quad Y'_\Psi, \quad Y_{\Psi\rho}, \quad Y'_{\Psi\rho}, \quad (4.3)$$

where $M_{N_1^0}$ is the mass of Majorana type DM candidate (N_1^0) , λ_{Ψ} is the dimension 5 coupling involving Ψ_L and Ψ_R , λ_{ρ} is the bare mass coupling for exotic fermion ρ_L , Y_{Ψ} and Y'_{Ψ} are the Yukawa couplings for the interaction of Σ_L with Ψ_L and Ψ_R , respectively, and $Y_{\Psi_{\rho}}$ and $Y'_{\Psi_{\rho}}$ are the Yukawa couplings for the interaction of ρ_L with Ψ_L and Ψ_R , respectively. These parameters can affect the freeze-out number density of N_1^0 and are thus important for studying its relic phenomenology. The major annihilation channels available for N_1^0 in our framework are:

$$\overline{N_1^0 N_1^0} \to \overline{l}l, \ \overline{\nu}\nu, \ Z'Z', \ Z'H_i, \ W^+W^-, \ ZZ.$$
 (4.4)

The channels listed in Eqs. (4.2) and (4.4) can be either scalar or vector boson mediated depending on the masses of DM candidates χ_1 and N_1^0 with respect to the masses of various scalars and vector bosons available in the framework. In the case of vector-mediated interactions, there can arise two important cases:

• DM mass is smaller than the mass of Z' $(M_{\chi_1/N_1^0} < M_{Z'})$: In this case, the only available annihilation channels are:

$$\overline{\chi_1}\chi_1/\overline{N_1^0}N_1^0 \xrightarrow{Z'^*} \overline{l}l, \ \nu\overline{\nu}, \ W^+W^-, \ ZZ.$$
(4.5)

The Feynman diagrams corresponding to these decay modes can be referred from the Figs. 15(f) and 15(g) for χ_1 in Appendix A.1 and from Figs. 17(f) and 17(g) for N_1^0 in Appendix A.2. Among these, the W^+W^- and ZZ channels are heavily suppressed as the couplings $\lambda_{4,5}$ are zero (refer 3.1) and are thus negligible for DM relic density calculations.

• DM mass is larger than the mass of $Z' (M_{\chi_1/N_1^0} > M_{Z'})$: Here, an additional annihilation channel $\overline{\text{DM}} \text{ DM} \to Z'Z'$ opens along with the other channels mentioned in the previous case. The importance of Z'Z' channel lies in the fact that it is not velocity-suppressed and thus may contribute significantly to DM relic density (Ωh^2) at higher masses of DM, if allowed through gauge interactions.

The vector boson (Z') mediated annihilation channel $(\overline{\chi}\chi/\overline{N_1^0}N_1^0 \to Z' \to \overline{f}f)$ has an interaction cross-section, which in the non-relativistic and low lepton mass limit can be given from Ref. [68] as:

$$\sigma v \left(\overline{\chi} \chi / \overline{N_1^0} N_1^0 \xrightarrow{Z'^*} \bar{f} f \right) = \frac{N_c^f M_{\rm DM}^2 g_{\chi V}^2 g_{fV}^2}{\pi \left[\left(4M_{\rm DM}^2 - M_{Z'}^2 \right)^2 + M_{Z'}^2 \Gamma_{Z'}^2 \right]}, \tag{4.6}$$

where $M_{\rm DM}$ denotes the mass of DM candidate (χ_1/N_1^0) in GeV, $\Gamma_{Z'}$ denotes the total decay width of Z' boson, and (N_c^f, g_{fV}) is equal to $(1, -g_\ell)$ for leptons. Thus, DM annihilation mediated via by Z' boson depends on four independent parameters: $M_{\rm DM}, M_{Z'}, g_\ell$ and θ_L (via $g_{\chi V}$). Also, there is no direct channel for DM annihilating into quarks as quarks are singlets under leptophilic gauge group as shown in Table 1.

Apart from the Z' mediated annihilations, scalar mediated channels are also depicted in Figs. 15(a)-15(e) for χ_1 in Appendix A.1 and in Figs. 17(a)-17(e) for N_1^0 in Appendix A.2. Here, the scalar masses along with other scalar sector parameters like tan β and θ_L dictate the contribution of these channels to the DM relic density. DM can also annihilate to final states containing vector bosons via t-channel processes as depicted in Figs. 15(h)-15(j) for χ_1 in Appendix A.1 and in Figs. 17(h)-17(k) for N_1^0 in Appendix A.2.

4.1.2 Numerical Analysis

Here, we present our results for the DM relic density analysis performed for both the DM candidates separately, keeping the other relevant model parameters fixed at some particular values. These values have been carefully chosen to highlight striking features and dependencies of relic abundance on them, which are discussed in the subsequent paragraphs and illustrated in various plots to follow.

Figure 1 shows the dependence of total DM relic density (Ωh^2) on the mass of Dirac DM $(M_{\rm DM}^D)$. The mass of Majorana DM $M_{\rm DM}^M$ is fixed at 1 TeV. The figure shows three different lines corresponding to a set of values for independent parameters $M_{Z'}$ and g_L : $M_{Z'} = 5.0 \text{ TeV}, g_L = 0.714$ in the solid gray line, $M_{Z'} = 3.5 \text{ TeV}, g_L = 0.500$ in the red dashed-dot line and $M_{Z'} = 2.0 \text{ TeV}, g_L = 0.286$ in the blue dotted line. The other relevant parameters like θ , θ_L , and $\tan \beta$ have been fixed to 1 along with scalar masses M_{H_1}, M_{H_2} and M_A set to 1 TeV. The mass splitting between the Dirac DM (χ_1) and the next-to-lightest (χ_2) given by ΔM_{n-n} is set at 200 GeV for simplicity, as co-annihilations can be safely neglected for such high mass splitting. The inset-plot shows the total relic abundance ratio for the two DM candidates as a function of $M_{\rm DM}^D$. From the plot, we see that the total relic abundance is sensitive to the value of $M_{Z'}$ for a fixed value of $M_{\rm DM}^M$ at 1 TeV. For the blue line, where $M_{Z'} = 2$ TeV, the resonance condition for the Majorana candidate is satisfied, and thus the relic abundance is significantly reduced. For other values of $M_{Z'}$

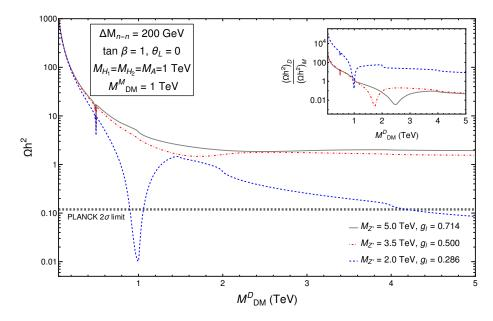


Figure 1: Total DM relic density (Ωh^2) as a function of Dirac DM mass $(M_{\rm DM}^D)$ for three different combinations of input parameters $(M_{Z'}, g_l)$: (5.0 TeV, 0.714) in solid line, (3.5 TeV, 0.500) in dot-dashed line, and (2.0 TeV, 0.286) in dashed line. The mass of the Majorana DM candidate $(M_{\rm DM}^D)$ is set at 1 TeV, $\tan \beta = 1$, and no mixing is considered in the Dirac DM mass matrix, i.e., $\theta_L = 0$. Values of all the other relevant input parameters are mentioned within the plot. Two horizontal black dashed lines denote the region consistent with the observed DM relic density within 2σ bounds. The inset-plot depicts the ratio of relic density contributions arising from Dirac DM vs the Majorana DM as a function of Dirac DM mass.

as shown in dot-dashed red and solid gray lines, the plot features are subdued due to an ever-present higher contribution to the overall relic density from the Majorana DM (N_1^0) . All the lines show sharp resonance funnel at $M_{H_1,H_2,A}/2$. One may see the resonance feature of the relic density from the inset-plot as well, where there is a significant drop in the relative contribution of the Dirac DM to the total relic at $M_{\rm DM}^D = M_{Z'}/2$ and at $M_{\rm DM}^D = M_{H_1,H_2}/2$ for all the three plots. Two horizontal gray dashed lines show the value of DM relic density within 2σ bounds obtained via the Planck data [73].

In Figure 2, one can see the dependence of Ωh^2 on $M_{\rm DM}^D$ for three different values of scalar VEV ratio $(\tan \beta)$: $\tan \beta = 1$ in the solid gray line, $\tan \beta = 2$ in the red dashed-dot line and $\tan \beta = 3$ in the blue dotted line. Here, $M_{\rm DM}^M$ is set at 1 TeV and the other relevant parameters have been fixed at a particular value with $M_{Z'} = 2.0$ TeV, $\Delta M_{n-n} = 200$ GeV, $g_l = 0.286$, $(\theta_L) = 0$, and M_{H_1} , M_{H_2} and M_A equal to 1 TeV. The inset-plot shows the relic abundance ratio for the two DM candidates as a function of $M_{\rm TeV}^D$. From the figure, one may see that the change in $\tan \beta$ does not play a significant role when the Dirac DM mass is smaller than the scalar masses $(M_{H_1} = M_{H_2} = M_A = 1$ TeV), as the parameter $\tan \beta$ primarily modifies the interaction strengths of the channels that are associated with DM annihilation into scalars, and such channels are kinematically absent for DM mass smaller

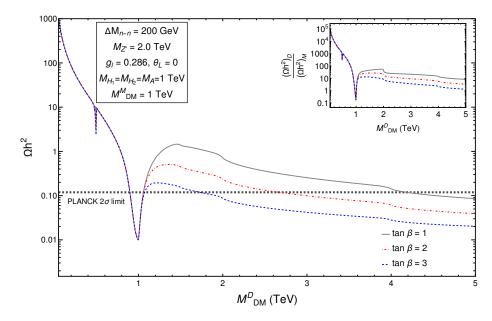


Figure 2: Total DM relic density (Ωh^2) as a function of Dirac DM mass $(M_{\rm DM}^D)$ for three different values of input parameter $\tan \beta$: $(\tan \beta = 1)$ in solid line, $(\tan \beta = 2)$ in dotdashed line, and $(\tan \beta = 3)$ in dashed line. The mass of the Majorana DM candidate is set at 1 TeV. To generate this plot, we have chosen $g_l = 0.286$, $M_{Z'} = 2$ TeV and no mixing is considered in the Dirac DM mass matrix, i.e., $\theta_L = 0$. Values of all the other relevant parameters are mentioned within the plot. Two horizontal gray dashed lines correspond to the region consistent with the observed DM relic density within 2σ bounds. The inset-plot depicts the ratio of relic density contributions arising from Dirac DM vs the Majorana DM as a function of Dirac DM mass.

than scalar masses. Also, with the increase of the $\tan \beta$ parameter from 1 to 3 as shown in the figure, the interaction strength of these scalar mediated DM annihilation channels increase, thus decreasing the value of obtained relic abundance accordingly. From the figure, it can also be inferred that DM relic density can be satisfied for a wider range of DM mass by properly tuning the value of $\tan \beta$ parameter.

Figure 3 explores the dependence of total DM relic density on the Dirac DM mass $(M_{\rm DM}^D)$ for various values of Dirac DM mixing angle (θ_L) : $\theta_L = 0$ in the solid gray line, $\theta_L = \pi/8$ in the red dot-dashed line and $\theta_L = \pi/4$ in the blue dashed line. The mass of Majorana DM $(M_{\rm DM}^M)$ is set at 1 TeV. All the other relevant parameters have been fixed at a particular value with $M_{Z'} = 2.0$ TeV, $\Delta M_{n-n} = 200$ GeV, $g_l = 0.357$, $\tan \beta = 3$, and M_{H_1} , M_{H_2} and M_A set to 1 TeV. The inset-plot shows the relic abundance ratio for the two DM candidates as a function of $M_{\rm DM}^D$. From the figure, one can see that as we increase θ_L , the value of relic density obtained for a particular $M_{\rm DM}^D$ increases alongside, thus suggesting a decrease in the strength of DM annihilation cross-section. For $\theta_L = 0$ or no mixing case, Dirac DM mass state χ_1 is solely obtained from the ξ fermion which has a higher $U(1)_\ell$ charge than η fermion, so the strength of DM annihilation into leptons is higher in comparison with the case of non-zero θ_L , where χ_1 is a mixture of both ξ and ζ fermions, and thus

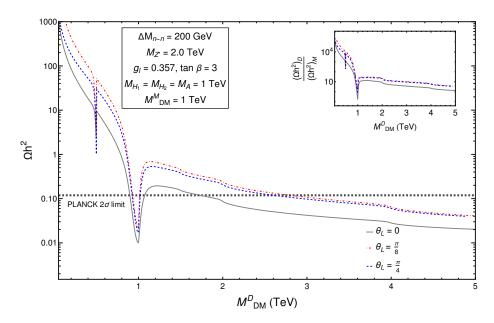


Figure 3: Total DM relic density (Ωh^2) as a function of the Dirac dark matter mass (M_{DM}^D) for three different values of input parameter θ_L : $(\theta_L = 0)$ in solid gray line, $(\theta_L = \pi/8)$ in dot-dashed red line, and $(\theta_L = \pi/4)$ in dashed blue line. The mass of Majorana DM candidate is set at 1 TeV. To generate this plot, we have chosen $g_l = 0.357$, $\tan \beta = 3$ and the mass of exotic gauge boson, $M_{Z'}$ is fixed at 2 TeV. Values of all the other relevant input parameters are mentioned within the plot. Two horizontal gray dashed lines correspond to the region consistent with the observed DM relic density within 2σ bounds. The inset-plot depicts the ratio of relic density contributions arising from Dirac DM vs the Majorana DM as a function of Dirac DM mass.

relic abundance falls with decreasing θ_L for a fixed M_{DM}^D . Additionally, a sharp resonance feature can be seen in the plots at $M_{H_1,H_2,A}/2$.

In the preceding few paragraphs, we explored the dependence of total DM relic density as a function of Dirac DM mass $(M_{\rm DM}^D)$ for different combinations of relevant input parameters, while keeping the mass of Majorana DM $(M_{\rm DM}^M)$ fixed at a particuar value. Thus, it is sequitur to extend our discussion to analyze the dependence of the total relic abundance on $M_{\rm DM}^M$ while keeping the value of $M_{\rm DM}^D$ fixed. For simplicity, we keep $M_{\rm DM}^D$ fixed at 1 TeV for this analysis performed in subsequent paragraphs.

In Figure 4, we depict the total DM relic density as a function of the Majorana DM mass $(M_{\rm DM}^M)$. The figure shows three different lines associated to a set of values for parameters $M_{Z'}$ and g_L : $M_{Z'} = 1.0$ TeV, $g_L = 0.143$ in the solid gray line, $M_{Z'} = 2.0$ TeV, $g_L = 0.286$ in the dashed-dot red line and $M_{Z'} = 3.5$ TeV, $g_L = 0.5$ in the dashed blue line. The other relevant parameters like exotic Yukawa couplings $Y'_{\Psi\rho}$, $Y_{\Psi\rho}$, $Y_{\Psi\Sigma}$, $Y'_{\Psi\Sigma}$ are completely switched off for simplicity and scalar masses M_{H_1} , M_{H_2} and M_A are fixed at 1 TeV. The inset-plot shows the relic abundance ratio for the two DM candidates as a function of $M_{\rm DM}^M$. From the Figure 4, one can see that the total relic abundance is highly sensitive to the mass of Z'. For the dashed-dot red line, where $M_{Z'} = 2$ TeV, the resonance condition

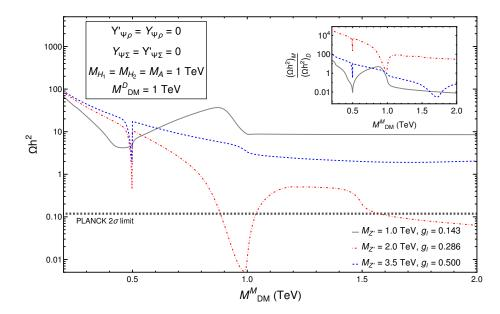


Figure 4: Dark matter total relic density (Ωh^2) as a function of Majorana dark matter mass $(M_{\rm DM}^M)$ for three different combinations of input parameters $(M_{Z'}, g_l)$: (1.0 TeV, 0.143) in solid gray line, (2.0 TeV, 0.286) in dot-dashed red line, and (3.5 TeV, 0.500) in dashed blue line. The mass of the Dirac DM candidate $(M_{\rm DM}^D)$ is set at 1 TeV, and the relevant Yukawa couplings are considered to be zero, i.e. $Y'_{\Psi\rho} = Y_{\Psi\rho} = 0$ and $Y_{\Psi\Sigma} = Y'_{\Psi\Sigma} =$ 0. Values of all the other relevant input parameters are mentioned within the plot. Two horizontal gray dashed lines correspond to the region consistent with the observed DM relic density within 2σ bounds. The inset-plot depicts the ratio of relic density contributions arising from Dirac DM vs the Majorana DM as a function of Majorana DM mass.

for the Dirac candidate is satisfied, and thus the relic abundance is significantly reduced. For other values of $M_{Z'}$ as shown in dashed blue and solid gray lines, the plot features are subdued due to an ever-present higher contribution to the overall relic density from the Dirac DM (χ_1). All the lines show sharp resonance funnel at $M_{H_1,H_2,A}/2$. One may see the resonance feature of the relic density from the inset-plot as well, where there is a significant drop in the relative contribution of the Majorana DM to the total relic at $M_{\rm DM}^M = M_{Z'}/2$ and at $M_{\rm DM}^M = M_{H_1,H_2}/2$ for all the three plots. Two horizontal dashed gray lines show the value of DM relic density within 2σ bounds obtained via the Planck data [73].

In Figure 5, we show the dependence of total DM relic density on the Majorana DM mass $(M_{\rm DM}^M)$ for different values of exotic Yukawa couplings $Y'_{\Psi\rho}$ and $Y_{\Psi\rho}$. The figure shows four different lines based on a set of values for Yukawa couplings $Y'_{\Psi\rho}$ and $Y_{\Psi\rho}$: $Y'_{\Psi\rho} = Y_{\Psi\rho} = 0$ in the solid gray line, $Y'_{\Psi\rho} = Y_{\Psi\rho} = 0.1$ in the red dashed-dot line, $Y'_{\Psi\rho} = Y_{\Psi\rho} = 0.5$ in the blue dashed line, and $Y'_{\Psi\rho} = Y_{\Psi\rho} = 0.9$ in the violet dotted line. All the other relevant parameters have been fixed at a particular value with $M_{Z'} = 2.0$ TeV, $g_l = 0.286$, couplings $Y_{\Psi\sigma}$ and $Y'_{\Psi\sigma}$ equal to 0, and M_{H_1} , M_{H_2} and M_A set to 1 TeV. The inset-plot shows the relic abundance ratio for the two DM candidates as a function of $M_{\rm TeV}^M$. From the Figure 5, it can be observed that the value of obtained DM relic abundance is independent of the

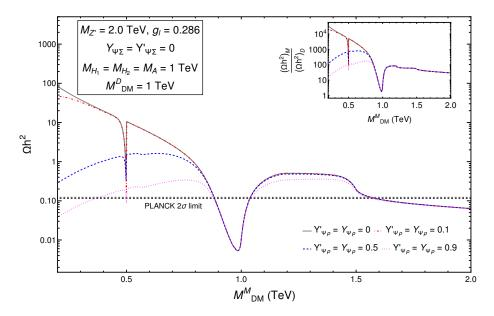


Figure 5: Dark matter total relic density (Ωh^2) as a function of Majorana dark matter mass $(M_{\rm DM}^M)$ for four different combinations of input parameters $Y'_{\Psi\rho}$ and $Y_{\Psi\rho}$: $(Y'_{\Psi\rho} = Y_{\Psi\rho} = 0)$ in solid gray line, $(Y'_{\Psi\rho} = Y_{\Psi\rho} = 0.1)$ in dot-dashed red line, $(Y'_{\Psi\rho} = Y_{\Psi\rho} = 0.5)$ in dashed blue line, and $(Y'_{\Psi\rho} = Y_{\Psi\rho} = 0.9)$ in dotted magenta line. The mass of the Dirac DM candidate $(M_{\rm DM}^D)$ is set at 1 TeV, $g_l = 0.286$, $M_{Z'} = 2.0$ TeV, and the other Yukawa couplings in the exotic sector mass matrix are set to be zero, i.e. $Y_{\Psi\Sigma} = Y'_{\Psi\Sigma} = 0$. Values of all the other relevant input parameters are mentioned within the plot. Two horizontal gray dashed lines correspond to the region consistent with the observed DM relic density within 2σ bounds. The inset-plot depicts the ratio of relic density contributions arising from Dirac DM vs the Majorana DM as a function of Majorana DM mass.

Yukawa couplings $Y'_{\Psi\rho}$ and $Y_{\Psi\rho}$ after the resonance point: $M^M_{\rm DM} = M_{Z'}/2$. For DM masses less than the resonance value, as we increase the coupling strengths $Y'_{\Psi\rho}$ and $Y_{\Psi\rho}$ from 0 to 0.9, new channels via the annihilation of Ψ_L and Ψ_R doublets become more significant and thus the final relic abundance decrease with the increase of new accessible annihilation channels. After the resonance, the channel pertaining to the annihilation of DM into Z' states become the dominant channel, and thus, any other effects on the final abundance due to the change in Yukawa couplings become insignificant and are feebly noticeable only for the $Y'_{\Psi\rho} = Y_{\Psi\rho} = 0.9$ curve for $M^M_{\rm DM}$ in range 1.0 to 1.5 TeV.

In Figure 6, we explore the dependence of total relic density on the Majorana DM mass $(M_{\rm DM}^M)$ for different values of Yukawa couplings $Y_{\Psi\Sigma}$ and $Y'_{\Psi\Sigma}$. The figure shows three different plot-lines associated to a set of values for Yukawa couplings $Y_{\Psi\Sigma}$ and $Y'_{\Psi\Sigma}$: $Y_{\Psi\Sigma} = Y'_{\Psi\Sigma} = 0$ in the solid gray line, $Y_{\Psi\Sigma} = Y'_{\Psi\Sigma} = 0.5$ in the red dashed-dot line, and $Y_{\Psi\Sigma} = Y'_{\Psi\Sigma} = 0.9$ in the blue dashed line. All the other relevant parameters have been fixed at a particular value with $M_{Z'} = 2.0$ TeV, $g_l = 0.286$, $Y'_{\Psi\rho} = Y_{\Psi\rho} = 0.5$, and M_{H_1} , M_{H_2} and M_A set to 1 TeV. The inset-plot shows the relic abundance ratio for the two DM candidates as a function of $M_{\rm TeV}^M$. From the plot, it can be observed that the

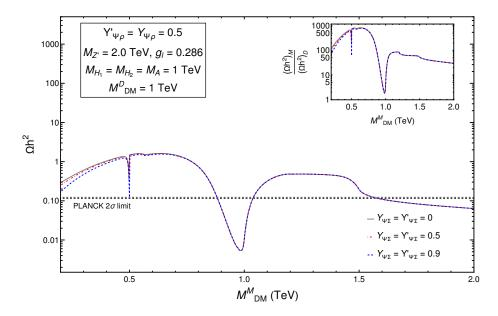


Figure 6: Dark matter total relic density (Ωh^2) as a function of Majorana dark matter mass $(M_{\rm DM}^M)$ for three different combinations of input parameters $Y_{\Psi\Sigma}$ and $Y'_{\Psi\Sigma}$: $(Y_{\Psi\Sigma} = Y'_{\Psi\Sigma} = 0)$ in solid gray line, $(Y_{\Psi\Sigma} = Y'_{\Psi\Sigma} = 0.5)$ in dot-dashed red line, and $(Y_{\Psi\Sigma} = Y'_{\Psi\Sigma} = 0.9)$ in dashed blue line. The mass of the Dirac DM candidate $(M_{\rm DM}^D)$ is set at 1 TeV, $g_l = 0.286$, $M_{Z'} = 2.0$ TeV, and $Y'_{\Psi\rho} = Y_{\Psi\rho} = 0.5$. Values of all the other relevant input parameters are mentioned within the plot. Two horizontal gray dashed lines correspond to the region consistent with the observed DM relic density within 2σ bounds. The inset-plot depicts the ratio of relic density contributions arising from Dirac DM vs the Majorana DM as a function of Majorana DM mass.

value of obtained relic abundance is independent of the Yukawa couplings $Y_{\Psi\Sigma}$ and $Y'_{\Psi\Sigma}$ for most of the considered parameter space, although a small dependence on these couplings is observed for $M_{\rm DM}^M$ values less than 500 GeVs. This could be understood by the fact that at $M_{\rm DM}^M < M_{H_{1/2},A,Z'}$, there are no kinematically allowed DM annihilation channels into scalars H_1 , H_2 and gauge boson Z' containing final states. Thus, the co-annihilations via $N_{2,3,4}^0$ mass eigenstates (containing Σ and Ψ particles) become slightly significant, which allows a small dependence of total DM relic density on the values of couplings $Y_{\Psi\Sigma}$ and $Y'_{\Psi\Sigma}$. But once the scalar channels are available (i.e. after the scalar resonance at 0.5 TeV), the effect of $Y_{\Psi\Sigma}$ and $Y'_{\Psi\Sigma}$ on the obtained relic abundance become insignificant. From the figure, we also see a resonance behaviour around $M_{\rm DM}^M = M_{Z'}/2$ and a sharp resonance funnel is obtained at $M_{H_1,H_2,A}/2$.

4.2 Direct Detection prospects

In a laboratory setup, the presence of a dark matter particle can, in principle, scatter coherently off the nuclei of a target atom through a tree-level or loop-mediated process, and this can provide a recoil momentum to the target atom. Such recoils, if detected, can directly infer the existence of dark matter. For our framework, DM candidates are leptophilic and have zero hypercharges, thus they can directly interact with leptons at tree level as shown in Figure 7(a) but don't directly interact with quarks/nucleons at tree level via either Z boson or via $U(1)_{\ell}$ mediator Z'. They can only interact with nucleons through either a kinetic mixing or a Higgs portal, as shown in Figs. 7(b)-7(d). Since for dark matter particles considered in this framework, the particle spin is not a crucial factor in investigation, the pertinent interactions with nucleons for our study are those that are spin-independent. In general, the dark matter-nucleon spin-independent direct detection (SIDD) cross section is given by [68]

$$\sigma_{\rm SI}^{\rm TOT} = \sigma_{\rm SI}^{h_i} + \sigma_{\rm SI}^Z v^2 + \sigma_{\rm SI}^{Z'} v^2, \qquad (4.7)$$

Here, i = 1, 2, 3 for the three scalar mass eigenstates in the framework, and v is the DM velocity. The explicit expressions for various scalar and vector-mediated cross-sections in Eq. (4.7) can be referred from Refs. [74–78]. For our framework containing two different DM candidates, the SIDD cross-section for both needs to be analyzed separately. From section 3.1, one may see that for the purpose of this work, we have assumed zero kinetic and Higgs portal mixings by setting couplings λ_4 , λ_5 in the scalar sector and coupling κ in the kinetic Lagrangian equal to zero. This leaves no direct way for our DM candidates to the direct detection probes. Interestingly, on closer analysis, we find that through some mixings within the exotic fermion states, a sizable interaction with quarks is possible.

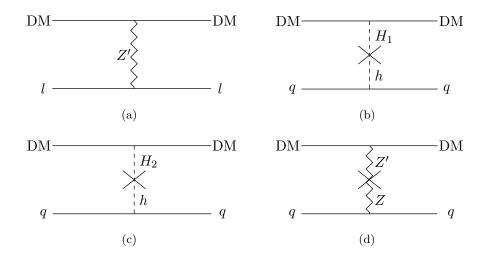


Figure 7: Processes that could potentially lead to scattering of DM particles with leptons and nuclie in our framework. Here, 7(a) shows the interaction of DM with leptons at the tree level, and 7(b)-7(d) depicts the Higgs mixing and kinetic mixing portal interaction of DM with nuclie.

With the assumption of zero kinetic and scalar portal mixings, for the case of Dirac DM candidate (χ_1), the mixing between the various left-handed gauge eigenstates (ξ_L , η_L) or between the right-handed states (ζ_{1R} , ζ_{2R}) as shown in Eq. (3.20) cannot lead to a final DM particle that can couple to quarks directly because neither of these states couple directly

to either the SM Higgs or to the SM Z boson. Thus, we are always working in direct detection allowed parameter space for Dirac DM (χ_1). With the same assumptions, if we inspect the Majorana DM candidate (N_1^0), we find that from the structure of mass matrix given in Eq. (3.29), the framework allows mixing of ρ_L with the neutral component of chiral exotic fermions $\Psi_{L,R}$ via the terms $\frac{Y_{\Psi\rho}v}{\sqrt{2}}$ and $\frac{Y'_{\Psi\rho}v}{\sqrt{2}}$, respectively. From the structures of Ψ_L and Ψ_L given in section 2, we see that they have non-zero hypercharge and can interact to nucleus via neutral currents. Thus, Ψ_L and Ψ_R can interact with quarks via the exchange of SM Z bosons. With this, a substantial mixing of ρ_L with Ψ_L and Ψ_R by keeping non zero $Y_{\Psi\rho}, Y'_{\Psi\rho}$ can induce non-zero SIDD cross-section values for the Majorana DM (N_1^0). Ref. [75] shows the explicit expression for the SIDD cross-section per nucleon for a Zboson mediated interaction. We see that for a fixed value of $M_{Z'}$, $\tan\beta$ and g_L , which decides the values for v_1 and v_2 , the direct detection cross-section of the dark matter (N_1^0) mainly depends on the parameters $Y_{\Psi\rho}, Y'_{\Psi\rho}$ and λ_{ρ} . The dependence on λ_{ρ} can be checked by varying SIDD cross-section as a function of $M_{\rm DM}^M$ for fixed values of $Y_{\Psi\rho}, Y'_{\Psi\rho}$. We show this analysis in the subsequent paragraphs.

4.2.1 SIDD cross-section analysis

We have implemented the direct detection analysis of our framework in micrOMEGAs [69] for both DM candidates. With Higgs portal and kinetic mixings being switched off (i.e. set

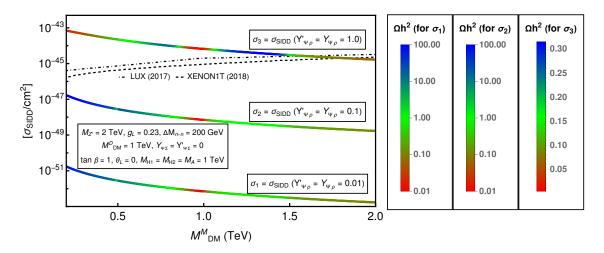


Figure 8: Spin-independent DD cross-section $(\sigma_{\text{SIDD}}/\text{cm}^2)$ as a function of the mass of Majorana DM candidate (M_{DM}^M) . The value of total relic density (Ωh^2) is denoted at the color axis. The figure shows three curves corresponding to the three different combinations of input parameters, $(Y'_{\Psi\rho} \text{ and } Y_{\Psi\rho})$: $Y'_{\Psi\rho} = Y_{\Psi\rho} = 0.01$ given as σ_1 , $Y'_{\Psi\rho} = Y_{\Psi\rho} = 0.1$ given as σ_2 , and $Y'_v = Y_{\Psi\rho} = 1.0$ given as σ_3 . The mass of the Dirac DM candidate (M_{DM}^D) is fixed at 1 TeV, $\tan \beta = 1$, $\theta_L = 0$, and the other relevant Yukawa couplings are set at zero, i.e. $Y_{\Psi\sigma} = Y'_{\Psi\sigma} = 0$. All the other relevant parameters are mentioned within the plot. The black dashed and gray dot-dashed lines correspond to the experimental bounds on the SIDD cross-section from the LUX [79] and XENON1t [80, 81] measurements, respectively.

to zero), we are always in the SIDD allowed region for the case of Dirac DM candidate (χ_1), for the entire parameter space, as has been discussed in the previous subsection 4.2.

For the Majorana type DM (N_1^0) in our framework, a non-zero SIDD cross-section value is obtained in micrOMEGAs when the couplings $Y_{\Psi\rho}$ and $Y'_{\Psi\rho}$ are switched ON. To properly illustrate the dependence of the SIDD cross-section on the various input parameters relevant to Majorana DM phenomenology, we present a heat map in Figure 8. In the plot, SIDD cross-section ($\sigma_{\text{SIDD}}/\text{cm}^2$) is plotted as a function of Majorana DM mass (M_{DM}^M). To generate the results in the figure, the relevant input parameters are kept at fixed values: $M_{Z'} = 2$ TeV, $g_L = 0.23$, $\Delta M_{n-n} = 200$ GeV, $\tan \beta = 1$, $\theta_L = 0$. The scalar sector masses are chosen to be $M_{H_1} = M_{H_2} = M_A = 1$ TeV. The mass of Dirac DM candidate (M_{DM}^D) is set at resonance point of $M_{Z'}/2$ i.e. 1 TeV. The other relevant Yukawa couplings $(Y_{\Psi\Sigma}, Y'_{\Psi\Sigma})$ in the Majorana mass matrix that can affect the mass of N_1^0 are both taken to be zero to focus solely on the impact of Ψ_L and Ψ_R mixings with ρ_L . From the heat map, we see three colored bands associated to parameters $\sigma_1, \sigma_2, \sigma_3$ based on a specific choice of $Y'_{\Psi \rho}$ and $Y_{\Psi\rho}$. For simplicity, we keep $Y'_{\Psi\rho} = Y_{\Psi\rho}$ in our analysis. σ_1 colored band corresponds to $Y'_{\Psi\rho} = Y_{\Psi\rho} = 0.01, \ \sigma_2$ colored band corresponds to $Y'_{\Psi\rho} = Y_{\Psi\rho} = 0.1$ and σ_3 colored band corresponds to $Y'_{\Psi\rho} = Y_{\Psi\rho} = 1$. From these bands, we observe that the cross-section σ_{SIDD} is directly proportional to the values of $Y'_{\Psi\rho}$ and $Y_{\Psi\rho}$. For the case of maximal mixing, i.e. $Y'_{\Psi\rho} = Y_{\Psi\rho} = 1.0$ in Figure 8, the obtained cross-section is ruled out from the experimental LUX [79] and XENON1T [80, 81] data for nearly the entire considered parameter space. For a relativiely weaker mixing of $Y'_{\Psi\rho} = Y_{\Psi\rho} = 0.1$ as shown for σ_2 in Figure 8, the obtained SIDD cross-section is below the current limits from the experimental data for the entire parameter space and thus allows the testability of the framework from the future DD experiments like LZ Collaboration [82], XENONnT [83] that aim to set more stringent SIDD cross-section limits.

For the Figure 8, we also observe that the SIDD cross-section for a constant value of $Y'_{\Psi_{\rho}}$ and $Y_{\Psi_{\rho}}$ decreases with the increase of $M^M_{\rm DM}$. This can be understood from the fact that any increase in the value of mass for N_1^0 state can only be achieved by incrementing the value of λ_{ρ} coupling, as the values for VEVs v_1 and v_2 are kept fixed for the analysis. This decreases the relative contribution of $\frac{Y_{\Psi\rho}v}{\sqrt{2}}$ and $\frac{Y'_{\Psi\rho}v}{\sqrt{2}}$ terms in the mass of N_1^0 given by $M_{\rm DM}^M$. In the figure, we also reflect the value of obtained total DM relic density through color gradient for each of the considered plot points. The color gradient scale is present on the right side in Figure 8. By referring the color gradient scale, one may see that the DM relic requirements from the observational data $(\Omega h^2 \sim 0.1)$ is satisfied near the resonance point of $M_{\rm DM}^M = M_{Z'}/2$ and also towards the larger $M_{\rm DM}^M > 1.5$ TeV values for all of the considered plot curves $(\sigma_{1,2,3})$. Thus, from this analysis, we see that the framework has enough parameter space available from DD and observed relic density bounds that can testify to the model's viability from the near future DD experiments. This also paves way for the framework to be put under scanner from the indirect-detection techniques like gamma line signatures, which will be discussed in detail in a subsequent section ahead. Throughout this discussion, one should keep in mind that all the DD constraints are put on the Majorana DM candidate, and the Dirac DM candidate (χ_1) remains insensitive to

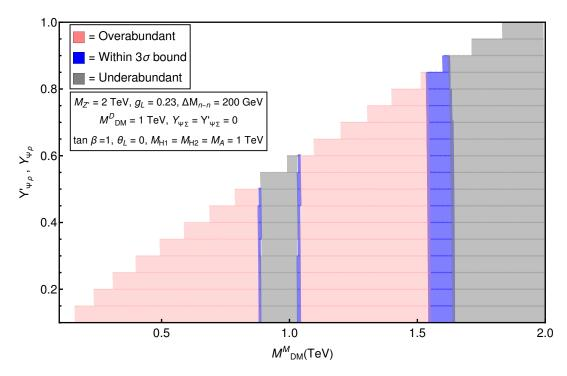


Figure 9: A scatter plot with the mass of Majorana DM in TeV at the horizontal axis and the Yukawa coupling constants, $Y'_{\Psi\rho} = Y_{\Psi\rho}$ at the vertical axis. The plot shows three regions of parameter space in the plane of $M_{DM} - Y'_{\Psi\rho}$, $Y_{\Psi\rho}$: total DM relic density is under-abundant in the pink shaded region, over-abundant in the gray shaded region, and is within the 2σ bounds of experimental data in the blue shaded region. To generate this plot, the mass of the Dirac DM candidate is fixed at 1 TeV, parameter tan β is set at 1, and the mixing in the Dirac DM mass matrix is taken to be zero, i.e., $\theta_L = 0$. Apart from this, we set the mass of the exotic gauge boson, $M_{Z'} = 2$ TeV, $g_L = 0.23$, and $Y_3 = Y_4 = 0$. All the other relevant input parameters are mentioned in the plot.

the SIDD experiments for the chosen set of mixing values associated to the kinetic mixing and Higgs portal.

4.2.2 Allowed parameter space

From Figure 8, we see that a significant parameter space is still available for further exploration. Thus, to highlight the range of values for the input parameters $(M_{\rm DM}^M, Y'_{\Psi\rho}, Y_{\Psi\rho})$ for which the DM relic abundance and SIDD cross-section falls within the allowed region, a scatter plot is shown in Figure 9. The relevant input parameters are fixed at a particular value common with the Figure 8 to have a fair comparison with it. Figure 9 plot contains two main regions where the colored region shows the parameter space that is allowed from the SIDD constraints, and the white region is already excluded from the DD data. The colored region is further distinguishable among three sub-regions, with the pink-colored region denoting an overabundant DM relic density. Similarly, the gray-colored region depicts the underabundant DM relic density, and the blue region shows the part of parameter space where the DM relic density is within the 3σ uncertainty of the observational value. To put things in numerical perspective, we have presented the results of Figure 9 in a tabular form in Table 4. One may refer to the values of relevant input parameters from the first row of the table. For these input values, we list down few benchmark points where the model is allowed from DM relic density and SIDD requirements. It is evident from the Table 4 that the Yukawa couplings $(Y'_{\Psi\rho}, Y_{\Psi\rho})$ from 0.1 - 0.85 for specific values of $M_{\rm DM}^M$ around $M_{Z'}/2$ (i.e. resonance) and for few other higher mass values $(M_{\rm DM}^M > 1000 {\rm GeV})$ provides us with a breathing space for the model from DM relic density and SIDD requirements for a fixed set of input parameters $(M_{DM}^D = M_{Z'}/2, M_{Z'} = 2 {\rm TeV}, g_L = 0.23)$.

$M_{DM}^D = M_{Z'}/2, M_{Z'} = 2 \text{ TeV}, g_L = 0.23$					
S. No.	$M_{DM}^M < M_{Z'}/2$		$M_{DM}^M > M_{Z'}/2$		
5. 110.	M_{DM}^M (GeV)	$Y'_{\Psi ho}, Y_{\Psi ho}$	M_{DM}^M (GeV)	$Y'_{\Psi ho}, Y_{\Psi ho}$	
1	889.776	0.10	1039.226	0.20	
2	889.492	0.15	1036.898	0.40	
3	889.095	0.20	1033.024	0.60	
4	888.584	0.25	1564.876	0.10	
5	887.961	0.30	1573.850	0.30	
6	887.224	0.35	1566.790	0.50	
7	886.375	0.40	1596.961	0.70	
8	885.413	0.45	1601.986	0.80	
9	884.338	0.50	1575.811	0.85	

Table 4: We present here the set of values for the parameters Majorana DM mass, $M_{\rm DM}^M$ and the Yukawa couplings $Y'_{\Psi\rho}$, $Y_{\Psi\rho}$ for which the model is within the allowed regions from DM relic density constraints and the SIDD cross-section constraints. The table has been made by selecting random data points from the dataset of Figure 9. The mass of the Dirac DM candidate is set at resonance point, $M_{\rm DM}^D = M_{Z'}/2$ with the value of $M_{Z'}$ taken as 2 TeV. The values of other relevant parameters are mentioned in the table.

4.3 Indirect Searches

After exploring the framework in the context of DD and the DM relic density constraints, we are ready to explore the indirect detection (ID) experiments that could constrain the parameter space of our model. In the following, we present a general discussion on ID techniques and then specifically focus on the generation of distinct gamma line signatures that could provide indirect evidences for the viability of our framework.

4.3.1 DM annihilations

Apart from the possibility of a direct evidence by studying the recoil momentum of target nucleus in a controlled laboratory setup, DM can also be confirmed indirectly through its annihilation into various Standard Model (SM) states, a few of which have been illustrated in the Feynman diagrams in Figs. 15 and 17. These processes must potentially be observed

in places where the density of DM is still fairly high giving detectable amount of signals through DM annihilations. If such a process were to occur somewhere in the nearby galactic medium, we would possibly detect a flux of SM particles such as photons, anti-protons, and positrons coming towards us [84–86]. Researchers thus search for streams of such particles unaccounted for by any other known physical phenomenon in regions assumed to have high DM density, such as galactic centers [87–89], to indirectly confirm the presence of DM via its annihilations. These annihilations can, in general, take various forms with the possibility of different types of SM particles in the final state. In this work, we specifically focus on indirect detection techniques where the annihilation processes give off gamma photons in the final state.

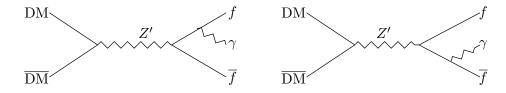


Figure 10: DM annihilations producing photon lines in the final state, also known as final state radiation (FSR). These processes take place at the tree level. Here, f can either be an SM or an exotic fermion, and Z' is the mediator associated with the new gauge force present in the theory.

In a DM annihilation process, photons can primarily be emitted from the external legs, final-state radiation (FSR), or via subsequent decay of the pair of particles directly produced. These photon-emitting processes can be mediated via the theory's gauge bosons or scalars at the tree level or at a loop level. The FSR fluxes, as shown in Figure 10, generally occur as tree-level emissions and hence are usually quite abundant across all energy ranges, making them a continuum with a statistical distribution of intensity peaks [90, 91]. Apart from them, there can be DM annihilation channels that produce distinct monochromatic photons via processes like $DM \overline{DM} \to Z' \to \gamma\gamma, h\gamma, Z\gamma$ as shown in Figure 11. These processes are loop-level interactions and hence can, in general, be suppressed with respect to the continuum of FSR. This makes it tricky to detect their distinct monochromatic fluxes over the background of FSR. However, as pointed out in Ref. [92], one may be able to significantly suppress FSR for the case of cold Majorana-type dark matter annihilation and also simultaneously produce distinct gamma peaks as signals to look for, at the experiments. Following Ref. [78], we find that a Majorana type DM couples to the exotic gauge boson solely in an axial way, and the form of squared amplitude of the FSR process in such a case can be expressed as:

$$|\mathcal{M}|_{\rm FSR}^2 = \frac{M_f^2}{M_{Z'}^2} A + v^2 B + \mathcal{O}(v^4), \tag{4.8}$$

where, A and B are coefficients defined in the appendix of Ref. [78], and v is the velocity of DM particle. From this, we can deduce that the FSR processes can be suppressed either by the mass value of Z' or by the velocity of the DM candidate or both. Given the cold nature

of DM today, v is non-relativistic, and thus, the FSR continuum is inhibited in this case, and with sufficiently high gamma line fluxes from DM annihilations, one can hope for their distinct signatures. Thus, in this section, we explore the detection prospects of distinct gamma lines from the Majorana DM candidate (N_1^0) within our framework. For this search, we have considered the limits on velocity averaged cross-section $\langle \sigma v \rangle$ for the processes involving DM annihilations into $\gamma \gamma$ and into γZ from indirect-detection experiments such as the Fermi Gamma-ray Space Telescope [93], H.E.S.S. [94], and CTA [95]. We aim to constrain the parameter space of the model from indirect detection which is consistent with relic density and direct detection requirements.

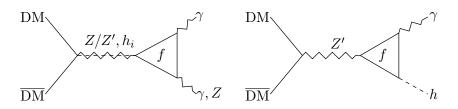


Figure 11: DM annihilations into gamma rays for the processes $DM\overline{DM} \rightarrow \gamma\gamma, \gamma Z, \gamma h$ at loop level for any BSM gauge theory involving an exotic gauge mediator (Z'). Here, f can either be an SM or an exotic charged fermion, Z' is the mediator associated with the new gauge force, and h_i denotes the scalar mass eigenstates present in the theory with $i \in \{1, 2..., \text{ total number of scalars}\}.$

4.3.2 Gamma lines signature

In our analysis, we first look into the emission of loop-mediated gamma lines from the annihilation of N_1^0 into various γ -contributing channels. In general, the relevant terms in the Lagrangian for such an interaction can be expressed as,

$$\mathscr{L}_{\gamma} = g_L \overline{N_1^0} \gamma^{\mu} \gamma_5 N_1^0 Z'_{\mu} + g_L \overline{f} (n_V^f \gamma^{\mu} + n_A^f \gamma^{\mu} \gamma_5) f Z'_{\mu} + \overline{f} \gamma^{\mu} (g_V^f + g_A^f \gamma_5) f Z_{\mu}, \qquad (4.9)$$

where, g_L is the gauge coupling associated with the gauge group $(U(1)_L)$, f are the electrically-charged fermions participating in the loop from the diagram given in Figure 12, $n_{V/A}^f$ denotes the interaction strength between the new mediator and the charged fermions, and $g_{V/A}^f$ parameterize how these fermions interact with Z boson. The subscript V and A refer to the vector and the axial-vector type couplings, respectively. In our model, there are four exotic electrically-charged fermionic states $(\Psi_L^+, \Psi_R^+, \Sigma^+, \Sigma^-)$ that will participate in the loops within these diagrams other than the charged SM particles. These new states are all color singlets and have their electric and leptophilic charges given respectively as: $\Psi_L^+ = [+1, 3/2], \ \Psi_R^+ = [+1, -3/2], \ \Sigma^+ = [+1, -3/2] \ \text{and} \ \Sigma^- = [-1, -3/2].$ The various SM fermions that can participate in these loops are the three charged leptons (e, μ, τ) . Following, Refs. [78, 92], the expressions for the processes $\overline{N_1^0}N_1^0 \to Z' \to \gamma\gamma, h\gamma, Z\gamma$ for

our case can be expressed as:

$$\begin{split} \sigma(\overline{N_{1}^{0}}N_{1}^{0} \to \gamma\gamma) &= \frac{81\alpha^{2}}{32\pi^{3}} \frac{g_{L}^{4}M_{N_{1}^{0}}^{2}(s-M_{Z'}^{2})^{2}[M_{\Psi}^{2}C_{0}(s;M_{\Psi}) - M_{\Sigma}^{2}C_{0}(s;M_{\Sigma})]^{2}}{M_{Z'}^{4}[(s-M_{Z'}^{2})^{2} + \Gamma_{Z'}^{2}M_{Z'}^{2}]\sqrt{1 - 4M_{N_{1}^{0}}^{2}/s}}, \\ \sigma(\overline{N_{1}^{0}}N_{1}^{0} \to h\gamma) &= v^{2} \frac{g_{L}^{4}n^{2}\alpha}{768\pi^{4}M_{N_{1}^{0}}^{2}} \frac{4M_{N_{1}^{0}}^{2} - M_{Z}^{2}}{(4M_{N_{1}^{0}}^{2} - M_{Z'}^{2})^{2} + \Gamma_{Z'}^{2}M_{Z'}^{2}} \bigg| \sum_{f} g_{S}^{f}n_{V}^{f}M_{f}Q_{f} \\ &\times \bigg(\frac{8M_{N_{1}^{0}}^{2}}{4M_{N_{1}^{0}}^{2} - M_{h}^{2}} (\Lambda_{N_{1}^{0}}^{f} - \Lambda_{h}^{f}) + 2 + (4M_{N_{1}^{0}}^{2} - M_{h}^{2} + 4M_{f}^{2})C_{0}^{h} \bigg) \bigg|^{2}, \\ \sigma(\overline{N_{1}^{0}}N_{1}^{0} \to Z\gamma) &= \frac{g_{L}^{4}g_{2}^{2}e^{2}n^{2}(2M_{N_{1}^{0}}^{2} + s)(s-M_{Z}^{2})^{3}(M_{Z}^{2} + s)|\Sigma_{f}Q_{f}(C_{0}^{f} + B_{3}^{f}M_{Z}^{2})|^{2}}{24576\pi^{5}\cos\theta_{W}^{2}M_{Z}^{2}s^{5/2}\sqrt{s - 4M_{N_{1}^{0}}^{2}} [(s-M_{Z'}^{2})^{2} + \Gamma_{Z'}^{2}M_{Z'}^{2}]} . \end{split}$$

$$\tag{4.10}$$

Here, $\alpha = e^2/4\pi$, $C_0(s;m)$ is the scalar Passarino-Veltman function² as given in Ref. [92], $C_0^A = C_0(0, M_A^2, s; M_f, M_f, M_f)$ is the Passarino-Veltman loop function as defined in Ref. [96], g_2 is the SU(2) gauge coupling, n is the leptophilic charge of N_1^0 , the index f runs over all the model fermions that can participate in the loop with Q being their electric charge, M being their masses in GeVs, n_A being the associated quantum number for the axial coupling of DM with f fermion, g_V being the strength for the vectorial coupling of DM with f fermion. Besides that, $\Gamma_{Z'}$ is the total decay width of Z' and can be expressed as:

$$\Gamma_{Z'} = g_L^2 \frac{M_{Z'}}{12\pi} \Sigma_f \left[Q_L^2(f) \left(1 + 2\frac{M^2(f)}{M_{Z'}} \right) \sqrt{1 - 4\frac{M(f)}{M_{Z'}^2}} \right],\tag{4.12}$$

where, f again denotes the fermions in the loop with Q_L being their leptophilic charges and M being their masses in GeVs. Following Ref. [97], we can infer that the process $\overline{N_1^0}N_1^0 \to h\gamma$ (shown in Figure 12(b)) is velocity suppressed for a cold Majorana DM and the obtained cross section for this process is quite low. Thus, we can safely neglect it in our analysis.

$$C_0(s;m) = \frac{1}{2s} \ln^2 \left(\frac{\sqrt{1 - \frac{4m^2}{s}} - 1}{\sqrt{1 - \frac{4m^2}{s}} + 1} \right)$$
(4.11)

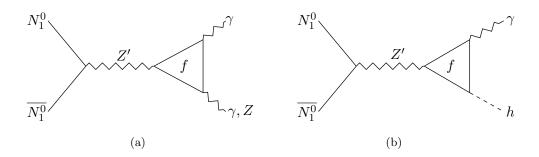
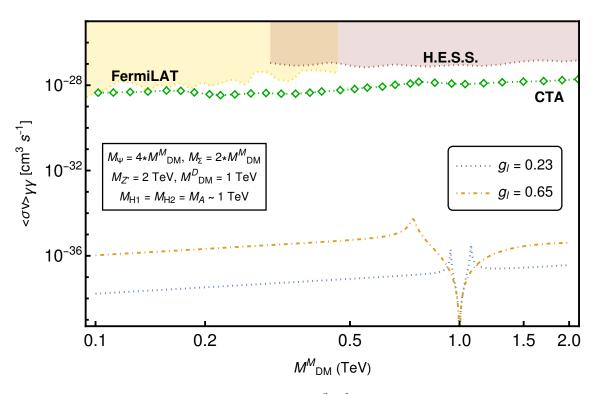


Figure 12: Majorana DM (N_1^0) annihilations into gamma photons at the loop level processes $N_1^0 \overline{N_1^0} \to \gamma \gamma, \gamma Z$ in the left panel and $N_1^0 \overline{N_1^0} \to \gamma h$ in the right panel. Here, fermions f entering in the loop can either be a SM charged lepton (e, μ, τ) or a exotic charged fermion mass eigenstate $(\Psi_L^+, \Psi_R^+, \Sigma_L^+, \Sigma_L^-)$, and Z' is the $U(1)_l$ gauge Boson.



4.3.3 Results and Discussions

Figure 13: Velocity averaged cross section $(\text{cm}^3 s^{-1})$ for the Majorana DM annihilation into two gamma photons as a function of Majorana DM mass. The cross-section is analyzed for two cases with $g_l = 0.23$ (shown in the dot-dashed orange line) and with $g_l = 0.65$ (shown in the dotted blue line). Other relevant parameters are kept fixed at a value with $M_{\Psi} = 4M_{\text{DM}}^M$, $M_{\Sigma} = 2M_{\text{DM}}^M$, $M_{Z'} = 2$ TeV, $M_{\text{DM}}^D = 1$ TeV and $M_{H1} = M_{H2} = M_A =$ 1 TeV. Experimentally probed parameter space from FermiLAT [93] and H.E.S.S. [94] are shown with yellow and violet regions, respectively and the expected new limits from CTA [95] are shown with green curve.

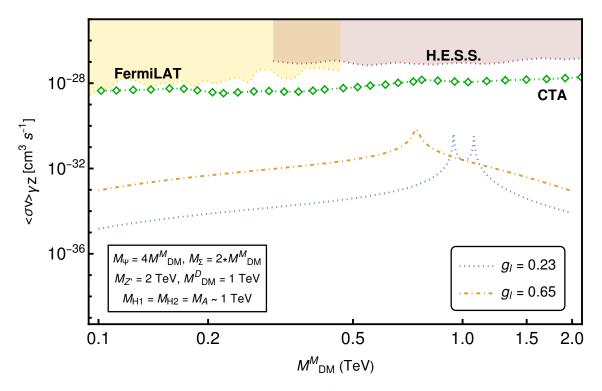


Figure 14: Velocity averaged cross section $(\text{cm}^3 s^{-1})$ for the Majorana DM annihilation into a gamma photon and a Z boson as a function of Majorana DM mass. The crosssection is analyzed for two cases with $g_l = 0.23$ (shown in the dot-dashed orange line) and with $g_l = 0.65$ (shown in the dotted blue line). To generate this plot, other relevant parameters are kept fixed at a value with $M_{\Psi} = 4M_{\text{DM}}^M$, $M_{\Sigma} = 2M_{\text{DM}}^M$, $M_{Z'} = 2$ TeV, $M_{\text{DM}}^D = 1$ TeV and $M_{H1} = M_{H2} = M_A = 1$ TeV. Experimentally probed parameter space from FermiLAT [93] and H.E.S.S. [94] are shown with yellow and violet regions, respectively and the expected new limits from CTA [95] are shown with green curve.

Here, we present our results for the obtained velocity averaged cross-section ($\langle \sigma v \rangle$) of Majorana DM annihilations into $\gamma\gamma$ and γZ . For the analysis, the mass of Dirac DM is kept at $M_{\rm DM}^D = 1$ TeV and the masses of scalar sector particles H_1, H_2 and A are set at 1 TeV. Within the Majorana DM mass sector, we have charged fermionic states coming from the exotic particles, Ψ and Σ . These charged states can enter the loops that result in gamma line productions. Thus, the masses of these particles are important parameters and for our study, we fix them at values $M_{\Psi} = 4M_{\rm DM}^M$ and $M_{\Sigma} = 2M_{\rm DM}^M$. For a direct comparison with the results obtained in relic or direct detection analysis, the mass of Z'is fixed at the same value of $M_{Z'} = 2$ TeV as in the case of relic density and DD analysis. We show our findings in figures 13 and 14 for the $\gamma\gamma$ and γZ cases, respectively. For both cases, we have considered two choices of leptophilic gauge coupling g_l . Following Ref. [92], one may see that for a Majorana DM, the possible effective DM interaction, in general, could be given as

$$\mathcal{L}_{\rm DM} = c_{\rm AA} \overline{N_1^0} \gamma^{\mu} \gamma^5 N_1^0 \overline{f} \gamma_{\mu} \gamma^5 f + c_{\rm AV} \overline{N_1^0} \gamma^{\mu} \gamma^5 N_1^0 \overline{f} \gamma_{\mu} f$$
(4.13)

Here, c_{AA} and c_{AV} refer to the strength of axial and vector-axial couplings for the DM, respectively. f refers to an SM fermion or a new fermion needed for anomaly cancellation. For a $c_{AA}\overline{N_1^0}\gamma^{\mu}\gamma^5 N_1^0\overline{f}\gamma_{\mu}\gamma^5 f$ type interaction, it is shown in Ref. [92] that the channels $\overline{N_1^0}N_1^0 \rightarrow \gamma\gamma, \gamma Z$ are not velocity suppressed, whereas channel $\overline{N_1^0}N_1^0 \rightarrow \gamma h$ is velocity suppressed. Similarly, for a $c_{AV}\overline{N_1^0}\gamma^{\mu}\gamma^5 N_1^0\overline{f}\gamma_{\mu}f$ type interaction, it is shown that both $\overline{N_1^0}N_1^0 \rightarrow \gamma\gamma, \gamma h$ channels are velocity suppressed and $\overline{N_1^0}N_1^0 \rightarrow \gamma Z$ channel is not suppressed from DM velocity. The annihilation $\overline{N_1^0}N_1^0 \rightarrow \gamma h$ is suppressed in both cases because the Yukawa couplings for the new fermions entering the loop need to be small as one cannot have heavy chiral fermions, which would change the Higgs properties [97]. These results have been summarized in a tabular form in Table 5.

Operator	$\gamma\gamma$	γZ	γh	
$\boxed{c_{\rm AA}\overline{N_1^0}\gamma^{\mu}\gamma^5 N_1^0\overline{f}\gamma_{\mu}\gamma^5 f}$	Unsuppressed	Unsuppressed	Suppressed	
$c_{\rm AV} \overline{N_1^0} \gamma^{\mu} \gamma^5 N_1^0 \overline{f} \gamma_{\mu} f$	Not possible	Unsuppressed	Suppressed	

Table 5: Expected gamma lines production strengths for a Majorana DM candidate from various interaction types. Here, N_1^0 is the Majorana DM candidate in our framework, and f could be a charged SM or exotic charged fermion that enters in the loop for these interactions.

Results summarized in Table 5 have important consequences for our analysis. In Figure 13, we show the value of the obtained cross-section for $\gamma\gamma$ production in both $g_l = 0.23$ and $g_l = 0.65$ cases are many orders of magnitude smaller than the most sensitive current experimental limits coming from CTA [95]. Thus, the obtained gamma flux from such a process might not be useful to testify our model, given its highly suppressed cross-sections for the entire range of interest for the Majorana DM mass with the given input conditions. In Figure 14, we see that for $g_l = 0.65$, the obtained cross-section for γZ final states may be within the reach of future experiments for the considered parameter space and input conditions. This presents interesting consequences for probing the viability of our framework from indirect gamma fluxes obtained via the annihilation of the Majorana DM candidate. Its important to note that by tuning the input parameters (masses of charged fermions and Z'), one may obtain higher values for these cross-sections, and thus a more in-depth analysis is required to concretely comment on the indirect detection perspective of this framework.

5 Conclusion

In this work, we have explored a leptophilic extension of SM with $U(1)_l$ being promoted to gauge symmetry. The particle spectrum of the model is the same as that in Ref. [34] with the replacement of 3 right-handed neutrinos (ν_R) by four neutral fermions having fractional leptonic charges. This paves way for two stable dark matter candidates in the framework, with one being a purely Dirac type, denoted by χ_1 and the other can be made purely Majorana by a careful choice of couplings, denoted by N_1^0 . For our phenomenological analysis, we have explored the parameter space of the model that is consistent with DM relic density requirements and is within the reach of current and/or near-future complementary direct, in-direct searches.

Firstly, we investigate the dependence of relic abundances for two dark matter (DM) states on various input parameters of the model, including particle masses and couplings governing annihilation channels. Our analysis shows that relic scans conducted separately for each DM candidate yield insights into the model's parameter space. The allowed range of input parameters from relic requirements are presented in Tables ?? and ??. Additionally, we explore the implications of direct DM searches. We find that for a minimal mixing of Majorana type DM with the chiral fermion Ψ , a sufficiently high SIDD crosssection is obtained for the considered parameter space, that can validate our framework in future DD experiments like LZ Collaboration [82] and XENONnT [83]. However, under the assumptions of zero kinetic and Higgs portal mixings, the Dirac type DM appears insensitive to DD probes due to the absence of its direct or indirect interactions with standard model quarks. Our findings, combined with constraints from relic requirements and direct detection data, delineate a common input parameter space for the model. Given the presence of a Majorana DM in our framework, the gamma lines signatures from the loop level DM annihilations to $\gamma\gamma$ and γZ can stand out as distinct peaks above the continuum background of FSR. This provides an interesting testing ground for our model from the ongoing and future indirect detection experiments like HERD [98], CTA[95], AMEGO [99]. We find that the obtained velocity averaged cross-section from the DM annihilation into γZ channel is sufficiently high to be probed in these future IDD experiments.

With the presence of two stable DM candidates, one being a Dirac type and the other being a Majorana type, the framework allows a significant parameter space where the obtained DM relic density is within the observational bounds with a 3σ uncertainty. Within this parameter space, it also has interesting phenomenological features that allow its testability from complimentary direct and indirect searches from the current and future experiments. As an extension to our work, we would like to look at the collider signatures of the charged exotic particles present in our theory. Also, the presence of extra scalars that break $U(1)_l$ could impact early universe cosmic bubble formations. Such events produce distinct gravitational waves, the nature of which could be analyzed in a complementary study. Thus, the near-future testability prospects of this framework from the DM direct, in-direct searches and also a potential collider and gravitational analysis underscores the phenomenological relevance and significance of our work.

6 Acknowledgement

Utkarsh Patel (UP) would like to acknowledge the financial support from the Indian Institute of Technology, Bhilai, and the Ministry of Education, Government of India, for conducting the research work. UP would also like to mention the warm hospitality provided by Institute of Physics, Bhubaneswar during his visit, where a significant part of the analysis has been conducted. Avnish is being supported under SERB core research grant, CRG/2022/002670, hosted by IIT Guwahati.

APPENDIX

A Feynman diagrams

In this section, we present all the significant Feynman diagrams that are relevant to the relic density analysis of both DM candidates. These interactions will incorporate all the DM annihilations, co-annihilations via other neutral exotic fermions, and coannihilations via charged exotic fermions, as applicable. As we have implemented the model framework on the CalcHEP package, so all the diagrams in this section have been verified from there.

A.1 Dirac DM (χ_1)

The Feynman diagrams for the phenomenologically relevant annihilation and coannihilation channels of the Dirac DM candidate χ_1 have been shown in Figs. 15 and 16, respectively.

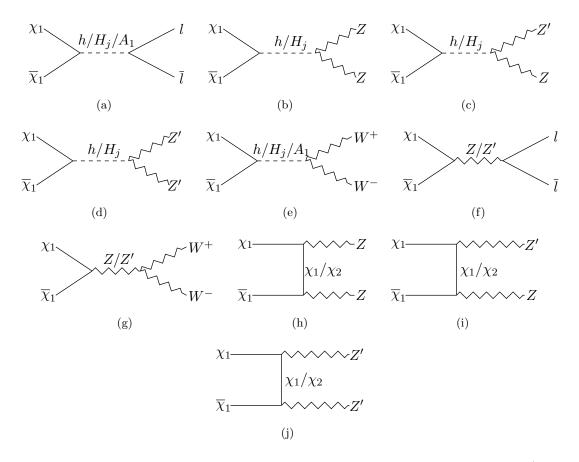


Figure 15: Annihilation of χ_1 to leptons, SM and exotic gauge boson (Z, Z', W^+, W^-) final states mediated via Standard model Higgs (h) and Z boson, and also via exotic scalars (H_j/A_1) and vector boson (Z'). The diagrams 15(h)-15(j) are t-channel processes mediated via mass-states in the Dirac DM sector (χ_1, χ_2) . Here, j = 1, 2.

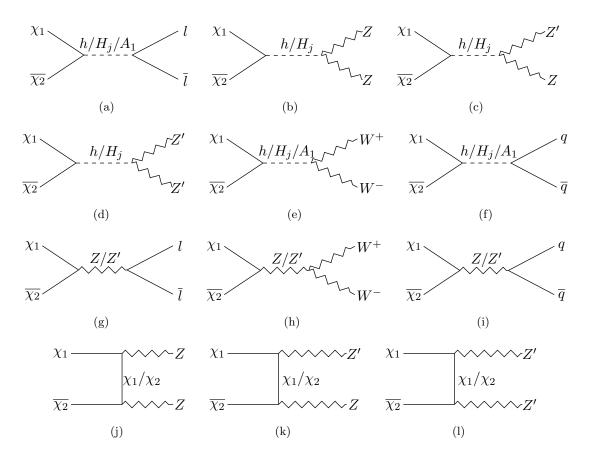


Figure 16: Co-annihilations of χ_1 with the other neutral fermion state (χ_2) to leptons (l), quarks (q), SM and exotic gauge boson (Z, Z', W^+, W^-) final states mediated via Standard model Higgs (h) and Z boson, and also via exotic scalars (H_j/A_1) and vector boson (Z'). The diagrams 16(j)-16(l) are t-channel processes to Z and Z' final states mediated via mass-states in the Dirac DM sector (χ_1, χ_2) . Here, j = 1, 2.

A.2 Majorana DM (N_1^0)

The Feynman diagrams for the phenomenologically relevant annihilations and coannihilations due to neutral exotic fermions of the Majorana DM candidate N_1^0 have been shown in Figs. 17 and 18, respectively. In comparison to the χ_1 phenomenology, the presence of charged exotic fermions (Ψ_1^+, Ψ_2^+) in the Majorana DM sector opens up the possibility of new co-annihilation channels due to these charged exotic states for N_1^0 . The diagrams relevant to these co-annihilations have been shown in Figure 19.

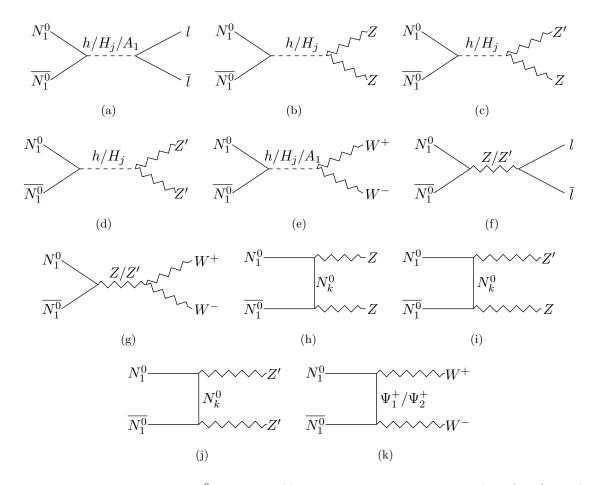


Figure 17: Annihilation of N_1^0 to leptons (l), SM and exotic gauge boson (Z, Z', W^+, W^-) final states mediated via Standard model Higgs (h) and Z boson, and also via exotic scalars (H_j/A_1) and vector boson (Z'). The diagrams 17(h)-17(j) are t-channel processes mediated via mass-states in the Majorana DM sector (N_k^0) with k = 1, 2, 3, 4 and diagram 17(k) is a t-channel process mediated via charged exotic fermions Ψ_1^+, Ψ_2^+ to charged gauge bosons (W^+, W^-) . Here, j = 1, 2.

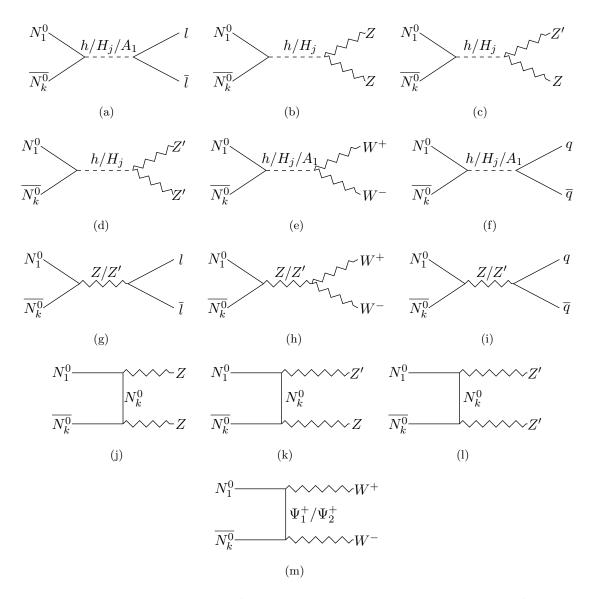


Figure 18: Co-annihilations of N_1^0 with the other neutral fermion states (N_k^0) to leptons (l), quarks (q), SM and exotic gauge boson (Z, Z', W^+, W^-) final states mediated via Standard model Higgs (h) and Z boson, and also via exotic scalars (H_j/A_1) and vector boson (Z'). The diagrams 18(j)-18(l) are t-channel processes mediated via mass-states in the Majorana DM sector (N_k^0) with k = 1, 2, 3, 4 and diagram 18(m) is a t-channel process mediated via charged exotic fermions Ψ_1^+, Ψ_2^+ to charged gauge bosons (W^+, W^-) . Here, j = 1, 2.

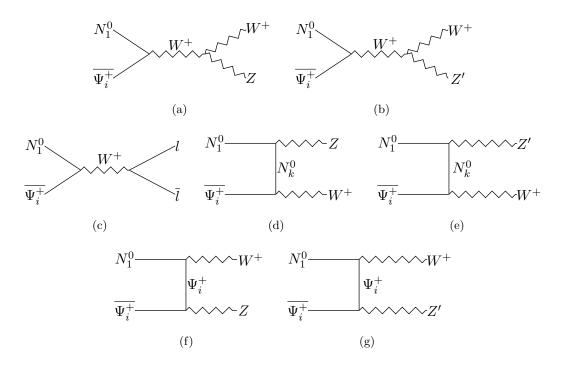


Figure 19: Co-annihilations of N_1^0 with the charged exotic fermion states (Ψ_i^+) to leptons (l), SM and exotic gauge boson (Z, Z', W^+) final states mediated via W^+ boson. The diagrams 19(d) and 19(e) are t-channel processes mediated via mass-states in the Majorana DM sector (N_k^0) with k = 1, 2, 3, 4 and diagrams 19(f) and 19(g) are t-channel processes mediated via charged exotic fermions Ψ_1^+, Ψ_2^+ to final states containing combinations of charged and neutral gauge bosons (W^+, Z, Z') . Here, i = 1, 2.

References

- CMS, S. Chatrchyan et al., "Observation of a New Boson at a Mass of 125 GeV with the CMS Experiment at the LHC," Phys. Lett. B 716 (2012) 30-61, arXiv:1207.7235.
- [2] ATLAS, G. Aad et al., "Observation of a new particle in the search for the Standard Model Higgs boson with the ATLAS detector at the LHC," Phys. Lett. B 716 (2012) 1–29, arXiv:1207.7214.
- [3] Z.-j. Tao, "Radiative seesaw mechanism at weak scale," Phys. Rev. D 54 (1996) 5693-5697, arXiv:hep-ph/9603309.
- [4] E. Ma, "Verifiable radiative seesaw mechanism of neutrino mass and dark matter," Phys. Rev. D 73 (2006) 077301, arXiv:hep-ph/0601225.
- [5] T. Moroi and Y. Okada, "Radiative corrections to Higgs masses in the supersymmetric model with an extra family and antifamily," Mod. Phys. Lett. A 7 (1992) 187–200.
- [6] T. Moroi and Y. Okada, "Upper bound of the lightest neutral Higgs mass in extended supersymmetric Standard Models," Phys. Lett. B 295 (1992) 73–78.
- [7] J. Kang, P. Langacker, and B. D. Nelson, "Theory and Phenomenology of Exotic Isosinglet Quarks and Squarks," Phys. Rev. D 77 (2008) 035003, arXiv:0708.2701.

- [8] K. S. Babu, I. Gogoladze, M. U. Rehman, and Q. Shafi, "Higgs Boson Mass, Sparticle Spectrum and Little Hierarchy Problem in Extended MSSM," Phys. Rev. D 78 (2008) 055017, arXiv:0807.3055.
- [9] S. Heinemeyer and C. Muñoz, "Dark Matter in Supersymmetry," Universe 8 (2022) no. 8, 427.
- [10] I. Antoniadis, K. Benakli, and M. Quiros, "Finite Higgs mass without supersymmetry," New J. Phys. 3 (2001) 20, arXiv:hep-th/0108005.
- [11] Y. Hosotani, S. Noda, and K. Takenaga, "Dynamical gauge-Higgs unification in the electroweak theory," Phys. Lett. B 607 (2005) 276-285, arXiv:hep-ph/0410193.
- K. Agashe, R. Contino, and A. Pomarol, "The Minimal composite Higgs model," Nucl. Phys. B 719 (2005) 165-187, arXiv:hep-ph/0412089.
- [13] G. Couture, M. Frank, C. Hamzaoui, and M. Toharia, "Top and bottom partners, Higgs boson on the brane, and the tth signal," Phys. Rev. D 95 (2017) no. 9, 095038, arXiv:1704.02269.
- [14] L. D. Duffy and K. van Bibber, "Axions as Dark Matter Particles," New J. Phys. 11 (2009) 105008, arXiv:0904.3346.
- [15] N. Arkani-Hamed, A. G. Cohen, E. Katz, and A. E. Nelson, "The Littlest Higgs," JHEP 07 (2002) 034, arXiv:hep-ph/0206021.
- [16] T. Han, H. E. Logan, B. McElrath, and L.-T. Wang, "Phenomenology of the little Higgs model," Phys. Rev. D 67 (2003) 095004, arXiv:hep-ph/0301040.
- [17] M. Perelstein, M. E. Peskin, and A. Pierce, "Top quarks and electroweak symmetry breaking in little Higgs models," Phys. Rev. D 69 (2004) 075002, arXiv:hep-ph/0310039.
- [18] M. Schmaltz and D. Tucker-Smith, "Little Higgs review," Ann. Rev. Nucl. Part. Sci. 55 (2005) 229-270, arXiv:hep-ph/0502182.
- [19] B. A. Dobrescu and C. T. Hill, "Electroweak symmetry breaking via top condensation seesaw," Phys. Rev. Lett. 81 (1998) 2634-2637, arXiv:hep-ph/9712319.
- [20] R. S. Chivukula, B. A. Dobrescu, H. Georgi, and C. T. Hill, "Top Quark Seesaw Theory of Electroweak Symmetry Breaking," Phys. Rev. D 59 (1999) 075003, arXiv:hep-ph/9809470.
- [21] H. Collins, A. K. Grant, and H. Georgi, "The Phenomenology of a top quark seesaw model," Phys. Rev. D 61 (2000) 055002, arXiv:hep-ph/9908330.
- [22] H.-J. He, C. T. Hill, and T. M. P. Tait, "Top Quark Seesaw, Vacuum Structure and Electroweak Precision Constraints," Phys. Rev. D 65 (2002) 055006, arXiv:hep-ph/0108041.
- [23] P. Villanueva-Domingo, O. Mena, and S. Palomares-Ruiz, "A brief review on primordial black holes as dark matter," Front. Astron. Space Sci. 8 (2021) 87, arXiv:2103.12087.
- [24] J. Liu, X. Chen, and X. Ji, "Current status of direct dark matter detection experiments," Nature Phys. 13 (2017) no. 3, 212–216, arXiv:1709.00688.
- [25] M. Schumann, "Direct Detection of WIMP Dark Matter: Concepts and Status," J. Phys. G 46 (2019) no. 10, 103003, arXiv:1903.03026.
- [26] M. Misiaszek and N. Rossi, "Direct detection of dark matter: a critical review," arXiv:2310.20472.

- [27] J. M. Gaskins, "A review of indirect searches for particle dark matter," Contemp. Phys. 57 (2016) no. 4, 496–525, arXiv:1604.00014.
- [28] C. Pérez de los Heros, "Status, Challenges and Directions in Indirect Dark Matter Searches," Symmetry 12 (2020) no. 10, 1648, arXiv:2008.11561.
- [29] A. Boveia and C. Doglioni, "Dark Matter Searches at Colliders," Ann. Rev. Nucl. Part. Sci.
 68 (2018) 429–459, arXiv:1810.12238.
- [30] S. Argyropoulos, O. Brandt, and U. Haisch, "Collider Searches for Dark Matter through the Higgs Lens," Symmetry 13 (2021) no. 12, 2406, arXiv:2109.13597.
- [31] D. Perez Adan, H. Bahl, A. Grohsjean, V. M. Lozano, C. Schwanenberger, and G. Weiglein, "A new LHC search for dark matter produced via heavy Higgs bosons using simplified models," JHEP 08 (2023) 151, arXiv:2302.04892.
- [32] A. Arbey and F. Mahmoudi, "Dark matter and the early Universe: a review," Prog. Part. Nucl. Phys. 119 (2021) 103865, arXiv:2104.11488.
- [33] P. Fileviez Perez and M. B. Wise, "Baryon and lepton number as local gauge symmetries," Phys. Rev. D 82 (2010) 011901, arXiv:1002.1754. [Erratum: Phys.Rev.D 82, 079901 (2010)].
- [34] W. Chao, "Pure Leptonic Gauge Symmetry, Neutrino Masses and Dark Matter," Phys. Lett. B 695 (2011) 157-161, arXiv:1005.1024.
- [35] T. R. Dulaney, P. Fileviez Perez, and M. B. Wise, "Dark Matter, Baryon Asymmetry, and Spontaneous B and L Breaking," Phys. Rev. D 83 (2011) 023520, arXiv:1005.0617.
- [36] P. V. Dong and H. N. Long, "A simple model of gauged lepton and baryon charges," Phys. Int. 6 (2015) 23, arXiv:1010.3818.
- [37] P. Ko and Y. Omura, "Supersymmetric U(1)B x U(1)L model with leptophilic and leptophobic cold dark matters," Phys. Lett. B 701 (2011) 363–366, arXiv:1012.4679.
- [38] P. Fileviez Perez and M. B. Wise, "Breaking Local Baryon and Lepton Number at the TeV Scale," JHEP 08 (2011) 068, arXiv:1106.0343.
- [39] M. Duerr, P. Fileviez Perez, and M. B. Wise, "Gauge Theory for Baryon and Lepton Numbers with Leptoquarks," Phys. Rev. Lett. 110 (2013) 231801, arXiv:1304.0576.
- [40] P. Schwaller, T. M. P. Tait, and R. Vega-Morales, "Dark Matter and Vectorlike Leptons from Gauged Lepton Number," Phys. Rev. D 88 (2013) no. 3, 035001, arXiv:1305.1108.
- [41] M. Duerr and P. Fileviez Perez, "Baryonic Dark Matter," Phys. Lett. B 732 (2014) 101–104, arXiv:1309.3970.
- [42] P. Fileviez Pérez and H. H. Patel, "Baryon Asymmetry, Dark Matter and Local Baryon Number," Phys. Lett. B 731 (2014) 232-235, arXiv:1311.6472.
- [43] P. Fileviez Perez, S. Ohmer, and H. H. Patel, "Minimal Theory for Lepto-Baryons," Phys. Lett. B 735 (2014) 283–287, arXiv:1403.8029.
- [44] H.-S. Lee, "Muon g-2 anomaly and dark leptonic gauge boson," Phys. Rev. D 90 (2014) no. 9, 091702, arXiv:1408.4256.
- [45] M. Duerr and P. Fileviez Perez, "Theory for Baryon Number and Dark Matter at the LHC," Phys. Rev. D 91 (2015) no. 9, 095001, arXiv:1409.8165.

- [46] W.-F. Chang and J. N. Ng, "Study of Gauged Lepton Symmetry Signatures at Colliders," Phys. Rev. D 98 (2018) no. 3, 035015, arXiv:1805.10382.
- [47] S. Caron, J. A. Casas, J. Quilis, and R. Ruiz de Austri, "Anomaly-free Dark Matter with Harmless Direct Detection Constraints," JHEP 12 (2018) 126, arXiv:1807.07921.
- [48] E. Madge and P. Schwaller, "Leptophilic dark matter from gauged lepton number: Phenomenology and gravitational wave signatures," JHEP 02 (2019) 048, arXiv:1809.09110.
- [49] M. Carena, M. Quirós, and Y. Zhang, "Dark CP violation and gauged lepton or baryon number for electroweak baryogenesis," Phys. Rev. D 101 (2020) no. 5, 055014, arXiv:1908.04818.
- [50] W. Altmannshofer, J. Davighi, and M. Nardecchia, "Gauging the accidental symmetries of the standard model, and implications for the flavor anomalies," Phys. Rev. D 101 (2020) no. 1, 015004, arXiv:1909.02021.
- [51] J. A. Aguilar-Saavedra, J. A. Casas, J. Quilis, and R. Ruiz de Austri, "Multilepton dark matter signals," JHEP 04 (2020) 069, arXiv:1911.03486.
- [52] B. Fornal and B. Shams Es Haghi, "Baryon and Lepton Number Violation from Gravitational Waves," Phys. Rev. D 102 (2020) no. 11, 115037, arXiv:2008.05111.
- [53] E. Ma, "Gauged baryon number and dibaryonic dark matter," Phys. Lett. B 813 (2021) 136066, arXiv:2011.13887.
- [54] D. Restrepo, A. Rivera, and W. Tangarife, "Dirac dark matter, neutrino masses, and dark baryogenesis," Phys. Rev. D 106 (2022) no. 5, 055021, arXiv:2205.05762.
- [55] J. Bosch, Z. Delgado, B. Fornal, and A. Leon, "Gravitational wave signatures of gauged baryon and lepton number," Phys. Rev. D 108 (2023) no. 9, 095014, arXiv:2306.00332.
- [56] P. Fileviez Pérez, C. Murgui, and A. D. Plascencia, "Neutrino-Dark Matter Connections in Gauge Theories," Phys. Rev. D 100 (2019) no. 3, 035041, arXiv:1905.06344.
- [57] C. S. Aulakh and R. N. Mohapatra, "Implications of Supersymmetric SO(10) Grand Unification," Phys. Rev. D 28 (1983) 217.
- [58] R. N. Mohapatra and R. E. Marshak, "Local B-L Symmetry of Electroweak Interactions, Majorana Neutrinos and Neutron Oscillations," Phys. Rev. Lett. 44 (1980) 1316–1319. [Erratum: Phys.Rev.Lett. 44, 1643 (1980)].
- [59] T. E. Clark, T.-K. Kuo, and N. Nakagawa, "A SO(10) SUPERSYMMETRIC GRAND UNIFIED THEORY," Phys. Lett. B 115 (1982) 26–28.
- [60] C. S. Aulakh, K. Benakli, and G. Senjanovic, "Reconciling supersymmetry and left-right symmetry," Phys. Rev. Lett. 79 (1997) 2188-2191, arXiv:hep-ph/9703434.
- [61] B. Bajc, A. Melfo, G. Senjanovic, and F. Vissani, "The Minimal supersymmetric grand unified theory. 1. Symmetry breaking and the particle spectrum," Phys. Rev. D 70 (2004) 035007, arXiv:hep-ph/0402122.
- [62] C. S. Aulakh, A. Melfo, and G. Senjanovic, "Minimal supersymmetric left-right model," Phys. Rev. D 57 (1998) 4174-4178, arXiv:hep-ph/9707256.
- P. N. Pandita, "Particle mass limits in minimal and nonminimal supersymmetric models," Pramana 51 (1998) 169–180, arXiv:hep-ph/9806334.

- [64] R. Kuchimanchi and R. N. Mohapatra, "No parity violation without R-parity violation," Phys. Rev. D 48 (1993) 4352-4360, arXiv:hep-ph/9306290.
- [65] Y. S. Jeong, C. S. Kim, and H.-S. Lee, "Constraints on the U(1)_L gauge boson in a wide mass range," Int. J. Mod. Phys. A **31** (2016) no. 11, 1650059, arXiv:1512.03179.
- [66] A. Hook, E. Izaguirre, and J. G. Wacker, "Model Independent Bounds on Kinetic Mixing," Adv. High Energy Phys. 2011 (2011) 859762, arXiv:1006.0973.
- [67] M. Carena, A. Daleo, B. A. Dobrescu, and T. M. P. Tait, "Z' gauge bosons at the Tevatron," Phys. Rev. D 70 (2004) 093009, arXiv:hep-ph/0408098.
- [68] S. Patra, W. Rodejohann, and C. E. Yaguna, "A new B L model without right-handed neutrinos," JHEP 09 (2016) 076, arXiv:1607.04029.
- [69] G. Belanger, F. Boudjema, A. Pukhov, and A. Semenov, "micrOMEGAs_3: A program for calculating dark matter observables," Comput. Phys. Commun. 185 (2014) 960–985, arXiv:1305.0237.
- [70] F. Staub, "SARAH," arXiv:0806.0538.
- [71] A. Belyaev, N. D. Christensen, and A. Pukhov, "CalcHEP 3.4 for collider physics within and beyond the Standard Model," Comput. Phys. Commun. 184 (2013) 1729–1769, arXiv:1207.6082.
- [72] W. Porod and F. Staub, "SPheno 3.1: Extensions including flavour, CP-phases and models beyond the MSSM," Comput. Phys. Commun. 183 (2012) 2458-2469, arXiv:1104.1573.
- [73] Planck, N. Aghanim et al., "Planck 2018 results. VI. Cosmological parameters," Astron. Astrophys. 641 (2020) A6, arXiv:1807.06209. [Erratum: Astron.Astrophys. 652, C4 (2021)].
- [74] M. W. Goodman and E. Witten, "Detectability of Certain Dark Matter Candidates," Phys. Rev. D 31 (1985) 3059.
- [75] R. Essig, "Direct Detection of Non-Chiral Dark Matter," Phys. Rev. D 78 (2008) 015004, arXiv:0710.1668.
- [76] P. Fileviez Pérez, E. Golias, R.-H. Li, C. Murgui, and A. D. Plascencia, "Anomaly-free dark matter models," Phys. Rev. D 100 (2019) no. 1, 015017, arXiv:1904.01017.
- [77] S. Bhattacharya, P. Ghosh, N. Sahoo, and N. Sahu, "Mini Review on Vector-Like Leptonic Dark Matter, Neutrino Mass, and Collider Signatures," Front. in Phys. 7 (2019) 80, arXiv:1812.06505.
- [78] C. Murgui Galvez, Phenomenological and cosmological aspects of electroweak models beyond the Standard Model. PhD thesis, Valencia U., 2020.
- [79] LUX, C. F. P. da Silva, "Dark Matter Searches with LUX," in 52nd Rencontres de Moriond on Very High Energy Phenomena in the Universe, pp. 199–209. 2017. arXiv:1710.03572.
- [80] XENON, E. Aprile et al., "Physics reach of the XENON1T dark matter experiment," JCAP 04 (2016) 027, arXiv:1512.07501.
- [81] XENON, E. Aprile et al., "Dark Matter Search Results from a One Ton-Year Exposure of XENON1T," Phys. Rev. Lett. 121 (2018) no. 11, 111302, arXiv:1805.12562.
- [82] LZ, J. Aalbers et al., "First Dark Matter Search Results from the LUX-ZEPLIN (LZ) Experiment," Phys. Rev. Lett. 131 (2023) no. 4, 041002, arXiv:2207.03764.

- [83] XENON, E. Aprile et al., "The XENONnT Dark Matter Experiment," arXiv:2402.10446.
- [84] H.E.S.S., F. Aharonian et al., "Discovery of very-high-energy gamma-rays from the galactic centre ridge," Nature 439 (2006) 695–698, arXiv:astro-ph/0603021.
- [85] PAMELA, O. Adriani et al., "An anomalous positron abundance in cosmic rays with energies 1.5-100 GeV," Nature 458 (2009) 607-609, arXiv:0810.4995.
- [86] P. Blasi and P. D. Serpico, "High-energy antiprotons from old supernova remnants," Phys. Rev. Lett. 103 (2009) 081103, arXiv:0904.0871.
- [87] A. W. Strong, R. Diehl, H. Halloin, V. Schoenfelder, L. Bouchet, P. Mandrou, F. Lebrun, and R. Terrier, "Gamma-ray continuum emission from the inner galactic region as observed with integral/spi," Astron. Astrophys. 444 (2005) 495, arXiv:astro-ph/0509290.
- [88] VERITAS, G. Maier, "Observation of Galactic Gamma-ray Sources with VERITAS," AIP Conf. Proc. 1085 (2009) no. 1, 187–190, arXiv:0810.0515.
- [89] D. J. Thompson, "Gamma ray astrophysics: the EGRET results," Rept. Prog. Phys. 71 (2008) 116901, arXiv:0811.0738.
- [90] A. Birkedal, K. T. Matchev, M. Perelstein, and A. Spray, "Robust gamma ray signature of WIMP dark matter," arXiv:hep-ph/0507194.
- [91] L. Bergstrom, T. Bringmann, M. Eriksson, and M. Gustafsson, "Gamma rays from Kaluza-Klein dark matter," Phys. Rev. Lett. 94 (2005) 131301, arXiv:astro-ph/0410359.
- [92] M. Duerr, P. Fileviez Perez, and J. Smirnov, "Gamma Lines from Majorana Dark Matter," Phys. Rev. D 93 (2016) 023509, arXiv:1508.01425.
- [93] Fermi-LAT, W. B. Atwood et al., "The Large Area Telescope on the Fermi Gamma-ray Space Telescope Mission," Astrophys. J. 697 (2009) 1071–1102, arXiv:0902.1089.
- [94] H.E.S.S., A. Abramowski et al., "Search for Photon-Linelike Signatures from Dark Matter Annihilations with H.E.S.S.," Phys. Rev. Lett. 110 (2013) 041301, arXiv:1301.1173.
- [95] CTA Consortium, B. S. Acharya et al., Science with the Cherenkov Telescope Array. WSP, 11, 2018. arXiv:1709.07997.
- [96] H. H. Patel, "Package-X: A Mathematica package for the analytic calculation of one-loop integrals," Comput. Phys. Commun. 197 (2015) 276–290, arXiv:1503.01469.
- [97] M. Duerr, P. Fileviez Perez, and J. Smirnov, "Simplified Dirac Dark Matter Models and Gamma-Ray Lines," Phys. Rev. D 92 (2015) no. 8, 083521, arXiv:1506.05107.
- [98] HERD, P. Betti, "The HERD experiment: new frontiers in detection of high energy cosmic rays," PoS TAUP2023 (2024) 142.
- [99] AMEGO Team, R. Caputo, M. Meyer, and M. Sanchez-Conde, "AMEGO: Dark Matter Prospects," PoS ICRC2017 (2018) 910.