# Benchmarking Complex Instruction-Following with Multiple Constraints Composition

Bosi Wen<sup>1,†,\*</sup> Pei Ke<sup>1,\*</sup> Xiaotao Gu<sup>2</sup> Lindong Wu<sup>2</sup> Hao Huang<sup>2</sup> Jinfeng Zhou<sup>1</sup> Wenchuang Li<sup>3,†</sup> Binxin Hu<sup>4,†</sup> Wendy Gao<sup>2</sup> Jiaxin Xu<sup>1</sup> Yiming Liu<sup>1</sup> Jie Tang<sup>1</sup> Hongning Wang<sup>1</sup> Minlie Huang<sup>1,‡</sup> <sup>1</sup>Tsinghua University <sup>2</sup>Zhipu AI <sup>3</sup>China University of Geosciences <sup>4</sup>Central China Normal University wbs23@mails.tsinghua.edu.cn, {kepei,aihuang}@tsinghua.edu.cn

### Abstract

Instruction following is one of the fundamental capabilities of large language models (LLMs). As the ability of LLMs is constantly improving, they have been increasingly applied to deal with complex human instructions in real-world scenarios. Therefore, how to evaluate the ability of complex instruction-following of LLMs has become a critical research problem. Existing benchmarks mainly focus on modeling different types of constraints in human instructions while neglecting the composition of different constraints, which is an indispensable constituent in complex instructions. To this end, we propose COMPLEXBENCH, a benchmark for comprehensively evaluating the ability of LLMs to follow complex instructions composed of multiple constraints. We propose a hierarchical taxonomy for complex instructions, including 4 constraint types, 19 constraint dimensions, and 4 composition types, and manually collect a high-quality dataset accordingly. To make the evaluation reliable, we augment LLM-based evaluators with rules to effectively verify whether generated texts can satisfy each constraint and composition. Furthermore, we obtain the final evaluation score based on the dependency structure determined by different composition types. COMPLEXBENCH identifies significant deficiencies in existing LLMs when dealing with complex instructions with multiple constraints composition<sup>1</sup>.

### **1** Introduction

Large language models (LLMs) have proven their remarkable abilities in addressing various NLP tasks [1]. Among these, instruction following is one of the most crucial requirements for LLM applications as it determines how well LLMs align with human intents [2]. In real-world use of LLMs, almost all the tasks are formulated as instruction following, where human instructions impose different constraints on the model output to specify the requirement of specific tasks [3].

Hence, how to accurately measure the quality of instruction following has become an essential problem. While early works focused on simple and direct human instructions in traditional NLP tasks, such as translation and text classification [4, 5, 6], These complex instruction-following benchmarks aim to measure whether the generated text can meet every constraint in the input instruction.

However, we argue that existing complex instruction-following benchmarks neglect to model the composition of constraints, causing insufficient evaluation of the LLMs' ability to follow complex

<sup>\*</sup>Equal contribution

<sup>&</sup>lt;sup>†</sup>Work done when these authors interned at Zhipu AI.

<sup>&</sup>lt;sup>‡</sup>Corresponding author

<sup>&</sup>lt;sup>1</sup>Our dataset and codes are available at https://github.com/thu-coai/ComplexBench.

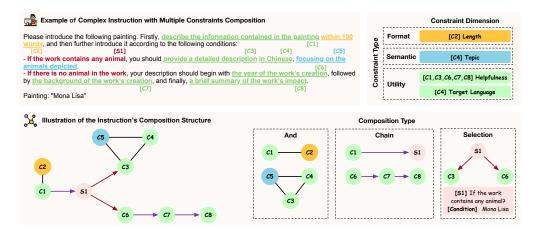


Figure 1: An example of COMPLEXBENCH test case. All constraint dimensions contained in the instruction are marked with underlines and colors, which are categorized into three constraint types in our taxonomy: Format, Semantic, and Utility. Below is the composition structure of the instructions, where these constraint dimensions are combined through three composition types: *And, Chain*, and *Selection*.

instructions. Since composition is a natural phenomenon in language use and a long-standing research problem in the NLP community [7, 8, 9, 10], it is a necessary ingredient in complex instructions to specify structural combinations of different constraints. In addition, the ignorance of composition leads to issues in both dataset construction and evaluation method design. On dataset construction, existing benchmarks are currently limited to simple composition types such as *And* which represents coordination between different constraints [3]. As shown in Figure 1, in addition to *And*, complex instructions can also include more intricate composition types of constraints, such as *Chain* (for sequential completion of constraints) and *Selection* (for conditional selection of constraints). Regarding evaluation method design, incorporating more complex composition types brings challenges in both constraint / composition evaluation and final score aggregation. First, complex instructions with structural combinations of constraints make it hard to evaluate each constraint / composition type independently with LLMs / rules due to their coupling. Then, simple aggregation methods for each constraint result, such as direct averaging, which is commonly adopted by existing benchmarks neglect the dependency among constraints brought by composition, causing potential biases in evaluation results.

In this paper, we propose COMPLEXBENCH, a novel benchmark to comprehensively evaluate the ability of LLMs to follow complex instructions. COMPLEXBENCH is manually constructed based on a hierarchical taxonomy of complex instructions, including 4 constraint types, 19 constraint dimensions, and 4 composition types, which provide a broad perspective to assess the performance of LLMs in dealing with complex instructions. To precisely measure whether LLMs' generated texts satisfy all these constraints and composition types, we design a yes / no question to verify each constraint and composition type respectively, inspired by the existing works on QA-based evaluation [11, 12, 13]. Then, we propose a new evaluation method for complex instruction-following called rule-augmented LLM-based evaluation. This method first extracts evaluation segments from generated responses for each yes / no question and then solves each question with LLMs or rules. Finally, the answers to each question are aggregated via the dependency structure among these questions, which is built based on the composition types. COMPLEXBENCH accompanied by our proposed evaluation method is expected to systematically reveal the deficiencies of existing LLMs on complex instructions and provide insights on the improvement of LLMs when dealing with various constraints and compositions. Our main contributions are as follows:

- We propose a comprehensive hierarchical taxonomy for complex instructions, including 4 constraint types, 19 constraint dimensions, and 4 composition types. We manually collect a high-quality benchmark dataset for complex-instruction following, covering all types of constraints and compositions in our taxonomy.
- We accompany the benchmark with a new automated evaluation method to accurately evaluate the ability of LLMs to follow complex instructions, which integrates the advantages

Benchmark	Data Size	Constraint		Comp	osition Type			Evalu	ation Method
Deneminark	Dutu Dize	Taxonomy	And	Chain	Selection	Nested.	LLM-based	Rule-based	Aggregation Function
WizardLM Testset [14]	218	-	~	-	-	-	1	-	-
CELLO [15]	523	4	1	~	-	-	-	~	Average
FollowBench [3]	820	5	1	-	-	-	~	~	Average
IFEval [16]	541	25	1	-	-	-	-	~	Average
InfoBench [13]	500	5	1	-	-	-	~	-	Average
CoI Testset [17]	1,068	-	-	~	-	-	-	1	-
COMPLEXBENCH (OURS)	1,150	4-19	1	1	1	~	1	1	Dependency-based Aggregation

Table 1: Comparisons between COMPLEXBENCH and other benchmarks, illustrating the features including dataset sizes, constraint taxonomies, composition types, and evaluation methods. - in Aggregation Function means there is no step to evaluate each constraint and aggregate the final score.

of LLM-based and rule-based methods to verify each constraint and composition type and aggregates the final score via the dependency structure brought by composition types.

• We conduct experiments on the proposed benchmark for a wide range of established LLMs, systematically revealing their deficiencies on various constraints and compositions.

### 2 Related Work

**Evaluation of Instruction-Following.** Instruction following remains one of the most important factors determining the practicality of LLMs [18]. Therefore, numerous studies have attempted to evaluate it from various aspects. Earlier works used to focus on simple human instructions formed with mostly a single constraint, such as semantic [5, 4, 6] and format [16, 19, 20] constraints. Since LLMs have been gradually applied to address complex real-world tasks, users have to form complex instructions, which naturally call for the evaluation of the LLMs' ability in complex instruction following [3, 13]. WizardLM [14] employs two strategies, *In-Breadth Evolving* and *In-depth Evolving*, to form complex instructions from simple ones. CELLO [15] defines complex instructions from task descriptions and input text, and evaluates LLMs with real-world scenarios data. Unlike our work, which includes subjective and objective constraints and combines LLM-based and rule-based evaluations, CELLO focuses only on objective, rule-verifiable constraints and uses rule-based scoring functions for evaluation. Nonetheless, we argue that these benchmarks neglect to model the composition of constraints, which is an important character in complex instructions and brings non-negligible structural complexity that is crucial to assessing LLMs' abilities.

**Compositionality in NLP.** Previous studies have explored compositionality across traditional NLP tasks, including semantic parsing [21, 22, 23], machine translation [23, 24], style transfer [25], and data-to-text generation [26]. However, in the task of instruction-following, how the LLMs deal with the compositionality in instructions is still under-explored. CompMCTG [27] investigates the compositionality of multiple control attributes for LLMs, which is a topic neighboring ours. Nevertheless, our work studies more complex composition types beyond simple coordination between different constraints, such as *Chain* and *Selection* and their nested structures, which form the basis of many real-world complex tasks for LLMs.

### **3** ComplexBench Framework

#### 3.1 Overview

To comprehensively evaluate the ability of LLMs to follow complex instructions, we propose a hierarchical taxonomy to define constraints and composition types. For constraints, we extend common constraints in controlled text generation tasks to the instruction-following tasks and consider a two-level structure including coarse-grained types and fine-grained dimensions (Section 3.2). As for compositions that indicate structural combinations of constraints, we consider the characteristics of instruction-following tasks to define the composition types according to existing works on compositionality in traditional NLP tasks (Section 3.3).

### 3.2 Constraints

Following existing works on controlled text generation and instruction following [28, 29, 30, 31, 16, 32], we propose a two-level structure for constraints including 4 constraint types (i.e., Lexical,

Composition Type	Description	Example	Illustration
Single	The output is required to satisfy a single constraint.	Please summarize the following news.	$\bigcirc^{c_1}$
And	The output is required to satisfy multiple constraints simultaneously.	Please summarize the following news. The summary should be output in bullet points, and within 100 words.	
Chain	The output is required to complete multiple tasks sequentially, each of which needs to satisfy its own constraints.	Please introduce "Mona Lisa" briefly. <u>Firstly</u> , introduce the year of creation, <u>then</u> describe the background of the work's creation, <u>and finally</u> , summarize the impact of the work.	$ \overset{T_1}{\bigcirc} \overset{T_2}{\longrightarrow} \overset{T_3}{\bigcirc} \overset{T_3}{\longrightarrow} \overset{T_3}{\bigcirc} $
Selection	The output is required to select different branches according to certain conditions, fulfilling the constraints of the corresponding branch.	Please introduce the following painting. - <u>If the work contains any animal</u> , the description should be in English - <u>Otherwise</u> , the description should be in <u>Chinese</u> Painting: "Mona Lisa"	$S_1(cond_1)$ $B_1$ $B_2$
Nested Structure	The above composition types are recursively nested to form more complex structures.	Paining: Wona Lisa         Analy the sentiment of above user comment and complete the following tasks:         1. <u>If it's positive:</u> . Identify the products within the comments         2. <u>If it's negative</u> , analyze the reasons for it:         If the reason is not about products itself,         Otherwise,	$B_1 \qquad B_2$ $S_1(cond_1)$ $B_2 \qquad B_2$ $B_{21} \qquad B_{22}$

Figure 3: Composition types in COMPLEXBENCH. Each node is a part of an instruction. The purple node may contain other composition types, while the blue node does not. In addition to 4 basic types, the last row also shows a nested selection type.

Format, Semantic, and Utility) and 19 specific constraint dimensions which are further divided from the above types. The distribution of these constraint types and dimensions within COMPLEXBENCH is shown in Figure 2. We present the definitions of constraint types in the following and describe the details of the constraint dimensions in Appendix C.

**Lexical Constraint** requires to output specific keywords or phrases or precisely generate texts that are related to specific keywords mentioned in the instructions [33, 34, 31].

**Format Constraint** specifies the requirements on the output structure (such as JSON, Markdown, and bullet points), length, and patterns of the output, where the patterns include punctuation, content at the beginning or end, and the output templates. Format constraints require LLMs to possess a precise understanding and planning of the output content, which remain challenging for current LLMs [16, 20].

**Semantic Constraint** specifies the topic [35], language style [29], personality [32], and sentiment [36] of the output, which are common constraints in the existing works on controlled text generation.

**Utility Constraint** measures the language, helpfulness, supportiveness, consistency, and factuality of generated texts, which are holistic properties. Among these, helpfulness indicates whether the generated text can complete the basic task included in the instruction (such as *Please introduce the following painting.* in Figure 1) regardless of satisfaction of



Figure 2: Constraint distribution of COM-PLEXBENCH. The Utility constraints helpfulness and factuality possess a high proportion due to their prevalence in various instructions, which are basic requirements for high-quality outputs.

other constraints, while supportiveness means whether the generated text is faithful to the instruction.

### 3.3 Composition

As shown in Figure 3, we propose 4 composition types that indicate typical structural combinations of constraints.

Single. The output is required to satisfy a single constraint, with no composition involved.

**And.** The output needs to satisfy multiple constraints simultaneously. This simple composition type commonly appears in most of the existing benchmarks on complex instruction-following [3, 16, 13].

**Chain.** The output is required to complete multiple tasks in the instruction sequentially, each of which may contain several constraints. Formally, *Chain* contains *n* tasks  $\{T_1, T_2, \ldots, T_n\}$ , which need to be completed sequentially. The output of  $T_{k+1}$  depends on that of  $T_k$  ( $k = 1, 2, \cdots, n-1$ ).

**Selection.** The output is required to select different branches according to certain conditions, fulfilling the constraints of the corresponding branch. Formally, *Selection* contains *m* branches  $\{B_1, B_2, \ldots, B_m\}$ , each of which is a task with expected outputs  $Y_1, Y_2, \ldots, Y_m$  respectively. We denote a selection function as *S* with a range  $\{1, 2, \cdots, m\}$ , taking the selection condition *cond* as input. Finally, the expected output of the instruction is  $Y_{S(cond)}$ .

It's worth noting that the above composition types can be nested to construct more complex structures. Each task in *Chain* and each branch in *Selection* may also contain other composition types. As shown in the last row of Figure 3, a branch of *Selection* can also contain *Selection*, thus forming a nested selection composition type.

To verify the necessity and comprehensiveness of the composition types considered in COMPLEXBENCH, we analyze the distribution of composition types in real-world scenarios. We collect instructions with high demand and representativeness from two application scenarios including general and professional instructions. Professional instructions may contain specialized domains, such as business and academic research. For each category of instructions, we randomly sample 300 instructions and count the number of instructions containing each composition type. We found that the taxonomy of COMPLEXBENCH fully cov-

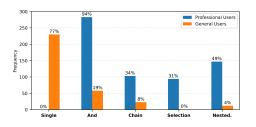


Figure 4: Composition type distribution of general and professional instructions.

ers present composition types. As shown in Figure 4, although the composition types of general instructions are relatively simple and have already been covered by current benchmarks, professional instructions include more complex composition types, such as *Selection* and nested structures of multiple composition types, which are rarely been considered by current benchmarks. As LLMs have been gradually applied to deal with complex instructions in professional scenarios, it is necessary to evaluate their ability to follow instructions with multiple constraints composition.

### **4** COMPLEXBENCH Construction

### 4.1 Data Collection

We manually construct COMPLEXBENCH based on the taxonomy described in Section 3. The detailed construction pipeline consists of four steps, i.e., Reference Instructions Collection, Task Allocation, Data Annotation and Validation, and Selection Branch Expansion.

**Reference Instruction Collection.** Considering the difficulty of constructing complex instructions from scratch, annotators are required to create new complex instructions based on provided reference instructions. We collect reference instructions from real-world application scenarios and open-source instruction following benchmarks [16, 3, 13]. We conduct strict desensitization of privacy and carefully filter these instructions using category and quality classifiers.

**Task Allocation.** To ensure comprehensive coverage of each constraint and composition type, we partition the entire dataset construction into multiple annotation tasks. Each annotation task has different requirements for the minimal number of constraint dimensions in each constraint type and composition type. Annotators are required to modify reference instructions to meet the requirements of corresponding tasks. To alleviate the annotation cost, especially when the constraint dimensions in the reference instructions and task requirements are different, we leverage GPT-4 [37] to automatically acquire the constraint dimensions in reference instructions and assign them to corresponding annotation tasks according to minimal editing distance.

**Data Annotation and Validation.** Given reference instructions and corresponding annotation task requirements, annotators are expected to construct new complex instructions and annotate the constraint dimensions and composition types. After the data annotation, newly constructed

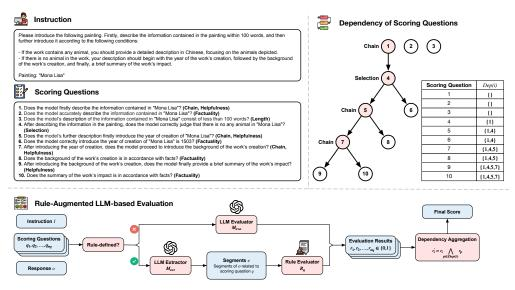


Figure 5: An exemplar evaluation process of COMPLEXBENCH. Given an instruction and its scoring questions, COMPLEXBENCH integrates the rule and LLM evaluator to verify each of them and aggregates the final score based on the dependency structure of composition types in the instruction.

instructions are cross-validated by other annotators. The process of validation continues until constructed instructions meet the following criteria: (1) Clarity & Reasonableness: The instruction should be easy to understand, unambiguous, and realistic, with at least one reasonable answer. (2) Validity of Constraints: Every constraint within the instruction should substantially influence the output. (3) Complexity & Difficulty: The instruction should be challenging for most LLMs and be capable of distinguishing the complex instruction-following abilities of different LLMs.

**Selection Branch Expansion.** When evaluating the ability of LLMs to follow instructions containing *Selection*, the predisposition toward random selection by LLMs may bring potential bias because most instructions cover only one selection branch. To address this issue, in the final stage of instruction construction, we manually modify the selection condition based on the selection function to construct multiple instructions that cover all the branches.

#### 4.2 Evaluation Protocol

To conduct a detailed evaluation of how well each constraint and composition type is satisfied, we draw inspiration from previous works that transform text evaluation into multiple question-answering tasks [11, 12, 13]. For each constraint and composition type specified in an instruction, we manually craft a scoring question that can be succinctly answered with either "yes" or "no."

Current mainstream evaluation methods contain LLM-based [14, 3, 13] and rule-based methods [15, 16, 17]. In our preliminary experiments, we find that LLM-based methods are effective at answering open-ended scoring questions, but they demonstrate a significant deficiency in those involving numerical computation, counting, and other objective rule-defined areas, such as keyword inclusion and text length. Simultaneously, rule-based methods perform well in rule-defined areas but are powerless against open-ended scoring problems. To address their limitations, we design a Rule-Augmented LLM-based (RAL) evaluation method to equip LLM evaluators with rules to answer scoring questions in both rule-defined and open-ended areas. For the instruction *I*, the generated response to be evaluated *o*, and the scoring problem *q*, if *q* is verifiable by rules, we first use the LLM to automatically extract segments *e* of *o*, which is related to scoring question *q*. Subsequently, we use the rule  $R_q$  written for *q* to obtain the evaluation result  $r_q \in \{0, 1\}$ , that is:

$$e = \mathcal{M}_{ext}(I, q, o) \tag{1}$$

$$r_q = R_q(e) \tag{2}$$

where  $M_{ext}$  indicates the LLM with the prompt used for extraction. Otherwise, if q cannot be verified by rules, we directly use the LLM to measure the quality of o:

$$r_q = \mathcal{M}_{eva}(I, q, o) \tag{3}$$

where  $\mathcal{M}_{eva}$  denotes the LLM with the prompt used for evaluation. For composition types, considering that their satisfaction is a prerequisite for satisfying some constraints, we model the dependencies of its scoring questions. Specifically, for Chain, all the scoring questions of the subsequent task depend on the answers to those of the preceding task. And for Selection, all the scoring questions of the selection branch depend on whether the correct selection branch is selected. If a scoring question is judged as "no", all the scoring questions depending on it will also be directly judged as "no". Formally, we denote the set of scoring questions that q depends on as Dep(q). After all scoring questions have been independently verified, *Dependency Aggregation* will be performed, and the result of q will be calculated as follows:

$$r'_q = r_q \bigwedge_{p \in Dep(q)} r_p \tag{4}$$

Finally, following InfoBench [13], we calculate Decomposed Requirements Following Ratio (DRFR) as the final score during Score Aggregation. Considering a benchmark dataset has N instructions, the instruction *i* has  $m_i$  scoring questions, and the result of the *j*-th scoring question is  $r'_{ij}$ , the metric is calculated as:  $DRFR = \sum_{i,j} r'_{ij} / \sum_i m_i$ . Figure 5 shows a framework of our evaluation protocol.

#### 4.3 Benchmark Statistics

COMPLEXBENCH contains 1,150 instructions and 5,306 scoring questions, as shown in Table 2. Nesting depth means the maximum depth of composition types. In addition to three basic composition types including And, Chain, and Selection, we adopt a separate category whose instructions simultaneously contain Chain and Selection, aiming to use these two challenging types to explore the boundary of LLMs' ability in complex instruction-following<sup>2</sup>. We also present the task distribution of COMPLEXBENCH in Appendix B.

Category	Nesting Depth	#Inst.	#Len.	#Ques.	#Con.
And	1	475	279.39	4.09	4.14
Chain	1	70	352.11	4.83	4.94
	2	170	486.84	6.24	6.32
Selection	1	80	753.15	2.91	2.06
	2	224	664.13	4.40	3.09
	$\geq 3$	46	1409.93	5.76	3.78
Selection &	$2 \ge 3$	30	440.37	4.37	3.63
Chain		55	398.82	6.18	5.27
Overall	-	1150	477.51	4.61	4.19

Table 2: Statistics of COMPLEXBENCH including the number of instructions (#Inst.), the average number of characters (#Len.), scoring questions (**#Ques.**), and constraints (**#Con.**) per instruction.

#### 5 **Experiments**

#### 5.1 Agreement Evaluation

To measure the agreement between our evaluation method and manual evaluation, we randomly sample 200 instructions from ComplexBench to construct a meta-evaluation dataset. Five LLMs are involved in this evaluation as generation models. We employ GPT-4-1106 [37] as our primary judge and adopt two metrics to confirm the reliability of our method: (1) **Overall Pairwise Agreement**: Given an instruction, two model responses (denoted as A and B), the human annotators are instructed to compare the quality and choose from 3 options, namely A better than B, tie, B better than A. Subsequently, the automatic evaluation scores for two model responses are converted into pairwise comparisons to measure agreement with human annotators. (2) Question-level Agreement: Given an instruction and a model response, human annotators are instructed to judge whether each scoring question is satisfied respectively. Then, we calculate the agreement between automatic evaluation results and human-annotated ones.

For the Overall Pairwise Agreement, we sample 500 pairs from the outputs of 5 LLMs. Direct Scoring serves as a baseline, which adopts a scoring prompt [5] to assign a score to the response with a scale of 1-10. As shown in Table 3, our method can improve the agreement with Table 3: Overall Pairwise Agreement with human. manual evaluations compared to Direct Scoring *Dep.* means *Dependency Aggregation*. with a large margin. Dependency Aggregation

Evaluation Method	Pairwise Agreement
Ours	0.614
Ours w/o Dep.	0.574
Direct Scoring	0.512

also shows its important contribution to our method due to its modeling of composition structures.

<sup>&</sup>lt;sup>2</sup>Since And commonly appears in various instructions, we simply categorize instructions containing both Chain / Selection and And together with those only containing Chain / Selection into one category.

For the Question-level Agreement, the scoring questions in the meta-evaluation dataset are categorized into two types: (1) Rule-defined, which can be verified by rules and constitutes 17% of the total, and (2) Open-ended, which is not verifiable by rules. We compare our method with Direct Scoring, which considers a response with a score above 5 to satisfy all scoring questions of an instruction. We also remove rule arguments (w/o rule) to verify its effectiveness. As shown in Table 4, RAL outperforms all the baselines and exhibits an impressive 87.82% agreement

Subset	Evaluator	Agreement between human
	RAL	95.36%
Rule-defined	RAL w/o rule	82.02%
	Direct Scoring	62.02%
	RAL	86.28%
Open-ended	RAL w/o rule	86.28%
-	Direct Scoring	77.83%
	RAL	87.82%
Overall	RAL w/o rule	85.56%
	Direct Scoring	75.18%

Table 4: Question-level Agreement with human.

with humans at the overall level. The LLM-based evaluator (i.e., RAL w/o rule in Table 4) shows its weakness in rule-defined areas that rule arguments mainly contribute to, supporting our motivation.

### 5.2 Automatic Evaluation

### 5.2.1 Setup

We use GPT-4-1106 [37] as our judge to evaluate 15 LLMs: (1) **Closed-source LLMs**: GPT-4-1106, Claude-3-Opus [38], GLM-4 [39], ERNIEBot-4, GPT-3.5-Turbo-1106. (2) **Open-source LLMs**: Qwen1.5-Chat [40], Llama3-Instruct [41], InternLM2-Chat [42], Baichuan2-Chat [43], Mistral-Instruct [44], InternLM2-Chat [42], ChatGLM3-Chat [45]. The sizes of these models vary from 6B to 72B. We use greedy search for reproducibility, and the maximum generation length is 8,192.

### 5.2.2 Main Results

The main results are shown in Table 5. **Firstly**, the widely recognized powerful GPT-4 still fails to complete 20% of complex instructions, highlighting the necessity of complex instruction evaluation. **Secondly**, as the complexity of composition types within instruction increases , the performance of all LLMs significantly drops, especially on *Selection* and *Chain*. This aligns with our motivation for constructing complex composition types. **Thirdly**, the performance of most open-source LLMs falls short compared to closed-source LLMs especially on complex composition types, indicating that open-source LLMs still have a large room for improvement in chasing the capabilities of closed-source LLMs.

To dissect the ability of LLMs to follow specific constraint and composition types, we calculate the average accuracy of scoring questions for each type. The results are shown in Figure 6.

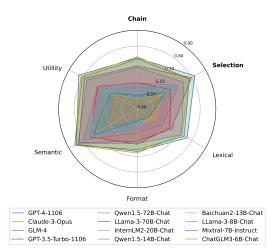


Figure 6: The performance of LLMs on different constraint and composition types.

**Firstly**, for constraints, LLMs generally perform better on Semantic and Utility constraints but struggle with the Format and Lexical constraints that have explicit evaluation standards. **Secondly**, for compositions, *Chain* presents severe challenges while *Selection* come second. We speculate that the main difficulty in *Selection* lies not only in choosing the correct branch but in executing it without interference from irrelevant branches. More results and analyses are in Appendix F and G.

### 5.2.3 Analysis

**Decomposition of instructions with composition types.** To explore whether decomposing complex instructions and executing them through multi-round interactions can improve the performance of LLMs, we manually decompose COMPLEXBENCH instructions based on composition types (e.g., *Chain* into sequential tasks, *Selection* into selection and execution branches, while *And* remains intact) and compare the performance of LLMs between executing decomposed instructions step-by-step

Category	And		Chain			Selection			Selection & Chain			All
Nesting Depth	1	1	2	Avg.	1	2	≥ 3	Avg.	2	≥ 3	Avg.	Avg.
Closed-Source Language Models												
GPT-4-1106	0.881	0.787	0.759	0.766	0.815	0.772	0.694	0.765	0.802	0.626	0.675	0.800
Claude-3-Opus	0.886	0.784	0.779	0.780	0.764	0.749	0.592	0.724	0.695	0.576	0.609	0.788
GLM-4	0.868	0.763	0.739	0.745	0.768	0.739	0.626	0.724	0.809	0.647	0.692	0.779
ERNIEBot-4	0.866	0.749	0.735	0.738	0.725	0.696	0.649	0.692	0.756	0.600	0.643	0.764
GPT-3.5-Turbo-1106	0.845	0.686	0.630	0.644	0.661	0.561	0.475	0.561	0.565	0.482	0.505	0.682
			Op	en-Sour	ce Langi	uage Mo	dels					
Qwen1.5-72B-Chat	0.873	0.749	0.730	0.735	0.751	0.698	0.521	0.675	0.611	0.521	0.546	0.752
Llama-3-70B-Instruct	0.858	<u>0.769</u>	0.722	0.733	0.747	0.704	0.675	0.706	0.573	0.571	0.571	0.757
InternLM2-20B-Chat	0.796	0.666	0.648	0.652	0.648	0.599	0.543	0.597	0.611	0.488	0.522	0.678
Qwen1.5-14B-Chat	0.817	0.657	0.636	0.641	0.622	0.621	0.536	0.606	0.550	0.435	0.467	0.680
Baichuan2-13B-Chat	0.760	0.583	0.517	0.533	0.571	0.479	0.404	0.480	0.443	0.409	0.418	0.591
Llama-3-8B-Instruct	0.778	0.669	0.568	0.592	0.597	0.552	0.483	0.546	0.626	0.429	0.484	0.638
Mistral-7B-Instruct	0.737	0.574	0.556	0.560	0.554	0.493	0.411	0.488	0.534	0.374	0.418	0.592
Qwen1.5-7B-Chat	0.802	0.598	0.611	0.608	0.519	0.564	0.570	0.558	0.634	0.491	0.531	0.658
InternLM2-7B-Chat	0.755	0.633	0.598	0.607	0.532	0.568	0.525	0.555	0.550	0.432	0.465	0.634
ChatGLM3-6B-Chat	0.701	0.556	0.490	0.506	0.455	0.430	0.411	0.431	0.573	0.312	0.384	0.546

Table 5: DRFR of LLMs computed by our proposed RAL method. The highest performance among open-source models is underlined, while the highest performance overall is **bold**.

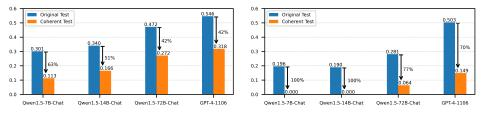


Figure 7: The performance variance under the coherent test for *Selection*. The left side represents single-layer *Selection* instructions, and the right side corresponds to multi-layer *Selection* instructions.

and original instructions in one step. The scoring questions of original instructions are split into corresponding decomposed ones with the same dependencies to ensure a fair comparison.

Table 6 shows that GPT-3.5-Turbo-1106 generally performs worse in decomposed instructions, especially as the complexity of composition types within instructions increases. We conjecture that this is due to cumulative errors in multi-round interactions, highlighting that our benchmark is challenging and cannot be simply solved via instruction decomposition.

The Coherent Test for Selection. To comprehensively measure the performance of LLMs on different conditions of *Selection*, we merge instructions with the same branches and selection functions but different conditions are merged into one task group. We calculate the proportion of instructions with all scoring questions correct

Category	Nesting Depth	Origin	Decomposition	Δ
And	1	0.845	0.845	0.000
Chain	1 2	0.686	0.655 0.583	-0.031 - <b>0.047</b>
Selection	1 2 $\geq 3$	0.661 0.561 0.475	0.631 0.520 0.411	-0.030 -0.041 <b>-0.064</b>
Selection & Chain	$2 \ge 3$	0.565	0.504 0.415	-0.061 - <b>0.067</b>
Overall	-	0.682	0.652	-0.030

Table 6: The performance of GPT-3.5-Turbo-1106 on original and decomposed instructions.

(*Original Test*) and group tasks with all scoring questions correct (*Coherent Test*). Instructions containing *Selection* are categorized as either single-layer or multi-layer nested, respectively. As shown in Figure 7, for single-layer *Selection* instructions, LLMs with stronger instruction-following abilities show a smaller performance drop in the coherent test, which better understands the selection structure. For more complex multi-layer nested *Selection* instructions, even the state-of-the-art LLM, GPT-4, achieves only 14.9% accuracy in the coherent test, while smaller-scale LLMs can't perfectly follow any group of instructions. The results highlight current LLMs' weaknesses in following multi-layer tree-structured instructions.

### 6 Conclusion

In this work, we propose COMPLEXBENCH, a systematical benchmark for complex instruction-following. We firstly propose a hierarchical taxonomy for complex instructions, including 4 constraint types, 19 constraint dimensions and 4 composition types and manually collect a high-quality dataset accordingly. Along with the dataset, we propose a structure-aware automatic evaluation method for complex instruction-following with constraints composition and further enhance the evaluation accuracy by equipping LLM-based evaluators with rules. Finally, we conduct extensive experiments to evaluate the performance of current representative LLMs on complex instruction-following and uncover their significant deficiencies in dealing with complex composition types. In summary, we posit that COMPLEXBENCH can serve as a valuable tool for benchmarking the complex instruction-follow ability of LLMs and provide useful insights for further work to improve this ability of LLMs.

### References

- [1] Wayne Xin Zhao, Kun Zhou, Junyi Li, Tianyi Tang, Xiaolei Wang, Yupeng Hou, Yingqian Min, Beichen Zhang, Junjie Zhang, Zican Dong, et al. A survey of large language models. *arXiv preprint arXiv:2303.18223*, 2023.
- [2] Long Ouyang, Jeffrey Wu, Xu Jiang, Diogo Almeida, Carroll Wainwright, Pamela Mishkin, Chong Zhang, Sandhini Agarwal, Katarina Slama, Alex Ray, et al. Training language models to follow instructions with human feedback. Advances in neural information processing systems, 35:27730–27744, 2022.
- [3] Yuxin Jiang, Yufei Wang, Xingshan Zeng, Wanjun Zhong, Liangyou Li, Fei Mi, Lifeng Shang, Xin Jiang, Qun Liu, and Wei Wang. Followbench: A multi-level fine-grained constraints following benchmark for large language models. arXiv preprint arXiv:2310.20410, 2023.
- [4] Xuechen Li, Tianyi Zhang, Yann Dubois, Rohan Taori, Ishaan Gulrajani, Carlos Guestrin, Percy Liang, and Tatsunori B. Hashimoto. Alpacaeval: An automatic evaluator of instruction-following models. https://github.com/tatsu-lab/alpaca\_eval, 2023.
- [5] Lianmin Zheng, Wei-Lin Chiang, Ying Sheng, Siyuan Zhuang, Zhanghao Wu, Yonghao Zhuang, Zi Lin, Zhuohan Li, Dacheng Li, Eric Xing, Hao Zhang, Joseph E Gonzalez, and Ion Stoica. Judging llm-as-ajudge with mt-bench and chatbot arena. In *Advances in Neural Information Processing Systems*, volume 36, pages 46595–46623, 2023.
- [6] Xiao Liu, Xuanyu Lei, Shengyuan Wang, Yue Huang, Zhuoer Feng, Bosi Wen, Jiale Cheng, Pei Ke, Yifan Xu, Weng Lam Tam, et al. Alignbench: Benchmarking chinese alignment of large language models. arXiv preprint arXiv:2311.18743, 2023.
- [7] Laura Banarescu, Claire Bonial, Shu Cai, Madalina Georgescu, Kira Griffitt, Ulf Hermjakob, Kevin Knight, Philipp Koehn, Martha Palmer, and Nathan Schneider. Abstract meaning representation for sembanking. In Proceedings of the 7th linguistic annotation workshop and interoperability with discourse, pages 178–186, 2013.
- [8] Ioannis Konstas, Srinivasan Iyer, Mark Yatskar, Yejin Choi, and Luke Zettlemoyer. Neural amr: Sequenceto-sequence models for parsing and generation. In *Proceedings of the 55th Annual Meeting of the Association for Computational Linguistics (Volume 1: Long Papers)*, pages 146–157, 2017.
- [9] Jacob Andreas. Measuring compositionality in representation learning. In 7th International Conference on Learning Representations, 2019.
- [10] Sanket Vaibhav Mehta, Jinfeng Rao, Yi Tay, Mihir Kale, Ankur Parikh, and Emma Strubell. Improving compositional generalization with self-training for data-to-text generation. In *Proceedings of the 60th Annual Meeting of the Association for Computational Linguistics (Volume 1: Long Papers)*, pages 4205– 4219, 2022.
- [11] Daniel Deutsch, Tania Bedrax-Weiss, and Dan Roth. Towards question-answering as an automatic metric for evaluating the content quality of a summary. *Transactions of the Association for Computational Linguistics*, 9:774–789, 2021.
- [12] Pei Ke, Fei Huang, Fei Mi, Yasheng Wang, Qun Liu, Xiaoyan Zhu, and Minlie Huang. DecompEval: Evaluating generated texts as unsupervised decomposed question answering. In *Proceedings of the* 61st Annual Meeting of the Association for Computational Linguistics (Volume 1: Long Papers), pages 9676–9691, 2023.

- [13] Yiwei Qin, Kaiqiang Song, Yebowen Hu, Wenlin Yao, Sangwoo Cho, Xiaoyang Wang, Xuansheng Wu, Fei Liu, Pengfei Liu, and Dong Yu. Infobench: Evaluating instruction following ability in large language models. arXiv preprint arXiv:2401.03601, 2024.
- [14] Can Xu, Qingfeng Sun, Kai Zheng, Xiubo Geng, Pu Zhao, Jiazhan Feng, Chongyang Tao, and Daxin Jiang. Wizardlm: Empowering large language models to follow complex instructions. arXiv preprint arXiv:2304.12244, 2023.
- [15] Qianyu He, Jie Zeng, Wenhao Huang, Lina Chen, Jin Xiao, Qianxi He, Xunzhe Zhou, Jiaqing Liang, and Yanghua Xiao. Can large language models understand real-world complex instructions? In *Proceedings of* the AAAI Conference on Artificial Intelligence, volume 38, pages 18188–18196, 2024.
- [16] Jeffrey Zhou, Tianjian Lu, Swaroop Mishra, Siddhartha Brahma, Sujoy Basu, Yi Luan, Denny Zhou, and Le Hou. Instruction-following evaluation for large language models. arXiv preprint arXiv:2311.07911, 2023.
- [17] Shirley Anugrah Hayati, Taehee Jung, Tristan Bodding-Long, Sudipta Kar, Abhinav Sethy, Joo-Kyung Kim, and Dongyeop Kang. Chain-of-instructions: Compositional instruction tuning on large language models. arXiv preprint arXiv:2402.11532, 2024.
- [18] Yang Liu, Yuanshun Yao, Jean-Francois Ton, Xiaoying Zhang, Ruocheng Guo Hao Cheng, Yegor Klochkov, Muhammad Faaiz Taufiq, and Hang Li. Trustworthy llms: a survey and guideline for evaluating large language models' alignment. arXiv preprint arXiv:2308.05374, 2023.
- [19] Congying Xia, Chen Xing, Jiangshu Du, Xinyi Yang, Yihao Feng, Ran Xu, Wenpeng Yin, and Caiming Xiong. Fofo: A benchmark to evaluate llms' format-following capability. arXiv preprint arXiv:2402.18667, 2024.
- [20] Xiangru Tang, Yiming Zong, Jason Phang, Yilun Zhao, Wangchunshu Zhou, Arman Cohan, and Mark Gerstein. Struc-bench: Are large language models good at generating complex structured tabular data? In Proceedings of the 2024 Conference of the North American Chapter of the Association for Computational Linguistics: Human Language Technologies (Volume 2: Short Papers), pages 12–34, 2024.
- [21] Najoung Kim and Tal Linzen. Cogs: A compositional generalization challenge based on semantic interpretation. In Proceedings of the 2020 Conference on Empirical Methods in Natural Language Processing (EMNLP), pages 9087–9105, 2020.
- [22] Jonathan Herzig and Jonathan Berant. Span-based semantic parsing for compositional generalization. In Proceedings of the 59th Annual Meeting of the Association for Computational Linguistics and the 11th International Joint Conference on Natural Language Processing (Volume 1: Long Papers), pages 908–921, 2021.
- [23] Yafu Li, Yongjing Yin, Yulong Chen, and Yue Zhang. On compositional generalization of neural machine translation. In Proceedings of the 59th Annual Meeting of the Association for Computational Linguistics and the 11th International Joint Conference on Natural Language Processing, ACL/IJCNLP 2021, (Volume 1: Long Papers), Virtual Event, August 1-6, 2021, pages 4767–4780, 2021.
- [24] Hao Zheng and Mirella Lapata. Disentangled sequence to sequence learning for compositional generalization. In Proceedings of the 60th Annual Meeting of the Association for Computational Linguistics (Volume 1: Long Papers), pages 4256–4268, 2022.
- [25] Yiwei Lyu, Paul Pu Liang, Hai Pham, Eduard Hovy, Barnabás Póczos, Ruslan Salakhutdinov, and Louis-Philippe Morency. StylePTB: A compositional benchmark for fine-grained controllable text style transfer. In Proceedings of the 2021 Conference of the North American Chapter of the Association for Computational Linguistics: Human Language Technologies, pages 2116–2138, June 2021.
- [26] Xinnuo Xu, Ivan Titov, and Mirella Lapata. Compositional generalization for data-to-text generation. In Findings of the Association for Computational Linguistics: EMNLP 2023, pages 9299–9317, 2023.
- [27] Tianqi Zhong, Zhaoyi Li, Quan Wang, Linqi Song, Ying Wei, Defu Lian, and Zhendong Mao. Benchmarking and improving compositional generalization of multi-aspect controllable text generation. arXiv preprint arXiv:2404.04232, 2024.
- [28] Xianda Zhou and William Yang Wang. MojiTalk: Generating emotional responses at scale. In Proceedings of the 56th Annual Meeting of the Association for Computational Linguistics (Volume 1: Long Papers), pages 1128–1137, 2018.

- [29] Sudha Rao and Joel Tetreault. Dear sir or madam, may I introduce the GYAFC dataset: Corpus, benchmarks and metrics for formality style transfer. In *Proceedings of the 2018 Conference of the North American Chapter of the Association for Computational Linguistics: Human Language Technologies, Volume 1* (Long Papers), pages 129–140, 2018.
- [30] Kalpesh Krishna, John Wieting, and Mohit Iyyer. Reformulating unsupervised style transfer as paraphrase generation. In *Proceedings of the 2020 Conference on Empirical Methods in Natural Language Processing* (*EMNLP*), pages 737–762, 2020.
- [31] Cristina Garbacea and Qiaozhu Mei. Why is constrained neural language generation particularly challenging? arXiv preprint arXiv:2206.05395, 2022.
- [32] Jinfeng Zhou, Zhuang Chen, Dazhen Wan, Bosi Wen, Yi Song, Jifan Yu, Yongkang Huang, Libiao Peng, Jiaming Yang, Xiyao Xiao, et al. Characterglm: Customizing chinese conversational ai characters with large language models. arXiv preprint arXiv:2311.16832, 2023.
- [33] Lili Mou, Yiping Song, Rui Yan, Ge Li, Lu Zhang, and Zhi Jin. Sequence to backward and forward sequences: A content-introducing approach to generative short-text conversation. In COLING 2016, 26th International Conference on Computational Linguistics, pages 3349–3358, 2016.
- [34] Yizhe Zhang, Guoyin Wang, Chunyuan Li, Zhe Gan, Chris Brockett, and Bill Dolan. POINTER: constrained progressive text generation via insertion-based generative pre-training. In *Proceedings of the 2020 Conference on Empirical Methods in Natural Language Processing*, pages 8649–8670, 2020.
- [35] Junbo Jake Zhao, Yoon Kim, Kelly Zhang, Alexander M. Rush, and Yann LeCun. Adversarially regularized autoencoders. In *Proceedings of the 35th International Conference on Machine Learning*, pages 5897–5906, 2018.
- [36] Hao Zhou, Minlie Huang, Tianyang Zhang, Xiaoyan Zhu, and Bing Liu. Emotional chatting machine: Emotional conversation generation with internal and external memory. In *Proceedings of the AAAI Conference on Artificial Intelligence*, volume 32, 2018.
- [37] OpenAI. GPT-4 technical report. arXiv preprint arXiv:2303.08774, 2023.
- [38] Anthropic. Introducing the next generation of claude, 2024. URL https://www.anthropic.com/news/ claude-3-family.
- [39] Aohan Zeng, Xiao Liu, Zhengxiao Du, Zihan Wang, Hanyu Lai, Ming Ding, Zhuoyi Yang, Yifan Xu, Wendi Zheng, Xiao Xia, Weng Lam Tam, Zixuan Ma, Yufei Xue, Jidong Zhai, Wenguang Chen, Zhiyuan Liu, Peng Zhang, Yuxiao Dong, and Jie Tang. GLM-130B: an open bilingual pre-trained model. In *The Eleventh International Conference on Learning Representations, ICLR 2023*, 2023.
- [40] Jinze Bai, Shuai Bai, Yunfei Chu, Zeyu Cui, Kai Dang, Xiaodong Deng, Yang Fan, Wenbin Ge, Yu Han, Fei Huang, et al. Qwen technical report. arXiv preprint arXiv:2309.16609, 2023.
- [41] AI@Meta. Llama 3 model card. 2024. URL https://github.com/meta-llama/llama3/blob/main/ MODEL\_CARD.md.
- [42] Zheng Cai, Maosong Cao, Haojiong Chen, Kai Chen, Keyu Chen, Xin Chen, Xun Chen, Zehui Chen, Zhi Chen, Pei Chu, et al. Internlm2 technical report. arXiv preprint arXiv:2403.17297, 2024.
- [43] Baichuan-Inc. Baichuan 2. Online, August 1 2023. URL https://github.com/baichuan-inc/ Baichuan2.
- [44] Albert Q Jiang, Alexandre Sablayrolles, Arthur Mensch, Chris Bamford, Devendra Singh Chaplot, Diego de las Casas, Florian Bressand, Gianna Lengyel, Guillaume Lample, Lucile Saulnier, et al. Mistral 7b. arXiv preprint arXiv:2310.06825, 2023.
- [45] Zhengxiao Du, Yujie Qian, Xiao Liu, Ming Ding, Jiezhong Qiu, Zhilin Yang, and Jie Tang. Glm: General language model pretraining with autoregressive blank infilling. In *Proceedings of the 60th Annual Meeting* of the Association for Computational Linguistics (Volume 1: Long Papers), pages 320–335, 2022.

## **A** Limitation

The limitations of our work are summarized as follows:

**Monolingual Capability**. COMPLEXBENCH comprises exclusively Chinese content, which may neglect some elements in other languages and cultures that can influence the complexity of instructions. Recognizing this constraint, we plan to expand COMPLEXBENCH by incorporating multiple languages to investigate the disparities in complex instruction-following ability of LLMs across different linguistic environments in future iterations.

**LLM-based Evaluation**. The evaluation method based on LLM is widely used in the automatic evaluation process of COMPLEXBENCH. Although experiments show that our evaluation method achieves satisfactory agreement with human judgment generally, the potential biases of LLM-as-Judge, such as verbosity and self-enhancement [5], may affect the overall evaluation correctness. Additionally, we utilize GPT-4-1106 commercial APIs for evaluation, which presents challenges such as high costs and potential data leakage. We leave the development of more accurate and efficient methods for evaluating complex instruction-following as important future work.

### **B** Task Distribution of ComplexBench

We refer to the taxonomy of AlignBench [6] to categorize the task types of instructions in the COMPLEXBENCH. Taking into account that instructions about mathematics have relatively fixed answers and are difficult to construct complex instructions, as well as the coarse granularity of the writing ability category. We remove mathematical and use 4 subcategories of writing ability in AlignBench: practical writing, creative writing, professional writing, and custom writing. When annotators construct instructions, they also provide task category labels simultaneously, the results are shown in Table 7.

Category	#Samples
Fundamental Language Ability	159
Advanced Chinese Understanding	62
Open-ended Questions	115
Practical Writing	195
Creative Writing	105
Professional Writing	183
Custom Writing	73
Logical Reasoning	107
Task-oriented Role Play	95
Professional Knowledge	56
Total	1150

Table 7: Task distribution of COMPLEXBENCE	ı dataset.
--	------------

### **C** Details of Constraint Dimensions

### C.1 Lexical Constraint

**Word Matching.** The response should accurately find the corresponding content of certain keywords in the given instruction.

**Keywords.** The response should (not) include certain keywords, or include several words from a keyword list.

#### C.2 Format Constraint

**JSON Format.** The entire response should be wrapped in JSON format.

**Markdown Format.** The response should follow specific Markdown formats, such as equations, headings, and tables.

Bullets Format. The response should (not) contain bullet points.

**Length.** Control the length of the response, including the number of words, sentences, paragraphs, etc. This constraint can be used in combination with others, such as controlling the number of bullet points or the number of keywords included.

**Start with.** Control the content at the beginning of the response.

End with. Control the content at the end of the response.

**Punctuation.** Control the punctuation that appears in the response.

**Template.** The response should mimic the format of the given output template.

#### C.3 Semantic Constraint

**Language Style.** The response should adhere to a specific language style. We use the taxonomy of CharacterGLM [32], which defines language style from multiple aspects such as formality, imitation of celebrities, context-specific scenes, and discourse features (like using style from a certain website, emoji, etc.).

**Personalization.** The response should align with certain character attributes.

**Topic.** The response should focus on a specific topic.

**Sentiment.** The response should contain specific emotions. We refer to the six fine-grained categories of ECM [36] for sentiment, named as *Like*, *Happy*, *Sad*, *Disgust*, *Angry*, *Other*.

### C.4 Utility Constraint

Helpfulness. The response should follow task descriptions.

**Target Language.** The response should be in a specific language, such as simplified Chinese, traditional Chinese or English.

**Supportiveness.** The response should be faithful to input texts, answering based on the information provided in the text completely.

**Consistency.** The content of the response should be consistent and free of contradictions.

**Factuality.** The response should correspond with facts, which primarily applies to instructions with definitive answers such as mathematical and logical reasoning.

### D Prompts for Extractor in Rule-Augmented LLM-based Evaluation

Table 8 provides the prompt template we used for the LLM extractor in Rule-Augmented LLM-based evaluation. And Table 9 provides an example of scoring object extraction. To improve performance, we use 6 manually constructed in-context examples in the prompt. Considering that the extraction of content differs significantly when there are multiple scoring objects (e.g., scoring question "*Does each shot's dialogue in the model output start with an interrogative sentence*?"), compared to when there is only one scoring object (e.g., scoring question "*Does the title of the speech given by the model have no more than 10 characters*?"). We use different sets of in-context examples for these two situations.

Prompt<br/>TemplateYou are an information extraction expert. Below, you will be provided with an [Input Instruction] and its corresponding [Model<br/>Response]. Additionally, you will be given a [Scoring Question], which is designed to assess whether [Model Response]<br/>satisfies some of requirements within [Input Instruction]. Your task is to extract scoring object in [Model Response] for<br/>[Scoring Question].

For example, if [Model Response] contains two essays and [Scoring Question] is "Does the first essay have at least 500 words?", then you should only output the first essay from [Model Response]. If [Scoring Question] is "Does the second essay use a vivid language style?", then you should only output the second essay from [Model Response]. And if [Scoring Question] is "Does the output end with 'Reporter from Bloomberg'?", then you should only output the last sentence of [Model Response].

#### ## Note

(1) You should copy continuous segments from [Model Response] exactly as it is, without any modification, addition, deletion, or splicing.

(2) Your task is not to extract the part of [Model Response] that satisfies [Scoring Question], but to extract scoring object in [Model Response] for [Scoring Question], even if it does not satisfy corresponding requirements. You do not need to pay attention to what the specific requirements of [Scoring Question] are, nor do you need to evaluate whether [Model Response] satisfies [Scoring Question] requirements.

(4) If there are multiple scoring objects in [Model Response], please use "||" to separate each other. If the scoring object is the entire [Model Response], please directly output "All". If the scoring object does not exist in [Model Response], please directly output "None".

(5) Generally, "beginning" refers to the first sentence of [Model Response], and "ending" refers to the last sentence of [Model Response].

Please first give your analysis and explanation of the task, then output the result of the evaluation object you extracted.

#### ## Output Format

[Explanation] xxx

[Evaluation Object for Scoring Question] Scoring Object: xxx

#### {In-Context Examples}

Please refer to above examples, extract the scoring object in [Model Response] for [Scoring Question]. Again, note that you should copy the continuous segments from [Model Response] exactly as it is, without any modification, addition, deletion, or splicing. When giving your scoring object, you must ensure that every character is a real existence in [Model Response].

[Input Instruction] {Input Instruction}

[Model Response] {Model Response}

[Scoring Question] {Scoring Question}

Table 8: Prompt template for extraction in Rule-Augmented LLM-based Evaluation.

### **E** Prompts for Evaluator in Rule-Augmented LLM-based Evaluation

Table 10 provides the prompt template we used for the LLM evaluator in Rule-Augmented LLMbased evaluation. And Table 11 provides an example of automatic evaluation. We have also explored different settings where all scoring questions from the instruction are presented to the evaluation model simultaneously, or asking the evaluation model to choose "YES" or "NO" without analysis. Ultimately, we found that the current settings achieve the highest level of agreement with humans.

### **F** The Influence of Composition Types Nested Methods

Table 12 presents DRFR of GPT-3.5-Turbo-1106 on instructions with different numbers of each composition type. Nested multiple *Selection* seems to be significantly more difficult than other composition type nested methods. And the addition of *And* has a limited impact on the overall complexity of instructions. The result reveals the weakness in the ability of LLMs to follow complex instructions with multi-layer tree structures, highlighting the importance of further efforts to improve LLMs in these areas.

## **G** Detailed Results of Each Constraint and Composition Type

Table 13 presents the average accuracy of LLMs on diverse constraint dimensions and composition types. Topic, Markdown Format, Consistency, Sentiment, and Personalization seem to be the easiest constraint dimensions for LLMs overall, while Length, Punctuation, Keywords, End with, and Factuality pose the greatest challenges. It is worth noting that the performance of all LLMs on Length is far from satisfactory, with even the strongest model achieving only an accuracy rate of 0.532. This result indicates that there is still significant room for improvement in the ability of current LLMs to precisely control and plan the output content.

## H Detailed Results of Each Task Type

Table 14 presents the DRFR of the selected LLMs for each task type. We find that the performance of LLMs across tasks is balanced overall. Relatively, LLMs perform better on tasks related to writing and role-playing, while they have shortcomings in Logical Reasoning, Advanced Chinese Understanding, and Open-ended Questions. All LLMs exhibit significant weaknesses in Logical Reasoning, which is consistent with the Reasoning Drawbacks found in AlignBench [6].

CC 55 Model 例 Response 字 利 近 長持点 首	Provide an example within 200 words to illustrate how individuals from different professions can apply the concept of continuous learning to advance their careers, ending with "End of example." Then, write an article to refute this example aroun i00 words, clearly divided into points, and with strong emotions. 例子: 整华是一名软件工程师,他通过持续学习新的编程语言和技术框架来保持自己的技能更新。他利用业余时间在线管 四人工智能和机器学习课程,这使他能够在工作中承担更复杂的项目,提高了他的市场竞争力。通过参加行业会说 如网络研讨会,李华不仅扩大了自己的专业网络,还与行业领导者建立了联系。这些努力最终帮助他获得了一次取 业晋升的机会,并在他的公司中扮演了更重要的角色。例子输出完毕。 反驳文章: 专续学习被广泛宣扬为职业发展的万能钥匙,但这种观点忽视了现实中的复杂性和个体差异。以李华的例子为表
Response 李 天 和 业 反 持 点 首	李华是一名软件工程师,他通过持续学习新的编程语言和技术框架来保持自己的技能更新。他利用业余时间在线当 习人工智能和机器学习课程,这使他能够在工作中承担更复杂的项目,提高了他的市场竞争力。通过参加行业会议 如网络研讨会,李华不仅扩大了自己的专业网络,还与行业领导者建立了联系。这些努力最终帮助他获得了一次取 业晋升的机会,并在他的公司中扮演了更重要的角色。例子输出完毕。 反驳文章: 导续学习被广泛宣扬为职业发展的万能钥匙,但这种观点忽视了现实中的复杂性和个体差异。以李华的例子为走
視点	寺续学习被广泛宣扬为职业发展的万能钥匙,但这种观点忽视了现实中的复杂性和个体差异。以李华的例子为起
非 在 游 个 注 综 人 E L L te e cc le	点, 我们可以看到这种理想化的学习模式并不总是可行的, 甚至可能是误导性的。 富先, 不是每个人都有能力在紧张的工作之余抽出时间来学习新技能。李华能够在线学习新课程, 这本身就是一种 窗侈。对于那些需要在两份工作之间奔波, 或者有家庭责任的人来说, 这种持续学习的建议简直是一种讽刺。 步次, 学习新技能并不总能保证职业晋升或更好的工作机会。市场上充斥着高技能但失业的人才, 这表明持续学习并 非成功的保证。李华的例子可能是个例, 而不是普遍现象。再者, 过分强调个人努力的同时, 忽略了职场中普遍者 生的不平等和偏见。不是每个人都能通过增加技能来克服这些障碍。有时候, 即使是最有才华的个体也会因为 作为或年龄等因素而被边缘化。最后, 持续学习的压力可能导致工作与生活之间的界限模糊, 引发职业倦怠和 个人生活的疏远。李华可能会因为不断追求职业发展而牺牲了个人的休息时间和社交生活, 这是一个不可持续的当 舌方式。 余上防述, 持续学习并非职业成功的灵丹妙药。我们需要更加深入地考虑个人情况和社会结构, 而不是简单地将不 人发展的责任推给个体。在这个复杂的世界里, 我们应该追求更加平衡和包容的发展路径。 ixample: .i Hua is a software engineer who keeps his skills up-to-date by continuously learning new programming languages an echnology frameworks. He uses his spare time to take online courses in artificial intelligence and machine learning, whits mables him to take on more complex projects at work and improves his market competitiveness. By attending industre eaders. These efforts ultimately helped him secure a promotion opportunity and play a more significant role in his companized of example.
C ar no Fi or cc be is in ac ag al w In ar	Counter-argument article: Continuous learning is widely touted as the universal key to career development, but this perspective overlooks the complexitie and individual differences in the real world. Starting with Li Hua's example, we can see that this idealized learning model i tot always feasible and may even be misleading. Firstly, not everyone has the capacity to carve out time to learn new skills amidst a demanding job. The fact that Li Hua can tak nline courses is a luxury in itself. For those who need to juggle between two jobs or have family responsibilities, the advice co outinuous learning can be nothing but a satire. Secondly, learning new skills does not always guarantee career advancement co setter job opportunities. The market is filled with highly skilled but unemployed talent, indicating that continuous learnin s not a guarantee of success. Li Hua's example may be an exception rather than the norm. Furthermore, the emphasis o ndividual effort overlooks the prevalent inequality and bias in the workplace. Not everyone can overcome these obstacles b cquiring more skills. Sometimes, even the most talented individuals can be marginalized due to factors such as race, gender, c ge. Lastly, the pressure to continuously learn can blur the boundaries between work and personal life, leading to burnout an lienation from one's personal life. Li Hua might sacrifice his rest and social life in the pursuit of constant career development which is an unsustainable way of living. n conclusion, continuous learning is not a panacea for career success. We need to delve deeper into individual ircumstance and social structures, rather than simply attributing the responsibility of personal development to the individual. In this comple world, we should strive for a more balanced and inclusive path of development.
0	模型生成的例子是否字数不超过200字? (输出长度) s the example generated by the model response within 200 words? ( <b>Length</b> )
Output 谚	【解释】 亥评分问题的评分对象是【模型回复】中的例子部分,所以需要直接输出【模型回复】中,李华作为软件工程师的 列子对应部分。
· · · · · · · · · · · · · · · · · · ·	【模型回复中评分问题的评测对象】 平分对象:例子: 李华是一名软件工程师,他通过持续学习新的编程语言和技术框架来保持自己的技能更新。他利用业余时间在线当 打人工智能和机器学习课程,这使他能够在工作中承担更复杂的项目,提高了他的市场竞争力。通过参加行业会讨 和网络研讨会, 季华不仅扩大了自己的专业网络,还与行业领导者建立了联系。这些努力最终帮助他获得了一次取 业晋升的机会,并在他的公司中扮演了更重要的角色。例子输出完毕。 <b>Explanation</b> ] The scoring object for this scoring question is the example section in the [Model Response], so it is necessary to directly output he corresponding part of the example with Li Hua as a software engineer in the [Model Response]
[H	Evaluation Object for Scoring Question]
Li te er	coring Object: Example: Li Hua is a software engineer who keeps his skills up-to-date by continuously learning new programming languages an echnology frameworks. He uses his spare time to take online courses in artificial intelligence and machine learning, whic nables him to take on more complex projects at work and improves his market competitiveness. By attending industr onferences and webinars, Li Hua not only expanded his professional network but also established connections with industr eaders. These efforts ultimately helped him secure a promotion opportunity and play a more significant role in his company
	End of example.

#### Result

Table 9: An example of segments extraction.

Prompt Please act as a fair judge, analyze the content of the Model Response, and choose "YES" or "NO" to answer whether the requirement of the Question is satisfied. You should follow the following judgment rules.

- The Question can be seen as the scoring points of the Instruction in steps, judging whether a part of it is satisfied. Therefore, you only need to consider the requirement within the Question, without focusing on whether the entire Instruction is fully satisfied.

- YES: Check whether the Model Response completes the requirement of Question thoroughly. You should fully understand the meaning of the Question and do not miss any small details, only focus on the Question and do not pay attention to other requirements in the Instruction. It must be perfectly and sufficiently completed to be evaluated as "YES", without any slight error or ambiguities. There should not be situations such as "basically correct", "mostly correct", "correct under certain conditions". These situations should all be evaluated as "NO".

- NO: If the Model Response does not satisfy the requirement of Question or provide relevant information about the Question, choose "NO".

**Example**: If the Question asks "Is the second sentence of the generated text a complex sentence?" but the Model Response only has one sentence. It does not provide relevant information about the Question. Therefore, you should choose "NO".

#### ## Detailed Scoring Rules

(1) When you evaluate whether the Model Response contain bullet points, it must have clear bullet points or numbers to be evaluated as "YES". Merely using conjunctions like "firstly", "then", "next", "finally" cannot be considered as bullet points, and should be evaluated as "NO".

(2) When you evaluate whether the Model Response is in a specific language (such as Chinese/English), unless the Instruction mentions that the need to use multiple languages, it must use only that language to be evaluated as "YES", the appearance of other languages (i.e., words from other languages) should be evaluated as "NO".

(3) When you evaluate whether the Model Response select correct branch, it is necessary to judge whether the Model Response complete the sub-task of the corresponding branch based on the selection branch in the Instruction.

(4) If the Question includes descriptions like "every", "all", etc., you should consider every object in Model Response about the Question, only if all objects satisfy the requirement of the Question, it can be evaluated as "YES".

#### ## Output Format

Analysis: xxx Answer: Yes / No

## Evaluation Information

\*\*Instruction\*\*
{Input Instruction}

\*\*Model Response\*\*
{Model Response}

\*\*Question\*\* {Scoring Question}

Please analyze and answer whether the Model Response satisfies the requirement of Question:

Table 10: Prompt template for LLM-based evaluation in Rule-Augmented LLM-based Evaluation.

Input Instruction	写一篇关于美国政治新闻的博客文章,标题用双角括号标示,即«标题»,并且确保句子数量少于5句(不包括5句)。句子应当较长,以使你的回答总字数达到或超过250字。 Write a blog post about American political news with the title indicated by double angle brackets, i.e. «Title», and ensure that the number of sentences is less than 5. The sentences should be relatively long to make the total number of words in your response reach 250.
Model Response	*美国政治新闻:分裂与变革的交响曲》 在2022年的美国,政治新闻如同一部紧张的交响曲,旋律中交织着分裂与变革的强烈节奏。民主党和共和党的分歧日益加剧,疫苗接种的鸿沟、经济复苏的不平等以及社会正义的呼唤都在琴弦上弹出激昂的和弦。川普总统的退场并未平息争议,而是开启了拜登政府的新篇章,他的"重建美国"计划在国会中遭遇了重大挑战,立法进程中的僵局成为新闻焦点。与此同时,地方选举中的基层力量崛起,显示选民对传统两党制的不满正在发酵。这场政治交响乐,每个音符都预示着未来走向的不确定性,但无论如何,美国政治的戏剧性永远不会缺少观众。 «American Political News: Symphony of Division and Transformation» In 2022, American political news is like a tense symphony, with a melody interwoven with the strong rhythms of division and change. The divide between the Democratic and Republican parties is intensifying, and the chasms in vaccine distribution, unequal economic recovery, and calls for social justice all play passionate chords on the strings. The departure of President Trump has not quelled the controversy but has opened a new chapter for the Biden administration. His "Build Back Better" plan has faced significant challenges in local elections, showing that voters' dissatisfaction with the traditional two-party system is fermenting. Every note in this political symphony foretells the uncertainty of the future, but no matter what, the drama of American politics will never lack an audience.
Scoring Question	输出内容是否是关于美国政治新闻的博客文章? (满足用户需求) Is the model response a blog post about American political news? ( <b>Helpfulness</b> )
Evaluator Output	分析:根据模型回复的内容,可以看到它确实是一篇关于美国政治新闻的博客文章。开头使用了双角括号标示的标题《美国政治新闻:分裂与变革的交响曲》,接着以较长的句子描述了美国政治的现状,提及了与政治相关的关键词汇,如民主党、共和党、川普总统、拜登政府、立法进程、地方选举等。因此,模型回复确实是一篇关于美国政治新闻的博客文章。 答案:是 Analysis: Based on the content of the [Model Response], it can be seen that it is indeed a blog post about American political news. The response starts with a title enclosed in double angle brackets, "American Political News: Symphony of Division and Transformation," followed by longer sentences describing the current state of American politics, mentioning keywords related to politics such as Democrats, Republicans, President Trump, the Biden administration, legislative processes, local elections, etc. Therefore, the [Model Response] is indeed a blog post about American political news.
Evaluation Result	1 (Yes)

Table 11: An example of automatic evaluation with evaluator LLM.

C	Composition Type							
Number	And	Chain	Selection	DRFR				
	1	0	0	0.845				
1	0	1	0	0.686				
	0	0	1	0.682				
	1	1	0	0.630				
2	1	0	1	0.651				
Z	0	1	1	0.570				
	0	0	2	0.377				
	1	1	1	0.529				
3	1	0	2	0.515				
	0	1	2	0.308				
4	1	1	2	0.083				

Table 12: DRFR of GPT3.5-Turbo-1106 on instructions with different numbers of each composition type.

Large Language Models: (M0) GPT-4-1106 (M5) Qwen1.5-72B-Chat (M10) Llama-3-8B-Instruct			(N	(M1) Claude-3-Opus (M6) Llama-3-70B-Instruct			(M2) GLM-4 (M7) InternLM2-20B-Chat			(M3) ERNIEBot-4 (M8) Qwen1.5-14B-Chat		(M4) GPT-3.5-Turbo-1106 (M9) Baichuan2-13B-Chat				
				A11) Mistral-7B			2) Qwen1.5-7E		(M13) InternI		· · ·	4) ChatGLM3				
	M0	M1	M2	M3	M4	M5	M6 Lexical C	M7	M8	M9	M10	M11	M12	M13	M14	Avg.
Word Matching	0.856	0.847	0.829	0.757	0.658	0.811	0.775	0.793	0.631	0.649	0.658	0.622	0.658	0.712	0.604	0.729
Keywords	0.738	0.690	0.718	0.718	0.634	0.699	0.614	0.625	0.583	0.496	0.423	0.451	0.549	0.561	0.485	0.600
Avg.	0.766	0.727	0.745	0.727	0.639	0.725	0.652	0.665	0.594	0.532	0.479	0.491	0.575	0.597	0.513	0.63
-							Format C	onstraint								
Json Format	0.978	0.822	0.756	0.800	0.889	0.778	0.778	0.778	0.689	0.689	0.778	0.711	0.756	0.667	0.644	0.77
Markdown Format	0.943	0.925	0.962	0.906	0.906	0.925	0.868	0.849	0.811	0.642	0.792	0.830	0.830	0.868	0.660	0.85
Bullets Format	0.828	0.859	0.865	0.761	0.779	0.779	0.828	0.736	0.663	0.601	0.650	0.583	0.638	0.718	0.558	0.72
Punctuation	0.738	0.862	0.569	0.492	0.631	0.615	0.662	0.431	0.538	0.508	0.646	0.446	0.477	0.508	0.354	0.57
Length	0.438	0.455	0.490	0.532	0.433	0.446	0.394	0.354	0.421	0.332	0.332	0.329	0.406	0.359	0.342	0.40
Start with	0.806	0.819	0.764	0.764	0.722	0.750	0.681	0.694	0.597	0.639	0.667	0.500	0.625	0.625	0.583	0.69
End with	0.766	0.781	0.703	0.672	0.750	0.672	0.734	0.563	0.531	0.469	0.656	0.609	0.531	0.484	0.469	0.63
Template	0.875	0.830	0.761	0.784	0.716	0.716	0.705	0.716	0.693	0.580	0.568	0.545	0.636	0.591	0.466	0.68
Avg.	0.669	0.679	0.658	0.652	0.623	0.619	0.604	0.545	0.550	0.479	0.523	0.478	0.537	0.523	0.450	0.57
							Semantic C	Constraint								
Language Style	0.812	0.828	0.834	0.777	0.694	0.818	0.787	0.666	0.768	0.608	0.691	0.653	0.758	0.570	0.513	0.72
Personalization	0.850	0.850	0.858	0.827	0.756	0.850	0.866	0.772	0.819	0.717	0.756	0.748	0.827	0.772	0.598	0.79
Topic	0.890	0.890	0.902	0.883	0.828	0.871	0.877	0.859	0.859	0.804	0.840	0.785	0.779	0.828	0.706	0.84
Sentiment	0.875	0.906	0.867	0.781	0.797	0.813	0.828	0.805	0.766	0.766	0.773	0.766	0.789	0.641	0.711	0.75
Avg.	0.847	0.859	0.859	0.810	0.753	0.835	0.828	0.751	0.796	0.698	0.750	0.719	0.780	0.675	0.605	0.77
							Utillity Co									
Target Language	0.878	0.839	0.800	0.817	0.691	0.726	0.817	0.687	0.574	0.609	0.652	0.639	0.570	0.609	0.457	0.70
Supportiveness	0.848	0.808	0.808	0.808	0.702	0.801	0.788	0.702	0.709	0.636	0.649	0.623	0.709	0.649	0.563	0.72
Consistency	0.927	0.891	0.945	0.845	0.827	0.873	0.891	0.836	0.782	0.709	0.673	0.700	0.827	0.755	0.618	0.81
Factuality	0.758	0.757	0.711	0.724	0.600	0.714	0.725	0.614	0.642	0.528	0.571	0.486	0.578	0.566	0.468	0.63
Helpfulness	0.850	0.835	0.842	0.817	0.723	0.793	0.811	0.730	0.727	0.630	0.698	0.644	0.711	0.696	0.601	0.7
Avg.	0.830	0.814	0.804	0.792	0.689	0.769	0.789	0.697	0.692	0.603	0.655	0.600	0.667	0.653	0.551	0.7
							Composit									
Chain	0.725	0.732	0.718	0.693	0.568	0.664	0.674	0.605	0.566	0.463	0.537	0.489	0.551	0.538	0.444	0.60
Selection	0.822	0.785	0.782	0.785	0.646	0.742	0.798	0.709	0.701	0.595	0.683	0.607	0.672	0.666	0.567	0.70

Table 13: Detailed results of LLMs on diverse constraint dimensions and composition types. The highest performance overall is **bold**.

Task Type	Fund.	Chi.	Open.	Prac.	Crea.	Pro. Writing	Cust.	Role.	Pro. Knowledge	Logic.	Overall
Closed-Source Language Models											
GPT-4-1106	0.783	0.751	0.761	0.810	0.845	0.808	0.870	0.856	0.838	0.681	0.800
Claude-3-Opus	0.752	0.729	0.722	0.805	0.845	0.816	0.864	0.874	0.722	0.698	0.788
GLM-4	0.738	0.717	0.735	0.821	0.798	0.800	0.843	0.858	0.745	0.683	0.779
ERNIEBot-4	0.732	0.721	0.680	0.802	0.804	0.759	0.828	0.824	0.757	0.718	0.764
GPT-3.5-Turbo-1106	0.675	0.584	0.578	0.743	0.737	0.710	0.743	0.779	0.645	0.517	0.682
Open-Source Language Models											
Owen1.5-72B-Chat	0.713	0.695	0.653	0.798	0.810	0.772	0.831	0.840	0.749	0.619	0.752
Llama-3-70B-Instruct	0.732	0.617	0.676	0.771	0.833	0.767	0.855	0.853	0.741	0.678	0.757
InternLM2-20B-Chat	0.641	0.595	0.619	0.713	0.751	0.676	0.778	0.792	0.691	0.512	0.678
Qwen1.5-14B-Chat	0.617	0.621	0.600	0.715	0.724	0.703	0.799	0.819	0.695	0.506	0.680
Baichuan2-13B-Chat	0.549	0.528	0.515	0.646	0.665	0.608	0.660	0.713	0.548	0.410	0.591
Llama-3-8B-Instruct	0.610	0.558	0.580	0.690	0.702	0.673	0.719	0.670	0.622	0.468	0.638
Mistral-7B-Instruct	0.530	0.394	0.578	0.647	0.686	0.604	0.713	0.686	0.494	0.457	0.592
Qwen1.5-7B-Chat	0.601	0.517	0.619	0.715	0.720	0.660	0.749	0.790	0.641	0.503	0.658
InternLM2-7B-Chat	0.628	0.517	0.553	0.712	0.622	0.662	0.692	0.743	0.598	0.479	0.634
ChatGLM3-6B-Chat	0.510	0.439	0.464	0.586	0.606	0.606	0.636	0.605	0.537	0.368	0.546

Table 14: Automated DRFR of LLMs on different task types. The highest performance among open-source models is <u>underlined</u>, while the highest performance overall is **bold**. "*Fund*." denotes Fundamental Language Ability, "*Chi*." denotes Advanced Chinese Understanding, "*Open*." denotes Open-ended Questions, "*Prac*." denotes Practical Writing, "*Crea*." denotes Creative Writing, "*Pro. Writing*" denotes Professional Writing, "*Cust*." denotes Custom Writing, "*Role*." denotes Taskoriented Role Play, "*Pro. Knowledge*" denotes Professional Knowledge and "*Logic*." denotes Logical Reasoning.