Tianjun Yao Mohamed bin Zayed University of Artificial Intelligence Abu Dhabi, UAE tianjun.yao@mbzuai.ac.ae Jiaqi Sun Carnegie Mellon University Pittsburgh, PA, USA jiaqisun@andrew.cmu.edu

Kun Zhang Mohamed bin Zayed University of Artificial Intelligence Abu Dhabi, UAE Carnegie Mellon University Pittsburgh, PA, USA kunz1@cmu.edu

ABSTRACT

Recent works have introduced GNN-to-MLP knowledge distillation (KD) frameworks to combine both GNN's superior performance and MLP's fast inference speed. However, existing KD frameworks are primarily designed for node classification within single graphs, leaving their applicability to graph classification largely unexplored. Two main challenges arise when extending KD for node classification to graph classification: (1) The inherent sparsity of learning signals due to soft labels being generated at the graph level; (2) The limited expressiveness of student MLPs, especially in datasets with limited input feature spaces. To overcome these challenges, we introduce MuGSI, a novel KD framework that employs Multigranularity Structural Information for graph classification. Specifically, we propose multi-granularity distillation loss in MuGSI to tackle the first challenge. This loss function is composed of three distinct components: graph-level distillation, subgraph-level distillation, and node-level distillation. Each component targets a specific granularity of the graph structure, ensuring a comprehensive transfer of structural knowledge from the teacher model to the student model. To tackle the second challenge, MuGSI proposes to incorporate a node feature augmentation component, thereby enhancing the expressiveness of the student MLPs and making them more capable learners. We perform extensive experiments across a variety of datasets and different teacher/student model architectures. The experiment results demonstrate the effectiveness, efficiency, and robustness of MuGSI. Codes are publicly available at: https://github.com/tianyao-aka/MuGSI.

CCS Concepts

• Computing methodologies \rightarrow Machine learning approaches; Neural networks.



This work is licensed under a Creative Commons Attribution International 4.0 License.

WWW '24, May 13–17, 2024, Singapore, Singapore © 2024 Copyright held by the owner/author(s). ACM ISBN 979-8-4007-0171-9/24/05 https://doi.org/10.1145/3589334.3645542 Guangyi Chen Mohamed bin Zayed University of Artificial Intelligence Abu Dhabi, UAE Carnegie Mellon University Pittsburgh, PA, USA guangyichen1994@gmail.com

Keywords

Graph neural networks, Knowledge distillation, Graph classification

Defu Cao

University of Southern California

Los Angeles, California, USA

defucao@usc.edu

ACM Reference Format:

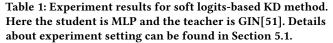
Tianjun Yao, Jiaqi Sun, Defu Cao, Kun Zhang, and Guangyi Chen. 2024. MuGSI: Distilling GNNs with Multi-Granularity Structural Information for Graph Classification. In *Proceedings of the ACM Web Conference 2024 (WWW '24), May 13–17, 2024, Singapore, Singapore.* ACM, New York, NY, USA, 12 pages. https://doi.org/10.1145/3589334.3645542

1 Introduction

In recent years, Graph Neural Networks (GNNs) have emerged as a powerful tool for graph-structured data and have consistently achieved superior performance in graph-related tasks in a variety of domains, such as bioinformatics [16], social network analysis [12] and personalized recommendation [21]. Building on this, GNNs are highly relevant to the *Graph Algorithms and Modelling for the Web*.

To facilitate the deployment of latency-sensitive applications, several works [44, 48, 50, 60] employ Knowledge Distillation (KD) [22] to transfer the learned knowledge from a well-trained teacher GNN model to a student MLP model, combining GNN's superior performance with MLP's fast inference speed. However, existing GNN-to-MLP KD methods mainly focus on node classification, and its application to graph classification is largely overlooked. This gap is significant as KD for graph classification presents unique challenges that are fundamentally distinct from those in node classification: (1) Sparse learning signals. For node classification, dense learning signals can be generated through node-level gradient updates using soft labels, especially for large-scale graphs that consist of thousands or even millions of nodes. Conversely, graph classification inherently provides sparse learning signals, as soft labels are obtained at the level of entire graphs, making the KD process for graph classification more challenging; (2) Limited expressive power of MLPs. Previous work [7, 60] has established that a key factor for the success of KD for node classification is the small gap in the number of equivalence classes generated by GNNs and MLPs due to the enormous input feature space of the real-world node classification datasets (more details can be found in the Appendix D of [60]). WWW '24, May 13-17, 2024, Singapore, Singapore

	PROTEINS	BZR	DD	IMDB-B
GIN	79.25±3.22	93.09±1.89	77.67±2.86	79.60±3.02
MLP	72.61±2.98	79.26±1.50	73.59 ± 2.90	77.11±2.76
GLNN _{MLP}	72.96 ± 2.54	79.51±1.94	74.49 ± 2.94	77.58±3.27



However, this condition is often not met in graph classification tasks due to the limited input feature space, which severely limits the expressive power and learning capability of student MLPs. The empirical results illustrated in Table 1 also align with our analysis, i.e., due to the outlined challenges, a GNN-to-MLP KD framework effective for node classification only yields slight gains for graph classification. Here, we adopt GLNN_{MLP} as the KD framework, our implementation is similar to the one from GLNN [60], except that a graph pooling function is utilized to obtain a graph-level representation.

Present Work. In this work, we introduce a novel Knowledge Distillation framework titled MuGSI (Multi-Granularity Structural Information for Graph distillation) to address the aforementioned challenges, namely sparse learning signals and limited expressive power of MLPs. (1) To tackle the first challenge, we propose multigranularity distillation loss to align multiple distributions across various scales of graph structures between the teacher model and the student model (as discussed in Appendix A.4). Our intuition is that both local and global structural information play a critical role in graph classification as GNNs first encode a rooted subtree for each node to capture the local substructures, then a graph pooling function is utilized to obtain a whole-graph representation, which captures the global structures. The proposed multi-granularity distillation loss in MuGSI is composed of three distinct components: graph-level distillation, subgraph-level distillation, and node-level distillation. Each component targets a specific granularity of the graph structure, ensuring a comprehensive transfer of structural knowledge from the teacher model to the student model. By leveraging this multi-granularity approach, we can provide dense learning signals during the KD process and facilitate the effective transfer of structural knowledge. (2) To tackle the second challenge, MuGSI proposes to incorporate a node feature augmentation component, thereby enlarging the input feature space and enhancing the expressiveness of the student MLPs to make them more capable learners. We further utilize a specific type of Graph-Augmented MLP (GA-MLP) as a more expressive student. Notably, the time complexity of the GA-MLP is almost identical to that of a traditional MLP.

Motivation. Our work also reveals the multifaceted advantages of employing KD for graph classification, addressing key challenges in computational efficiency, robustness, and resource constraints: (1) Recently, there is a line of work aiming to improve the model expressiveness [3, 5, 6, 11, 30, 33–35, 37, 43, 45, 55, 59, 62], but they are usually costly in computational time and memory space. An effective KD framework can mitigate these issues by training a lightweight student model that retains, or even surpasses the performance of a more complex teacher model. (2) Graphs are often dynamically changed, leading to distribution shifts that can adversely affect model performance at test time. Our experiments

Tianjun Yao et al.

validate that an effective KD framework can serve as a potent technique to address test-time distribution shifts. (3) In dynamic environments, student MLP-type models enable incremental computation, thus significantly improve the inference speed, which facilitates the inference in CPU machines and environments with limited computational resources.

Our contributions can be summarized as follows:

- We identify an under-explored problem: the GNN-to-MLP distillation for graph classification. Furthermore, we offer an analysis explaining why existing GNN-to-MLP KD frameworks are suboptimal for graph classification tasks.
- We propose MuGSI, the first GNN-to-MLP KD framework for graph classification to the best of our knowledge, which facilitates efficient structural knowledge distillation at multiple granularities.
- We perform extensive experiments across a variety of datasets, where the results validate MuGSI's effectiveness, efficiency, and robustness. Additionally, MuGSI effectively addresses test-time distribution shifts and enables efficient inference in dynamic settings, with the student GA-MLP model being 17.18x faster than the teacher GIN model.

2 PRELIMINARY

2.1 Notations and Problem Definition

We use {} to denote sets. The index set is denoted as $[n] := \{1, \dots, n\}$. Throughout this paper, we consider simple undirected graphs $G = (\mathcal{V}, \mathcal{E})$, where $\mathcal{V} = \{v_1, \dots, v_n\}$ is the node set and $\mathcal{E} \subseteq \mathcal{V} \times \mathcal{V}$ is the edge set. For a node u, denote its neighbors as $\mathcal{N}(u) := \{v \in \mathcal{V} : \{u, v\} \in \mathcal{E}\}$. G_u^K is the node-induced K-hop ego-network where the central node is u.

In the context of graph classification tasks, the input is typically represented as a set of graphs, where each graph G_i is characterized by its node set \mathcal{V}_i , edge set \mathcal{E}_i , a node feature matrix $\mathbf{X}_i \in \mathbb{R}^{N_i \times D}$, and an adjacency matrix $\mathbf{A}_i \in \mathbb{R}^{N_i \times N_i}$. Here, N_i is the total number of nodes in graph G_i , and D is the dimensionality of the node features. The node feature matrix \mathbf{X}_i represents the attributes of nodes in graph G_i . Each row, $\mathbf{x}_{i,v}$ corresponds to the D-dimensional feature vector of a node $v \in \mathcal{V}_i$. The adjacency matrix \mathbf{A}_i describes the structure of the graph, where $\mathbf{A}_i[u,v] = 1$ if an edge (u,v) exists in \mathcal{E}_i , and $\mathbf{A}_i[u,v] = 0$ otherwise. $G_{i,u}^K$ is the node-induced K-hop ego-network in graph G_i where the central node is u, and $\mathbf{X}_i^{[u]}$ denotes the feature matrix for the involved nodes in $G_{i,u}^K$. The prediction targets for graph classification tasks are represented as $\mathbf{Y} \in \mathbb{R}^{N \times K}$, where N is the number of graphs in the dataset, and K is the number of classes. Each row \mathbf{y}_i in \mathbf{Y} is a one-hot vector representing the true class of graph G_i .

The entire dataset $\mathcal{D} = \{G_i, \mathbf{y}_i\}_{i=1}^N$ is divided into a training and validation set $\mathcal{D}_L = \{G_i, \mathbf{y}_i\}_{i=1}^N$ and a test set $\mathcal{D}_U = \{G_i\}_{i=N_L+1}^N$, where N_L is the number of graphs in the training/validation set. In the training/validation phase, our goal is to learn a mapping function $\Phi : G_i \to \mathbf{y}_i, \forall i \in 1, ..., N_L$, using the labeled set \mathcal{D}_L . Once learned, the function Φ is expected to predict the true class labels of the unlabeled graphs in the test set \mathcal{D}_U .

2.2 Graph Neural Networks

In this paper, we focus on message-passing GNNs, where the representation $\mathbf{h}_v^{(l)}$ of each node v in a graph G is iteratively updated by aggregating information from its neighbors $\mathcal{N}(v)$. For the *l*-th layer, the updated representation is obtained via an AGGREGATE operation followed by an UPDATE operation:

$$\mathbf{m}_{v}^{(l)} = \text{AGGREGATE}^{(l)} \left(\left\{ \mathbf{h}_{u}^{(l-1)} : u \in \mathcal{N}(v) \right\} \right)$$
(1)

$$\mathbf{h}_{v}^{(l)} = \text{UPDATE}^{(l)} \left(\mathbf{h}_{v}^{(l-1)}, \mathbf{m}_{v}^{(l)} \right), \tag{2}$$

where $\mathbf{h}_{v}^{(0)} = \mathbf{x}_{v}$ is the initial node feature of node v in graph G. For graph classification tasks, GNNs employ a READOUT function to aggregate the final layer node features $\left\{\mathbf{h}_{v}^{(L)}: v \in \mathcal{V}\right\}$ into a graph-level representation \mathbf{h}_{G} :

$$\mathbf{h}_{G} = \text{READOUT}\left(\left\{\mathbf{h}_{v}^{(L)} : v \in \mathcal{V}\right\}\right).$$
(3)

This graph-level representation is used for graph classification.

2.3 Graph Augmented Multi-Layer Perceptrons

GA-MLP (Graph-Augmented Multi-Layer Perceptrons) models [7] are a class of graph neural networks designed to understand graph structure and enhance computational efficiency. These models operate in two primary steps: augmenting node features with linear operators based on the graph topology, and applying a nodewise learnable function. Formally, given a set of linear operators $\Omega = \{\omega_1(\mathbf{A}), \dots, \omega_k(\mathbf{A})\} \subseteq \mathbb{R}^{|V| \times |V|}$, derived from the adjacency matrix A, a GA-MLP first computes augmented features

$$\tilde{\mathbf{X}}_k = \omega_k(\mathbf{A}) \cdot \varphi(\mathbf{X}) \in \mathbb{R}^{n \times d},\tag{4}$$

where $\varphi : \mathbb{R}^d \to \mathbb{R}^{\tilde{d}}$ is a learnable feature transformation, often realized by an MLP. The model then concatenates these features to get $\tilde{\mathbf{X}}$ and applies a learnable node-wise function ρ , to compute the final representation

$$Z = \rho(\tilde{\mathbf{X}}) \in \mathbb{R}^{n \times d'}.$$
(5)

A simplified version of GA-MLP takes φ as the identity function, allowing pre-computation of the matrix products, thus improving computational efficiency. Various GA-MLP-type models, including SGC [47], GFN [8], gfNN [38], and SIGNs [15] have been proposed, showing competitive performances on diverse datasets.

3 RELATED WORK

Recently, Knowledge Distillation has proven to be effective for graph learning. Some previous works [14, 20, 27, 31, 41, 49, 52, 57, 61] have explored the distillation of knowledge from large teacher GNNs to smaller student GNNs. To further reduce the inference time and enable real-time applications, some recent works in this field explore GNN-to-MLP knowledge distillation. GLNN[60] adopts a soft logits-based KD method, which achieves predictive performance comparable to teacher GNN models, enabling real-time applications and significantly reducing inference time. KRD [50] explores the reliability of different knowledge points in GNNs and the diversity of roles they play in the distillation process. It introduces the KRD framework, which leverages reliable knowledge points to provide additional supervision signals. NOSMOG [44] introduces three key components: the incorporation of position features, representational similarity distillation, and adversarial feature augmentation to enhance the predictive performance of the student MLP compared to the vanilla soft logits-based KD method. FF-G2M [48] leverages both low-frequency and high-frequency components extracted from a single graph for full-frequency knowledge distillation. However, it is important to note that these methods are primarily designed for node classification and mainly operate on a single graph. It is not straightforward to adapt them to graph classification. In this work, we propose the first GNN-to-MLP KD framework for graph classification to bridge this gap.

4 PROPOSED FRAMEWORK

In this section, we present the details of MuGSI, which consists of three key components: graph-level distillation, subgraph-level distillation, and node-level distillation. The overall framework of MuGSI is illustrated in Figure 1.

4.1 Graph-Level Distillation

Currently, most GNN-to-MLP KD frameworks build upon responsebased knowledge relying on the output of the last layer, i.e., soft logits. However, this approach fails to address the intermediatelevel supervision from the teacher model, which turns out to be important for representation learning using deep neural networks, as deep neural networks are good at learning multiple levels of feature representation with increasing abstraction [2]. Hence we resort to intermediate layers, i.e., feature maps as additional supervision signals, which serve as a good extension for soft logits-based KD approach. In MuGSI, we employ graph-level representation h_G^T as a direct supervision signal from the teacher model for the student to emulate. This is because h_G^T may encapsulate latent information that is concealed in soft logits. The whole-graph distillation loss can be formulated as follows:

$$\mathcal{L}_{\mathcal{G}} = \mathbb{E}_{G_{i} \sim \mathcal{D}_{L}} \left\| \frac{h_{G_{i}}^{T}}{\|h_{G_{i}}^{T}\|_{2}} - \frac{h_{G_{i}}^{S}}{\|h_{G_{i}}^{S}\|_{2}} \right\|_{2}^{2}, \tag{6}$$

where $h_{G_i}^T$ denotes the graph-level representation in the teacher model, and $h_{G_i}^S$ refers to the corresponding representation in the student model. The L2 norm, denoted by $\|\cdot\|_2$, measures the dissimilarity between these representations, thus driving the student to align with the teacher's graph-level representation.

4.2 Subgraph-Level Distillation

While whole-graph level representations provide meaningful learning signals for MuGSI, a more nuanced understanding of the structural information can be attained through subgraph-level distillation. Previous work in Computer Vision has found that the attention maps of hidden activations across image patches tend to have spatial correlations with predicted objects on the image level, and these correlations also tend to be higher in networks with higher accuracy [56].

In the context of graph-structured data, the concept of an image "patch" can be naturally analogized to a subgraph. This raises an WWW '24, May 13-17, 2024, Singapore, Singapore

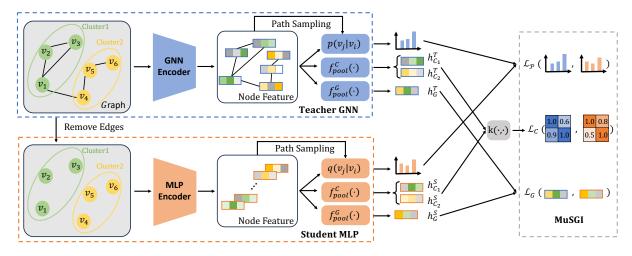


Figure 1: The figure illustrates the KD process with multi-granularity distillation loss. First a teacher GNN model is pre-trained, then an MLP-type student model is trained using the distilled multi-granularity structural knowledge from the teacher model: (a) whole-graph distillation loss $\mathcal{L}_{\mathcal{G}}$; (b) inter-cluster distillation loss $\mathcal{L}_{\mathcal{C}}$; (c) path-consistency loss $\mathcal{L}_{\mathcal{P}}$. Note that the soft logits distillation loss \mathcal{L}_{SL} and the ground-truth cross-entropy loss \mathcal{L}_{GT} are not shown in the figure.

important question: What type of subgraph should be selected as the underlying structure for a given graph? In this work, we elect to use clusters as the defining subgraphs, recognizing their essential role in understanding complex graph structures. For example, clusters in IMDB-BINARY [53] may correspond to groups of actors who frequently co-star in the same films. In REDDIT-BINARY [53], clustering nodes (users) can reveal community structures or groups of users that interact more frequently with each other. This could reflect shared opinions, interests, or other social dynamics within that specific thread. Although for some other scenarios, such as bioinformatics, clusters do not necessarily have a straightforward interpretation as they might be in social networks, they could be used to identify structural motifs or common substructures within a molecule, depending on the features used. This suggests that clusters as graph "patches" can provide valuable information for graph classification.

In MuGSI, we maximize the inter-cluster similarity by leveraging the kernel matrix **K**, which embodies pairwise interactions among clusters and allows for describing the geometry of the corresponding feature spaces [23]. Specifically, given two clusters *i* and *j*, let C_i and C_j denotes the node sets belonging to cluster *i* and *j* respectively, then we can calculate a subgraph-level representation \mathbf{h}_{C_i} and \mathbf{h}_{C_j} similarly in Eq. 3, i.e., $\mathbf{h}_{C_i} = \text{READOUT}\left(\left\{\mathbf{h}_v^{(L)} : v \in C_i\right\}\right)$. A kernel matrix $\mathbf{K} \in \mathbb{R}^{N_C \times N_C}$ is obtained where N_C denotes the number of clusters in the given graph *G*, and each element $k_{ij} = k\left(\mathbf{h}_{C_i}, \mathbf{h}_{C_j}\right)$. $k(\cdot, \cdot)$ is a kernel function that projects the sample vectors into a higher or infinite dimensional feature space. We use Cosine Similarity as the kernel function, i.e.,

$$k_{ij} = k(\mathbf{h}_{C_i}, \mathbf{h}_{C_j}) = \frac{\langle \mathbf{h}_{C_i}, \mathbf{h}_{C_j} \rangle}{\|\mathbf{h}_{C_i}\|_2 \cdot \|\mathbf{h}_{C_i}\|_2}.$$
(7)

We then define the *inter-cluster distillation loss* \mathcal{L}_C as following: $\mathcal{L}_C = \|\mathbf{K}_S - \mathbf{K}_T\|_F^2$. (8)

Here K_S and K_T are the obtained kernel matrix from the student

and teacher model respectively, i.e., $\mathbf{K}_{S}[i, j] = k \left(\mathbf{h}_{C_{i}}^{S}, \mathbf{h}_{C_{j}}^{S} \right)$, and $\mathbf{K}_{T}[i, j] = k \left(\mathbf{h}_{C_{i}}^{T}, \mathbf{h}_{C_{j}}^{T} \right)$. Here $\mathbf{h}_{C_{i}}^{S}$ and $\mathbf{h}_{C_{i}}^{T}$ are the cluster-level representation obtained for cluster *i* from the teacher model and student model respectively.

4.3 Node-Level Distillation

Graph neural network's success in graph classification is closely related to the Weisfeiler-Lehman (1-WL) algorithm. By iteratively aggregating neighboring node features to a center node, both 1-WL and GNN obtain a node representation that encodes a rooted subtree around the center node. These rooted subtree representations are then pooled into a single representation to represent the whole graph [59].

Hence, to obtain a discriminative representation for the whole graph, it is necessary to learn a "good" representation for each node v that captures its local substructure. Let $H_T = f_T(X, A)$ and $H_S = f_S(X, (A))$ denote the node representations for a given graph G obtained from teacher model and student model respectively ((A) means A is optional depending on the choice of f_S), \mathbf{h}_v^T and \mathbf{h}_{v}^{S} denote the representation for node v from the teacher and student model. If we assume $f_T(\cdot)$ is more expressive than $f_S(\cdot)$, then \mathbf{h}_{v}^{T} should more accurately reflect the local substructure of node v compared to \mathbf{h}_{v}^{S} . As the local substructure of every node $v \in \mathcal{V}$ is essential for graph classification, we propose a novel node-level component in MuGSI to transfer the local structural knowledge from the teacher to the student model. This is done by maximizing the agreement between the teacher and student model on their opinions regarding the similarity of local neighborhood nodes. Specifically, for each node v, let \mathcal{P}_n^K be a collection of K-step random-walk paths starting from node v, a single path drawn from \mathcal{P}_v^K is denoted as $p_v := \left(p_v^1, \cdots, p_v^K\right)$. To measure the similarity between node v and its neighboring nodes along the random-walk

path p_v , we define the following conditional probability $p(u \mid v)$ for the teacher model:

$$p(u \mid v) = \frac{e^{h_u^T h_v}}{\sum\limits_{w \in p_v} e^{h_w^T h_v}}, u \in p_v,$$
(9)

and $q(u \mid v)$ is similarly defined for the student model. The *path consistency distillation loss* is defined as follows:

$$\mathcal{L}\varphi = \mathbb{E}_{v \sim \mathcal{V}} \mathbb{E}_{p_n \sim \mathcal{P}_n^K} \mathcal{D}_{KL}(p(u \mid v), q(u \mid v))$$
(10)

Node feature augmentation. In addition to the node-level distillation of local substructures, the bottleneck of expressiveness of student models still needs to be addressed. As discussed in Section 1, the input feature space is typically very small for graph classification datasets, which severely limits the expressive power of the student model, and its learning capability, hence in MuGSI we enhance the node features by incorporating structure-aware features. Specifically, we utilize Laplacian eigenvectors [1] as node positional encoding which is shown to be effective across various message-passing GNNs [10]. To further address this issue, we propose using a 1-hop GA-MLP as a more expressive student model. Notably, an MLP is essentially a 0-hop GA-MLP. Although the expressive power of a GA-MLP is still exponentially lower than a GNN model in terms of the number of equivalence classes [7], the student model can achieve comparable or superior results to the teacher GNN when combined with MuGSI for knowledge transfer. **Overall Framework.** The final objective \mathcal{L} of the proposed framework MuGSI is defined as a weighted combination of ground-truth cross-entropy loss \mathcal{L}_{GT} , soft logits distillation loss \mathcal{L}_{SL} , and the multi-granularity distillation loss $\mathcal{L}_{\mathcal{G}}$, $\mathcal{L}_{\mathcal{C}}$ and $\mathcal{L}_{\mathcal{P}}$ respectively.

$$\mathcal{L} = \mathcal{L}_{GT} + \mathcal{L}_{SL} + \lambda \mathcal{L}_{G} + \mu \mathcal{L}_{C} + \eta \mathcal{L}_{\varphi}, \tag{11}$$

where λ, μ and η are trade-off weights for balancing $\mathcal{L}_{\mathcal{G}}, \mathcal{L}_{\mathcal{C}}$ and $\mathcal{L}_{\mathcal{P}}$, respectively. For \mathcal{L}_{SL} , the weight is set to 1.0 without any hyper-parameter tuning for MuGSI.

5 NUMERICAL EXPERIMENTS

In this section, we extensively evaluate the effectiveness, efficiency, and robustness of the proposed framework MuGSI by investigating the following research questions.

RQ1: How does MuGSI perform for student MLPs? **RQ2**: How does MuGSI perform for more expressive student architecture? **RQ3**: How does MuGSI perform for different teachers? **RQ4**: How robust and efficient is MuGSI in dynamic environments? **RQ5**: How does each component perform in MuGSI? **RQ6**: How do different hyper-parameters affect the performance of MuGSI?

5.1 Experiment Settings

Datasets. We use 6 small real-world datasets and 2 large real-world datasets to evaluate our proposed framework. For the 6 small real-world datasets from TUDataset [36], PROTEINS [9],NCI1 [46], BZR [?] and DD [9, 42] are bioinformatics datasets; REDDIT-BINARY and IMDB-BINARY are social network datasets. As no node features are provided for the social network datasets, we use one-hot encoding of node degrees as their node features. For the 2 large real-world datasets, we use CIFAR10 from Benchmarking GNNs

[10], and MolHIV from Open Graph Benchmark [24]. See Appendix A.6 for the dataset statistics.

Model Architectures. As a model-agnostic framework, MuGSI can be combined with any teacher GNN architecture. In this work, we adopt three GNN teacher model architectures: GIN [51], GCN [29] and KPGNN [13]. For student model architectures, MLP and GA-MLP are both adopted to thoroughly evaluate MuGSI's performance with students of different expressiveness levels. For GA-MLP, a simplified version is utilized with 1-hop neighborhood aggregation, i.e., $\Omega = \{\mathbf{I}, \mathbf{AD}^{-1}\}$ and ϕ being the identity function, using the notation from Section 2.3. This simplified version allows pre-computation, leading to the time complexity of this GA-MLP architecture becoming close to that of a standard MLP.

Baselines. We consider several baseline methods to facilitate a comprehensive evaluation of our proposed framework. MLP: We use MLP as the basis for comparison with more advanced methods. GLNN_{MLP}: This method distills student MLPs using soft labels, which is similar to GLNN [60], except that a graph pooling function is utilized to obtain a graph-level representation. MLP+LaPE: Here, we extend the MLP by augmenting it with node features encoded through Laplacian eigenvector positional encodings (LaPE). This enhancement aims to increase the expressiveness of the student MLP model. **GLNN**_{MLP+LaPE}: This method combines the MLP with</sub> both Laplacian eigenvector positional encodings (LaPE) and soft logits-based KD, serving as a more advanced variant of GLNN. We extend the same experiment setting for GA-MLP, specifically, the baseline methods are GA-MLP, GLNN_{GA-MLP}, GA-MLP+LaPE, and GLNNGA-MLP+LaPE. NOSMOG: We also adopt NOSMOG [44] as another strong baseline method for comparison. As Deep-Walk [39] generates node embeddings in a transductive manner, which is not suitable for graph classification, we use LaPE to replace this component in NOSMOG. We use $NOSMOG_{MLP}$ and NOSMOG_{GA-MLP} to denote NOSMOG applied to student MLP and GA-MLP respectively, also note that LaPE is an inherent component in NOSMOG, which injects structural features to student models. Finally, we denote MLP* as the best performing model between MLP and MLP+LaPE, similarly for GA-MLP*.

Evaluation Protocol. For the 6 real-world datasets from TU-Dataset, we use the standard stratified splits [51], and perform 10-fold cross-validation with 90% training and 10% testing, we report the mean best test results. The teacher GNN model for each fold is saved based on the best test result and, hence is consistent with the reported test results from student models. For CIFAR10, we use standard split that consists of 45,000 train, 5,000 validation, and 10,000 test graphs, we report the test classification accuracy according to the best validation accuracy. For MolHIV, we follow the scaffold split[25, 40], the split for train/validation/test sets is 80%:10%:10%. We report the ROC-AUC value on the test set according to the best ROC-AUC on the validation set.

5.2 How Does MuGSI Perform for Student MLPs? (RQ1)

We first evaluate MuGSI where the student models are MLPs, and compare with MLP-related baseline methods. The experimental results are illustrated in Table 2, from which we can make several observations: (1) Incorporating Laplacian eigenvectors into the

WWW '24, May 13-17, 2024, Singapore, Singapore

Tianjun Yao et al.

	PROTEINS	BZR	DD	NCI1	IMDB-B	REDDIT-B	CIFAR10	MolHIV
GIN	79.25±3.22	93.09±1.89	77.67±2.86	82.43±1.12	79.60±3.02	91.35±1.58	55.57	76.43
MLP	72.61±2.98	79.26±1.50	73.59±2.90	59.56±1.46	77.11±2.76	80.81±2.36	51.57±0.19	65.31±1.49
MLP+LaPE	75.92±2.63	81.73±2.21	79.45±2.79	66.05±2.01	76.60±2.61	84.70±2.44	48.34±0.08	64.72±1.07
GLNN _{MLP}	72.96±2.54	79.51±1.94	74.49 ± 2.94	59.95±2.33	77.58±3.27	80.21±2.60	51.61±0.26	68.38±1.01
GLNN _{MLP+LaPE}	76.74±4.50	82.47±2.38	79.36±3.03	66.93±1.32	77.59±3.27	84.86±3.97	49.34±0.34	67.56±0.52
NOSMOG _{MLP}	76.71±3.79	84.41±4.46	79.96±3.04	68.29±2.07	77.02±4.43	84.61±2.78	48.49±0.31	64.56±1.76
MuGSI _{MLP*} (ours)	77.1±3.59	85.68±2.26	80.33±2.76	67.71±2.43	78.06±3.02	87.91±1.37	51.89±0.21	71.92±0.71
Δ_{MLP}	4.49(6.18%)	6.42(8.10%)	6.74(9.16%)	8.15(13.68%)	0.95(1.23%)	7.10(8.79%)	0.32(0.62%)	6.61(10.12%)
$\Delta_{GLNN_{MLP^*}}$	0.36(0.47%)	3.21(3.89%)	0.97(1.22%)	0.78(1.17%)	0.58(0.75%)	3.05(3.59%)	0.28(0.54%)	3.54(5.18%)
$\Delta_{NOSMOG_{MLP}}$	0.39(0.50%)	1.27(1.48%)	0.37(0.46%)	-0.58(-0.85%)	1.04(1.33%)	3.30(3.75%)	3.39(6.55%)	7.36(10.23%)
Δ_{GIN}	-2.15(-2.71%)	-7.41(-7.96%)	2.66(3.42%)	-14.72(-17.86%)	-1.54(-1.93%)	-3.44(-3.77%)	-3.68(-6.62%)	-4.51(-5.90%)
GA-MLP	75.74±2.68	90.62±3.81	75.71±1.73	75.93±1.98	79.95±3.02	88.45±2.36	54.81±0.19	71.55±1.08
GA-MLP+LaPE	75.47±2.58	87.42±3.67	78.85±2.49	71.61±2.02	78.45±3.26	89.62±2.86	51.91±0.18	71.78±1.48
GLNNGA-MLP	75.76±3.41	91.97±3.92	76.73±2.52	75.45±2.28	80.20±3.19	88.07±1.83	54.88±0.26	73.74±0.92
GLNNGA-MLP+LaPE	76.28±2.61	87.39±2.79	79.86±2.31	71.94 ± 2.14	79.40±3.92	89.55±2.21	52.85±0.27	72.91±0.86
NOSMOGGA-MLP	78.35±2.74	88.78±2.32	80.41±3.57	74.84±2.92	79.10±3.72	89.09±1.64	51.36±0.46	73.67±1.31
MuGSI _{GA-MLP*} (ours)	78.26±4.78	93.1±2.81	81.57±2.24	76.86±2.33	80.31±3.36	90.91±2.05	55.63±0.31	76.38±0.95
Δ_{GA-MLP}	2.52 (3.33%)	2.48 (2.74%)	5.86 (7.74%)	0.93 (1.22%)	0.36 (0.45%)	2.46 (2.78%)	0.82 (1.50%)	4.83 (6.75%)
$\Delta_{GLNN_{GA-MLP^*}}$	1.98(2.60%)	1.13(1.23%)	1.71(2.14%)	1.41(1.87%)	0.11(0.14%)	1.36(1.52%)	0.75(1.37%)	2.64(3.58%)
$\Delta_{NOSMOG_{GA-MLP}}$	-0.08(-0.11%)	4.32(4.64%)	1.16(1.42%)	2.02(2.63%)	1.21(1.50%)	1.82(2.01%)	4.27(7.68%)	2.71(3.68%)
Δ_{GIN}	-0.99 (-1.25%)	0.01 (0.01%)	3.90 (5.02%)	-5.57 (-6.76%)	0.71 (0.89%)	-0.43 (-0.48%)	0.06 (0.11%)	-0.05 (-0.07%)

Table 2: Experiment results where the teacher model is GIN, and the student models are MLP, MLP+LaPE and GA-MLP, GA-MLP+LaPE. The absolute improvement and relative improvement are both illustrated in the table. As illustrated in the figure, MuGSI outperforms other competitive baseline methods on almost all the datasets, with different student MLP-type model architectures. Using GA-MLP as the student model, MuGSI exhibits comparable performance with the teacher GIN model in 7/8 datasets.

Teacher	Student	PROTEINS	IMDB-BINARY	DD	BZR
-	GA-MLP	75.74±2.68	79.95±3.02	75.71±1.73	90.62±3.81
-	GA-MLP+LaPE	75.47±2.58	78.45±3.26	78.85 ± 2.49	89.62±2.86
	-	76.28±2.71	79.27±4.16	76.31±1.44	89.88±3.38
	GLNNGA-MLP	75.57±2.73	80.01±4.05	75.40±3.09	92.08±2.52
	GLNNGA-MLP+LaPE	77.09±2.83	79.60±3.13	79.62±2.12	88.68±3.66
GCN	MuGSIGA-MLP*	77.69±2.67	81.09±3.91	80.52±2.29	91.94±3.07
	Δ_{GA-MLP}	1.95(2.57%)	1.14(1.43%)	4.81(6.35%)	1.32(1.46%)
	$\Delta_{GLNN_{GA-MLP^*}}$	0.59(0.77%)	1.07(1.35%)	0.89(1.13%)	-0.14(-0.15%
	Δ_{GCN}	1.41(1.85%)	1.82(2.30%)	4.21(5.52%)	2.06(2.29%)
	-	78.56±3.17	80.30±4.37	81.07±2.83	93.11±2.51
	GLNNGA-MLP	76.01±2.56	80.50±4.01	76.14±3.29	91.72±2.31
	GLNN _{GA-MLP+LaPE}	76.37±3.84	79.80±2.84	81.23±3.57	89.17±3.99
KPGIN	MuGSIGA-MLP*	77.13±2.53	81.04±3.82	82.64±3.31	92.89±3.54
	Δ_{GA-MLP}	1.39(1.84%)	1.09(1.36%)	6.93(9.15%)	2.27(2.50%)
	$\Delta_{GLNN_{GA-MLP^*}}$	0.75(1.00%)	0.54(0.67%)	1.40(1.74%)	1.17(1.28%)
	Δ_{KPGIN}	-1.43(-1.82%)	0.74(0.92%)	1.57(1.94%)	-0.22(-0.24%)

Table 3: Experiment results with different teacher GNN model architectures, the student model is GA-MLP*.

vanilla MLP models is able to enhance their classification performance across various datasets. Notable improvements include an increase of 4.06% in PROTEINS, 7.96% in DD, and 4.81% in REDDIT-BINARY. (2) While the use of soft logits[22] has shown significant benefits for node classification, as evidenced by [60], its impact on graph classification is negligible for most datasets. This finding aligns with our analysis. (3) Our proposed MuGSI_{MLP*} framework consistently outperforms other variations such as GLNN_{MLP} and GLNN_{MLP+LaPE} across different datasets. Notably, MuGSI outperforms GLNN_{MLP*} by 3.89% in BZR, 3.59% in REDDIT-BINARY, and 6.45% in MolHIV, highlighting the effectiveness of our framework for graph classification tasks. (4) NOSMOG also excels across several datasets, thanks to its representational similarity distillation component, which aligns the distribution over local substructures between the teacher GNNs and the student MLPs, since it shares the same function form with inter-cluster distillation loss \mathcal{L}_C , however

this component works at the node level, and incurs a high space complexity of $O(|\mathcal{V}|^2)$. In contrast, the path-consistency distillation loss $\mathcal{L}_{\mathcal{P}}$ is more memory efficient (O(1) space complexity since the random-walk path length is a fixed constant). Furthermore, the multi-granularity structural distillation introduced in MuGSI generally outperforms NOSMOG, which solely relies on node-level structural distillation. (5) However, we also notice that the improvements are slight in several datasets. We hypothesize that this could be attributed to the limited expressive power of the student model architecture and the constraints imposed by the small size of the input feature space. These results lead us to consider an intriguing question: what might be achieved with a more expressive student model?

5.3 How Does MuGSI Perform for More Expressive Student Architecture? (RQ2)

We adopt a 1-hop GA-MLP as the student model in this experiment. The experiment results are illustrated in Table 2, from which we can make several observations: (1) MuGSI_{GA-MLP*} achieves the best performance across 7/8 datasets, demonstrating its effectiveness. (2) For several datasets, the enhanced expressiveness of the student model yields a larger performance gain over GLNN_{MLP*}, e.g., 0.47% versus 2.59% in PROTEINS and 1.22% versus 2.15% in DD, suggesting that a more expressive learner can sometimes be a "smarter" learner. (3) For several datasets such as DD and IMDB-BINARY, using GA-MLP on its own without the aid of knowledge distillation already achieves comparable or even superior performance compared with the teacher GIN model. Nevertheless, utilizing MuGSI further enhances the student model's performance. (4) When adopting GA-MLP* as the student model, MuGSI_{GA-MLP*} exhibits performance on par with the teacher model in 7/8 datasets

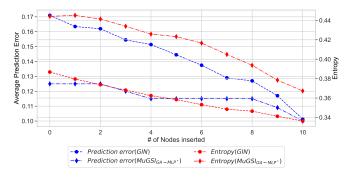


Figure 2: Average prediction error and entropy resulted by GIN and MuGSI_{GA-MLP*} when sequentially inserting 10 nodes back to the graphs. As demonstrated, MuGSI_{GA-MLP*} is more robust and less susceptible to topological changes.

and surpasses the teacher model in 4/8 datasets. This shows the effectiveness of our proposed knowledge distillation framework.

5.4 How Does MuGSI Perform for Different Teachers? (RQ3)

As the expressive power of GIN is upper bounded by 1-WL[37, 51], recently there is a collection of literature proposed to enhance the expressivity of message-passing GNNs. To explore how different teacher model architectures with different levels of expressiveness affect the knowledge distillation process, we adopt another two teacher model architectures: GCN [29] and KPGIN [13]. The expressive power of GCN is also upper bounded by 1-WL, and KPGIN is a *K*-hop message-passing GNN model with peripheral subgraph information, which is strictly more powerful than 1-WL and is upper bounded by 3-WL. We adopt GA-MLP and GA-MLP+LaPE as the student models.

As illustrated in Table 3, we can see that (1) For both GCN and KP-GIN as teacher models, MuGSIGA-MLP* outperform GLNNGA-MLP* in most datasets, which demonstrates that MuGSI as a modelagnostic KD framework is effective. (2) The performance of vanilla GA-MLP* is on par with GCN or even superior to GCN, e.g., in DD and IMDB-BINARY. However, distilling knowledge from GCN into GA-MLP* using MuGSI can still benefit student GA-MLP* significantly. For instance, the accuracy for GA-MLP* improves from 78.85% to 80.52% using MuGSI in the DD dataset although GCN merely achieves 76.31% accuracy, similarly in IMDB-BINARY, the classification accuracy of GA-MLP* improves from 79.95% to 81.09% using MuGSI, while GCN achieves 79.27%. Furthermore, MuGSIGA-MLP* outperforms GCN in all 4 datasets with a large margin. (3) For a more powerful teacher model KPGIN, MuGSIGA-MLP* also consistently outperforms GLNNGA-MLP*. Notably, even if KP-GIN is 3-WL equivalent, a 1-hop student GA-MLP* using MuGSI achieves comparable or superior performance.

5.5 How Robust and Efficient is MuGSI in Dynamic Environments? (RQ4)

In practical production environments, graphs are often dynamic, with nodes being inserted or removed over time. Taking REDDIT-BINARY as an example, each node in a graph corresponds to a user engaged in a discussion thread, and edges represent interactions between these users. As nodes can be added or removed, this may lead to distributional shift issues. In this section, we verify how does teacher GIN model and student GA-MLP* perform under this scenario. We utilize the first fold of the REDDIT-BINARY dataset for our experiments. For each graph G in the test set, we first randomly remove 10 nodes from the graph, then we insert them back sequentially to get the same graph G. This process is repeated 20 times for each graph in the test set. As we only remove a small fraction of nodes (2%-3% at most) in each graph, it is reasonable to assume that the graph's label remains unchanged. We calculate two metrics: (1) Average prediction error. For each perturbed graph with k inserted nodes where $k \in [0, 10]$, we assess whether its predicted label matches that of the original graph. The error is binary: 0 for a match and 1 otherwise, and we calculate the average error across all perturbations for each k. (2) Average entropy. Instead of recording a binary variable, we compute the Shannon entropy of the predicted label distribution for each perturbed graph with k insertions. For incorrect predictions, we set the entropy to its maximum value (i.e., 1.0 for binary classification). This metric helps to quantify the confidence of the model predictions.

The average prediction error for MuGSI_{*GA*-*MLP*^{*}} is significantly lower than that for GIN, as depicted in Figure 2, despite comparable accuracies on unperturbed test graphs (90.1% for MuGSI_{*GA*-*MLP*^{*}} vs. 89.86% for GIN). Specifically, GIN's accuracy drops by 7.76% upon the removal of 10 nodes, while MuGSI_{*GA*-*MLP*^{*}}'s accuracy decreases only by 2.77%, this demonstrates the robustness of the student model. We hypothesize that the robustness of MuGSI_{*GA*-*MLP*^{*}} arises from the structural information retained in the model parameters during the knowledge distillation process, which is orthogonal to topological changes. Additionally, the receptive field of GIN (5 hops in this case) is much larger than a 1-hop GA-MLP, hence is more susceptible to the topological changes. Despite its higher average prediction error, GIN's model predictions exhibit greater confidence (i.e., lower entropy) compared to those from MuGSI_{*GA*-*MLP*^{*}.}

Regarding efficiency, as illustrated in Figure 3, GA-MLP* is substantially faster than GIN. This is due to that it takes the entire input **A** and **X** to re-calculate the model prediction for GIN; whereas for GA-MLP*, with *sum* pooling as readout function, we can obtain a static representation first given the graph with 10 nodes removed, then for each node inserted back, we only need to incrementally calculate its representation and sum it with the static representation, followed by a linear transformation. The static representation can be updated with one additional operation. This procedure significantly reduces computational overhead, allowing GA-MLP* to achieve an average incremental inference time of **0.59ms** on a CPU machine, which is **17.18x** faster than GIN using a CPU machine and 4.98x faster than GIN using a CUDA machine. The efficiency makes the student model deployable in resource-constrained environments.

5.6 How Does Each Component Perform in MuGSI? (RQ5)

As MuGSI consists of three components for multi-scaled structural knowledge distillation, we explore how each independent component affects the KD process for several datasets. To ensure a fair

	Datasets	MLP*	w/ GraphKD	w/ ClusterKD	w/ NodeKD	$MuGSI_{MLP^*}$	$\Delta_{GraphKD}$	$\Delta_{ClusterKD}$	Δ_{NodeKD}	Δ_{MuGSI}
	PROTEINS	75.92±2.63	76.28±4.31	76.73±3.71	76.49±3.33	77.10±3.59	0.36(0.47%)	0.81(1.07%)	0.57(0.75%)	1.18(1.55%)
	BZR	81.73±2.21	84.20±3.48	84.68±3.24	83.71±3.46	85.68±2.26	2.47(3.02%)	2.95(3.61%)	1.98(2.42%)	3.95(4.83%)
	DD	79.45±2.79	79.87±2.95	80.13±3.25	79.96±2.53	80.33±2.76	0.42(0.53%)	0.68(0.86%)	0.51(0.64%)	0.88(1.11%)
I	REDDIT-BINARY	84.70±2.44	85.85±2.31	86.73±2.28	86.11±1.97	87.91±1.37	1.15(1.36%)	2.03(2.4%)	1.41(1.66%)	3.21(3.79%)



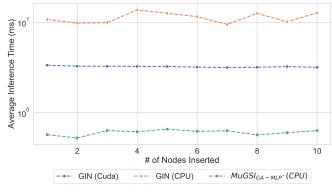


Figure 3: Average inference time from GIN and $MuGSI_{GA-MLP^*}$ when sequentially inserting 10 nodes back to the graphs.

comparison, MLP* is adopted as the baseline method, since we use MLP* as the student model for knowledge distillation. The three components are named GraphKD, ClusterKD, and NodeKD as illustrated in Table 4. We can see that: (1) Each independent component makes a positive contribution to the KD process; (2) For the 4 datasets, ClusterKD consistently brings the largest performance gain; (3) MuGSI leverages joint structural knowledge distillation, outperforms the individual components, showcasing the effectiveness of distilling multi-granularity structural information.

5.7 How Do Different Hyper-parameters Affect the Performance of MuGSI? (RQ6)

We first provide sensitivity analysis for λ , μ , and η , which control the strength of each distillation component in MuGSI. We perform grid search on $\lambda \in (1.0, 1e - 1, 1e - 2), \mu \in (1.0, 1e - 1, 1e - 2), \eta \in$ (1e - 4, 1e - 5), leading to 18 models with different hyper-parameter combinations. We index these models from 0 to 17, as illustrated in Figure 4. As we can see, the correlation for MuGSI_{*MLP*^{*}} and MuGSI_{*GA*-*MLP*^{*}} in REDDIT-BINARY is much higher than that in the BZR dataset, possibly because REDDIT-BINARY is a much larger dataset than BZR (2000 samples vs. 405 samples); Furthermore, MLP^{*} and GA-MLP^{*} both utilize Laplacian eigenvectors in REDDIT-BINARY, whereas in BZR, MLP^{*} is MLP+LaPE, and GA-MLP^{*} is GA-MLP. This may lead to different inductive biases for MuGSI_{*MLP*^{*}} and MuGSI_{*GA*-*MLP*^{*} in BZR, leading to lower correlation between two different student models with different hyper-parameters.}

The random-walk path length is another key hyper-parameter in the path consistency loss $\mathcal{L}_{\mathcal{P}}$. We do an ablation study and investigate the impact of various random-walk path lengths, from which several observations can be made: (1) The choice of an optimal random walk path length appears to be influenced by the inherent topological structure of graphs within specific datasets. This suggests that the most effective path length is not universally constant,

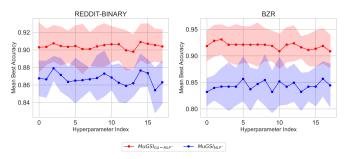


Figure 4: Mean best accuracy for different hyper-parameter combinations for $MuGSI_{MLP^*}$ and $MuGSI_{GA-MLP^*}$.

	PROTEINS	DD	BZR	IMDB-BINARY
\mathcal{L}_4	77.54±2.92	81.15±1.93	92.63±3.68	81.03±3.26
\mathcal{L}_8	78.26±4.78	81.57±2.24	93.10±2.81	80.31±3.36
\mathcal{L}_{12}	77.89±3.45	80.98 ± 2.08	92.80±3.64	80.81±3.25
\mathcal{L}_{16}	78.05 ± 3.84	80.31±2.33	92.66 ± 2.46	80.20±3.96

Table 5: Analysis of the effect of random walk path lengths on MuGSI_{*GA*-*MLP*^{*}} with GIN as the teacher model. Here, \mathcal{L}_i denotes a random walk path of length *i*.

but rather is subject to the unique characteristics of each dataset. (2) Extended random walk path lengths generally yield sub-optimal results. One possible explanation for this trend is that longer paths could introduce additional noise during the knowledge distillation process in capturing local substructures.

6 CONCLUSION

In this paper, we identified an under-explored problem: the GNN-to-MLP distillation for graph classification, then we offer an analysis of why existing GNN-to-MLP KD frameworks are suboptimal for graph classification. We then introduce MuGSI, the first GNN-to-MLP Knowledge Distillation framework for graph classification. MuGSI proposes a novel multi-granularity distillation loss to generate dense learning feedback and facilitate comprehensive knowledge transfer from the teacher model to the student model. MuGSI is model-agnostic, demonstrating comparable performance across a variety of teacher model architectures using 1-hop GA-MLP as the student model. Moreover, MuGSI is robust and efficient in dynamic environments, which serves as a potent technique to tackle test-time distribution shift issues, and enables fast inference in environments with limited computational resources.

References

- Mikhail Belkin and Partha Niyogi. 2003. Laplacian Eigenmaps for Dimensionality Reduction and Data Representation. *Neural Comput.* 15, 6 (jun 2003), 1373–1396. https://doi.org/10.1162/089976603321780317
- [2] Yoshua Bengio, Aaron Courville, and Pascal Vincent. 2014. Representation Learning: A Review and New Perspectives. arXiv:1206.5538 [cs.LG]
- [3] Beatrice Bevilacqua, Fabrizio Frasca, Derek Lim, Balasubramaniam Srinivasan, Chen Cai, Gopinath Balamurugan, Michael M Bronstein, and Haggai Maron. 2021. Equivariant subgraph aggregation networks. arXiv preprint arXiv:2110.02910 (2021).
- [4] Vincent D Blondel, Jean-Loup Guillaume, Renaud Lambiotte, and Etienne Lefebvre. 2008. Fast unfolding of communities in large networks. *Journal of Statistical Mechanics: Theory and Experiment* 2008, 10 (oct 2008), P10008. https: //doi.org/10.1088/1742-5468/2008/10/p10008
- [5] Cristian Bodnar, Fabrizio Frasca, Nina Otter, Yuguang Wang, Pietro Lio, Guido F Montufar, and Michael Bronstein. 2021. Weisfeiler and Lehman go cellular: CW networks. Advances in Neural Information Processing Systems 34 (2021), 2625–2640.
- [6] Giorgos Bouritsas, Fabrizio Frasca, Stefanos Zafeiriou, and Michael M Bronstein. 2022. Improving graph neural network expressivity via subgraph isomorphism counting. *IEEE Transactions on Pattern Analysis and Machine Intelligence* 45, 1 (2022), 657–668.
- [7] Lei Chen, Zhengdao Chen, and Joan Bruna. 2021. On Graph Neural Networks versus Graph-Augmented {MLP}s. In International Conference on Learning Representations. https://openreview.net/forum?id=tiqI7w64JG2
- [8] Ting Chen, Song Bian, and Yizhou Sun. 2020. Are Powerful Graph Neural Nets Necessary? A Dissection on Graph Classification. arXiv:1905.04579 [cs.LG]
- [9] Paul D. Dobson and Andrew J. Doig. 2003. Distinguishing Enzyme Structures from Non-enzymes Without Alignments. *Journal of Molecular Biology* 330, 4 (2003), 771–783. https://doi.org/10.1016/S0022-2836(03)00628-4
- [10] Vijay Prakash Dwivedi, Chaitanya K. Joshi, Anh Tuan Luu, Thomas Laurent, Yoshua Bengio, and Xavier Bresson. 2022. Benchmarking Graph Neural Networks. arXiv:2003.00982 [cs.LG]
- [11] Vijay Prakash Dwivedi, Anh Tuan Luu, Thomas Laurent, Yoshua Bengio, and Xavier Bresson. 2021. Graph neural networks with learnable structural and positional representations. arXiv preprint arXiv:2110.07875 (2021).
- [12] Wenqi Fan, Yao Ma, Qing Li, Yuan He, Eric Zhao, Jiliang Tang, and Dawei Yin. 2019. Graph Neural Networks for Social Recommendation. arXiv:1902.07243 [cs.IR]
- [13] Jiarui Feng, Yixin Chen, Fuhai Li, Anindya Sarkar, and Muhan Zhang. 2022. How Powerful are K-hop Message Passing Graph Neural Networks. arXiv preprint arXiv:2205.13328 (2022).
- [14] Kaituo Feng, Changsheng Li, Ye Yuan, and Guoren Wang. 2022. FreeKD. In Proceedings of the 28th ACM SIGKDD Conference on Knowledge Discovery and Data Mining. ACM. https://doi.org/10.1145/3534678.3539320
- [15] Fabrizio Frasca, Emanuele Rossi, Davide Eynard, Ben Chamberlain, Michael Bronstein, and Federico Monti. 2020. SIGN: Scalable Inception Graph Neural Networks. arXiv:2004.11198 [cs.LG]
- [16] Johannes Gasteiger, Florian Becker, and Stephan Günnemann. 2021. Gemnet: Universal directional graph neural networks for molecules. Advances in Neural Information Processing Systems 34 (2021), 6790–6802.
- [17] Boqing Gong, Kristen Grauman, and Fei Sha. 2013. Connecting the Dots with Landmarks: Discriminatively Learning Domain-Invariant Features for Unsupervised Domain Adaptation. In Proceedings of the 30th International Conference on Machine Learning (Proceedings of Machine Learning Research, Vol. 28), Sanjoy Dasgupta and David McAllester (Eds.). PMLR, Atlanta, Georgia, USA, 222–230. https://proceedings.mlr.press/v28/gong13.html
- [18] Arthur Gretton, Karsten M. Borgwardt, Malte J. Rasch, Bernhard Schölkopf, and Alexander Smola. 2012. A Kernel Two-Sample Test. J. Mach. Learn. Res. 13, null (mar 2012), 723–773.
- [19] Arthur Gretton, Alex Smola, Jiayuan Huang, Marcel Schmittfull, Karsten Borgwardt, and Bernhard Schölkopf. 2008. 131Covariate Shift by Kernel Mean Matching. In Dataset Shift in Machine Learning. The MIT Press. https://doi.org/ 10.7551/mitpress/9780262170055.003.0008 arXiv:https://academic.oup.com/mitpress-scholarship-online/book/0/chapter/166932982/chapter-agpdf/44903280/book_13447_section_166932982.ag.pdf
- [20] Zhichun Guo, Chunhui Zhang, Yujie Fan, Yijun Tian, Chuxu Zhang, and Nitesh Chawla. 2023. Boosting Graph Neural Networks via Adaptive Knowledge Distillation. arXiv:2210.05920 [cs.LG]
- [21] Xiangnan He, Kuan Deng, Xiang Wang, Yan Li, Yongdong Zhang, and Meng Wang. 2020. Lightgcn: Simplifying and powering graph convolution network for recommendation. In Proceedings of the 43rd International ACM SIGIR conference on research and development in Information Retrieval. 639–648.
- [22] Geoffrey Hinton, Oriol Vinyals, and Jeff Dean. 2015. Distilling the Knowledge in a Neural Network. arXiv:1503.02531 [stat.ML]
- [23] Geoffrey E Hinton and Sam Roweis. 2002. Stochastic Neighbor Embedding. In Advances in Neural Information Processing Systems, S. Becker, S. Thrun, and K. Obermayer (Eds.), Vol. 15. MIT Press. https://proceedings.neurips.cc/paper_

files/paper/2002/file/6150ccc6069bea6b5716254057a194ef-Paper.pdf

- [24] Weihua Hu, Matthias Fey, Marinka Zitnik, Yuxiao Dong, Hongyu Ren, Bowen Liu, Michele Catasta, and Jure Leskovec. 2021. Open Graph Benchmark: Datasets for Machine Learning on Graphs. arXiv:2005.00687 [cs.LG]
- [25] Weihua Hu, Bowen Liu, Joseph Gomes, Marinka Zitnik, Percy Liang, Vijay Pande, and Jure Leskovec. 2020. Strategies for Pre-training Graph Neural Networks. arXiv:1905.12265 [cs.LG]
- [26] Jiayuan Huang, Arthur Gretton, Karsten Borgwardt, Bernhard Schölkopf, and Alex Smola. 2006. Correcting Sample Selection Bias by Unlabeled Data. In Advances in Neural Information Processing Systems, B. Schölkopf, J. Platt, and T. Hoffman (Eds.), Vol. 19. MIT Press. https://proceedings.neurips.cc/paper_files/ paper/2006/file/a2186aa7c086b46ad4e8bf81e2a3a19b-Paper.pdf
- [27] Chaitanya K. Joshi, Fayao Liu, Xu Xun, Jie Lin, and Chuan Sheng Foo. 2022. On Representation Knowledge Distillation for Graph Neural Networks. *IEEE Transactions on Neural Networks and Learning Systems* (2022), 1–12. https://doi.org/10.1109/tnnls.2022.3223018
- [28] Diederik P. Kingma and Jimmy Ba. 2017. Adam: A Method for Stochastic Optimization. arXiv:1412.6980 [cs.LG]
- [29] Thomas N Kipf and Max Welling. 2016. Semi-supervised classification with graph convolutional networks. arXiv preprint arXiv:1609.02907 (2016).
- [30] Risi Kondor, Hy Truong Son, Horace Pan, Brandon Anderson, and Shubhendu Trivedi. 2018. Covariant compositional networks for learning graphs. arXiv preprint arXiv:1801.02144 (2018).
- [31] Carlos Lassance, Myriam Bontonou, Ghouthi Boukli Hacene, Vincent Gripon, Jian Tang, and Antonio Ortega. 2019. Deep geometric knowledge distillation with graphs. arXiv:1911.03080 [cs.LG]
- [32] Yujia Li, Chenjie Gu, Thomas Dullien, Oriol Vinyals, and Pushmeet Kohli. 2019. Graph Matching Networks for Learning the Similarity of Graph Structured Objects. arXiv:1904.12787 [cs.LG]
- [33] Haggai Maron, Heli Ben-Hamu, Hadar Serviansky, and Yaron Lipman. 2019. Provably powerful graph networks. Advances in neural information processing systems 32 (2019).
- [34] Haggai Maron, Heli Ben-Hamu, Nadav Shamir, and Yaron Lipman. 2018. Invariant and equivariant graph networks. arXiv preprint arXiv:1812.09902 (2018).
- [35] Haggai Maron, Or Litany, Gal Chechik, and Ethan Fetaya. 2020. On learning sets of symmetric elements. In International Conference on Machine Learning. PMLR, 6734–6744.
- [36] Christopher Morris, Nils M. Kriege, Franka Bause, Kristian Kersting, Petra Mutzel, and Marion Neumann. 2020. TUDataset: A collection of benchmark datasets for learning with graphs. arXiv:2007.08663 [cs.LG]
- [37] Christopher Morris, Martin Ritzert, Matthias Fey, William L Hamilton, Jan Eric Lenssen, Gaurav Rattan, and Martin Grohe. 2019. Weisfeiler and leman go neural: Higher-order graph neural networks. In Proceedings of the AAAI conference on artificial intelligence, Vol. 33. 4602–4609.
- [38] Hoang NT and Takanori Maehara. 2019. Revisiting Graph Neural Networks: All We Have is Low-Pass Filters. arXiv:1905.09550 [stat.ML]
- [39] Bryan Perozzi, Rami Al-Rfou, and Steven Skiena. 2014. DeepWalk. In Proceedings of the 20th ACM SIGKDD international conference on Knowledge discovery and data mining. ACM. https://doi.org/10.1145/2623330.2623732
- [40] B. Ramsundar, P. Eastman, P. Walters, and V. Pande. 2019. Deep Learning for the Life Sciences: Applying Deep Learning to Genomics, Microscopy, Drug Discovery, and More. O'Reilly Media. https://books.google.com/books?id=tYFKuwEACAAJ
- [41] Yating Ren, Junzhong Ji, Lingfeng Niu, and Minglong Lei. 2022. Multi-task Selfdistillation for Graph-based Semi-Supervised Learning. arXiv:2112.01174 [cs.LG]
- [42] Nino Shervashidze, Pascal Schweitzer, Erik Jan van Leeuwen, Kurt Mehlhorn, and Karsten M. Borgwardt. 2011. Weisfeiler-Lehman Graph Kernels. J. Mach. Learn. Res. 12, null (nov 2011), 2539–2561.
- [43] Erik Thiede, Wenda Zhou, and Risi Kondor. 2021. Autobahn: Automorphismbased graph neural nets. Advances in Neural Information Processing Systems 34 (2021), 29922–29934.
- [44] Yijun Tian, Chuxu Zhang, Zhichun Guo, Xiangliang Zhang, and Nitesh Chawla. 2023. Learning MLPs on Graphs: A Unified View of Effectiveness, Robustness, and Efficiency. In *The Eleventh International Conference on Learning Representations*. https://openreview.net/forum?id=Cs3r5KLdoj
- [45] Clement Vignac, Andreas Loukas, and Pascal Frossard. 2020. Building powerful and equivariant graph neural networks with structural message-passing. Advances in Neural Information Processing Systems 33 (2020), 14143–14155.
- [46] Nikil Wale and George Karypis. 2006. Comparison of Descriptor Spaces for Chemical Compound Retrieval and Classification. In Sixth International Conference on Data Mining (ICDM'06). 678–689. https://doi.org/10.1109/ICDM.2006.39
- [47] Felix Wu, Tianyi Zhang, Amauri Holanda de Souza Jr. au2, Christopher Fifty, Tao Yu, and Kilian Q. Weinberger. 2019. Simplifying Graph Convolutional Networks. arXiv:1902.07153 [cs.LG]
- [48] Lirong Wu, Haitao Lin, Yufei Huang, Tianyu Fan, and Stan Z. Li. 2023. Extracting Low-/High- Frequency Knowledge from Graph Neural Networks and Injecting it into MLPs: An Effective GNN-to-MLP Distillation Framework. arXiv:2305.10758 [cs.LG]

- [49] Lirong Wu, Haitao Lin, Yufei Huang, and Stan Z. Li. 2022. Knowledge Distillation Improves Graph Structure Augmentation for Graph Neural Networks. In Advances in Neural Information Processing Systems, Alice H. Oh, Alekh Agarwal, Danielle Belgrave, and Kyunghyun Cho (Eds.). https://openreview.net/forum? id=7yHte3tH8Xh
- [50] Lirong Wu, Haitao Lin, Yufei Huang, and Stan Z. Li. 2023. Quantifying the Knowledge in GNNs for Reliable Distillation into MLPs. arXiv:2306.05628 [cs.LG]
- [51] Keyulu Xu, Weihua Hu, Jure Leskovec, and Stefanie Jegelka. 2019. How Powerful are Graph Neural Networks? arXiv:1810.00826 [cs.LG]
- [52] Bencheng Yan, Chaokun Wang, Gaoyang Guo, and Yunkai Lou. 2020. TinyGNN: Learning Efficient Graph Neural Networks. In Proceedings of the 26th ACM SIGKDD International Conference on Knowledge Discovery & Data Mining (Virtual Event, CA, USA) (KDD '20). Association for Computing Machinery, New York, NY, USA, 1848–1856. https://doi.org/10.1145/3394486.3403236
- [53] Pinar Yanardag and S.V.N. Vishwanathan. 2015. Deep Graph Kernels. In Proceedings of the 21th ACM SIGKDD International Conference on Knowledge Discovery and Data Mining (Sydney, NSW, Australia) (KDD '15). Association for Computing Machinery, New York, NY, USA, 1365–1374. https://doi.org/10.1145/2783258. 2783417
- [54] Tianjun Yao, Yingxu Wang, Kun Zhang, and Shangsong Liang. 2023. Improving the Expressiveness of K-Hop Message-Passing GNNs by Injecting Contextualized Substructure Information (*KDD* '23). Association for Computing Machinery, New York, NY, USA, 12 pages. https://doi.org/10.1145/3580305.3599390
- [55] Jiaxuan You, Jonathan M Gomes-Selman, Rex Ying, and Jure Leskovec. 2021. Identity-aware graph neural networks. In Proceedings of the AAAI Conference on Artificial Intelligence, Vol. 35. 10737–10745.
- [56] Sergey Zagoruyko and Nikos Komodakis. 2017. Paying More Attention to Attention: Improving the Performance of Convolutional Neural Networks via Attention Transfer. arXiv:1612.03928 [cs.CV]
- [57] Hanlin Zhang, Shuai Lin, Weiyang Liu, Pan Zhou, Jian Tang, Xiaodan Liang, and Eric P. Xing. 2023. Iterative Graph Self-Distillation. arXiv:2010.12609 [cs.LG]
- [58] Jing Zhang, Jie Tang, Cong Ma, Hanghang Tong, Yu Jing, and Juanzi Li. 2015. Panther: Fast Top-k Similarity Search in Large Networks. arXiv:1504.02577 [cs.SI]
- [59] Muhan Zhang and Pan Li. 2021. Nested Graph Neural Networks. arXiv:2110.13197 [cs.LG]
- [60] Shichang Zhang, Yozen Liu, Yizhou Sun, and Neil Shah. 2022. Graphless Neural Networks: Teaching Old MLPs New Tricks via Distillation. arXiv:2110.08727 [cs.LG]
- [61] Wentao Zhang, Xupeng Miao, Yingxia Shao, Jiawei Jiang, Lei Chen, Olivier Ruas, and Bin Cui. 2020. Reliable Data Distillation on Graph Convolutional Network. In Proceedings of the 2020 ACM SIGMOD International Conference on Management of Data (Portland, OR, USA) (SIGMOD '20). Association for Computing Machinery, New York, NY, USA, 1399–1414. https://doi.org/10.1145/3318464.3389706
- [62] Lingxiao Zhao, Wei Jin, Leman Akoglu, and Neil Shah. 2021. From stars to subgraphs: Uplifting any GNN with local structure awareness. arXiv preprint arXiv:2110.03753 (2021).

A APPENDIX

A.1 More Experiment Setting and Implementation Details

Teacher GNN Models. The hyper-parameter search spaces for GCN and GIN include: the number of layers $L = \{2, 3, 5\}$, dropout rate $p = \{0, 0.5\}$. The hidden size $H = \{32, 64\}$. The search space for KPGIN is: number of layers $L = \{2, 3, 4\}$, dropout rate $p = \{0, 0.5\}$, number of hops $K = \{3, 4\}$, combine function $F = \{attention, geometric\}$ The kernel is the shortest path kernel and the hidden size is 64 for all the datasets. For TUDataset, the GNN model is selected based on the mean best validation accuracy. For CIFAR10 the teacher model is obtained according to the best accuracy on the test dataset, and for MolHIV, the teacher GNN model is obtained according to the best ROCAUC value on the test dataset.

Student MLP Models. The hyper-parameter search space for MLP and GA-MLP is: number of layers $L = \{3, 4\}$, dropout is not used for TUDataset and CIFAR10; for MolHIV, dropout is set to 0.5. The hidden size of student models is set to 64 uniformly.

Model Training. For TUDataset, all models are trained for 350 epochs, initial learning rate is 8e - 3, with a decaying factor of 0.6 with patience to be 30 epochs. For CIFAR10, all models are trained

for 120 epochs. The initial learning rate is 8e - 3, with a decaying factor of 0.6 with patience to be 15 epochs. For MolHIV, all models are trained for 100 epochs, The initial learning rate is 1e - 3, with a decaying factor of 0.75 with patience to be 15 epochs. The batch size for TUDataset and MolHIV is 32, and 128 for CIFAR10. All student models are trained 3 times and we report the average results with 1 standard deviation. We use Adam optimizer [28] across all the experiments.

KD Framework. For GLNN, the strength for \mathcal{L}_{SL} is searched over {1.0, 1e - 1, 1e - 2, 1e - 3}; For NOSMOG, the strength for \mathcal{L}_{SL} is fixed to 1.0, and the strength for representational similarity loss is searched over {1.0, 1e - 1, 1e - 2, 1e - 3}, the adversarial feature augmentation is not utilized as in graph classification dataset, node features are typically represented as one-hot vectors with limited dimensions; For MuGSI, the strength for \mathcal{L}_{SL} is fixed to 1.0. λ, μ, η in Eq. 11 are searched over {1.0, 1e - 1, 1e - 2}, {1.0, 1e - 1, 1e - 2} and {1e - 4, 1e - 5} respectively.

Other Implementations. To sample a random walk path for path consistency loss $\mathcal{L}_{\mathcal{P}}$, we use *generate_random_paths* from *networkx*. The path length is fixed to 8 uniformly. The clustering algorithm for \mathcal{L}_C is Louvain method [4]. We use *python-louvain* package for our implementation. The graph pooling function (readout function) is attention-based aggregation [32] or *summation*. Moreover, the graph pooling and cluster pooling share the same pooling function (if attention-based aggregation is utilized) to improve generalizability.

A.2 Complexity Analysis

Time Complexity. Although the time complexity during the inference stage for student MLP and GA-MLP models is identical to the vanilla student models without using knowledge distillation. The preprocessing and training stage will incur some extra computational costs. Specifically, in preprocessing stage, to compute $AD^{-1}X$ for 1-hop neighborhood aggregation for GA-MLP, it take $O\left(|V|dD\right)$ when A is a sparse matrix. Here D is the number of feature dimensions and \bar{d} is the average node degree. To compute the clustering assignment, as we use the Louvain method for our implementation, the time complexity is O(|V|log|V|). The preprocessing is only performed once, hence the cost is affordable. During the training stage, in addition to the training cost of the teacher GNN model and student MLP model, the extra computational cost comes from random walk path sampling for node-level distillation. As generate_random_paths from networkx follows the implementation of [58], the time complexity is $O(RT \log \bar{d})$, which can be simplified as O(cRT), where c is a small constant, T is the number of steps for each path, R is the number of random walk paths to sample, \overline{d} is the average node degree. Since T and R are typically small integers, the extra computational cost during the training stage is also affordable.

Space Complexity. Regarding the space complexity, given a graph with *n* nodes and *m* edges, MuGSI's space complexity is only O(n), which is lower than that of GIN [51] and GCN [29], both of which are O(m). It is also significantly lower than more powerful GNNs, such as KPGIN [13], which has a worst-case space complexity of $O(n^2)$, and GIN-AK+ [62], with a space complexity of O(hm), where *h* is the height of the extracted rooted subgraphs.

Furthermore, MuGSI's space complexity is much lower than that of NOSMOG [44], which incurs a space complexity of $O(n^2)$ during the training stage. we also provide a table below to demonstrate the training and test running time, as well as the memory consumption for various methods.

A.3 Pseudo-code for MuGSI

The pseudo-code of the proposed framework MuGSI is summarized in Algorithm 1.

Algorithm 1 Algorithm for the MuGSI Knowledge Distillation Framework

- **Input:** Graph datasets $\mathcal{D} = \mathcal{D}_L \cup \mathcal{D}_U$, #epochs *E*, # paths to sample *R*, student model type \mathcal{M}_S
- **Output:** Predicted labels \mathcal{Y}_U and optimized network parameters of student model Θ_s^{ϵ}

Randomly initialize parameters of teacher model Θ_T and student model Θ_S .

Train multiple teacher GNN models with different hyperparameters using D, select the best GNN model Θ_T^*

- **for** each graph $G = \{\mathcal{V}, \mathcal{E}, \mathbf{X}\}$ in \mathcal{D} **do** \triangleright Preprocessing stage Compute the clustering assignment for each node $v \in G$ using Louvain method
 - Compute the top-k non-trivial Laplacian eigenvector X_{LaPE} Set $X \leftarrow CONCAT(X, X_{LaPE}) \rightarrow Optional$ if \mathcal{M}_S is GA-MLP then

Compute 1-hop neighborhood aggregation feature $\tilde{X} = AD^{-1}X \triangleright$ For GA-MLP, the student model input is X and \tilde{X} ; for MLP, the model input is X

end if

end for

for epoch $\in \{1, 2, ..., E\}$ **do**

Obtain h_G^T and h_G^S , and calculate whole-graph distillation loss \mathcal{L}_G using Eq. 6

Obtain K_S and K_T according to Eq. 7, and calculate intercluster distillation loss \mathcal{L}_C using Eq. 8

Randomly sample *R* random walk paths, compute p(u|v) and q(u|v) according to Eq. 9, and calculate path consistency distillation loss $\mathcal{L}_{\mathcal{P}}$ using Eq. 10

Obtain ground-truth label \mathcal{Y}_L from \mathcal{D}_L and soft logits $\hat{\mathcal{Y}}_L$ from teacher model output, calculate final loss \mathcal{L} using Eq. 11 end for

Predict \mathcal{Y}_U from \mathcal{D}_U using optimized student model Θ_S^* **Return** Predicted labels \mathcal{Y}_U and student model Θ_S^*

A.4 Discussion

In this section, we first establish connections between the subgraphlevel distillation loss \mathcal{L}_C and Maximum Mean Discrepancy, then we offer an explanation to explain why MuGSI is effective for graph classification.

A.4.1 **Relation To Maximum Mean Discrepancy.** Maximum Mean Discrepancy (MMD) is a widely used criterion in Domain Adaptation [17, 19, 26], which compares distributions in the Reproducing Kernel Hilbert Space (RKHS) [18]. Assume we have two sets

of samples, $\mathcal{X} = \{x^i\}_{i=1}^N$ and $\mathcal{Y} = \{y^j\}_{j=1}^M$, drawn from distributions p and q, respectively. The squared MMD distance between p and q can be expressed as follows:

$$\mathcal{L}_{\text{MMD}^{2}}(\mathcal{X}, \mathcal{Y}) = \left\| \frac{1}{N} \sum_{i=1}^{N} \phi\left(\mathbf{x}^{i}\right) - \frac{1}{M} \sum_{j=1}^{M} \phi\left(\mathbf{y}^{j}\right) \right\|_{2}^{2}$$
$$= \frac{1}{N^{2}} \sum_{i=1}^{N} \sum_{i'=1}^{N} k\left(\mathbf{x}^{i}, \mathbf{x}^{i'}\right) + \frac{1}{M^{2}} \sum_{j=1}^{M} \sum_{j'=1}^{M} k\left(\mathbf{y}^{j}, \mathbf{y}^{j'}\right)$$
$$- \frac{2}{MN} \sum_{i=1}^{N} \sum_{j=1}^{M} k\left(\mathbf{x}^{i}, \mathbf{y}^{j}\right),$$
(12)

where $\phi(\cdot)$ is an explicit mapping function, and $k(\cdot, \cdot)$ is a kernel function that projects the sample vectors into a higher or infinite dimensional feature space. MMD loss is 0 if and only if p = q when the feature space corresponds to a universal RKHS. Minimizing MMD loss is equivalently minimizing the distance between distribution p and q. There are many valid kernels for MMD, in the specific case of employing a polynomial kernel $k(\mathbf{x}, \mathbf{y}) = (\mathbf{x}^{\top}\mathbf{y} + c)^d$ with parameters d = 2 and c = 0, the resulting MMD is represented as follows:

$$\mathcal{L}_{\mathrm{MMD}_{P}^{2}}\left(\mathbf{H}_{C}^{T},\mathbf{H}_{C}^{S}\right) = \|\mathbf{G}_{S}-\mathbf{G}_{T}\|_{F}^{2},\qquad(13)$$

here $\mathbf{H}_{C}^{T} \in \mathbb{R}^{N_{C} \times F}$ and $\mathbf{H}_{C}^{S} \in \mathbb{R}^{N_{C} \times F}$ are the cluster-level representations for a given graph *G* obtained from teacher and student model respectively, *F* denotes the hidden dimension size. $\mathbf{G}_{S}, \mathbf{G}_{T} \in \mathbb{R}^{N_{C} \times N_{C}}$ is the Gram matrix with each entry $g_{ij} = \langle \mathbf{h}_{C_{i}}, \mathbf{h}_{C_{j}} \rangle$ (the subscript S and T are omitted here). As illustrated in Eq. 7 and Eq. 8, the inter-cluster distillation loss \mathcal{L}_{C} is a slightly modified version of $\mathcal{L}_{\mathrm{MMD}_{P}^{2}}$, which aims to minimize the distance of the distribution over subgraphs (clusters) for teacher model and student model.

A.4.2 Why MuGSI is Effective for Graph Classification. The core of MuGSI is the multi-granularity distillation loss, which is composed of graph-level distillation loss, cluster-level distillation loss, and node-level distillation loss. For cluster-level distillation loss \mathcal{L}_{C} , we have shown in the previous subsection that it forces the student model to approximate the teacher GNN model in distributional space over clusters. For graph-level distillation loss \mathcal{L}_{G} , if we assume the graph representations z_{G}^{T} and z_{G}^{S} for a given graph G, as generated by the teacher and student models respectively, follows Gaussian distribution with mean h_{G}^{T} , h_{G}^{S} and the same covariance Σ , i.e., $z_{G}^{T} \sim \mathcal{N}\left(h_{G}^{T}, \Sigma\right)$ and $z_{G}^{S} \sim \mathcal{N}\left(h_{G}^{S}, \Sigma\right)$, then the KL divergence between z_{G}^{T} and z_{G}^{S} is given by:

$$\mathcal{D}_{KL}\left(z_G^T, z_G^S\right) = \frac{1}{2}\left(h_G^T - h_G^S\right)^T \Sigma^{-1}\left(h_G^T - h_G^S\right).$$
(14)

Consequently, the graph-level distillation loss $\mathcal{L}_{\mathcal{G}}$ serves to minimize this KL divergence, thereby ensuring that the distribution of z_G^S closely approximates that of z_G^T . Finally, prior research has established that multi-step random walks are capable of extracting local substructures for any node $v \in G$ [54]. In light of this, we employ random walks to calculate p(u|v) and q(u|v) as a surrogate loss in

	DD	PROTEINS	BZR	NCI1	IMDB-BINARY	REDDIT-BINARY
MuGSI w/ AttnPooling MuGSI w/ SumPooling					80.31±3.36 80.09±3.66	90.91±2.05 91.20±2.33

Table 6: Experiment results for different pooling functions.

Table 7: Comparison of time and memory consumption for MuGSI and other baselines.

		GIN	GLNN	NOSMOG	KPGIN	GIN-AK+	MuGSI
	ACC	79.25±3.22	76.28±2.61	78.35±2.74	78.56±3.17	78.62±3.01	78.26±4.78
PROTEINS	Training Runtime(S/Epoch)	0.96	2.16	2.32	1.18	1.02	5.31
PROTEINS	Testing Runtime(S/Epoch)	0.31	0.26	0.25	0.27	0.27	0.25
	Max Allocated Memory(MB)	32.3	14.12	217.63	70.17	2722	11.41
	ACC	91.35±1.58	89.55±2.21	89.09±1.64		94.8±0.8	90.91±2.05
REDDIT-BINARY	Training Runtime(S/Epoch)	2.62	3.64	3.63	>24H	OOM	22.15
KEDDI I-DINAK I	Testing Runtime(S/Epoch)	0.26	0.25	0.26	>24П		0.25
	Max Allocated Memory(MB)	418.09	192.48	16538.79			121.72
	ACC	77.67±2.86	79.86±2.31	80.41±3.57	81.07±2.83	80.1±2.04	81.57±2.24
DD	Training Runtime(S/Epoch)	0.76	3.12	3.37	1.76	2.92	12.53
DD	Testing Runtime(S/Epoch)	0.19	0.21	0.22	0.23	0.31	0.2
	Max Allocated Memory(MB)	244.73	124.36	7096.61	899.66	13601.92	88.17

Dataset	# Tasks	# Graphs	Ave. # Nodes	Ave. # Edges
PROTEINS	2	1113	39.06	72.82
NCI1	2	4110	29.87	32.3
BZR	2	405	35.75	38.36
DD	2	1178	284.32	715.66
REDDIT-BINARY	2	2000	429.63	497.75
IMDB-BINARY	2	1000	19.77	96.53
CIFAR10	10	60000	117.63	941.07
MolHIV	2	41127	25.5	27.5

Table 8: Dataset statistics

Eq. 10, thereby aligning the distribution over local substructures between the student and teacher models.

The proposed multi-granularity distillation loss addresses the challenges discussed in Section 1 by generating dense learning signals across multiple scales of graph structure, and ensures a comprehensive transfer of structural knowledge by aligning multiple distributions between the student and teacher models, which is proven to be efficient and effective in extensive experiments.

A.5 More Experimental Results

MuGSI with Different Pooling Functions. To ensure a fair comparison, we also adopt AttentionalAggregation [32] as pooling function for other baseline methods and MuGSI. To study the impact of different pooling functions for MuGSI, we include the following additional experimental results where the student model is GA-MLP. As shown in Table 6, sum pooling can sometimes lead to better performance, demonstrating the effectiveness of MuGSI.

Time and Memory Consumptions. As illustrated in Table 7, MuGSI is significantly more memory-efficient than other baseline methods. Notably, it only consumes 1%-10% memory compared with NOSMOG and more powerful GNN models such as KPGIN [13] and GIN-AK+ [62], which aligns with our space complexity analysis.

A.6 Datasets Statistics

The datasets statistics are illustrated in Table 8.