# JWST/MIRI photometric detection at 7.7 $\mu$ m of the stellar continuum and nebular emission in a galaxy at z > 14

Jakob M. Helton<sup>1\*</sup>, George H. Rieke<sup>1</sup>, Stacey Alberts<sup>1</sup>, Zihao Wu<sup>2</sup>, Daniel J. Eisenstein<sup>2</sup>, Kevin N. Hainline<sup>1</sup>, Stefano Carniani<sup>3</sup>, Zhiyuan Ji<sup>1</sup>, William M. Baker<sup>4,5</sup> Rachana Bhatawdekar<sup>6</sup>, Andrew J. Bunker<sup>7</sup>, Phillip A. Cargile<sup>2</sup>. Stéphane Charlot<sup>8</sup>, Jacopo Chevallard<sup>7</sup>, Francesco D'Eugenio<sup>4,5</sup>, Eiichi Egami<sup>1</sup>, Benjamin D. Johnson<sup>2</sup>, Gareth C. Jones<sup>7</sup>, Jianwei Lyu<sup>1</sup>, Roberto Maiolino<sup>4,5,9</sup>, Pablo G. Pérez-González<sup>10</sup>, Marcia J. Rieke<sup>1</sup>, Brant Robertson<sup>11</sup>, Aayush Saxena<sup>7,9</sup>, Jan Scholtz<sup>4,5</sup>, Irene Shivaei<sup>10</sup>, Fengwu Sun<sup>1</sup>, Sandro Tacchella<sup>4,5</sup>, Lily Whitler<sup>1</sup>, Christina C. Williams<sup>12</sup>. Christopher N. A. Willmer<sup>1</sup>, Chris Willott<sup>13</sup>, Joris Witstok<sup>4,5</sup>, Yongda Zhu<sup>1</sup> <sup>1</sup>Steward Observatory, University of Arizona, 933 N. Cherry Ave., Tucson, AZ, 85721, USA. <sup>2</sup>Center for Astrophysics, Harvard & Smithsonian, 60 Garden St., Cambridge, MA, 02138, USA. <sup>3</sup>Scuola Normale Superiore, Piazza dei Cavalieri 7, I-56126, Pisa, Italy. <sup>4</sup>Kavli Institute for Cosmology, University of Cambridge, Madingley Road, CB3 0HA, Cambridge, UK. <sup>5</sup>Cavendish Laboratory, University of Cambridge, 19 JJ Thomson Avenue, CB3 0HE, Cambridge, UK. <sup>6</sup>European Space Agency (ESA), European Space Astronomy Centre (ESAC), Camino Bajo del Castillo s/n, 28692 Villanueva de la Cañada, Madrid, Spain. <sup>7</sup>Department of Physics, University of Oxford, Denys Wilkinson Building, Keble Road, OX1 3RH, Oxford, UK.

<sup>8</sup>Sorbonne Université, CNRS, UMR 7095, Institut d'Astrophysique de Paris, 98 bis bd Arago, 75014, Paris, France. <sup>9</sup>Department of Physics and Astronomy, University College London, Gower Street, WC1E 6BT, London, UK.

<sup>10</sup>Centro de Astrobiología (CAB), CSIC–INTA, Cra. de Ajalvir Km. 4, 28850- Torrejón de Ardoz, Madrid, Spain.

<sup>11</sup>Department of Astronomy and Astrophysics, University of California, Santa Cruz, 1156 High Street, Santa Cruz, CA, 96054, USA.

<sup>12</sup>NSF's National Optical-Infrared Astronomy Research Laboratory, 950 North Cherry Avenue, Tucson, AZ, 85719, USA.

<sup>13</sup>NRC Herzberg, 5071 West Saanich Rd., Victoria, BC, V9E 2E7, Canada.

\*Corresponding author(s). E-mail(s): jakobhelton@arizona.edu;

#### Abstract

The James Webb Space Telescope (JWST) has spectroscopically confirmed numerous galaxies at z > 10. While weak rest-ultraviolet emission lines have only been seen in a handful of sources, the stronger rest-optical emission lines are highly diagnostic and accessible at mid-infrared wavelengths with the Mid-Infrared Instrument (MIRI) of JWST. We report the photometric detection of the most distant spectroscopically confirmed galaxy JADES-GS-z14-0 at  $z = 14.32^{+0.08}_{-0.20}$  with MIRI at 7.7  $\mu$ m. The most plausible solution for the stellar population properties is that this galaxy contains half a billion solar masses in stars with a strong burst of star formation in the most recent few million years. For this model, at least one-third of the flux at 7.7  $\mu$ m comes from the rest-optical emission lines H $\beta$  and/or [OIII] $\lambda\lambda$ 4959,5007. The inferred properties of JADES-GS-z14-0 suggest rapid mass assembly and metal enrichment during the earliest phases of galaxy formation.

**Keywords:** Galaxy evolution (594); Galaxy formation (595); High-redshift galaxies (734)

A companion paper reports the spectroscopic confirmation of JADES-GS-z14-0 at redshift  $z = 14.32^{+0.08}_{-0.20}$ , which makes it the most distant galaxy with a spectroscopically confirmed redshift (Carniani et al. 2024). This galaxy is remarkably luminous, with a rest-ultraviolet (UV) absolute magnitude  $M_{\rm UV} \approx -20.81 \pm 0.16$ , and we are observing it roughly 280 million years after the Big Bang. This result may require a re-assessment of ideas about early galaxy formation, suggesting a slow decline in the number density of galaxies at z > 12, with increasing efficiency of galaxy formation in halos at higher redshifts [1]. In this work, we present the robust photometric detection of JADES-GS-z14-0 with the Mid-Infrared Instrument (MIRI) at an observed wavelength of  $\lambda_{\rm obs} \approx 7.7 \ \mu m$ , corresponding to rest-frame wavelengths of  $\lambda_{\rm rest} \approx 4400 - 5700 \ \text{Å}$ . These ultra-deep observations with MIRI/F770W provide more information about the nature of this remarkable galaxy, and are among the longest mid-infrared integrations to date, with an on-source integration time of  $t_{\rm obs} \approx 23.8$  hr for JADES-GS-z14-0.

The rest-optical nebular emission lines are one of the primary means to characterize the physical conditions in galaxies. However, the redshift of JADES-GS-z14-0 has shifted these lines into the wavelength coverage of MIRI, beyond the wavelength coverage of the Near Infrared Camera (NIRCam) and the Near Infrared Spectrograph (NIRSpec) of JWST. The superb performance of JWST [2], alongside the remarkable brightness of the most extreme high-redshift galaxies, will allow MIRI to explore the rest-optical regime and provide important insights into the nature of the earliest galaxies. The first example of MIRI being used at the redshift frontier was with the spectroscopic identification of the rest-optical emission lines [OIII] $\lambda\lambda$ 4959,5007 and H $\alpha$  in the galaxy GHZ2/GLASS-z12 at  $z = 12.33\pm0.02$  [3]. These results highlight the power of combining observations from NIRCam, NIRSpec, and MIRI to understand the properties of the very first galaxies.

An analysis of the NIRCam and NIRSpec observations for JADES-GS-z14-0 is presented in a companion paper (Carniani et al. 2024). They find a sharp drop in the flux density around an observed wavelength of  $\lambda_{obs} \approx 1.85 \ \mu m$  that is caused by a Lyman- $\alpha$  break. The full width at half maximum (FWHM) of the intrinsic rest-UV light profile is  $0.16 \pm 0.01$  arcseconds (corresponding to a de-convolved half-light radius of  $260 \pm 20$  parsecs). Given its spatial extent, the rest-UV emission appears not to be dominated by emission from an active galactic nucleus (AGN). The rest-UV continuum slope  $\beta_{\rm UV} \approx -2.20 \pm 0.07$  is relatively red for a very young stellar population, suggesting that the UV emission is affected by a small amount of dust attenuation. The properties of JADES-GS-z14-0 add to the evidence that a population of luminous and massive galaxies is already in place less than 300 million years after the Big Bang, with number densities more than ten times higher than extrapolations based on pre-JWST observations (Carniani et al. 2024).

Figure 1 presents in an inset panel the JWST F770W-F277W-F115W false-color image for JADES-GS-z14-0. The apparent color of this galaxy is caused by (1) the complete absorption of emission by the intergalactic medium (IGM) in the F115W filter and (2) the excess rest-optical emission in the F770W filter relative to the rest-UV emission in the F277W filter. JADES-GS-z14-0 is close in projection to a foreground galaxy at a separation of roughly 0.4 arcseconds to the east, which we refer to as NIRCam ID 183349 (Carniani et al. 2024). The lensing magnification caused by 183349

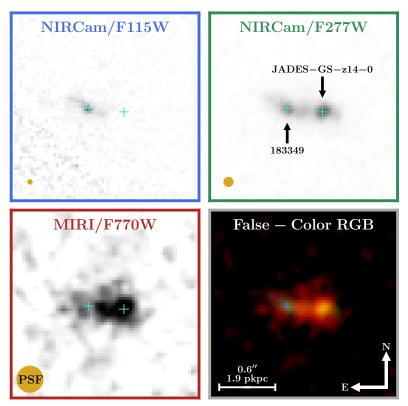


Fig. 1: The most distant galaxy spectroscopically confirmed by the JWST Advanced Deep Extragalactic Survey (JADES). This galaxy was initially selected from ultra-deep NIRCam and MIRI imaging with JWST (F770W-F277W-F115W shown as an RGB false-color mosaic in the lower right). It was targeted for NIRSpec MSA follow-up observations and is the first spectroscopically confirmed redshift z > 14 system. JADES-GS-z14-0 is to the right and the foreground galaxy NIRCam ID 183349 to the left. The apparent color of JADES-GS-z14-0 is caused by the absorption of the NIRCam/F115W flux by the intervening IGM and the rest-optical nebular emission line excess in the MIRI/F770W flux relative to NIRCam/F277W.

and another low-redshift neighboring object to the south is estimated to be small with a lensing magnification factor of  $\mu = 1.2$  (Carniani et al. 2024). All of the analyses and results presented here have been corrected for this magnification factor.

Interpreting the ultra-deep MIRI observations in the context of the ultra-deep NIRCam observations requires measuring the flux density in MIRI relative to the flux density in one of the long-wavelength NIRCam filters. The FWHMs of the F770W and F444W point spread functions (PSFs) are 0.269 arcseconds and 0.145 arcseconds, respectively, which makes separating JADES-GS-z14-0 from 183349 challenging, but essential. To meet this challenge, we measure photometry by performing model fitting

	Photometry for JADES-GS-z14-0		
Instrument/Filter	Model Fitting [nJy]		
$\operatorname{NIRCam}/\operatorname{F090W}$	$-2.1 \pm 0.6$		
$\mathrm{NIRCam}/\mathbf{F115W}$	$-0.8 \pm 0.4$		
$\mathrm{NIRCam}/\mathbf{F150W}$	$1.2 \pm 0.5$		
$\mathrm{NIRCam}/\mathbf{F162M}$	$-1.5 \pm 0.9$		
$\mathrm{NIRCam}/\mathbf{F182M}$	$13.9 \pm 0.4$		
$\mathrm{NIRCam}/\mathbf{F200W}$	$34.8 \pm 0.5$		
$\mathrm{NIRCam}/\mathbf{F210M}$	$46.5\pm0.6$		
$\operatorname{NIRCam}/\operatorname{F250M}$	$47.2 \pm 0.5$		
$\mathrm{NIRCam}/\mathbf{F277W}$	$55.1 \pm 0.6$		
$\mathrm{NIRCam}/\mathbf{F300M}$	$49.8\pm0.5$		
$\mathrm{NIRCam}/\mathbf{F335M}$	$43.4 \pm 0.5$		
$\mathrm{NIRCam}/\mathbf{F356W}$	$47.3 \pm 0.5$		
$\mathrm{NIRCam}/\mathbf{F410M}$	$46.1 \pm 0.8$		
$\mathrm{NIRCam}/\mathbf{F444W}$	$46.9\pm0.6$		
MIRI/ <b>F770W</b>	$74.4 \pm 5.6$		

Table 1: Photometry for JADES-GS-z14-0.
Columns: (1) instrument and filter combinations,
(2) fiducial model fitting photometry assuming an
extended morphology.

on the individual exposures prior to mosaicing, illustrated by Figure 1 in the Methods Section. JADES-GS-z14-0 and 183349 are fit simultaneously in all of the NIRCam and MIRI exposures with ForcePho (paper in preparation from the JADES collaboration) and GALFIT [4, 5]. We model the sources with Sérsic light profiles. An image of the difference between the observations and our model shows only small residuals, demonstrating the validity of the modeling. For JADES-GS-z14-0, we measure the F444W flux density to be  $f_{F444W} = 46.9 \pm 0.6$  nJy and the F770W flux density to be  $f_{F770W} = 74.4 \pm 5.6$  nJy. The measurements correspond to an excess flux of  $\Delta f = 27.5 \pm 5.6$  nJy in F770W with respect to F444W. We report these measurements in Table 1. Simple PSF photometry confirms these results (see the Methods Section). The quoted photometric uncertainties indicate the signal-to-noise but are likely underestimates of the true errors, since we do not account for systematic uncertainties related to, e.g., photometric calibration, background subtraction, and/or parametric assumptions for the intrinsic light profiles of JADES-GS-z14-0 and 183349.

To interpret the source of the excess flux in F770W relative to F444W, we model the spectral energy distribution (SED) of JADES-GS-z14-0 using two Bayesian fitting codes: BAGPIPES [6] and Prospector [7]. Generally, we find two types of solutions for the stellar population properties. To explain the red rest-UV continuum slope, BAGPIPES prefers solutions with relatively young stellar populations and significant diffuse dust attenuation, while Prospector prefers solutions with older stellar populations but insignificant diffuse dust attenuation. The Prospector models contain a strong Balmer break, predicting stellar masses that are nearly an order of magnitude larger than the BAGPIPES models, rivaling the maximum expected halo mass

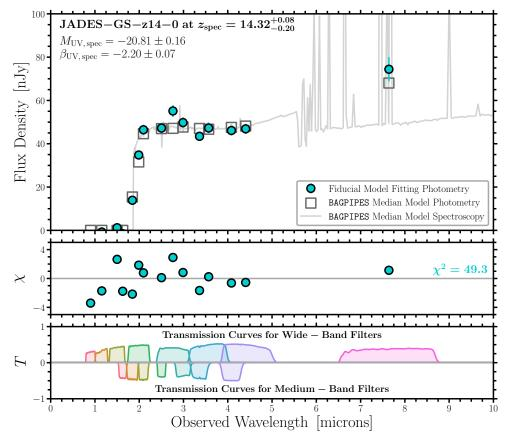


Fig. 2: Spectral energy distribution (SED) modeling for JADES-GS-z14-0. In the upper panel, the measured spectral flux density and corresponding uncertainties (fiducial model fitting photometry shown by the blue circles) are used to constrain the various SED models with BAGPIPES. The median of these models is the gray line and unfilled squares, while the  $1\sigma$  confidence interval is the shaded region. In the middle panel, the median model photometry is compared with the measured fluxes and uncertainties ( $\chi$ ), while the total  $\chi^2$  value is reported on the right. In the lower panel, the transmission curves for the various filters are shown. These results suggest that the excess flux in F770W relative to F444W is from nebular emission line contributions, while the underlying continuum is relatively flat at rest-optical wavelengths.

for galaxies at these redshifts. Additionally, the **Prospector** models have the bulk of their stars forming at  $z \approx 18 - 20$ , with no recent star formation, which exacerbates concerns about the predicted stellar mass. Wilkins et al. [8] show that the strength of the Balmer break is reduced substantially with a top-heavy IMF, as is likely for JADES-GS-z14-0 (see discussion below). For these reasons, we consider the solutions from **BAGPIPES** to be more likely than the solutions from **Prospector**. Although we

6

are unable to reject them on a formal basis, the **Prospector** fits would have radical implications for models of early galaxy evolution.

Figure 2 shows the measured photometry in all of the available NIRCam and MIRI filters, alongside the inferred spectral energy distribution (SED) determined with **BAGPIPES.** This fitting of the SED is self-consistently able to constrain the properties of the (1) stellar populations, (2) dust attenuation, and (3) nebular gas. For simplicity, SEDs are modeled assuming a Kroupa stellar initial mass function [IMF; 9]. Absorption from the IGM and attenuation from diffuse interstellar dust are included, along with nebular contributions from continuum and emission lines. To understand the effects of differing star-formation histories (SFHs), we ran models for: (1) a parametric constant SFH; (2) a parametric delayed-tau SFH; and (3) a non-parametric continuity SFH. Comparing the measured photometry and corresponding uncertainties (filled circles) with the median of the inferred photometry from the SED modeling (unfilled squares) demonstrates the success in the modeling. The  $1\sigma$  confidence interval (shaded regions) suggests that the majority (i.e., at least 50%, and up to 100%) of the excess flux in the F770W filter is from the nebular emission lines H $\beta$  and [OIII] $\lambda\lambda$ 4959, 5007, while the underlying continuum in the rest-optical is flat and consistent with the measured flux density in F444W.

Figure 3 presents the marginalized distributions for the BAGPIPES constraints on stellar mass  $(M_*/M_{\odot})$  in the upper left), stellar metallicity  $(Z_*/Z_{\odot})$  in the upper middle), mass-weighted stellar age  $(t_*/Myr)$  in the upper right), star-formation rate averaged over the previous 10 million years (SFR<sub>10</sub>/[ $M_{\odot}/yr$ ] in the lower left), diffuse dust attenuation as measured in the V-band  $(A_V/mag)$  in the lower middle), and rest-frame equivalent width of [OIII] + H $\beta$  (EW<sub>[OIII]+H $\beta$ </sub>/Å in the lower right). The equivalent width is measured for the combined rest-optical nebular emission lines H $\beta$ and [OIII] $\lambda\lambda$ 4959,5007. The median derived stellar mass  $M_* \approx 10^{8.7} M_{\odot}$  (with a 1 $\sigma$ confidence interval of  $M_* \approx 10^{8.3} - 10^{9.2} M_{\odot}$ ) is nearly one-tenth the current value for the Milky Way. The median star-formation rate SFR  $\approx 25 M_{\odot}/yr$  (with a 1 $\sigma$  confidence interval of SFR  $\approx 20 - 31 M_{\odot}/yr$ ) is consistent with expectations based on the empirical star-forming main sequence derived at lower redshifts [ $z \sim 8$ ; e.g., 10]. Taken together with the measured half-light radius, the star-formation rates imply star-formation rate surface densities  $\Sigma_{SFR} \approx 64 M_{\odot}/yr/pc^2$  (with a 1 $\sigma$  confidence interval of  $\Sigma_{SFR} \approx 50 - 78 M_{\odot}/yr/pc^2$ ), comparable to the most vigorous starbursts observed in the local Universe [e.g., 11].

The inferred stellar masses and star-formation rates are deduced from the emission produced by massive stars and an assumed "local" IMF. However, it is likely that the formation of low-mass stars is strongly suppressed both due to the high temperature of the cosmic microwave background  $[T \approx 60 \text{ K} \text{ at } z = 20; 12]$  and the low metallicity of galaxies at z > 10 [13, 14]. Recent work has found that stellar masses can be reduced by factors of three (or more) by changing assumptions about the IMF, without affecting the resulting SED [15], which our own analysis confirms.

Returning to the **BAGPIPES** constraints on physical properties, the median massweighted stellar age  $t_* \approx 15$  million years (with a 1 $\sigma$  confidence interval of  $t_* \approx 3-43$ million years) is consistent with values measured for some of the youngest galaxies observed at lower redshifts [ $z \approx 8$ ; e.g., 16, 17]. Similarly, the median rest-frame

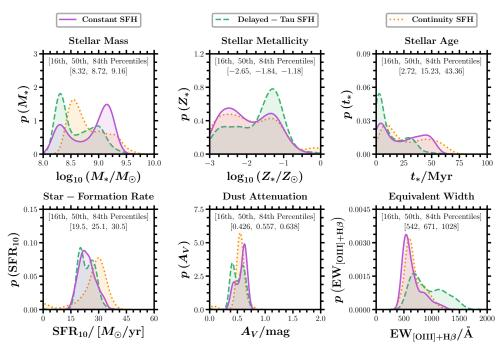


Fig. 3: Stellar population synthesis modeling using the NIRCam and MIRI photometry. The measured fluxes and uncertainties are used to constrain the various SED models with BAGPIPES. Shown are the posterior distributions of the stellar mass  $(M_*$  in the upper left), stellar metallicity ( $Z_*$  in the upper middle), mass-weighted stellar age ( $t_*$  in the upper right), star-formation rate averaged over the previous 10 million years (SFR<sub>10</sub> in the lower left), diffuse dust attenuation as measured in the V-band ( $A_V$  in the lower middle), and rest-frame equivalent width of [OIII] + H $\beta$ (EW<sub>[OIII]+H $\beta$ </sub> in the lower right). We report the 16th, 50th, and 84th percentiles after combining the posterior distributions from the various SED models. Three different star-formation histories (SFHs) are assumed: parametric constant SFH (shown by the solid purple lines), parametric delayed-tau SFH (shown by the dashed green lines), and non-parametric continuity SFH (shown by the dotted orange lines).

equivalent width of [OIII] + H $\beta$  is EW<sub>[OIII]+H $\beta$ </sub>  $\approx$  670 Å (with a 1 $\sigma$  confidence interval of EW<sub>[OIII]+H $\beta$ </sub>  $\approx$  540 - 1030 Å), consistent with values measured for those same galaxies observed at lower redshifts [ $z \approx 8$ ; e.g., 16, 17]. The median diffuse dust attenuation  $A_V \approx 0.56$  AB mag (as measured in the V-band, with a 1 $\sigma$  confidence interval of  $A_V \approx 0.43 - 0.64$  AB mag) suggests a small amount of attenuation at restoptical wavelengths. Finally, the median stellar metallicity  $Z_* \approx 0.014 Z_{\odot}$  (with a 1 $\sigma$ confidence interval of  $Z_* \approx 0.002 - 0.066 Z_{\odot}$ ) is largely unconstrained but consistent with metallicities that are less than ten percent of the solar value. These results agree with those determined by Carniani et al. (2024), who derive a stellar metallicity from SED modeling with BEAGLE [18]. Assuming the stellar and gas-phase metallicities are

8

the same, they find  $\log_{10} (O/H) + 12 = 7.2^{+0.7}_{-0.4}$ . Our own SED fitting finds an equivalent gas-phase metallicity of  $\log_{10} (O/H) + 12 = 6.9^{+0.7}_{-0.8}$ .

The gas-phase metallicity encodes valuable information about the baryonic processes shaping the formation and evolution of galaxies. It has been found to be correlated with the emission line ratio [OIII]/H $\beta$ , which compares the strengths of the collisionally excited [OIII] $\lambda\lambda$ 4959,5007 lines with the Balmer recombination H $\beta$ line. We can place loose constraints on this emission line ratio by combining the stellar population properties with the measured excess flux in F770W relative to F444W. We proceed analogously to the fundamental relations derived by Kennicutt [19] and compare inferred star-formation rates with observed H $\beta$  line luminosities. The relationship between these two quantities is derived for a sample of galaxies at  $z \approx 8$  with H $\beta$  line flux measurements from NIRSpec/PRISM observations, which are from the JADES Data Release 3 [DR3; 20]. They produce the following calibration:

$$C_{\rm H\beta} = \frac{L_{\rm H\beta}/[{\rm ergs/s}]}{{\rm SFR}_{10}/[M_{\odot}/{\rm yr}]} = 9.1 \pm 5.6 \times 10^{40}.$$
 (1)

The quoted calibration uncertainty is for the scatter of individual galaxies around the average relation, rather than the uncertainty in the average. Although our derived calibration resembles the one adopted for galaxies at  $z \approx 0$  [19], the similarity is deceptive, since the local relation includes a correction for reddening and is derived for solar metallicity. Combining our derived calibration with the inferred star-formation rates from BAGPIPES yields an H $\beta$  line flux  $F_{\rm H\beta} = 7.9^{+1.7}_{-1.8} \times 10^{-19} \, {\rm ergs/s/cm}^2$ . Comparing this derived quantity with two assumptions about the underlying continuum at rest-optical wavelengths yields [OIII]/H $\beta = 2.5^{+0.9}_{-0.6}$  and  $1.9^{+2.6}_{-0.7}$  (see the Methods Section). For comparison, the typical value is [OIII]/H $\beta \approx 6$  for the aforementioned sample of galaxies at  $z \approx 8$  from JADES DR3 [20]. These results imply that the measured excess flux at 7.7  $\mu$ m includes a significant contribution from [OIII] $\lambda\lambda$ 4959, 5007, but with a gas-phase metallicity that is smaller than typical values at  $z \approx 8$ .

The detection of JADES-GS-z14-0 at z > 14 by MIRI demonstrates its power in understanding the properties of the earliest galaxies. The most plausible solution for the observed flux at 7.7  $\mu$ m with MIRI suggests significant contributions from the nebular emission lines [OIII] $\lambda\lambda$ 4959,5007, which indicates metal enrichment for this galaxy. An alternative model is possible, but less likely, since it suggests an extreme stellar mass and a strong Balmer break from evolved stars. Deep spectroscopic followup observations with MIRI/LRS are required to disentangle these interpretations by directly measuring the contributions to this flux from the nebular emission lines H $\beta$ and [OIII] $\lambda\lambda$ 4959,5007. Such observations would also include H $\alpha$ , producing a direct measurement of the star-formation rate. Given the size, luminosity, and redshift of JADES-GS-z14-0, these measurements would build on a truly unique opportunity to study galaxy formation when the Universe was less than 300 million years old.

# 1 Methods

Throughout this work, we report wavelengths in air and adopt the standard flat  $\Lambda$ CDM cosmology from Planck18 with  $H_0 = 67.4$  km/s/Mpc and  $\Omega_m = 0.315$  [21]. All magnitudes are in the AB system [22]. Uncertainties are quoted as 68% (1 $\sigma$ ) confidence intervals, unless otherwise stated.

#### 1.1 Observations

The observations used in this work consist of infrared imaging with the Near Infrared Camera (NIRCam) and the Mid-Infrared Instrument (MIRI) in the Great Observatories Origins Deep Survey South [GOODS-S; 23] field, near the Hubble Ultra Deep Field [HUDF; 24] and the JADES Origins Field [JOF; 25]. The NIRCam data were primarily observed as part of the JWST Advanced Deep Extragalactic Survey [JADES; 26], but also as part of the First Reionization Epoch Spectroscopic COmplete Survey [FRESCO; 27]. The MIRI data were observed as part of JADES.

JADES-GS-z14-0 was observed with NIRCam in four separate programs, which we separate into three categories based on observing time. Ultra-deep observations were conducted with program IDs 1210 (N. Lützgendorf) and 3215 (D. Eisenstein) across an area of roughly 10 square arcminutes using fourteen photometric filters, including seven wide bands (F090W, F115W, F150W, F200W, F277W, F356W, and F444W) and seven medium-bands (F162M, F182M, F210M, F250M, F300M, F335M, and F410M). These were observed October 20 through 24 of 2022 (for program ID 1210) and October 16 through 24 of 2023 (for program ID 3215), with a range in integration times of 39-73 hr for each of the wide-bands and 55-165 hr for each of the medium-bands, reaching  $5\sigma$  depths of 1.9-3.0 nJy and 1.6-2.6 nJy, respectively. Medium-depth observations were conducted with program ID 1180 (D. Eisenstein) across an area of roughly 40 square arcminutes using eight filters, including the same seven wide bands as program ID 1210 plus one medium-band (F410M). These were observed September 29 through October 5 of 2022 and September 28 through October 3 of 2023, with a range in integration times of 6-8 hr for each of the filters, reaching  $5\sigma$  depths of 4.1 – 7.3 nJy. Shallow observations were conducted with program ID 1895 (P. Oesch) across an area of roughly 60 square arcminutes using three filters (F182M, F210M, and F444W). These were observed November 13 through 18 of 2022, with a range in integration times of 0.25 - 1.25 hr, reaching  $5\sigma$  depths of 10 - 12 nJy. Depths are estimated using 0.2 arcsecond radius circular apertures assuming pointsource morphologies. The aforementioned NIRCam observations have been presented and discussed extensively in the literature [e.g., 1, 25–29].

JADES-GS-z14-0 was also observed with MIRI as a coordinated parallel to NIR-Cam with program ID 1180 (D. Eisenstein). The MIRI imaging includes four pointings near the JOF at a position angle of  $300^{\circ}$ , which together produce an ultra-deep contiguous mosaic of roughly 8.8 square arcminutes. In all four of the pointings, we conducted two separate nine-point dithers of 1361 second individual exposures with MIRI for five different NIRCam filter pairs ( $2 \times 9 \times 5$  total exposures), for a total exposure time of roughly 61.3 ks with MIRI for each of the two dithers. We conducted two additional four-point dithers of 1361 second individual exposures with MIRI for three different

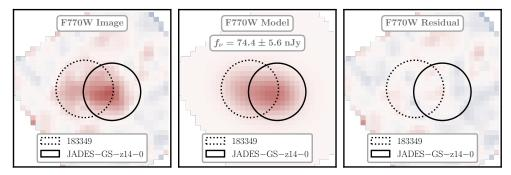
NIRCam filter pairs  $(2 \times 4 \times 3 \text{ total exposures})$ , for a total exposure time of roughly 16.3 ks seconds for each of the two dithers. The readout mode SLOWR1 was utilized with 57 groups to minimize data volume. These data were obtained on September 29 through October 5 of 2022 and September 28 through October 3 of 2023, with a typical on-source integration time of roughly 43.1 hr (155.2 ks), reaching a  $5\sigma$  depth of 21 nJy (28.1 AB mag) using 0.4 arcsecond radius circular apertures and assuming point-source morphologies as before. At the location of JADES-GS-z14-0, which falls near the edge of the MIRI imaging, the typical on-source integration time is roughly 23.8 hr (85.7 ks) which corresponds to a  $5\sigma$  depth of 28 nJy (27.8 AB mag). These MIRI observations have been presented and discussed previously at half depth in the literature [e.g., 30]. This is the first presentation and discussion of the full depth MIRI observations, which are some of the deepest images ever taken in the mid-infrared, alongside the ultra-deep MIRI Deep Imaging Survey (MIDIS) results in the HUDF at 5.6  $\mu$ m [31, 32]. The observations presented here will be described with more detail in a forthcoming paper from the JADES collaboration (Alberts et al. in preparation)

# 1.2 Image Reduction

A detailed description of the reduction, mosaicing, source detection, and photometric measurements for the NIRCam data is provided in the first JADES data release in GOODS-S [28] and in Carniani et al. (2024). Similarly, a detailed description of the reduction, mosaicing, source detection, and photometric measurements for the MIRI data will be provided in an upcoming JADES data release in GOODS-S (Alberts et al. in preparation), but has already been partially introduced [30, 33, 34]. We briefly summarize the main steps of the reduction and mosaicing process for the MIRI data. Raw images are processed with the JWST Calibration Pipeline [v1.12.5; 35] using the Calibration Reference Data System pipeline mapping 1188, similar to the procedure with NIRCam data. We run Stage 1 of the JWST Calibration Pipeline using all of the default parameters, plus a correction for cosmic ray showers. Stage 2 is run using all of the default parameters, plus an additional custom subtraction of the background using our own super sky backgrounds. Following this step, we perform an additional astrometric correction. Finally, Stage 3 is run using all of the default parameters, but without any further alignment or matching. The final image mosaic is registered to the GAIA DR3 frame [36] and resampled onto the same world coordinate system as the NIRCam image mosaics, but with a 0.060 arcsecond per pixel grid.

# 1.3 Detection and Photometry

To interpret the ultra-deep MIRI observations in the context of the ultra-deep NIRCam observations, we measure the flux density in MIRI/F770W relative to the flux density in one of the long-wavelength NIRCam filters (i.e., F444W). The MIRI detection is of modest signal-to-noise (S/N  $\approx 13$ ) with respect to all of the NIRCam detections (S/N  $\approx 25 - 100$ ). Furthermore, the MIRI/F770W diffraction-limited PSF (FWHM of 0.269 arcseconds) is larger than NIRCam/F444W (FWHM of 0.145 arcseconds) by nearly a factor of two. JADES-GS-z14-0 and the neighboring foreground galaxy, NIRCam ID 183349, have similar measured flux densities in F444W and are both



Extended Data Figure 1: An example of the model fitting photometry for JADES-GS-z14-0. The individual exposures from the MIRI/F770W MIRI imaging are modeled assuming an extended morphology. These images are dominated by the diffraction width of the F770W PSF (FWHM = 0.269 arcseconds), which is nearly twice the measured half-light angular diameter with NIRCam (FWHM = 0.145 arcseconds). We measure photometry by fitting surface brightness profiles to the flux image of the object and its neighbors (left panel), allowing us to construct accurate models (middle panel) which leave only slight residuals (right panel) relative to the data. The thumbnails are  $2'' \times 2''$  which corresponds to roughly 6.5 pkpc × 6.5 pkpc at the observed redshift (z = 14.32).

morphologically extended (FWHMs of the de-convolved light profiles are both roughly 0.16 arcseconds; Carniani et al. 2024). These qualities make separating (or deblending) JADES-GS-z14-0 from 183349 challenging, but essential for physical interpretation of the MIRI observations.

#### 1.3.1 Detailed Model Fitting Photometry

Our primary approach for measuring photometry uses detailed model fitting in the vicinity of JADES-GS-z14-0 with the Bayesian fitting code ForcePho (paper in preparation from the JADES collaboration). The motivation for performing these more complicated photometric measurements is the complexity of the region surrounding JADES-GS-z14-0, with multiple bright foreground galaxies within a radius of a few arcseconds. It is important to properly disentangle the relative flux contributions from these galaxies. Furthermore, this region of the sky is located near the edge of the MIRI exposures, which may affect measurements of the photometric uncertainties. We briefly summarize here the main steps in measuring the detailed model fitting photometry. Since the galaxies are better-resolved with NIRCam, we determine their morphological properties (i.e., half-light radius, Sérsic index, axis ratio, position angle, and total flux for each NIRCam filter) by fitting the NIRCam data and then use the results to constrain the MIRI photometry.

The first step for the NIRCam data is to construct 2.5 arcsecond by 2.5 arcsecond cutouts from all of the available exposures, with each of these cutouts centered on the source location of JADES-GS-z14-0 from the original photometric catalog. Cutouts are performed on exposures after reduction but prior to mosaicing. All of the detected

sources within these cutouts are simultaneously modeled to determine the relative flux contributions. These models assume an intrinsic Sérsic profile that is identical for each of the different NIRCam filters [37]. We convolve these intrinsic light profiles with Gaussian mixture approximations to the PSF in each of the NIRCam exposures to produce observed light profiles. We utilize the results of this detailed model fitting approach by taking the mean and standard deviation of the resulting total flux posterior distributions, which are sampled with Markov Chain Monte Carlo (MCMC) techniques and account for the covariance between parameters.

JADES-GS-z14-0 and 183349 are significantly detected (signal-to-noise ratio S/N > 5) in the vast majority of the individual NIRCam exposures, but they are only marginally detected (S/N = 2 - 3) in most of the individual MIRI exposures. This necessitates different detailed model fitting photometric procedures for NIRCam and MIRI. Figure 1 illustrates the photometric modeling process used to measure the flux density in F770W. The first step is once again to construct 2.5 arcsecond by 2.5 arcsecond cutouts, now with all of the available MIRI exposures. All of the detected sources within these cutouts are simultaneously modeled by adopting the inferred morphological properties from the ForcePho fitting to the NIRCam data (e.g., halflight radius, Sérsic index, axis ratio, and position angle). The adopted Sérsic profile is used to forward-model the total flux in the F770W filter with GALFIT [4, 5]. We adopt the mean and standard deviation of the resulting total flux posterior distributions as fiducial for MIRI. For JADES-GS-z14-0, we measure the F444W flux density to be  $f_{\rm F444W} = 46.9 \pm 0.6$  nJy and the F770W flux density to be  $f_{\rm F770W} = 74.4 \pm 5.6$  nJy, corresponding to an excess flux of  $\Delta f = 27.5 \pm 5.6$  nJy in F770W with respect to F444W. We report these measurements in Table 1. The uncertainties are additionally validated using two different methodologies, producing consistent results within 10%of one another: (1) bootstrapping individual exposures and (2) measuring photometry in regions of the sky that are observed to be empty in the much deeper NIRCam images. For 183349, we measure the F444W flux density to be  $f_{\rm F444W} = 48.9 \pm 0.6$  nJy and the F770W flux density to be  $f_{\rm F770W} = 46.3 \pm 4.6$  nJy.

The model fitting approach assumes that JADES-GS-z14-0 and 183349 are well described by single Sérsic light profiles. To explore the impact of this assumption, we additionally adopt a non-parametric approach. We construct galaxy templates by deconvolving the NIRCam images in the F150W and F444W filters, where the F150W image corresponds to 183349 alone, while the F444W image corresponds to both JADES-GS-z14-0 and 183349. We conduct the de-convolution using the Wiener-Hunt method and Gaussian mixture approximations for the PSFs to mitigate noise amplification at high frequencies. We then convolve the templates into the MIRI/F770W band and fit the amplitudes of the two templates simultaneously, where we measure on individual exposures and analytically derive the best-estimated values and covariances as before. We assign zero weight to regions below a significance of  $3\sigma$  to prevent overfitting. Finally, we convert the template amplitude to galaxy fluxes according to the ForcePho photometry results in the NIRCam F150W and F444W bands. This method yields a F770W flux density of  $f_{\rm F770W} = 69.3 \pm 6.1$  nJy for JADES-GS-z14-0, which is consistent with the parametric model fitting photometry. Moreover, we apply this non-parametric approach to measure fluxes across all of the NIRCam filters, obtaining

results consistent with the reported photometry in Table 1. For 183349, this method yields a F770W flux density of  $f_{\rm F770W} = 47.8 \pm 4.0$  nJy.

#### 1.3.2 PSF Photometry

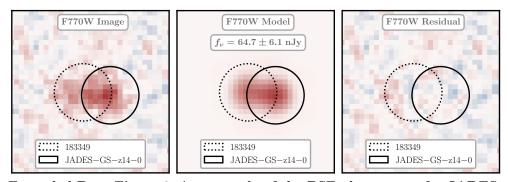
Our primary measurements are based on the model fitting approach described above. Alternatively, we could treat both galaxies as point sources, since their measured halflight angular sizes are significantly smaller than the F770W PSF. Therefore, as a check on the model fitting result, we also perform PSF photometry. To measure the observed flux density in F770W relative to F444W, we first convolve the F444W mosaic to the PSF of the F770W filter, which involves convolving the F444W mosaic with a kernel of the difference between the F444W and F770W PSFs. The adopted MIRI PSF is empirically measured from the final image mosaic and accounts for the "cruciform" detector artifact [38]. We simultaneously fit for the flux densities of JADES-GS-z14-0 and 183349 in both the convolved F444W and unconvolved F770W image mosaics. Figure 2 illustrates the photometric modeling process used to measure the flux density in F770W. The residual images (shown in the right panel) illustrate the validity of the point source assumption and the success in the photometric modeling. For JADES-GS-z14-0, we measure the F444W flux density to be  $f_{\rm F444W} = 46.4 \pm 1.2$  nJy and the F770W flux density to be  $f_{\rm F770W} = 64.7 \pm 6.1$  nJy, corresponding to an excess flux of  $\Delta f = 18.3 \pm 6.2$  nJy in F770W with respect to F444W. The uncertainty on the F770W flux density is found by injecting fake point sources into the final image mosaic, extracting them with procedures identical to those used for JADES-GS-z14-0, and then calculating the sigma-clipped standard deviation of the difference between the recovered and injected flux densities. These results are consistent with those obtained by both the parametric and non-parametric model fitting approaches. The measured F770W flux density is slightly smaller for the PSF photometry, consistent with a small amount (roughly 10%) of galaxy light falling far enough outside the image cores that it is not included in the simpler photometric approach.

#### 1.3.3 Conclusion

To summarize, we obtain consistent results for the NIRCam and MIRI photometry of JADES-GS-z14-0 using three different methods. The PSF fitting approach provides a simple baseline that is free of complex modeling assumptions. The model fitting approach adopts both parametric and non-parametric galaxy models while measuring photometry from the individual exposures. This method more accurately accounts for the extended morphologies of JADES-GS-z14-0 and 183349, which improves measurements of the diffuse galaxy flux. This extended flux is the source of the larger F770W flux densities that are measured with the model fitting approach when compared to the simpler PSF fitting approach.

# 1.4 Stellar Population Synthesis Modeling

The combination of ultra-deep NIRCam, NIRSpec, and MIRI observations provides an unprecedented opportunity to study the physical properties of JADES-GS-z14-0. We utilize the Bayesian SED fitting code BAGPIPES [Bayesian Analysis of Galaxies



Extended Data Figure 2: An example of the PSF photometry for JADES-GS-z14-0. The final image mosaic for the MIRI/F770W MIRI imaging is modeled assuming a point source morphology for both galaxies. We measure photometry by fitting surface brightness profiles to the flux image of the object and its neighbors (left panel), allowing us to construct an accurate model of the image (middle panel) that leaves only slight residuals (right panel) relative to the data. The thumbnails are  $2'' \times 2''$  which corresponds to roughly 6.5 pkpc × 6.5 pkpc at the observed redshift.

for Physical Inference and Parameter EStimation; 6] to self-consistently model the properties of the stellar populations, dust attenuation, and nebular gas. We choose to sample the posterior distributions of these derived properties with the importance nested sampling code nautilus [39], assuming an effective sample size of  $10^4$ . Fits are performed on the fiducial model fitting photometry after imposing an error floor of 5%. Such an error floor is imposed since the quoted photometric uncertainties are likely underestimates of the true errors. This is because we do not account for systematic uncertainties related to, e.g., imperfect photometric calibration, background subtraction, and/or parametric assumptions about the intrinsic light profiles (where we assume a single Sérsic profile for each source). We briefly summarize here the various components of the assumed physical model.

Stellar populations are derived using pre-defined stellar population synthesis (SPS) models [18], which are the 2016 updated version of previous models [40], and are determined for a grid of simple stellar-population (SSP) models with various ages and metallicities. We adopt the stellar library from the Medium-resolution Isaac Newton Telescope Library of Empirical Spectra [MILES 41], in addition to the stellar evolutionary tracks and isochrones from the PAdova and TRieste Stellar Evolution Code [PARSEC; 42]. We assume a Kroupa initial mass function [IMF; 9] with a lower bound of 0.08  $M_{\odot}$  and an upper bound of 120  $M_{\odot}$ . Absorption from the intergalactic medium (IGM) is modeled after Inoue et al. [43], which is an updated version of the model from Madau [44]. Dust attenuation is modeled after Calzetti et al. [45] with one free parameter: the diffuse dust attenuation as measured in the V-band ( $A_V$ , assuming a uniform prior with min = 0.0 and max = 2.0). Nebular emission (from both emission lines and continuum) is modeled after Byler et al. [46] using the photoionization code Cloudy [47] with one free parameter: the ionization parameter ( $\log_{10}[U]$ , assuming a

	Assumed Physical Model with BAGPIPES			
Inferred Property	Constant SFH	Delayed-Tau SFH	Continuity SFH	
$\log_{10}\left(M_*/M_\odot\right)$	$9.0^{+0.2}_{-0.7}$	$8.5^{+0.5}_{-0.2}$	$8.7^{+0.5}_{-0.2}$	
$\log_{10}\left(Z_*/Z_\odot\right)$	$-2.0^{+0.8}_{-0.7}$	$-1.5^{+0.4}_{-1.0}$	$-2.0^{+0.8}_{-0.7}$	
$t_*/{ m Myr}$	$22.0^{+23.5}_{-19.2}$	$6.1^{+22.6}_{-4.6}$	$22.1^{+29.0}_{-15.8}$	
${ m SFR_{10}/\left[M_{\odot}/{ m yr} ight]}$	$23.4^{+5.1}_{-3.8}$	$23.5_{-4.2}^{+4.7}$	$28.9^{+4.0}_{-7.7}$	
$\Sigma_{ m SFR_{10}}/\left[M_{\odot}/{ m yr/pc^2} ight]$	$59.6^{+12.9}_{-9.8}$	$59.8^{+12.0}_{-10.6}$	$73.5^{+10.3}_{-19.6}$	
$\mathrm{sSFR}_{10}/\mathrm{Gyr}^{-1}$	$26.9^{+74.8}_{-13.2}$	$86.4_{-60.9}^{+15.2}$	$58.5^{+44.2}_{-45.1}$	
$A_V / [AB mag]$	$0.60\substack{+0.06\\-0.15}$	$0.52\substack{+0.11 \\ -0.12}$	$0.55\substack{+0.06 \\ -0.06}$	
$\log_{10}\left(U\right)$	$-2.6^{+0.5}_{-0.8}$	$-2.5^{+0.3}_{-0.6}$	$-2.5^{+0.4}_{-0.8}$	
$\mathrm{EW}_{\mathrm{Rest}}/\mathrm{\AA}$	$584^{+260}_{-83}$	$866^{+399}_{-226}$	$638^{+239}_{-90}$	

Supplementary Table 1: Inferred physical properties of JADES-GS-z14-0 from SED modeling with BAGPIPES. Columns: (1) name and units of the inferred property, (2) measurements using the constant SFH model, (3) measurements using the delayed-tau SFH model, and (4) measurements using the continuity SFH model. Reported measurements are median values and  $1\sigma$  confidence intervals.

uniform prior with  $\min = -4.0$  and  $\max = -2.0$ ). The gas-phase metallicity is fixed to the value of the stellar metallicity.

To explore the impact of assuming different star-formation histories (SFHs) on the results, we model the SEDs with two parametric SFHs (constant model and delayedtau model) and one non-parametric SFH (continuity model). Each of the assumed SFHs has at least two free parameters: the total stellar mass formed  $(\log_{10}[M_*/M_{\odot}])$ , assuming a uniform prior with min = +6.0 and max = +12.0) and the stellar metallicity  $(\log_{10}[Z_*/Z_{\odot}])$ , assuming a uniform prior with min = -3.0 and max = +0.0). The constant SFH model has one additional free parameter: the galaxy age (t/Myr, assuming a uniform prior with min = 1.0 and max =  $t_{univ}$ /Myr, where  $t_{univ}$  is the age of the Universe measured with respect to the formation redshift  $z_{\rm form} = 20$ ). The delayedtau SFH model has two additional free parameters: the galaxy age (t/Myr, assuming)a uniform prior with min = 1.0 and max =  $t_{\text{univ}}/\text{Myr}$ ) and the *e*-folding time for the delayed-tau component ( $\tau/\text{Gyr}$ , assuming a log-uniform prior with min = 0.001 and  $\max = 30.0$ ). Finally, the continuity SFH model has five additional free parameters, corresponding to the logarithm of the ratio of the SFRs in the six adjacent time-bins ( $R_{\rm SFR}$ , assuming Student's t-distribution prior with  $\mu = 0.0, \sigma = 0.3$ ). These time-bins are spaced at lookback times of 0-3, 3-10, 10-30, 30-100, and  $100-t_{univ}$  million years, which assumes the SFH starts at the formation redshift  $z_{\rm form} = 20$ . These physical models have between five and nine free parameters, which should be compared to the eleven photometric detections that we have for JADES-GS-z14-0 (F182M, F200W, F210M, F250M, F277W, F300M, F335M, F356W, F410M, F444W, and F770W).

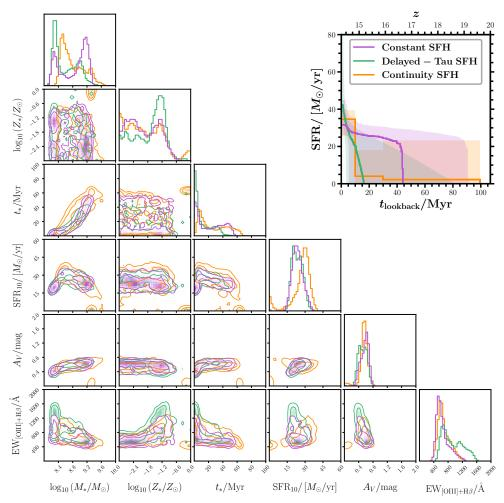
Figure 3 presents the marginalized distributions for the BAGPIPES constraints on stellar mass  $(M_*)$ , stellar metallicity  $(Z_*)$ , mass-weighted stellar age  $(t_*)$ , starformation rate averaged over the previous 10 million years (SFR<sub>10</sub>), diffuse dust

attenuation as measured in the V-band  $(A_V)$ , and rest-frame equivalent width for the nebular emission lines H $\beta$  and [OIII] $\lambda\lambda$ 4959, 5007 (EW<sub>[OIII]+H $\beta$ </sub>). Results from each of the assumed SFHs are shown: the parametric constant SFH model is represented by the purple solid lines, the parametric delayed-tau SFH model by the green dashed lines, and the non-parametric continuity SFH model by the orange dotted lines. Throughout, we quote median derived properties and 1 $\sigma$  confidence intervals by concatenating the results from each of these SFHs. These measurements are reported in Table 1, alongside measurements of the star-formation rate surface density ( $\Sigma_{\rm SFR_{10}}$ ), specific star-formation rate (sSFR<sub>10</sub>), and ionization parameter (log<sub>10</sub> [U]).

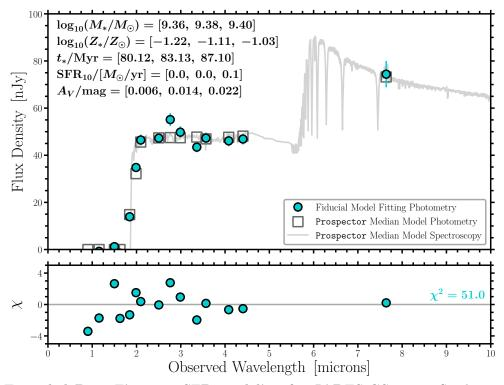
Similar to Figure 3, Figure 3 shows the joint posterior distributions for some of the inferred physical parameters in the lower left, alongside the derived SFHs in the upper right. Results from each of the assumed SFHs are provided: the parametric constant SFH model is shown in purple, the parametric delayed-tau SFH model in green, and the non-parametric continuity SFH model in orange. The inferred stellar masses have two peaks in their posterior distributions, one at low-mass  $(M_* \approx 10^{8.5})$  and one at high-mass  $(M_* \approx 10^{9.0})$ . The low-mass solutions suggest less stellar continuum at restoptical wavelengths, and therefore larger equivalent widths of the rest-optical nebular emission lines H $\beta$  and [OIII] $\lambda\lambda$ 4959, 5007. The opposite is true for the high-mass solutions, where the equivalent widths are smaller due to more stellar continuum in the rest-optical. The delayed-tau and continuity SFHs prefer the low-mass solution, while the constant SFH finds equal weight to these two solutions. For all of the models, stellar mass is degenerate with stellar age, where the low-mass solution corresponds to younger stellar populations (with mass-weighted ages of a few million years), while the high-mass solution corresponds to older stellar populations (with ages of a few tens of million years). Some of the models suggest more extended periods of star-formation out to lookback times of up to 100 million years, which would be enough time to enrich this galaxy via Type II supernovae. Despite these differences, the rest of the inferred physical parameters are similar for the two stellar mass and stellar age solutions. All of the inferred physical parameters are fairly well constrained by the existing observations, except for the stellar metallicity (and therefore also the gas-phase metallicity). The results of our SED modeling agree within the quoted uncertainties with the SED modeling by Carniani et al. (2024), where they include JWST/NIRSpec data and adopt various physical models with BEAGLE [18].

To explore the impact of adopting different fitting codes, we additionally utilize the Bayesian SED fitting code **Prospector** [v1.2.0; 7] to self-consistently model the properties of the stellar populations, dust attenuation, and nebular gas. We choose to sample the posterior distributions of these derived properties with the dynamic nested sampling code dynesty [v1.2.3; 48], assuming an effective sample size of  $10^4$ . Fits are performed on the model fitting photometry after imposing an error floor of 5%. The assumed physical model closely follows that of the **BAGPIPES** modeling, and we briefly summarize here the various components of this model.

Stellar populations are derived with the Flexible Stellar Population Synthesis code [FSPS; 49, 50] which is accessed through the python-FSPS bindings [51]. Stellar evolution is computed by the Modules for Experiments in Stellar Astrophysics package [MESA; 52–55] while using the synthetic models from MESA Isochrones and Stellar



Extended Data Figure 3: Constraints on joint posterior distributions and star formation histories (SFHs) with BAGPIPES. Various SED models with different SFH assumptions (constant in purple, delayed-tau in green, and continuity in orange) are implemented using BAGPIPES and the measured model fitting photometry. In the lower left, the joint posterior distributions are shown for stellar mass  $(M_*)$ , stellar metallicity  $(Z_*)$ , mass-weighted stellar age  $(t_*)$ , star-formation rate averaged over the previous 10 million years (SFR<sub>10</sub>), diffuse dust attenuation as measured in the V-band  $(A_V)$ , and rest-frame equivalent width for the nebular emission lines H $\beta$  and  $[OIII]\lambda\lambda4959,5007$  (EW<sub>[OIII]+H $\beta$ </sub>). In the upper right, the derived SFHs are shown. This figure highlights degeneracies between some of the inferred physical parameters.



**Extended Data Figure 4**: **SED modeling for JADES-GS-z14-0**. Similar to Figure 2, the measured spectral flux density and corresponding uncertainties are used to constrain the various SED models with **Prospector**. These results suggest that the excess flux in F770W relative to F444W is from stellar continuum rather than nebular emission line contributions, producing strong Balmer breaks in the models, which we find unlikely given the extreme inferred stellar masses and stellar ages.

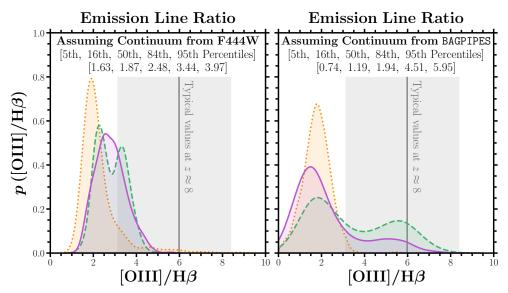
Tracks [MIST; 56, 57]. We assume a Kroupa initial mass function [IMF; 9] with a lower bound of 0.08  $M_{\odot}$  and an upper bound of 120  $M_{\odot}$ . Absorption from the intergalactic medium (IGM) is modeled after Madau [44]. Dust attenuation is modeled after Calzetti et al. [45] with one free parameter: the diffuse dust attenuation as measured in the V-band ( $A_V$ , assuming a uniform prior with min = 0.0 and max = 2.0). Nebular emission (from both emission lines and continuum) is modeled after Byler et al. [46] using the photoionization code Cloudy [47] with one free parameter: the ionization parameter ( $\log_{10}[U]$ , assuming a uniform prior with min = -4.0 and max = -1.0). The gas-phase metallicity is fixed to the value of the stellar metallicity.

Finally, we assume the continuity model for the SFH. This SFH has two free parameters corresponding to the total stellar mass formed  $(\log_{10}[M_*/M_{\odot}])$ , assuming a uniform prior with min = +6.0 and max = +12.0) and the stellar metallicity  $(\log_{10}[Z_*/Z_{\odot}])$ , assuming a uniform prior with min = -3.0 and max = +0.0). It also has five additional free parameters, corresponding to the logarithm of the ratio of the

SFRs in the six adjacent time-bins ( $R_{\rm SFR}$ , assuming Student's *t*-distribution prior with  $\mu = 0.0, \sigma = 0.3$ ). These time-bins are spaced at lookback times of 0-3, 3-10, 10-30, 30-100, and  $100-t_{\rm univ}$  million years, which assumes the SFH starts at the formation redshift  $z_{\rm form} = 20$ . This physical model has nine free parameters, which should be compared to the eleven photometric detections that we have for JADES-GS-z14-0.

Similar to Figure 2, Figure 4 shows the SED modeling for JADES-GS-z14-0 with Prospector. In the upper panel, the fiducial model fitting photometry is used to constrain the various SED models. The median of these models is the gray line and unfilled squares, while the  $1\sigma$  confidence interval is the shaded region. We report the 16th, 50th, and 84th percentiles for the inferred physical properties on the left, after combining the posterior distributions from the various SED models. In the lower panel, the median model photometry is compared with the measured fluxes and uncertainties  $(\chi)$ , while the total  $\chi^2$  value is reported on the right. Prospector suggests that the excess flux in F770W relative to F444W is from stellar continuum rather than nebular emission line contributions, producing strong Balmer breaks in the models, which we find unlikely given the extreme inferred stellar masses and mass-weighted stellar ages (as discussed in the main paper). These extreme properties would have radical implications for models of early galaxy evolution. Furthermore, the BAGPIPES models produce smaller residuals when compared to the **Prospector** models, as measured by the total  $\chi^2$  value. For these reasons, we consider the solutions from BAGPIPES to be more plausible than the solutions from Prospector, but we are unable to reject either of these solutions on a formal basis.

Bayesian SED fitting requires numerous assumptions to interpret observations and infer physical properties for galaxies. We have explored the impact of adopting different SFHs and fitting codes, where the former had very little impact on the derived stellar population properties, while the latter had significant impact. Another assumption which can have significant impact on the derived stellar population properties is the IMF. In particular, it is likely that the formation of low-mass stars (i.e., those with stellar masses  $M_* < 1 - 3 M_{\odot}$  is strongly suppressed at high redshifts. This is caused by the high temperature of the cosmic microwave background [12] and the low metallicity of galaxies at z > 10 [13, 14]. To explore the impact of these physical processes, we utilize the Bayesian SED fitting code Prospector, since BAGPIPES does not allow changes to the assumed IMF. With regard to top heavy IMFs, Prospector provides the more demanding test because it fits the stellar continuum with older, lowmass stars whose formation is likely to be suppressed. For simplicity, we will assume the same Kroupa IMF [9] as before, but vary the lower and upper bounds of the mass range. Increasing the lower bound from 0.08  $M_{\odot}$  to 1  $M_{\odot}$  (3  $M_{\odot}$ ) decreases the inferred stellar masses by roughly 0.3 dex (0.4 dex), while increasing the upper bound from 120  $M_{\odot}$  to 300  $M_{\odot}$  has no effect on the inferred stellar masses. These results suggest that the reported stellar masses based on a local IMF can be overestimated by up to a factor of three, without affecting the resulting SED. Recent work has found similar conclusions by changing assumptions about the IMF [15].



Extended Data Figure 5: [OIII]/H $\beta$  emission line ratio predictions for JADES-GS-z14-0. The physical properties inferred from SED modeling with BAGPIPES are used to predict the emission line ratio [OIII]/H $\beta$  (see Section 1.5). This requires an assumption about the underlying continuum at rest-optical wavelengths. The left panel assumes the continuum is flat and consistent with the measured flux density in F444W, while the right panel assumes the posterior distribution of continuum levels from BAGPIPES. Various SED models with different SFH assumptions (constant in purple, delayed-tau in green, and continuity in orange) are implemented. We report the 5th, 16th, 50th, 84th, and 95th percentiles after combining the posterior distributions from the various SED models. For comparison, we include measurements for a sample of galaxies at  $z \approx 8$  with H $\beta$  line flux measurements. The median of this sample is the gray lines, while the 1 $\sigma$  confidence interval is the shaded regions.

# 1.5 Nebular Emission Line Flux Predictions

The aforementioned stellar population and dust properties provide predictions for the strength of the Balmer hydrogen recombination lines H $\beta$  and H $\alpha$ . With an estimate of the strength of H $\beta$ , it is possible to determine the remaining excess flux in F770W relative to F444W, which can be attributed to the metallic collisionally excited lines [OIII] $\lambda\lambda$ 4959, 5007. These predictions require a series of steps and assumptions to convert the inferred star-formation rates into emission line flux predictions then broadband flux predictions.

The first step in this process involves converting the BAGPIPES (i.e., rest-UV) derived star-formation rate into an H $\beta$  line luminosity. To accomplish this, we proceed analogously to the fundamental relations derived by Kennicutt [19]. We compare BAGPIPES derived star-formation rates with observed H $\beta$  line luminosities for a sample of N = 27 galaxies at  $z \approx 8$  with H $\beta$  line flux measurements from NIRSpec/PRISM.

These measurements, along with Kron photometry convolved to the F444W PSF, are from the JADES Data Release 3 [DR3; 20]. We select all sources in GOODS-S with NIRCam coverage and signal-to-noise ratios S/N > 3 for the H $\beta$  line flux measurements. The measured photometry is used to constrain the various SED models with BAGPIPES, with procedures identical to those used for JADES-GS-z14-0, assuming the same three SFHs and concatenating the results from each. This produces a distribution of calibrations for each of the galaxies, which we can combine to get the full distribution of calibrations for the entire sample. As reported in the main text with Equation 1, we derive the following calibration,  $C_{\rm H\beta} = 9.1 \pm 5.6 \times 10^{40}$ . The reported calibration and corresponding uncertainty come from taking the sigma-clipped mean and standard deviation of the full distribution of calibrations. The quoted uncertainty reflects the scatter around the average relation for individual galaxies. The dominant term in this uncertainty comes from the derived star-formation rates. Since the derived star-formation rate uncertainties are propagated throughout, we do not propagate the calibration uncertainty for the remaining calculations. The reported calibration results in a predicted H $\beta$  line luminosity  $L_{\rm H\beta} \approx 230^{+150}_{-150} \times 10^{40}$  ergs/s. The second step in this process involves converting the H $\beta$  line luminosity into a

The second step in this process involves converting the H $\beta$  line luminosity into a H $\beta$  line flux. This requires a luminosity distance,  $d_L = 4.803 \times 10^{29}$  cm at z = 14.32, which is dependent on the assumed cosmology. This results in a predicted H $\beta$  line flux  $F_{\rm H\beta} \approx 7.9^{+1.7}_{-1.8} \times 10^{-19} \, {\rm ergs/s/cm}^2$ .

The third step in this process involves converting the H $\beta$  line flux into the equivalent signal in the F770W band. This requires the effective bandwidth of the F770W filter<sup>1</sup>,  $W_{\nu, \text{F770W}} = 1.00 \times 10^{13}$  Hz, as measured in frequency space. This results in a predicted H $\beta$  F770W flux density  $f_{\text{H}\beta, \text{F770W}} \approx 7.9^{+1.7}_{-1.8}$  nJy.

The final step in this process involves comparing the H $\beta$  F770W flux density with the total nebular emission line contribution to F770W. These nebular contributions are equal to the F770W flux density minus the total continuum contribution to F770W. For the continuum contribution to F770W, we first assume the continuum is flat at rest-optical wavelengths and consistent with the measured flux density in F444W. We measure an excess flux of  $\Delta f = 27.5 \pm 5.6$  nJy in F770W relative to F444W, which results in a predicted line ratio [OIII]/H $\beta \approx 2.5^{+0.9}_{-0.6}$ , as illustrated in the left panel of Figure 5. The quoted uncertainties on the line ratio include uncertainties on the starformation rates, but not on the rest-optical continuum. To account for uncertainties in the rest-optical continuum, we further assume the posterior distribution of continuum levels from BAGPIPES. This results in a predicted line ratio [OIII]/H $\beta \approx 1.9^{+2.6}_{-0.7}$ , as illustrated in the right panel of Figure 5. Regardless of assumption about the continuum, we find that the excess flux at 7.7  $\mu$ m includes a substantial contribution from the  $[OIII]\lambda\lambda4959,5007$  lines. This line ratio is smaller than typical values observed for galaxies at  $z \approx 8$ , as shown in Figure 5 with individual galaxies that have H $\beta$  line flux measurements from JADES DR3 [20]. These results suggest a smaller gas-phase metallicity for JADES-GS-z14-0 when compared to galaxies at  $z \approx 8$ .

Acknowledgments. JMH, GHR, SA, ZH, DJE, PAC, EE, BDJ, MJR, BR, FS, and CNAW are supported by NASA contracts NAS5-02105 and NNX13AD82G to

 $<sup>{}^{\</sup>rm 1} {\rm https://jwst-docs.stsci.edu/jwst-mid-infrared-instrument/miri-instrumentation/miri-filters-and-dispersers}$ 

the University of Arizona. DJE is supported as a Simons Investigator. SC acknowledges support by European Union's HE ERC Starting Grant No. 101040227 - WINGS. WMB and JS acknowledges support by the Science and Technology Facilities Council (STFC), ERC Advanced Grant 695671 "QUENCH". AJB, JC, GCJ, and AS acknowledge funding from the "FirstGalaxies" Advanced Grant from the European Research Council (ERC) under the European Union's Horizon 2020 research and innovation programme (Grant agreement No. 789056). FDE, RM, and JW acknowledges support by the Science and Technology Facilities Council (STFC), by the ERC through Advanced Grant 695671 "QUENCH", and by the UKRI Frontier Research grant RISEandFALL. RM also acknowledges funding from a research professorship from the Royal Society. PGP-G acknowledges support from grant PID2022-139567NB-I00 funded by Spanish Ministerio de Ciencia e Innovación MCIN/AEI/10.13039/501100011033, FEDER, UE. ST acknowledges support by the Royal Society Research Grant G125142. LW acknowledges support from the National Science Foundation Graduate Research Fellowship under Grant No. DGE-2137419. The research of CCW is supported by NOIRLab, which is managed by the Association of Universities for Research in Astronomy (AURA) under a cooperative agreement with the National Science Foundation.

This work made use of the *lux* supercomputer at UC Santa Cruz which is funded by NSF MRI grant AST 1828315, as well as the High Performance Computing (HPC) resources at the University of Arizona which is funded by the Office of Research Discovery and Innovation (ORDI), Chief Information Officer (CIO), and University Information Technology Services (UITS). We respectfully acknowledge the University of Arizona is on the land and territories of Indigenous peoples. Today, Arizona is home to 22 federally recognized tribes, with Tucson being home to the O'odham and the Yaqui. Committed to diversity and inclusion, the University strives to build sustainable relationships with sovereign Native Nations and Indigenous communities through education offerings, partnerships, and community service.

# References

- Robertson, B., Johnson, B.D., Tacchella, S., Eisenstein, D.J., Hainline, K., Arribas, S., Baker, W.M., Bunker, A.J., Carniani, S., Carreira, C., Cargile, P.A., Charlot, S., Chevallard, J., Curti, M., Curtis-Lake, E., D'Eugenio, F., Egami, E., Hausen, R., Helton, J.M., Jakobsen, P., Ji, Z., Jones, G.C., Maiolino, R., Maseda, M.V., Nelson, E., Pérez-González, P.G., Puskás, D., Rieke, M., Smit, R., Sun, F., Übler, H., Whitler, L., Willmer, C.N.A., Willott, C., Witstok, J.: Earliest Galaxies in the JADES Origins Field: Luminosity Function and Cosmic Star-Formation Rate Density 300 Myr after the Big Bang. Astrophys. J., in press (2024)
- [2] Rigby, J., Perrin, M., McElwain, M., Kimble, R., Friedman, S., Lallo, M., Doyon, R., Feinberg, L., Ferruit, P., Glasse, A., Rieke, M., Rieke, G., Wright, G., Willott, C., Colon, K., Milam, S., Neff, S., Stark, C., Valenti, J., Abell, J., Abney, F., Abul-Huda, Y., Acton, D.S., Adams, E., Adler, D., Aguilar, J., Ahmed, N., Albert, L., Alberts, S., Aldridge, D., Allen, M., Altenburg, M., Álvarez-Márquez, J., Alves de Oliveira, C., Andersen, G., Anderson, H., Anderson, S., Argyriou, I., Armstrong, A., Arribas, S., Artigau, E., Arvai, A., Atkinson, C., Bacon, G., Bair, T., Banks,

K., Barrientes, J., Barringer, B., Bartosik, P., Bast, W., Baudoz, P., Beatty, T., Bechtold, K., Beck, T., Bergeron, E., Bergkoetter, M., Bhatawdekar, R., Birkmann, S., Blazek, R., Blome, C., Boccaletti, A., Böker, T., Boia, J., Bonaventura, N., Bond, N., Bosley, K., Boucarut, R., Bourque, M., Bouwman, J., Bower, G., Bowers, C., Boyer, M., Bradley, L., Brady, G., Braun, H., Breda, D., Bresnahan, P., Bright, S., Britt, C., Bromenschenkel, A., Brooks, B., Brooks, K., Brown, B., Brown, M., Brown, P., Bunker, A., Burger, M., Bushouse, H., Cale, S., Cameron, A., Cameron, P., Canipe, A., Caplinger, J., Caputo, F., Cara, M., Carey, L., Carniani, S., Carrasquilla, M., Carruthers, M., Case, M., Catherine, R., Chance, D., Chapman, G., Charlot, S., Charlow, B., Chayer, P., Chen, B., Cherinka, B., Chichester, S., Chilton, Z., Chonis, T., Clampin, M., Clark, C., Clark, K., Coe, D., Coleman, B., Comber, B., Comeau, T., Connolly, D., Cooper, J., Cooper, R., Coppock, E., Correnti, M., Cossou, C., Coulais, A., Coyle, L., Cracraft, M., Curti, M., Cuturic, S., Davis, K., Davis, M., Dean, B., DeLisa, A., deMeester, W., Dencheva, N., Dencheva, N., DePasquale, J., Deschenes, J., Hunor Detre, O., Diaz, R., Dicken, D., DiFelice, A., Dillman, M., Dixon, W., Doggett, J., Donaldson, T., Douglas, R., DuPrie, K., Dupuis, J., Durning, J., Easmin, N., Eck, W., Edeani, C., Egami, E., Ehrenwinkler, R., Eisenhamer, J., Eisenhower, M., Elie, M., Elliott, J., Elliott, K., Ellis, T., Engesser, M., Espinoza, N., Etienne, O., Etxaluze, M., Falini, P., Feeney, M., Ferry, M., Filippazzo, J., Fincham, B., Fix, M., Flagey, N., Florian, M., Flynn, J., Fontanella, E., Ford, T., Forshay, P., Fox, O., Franz, D., Fu, H., Fullerton, A., Galkin, S., Galyer, A., García Marín, M., Gardner, J.P., Gardner, L., Garland, D., Garrett, B., Gasman, D., Gaspar, A., Gaudreau, D., Gauthier, P., Geers, V., Geithner, P., Gennaro, M., Giardino, G., Girard, J., Giuliano, M., Glassmire, K., Glauser, A., Glazer, S., Godfrey, J., Golimowski, D., Gollnitz, D., Gong, F., Gonzaga, S., Gordon, M., Gordon, K., Goudfrooij, P., Greene, T., Greenhouse, M., Grimaldi, S., Groebner, A., Grundy, T., Guillard, P., Gutman, I., Ha, K.Q., Haderlein, P., Hagedorn, A., Hainline, K., Haley, C., Hami, M., Hamilton, F., Hammel, H., Hansen, C., Harkins, T., Harr, M., Hart, J., Hart, Q., Hartig, G., Hashimoto, R., Haskins, S., Hathaway, W., Havey, K., Hayden, B., Hecht, K., Heller-Boyer, C., Henriques, C., Henry, A., Hermann, K., Hernandez, S., Hesman, B., Hicks, B., Hilbert, B., Hines, D., Hoffman, M., Holfeltz, S., Holler, B.J., Hoppa, J., Hott, K., Howard, J.M., Howard, R., Hunter, A., Hunter, D., Hurst, B., Husemann, B., Hustak, L., Ilinca Ignat, L., Illingworth, G., Irish, S., Jackson, W., Jahromi, A., Jakobsen, P., James, L., James, B., Januszewski, W., Jenkins, A., Jirdeh, H., Johnson, P., Johnson, T., Jones, V., Jones, R., Jones, D., Jones, O., Jordan, I., Jordan, M., Jurczyk, S., Jurling, A., Kaleida, C., Kalmanson, P., Kammerer, J., Kang, H., Kao, S.-H., Karakla, D., Kavanagh, P., Kelly, D., Kendrew, S., Kennedy, H., Kenny, D., Keski-kuha, R., Keyes, C., Kidwell, R., Kinzel, W., Kirk, J., Kirkpatrick, M., Kirshenblat, D., Klaassen, P., Knapp, B., Knight, J.S., Knollenberg, P., Koehler, R., Koekemoer, A., Kovacs, A., Kulp, T., Kumari, N., Kyprianou, M., La Massa, S., Labador, A., Labiano, A., Lagage, P.-O., Lajoie, C.-P., Lallo, M., Lam, M., Lamb, T., Lambros, S., Lampenfield, R., Langston, J., Larson, K., Law, D., Lawrence, J., Lee, D., Leisenring, J., Lepo, K., Leveille, M., Levenson, N., Levine, M., Levy,

Z., Lewis, D., Lewis, H., Libralato, M., Lightsey, P., Link, M., Liu, L., Lo, A., Lockwood, A., Logue, R., Long, C., Long, D., Loomis, C., Lopez-Caniego, M., Lorenzo Alvarez, J., Love-Pruitt, J., Lucy, A., Luetzgendorf, N., Maghami, P., Maiolino, R., Major, M., Malla, S., Malumuth, E., Manjavacas, E., Mannfolk, C., Marrione, A., Marston, A., Martel, A., Maschmann, M., Masci, G., Masciarelli, M., Maszkiewicz, M., Mather, J., McKenzie, K., McLean, B., McMaster, M., Melbourne, K., Meléndez, M., Menzel, M., Merz, K., Meyett, M., Meza, L., Miskey, C., Misselt, K., Moller, C., Morrison, J., Morse, E., Moseley, H., Mosier, G., Mountain, M., Mueckay, J., Mueller, M., Mullally, S., Murphy, J., Murray, K., Murray, C., Mustelier, D., Muzerolle, J., Mycroft, M., Myers, R., Myrick, K., Nanavati, S., Nance, E., Nayak, O., Naylor, B., Nelan, E., Nickson, B., Nielson, A., Nieto-Santisteban, M., Nikolov, N., Noriega-Crespo, A., O'Shaughnessy, B., O'Sullivan, B., Ochs, W., Ogle, P., Oleszczuk, B., Olmsted, J., Osborne, S., Ottens, R., Owens, B., Pacifici, C., Pagan, A., Page, J., Park, S., Parrish, K., Patapis, P., Paul, L., Pauly, T., Pavlovsky, C., Pedder, A., Peek, M., Pena-Guerrero, M., Penanen, K., Perez, Y., Perna, M., Perriello, B., Phillips, K., Pietraszkiewicz, M., Pinaud, J.-P., Pirzkal, N., Pitman, J., Piwowar, A., Platais, V., Player, D., Plesha, R., Pollizi, J., Polster, E., Pontoppidan, K., Porterfield, B., Proffitt, C., Pueyo, L., Pulliam, C., Quirt, B., Quispe Neira, I., Ramos Alarcon, R., Ramsay, L., Rapp, G., Rapp, R., Rauscher, B., Ravindranath, S., Rawle, T., Regan, M., Reichard, T.A., Reis, C., Ressler, M.E., Rest, A., Reynolds, P., Rhue, T., Richon, K., Rickman, E., Ridgaway, M., Ritchie, C., Rix, H.-W., Robberto, M., Robinson, G., Robinson, M., Robinson, O., Rock, F., Rodriguez, D., Rodriguez Del Pino, B., Roellig, T., Rohrbach, S., Roman, A., Romelfanger, F., Rose, P., Roteliuk, A., Roth, M., Rothwell, B., Rowlands, N., Roy, A., Royer, P., Royle, P., Rui, C., Rumler, P., Runnels, J., Russ, M., Rustamkulov, Z., Ryden, G., Ryer, H., Sabata, M., Sabatke, D., Sabbi, E., Samuelson, B., Sapp, B., Sappington, B., Sargent, B., Sauer, A., Scheithauer, S., Schlawin, E., Schlitz, J., Schmitz, T., Schneider, A., Schreiber, J., Schulze, V., Schwab, R., Scott, J., Sembach, K., Shanahan, C., Shaughnessy, B., Shaw, R., Shawger, N., Shay, C., Sheehan, E., Shen, S., Sherman, A., Shiao, B., Shih, H.-Y., Shivaei, I., Sienkiewicz, M., Sing, D., Sirianni, M., Sivaramakrishnan, A., Skipper, J., Sloan, G.C., Slocum, C., Slowinski, S., Smith, E., Smith, E., Smith, D., Smith, C., Snyder, G., Soh, W., Sohn, S.T., Soto, C., Spencer, R., Stallcup, S., Stansberry, J., Starr, C., Starr, E., Stewart, A., Stiavelli, M., Straughn, A., Strickland, D., Stys, J., Summers, F., Sun, F., Sunnquist, B., Swade, D., Swam, M., Swaters, R., Swoish, R., Taylor, J.M., Taylor, R., Te Plate, M., Tea, M., Teague, K., Telfer, R., Temim, T., Thatte, D., Thompson, C., Thompson, L., Thomson, S., Tikkanen, T., Tippet, W., Todd, C., Toolan, S., Tran, H., Trejo, E., Truong, J., Tsukamoto, C., Tustain, S., Tyra, H., Ubeda, L., Underwood, K., Uzzo, M., Van Campen, J., Vandal, T., Vandenbussche, B., Vila, B., Volk, K., Wahlgren, G., Waldman, M., Walker, C., Wander, M., Warfield, C., Warner, G., Wasiak, M., Watkins, M., Weaver, A., Weilert, M., Weiser, N., Weiss, B., Weissman, S., Welty, A., West, G., Wheate, L., Wheatley, E., Wheeler, T., White, R., Whiteaker, K., Whitehouse, P., Whiteleather, J., Whitman, W., Williams, C., Willmer, C., Willoughby, S., Wilson, A., Wirth, G.,

Wisłowski, E., Wolf, E., Wolfe, D., Wolff, S., Workman, B., Wright, R., Wu, C., Wu, R., Wymer, K., Yates, K., Yeager, C., Yeates, J., Yerger, E., Yoon, J., Young, A., Yu, S., Zak, D., Zeidler, P., Zhou, J., Zielinski, T., Zincke, C., Zonak, S.: The Science Performance of JWST as Characterized in Commissioning. Publ. Astron. Soc. Pac. **135**(1046), 048001 (2023) https://doi.org/10.1088/1538-3873/acb293 arXiv:2207.05632 [astro-ph.IM]

- [3] Zavala, J.A., Castellano, M., Akins, H.B., Bakx, T.J.L.C., Burgarella, D., Casey, C.M., Chávez Ortiz, Ó.A., Dickinson, M., Finkelstein, S.L., Mitsuhashi, I., Nakajima, K., Pérez-González, P.G., Arrabal Haro, P., Buat, V., Backhaus, B., Calabrò, A., Cleri, N.J., Fernández-Arenas, D., Fontana, A., Franco, M., Giavalisco, M., Grogin, N.A., Hathi, N., Hirschmann, M., Ikeda, R., Jung, I., Kartaltepe, J.S., Koekemoer, A.M., Larson, R.L., McKinney, J., Papovich, C., Saito, T., Santini, P., Terlevich, R., Terlevich, E., Treu, T., Yung, L.Y.A.: Detection of ionized hydrogen and oxygen from a very luminous and young galaxy 13.4 billion years ago. arXiv e-prints, 2403–10491 (2024) https://doi.org/10.48550/arXiv. 2403.10491 arXiv:2403.10491 [astro-ph.GA]
- [4] Peng, C.Y., Ho, L.C., Impey, C.D., Rix, H.-W.: Detailed Structural Decomposition of Galaxy Images. Astron. J. 124(1), 266–293 (2002) https://doi.org/10. 1086/340952 arXiv:astro-ph/0204182 [astro-ph]
- [5] Peng, C.Y., Ho, L.C., Impey, C.D., Rix, H.-W.: Detailed Decomposition of Galaxy Images. II. Beyond Axisymmetric Models. Astron. J. 139(6), 2097–2129 (2010) https://doi.org/10.1088/0004-6256/139/6/2097 arXiv:0912.0731 [astro-ph.CO]
- [6] Carnall, A.C., McLure, R.J., Dunlop, J.S., Davé, R.: Inferring the star formation histories of massive quiescent galaxies with BAGPIPES: evidence for multiple quenching mechanisms. Mon. Not. R. Astron. Soc. 480(4), 4379–4401 (2018) https://doi.org/10.1093/mnras/sty2169 arXiv:1712.04452 [astro-ph.GA]
- [7] Johnson, B.D., Leja, J., Conroy, C., Speagle, J.S.: Stellar Population Inference with Prospector. Astrophys. J. Suppl. Ser. 254(2), 22 (2021) https://doi.org/10. 3847/1538-4365/abef67 arXiv:2012.01426 [astro-ph.GA]
- [8] Wilkins, S.M., Lovell, C.C., Irodotou, D., Vijayan, A.P., Vikaeus, A., Zackrisson, E., Caruana, J., Stanway, E.R., Conselice, C.J., Seeyave, L.T.C., Roper, W.J., Chworowsky, K., Finkelstein, S.L.: First Light and Reionization Epoch Simulations (FLARES) - XIV. The Balmer/4000 Å breaks of distant galaxies. Mon. Not. R. Astron. Soc. **527**(3), 7965–7973 (2024) https://doi.org/10.1093/mnras/ stad3558 arXiv:2305.18175 [astro-ph.GA]
- Kroupa, P., Boily, C.M.: On the mass function of star clusters. Mon. Not. R. Astron. Soc. 336(4), 1188–1194 (2002) https://doi.org/10.1046/j.1365-8711.2002.
   05848.x arXiv:astro-ph/0207514 [astro-ph]
- [10] Popesso, P., Concas, A., Cresci, G., Belli, S., Rodighiero, G., Inami, H., Dickinson,

M., Ilbert, O., Pannella, M., Elbaz, D.: The main sequence of star-forming galaxies across cosmic times. Mon. Not. R. Astron. Soc. **519**(1), 1526–1544 (2023) https://doi.org/10.1093/mnras/stac3214 arXiv:2203.10487 [astro-ph.GA]

- [11] Genzel, R., Tacconi, L.J., Gracia-Carpio, J., Sternberg, A., Cooper, M.C., Shapiro, K., Bolatto, A., Bouché, N., Bournaud, F., Burkert, A., Combes, F., Comerford, J., Cox, P., Davis, M., Förster Schreiber, N.M., Garcia-Burillo, S., Lutz, D., Naab, T., Neri, R., Omont, A., Shapley, A., Weiner, B.: A study of the gas-star formation relation over cosmic time. Mon. Not. R. Astron. Soc. 407(4), 2091–2108 (2010) https://doi.org/10.1111/j.1365-2966.2010.16969.x arXiv:1003.5180 [astro-ph.CO]
- [12] Chon, S., Ono, H., Omukai, K., Schneider, R.: Impact of the cosmic background radiation on the initial mass function of metal-poor stars. Mon. Not. R. Astron. Soc. 514(3), 4639–4654 (2022) https://doi.org/10.1093/mnras/stac1549 arXiv:2205.15328 [astro-ph.GA]
- [13] Steinhardt, C.L., Kokorev, V., Rusakov, V., Garcia, E., Sneppen, A.: Templates for Fitting Photometry of Ultra-high-redshift Galaxies. Astrophys. J. Lett. 951(2), 40 (2023) https://doi.org/10.3847/2041-8213/acdef6 arXiv:2208.07879 [astro-ph.GA]
- [14] Chon, S., Hosokawa, T., Omukai, K., Schneider, R.: Impact of radiative feedback on the initial mass function of metal-poor stars. Mon. Not. R. Astron. Soc. (2024) https://doi.org/10.1093/mnras/stae1027 arXiv:2312.13339 [astro-ph.GA]
- [15] Woodrum, C., Rieke, M., Ji, Z., Baker, W.M., Bhatawdekar, R., Bunker, A.J., Charlot, S., Curtis-Lake, E., Eisenstein, D.J., Hainline, K., Hausen, R., Helton, J.M., Hviding, R.E., Johnson, B.D., Robertson, B., Sun, F., Tacchella, S., Whitler, L., Williams, C.C., Willmer, C.N.A.: JADES: Using NIRCam Photometry to Investigate the Dependence of Stellar Mass Inferences on the IMF in the Early Universe. arXiv e-prints, 2310–18464 (2023) https://doi.org/10.48550/ arXiv.2310.18464 arXiv:2310.18464 [astro-ph.GA]
- [16] Endsley, R., Stark, D.P., Whitler, L., Topping, M.W., Chen, Z., Plat, A., Chisholm, J., Charlot, S.: A JWST/NIRCam study of key contributors to reionization: the star-forming and ionizing properties of UV-faint z 7-8 galaxies. Mon. Not. R. Astron. Soc. 524(2), 2312–2330 (2023) https://doi.org/10.1093/mnras/ stad1919 arXiv:2208.14999 [astro-ph.GA]
- [17] Endsley, R., Stark, D.P., Whitler, L., Topping, M.W., Johnson, B.D., Robertson, B., Tacchella, S., Alberts, S., Baker, W.M., Bhatawdekar, R., Boyett, K., Bunker, A.J., Cameron, A.J., Carniani, S., Charlot, S., Chen, Z., Chevallard, J., Curtis-Lake, E., Danhaive, A.L., Egami, E., Eisenstein, D.J., Hainline, K., Helton, J.M., Ji, Z., Looser, T.J., Maiolino, R., Nelson, E., Puskás, D., Rieke, G., Rieke, M., Rix, H.-W., Sandles, L., Saxena, A., Simmonds, C., Smit, R., Sun, F., Williams, C.C., Willmer, C.N.A., Willott, C., Witstok, J.: The Star-forming and Ionizing

Properties of Dwarf z~6-9 Galaxies in JADES: Insights on Bursty Star Formation and Ionized Bubble Growth. arXiv e-prints, 2306–05295 (2023) https://doi.org/ 10.48550/arXiv.2306.05295 arXiv:2306.05295 [astro-ph.GA]

- [18] Chevallard, J., Charlot, S.: Modelling and interpreting spectral energy distributions of galaxies with BEAGLE. Mon. Not. R. Astron. Soc. 462(2), 1415–1443 (2016) https://doi.org/10.1093/mnras/stw1756 arXiv:1603.03037 [astro-ph.GA]
- [19] Kennicutt, J. Robert C.: Star Formation in Galaxies Along the Hubble Sequence. Annu. Rev. Astron. Astrophys. 36, 189–232 (1998) https://doi.org/10.1146/ annurev.astro.36.1.189 arXiv:astro-ph/9807187 [astro-ph]
- [20] D'Eugenio, F., Cameron, A.J., Scholtz, J., Carniani, S., Willott, C.J., Curtis-Lake, E., Bunker, A.J., Parlanti, E., Maiolino, R., Willmer, C.N.A., Jakobsen, P., Robertson, B.E., Johnson, B.D., Tacchella, S., Cargile, P.A., Rawle, T., Arribas, S., Chevallard, J., Curti, M., Egami, E., Eisenstein, D.J., Kumari, N., Looser, T.J., Rieke, M.J., Rodríguez Del Pino, B., Saxena, A., Übler, H., Venturi, G., Witstok, J., Baker, W.M., Bhatawdekar, R., Bonaventura, N., Boyett, K., Charlot, S., Danhaive, A.L., Hainline, K.N., Hausen, R., Helton, J.M., Ji, X., Ji, Z., Jones, G.C., Joudžbalis, I., Maseda, M.V., Pérez-González, P.G., Perna, M., Puskás, D., Shivaei, I., Silcock, M.S., Simmonds, C., Smit, R., Sun, F., Villanueva, N.C., Williams, C.C., Zhu, Y.: JADES Data Release 3 NIR-Spec/MSA spectroscopy for 4,000 galaxies in the GOODS fields. arXiv e-prints, 2404–06531 (2024) https://doi.org/10.48550/arXiv.2404.06531 arXiv:2404.06531 [astro-ph.GA]
- [21] Planck Collaboration, Aghanim, N., Akrami, Y., Ashdown, M., Aumont, J., Baccigalupi, C., Ballardini, M., Banday, A.J., Barreiro, R.B., Bartolo, N., Basak, S., Battye, R., Benabed, K., Bernard, J.-P., Bersanelli, M., Bielewicz, P., Bock, J.J., Bond, J.R., Borrill, J., Bouchet, F.R., Boulanger, F., Bucher, M., Burigana, C., Butler, R.C., Calabrese, E., Cardoso, J.-F., Carron, J., Challinor, A., Chiang, H.C., Chluba, J., Colombo, L.P.L., Combet, C., Contreras, D., Crill, B.P., Cuttaia, F., de Bernardis, P., de Zotti, G., Delabrouille, J., Delouis, J.-M., Di Valentino, E., Diego, J.M., Doré, O., Douspis, M., Ducout, A., Dupac, X., Dusini, S., Efstathiou, G., Elsner, F., Enßlin, T.A., Eriksen, H.K., Fantaye, Y., Farhang, M., Fergusson, J., Fernandez-Cobos, R., Finelli, F., Forastieri, F., Frailis, M., Fraisse, A.A., Franceschi, E., Frolov, A., Galeotta, S., Galli, S., Ganga, K., Génova-Santos, R.T., Gerbino, M., Ghosh, T., González-Nuevo, J., Górski, K.M., Gratton, S., Gruppuso, A., Gudmundsson, J.E., Hamann, J., Handley, W., Hansen, F.K., Herranz, D., Hildebrandt, S.R., Hivon, E., Huang, Z., Jaffe, A.H., Jones, W.C., Karakci, A., Keihänen, E., Keskitalo, R., Kiiveri, K., Kim, J., Kisner, T.S., Knox, L., Krachmalnicoff, N., Kunz, M., Kurki-Suonio, H., Lagache, G., Lamarre, J.-M., Lasenby, A., Lattanzi, M., Lawrence, C.R., Le Jeune, M., Lemos, P., Lesgourgues, J., Levrier, F., Lewis, A., Liguori, M., Lilje, P.B., Lilley, M., Lindholm, V., López-Caniego, M., Lubin, P.M., Ma, Y.-Z., Macías-Pérez, J.F., Maggio, G., Maino, D., Mandolesi, N., Mangilli, A., Marcos-Caballero, A.,
  - 28

Maris, M., Martin, P.G., Martinelli, M., Martínez-González, E., Matarrese, S., Mauri, N., McEwen, J.D., Meinhold, P.R., Melchiorri, A., Mennella, A., Migliaccio, M., Millea, M., Mitra, S., Miville-Deschênes, M.-A., Molinari, D., Montier, L., Morgante, G., Moss, A., Natoli, P., Nørgaard-Nielsen, H.U., Pagano, L., Paoletti, D., Partridge, B., Patanchon, G., Peiris, H.V., Perrotta, F., Pettorino, V., Piacentini, F., Polastri, L., Polenta, G., Puget, J.-L., Rachen, J.P., Reinecke, M., Remazeilles, M., Renzi, A., Rocha, G., Rosset, C., Roudier, G., Rubiño-Martín, J.A., Ruiz-Granados, B., Salvati, L., Sandri, M., Savelainen, M., Scott, D., Shellard, E.P.S., Sirignano, C., Sirri, G., Spencer, L.D., Sunyaev, R., Suur-Uski, A.-S., Tauber, J.A., Tavagnacco, D., Tenti, M., Toffolatti, L., Tomasi, M., Trombetti, T., Valenziano, L., Valiviita, J., Van Tent, B., Vibert, L., Vielva, P., Villa, F., Vittorio, N., Wandelt, B.D., Wehus, I.K., White, M., White, S.D.M., Zacchei, A., Zonca, A.: Planck 2018 results. VI. Cosmological parameters. Astron. Astrophys. 641, 6 (2020) https://doi.org/10.1051/0004-6361/201833910 arXiv:1807.06209 [astro-ph.CO]

- [22] Oke, J.B., Gunn, J.E.: Secondary standard stars for absolute spectrophotometry. Astrophys. J. 266, 713–717 (1983) https://doi.org/10.1086/160817
- [23] Giavalisco, M., Ferguson, H.C., Koekemoer, A.M., Dickinson, M., Alexander, D.M., Bauer, F.E., Bergeron, J., Biagetti, C., Brandt, W.N., Casertano, S., Cesarsky, C., Chatzichristou, E., Conselice, C., Cristiani, S., Da Costa, L., Dahlen, T., de Mello, D., Eisenhardt, P., Erben, T., Fall, S.M., Fassnacht, C., Fosbury, R., Fruchter, A., Gardner, J.P., Grogin, N., Hook, R.N., Hornschemeier, A.E., Idzi, R., Jogee, S., Kretchmer, C., Laidler, V., Lee, K.S., Livio, M., Lucas, R., Madau, P., Mobasher, B., Moustakas, L.A., Nonino, M., Padovani, P., Papovich, C., Park, Y., Ravindranath, S., Renzini, A., Richardson, M., Riess, A., Rosati, P., Schirmer, M., Schreier, E., Somerville, R.S., Spinrad, H., Stern, D., Stiavelli, M., Strolger, L., Urry, C.M., Vandame, B., Williams, R., Wolf, C.: The Great Observatories Origins Deep Survey: Initial Results from Optical and Near-Infrared Imaging. Astrophys. J. Lett. **600**(2), 93–98 (2004) https://doi.org/10.1086/379232 arXiv:astro-ph/0309105 [astro-ph]
- [24] Beckwith, S.V.W., Stiavelli, M., Koekemoer, A.M., Caldwell, J.A.R., Ferguson, H.C., Hook, R., Lucas, R.A., Bergeron, L.E., Corbin, M., Jogee, S., Panagia, N., Robberto, M., Royle, P., Somerville, R.S., Sosey, M.: The Hubble Ultra Deep Field. Astron. J. 132(5), 1729–1755 (2006) https://doi.org/10.1086/507302 arXiv:astro-ph/0607632 [astro-ph]
- [25] Eisenstein, D.J., Johnson, B.D., Robertson, B., Tacchella, S., Hainline, K., Jakobsen, P., Maiolino, R., Bonaventura, N., Bunker, A.J., Cameron, A.J., Cargile, P.A., Curtis-Lake, E., Hausen, R., Puskás, D., Rieke, M., Sun, F., Willmer, C.N.A., Willott, C., Alberts, S., Arribas, S., Baker, W.M., Baum, S., Bhatawdekar, R., Carniani, S., Charlot, S., Chen, Z., Chevallard, J., Curti, M., DeCoursey, C., D'Eugenio, F., de Graaff, A., Egami, E., Helton, J.M., Ji, Z., Jones, G.C., Kumari, N., Lützgendorf, N., Laseter, I., Looser, T.J., Lyu, J.,

Maseda, M.V., Nelson, E., Parlanti, E., Rauscher, B.J., Rawle, T., Rieke, G., Rix, H.-W., Rujopakarn, W., Sandles, L., Saxena, A., Scholtz, J., Sharpe, K., Shivaei, I., Simmonds, C., Smit, R., Topping, M.W., Übler, H., Venturi, G., Williams, C.C., Witstok, J., Woodrum, C.: The JADES Origins Field: A New JWST Deep Field in the JADES Second NIRCam Data Release. arXiv e-prints, 2310–12340 (2023) https://doi.org/10.48550/arXiv.2310.12340 arXiv:2310.12340 [astro-ph.GA]

- [26] Eisenstein, D.J., Willott, C., Alberts, S., Arribas, S., Bonaventura, N., Bunker, A.J., Cameron, A.J., Carniani, S., Charlot, S., Curtis-Lake, E., D'Eugenio, F., Endsley, R., Ferruit, P., Giardino, G., Hainline, K., Hausen, R., Jakobsen, P., Johnson, B.D., Maiolino, R., Rieke, M., Rieke, G., Rix, H.-W., Robertson, B., Stark, D.P., Tacchella, S., Williams, C.C., Willmer, C.N.A., Baker, W.M., Baum, S., Bhatawdekar, R., Boyett, K., Chen, Z., Chevallard, J., Circosta, C., Curti, M., Danhaive, A.L., DeCoursey, C., de Graaff, A., Dressler, A., Egami, E., Helton, J.M., Hviding, R.E., Ji, Z., Jones, G.C., Kumari, N., Lützgendorf, N., Laseter, I., Looser, T.J., Lyu, J., Maseda, M.V., Nelson, E., Parlanti, E., Perna, M., Puskás, D., Rawle, T., Rodríguez Del Pino, B., Sandles, L., Saxena, A., Scholtz, J., Sharpe, K., Shivaei, I., Silcock, M.S., Simmonds, C., Skarbinski, M., Smit, R., Stone, M., Suess, K.A., Sun, F., Tang, M., Topping, M.W., Ubler, H., Villanueva, N.C., Wallace, I.E.B., Whitler, L., Witstok, J., Woodrum, C.: Overview of the JWST Advanced Deep Extragalactic Survey (JADES). arXiv e-prints, 2306–02465 (2023) https://doi.org/10.48550/arXiv.2306.02465 arXiv.2306.02465 [astro-ph.GA]
- [27] Oesch, P.A., Brammer, G., Naidu, R.P., Bouwens, R.J., Chisholm, J., Illingworth, G.D., Matthee, J., Nelson, E., Qin, Y., Reddy, N., Shapley, A., Shivaei, I., van Dokkum, P., Weibel, A., Whitaker, K., Wuyts, S., Covelo-Paz, A., Endsley, R., Fudamoto, Y., Giovinazzo, E., Herard-Demanche, T., Kerutt, J., Kramarenko, I., Labbe, I., Leonova, E., Lin, J., Magee, D., Marchesini, D., Maseda, M., Mason, C., Matharu, J., Meyer, R.A., Neufeld, C., Prieto Lyon, G., Schaerer, D., Sharma, R., Shuntov, M., Smit, R., Stefanon, M., Wyithe, J.S.B., Xiao, M.: The JWST FRESCO survey: legacy NIRCam/grism spectroscopy and imaging in the two GOODS fields. Mon. Not. R. Astron. Soc. 525(2), 2864–2874 (2023) https://doi. org/10.1093/mnras/stad2411 arXiv:2304.02026 [astro-ph.GA]
- [28] Rieke, M.J., Robertson, B., Tacchella, S., Hainline, K., Johnson, B.D., Hausen, R., Ji, Z., Willmer, C.N.A., Eisenstein, D.J., Puskás, D., Alberts, S., Arribas, S., Baker, W.M., Baum, S., Bhatawdekar, R., Bonaventura, N., Boyett, K., Bunker, A.J., Cameron, A.J., Carniani, S., Charlot, S., Chevallard, J., Chen, Z., Curti, M., Curtis-Lake, E., Danhaive, A.L., DeCoursey, C., Dressler, A., Egami, E., Endsley, R., Helton, J.M., Hviding, R.E., Kumari, N., Looser, T.J., Lyu, J., Maiolino, R., Maseda, M.V., Nelson, E.J., Rieke, G., Rix, H.-W., Sandles, L., Saxena, A., Sharpe, K., Shivaei, I., Skarbinski, M., Smit, R., Stark, D.P., Stone, M., Suess, K.A., Sun, F., Topping, M., Übler, H., Villanueva, N.C., Wallace, I.E.B., Williams, C.C., Willott, C., Whitler, L., Witstok, J., Woodrum, C.: JADES Initial Data

Release for the Hubble Ultra Deep Field: Revealing the Faint Infrared Sky with Deep JWST NIRCam Imaging. Astrophys. J. Suppl. Ser. **269**(1), 16 (2023) https://doi.org/10.3847/1538-4365/acf44d arXiv:2306.02466 [astro-ph.GA]

- [29] Robertson, B.E., Tacchella, S., Johnson, B.D., Hainline, K., Whitler, L., Eisenstein, D.J., Endsley, R., Rieke, M., Stark, D.P., Alberts, S., Dressler, A., Egami, E., Hausen, R., Rieke, G., Shivaei, I., Williams, C.C., Willmer, C.N.A., Arribas, S., Bonaventura, N., Bunker, A., Cameron, A.J., Carniani, S., Charlot, S., Chevallard, J., Curti, M., Curtis-Lake, E., D'Eugenio, F., Jakobsen, P., Looser, T.J., Lützgendorf, N., Maiolino, R., Maseda, M.V., Rawle, T., Rix, H.-W., Smit, R., Übler, H., Willott, C., Witstok, J., Baum, S., Bhatawdekar, R., Boyett, K., Chen, Z., de Graaff, A., Florian, M., Helton, J.M., Hviding, R.E., Ji, Z., Kumari, N., Lyu, J., Nelson, E., Sandles, L., Saxena, A., Suess, K.A., Sun, F., Topping, M., Wallace, I.E.B.: Identification and properties of intense starforming galaxies at redshifts z ¿ 10. Nature Astronomy 7, 611–621 (2023) https://doi.org/10.1038/s41550-023-01921-1 arXiv:2212.04480 [astro-ph.GA]
- [30] Alberts, S., Williams, C.C., Helton, J.M., Suess, K.A., Ji, Z., Shivaei, I., Lyu, J., Rieke, G., Baker, W.M., Bonaventura, N., Bunker, A.J., Carniani, S., Charlot, S., Curtis-Lake, E., D'Eugenio, F., Eisenstein, D.J., de Graaff, A., Hainline, K.N., Hausen, R., Johnson, B.D., Maiolino, R., Parlanti, E., Rieke, M.J., Robertson, B.E., Sun, Y., Tacchella, S., Willmer, C.N.A., Willott, C.J.: To high redshift and low mass: exploring the emergence of quenched galaxies and their environments at 3 < z < 6 in the ultra-deep JADES MIRI F770W parallel. arXiv e-prints, 2312–12207 (2023) https://doi.org/10.48550/arXiv.2312.12207 arXiv:2312.12207 [astro-ph.GA]</li>
- [31] Boogaard, L.A., Gillman, S., Melinder, J., Walter, F., Colina, L., Östlin, G., Caputi, K.I., Iani, E., Pérez-González, P., van der Werf, P., Greve, T.R., Wright, G., Alonso-Herrero, A., Álvarez-Márquez, J., Annunziatella, M., Bik, A., Bosman, S., Costantin, L., Crespo Gómez, A., Dicken, D., Eckart, A., Hjorth, J., Jermann, I., Labiano, A., Langeroodi, D., Meyer, R.A., Peißker, F., Pye, J.P., Rinaldi, P., Tikkanen, T.V., Topinka, M., Henning, T.: MIDIS: JWST/MIRI reveals the Stellar Structure of ALMA-selected Galaxies in the Hubble-UDF at Cosmic Noon. arXiv e-prints, 2308–16895 (2023) https://doi.org/10.48550/arXiv.2308.16895 arXiv:2308.16895 [astro-ph.GA]
- [32] Rinaldi, P., Caputi, K.I., Costantin, L., Gillman, S., Iani, E., Pérez-González, P.G., Östlin, G., Colina, L., Greve, T.R., Noorgard-Nielsen, H.U., Wright, G.S., Alonso-Herrero, A., Álvarez-Márquez, J., Eckart, A., García-Marín, M., Hjorth, J., Ilbert, O., Kendrew, S., Labiano, A., Le Fèvre, O., Pye, J., Tikkanen, T., Walter, F., van der Werf, P., Ward, M., Annunziatella, M., Azzollini, R., Bik, A., Boogaard, L., Bosman, S.E.I., Crespo Gómez, A., Jermann, I., Langeroodi, D., Melinder, J., Meyer, R.A., Moutard, T., Peissker, F., Topinka, M., van Dishoeck, E., Güdel, M., Henning, T., Lagage, P.-O., Ray, T., Vandenbussche, B., Waelkens, C., Navarro-Carrera, R., Kokorev, V.: MIDIS: Strong (Hβ+[O III])

and H $\alpha$  Emitters at Redshift z  $\simeq$  7-8 Unveiled with JWST NIRCam and MIRI Imaging in the Hubble eXtreme Deep Field. Astrophys. J. **952**(2), 143 (2023) https://doi.org/10.3847/1538-4357/acdc27 arXiv:2301.10717 [astro-ph.GA]

- [33] Lyu, J., Alberts, S., Rieke, G.H., Shivaei, I., Perez-Gonzalez, P.G., Sun, F., Hainline, K.N., Baum, S., Bonaventura, N., Bunker, A.J., Egami, E., Eisenstein, D.J., Florian, M., Ji, Z., Johnson, B.D., Morrison, J., Rieke, M., Robertson, B., Rujopakarn, W., Tacchella, S., Scholtz, J., Willmer, C.N.A.: AGN Selection and Demographics: A New Age with JWST/MIRI. arXiv e-prints, 2310–12330 (2023) https://doi.org/10.48550/arXiv.2310.12330 arXiv:2310.12330 [astro-ph.GA]
- [34] Pérez-González, P.G., Barro, G., Rieke, G.H., Lyu, J., Rieke, M., Alberts, S., Williams, C., Hainline, K., Sun, F., Puskas, D., Annunziatella, M., Baker, W.M., Bunker, A.J., Egami, E., Ji, Z., Johnson, B.D., Robertson, B., Rodriguez Del Pino, B., Rujopakarn, W., Shivaei, I., Tacchella, S., Willmer, C.N.A., Willott, C.: What is the nature of Little Red Dots and what is not, MIRI SMILES edition. arXiv e-prints, 2401–08782 (2024) https://doi.org/10.48550/arXiv.2401.08782 arXiv:2401.08782 [astro-ph.GA]
- [35] Bushouse, H., Eisenhamer, J., Dencheva, N., Davies, J., Greenfield, P., Morrison, J., Hodge, P., Simon, B., Grumm, D., Droettboom, M., Slavich, E., Sosey, M., Pauly, T., Miller, T., Jedrzejewski, R., Hack, W., Davis, D., Crawford, S., Law, D., Gordon, K., Regan, M., Cara, M., MacDonald, K., Bradley, L., Shanahan, C., Jamieson, W., Teodoro, M., Williams, T., Pena-Guerrero, M.: JWST Calibration Pipeline. https://doi.org/10.5281/zenodo.10022973
- [36] Gaia Collaboration, Vallenari, A., Brown, A.G.A., Prusti, T., de Bruijne, J.H.J., Arenou, F., Babusiaux, C., Biermann, M., Creevey, O.L., Ducourant, C., Evans, D.W., Eyer, L., Guerra, R., Hutton, A., Jordi, C., Klioner, S.A., Lammers, U.L., Lindegren, L., Luri, X., Mignard, F., Panem, C., Pourbaix, D., Randich, S., Sartoretti, P., Soubiran, C., Tanga, P., Walton, N.A., Bailer-Jones, C.A.L., Bastian, U., Drimmel, R., Jansen, F., Katz, D., Lattanzi, M.G., van Leeuwen, F., Bakker, J., Cacciari, C., Castañeda, J., De Angeli, F., Fabricius, C., Fouesneau, M., Frémat, Y., Galluccio, L., Guerrier, A., Heiter, U., Masana, E., Messineo, R., Mowlavi, N., Nicolas, C., Nienartowicz, K., Pailler, F., Panuzzo, P., Riclet, F., Roux, W., Seabroke, G.M., Sordo, R., Thévenin, F., Gracia-Abril, G., Portell, J., Teyssier, D., Altmann, M., Andrae, R., Audard, M., Bellas-Velidis, I., Benson, K., Berthier, J., Blomme, R., Burgess, P.W., Busonero, D., Busso, G., Cánovas, H., Carry, B., Cellino, A., Cheek, N., Clementini, G., Damerdji, Y., Davidson, M., de Teodoro, P., Nuñez Campos, M., Delchambre, L., Dell'Oro, A., Esquej, P., Fernández-Hernández, J., Fraile, E., Garabato, D., García-Lario, P., Gosset, E., Haigron, R., Halbwachs, J.-L., Hambly, N.C., Harrison, D.L., Hernández, J., Hestroffer, D., Hodgkin, S.T., Holl, B., Janßen, K., Jevardat de Fombelle, G., Jordan, S., Krone-Martins, A., Lanzafame, A.C., Löffler, W., Marchal, O., Marrese, P.M., Moitinho, A., Muinonen, K., Osborne, P., Pancino, E., Pauwels, T., Recio-Blanco, A., Reylé, C., Riello, M., Rimoldini, L., Roegiers, T., Rybizki, J.,
  - 32

Sarro, L.M., Siopis, C., Smith, M., Sozzetti, A., Utrilla, E., van Leeuwen, M., Abbas, U., Abrahám, P., Abreu Aramburu, A., Aerts, C., Aguado, J.J., Ajaj, M., Aldea-Montero, F., Altavilla, G., Álvarez, M.A., Alves, J., Anders, F., Anderson, R.I., Anglada Varela, E., Antoja, T., Baines, D., Baker, S.G., Balaguer-Núñez, L., Balbinot, E., Balog, Z., Barache, C., Barbato, D., Barros, M., Barstow, M.A., Bartolomé, S., Bassilana, J.-L., Bauchet, N., Becciani, U., Bellazzini, M., Berihuete, A., Bernet, M., Bertone, S., Bianchi, L., Binnenfeld, A., Blanco-Cuaresma, S., Blazere, A., Boch, T., Bombrun, A., Bossini, D., Bouquillon, S., Bragaglia, A., Bramante, L., Breedt, E., Bressan, A., Brouillet, N., Brugaletta, E., Bucciarelli, B., Burlacu, A., Butkevich, A.G., Buzzi, R., Caffau, E., Cancelliere, R., Cantat-Gaudin, T., Carballo, R., Carlucci, T., Carnerero, M.I., Carrasco, J.M., Casamiquela, L., Castellani, M., Castro-Ginard, A., Chaoul, L., Charlot, P., Chemin, L., Chiaramida, V., Chiavassa, A., Chornay, N., Comoretto, G., Contursi, G., Cooper, W.J., Cornez, T., Cowell, S., Crifo, F., Cropper, M., Crosta, M., Crowley, C., Dafonte, C., Dapergolas, A., David, M., David, P., de Laverny, P., De Luise, F., De March, R., De Ridder, J., de Souza, R., de Torres, A., del Peloso, E.F., del Pozo, E., Delbo, M., Delgado, A., Delisle, J.-B., Demouchy, C., Dharmawardena, T.E., Di Matteo, P., Diakite, S., Diener, C., Distefano, E., Dolding, C., Edvardsson, B., Enke, H., Fabre, C., Fabrizio, M., Faigler, S., Fedorets, G., Fernique, P., Fienga, A., Figueras, F., Fournier, Y., Fouron, C., Fragkoudi, F., Gai, M., Garcia-Gutierrez, A., Garcia-Reinaldos, M., García-Torres, M., Garofalo, A., Gavel, A., Gavras, P., Gerlach, E., Geyer, R., Giacobbe, P., Gilmore, G., Girona, S., Giuffrida, G., Gomel, R., Gomez, A., González-Núñez, J., González-Santamaría, I., González-Vidal, J.J., Granvik, M., Guillout, P., Guiraud, J., Gutiérrez-Sánchez, R., Guy, L.P., Hatzidimitriou, D., Hauser, M., Haywood, M., Helmer, A., Helmi, A., Sarmiento, M.H., Hidalgo, S.L., Hilger, T., Hładczuk, N., Hobbs, D., Holland, G., Huckle, H.E., Jardine, K., Jasniewicz, G., Jean-Antoine Piccolo, A., Jiménez-Arranz, Ó., Jorissen, A., Juaristi Campillo, J., Julbe, F., Karbevska, L., Kervella, P., Khanna, S., Kontizas, M., Kordopatis, G., Korn, A.J., Kóspál, A., Kostrzewa-Rutkowska, Z., Kruszyńska, K., Kun, M., Laizeau, P., Lambert, S., Lanza, A.F., Lasne, Y., Le Campion, J.-F., Lebreton, Y., Lebzelter, T., Leccia, S., Leclerc, N., Lecoeur-Taibi, I., Liao, S., Licata, E.L., Lindstrøm, H.E.P., Lister, T.A., Livanou, E., Lobel, A., Lorca, A., Loup, C., Madrero Pardo, P., Magdaleno Romeo, A., Managau, S., Mann, R.G., Manteiga, M., Marchant, J.M., Marconi, M., Marcos, J., Marcos Santos, M.M.S., Marín Pina, D., Marinoni, S., Marocco, F., Marshall, D.J., Martin Polo, L., Martín-Fleitas, J.M., Marton, G., Mary, N., Masip, A., Massari, D., Mastrobuono-Battisti, A., Mazeh, T., McMillan, P.J., Messina, S., Michalik, D., Millar, N.R., Mints, A., Molina, D., Molinaro, R., Molnár, L., Monari, G., Monguió, M., Montegriffo, P., Montero, A., Mor, R., Mora, A., Morbidelli, R., Morel, T., Morris, D., Muraveva, T., Murphy, C.P., Musella, I., Nagy, Z., Noval, L., Ocaña, F., Ogden, A., Ordenovic, C., Osinde, J.O., Pagani, C., Pagano, I., Palaversa, L., Palicio, P.A., Pallas-Quintela, L., Panahi, A., Payne-Wardenaar, S., Peñalosa Esteller, X., Penttilä, A., Pichon, B., Piersimoni, A.M., Pineau, F.-X., Plachy, E., Plum, G., Poggio, E., Prša, A., Pulone, L., Racero, E., Ragaini, S., Rainer, M., Raiteri, C.M., Rambaux, N.,

Ramos, P., Ramos-Lerate, M., Re Fiorentin, P., Regibo, S., Richards, P.J., Rios Diaz, C., Ripepi, V., Riva, A., Rix, H.-W., Rixon, G., Robichon, N., Robin, A.C., Robin, C., Roelens, M., Rogues, H.R.O., Rohrbasser, L., Romero-Gómez, M., Rowell, N., Royer, F., Ruz Mieres, D., Rybicki, K.A., Sadowski, G., Sáez Núñez, A., Sagristà Sellés, A., Sahlmann, J., Salguero, E., Samaras, N., Sanchez Gimenez, V., Sanna, N., Santoveña, R., Sarasso, M., Schultheis, M., Sciacca, E., Segol, M., Segovia, J.C., Ségransan, D., Semeux, D., Shahaf, S., Siddiqui, H.I., Siebert, A., Siltala, L., Silvelo, A., Slezak, E., Slezak, I., Smart, R.L., Snaith, O.N., Solano, E., Solitro, F., Souami, D., Souchay, J., Spagna, A., Spina, L., Spoto, F., Steele, I.A., Steidelmüller, H., Stephenson, C.A., Süveges, M., Surdej, J., Szabados, L., Szegedi-Elek, E., Taris, F., Taylor, M.B., Teixeira, R., Tolomei, L., Tonello, N., Torra, F., Torra, J., Torralba Elipe, G., Trabucchi, M., Tsounis, A.T., Turon, C., Ulla, A., Unger, N., Vaillant, M.V., van Dillen, E., van Reeven, W., Vanel, O., Vecchiato, A., Viala, Y., Vicente, D., Voutsinas, S., Weiler, M., Wevers, T., Wyrzykowski, Ł., Yoldas, A., Yvard, P., Zhao, H., Zorec, J., Zucker, S., Zwitter, T.: Gaia Data Release 3. Summary of the content and survey properties. Astron. Astrophys. 674, 1 (2023) https://doi.org/10.1051/0004-6361/202243940 arXiv:2208.00211 [astro-ph.GA]

- [37] Sersic, J.L.: Atlas de Galaxias Australes, (1968)
- [38] Gáspár, A., Rieke, G.H., Guillard, P., Dicken, D., Gastaud, R., Alberts, S., Morrison, J., Ressler, M.E., Argyriou, I., Glasse, A.: The Quantum Efficiency and Diffractive Image Artifacts of Si:As IBC mid-IR Detector Arrays at 5-10 μm: Implications for the JWST/MIRI Detectors. Publ. Astron. Soc. Pac. 133(1019), 014504 (2021) https://doi.org/10.1088/1538-3873/abcd04 arXiv:2011.11908 [astro-ph.IM]
- [39] Lange, J.U.: NAUTILUS: boosting Bayesian importance nested sampling with deep learning. Mon. Not. R. Astron. Soc. 525(2), 3181–3194 (2023) https://doi. org/10.1093/mnras/stad2441 arXiv:2306.16923 [astro-ph.IM]
- [40] Bruzual, G., Charlot, S.: Stellar population synthesis at the resolution of 2003. Mon. Not. R. Astron. Soc. 344(4), 1000–1028 (2003) https://doi.org/10.1046/j. 1365-8711.2003.06897.x arXiv:astro-ph/0309134 [astro-ph]
- [41] Falcón-Barroso, J., Sánchez-Blázquez, P., Vazdekis, A., Ricciardelli, E., Cardiel, N., Cenarro, A.J., Gorgas, J., Peletier, R.F.: An updated MILES stellar library and stellar population models. Astron. Astrophys. 532, 95 (2011) https://doi. org/10.1051/0004-6361/201116842 arXiv:1107.2303 [astro-ph.CO]
- [42] Bressan, A., Marigo, P., Girardi, L., Salasnich, B., Dal Cero, C., Rubele, S., Nanni, A.: PARSEC: stellar tracks and isochrones with the PAdova and TRieste Stellar Evolution Code. Mon. Not. R. Astron. Soc. 427(1), 127–145 (2012) https: //doi.org/10.1111/j.1365-2966.2012.21948.x arXiv:1208.4498 [astro-ph.SR]
- [43] Inoue, A.K., Shimizu, I., Iwata, I., Tanaka, M.: An updated analytic model for

attenuation by the intergalactic medium. Mon. Not. R. Astron. Soc. 442(2), 1805–1820 (2014) https://doi.org/10.1093/mnras/stu936 arXiv:1402.0677 [astro-ph.CO]

- [44] Madau, P.: Radiative Transfer in a Clumpy Universe: The Colors of High-Redshift Galaxies. Astrophys. J. 441, 18 (1995) https://doi.org/10.1086/175332
- [45] Calzetti, D., Armus, L., Bohlin, R.C., Kinney, A.L., Koornneef, J., Storchi-Bergmann, T.: The Dust Content and Opacity of Actively Star-forming Galaxies. Astrophys. J. 533(2), 682–695 (2000) https://doi.org/10.1086/308692 arXiv:astro-ph/9911459 [astro-ph]
- [46] Byler, N., Dalcanton, J.J., Conroy, C., Johnson, B.D.: Nebular Continuum and Line Emission in Stellar Population Synthesis Models. Astrophys. J. 840(1), 44 (2017) https://doi.org/10.3847/1538-4357/aa6c66 arXiv:1611.08305 [astroph.GA]
- [47] Ferland, G.J., Porter, R.L., van Hoof, P.A.M., Williams, R.J.R., Abel, N.P., Lykins, M.L., Shaw, G., Henney, W.J., Stancil, P.C.: The 2013 Release of Cloudy. Rev. Mexicana Astron. Astrofis. 49, 137–163 (2013) https://doi.org/10.48550/ arXiv.1302.4485 arXiv:1302.4485 [astro-ph.GA]
- [48] Speagle, J.S.: DYNESTY: a dynamic nested sampling package for estimating Bayesian posteriors and evidences. Mon. Not. R. Astron. Soc. 493(3), 3132–3158 (2020) https://doi.org/10.1093/mnras/staa278 arXiv:1904.02180 [astro-ph.IM]
- [49] Conroy, C., Gunn, J.E., White, M.: The Propagation of Uncertainties in Stellar Population Synthesis Modeling. I. The Relevance of Uncertain Aspects of Stellar Evolution and the Initial Mass Function to the Derived Physical Properties of Galaxies. Astrophys. J. 699(1), 486–506 (2009) https://doi.org/10.1088/ 0004-637X/699/1/486 arXiv:0809.4261 [astro-ph]
- [50] Conroy, C., Gunn, J.E.: The Propagation of Uncertainties in Stellar Population Synthesis Modeling. III. Model Calibration, Comparison, and Evaluation. Astrophys. J. 712(2), 833–857 (2010) https://doi.org/10.1088/0004-637X/712/2/833 arXiv:0911.3151 [astro-ph.CO]
- [51] Foreman-Mackey, D., Sick, J., Johnson, B.: python-fsps: Python bindings to FSPS (v0.1.1). Zenodo (2014). https://doi.org/10.5281/zenodo.12157
- [52] Paxton, B., Bildsten, L., Dotter, A., Herwig, F., Lesaffre, P., Timmes, F.: Modules for Experiments in Stellar Astrophysics (MESA). Astrophys. J. Suppl. Ser. 192(1), 3 (2011) https://doi.org/10.1088/0067-0049/192/1/3 arXiv:1009.1622 [astro-ph.SR]
- [53] Paxton, B., Cantiello, M., Arras, P., Bildsten, L., Brown, E.F., Dotter, A., Mankovich, C., Montgomery, M.H., Stello, D., Timmes, F.X., Townsend, R.:

Modules for Experiments in Stellar Astrophysics (MESA): Planets, Oscillations, Rotation, and Massive Stars. Astrophys. J. Suppl. Ser. **208**(1), 4 (2013) https://doi.org/10.1088/0067-0049/208/1/4 arXiv:1301.0319 [astro-ph.SR]

- [54] Paxton, B., Marchant, P., Schwab, J., Bauer, E.B., Bildsten, L., Cantiello, M., Dessart, L., Farmer, R., Hu, H., Langer, N., Townsend, R.H.D., Townsley, D.M., Timmes, F.X.: Modules for Experiments in Stellar Astrophysics (MESA): Binaries, Pulsations, and Explosions. Astrophys. J. Suppl. Ser. 220(1), 15 (2015) https://doi.org/10.1088/0067-0049/220/1/15 arXiv:1506.03146 [astro-ph.SR]
- [55] Paxton, B., Schwab, J., Bauer, E.B., Bildsten, L., Blinnikov, S., Duffell, P., Farmer, R., Goldberg, J.A., Marchant, P., Sorokina, E., Thoul, A., Townsend, R.H.D., Timmes, F.X.: Modules for Experiments in Stellar Astrophysics (MESA): Convective Boundaries, Element Diffusion, and Massive Star Explosions. Astrophys. J. Suppl. Ser. 234(2), 34 (2018) https://doi.org/10.3847/1538-4365/aaa5a8 arXiv:1710.08424 [astro-ph.SR]
- [56] Dotter, A.: MESA Isochrones and Stellar Tracks (MIST) 0: Methods for the Construction of Stellar Isochrones. Astrophys. J. Suppl. Ser. 222(1), 8 (2016) https://doi.org/10.3847/0067-0049/222/1/8 arXiv:1601.05144 [astro-ph.SR]
- [57] Choi, J., Dotter, A., Conroy, C., Cantiello, M., Paxton, B., Johnson, B.D.: Mesa Isochrones and Stellar Tracks (MIST). I. Solar-scaled Models. Astrophys. J. 823(2), 102 (2016) https://doi.org/10.3847/0004-637X/823/2/102 arXiv:1604.08592 [astro-ph.SR]