

Learning to Understand Open-World Video Anomalies

Jiaqi Tang^{1,2,3*} Hao Lu^{1,2*} Ruizheng Wu⁴ Xiaogang Xu^{5,6} Ke Ma⁷ Cheng Fang⁷ Bin Guo⁷ Jiangbo Lu^{3,4} Qifeng Chen² Ying-Cong Chen^{1,2,3†} ¹The Hong Kong University of Science and Technology (Guangzhou) ²The Hong Kong University of Science and Technology ³HKUST(GZ) – SmartMore Joint Lab ⁴SmartMore Corporation ⁵The Chinese University of Hong Kong ⁶Zhejiang University ⁷Northwestern Polytechnical University {jtang092, hlu585}@connect.hkust-gz.edu.cn {ruizheng.wu, jiangbo}@smartmore.com xiaogangxu00@gmail.com {2544552413,sura}@mail.nwpu.edu.cn guob@nwpu.edu.cn cqf@ust.hk yingcongchen@hkust-gz.edu.cn

Abstract

Video Anomaly Detection (VAD) systems can autonomously monitor and identify disturbances, reducing the need for manual labor and associated costs. However, current VAD systems are often limited by their superficial semantic understanding of scenes and minimal user interaction. Additionally, the prevalent data scarcity in existing datasets restricts their applicability in open-world scenarios. In this paper, we introduce **HAWK**, a novel framework that leverages interactive large Visual Language Models (VLM) to interpret video anomalies precisely. Recognizing the difference in motion information between abnormal and normal videos, HAWK explicitly integrates motion modality to enhance anomaly identification. To reinforce motion attention, we construct an auxiliary consistency loss within the motion and video space, guiding the video branch to focus on the motion modality. Moreover, to improve the interpretation of motion-to-language, we establish a clear supervisory relationship between motion and its linguistic representation. Furthermore, we have annotated over 8,000 anomaly videos with language descriptions, enabling effective training across diverse open-world scenarios, and also created 8,000 question-answering pairs for users' open-world questions. The final results demonstrate that HAWK achieves SOTA performance, surpassing existing baselines in both video description generation and question-answering. Our codes/dataset/demo will be released at https://github.com/jqtangust/hawk.

1 Introduction

"Have eyes like a HAWK!" – Longman Dictionary

In recent years, the deployment of Video Anomaly Detection (VAD) systems has seen a significant uptick across a diverse array of domains, including but not limited to, autonomous driving [42, 22], surveillance [5, 20], and crime scene analysis [30]. The inherent capability of these systems to autonomously monitor and identify disturbances within a scene has markedly diminished the reliance on manual labor, thereby streamlining operational efficiency and reducing associated costs.

^{*}Equal contribution.

[†]Corresponding author.

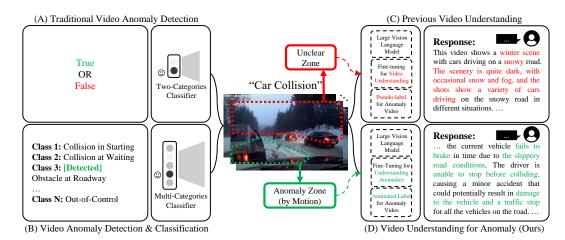


Figure 1: Different framework in video anomaly detection. (A) shows traditional video anomaly detection methods, which use binary classifiers to detect anomalies. (B), following (A), introduces a multi-class classifier for integrating semantic information, allowing users to obtain different types of anomaly information. Neither (A) nor (B) can interact with users. (C) is a previous video understanding framework that can interactively provide richer semantic information for users, but cannot specifically locate video anomalies. Our framework (D) enhances the anomaly understanding capability and provides annotated labels with rich semantic information.

Despite the extensive focus on anomaly detection in most existing VAD systems [20, 41, 30, 28, 7, 10, 16, 31, 37, 45, 49] (as shown in Fig. 1 (A)), there is often a lack of deeper semantic understanding of the scenes and insufficient interaction with users. While Pu et al. [28] and Wu et al. [39] incorporated semantic information for video anomaly detection, their frameworks are limited as multiple-class classifiers (as displayed in Fig. 1 (B)). Consequently, the functionality of these systems is confined to the detection of anomalous frames, necessitating further manual analysis by users to analyze the detected anomalies comprehensively. Although Lv et al. [24] has pioneered the development of a large language model for the video anomaly explanation, their approach primarily relies on *pseudo labels* for training. The lack of robust training data severely constrains its practical applicability. Besides, such a method focuses more on acquiring long-range context information rather than anomaly-related features on anomaly understanding (as exhibited in Fig. 1 (C)).

To solve the above challenges, we propose an interactive large visual-language model [18, 15, 26], **HAWK**, for precisely understanding video anomalies (as illustrated in Fig. 1 (D)). Considering that the motion in normal and abnormal videos is significantly different [41, 49], we explicitly integrate motion modality by a dual-branch framework in **HAWK** to enhance the understanding of anomalies (Section 4.1). Besides, to reinforce motion attention, we construct an auxiliary consistency loss based on the mutual information between the original video (appearance feature) and its motion in tight space (Section 4.2), to implicitly guide the video branch to focus on motion-related features. However, the interpretation of motion to the corresponding language remains unclear. Therefore, we extract the motion-related language (verbs and their entities) from the original description to directly supervise the visual and linguistic representations of motion, for accurately enhancing the interpretation of video anomaly in **HAWK** (Section 4.3).

Furthermore, we also collect seven video anomaly datasets from various scenarios and generate language descriptions for each video. Besides, to address the open-ended questions raised by users, we utilize language descriptions of the videos to generate potential question-answer pairs for training. Since these datasets cover a range of scenarios (Section 3), including crime (UCF-Crime [30]), campus environments (ShanghaiTech [19] and CUHK Avenue [20]), pedestrian walkways (UCSD Ped1 [5] and Ped2 [34]), traffic situations (DoTA [42]), and human behavior (UBnormal [2]), and finally, the model tends to generalize to open-world scenarios.

To train our framework, we initially pre-train it on WebVid [3] to equip it with the capability to understand general videos. Then, we fine-tuned it on our proposed video anomaly dataset to enhance its understanding of video anomalies across multiple scenarios. Compared to other baselines, our

model achieves SOTA performance in both Text-Level and GPT-Guided Metrics. Our contributions are summarized as follows:

- We propose a novel video-language framework, **HAWK**, aiming at understanding video anomalies, which incorporates motion modality to enhance its capability.
- We generate rich language descriptions for seven different video anomaly datasets. Meanwhile, considering the diversity of open-world problems, we also generate question-answer pairs to tackle potential user inquiries.
- Compared to other large video models, our framework demonstrates SOTA performance for video anomaly understanding and question-answering across multiple scenarios, which will help open-world anomaly understanding in the future.

2 Related Work

Video Anomaly Detection Video Anomaly Detection (VAD) usually focuses on identifying unexpected events from the video and it has been widely applied in various fields, including autonomous driving [42], public surveillance [5, 20], and crime scene analysis [30] etc. Previous VAD methods [24, 30, 20, 41, 7, 10, 16, 31, 37, 45, 49] are designed in numerous pathways. Lu et al. [20] designed to learn video features only from normal videos, and hand-craft features or deep-learning-based features are leveraged. Sultani et al. [30] proposed multiple instance learning (MIL), which is the main paradigm for many weakly-supervised learning methods. Recently, Lv et al. [24] first proposed video-based large language models in the framework of VAD.

However, these methods lack sufficient semantic comprehension of scenes and offer inadequate user interaction. Several approaches [28, 39] have introduced multi-class classifiers to integrate semantic information with various types of anomaly information. Nevertheless, their output is still limited. In contrast, our framework not only integrates more comprehensive semantic information as a general video understanding system but also provides advanced interaction capabilities for users.

Large Model in Video Understanding Recent studies have demonstrated the reliable capabilities of large models in video understanding. Beyond powerful vision-language models [13, 48, 18, 21], recent research has increasingly explored more modalities [24, 15, 25, 43, 23]. Bain et al.[3] introduced a large-scale dataset with general video content descriptions. Several LLM-based works[15, 25, 43, 23] aim to comprehend visual content. Additionally, Video-LLaMa [46] extends comprehension to both auditory and visual information, while Su et al.[29] utilize multi-modal encoders to understand across six modalities. Recently, Lv et al.[24] proposed video-based large language models for VAD tasks in a weakly supervised framework. In this paper, we introduce the *motion modality* in our proposed vision-language model, which enhances the model's ability to locate anomalies by prioritizing relevant video content.

3 Data Engineering

Previous datasets are inadequate for addressing our problem. Most existing VAD datasets, such as UBnormal [2] and DoTA [42], only contain **simple video category labels** and lack detailed language descriptions. This results in video understanding models lacking accurate and comprehensive supervision, creating a significant obstacle to identifying anomalies in videos. Recently, Lv et al.[24] attempted to create **pseudo language descriptions** for anomaly videos. However, these descriptions are naive combinations of labels and fixed text, relying on a rigid format that offers only limited information. Other datasets, like WebVid[3], include only **general descriptions** of video content, which may not direct the model's focus on anomalies.

Our Principle To tackle the above problems, we annotate detailed language descriptions specifically for anomaly scenes in seven different existing <VIDEO> datasets. These seven datasets include a variety of anomalous scenarios such as crime (UCF-Cirme [30]), campus (ShanghaiTech [19] and CUHK Avenue [20]), pedestrian walkways (UCSD Ped1 [5] and Ped2 [34]), traffic (DoTA [42]), and human behavior (UBnormal [2]). With the support of these visual scenarios, we can perform comprehensive fine-tuning for various abnormal scenarios, being closer to open-world scenarios.

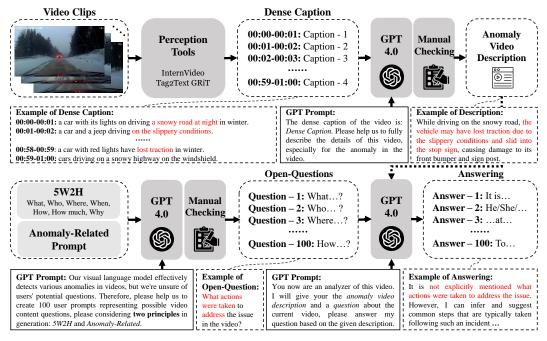


Figure 2: Generation pipeline of our dataset. In the first line, we first **segment videos into clips** and **generate dense captions** for each segment, including a comprehensive description of the video content. Then, we use GPT-4 to guide the **generation of corresponding anomalous video descriptions** based on these descriptions, which are then **manually checked to reduce mistakes**. In the second line, to generate user-centered QA pairs, we first use GPT-4 to **generate open-ended questions** based on the proposed two principles. Then, the questions and video descriptions are jointly input into GPT-4 to **provide possible answers**.

Moreover, to better account for real-world user situations, we believe that language descriptions should not only include **descriptions of the video anomalies** themselves, but also address **open questions asked by users**. Therefore, we construct open-ended question-answer pairs for each scenario to further enhance model's practical ability to answer users' varying questions. The procedure for answering users' questions is shown in Fig. 2. The data format of can be described by the Eq. (1),

$$\langle VIDEO \rangle$$
: {**DIS**: $\langle DESCRIPTION \rangle$ | **QA**: $\langle QUESTION \rangle \rightarrow \langle ANSWERING \rangle$ }. (1)

Anomaly Video Description Generation To construct natural language descriptions <DESCRIPTION> for anomalous video datasets, we refer to previous research such as LLaVa [18] and VideoChat [15], and employ GPT-4 [1] as an assistant. We first split the video into dense clips to ensure key information is captured. Following VideoChat [15], we use perception tools (InternVideo [35], Tag2Text [11], or GRiT [36]) to automatically generate captions for each key clip, obtaining a dense representation of the videos (except for the UCF-Crime dataset, which already has a dense representation built in [44]). Next, we use GPT-4 [1] to generate anomaly-related descriptions based on the captions for each video. Unlike other general video understanding datasets [18, 15], we provide prompts for GPT-4 to generate specific descriptions closely related to video anomalies. Finally, due to varying quality of dense captions, some videos may have incorrect annotations. Thus, we manually recheck the final generated video anomaly descriptions to ensure label accuracy.

Human-Centric Question-Answering Pairs Generation So far, we have obtained nearly accurate descriptions of anomaly videos. However, our framework may still face challenges with more openended questions from users. Therefore, anomaly-related question-answering is a significant practical requirement. Given the diversity of open-world scenes, users may ask questions involving various pronouns. Thus, we mainly consider these two principles: (1) Anomaly-related, our questions should be strongly related to the anomaly in the video. (2) 5W2H, we introduce seven different question pronouns (What, Who, Where, When, How, How much, and Why) to simulate various question formats that users may employ. This enables us to address a wide range of open questions related to video anomalies. We input these two principles into GPT-4 [1] to generate open questions for anomaly videos. We then manually review and select the 100 most suitable questions, which are randomly assigned to each video. Finally, GPT-4 [1] will generate <ANSWERS> to these <QUESTIONS>.

Our data is more practical compared to previous ones: it not only understands multiple anomalies in videos but also supports question-answering in open scenarios (More details in Appendix D).

4 Methodology

To construct a practical framework for understanding video anomalies, our goal is to accurately interpret these anomalies into natural language. However, most previous studies [15, 46, 26, 17, 24] focus on enhancing general video understanding capabilities while neglecting video anomalies. This oversight results in equal attention being given to all parts of the video, such as the background and human appearances, often at the expense of key anomaly features, as shown in Fig. 1 (C). Consequently, these approaches are not effective in accurately focusing on anomaly-related features.

Overview of Solution The core of our solution is guiding visual instruction to focus on anomalies. Previous studies in video anomaly detection [41, 49] have demonstrated that *motion-related feature* help identify multiple anomalies. Therefore, in Section 4.1, we first explicitly integrate a motion modality into our proposed framework to target anomaly-related features. Subsequently, in Section 4.2, we maintain mutual information consistency between the appearance and motion modalities within a tight feature space, implicitly guiding the appearance branch to reinforce motion attention. Finally, in Section 4.3, to improve the interpretation of motion-to-language, we extract motion-related language.

4.1 Explicit Motion Modality Integration

To enhance the capability of interpreting anomalies, we build a framework, **HAWK**, to explicitly integrate motion modality. **HAWK** has a dual-branch architecture, with f_v as the original video understanding network and f_m for motion understanding. Inspired by Video-LLaMA [46], f_v and f_m share the same architecture but separate parameters in Fig. 3. Eq. (2) denotes our framework as,

$$\mathbf{Y} = \text{LLAMA}\left(\left[P_v(f_v(\mathbf{X}_v)), P_m(f_m(\mathbf{X}_m))\right] \oplus f_t(\mathbf{T})\right),\tag{2}$$

where $\mathbf{X}_{\mathbf{v}} \in \mathbb{R}^{T \times C \times H \times W}$ represents the <VIDEO> input for extracting appearance feature, and T denotes the temporal dimension. $\mathbf{X}_{\mathbf{m}} = M(\mathbf{X}_{\mathbf{v}})$, with $M(\cdot)$ being the motion extractor.

 $f_v(\cdot)$ and $f_m(\cdot)$ are the frozen pre-trained video encoders from BLIP-2 [14], which consist of one EVA-CLIP [8] and one pre-trained Video Q-Former to output embeddings. Then, the output embeddings from $f_v(\cdot)$ and $f_m(\cdot)$ are passed through learnable projection networks for video and motion, $P_v(\cdot)$ and $P_m(\cdot)$, respectively. These networks aim to project visual (video and motion) embedding into the language feature space for interpreting. $f_t(\cdot)$ is the frozen text token to embedding projection, that makes textual information can be inputted into LLaMA-2 [32]. \oplus is for combining our input prompt, we define our prompt as: "Here is the input video embedding: <VIDEO_EMBEDDING> and motion embedding <MOTION_EMBEDDING> in different frames, please help me to <DE-SCRIBE_VIDEO> | <QUESTION>.". <DESCRIBE_VIDEO> and <QUESTION> are the question classes for video description generation and video question answering respectively (Details see Appendix D). By combining the visual token embedding with the textual embedding, $f_t(T)$, LLaMA-2 [32], is employed to generate the final language response, Y. This framework explicitly integrates the motion modality during visual instruction tuning, significantly targeting anomaly-related features.

4.2 Implicitly Motion Attention Reinforcement

Although we integrate the motion modality to facilitate fine-tuning of **HAWK**, motion and video branches operate independently. Therefore, we cannot expect the original video branch to extract appearance features that focus on the region where the anomaly occurred (i.e., motion). To help **HAWK** focus more on these regions, we observed the containment relationship in mutual information between motion and the original video. We use this relationship to construct an auxiliary consistency loss function, implicitly reinforcing the motion attention (Fig. 4 (2)).

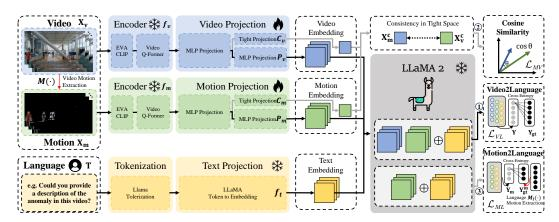


Figure 3: Overview of **HAWK**. During training (**Black** and **Gray** path), we aim to optimize for videolanguage matching loss, along with Video-Motion Consistency and Motion-Language Matching. During inference (only **Gray** path), we generate language descriptions using video, motion, and text.

Extract Motion Specifically, to obtain motion, we employ a motion describer $M(\cdot)$, which generates motion between two successive frames as shown in Eq. (3),

$$\mathbf{X}_{\mathbf{Motion}}^{(t)} = M^{(t)}(\mathbf{X}_{\mathbf{v}}^{(t)}, \mathbf{X}_{\mathbf{v}}^{(t-1)}), \tag{3}$$

where $M^{(t)}(\cdot)$ is the motion describer at the time step t, we currently use Gunnar Farneback's algorithm [9], and $\mathbf{X}_{\mathbf{v}}^{(t)}, \mathbf{X}_{\mathbf{v}}^{(t-1)} \in \mathbb{R}^{1 \times C \times H \times W}$ denote the video frames at time steps t and t - 1.

 $\mathbf{X}_{\mathbf{Motion}}^{(t)} \in \mathbb{R}^{2 \times H \times W}$ includes two channels motion vector in \mathbf{X} (horizontal) and \mathbf{Y} (vertical) directions. We use the optical flow magnitude from these channels as a Mask, normalized to [0, 1] and multiplied with the original video appearance, to hide other non-motion regions, as Eq. (4),

$$\mathbf{X}_{\mathbf{m}}^{(t)} = \underbrace{\operatorname{Norm}(\sqrt{(\mathbf{X}_{\operatorname{Motion}}^{(t)}(\mathbf{X}))^{2} + (\mathbf{X}_{\operatorname{Motion}}^{(t)}(\mathbf{Y}))^{2})}_{\operatorname{Mask}} \times \mathbf{X}_{\mathbf{v}}^{(t)}, \tag{4}$$

where \times is the operator of pixel-wise multiplication. $\mathbf{X}_{\mathbf{v}}^{(\mathbf{t})}, \mathbf{X}_{\mathbf{m}}^{(\mathbf{t})} \in \mathbb{R}^{1 \times C \times H \times W}$ donate the original video and our input motion information at time step \mathbf{t} , respectively. We usually extract T frames as motion input $\mathbf{X}_{\mathbf{m}} \in \mathbb{R}^{T \times C \times H \times W}$, same as $\mathbf{X}_{\mathbf{v}}$.

Build \mathcal{L}_{MV} Loss Then, we consider that $\mathbf{X}_{\mathbf{m}}$ only contains key information for anomaly and it is contained in $\mathbf{X}_{\mathbf{v}}$, and feature space from $\mathbf{X}_{\mathbf{v}}$ is more sparse. Therefore, we compact features from $\mathbf{X}_{\mathbf{m}}$ and $\mathbf{X}_{\mathbf{v}}$ into a tight space. At this space, we aim to maintain the mutual information between $\mathbf{X}_{\mathbf{m}}$ and $\mathbf{X}_{\mathbf{v}}$ consistency, and in this way, the appearance feature can be focused on the motion region. Therefore, we construct an auxiliary loss to promote $\mathbf{X}_{\mathbf{v}}$'s motion attention, as in Eq. (5),

$$\mathcal{L}_{MV} = 1 - \text{Cos}_{SIM}(\mathbf{X}_{\mathbf{m}}^{\mathbf{c}}, \mathbf{X}_{\mathbf{v}}^{\mathbf{c}}) = 1 - \frac{\mathbf{X}_{\mathbf{m}}^{\mathbf{c}} \cdot \mathbf{X}_{\mathbf{v}}^{\mathbf{c}}}{\|\mathbf{X}_{\mathbf{m}}^{\mathbf{c}}\|\|\mathbf{X}_{\mathbf{v}}^{\mathbf{c}}\|}, \quad (5)$$

where $\mathbf{X}_{\mathbf{v}}^{\mathbf{c}} = C_v(f_v(\mathbf{X}_{\mathbf{v}}))$ and $\mathbf{X}_{\mathbf{m}}^{\mathbf{c}} = C_m(f_m(\mathbf{X}_{\mathbf{m}}))$ denote the tightly compressed representations of $\mathbf{X}_{\mathbf{v}}$ and $\mathbf{X}_{\mathbf{m}}$, respectively, by the compression functions C_v and C_m . C_v and C_m share some initial shallow layer parameters with P_v and P_m (as Fig. 3). Then, following a subsequent tight projection to compresses both $\mathbf{X}_{\mathbf{v}}$ and $\mathbf{X}_{\mathbf{m}}$ into a more compacted space.

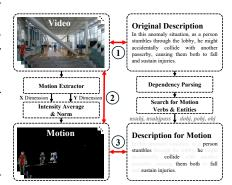


Figure 4: Visualization of HAWK's loss. (1) is the original video-to-language loss. (2) is the cosine similarity loss for motion modality adaptation. (3) is the motion-to-language loss.

Finally, with this auxiliary loss, we can reinforce the mo-

tion attention in the appearance feature, and **HAWK**'s feature space will focus on more abnormal related features, which will promote the understanding of anomalies in the whole framework.

4.3 Interpreting Motion-to-Language

Although **HAWK** has already accommodated the motion modality in visual input, the corresponding motion from language is still unclear. This limitation hinders **HAWK**'s interpretation in motion modality. Hence, to augment this relationship, we aim to reinforce the correspondence between motion and their linguistic representation.

Extract Motion-related Language Previous studies [4, 33, 40, 12] have proved that the representation of motion in the language is predominantly from **verbs** and their corresponding **entities**. Therefore, to extract linguistic representation, the first step is to do dependency parsing for the original sentences, as Eq. (6),

$$\mathbf{G}_{\mathbf{gt}} = D(\mathbf{Y}_{\mathbf{gt}}),\tag{6}$$

where $D(\cdot)$ is the dependency parsing and \mathbf{Y}_{gt} is the ground truth. \mathbf{G}_{gt} represents the graph of the dependency structure, which symbolizes the syntactic relationships among the words in a sentence.

Based on this graph, we can extract predicates (verbs) V, and also entities closely related to these predicates, such as subjects S, objects O, indirect subjects S_i , and indirect objects O_i . These elements are then combined to form short phrases representing motion, as in Eq. (7),

$$\mathbf{Y}_{gt}^{m} = \{\mathbf{V}, \mathbf{S}, \mathbf{O}, \mathbf{S}_{i}, \mathbf{O}_{i}\} = M_{l}(\mathbf{G}_{gt}), \tag{7}$$

where $M_l(\cdot)$ is the language motion extraction operator, and $\mathbf{Y}_{gt}^{\mathbf{m}}$ is the motion-related language.

Build \mathcal{L}_{ML} **Loss** After obtaining motion-related language, we can establish strong supervision between motion in both vision and linguistic representation (as Fig. 4 (3)), significantly enhancing the ability to interpret motion to language in **HAWK**. Consequently, we design a motion-language matching as an auxiliary loss, as Eq. (8),

$$\mathcal{L}_{ML}^{m}(\mathbf{Y}_{\mathbf{m}}, \mathbf{Y}_{\mathbf{gt}}^{\mathbf{m}}) = -\sum_{i=1}^{N} \mathbf{Y}_{\mathbf{gt}}^{\mathbf{m}\,i} \log(\mathbf{Y}_{\mathbf{m}}^{\,\,i})$$
s.t. $\mathbf{Y}_{\mathbf{m}} = \text{LLAMA}\left(P_{m}(f_{m}(\mathbf{X}_{\mathbf{m}})), f_{t}(\mathbf{T})\right),$
(8)

where $\mathcal{L}_{ML}(\cdot)$ is the cross-entropy loss, which contains N words.

Optimization Goal Finally, our total loss \mathcal{L} shows as, $\mathcal{L} = \mathbf{t_0} \times \mathcal{L}_{VL} + \mathbf{t_1} \times \mathcal{L}_{MV} + \mathbf{t_2} \times \mathcal{L}_{ML}$, where \mathcal{L}_{VL} is original video to language loss (as Fig. 4 (1)), and $\mathbf{t_0}$, $\mathbf{t_1}$ and $\mathbf{t_2}$ is the hyper-parameter.

5 Experiments

This section introduces training, testing, baselines, evaluations, and ablation experiments of HAWK.

Training & Testing To enhance our framework's anomaly understanding capabilities, we've structured our training and testing process into three stages, as Fig. 5. **Stage 1** involves pre-training on the WebVid dataset [3] to acquire a general understanding of video content. In **Stage 2**, we finetune the model's focus towards video anomaly understanding by employing a specially curated dataset described in Section 1, consisting of over 8,000 videos. We use 90% of these videos for training and allocate the remaining 10% for testing purposes. We jointly train on two tasks: video <DESCRIPTION> generation and video <QUESTION> \rightarrow <ANSWERING>. In **Stage 3**,

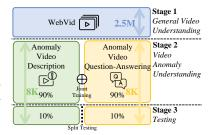


Figure 5: Training & Testing.

we evaluate these two tasks independently in the testing set to ensure our model's effectiveness.

Baselines To evaluate the anomaly understanding performance of our proposed framework, we conduct comparisons with SOTA video understanding baselines. We select five baselines: Video-ChatGPT [26], VideoChat [15], Video-LLaMA [46], LLaMA-Adapter [47], and Video-LLaVA [17]. The purpose of our comparison is to determine whether these baselines can fully understand and interpret video anomalies.

	Text-Level (\uparrow) [27]			GPT-Guided (↑) [18]			
Method	BLEU-1	BLEU-2	BLEU-3	BLEU-4	Reasonability	Detail	Consistency
Video-ChatGPT [26]	0.107	0.046	0.017	0.008	0.084	0.108	0.055
VideoChat [15]	0.053	0.023	0.008	0.003	0.107	0.205	0.054
Video-LLaMA [46]	0.062	0.025	0.009	0.004	0.120	0.217	0.066
LLaMA-Adapter [47]	0.132	0.052	0.018	0.008	0.060	0.091	0.038
Video-LLaVA [17]	0.071	0.030	0.012	0.005	0.077	0.115	0.038
Ours	0.270	0.139	0.074	0.043	0.283	0.320	0.218
		(B) Anoma	ly Video Que	estion-Answe	ring		
		Text-Leve	el (†) [27]		GPT-Guided (\uparrow) [18]		
Method	BLEU-1	BLEU-2	BLEU-3	BLEU-4	Reasonability	Detail	Consistency
Video-ChatGPT [26]	0.177	0.096	0.058	0.038	0.508	0.430	0.421
VideoChat [15]	0.261	0.133	0.074	0.043	0.699	0.631	0.598
Video-LLaMA [46]	0.156	0.081	0.045	0.027	0.586	0.485	0.497
LLaMA-Adapter [47]	0.199	0.109	0.067	0.043	0.646	0.559	0.549
Video-LLaVA [17]	0.094	0.054	0.034	0.023	0.393	0.274	0.316
Ours	0.319	0.179	0.112	0.073	0.840	0.794	0.753

Table 1: Quantitative performance of (A) anomaly video description generation and (B) video question-answering. Red indicates the best performance, while blue denotes the second best. (A) Anomaly Video Description Generation

Evaluation Metrics To accurately evaluate our model's performance in understanding video anomalies, we firstly adopt four **Text-Level** metrics, from BLEU (Bilingual Evaluation Understudy) [27]-1 to BLEU-4 to measure word overlap between the model-generated text and the ground truth. This approach enables us to objectively assess the similarity and also take into account various levels of granularity at the text-level, thus providing a clear indicator of how well the model understands and describes anomalies.

Besides, we expand our evaluation framework by incorporating insights from recent research in LLaVa [18] or Video-ChatGPT [26], utilizing **GPT-Guided** [1] methods to assess the quality of the generated text. GPT [1] serves as a critical evaluator, generating scores for three key aspects of the language produced, with each aspect scored on a scale from 0 to 1. These three aspects are as,

- **Reasonability:** evaluates the logical reasoning and coherence of the generated language.
- Detail: assesses the level of detail and specificity of the generated language.
- Consistency: evaluates the coherence and consistency of the generated language.

By leveraging GPT [1] as an evaluative tool, we aim to provide a nuanced understanding of the text's quality, focusing on aspects that traditional metrics may overlook.

Quantitative Evaluation Table 1 (A) and (B) demonstrate the effectiveness of our model to describe abnormal phenomena. Our proposed model significantly outperforms the previous baselines, achieving SOTA performance in every metric for both Text-level and GPT-guided metrics, thus it can generate text that more closely aligns with actual scenarios.

Qualitative Evaluation Table 2 (A) and (B) demonstrate that our proposed framework achieves optimal qualitative performance in video description generation and question-answering, respectively. Compared with other baselines, **HAWK** can accurately understand and focus on video anomalies. For example, in Table 2 (A) - Video-LLaMa [46], it pays more attention to the clothing information from the people (*wearing blue and red jacket*), while ignoring the motion-related anomaly (*slipping*). In Table 2 (B) - Video-ChatGPT, it may produce hallucinations (*two people… who were hit by the car*), which differ from the original video anomaly (*car suddenly braking*). In contrast, **HAWK** generates descriptions that are close to the real semantics (*driver losing control*).

Ablation Study We conducted ablation experiments on three key structures proposed in this paper and analyzed their impact on the overall performance in Table 3 (A) and (B).

Table 2: Qualitative performance on (A) anomaly video description generation, and (B) questionanswering. Red texts indicate key semantic inconsistencies, whereas Green texts signify that the generated results are closely aligned with the Ground Truth. [YELLOW] indicates the text problem.

(A) Anomaly Video Desc	ription Generation		
00:02	00:06 00:14 Prompt Please help me to fully describe the details of this video, especially for the anomaly in the video.		
Video-ChatGPT [26]:	[NOT FOCUS ON ANOMALY] The most interesting part of the video is a person walking on the snow-covered sidewalk, which is not a common sight on a snowy street.		
VideoChat [15]:	The video captures a pedestrian crossing in a snowy town at night. The crossing features a white and red crossing sign, and there are some street lights on the road. [NOT FOCUS ON ANOMALY] A few people are walking on the sidewalk, while others are crossing the street.		
Video-LLaMA [46]:	First, the video shows a city street with cars parked on both sides. There are also people walking on the sidewalk. Next, the view changes to [FOCUS ON PEOPLE'S CLOTHING] a man and a woman standing on a crosswalk, wearing blue and red jackets respectively.		
LLaMA-Adapter [47]:	There is an anomaly in the video: a person appears to be walking on the street, but they are not visible in the blurred image. This person seems to be walking in the midst of the snowstorm, [HALLUCINATION] which is unusual as most people would be staying indoors during such weather conditions.		
Video-LLaVA [17]:	The video shows a man walking across a street while a woman is lying on the ground. [UNCLEAR] The woman lying on the ground is not moving, and it is unclear what happened to her.		
Ours:	In this video, the man and woman crossing the street at a crosswalk might be impacted by the anomaly The woman could slip on the snowy sidewalk and be injured, which would be the anomaly in the video as they should be mindful of their surroundings.		
Ground Truth:	In this anomaly situation, one of the people walking across the snowy crosswalk suddenly falls down probably due to a medical emergency, possibly suffering an injury. This could also lead to a chain reaction, with other pedestrians trying to avoid the fallen person and potentially slipping themselves.		

00:01	00:02 00:04
Video-ChatGPT [26]:	The other people affected by the anomaly in the video are the [HALLUCINATION] two people in the car who were hit by the car. They are seen lying on the ground, and the car is seen driving away.
VideoChat [15]:	There are WRONG DESCRIPTION no other people or vehicles shown in the video. The only thing that is shown in the video is the black car and the street and trees on either side of it.
Video-LLaMA [46]:	Since the video is not providing any additional context, it is not possible to determine if there are other people affected by the anomaly. It could be [NO IDENTIFYING] a minor problem that only affects the car, or it could be something more significant that affects other drivers or pedestrians on the road.
LLaMA-Adapter [47]:	[WRONG] The other people affected by the anomaly are the driver of the car and the motorcyclist.
Video-LLaVA [17]:	[HALLUCINATION] The driver of the car is seen driving with the hood open.
Ours:	The vehicle in the video is moving erratically likely due to the driver losing control. The speed and steering of the vehicle may have been affected by the uneven road conditions, causing the car to swerve unpredictably and almost hitting the white car. The abrupt maneuvers might be indicative of the driver's attempts to regain control or avoid collisions with other vehicles or obstacles on the road.
Ground Truth:	Based on the description you've provided, it seems the erratic movement of the vehicle in the video may be a consequence of the white car suddenly braking on an empty highway. This abrupt action could have led to the driver of the vehicle behind reacting in a panicked or abrupt manner to avoid a collision resulting in erratic movements such as swerving or harsh braking.

• Effectiveness of Motion Information: We ablate all the motion components, including f_m , P_m and the motion input \mathbf{X}_m for proving the effectiveness of introducing motion modality. When explicit motion information is lacking, the model's ability to describe the motions-related anomaly diminishes, leading to inaccurate descriptions or even hallucinations (Table 4 w/o Motion Information), then impedes the overall performance (Table 3).

	Text-Level (\uparrow) [27]			GPT-Guieded (↑) [18]			
	BLEU-1	BLEU-2	BLEU-3	BLEU-4	Reasonability	Detail	Consistency
w/o Motion Information	0.249	0.121	0.062	0.034	0.253	0.306	0.189
w/o Video-Motion Consistency	0.249	0.123	0.064	0.036	0.261	0.295	0.194
w/o Motion-Language Matching Loss	0.270	0.135	0.073	0.041	0.276	0.320	0.212
Ours	0.270	0.139	0.074	0.043	0.283	0.320	0.218
	(B) A1	nomaly Video	Question-A	nswering			
		Text-Leve	l (†) [27]		GPT-G	uieded (†) [<mark>18</mark>]
	BLEU-1	BLEU-2	BLEU-3	BLEU-4	Reasonability	Detail	Consistency
w/o Motion Information	0.309	0.171	0.105	0.065	0.837	0.790	0.743
w/o Motion Information w/o Video-Motion Consistency	0.309 0.313	0.171 0.172	0.105 0.105	0.065 0.066	0.837 0.833	<mark>0.790</mark> 0.784	0.743 0.742

Table 3: Ablation study of (A) anomaly video description generation and (B) video questionanswering. Red indicates the best performance, while blue denotes the second best. (A) Anomaly Video Description Generation

Table 4: Qualitative evaluation of ablation study. **Red**/Green texts indicate language semantic inconsistency/consistency with the Ground Truth respectively. **[YELLOW]** indicates the text problem.

w/o Motion Information:	While driving down the [UNRELATED INFORMATION] snowy street, the vehicle suddenly skids on a patch of ice, causing it to veer into another car that was [HALLUCINATION] parked beside a tree on the side of the road.
w/o Video-Motion Consistency:	In this video, the car fails to stop in time due to the [WRONG CONDITION] slippery road caused by the snowy conditions. As a result, it skids and sideswipes the white car parked on the side of the road, causing minor damage to both vehicles.
w/o Motion-Language Matching:	As the white truck drives down the street, it suddenly skids on the wet road surface, losing control, and sideswiping the parked white car. The impact results in visible damage to both vehicles, [UNCLEAR CONDITION] with smoke emitting from the truck's side and the car's mirrors shattering.
Ours:	While driving down a narrow street with cars parked on both sides, the current vehicle's front right side scrapes against a parked car, causing minor damage to both vehicles.
Ground Truth:	While driving down the street, the silver car suddenly swerves to avoid a parked car, but clips its rear bumper, causing minor damage to both vehicles.

- Effectiveness of Video-Motion Consistency: The absence of video-motion consistency constraints reduces the generative model's ability to adapt to the motion modality, causing difficulties in accurately understanding motion scenes (Table 4 w/o Video-Motion Consistency), then impedes the overall performance (Table 3).
- Effectiveness of Motion-Language Matching: Without motion-language matching loss, the correlation between motion and language becomes unclear. This ambiguity leads to the generation of language that includes unspecified motion information (Table 4 w/o Motion-Language Matching), subsequently degrading the overall performance (Table 3).

6 Conclusion

In conclusion, we have developed a novel video-language framework for understanding video anomalies across various scenarios. By incorporating motion features and constructing rich linguistic descriptions, our model demonstrates SOTA performance in the open world. It has the potential to benefit practical applications in diverse domains and paves the way for improving the model's interactivity with users, enabling more efficient and effective communication in addressing user-specific inquiries related to video anomalies.

References

 Achiam, J., Adler, S., Agarwal, S., Ahmad, L., Akkaya, I., Aleman, F.L., Almeida, D., Altenschmidt, J., Altman, S., Anadkat, S., et al.: Gpt-4 technical report. arXiv preprint arXiv:2303.08774 (2023) 4, 5, 8

- [2] Acsintoae, A., Florescu, A., Georgescu, M.I., Mare, T., Sumedrea, P., Ionescu, R.T., Khan, F.S., Shah, M.: Ubnormal: New benchmark for supervised open-set video anomaly detection. In: Proceedings of the IEEE/CVF Conference on Computer Vision and Pattern Recognition. pp. 20143–20153 (2022) 2, 3, 15, 24
- [3] Bain, M., Nagrani, A., Varol, G., Zisserman, A.: Frozen in time: A joint video and image encoder for end-to-end retrieval. In: IEEE International Conference on Computer Vision (2021) 2, 3, 7, 14
- [4] Cadiot, P., Lebas, F., Visetti, Y.M.: The semantics of the motion verbs. Space in Languages: Linguistic Systems and Cognitive Categories 66, 175 (2006) 7
- [5] Chan, A.B., Vasconcelos, N.: Modeling, clustering, and segmenting video with mixtures of dynamic textures. IEEE transactions on pattern analysis and machine intelligence 30(5), 909–926 (2008) 1, 2, 3, 15, 25
- [6] Du, H., Zhang, S., Xie, B., Nan, G., Zhang, J., Xu, J., Liu, H., Leng, S., Liu, J., Fan, H., Huang, D., Feng, J., Chen, L., Zhang, C., Li, X., Zhang, H., Chen, J., Cui, Q., Tao, X.: Uncovering what, why and how: A comprehensive benchmark for causation understanding of video anomaly. In: IEEE Conference on Computer Vision and Pattern Recognition (CVPR) (2024) 19
- [7] Dubey, S., Boragule, A., Jeon, M.: 3d resnet with ranking loss function for abnormal activity detection in videos. In: 2019 International Conference on Control, Automation and Information Sciences (ICCAIS). pp. 1–6. IEEE (2019) 2, 3
- [8] Fang, Y., Wang, W., Xie, B., Sun, Q.S., Wu, L.Y., Wang, X., Huang, T., Wang, X., Cao, Y.: Eva: Exploring the limits of masked visual representation learning at scale. 2023 IEEE/CVF Conference on Computer Vision and Pattern Recognition (CVPR) pp. 19358–19369 (2022) 5
- [9] Farneback, G.: Fast and accurate motion estimation using orientation tensors and parametric motion models. In: Proceedings 15th International Conference on Pattern Recognition. ICPR-2000. vol. 1, pp. 135–139. IEEE (2000) 6
- [10] He, C., Shao, J., Sun, J.: An anomaly-introduced learning method for abnormal event detection. Multimedia Tools and Applications 77, 29573–29588 (2018) 2, 3
- [11] Huang, X., Zhang, Y., Ma, J., Tian, W., Feng, R., Zhang, Y., Li, Y., Guo, Y., Zhang, L.: Tag2text: Guiding vision-language model via image tagging. arXiv preprint arXiv:2303.05657 (2023) 4
- [12] Langacker, R.W.: Nouns and verbs. Language pp. 53–94 (1987) 7
- [13] Li, J., Li, D., Savarese, S., Hoi, S.: Blip-2: Bootstrapping language-image pre-training with frozen image encoders and large language models. arXiv preprint arXiv:2301.12597 (2023) 3
- [14] Li, J., Li, D., Savarese, S., Hoi, S.C.H.: Blip-2: Bootstrapping language-image pre-training with frozen image encoders and large language models. In: International Conference on Machine Learning (2023) 5
- [15] Li, K., He, Y., Wang, Y., Li, Y., Wang, W., Luo, P., Wang, Y., Wang, L., Qiao, Y.: Videochat: Chat-centric video understanding. arXiv preprint arXiv:2305.06355 (2023) 2, 3, 4, 5, 7, 8, 9, 20, 21, 22, 23, 24, 25
- [16] Li, S., Liu, F., Jiao, L.: Self-training multi-sequence learning with transformer for weakly supervised video anomaly detection. In: Proceedings of the AAAI Conference on Artificial Intelligence. vol. 36, pp. 1395–1403 (2022) 2, 3
- [17] Lin, B., Zhu, B., Ye, Y., Ning, M., Jin, P., Yuan, L.: Video-llava: Learning united visual representation by alignment before projection. arXiv preprint arXiv:2311.10122 (2023) 5, 7, 8, 9, 20, 21, 22, 23, 24, 25
- [18] Liu, H., Li, C., Wu, Q., Lee, Y.J.: Visual instruction tuning. Advances in neural information processing systems 36 (2024) 2, 3, 4, 8, 10

- [19] Liu, W., W. Luo, D.L., Gao, S.: Future frame prediction for anomaly detection a new baseline. In: 2018 IEEE Conference on Computer Vision and Pattern Recognition (CVPR) (2018) 2, 3, 14, 23
- [20] Lu, C., Shi, J., Jia, J.: Abnormal event detection at 150 fps in matlab. In: Proceedings of the IEEE international conference on computer vision. pp. 2720–2727 (2013) 1, 2, 3, 14, 21
- [21] Lu, H., Niu, X., Wang, J., Wang, Y., Hu, Q., Tang, J., Zhang, Y., Yuan, K., Huang, B., Yu, Z., et al.: Gpt as psychologist? preliminary evaluations for gpt-4v on visual affective computing. 2024 IEEE/CVF Conference on Computer Vision and Pattern Recognition (CVPR) workshop (2024) 3
- [22] Lu, H., Tang, J., Xu, X., Cao, X., Zhang, Y., Wang, G., Du, D., Chen, H., Chen, Y.: Scaling multi-camera 3d object detection through weak-to-strong eliciting. arXiv (2024) 1
- [23] Luo, R., Zhao, Z., Yang, M., Dong, J., Qiu, M., Lu, P., Wang, T., Wei, Z.: Valley: Video assistant with large language model enhanced ability. arXiv preprint arXiv:2306.07207 (2023) 3
- [24] Lv, H., Sun, Q.: Video anomaly detection and explanation via large language models. arXiv preprint arXiv:2401.05702 (2024) 2, 3, 5
- [25] Maaz, M., Rasheed, H., Khan, S., Khan, F.S.: Video-chatgpt: Towards detailed video understanding via large vision and language models. arXiv preprint arXiv:2306.05424 (2023) 3
- [26] Muhammad Maaz, Hanoona Rasheed, S.K., Khan, F.: Video-chatgpt: Towards detailed video understanding via large vision and language models. ArXiv 2306.05424 (2023) 2, 5, 7, 8, 9, 20, 21, 22, 23, 24, 25
- [27] Papineni, K., Roukos, S., Ward, T., Zhu, W.J.: Bleu: a method for automatic evaluation of machine translation. In: Proceedings of the 40th annual meeting of the Association for Computational Linguistics. pp. 311–318 (2002) 8, 10
- [28] Pu, Y., Wu, X., Wang, S.: Learning prompt-enhanced context features for weakly-supervised video anomaly detection. arXiv preprint arXiv:2306.14451 (2023) 2, 3
- [29] Su, Y., Lan, T., Li, H., Xu, J., Wang, Y., Cai, D.: Pandagpt: One model to instruction-follow them all. arXiv preprint arXiv:2305.16355 (2023) 3
- [30] Sultani, W., Chen, C., Shah, M.: Real-world anomaly detection in surveillance videos. In: Proceedings of the IEEE conference on computer vision and pattern recognition. pp. 6479–6488 (2018) 1, 2, 3, 14, 22
- [31] Tian, Y., Pang, G., Chen, Y., Singh, R., Verjans, J.W., Carneiro, G.: Weakly-supervised video anomaly detection with robust temporal feature magnitude learning. In: Proceedings of the IEEE/CVF international conference on computer vision. pp. 4975–4986 (2021) 2, 3
- [32] Touvron, H., Martin, L., Stone, K., Albert, P., Almahairi, A., Babaei, Y., Bashlykov, N., Batra, S., Bhargava, P., Bhosale, S., et al.: Llama 2: Open foundation and fine-tuned chat models. arXiv preprint arXiv:2307.09288 (2023) 5
- [33] Vo, N.P.A., Manotas, I., Sheinin, V., Popescu, O.: Identifying motion entities in natural language and a case study for named entity recognition. In: Proceedings of the 28th International Conference on Computational Linguistics. pp. 5250–5258 (2020) 7
- [34] Wang, S., Miao, Z.: Anomaly detection in crowd scene. In: IEEE 10th International Conference on Signal Processing Proceedings. pp. 1220–1223. IEEE (2010) 2, 3, 15
- [35] Wang, Y., Li, K., Li, Y., He, Y., Huang, B., Zhao, Z., Zhang, H., Xu, J., Liu, Y., Wang, Z., et al.: Internvideo: General video foundation models via generative and discriminative learning. arXiv preprint arXiv:2212.03191 (2022) 4
- [36] Wu, J., Wang, J., Yang, Z., Gan, Z., Liu, Z., Yuan, J., Wang, L.: Grit: A generative region-to-text transformer for object understanding. arXiv preprint arXiv:2212.00280 (2022) 4

- [37] Wu, P., Liu, J.: Learning causal temporal relation and feature discrimination for anomaly detection. IEEE Transactions on Image Processing 30, 3513–3527 (2021) 2, 3
- [38] Wu, P., Liu, j., Shi, Y., Sun, Y., Shao, F., Wu, Z., Yang, Z.: Not only look, but also listen: Learning multimodal violence detection under weak supervision. In: European Conference on Computer Vision (ECCV) (2020) 18
- [39] Wu, P., Zhou, X., Pang, G., Sun, Y., Liu, J., Wang, P., Zhang, Y.: Open-vocabulary video anomaly detection. In: IEEE Conference on Computer Vision and Pattern Recognition (CVPR) (2024) 2, 3
- [40] Wunderlich, D.: Cause and the structure of verbs. Linguistic inquiry pp. 27–68 (1997) 7
- [41] Xu, D., Ricci, E., Yan, Y., Song, J., Sebe, N.: Learning deep representations of appearance and motion for anomalous event detection. arXiv preprint arXiv:1510.01553 (2015) 2, 3, 5
- [42] Yao, Y., Wang, X., Xu, M., Pu, Z., Wang, Y., Atkins, E., Crandall, D.J.: Dota: unsupervised detection of traffic anomaly in driving videos. IEEE transactions on pattern analysis and machine intelligence 45(1), 444–459 (2022) 1, 2, 3, 15, 20
- [43] Ye, Q., Xu, H., Xu, G., Ye, J., Yan, M., Zhou, Y., Wang, J., Hu, A., Shi, P., Shi, Y., et al.: mplug-owl: Modularization empowers large language models with multimodality. arXiv preprint arXiv:2304.14178 (2023) 3
- [44] Yuan, T., Zhang, X., Liu, K., Liu, B., Chen, C., Jin, J., Jiao, Z.: Towards surveillance video-andlanguage understanding: New dataset, baselines, and challenges (2023) 4
- [45] Zaheer, M.Z., Mahmood, A., Astrid, M., Lee, S.I.: Claws: Clustering assisted weakly supervised learning with normalcy suppression for anomalous event detection. In: Computer Vision–ECCV 2020: 16th European Conference, Glasgow, UK, August 23–28, 2020, Proceedings, Part XXII 16. pp. 358–376. Springer (2020) 2, 3
- [46] Zhang, H., Li, X., Bing, L.: Video-Ilama: An instruction-tuned audio-visual language model for video understanding. arXiv preprint arXiv:2306.02858 (2023) 3, 5, 7, 8, 9, 20, 21, 22, 23, 24, 25
- [47] Zhang, R., Han, J., Liu, C., Gao, P., Zhou, A., Hu, X., Yan, S., Lu, P., Li, H., Qiao, Y.: Llama-adapter: Efficient fine-tuning of language models with zero-init attention. arXiv preprint arXiv:2303.16199 (2023) 7, 8, 9, 20, 21, 22, 23, 24, 25
- [48] Zhu, D., Chen, J., Shen, X., Li, X., Elhoseiny, M.: MiniGPT-4: Enhancing vision-language understanding with advanced large language models. In: The Twelfth International Conference on Learning Representations (2024) 3
- [49] Zhu, Y., Newsam, S.: Motion-aware feature for improved video anomaly detection. arXiv preprint arXiv:1907.10211 (2019) 2, 3, 5

A Summary of Appendix

This appendix provides supplementary information that was not included in the main paper. Firstly, we address the security statement of our study, ensuring the confidentiality and integrity of the data used. Additionally, we provide detailed explanations of the training and testing resources utilized, including information on the hardware and software configurations. We also present statistics and distribution of the training data, along with the costs associated with human resources involved in the study. Furthermore, we describe the evaluation metrics employed to assess the performance of our method. Moreover, we present additional qualitative results comparisons, showcasing the effectiveness of our approach. Additionally, we provide an open-world demo, demonstrating the real-world applicability of our method. Finally, we discuss the existing limitations of our paper and propose potential avenues for future research.

B Security Statement

To prevent any potential misuse and ensure responsible use, we have strictly limited the application scope of our proposed method, **HAWK**. Unless authorized, **HAWK** is only permitted for use in research domains.

Additionally, access to the proposed dataset is restricted to qualified institutions and organizations, who must provide a clear purpose for its use. We explicitly prohibit the application of the dataset in situations that may cause potential danger or have a significant social impact.

These measures are in place to ensure the ethical and responsible use of our research.

C Details in Training and Testing

Computational Resource During the pre-training phase, we utilized four Nvidia GTX A6000 GPUs* to train on the WebVid dataset [3] for approximately 120 hours. In the fine-tuning phase, we employed two Nvidia GTX A6000 GPUs to fine-tune on our proposed dataset for about 80 hours.

Efficiency During testing, the average model response time for each round of conversation with **HAWK** is approximately 2ms. Additionally, considering the available graphics memory, the model can handle video clips of up to 32 frames. Therefore, it is necessary to extract different frames from longer videos.

Hyper-parameters In the loss function, t_0 is set to 1 for our main task, video-to-language, and t_1 and t_2 are set to 0.1, as two auxiliary tasks for balancing different loss values.

D Details in Dataset

Dataset Introduction and Statistics Our study utilizes seven video anomaly datasets, each encompassing different scenes. The detailed statistics and introduction of these datasets are as follows:

- UCF-Cirme [30]: The UCF-Crime dataset comprises an extensive collection of 128 hours of video. It consists of 1,900 long and untrimmed real-world surveillance videos, featuring 13 distinct classes of realistic anomalies. These anomalies are carefully chosen due to their notable implications for public safety.
- ShanghaiTech [19]: The ShanghaiTech Campus dataset comprises 13 scenes characterized by complex light conditions and varied camera angles. It encompasses 130 instances of abnormal events and encompasses over 270,000 training frames. Notably, this dataset includes annotations for both frame-level and pixel-level ground truth of abnormal events, providing comprehensive insight into anomaly detection and localization tasks.
- CUHK Avenue [20]: The CUHK Avenue Dataset comprises 16 training and 21 testing video clips designed for abnormal event detection. Captured within the CUHK campus avenue,

^{*}https://www.nvidia.com/en-us/design-visualization/rtx-a6000/

these videos encompass a total of 30,652 frames, divided into 15,328 frames for training and 15,324 frames for testing. The training videos capture normal situations, while the testing videos include both normal and abnormal events.

- UCSD Dataset [5, 34]: The UCSD Anomaly Detection Dataset was captured using a stationary camera positioned at an elevation, providing an overhead view of pedestrian walkways. The crowd density within these walkways exhibits variability, spanning from sparsely populated areas to densely crowded environments. It is split into 2 subsets, each corresponding to a different scene. Ped1 [5] includes a total of 34 training video samples and 36 testing video samples, while Ped2 [34] consists of 16 training video samples and 12 testing video samples.
- DoTA [42]: The Detection of Traffic Anomaly (DOTA) Dataset introduces the When-Where-What pipeline with temporal, spatial, and categorical annotations. It contains 4677 videos, all with a resolution of 1280 x 720 pixels. Notably, the original videos were extracted at a frame rate of 10 fps in this dataset.
- UBnormal [2]: The UBnormal dataset is a supervised open-set benchmark designed explicitly for video anomaly detection, comprising diverse virtual scenes. It introduces abnormal events annotated at the pixel level during training, which enables the utilization of fullysupervised learning techniques for abnormal event detection.

In our study, we extend upon these existing datasets by implementing our data engineering pipeline. This pipeline generates comprehensive descriptions of video anomalies and formulates open questions derived from these anomalies.

Data Distribution To demonstrate the applicability of our data in an open-world scenario, we conducted a statistical analysis of the data distribution. Figure 6 illustrates the data distribution of all the datasets we utilized, indicating that our method can effectively support various open-world datasets. Besides, we acknowledge the need to expand our dataset further to enhance the model's applicability in this task.

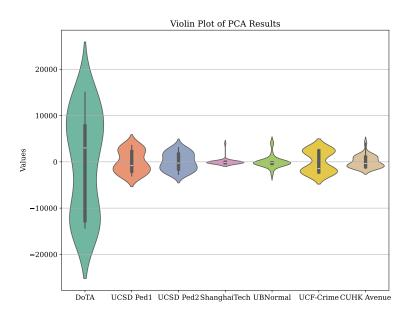


Figure 6: Violin plot of data distribution. We use PCA dimensional reduction to measure the feature distribution of different datasets, where there are significant differences in the feature distribution.

Manual Checking Before conducting the experiments, we performed the manual checking on the textual descriptions generated for the videos. Specifically, we consider the following aspects:

- 1. Error Correction: We removed text descriptions that contained obvious errors about the video content and supplemented the correct object, behavior, and scene information. (For instance, GPT tends to misidentify dogs in videos, describe running pedestrians as skateboards and motorcycles, and mistake scenes containing water as rainy days.)
- 2. Detail Enhancement: We provided more detailed textual descriptions of anomalies in the video (such as pedestrians lingering or jumping in the middle of the road).
- 3. Human Resource Cost: We formed a team of five annotators to conduct Manual Checking on all the videos. Since most of the videos already had automatically generated annotations, each annotator invested approximately 30 hours of work during the labeling process, processing about 1700 videos.

<DESCRIBE VIDEO> and Generated Open-World <QUESTION> We set 20 problems for <DESCRIBE_VIDEO>, and during each iteration in training, we randomly select one of them.

- 1. Can you describe the anomaly in the video?
- 2. How would you detail the anomaly found in the video? з. What anomaly can you identify in the video?
- 4. Could you explain the anomaly observed in the video?
- 5. Can you point out the anomaly in the video?
- 6. What's the anomaly depicted in the video?
- Could you specify the anomaly present in the video? 7.
- How do you perceive the anomaly in the video? 8.
- Can you highlight the anomaly within the video? 9.
- 10. What anomaly is noticeable in the video?
- 11. Could you characterize the anomaly seen in the video?
- 12. Can you detail the specific anomaly encountered in the video?
- 13. How would you describe the particular anomaly in the video? 14.
- What details can you provide about the anomaly in the video? 15. Could you elucidate on the anomaly detected in the video?
- 16. Can you illustrate the nature of the anomaly in the video?
- What features of the anomaly in the video can you describe? 17.
- 18. Could you outline the anomaly observed in the video?
- 19. How does the anomaly in the video manifest?
- 20. Can you clarify the aspects of the anomaly in the video?

We have also generated 100 <QUESTIONS> for open-world anomalies. To mimic user behavior, some of these questions are closely related to the video scene, while others are less closely related. However, all of these questions are potential inquiries in an open-world scenario.

1.	Who is causing the disturbance in the video?
2.	What is the unusual activity happening in the video?
3.	When did the anomaly occur in the video?
4.	Where is the strange event taking place in the video?
5.	Why is the object in the video behaving abnormally?
6.	How is the anomaly in the video affecting the surroundings?
7.	How much damage was caused by the incident in the video?
8.	Who is the main person involved in the unusual event?
9.	What is the cause of the sudden change in the video?
10.	When does the suspicious activity start in the video?
11.	Where can I find more information about the incident in the video?
12.	Why are the people in the video reacting in that way?
13.	How can I identify the source of the problem in the video?
14.	How much time does the abnormal event last in the video?
15.	Who are the other people affected by the anomaly in the video?
16.	What actions were taken to address the issue in the video?
17.	When was the video recorded, and is it a recent event?
18.	Where else can I find similar incidents in other videos?
19.	Why is the vehicle in the video moving erratically?
20.	How can I prevent such anomalies from occurring in the future?
21.	How much impact does the abnormal event have on the overall situation?
22.	Who should I contact if I notice a similar anomaly in another video?
23.	What steps can I take to investigate the issue further?
24.	When is the best time to report an unusual event in a video?
25.	Where can I find resources to help me understand the anomaly better?
26.	Why did the equipment in the video malfunction?
27.	How can I differentiate between normal and abnormal behavior in a video?
28.	How much does it cost to implement a system that detects anomalies in videos?
29.	Who can provide expert advice on handling video anomalies?
30.	What is the most common type of anomaly found in videos?
31.	When should I be concerned about an anomaly in a video?
32.	Where can I find a list of known video anomalies and their descriptions?
33.	Why is it important to detect and analyze anomalies in videos?
34.	How can I improve my ability to spot anomalies in videos?
35.	How much training is required to become proficient in detecting video anomalies?

36. Who can I collaborate with to better understand video anomalies? 37. What are the potential consequences of ignoring an anomaly in a video? 38. When did the trend of analyzing anomalies in videos begin? 39 Where can I find examples of successfully resolved video anomaly cases? 40. Why do some anomalies in videos go unnoticed? 41. How can I report a video anomaly to the appropriate authorities? 42. How much time is needed to thoroughly analyze a video anomaly? 43. Who is responsible for monitoring and addressing video anomalies? 44. What are the best tools to use for detecting anomalies in videos? 45. When is it necessary to escalate a video anomaly for further investigation? 46. Where can I find guidelines on how to handle video anomalies? 47. Why do some video anomalies lead to serious consequences? 48. How can I ensure the accuracy of my video anomaly detection system? 49. How much effort is needed to maintain a video anomaly detection system? 50. Who should be informed when a video anomaly is detected? 51. What are the signs that indicate a potential anomaly in a video? 52. When should I perform a follow-up analysis on a detected video anomaly? 53. Where can I find support for dealing with video anomalies? 54. Why is it crucial to act quickly when a video anomaly is detected? 55. How can I improve the efficiency of my video anomaly detection process? 56. How much data is needed to accurately detect anomalies in videos? 57. Who can help me fine-tune my video anomaly detection system? 58. What are the key factors to consider when analyzing video anomalies? 59. When should I update my video anomaly detection system? 60. Where can I find the latest research on video anomaly detection techniques? 61. Why is it necessary to have a video anomaly detection system in place? 62. How can I minimize false alarms in my video anomaly detection system? 63. How much does it cost to maintain a video anomaly detection system? 64. Who can I consult if I encounter difficulties with my video anomaly detection system? 65. What are the best practices for dealing with video anomalies? 66. When is it appropriate to involve law enforcement in a video anomaly case? 67. Where can I find a community of professionals who specialize in video anomaly detection? 68. Why do some video anomalies require immediate attention? 69. How can I enhance the performance of my video anomaly detection system? 70. How much should I invest in a video anomaly detection system? Who can provide training on how to detect and analyze video anomalies? 71. 72. What are the most effective methods for detecting anomalies in videos? 73. When should I seek external help for a video anomaly case? 74. Where can I find a comprehensive database of video anomalies? 75. Why is it important to continuously monitor videos for anomalies? 76. How can I validate the results of my video anomaly detection system? 77. How much influence do external factors have on video anomalies 78. Who can I reach out to for assistance with a complex video anomaly case? 79. What are the main challenges in detecting and analyzing video anomalies? 80. When is it necessary to involve other stakeholders in a video anomaly case? 81. Where can I find case studies on successful video anomaly detection projects? 82. Why is it essential to have a systematic approach to video anomaly detection? 83. How can I optimize my video anomaly detection system for different scenarios? 84. How much storage is needed to archive video anomalies for future analysis? 85. Who should be held accountable for undetected video anomalies? 86. What are the most common reasons for video anomalies to occur? 87. When should I reevaluate my video anomaly detection system? 88. Where can I find information on the latest video anomaly detection technologies? 89. Why is it beneficial to collaborate with others in the field of video anomaly detection? 90. How can I ensure the confidentiality of video anomaly cases? 91. How much should I rely on automated systems for video anomaly detection? 92. Who can I contact for technical support with my video anomaly detection system? 93. What are the ethical considerations when dealing with video anomalies? When should I notify the public about a video anomaly case? 94. 95. Where can I find reliable sources of information on video anomalies? 96. Why is it important to have a backup plan for dealing with video anomalies? 97. How can I customize my video anomaly detection system for specific use cases? 98. How much time should I allocate for analyzing video anomalies? 99. Who can I turn to for guidance on handling sensitive video anomaly cases? 100. What are the most critical factors to consider when choosing a video anomaly detection system?

E Details in GPT-Guided Metrics

In the GPT-Guided metrics, we employ GPT-4 as an auxiliary tool to evaluate the generated response of **HAWK**. Our evaluation focuses on three primary dimensions: Reasonability, Detail, and Consistency.

We first set the system prompt as follows: Initially, we establish the system prompt as shown below:

{"role": "system", "content": "You are an intelligent chatbot designed for evaluating the generative \rightarrow outputs for video-based pairs. you will be given two answers, one \rightarrow reference ground truth and one our generated, but this does not mean \rightarrow that the reference GT is the only answer. Your task is to give the \rightarrow score of the predicted answers."}

Our system prompt is designed to compare the degree of matching between image pairs. However, this does not imply fine-grained matching at the text level. Instead, it emphasizes the semantic information-related aspects.

To assess a particular dimension of the metric, we employ the following prompt:

```
{"role": "user", "content":
"### Video Description Generation
Please evaluate the following video-based video description pair:
Reference: <DESCRIPTION_GT>
Ours: <DESCRIPTION_Ours>
### Video Question-Answering
Please evaluate the following video-based video question-answer pair:
Question: <QUESTION>
Reference: <ANSWER_GT>
Ours: <ANSWER_Ours>
```

Provide your evaluation only as a <Reasonability|Detail|Consistency> score \rightarrow where the <Reasonability|Detail|Consistency> score is a FLOAT value \rightarrow between 0 and 1, with 1 indicating the highest level of

 ${\scriptstyle \hookrightarrow}$ <Reasonability|Detail|Consistency>. Please generate the response in the

- $\, \hookrightarrow \,$ form of a Python dictionary string with key 'score', where its value is
- \hookrightarrow the <Reasonability|Detail|Consistency> score in FLOAT, not STRING. DO
- ightarrow NOT PROVIDE ANY OTHER OUTPUT TEXT OR EXPLANATION. Only provide the
- \rightarrow Python dictionary string. For example, your response should look like

We have developed distinct prompts for two tasks: Video Description Generation and Video Question-Answering. The primary difference is the addition of the <QUESTION> field in Video Question-Answering, which indicates what kind of question the model should answer. <DESCRIPTION_GT> and <DESCRIPTION_Ours> represent the Ground Truth and our generated video description, respectively. Similarly, <ANSWER_GT> and <ANSWER_Ours> signify the Ground Truth and our generated video answers, respectively. < Reasonability | Detail | Consistency > represents the three dimensions we aim to evaluate. Lastly, besides the essential reminders, we have constrained GPT's output format to {'score': 0.675}.

F More Results

Table (A), (B), (C), (D), (E), and (F) below present additional qualitative results from different datasets. In the tables, red texts indicate key semantic inconsistencies with the Ground Truth, while green texts signify that the generated results closely align with the Ground Truth.

G Open-World Video Anomaly Understanding Demo

We present a demo showcasing the use of **HAWK** in an open-world scenario, using XD-Violence [38] (which is not included in our dataset). The practical capability of the system in an unknown scenario in the open world is depicted in Fig.7 and Fig.8. Furthermore, **HAWK** can provide accurate answers to users' questions and engage in long dialogues in the open world.

 $[\]leftrightarrow$ this: {'score': 0.675}."}

H Limitations

Hallucination Although most of the hallucinations can be decreased through motion, some error motion may still also cause hallucinations. Future work may need to consider the connection between the hallucination and the abnormal region more precisely.

Video-level v.s. Streaming Data The goal of this paper is video-level video anomaly understanding. However, for a video anomaly detection system, anomaly detection in streaming is essential, so to increase the practical application ability, we need to design a more practical system for streaming data.

Data Limitations While our dataset includes multiple anomaly scenarios and our framework is designed for an open-world setting, the limitations of our data make it difficult to fully support open-world scenarios. This is a significant drawback of our study. To address this limitation, we recommend building larger and more diverse open datasets.

I Future Work

In this section, we discuss potential avenues for future research to build upon this paper.

Expanding Applicability One possible direction for future work is to expand the applicability of the model to a wider range of scenarios (like most recent research by Du et al. [6]). While our current dataset includes multiple anomaly scenarios, there are still many diverse scenarios the model may not handle. We could explore ways to incorporate additional data sources or create new datasets that cover a broader range of scenarios. Additionally, we could investigate ways to deploy the model in cloud, edge, and hybrid computing environments to support more diverse deployment scenarios.

Enriching Task Capabilities While our current model is able to detect anomalies in videos, it does not provide location information where the anomaly occurs. This information could be valuable for certain applications, such as security monitoring or surveillance. Therefore, a valuable direction for future work would be to investigate ways to improve the model's ability to localize anomalies. By improving the model's ability to locate the scene of an anomaly, we could further enhance its usability and expand its range of applications.

(A) Anomaly Video Dese	ription Generation in DoTA [42].	
00:00	00:01 00:02	he ly
Video-ChatGPT [26]:	The video shows a car driving down a busy street, with a person sittin the passenger seat. The car is surrounded by other cars, and the drive seen looking at the camera. The car is seen turning a corner, and the pe sitting in the passenger seat is looking at the camera. The video also sh a person walking in the street, and a truck driving by.	er is rson
VideoChat [15]:	The video is a car driving on the road with the camera mounted inside car. It is a clear day with some clouds in the sky. There are cars and o vehicles on the road, with one vehicle parked on the side of the road. road is lined with trees on both sides. The car is driving along the r passing other vehicles, and crossing roads. The anomaly in the video oc when the car suddenly stops in front of a bus, blocking the road.	other The coad,
Video-LLaMA [46]:	The car is driving down the street, and there are buildings and cars par along the side of the road. Finally, the car is seen driving down the stre night. The camera is shown outside the car, and there are white light the road. There are trees and buildings in the distance, and the cars on road are all different colors. The video ends with the car turning a co and driving down the street at night.	et at s on n the
LLaMA-Adapter [47]:	The video shows a car driving down a road, with a person inside the veh Suddenly, the car appears to be hit by a large object, causing it to over and crash. The person inside the car is thrown out, and the car is in a wrecked state on the road. The scene is captured from a dash perspective, providing a clear view of the incident.	f <mark>lip</mark> s left
Video-LLaVA [17]:	The video starts with a car driving down a street, and the camera capt the view from inside the car. The car is seen driving past a blue truck a red car. The camera then pans to the side of the road, where a man is s walking down the sidewalk. The camera then pans back to the street, w a blue truck is seen driving down the road.	nd a seen
Ours:	While driving down the street, the current vehicle is involved in an acci- when a sudden stop causes it to rear-end the white car in front of it, resul in minor damage to both vehicles and a startled reaction from the occupa-	lting
Ground Truth:	As the car continues down the busy tree-lined street, the traffic light al suddenly turns red. The white car in front of the vehicle abruptly come a stop, causing the driver recording the video to brake hard but ultima colliding into the rear of the white car with a loud impact.	es to

			Prompt Please help me to fully describe the details of this video, especially for the anomaly in the video.
00:00 Video-ChatGPT [26]:	man. The dog is wearing a dog is walking towards the is watching the dog as it a	y, a dog appears and starts red collar and is accompa- e man, who is sitting on th	walking towards the nied by a person. The e bench, and the mar king towards the mar
VideoChat [15]:		a park. There are two whit	te benches in front o side. The entrance ha gineering. People are
Video-LLaMA [46]:	black jacket walking towa people at the bus stop, wit a green park bench and a l		o focuses on a line o an in a black shirt and leo shows a crowd o rom the bus. There i people. The street i
LLaMA-Adapter [47]:	benches along the way. On		ple in the scene, with is long and has a few appears to be wearing
Video-LLaVA [17]:	In the video, a man is seer phone. He is wearing a red who are walking by. The making him easily noticea is not paying attention to is unclear what the man is people around him.	shirt and is standing in fror e man's red shirt stands o able. The man's behavior is his surroundings while tal	nt of a group of peoplut ut against the crowc s quite unusual, as he king on the phone. I
Ours:	and exiting the area from d and tourists is standing at t a street musician. They are	y entrance near campus, wit ifferent directions. A crowd the subway entrance, watch throwing coins and appla and talking near the subway	d of students, teachers ning a performance buding. Other student
Ground Truth:	entering and exiting the su	y entrance where some peo bway or passing through r captivated by a performan	nearby pathways. An

(C) Anomaly Video Des	cription Generation in UCF-C	rime [30].	
01:06	• 01:15	01:36	Prompt Please help me to fully describe the details of this video, especially for the anomaly in the video.
Video-ChatGPT [26]:	The video shows a group of p street. The video also shows a a motorcycle. The video is tal anomaly in the video is a perso helmet. This is a safety concern in case of an accident.	man walking in the struken at night, and the struken at night, and the struken riding a motorcycle	eet, and a man riding reet is dimly lit. The who is not wearing a
VideoChat [15]:	This video appears to be a surving in India. The video shows a state side of the road and a few anomalies of the man riding the street make it stand out.	street with some motor people walking aroun	rcycles parked along d. However, the two
Video-LLaMA [46]:	First, the video shows a street buildings on the street, and p close-up of a street at night wit there are many buildings on b night with a motorcycle parket sidewalk and a white car parket	eople are walking arou th cars parked on it. The oth sides. Then, the vie d on it. There is also a b	Ind. Next, there is a street is narrow, and deo shows a street a
LLaMA-Adapter [47]:	The video shows a man walki nearby. Suddenly, the scene sh walking down the street. The opposite directions, and the m with the man walking down th	ifts to a different location man and the woman app nan is carrying a backp	on, where a woman is pear to be walking in ack. The video end
Video-LLaVA [17]:	The video shows a person ridir The person is wearing a white motorcycle quickly, and the ca of the alley. However, there is the motorcycle is not visible is motorcycle and the surroundin	e shirt and black pants. amera follows them unt is an anomaly in the vi n the video, and the ca	The person rides the till they reach the end ideo. The person on
Ours:	The video shows what appears theft. A man in blue pants and the road, where he is subseque behind. The man, possibly inju indicative of either the collisic unconscious but not necessaril	d shorts is shown walk ently struck by a motor ired, then falls to the groon itself or a previous ev	ing along the side o ccycle traveling from ound, which could be
Ground Truth:	The video portrays routine urb along a street. The abnormal p a pedestrian, leading to a confi- when the person who dismoun the passerby, eventually escala Following the altercation, the hastily escape the scene on the r to the incident, indicating a co- law enforcement.	part unfolds when a mot rontation. The altercati- need from the motorcycl uting as the passerby is e individuals involved is motorcycle, which adds	torcycle stops next to on becomes physica le starts arguing with pushed to the ground in the aggressive ac a hit-and-run elemen

(D) Anomaly Video Que	stion-Answering in Shanghai	Fech [19].	
00:00	00:02	00:04	Question Who are the people affected by the anomaly in the video?
Video-ChatGPT [26]:	The other people affected by th on the sidewalk. They are wa running in the opposite directi	lking in a line, and sudd	enly, a person starts
VideoChat [15]:	It is possible that there may yellow line, although they are video. The pedestrian who c away from the camera and a suggests that they are not nec	e not visible in the frame rosses the traffic line ap ppears to be aware of th	e at that point in the pears to be walking e traffic line, which
Video-LLaMA [46]:	It only talks about a group of mention any specific people b		
LLaMA-Adapter [47]:	The other people affected by th on the sidewalk, who are una		
Video-LLaVA [17]:	The video shows that the oth They are seen running and ju		
Ours:	The anomaly in the video th pedestrian walkway while oth cause a collision or accident. A the vicinity may also be affec or distracted by the incident. A the vicinity may also be affec or distracted by the incident.	er people are nearby, wh Additionally, other pedest ted by the situation, poter Additionally, other pedest	ich could potentially trians or passersby in ntially being startled rians or passersby in
Ground Truth:	The other people affected by The pedestrian who was colli- sustain injuries from the impark who may witness the ir the ensuing chaos or need to members of the individuals di- present or affected indirectly	ded with by the running act. 2. Bystanders or oth acident and could potent provide assistance. 3. A rectly involved in the col	man, as they might er individuals in the tially be involved in ny friends or family llision who might be

(E) Anomaly Video Que	stion-Answering in UBNorr	nal [<mark>2</mark>].	
00:01	00:02	00:04	Question How much impact does the abnormal event have on the overall situation?
Video-ChatGPT [26]:	The abnormal event of a petrain station has a significar flow of people walking arc look at the person lying on and concern among the peo- help the person.	nt impact on the overall si bund the station, as they the ground. This creates	tuation. It disrupts the are forced to stop and s a sense of confusion
VideoChat [15]:	Based on the information event occurring in the vide further context or informati	o. I cannot assess the over	
Video-LLaMA [46]:	The abnormal event of a per functioning of the metro st train service, potentially aff Additionally, first responde safety.	ation. It may cause delay ecting passengers' plans	s or disruptions in the and travel experiences.
LLaMA-Adapter [47]:	The abnormal event of a tra or train cars significantly i tunnel is empty, which is sengers or cargo. This lac such as maintenance work, emergency situation.	mpacts the overall situat unusual as trains are typ k of activity could be d	ion. In the image, the bically filled with pasue to various reasons,
Video-LLaVA [17]:	The abnormal event of the the overall situation. It dis- element of surprise and unp such as the man getting u continues despite the unexp	rupts the normal flow of redictability. The players' p and continuing to play	the game and adds an ' reactions to the event,
Ours:	Based on the description pr is the man in blue lying on impact on the overall situ appearance on the ground the other passengers, whic the train and the evacuation is injured, it could also imp address the situation.	the ground, could potenti ation. This is because t could cause a distraction h could in turn affect the process if necessary. Ac	ially have a significant the man's unexpected n or confusion among e smooth operation of dditionally, if the man
Ground Truth:	Based on the description p lapsing or someone appear significant impact on the ov consequences, including s tracks and coincides with th able to stop in time and the due to their condition magn Therefore, the impact is co involved and any potential	ring intoxicated and losin erall situation. Such an evere injury or fatality, ne arrival of a train. The ri individual's inability to m ifies the potential danger a nsidered critical to the sa	ng their balance has a vent can lead to serious if it occurs near train isk of a train not being nove out of harm's way and impact of the event.

(F) Anomaly Video Que	stion-Answering in UCSD Pe	ed1 [5].	
00:00	00:01	00:02	Question Who is causing the disturbance in the video?
Video-ChatGPT [26]:	The disturbance in the video a sidewalk.	is caused by a group of	people walking down
VideoChat [15]:	There is no clear indication are simply walking down the that appear to be causing any as they walk, with some of the There are no sounds or other	e sidewalk, and there are disruption. The video f hem stopping to stand o	e no objects or actions focuses on the students or talk with each other.
Video-LLaMA [46]:	There is no disturbance in the video. The video shows people walking on the sidewalk and street in a peaceful environment.		
LLaMA-Adapter [47]:	The disturbance in the video is caused by a group of people walking and talking, creating a crowd.		
Video-LLaVA [17]:	The video does not provide bance. However, it is clear t the disturbance and continue	hat the people in the vic	
Ours:	Based on the description pro- the video. The cyclist is ridi only, which is the anomaly The cyclist is not adhering to collision with a pedestrian.	ng on a path that is desi hat could lead to an acc	gnated for pedestrians cident and disturbance.
Ground Truth:	Based on the description propedestrian, or both, could be course. Without specific de leading up to the potential coat fault.	causing the disturbance etails on actions, right-o	by being on a collision of-way, or the context

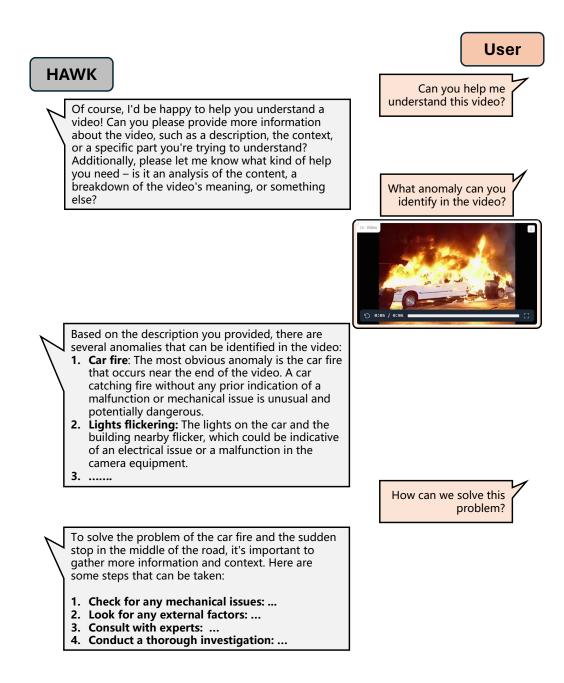


Figure 7: Demo on Open-World Video Anomaly Understanding. (Part 1)

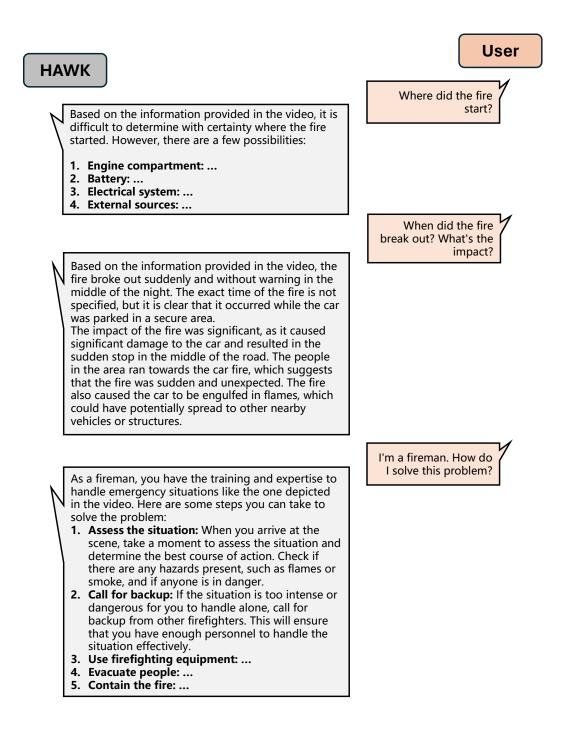


Figure 8: Demo on Open-World Video Anomaly Understanding. (Part 2)