

Application based Evaluation of an Efficient Spike-Encoder, “Spiketrum”

MHD Anas Alsakkal, Runze Wang, Jayawan Wijekoon, and Huajin Tang, *Member, IEEE*

Abstract— Spike-based encoders represent information as sequences of spikes or pulses, which are transmitted between neurons. A prevailing consensus suggests that spike-based approaches demonstrate exceptional capabilities in capturing the temporal dynamics of neural activity and have the potential to provide energy-efficient solutions for low-power applications. The Spiketrum encoder efficiently compresses input data using spike trains or code sets (for non-spiking applications) and is adaptable to both hardware and software implementations, with lossless signal reconstruction capability. The paper proposes and assesses Spiketrum’s hardware, evaluating its output under varying spike rates and its classification performance with popular spiking and non-spiking classifiers, and also assessing the quality of information compression and hardware resource utilization. The paper extensively benchmarks both Spiketrum hardware and its software counterpart against state-of-the-art, biologically-plausible encoders. The evaluations encompass benchmarking criteria, including classification accuracy, training speed, and sparsity when using encoder outputs in pattern recognition and classification with both spiking and non-spiking classifiers. Additionally, they consider encoded output entropy and hardware resource utilization and power consumption of the hardware version of the encoders. Results demonstrate Spiketrum’s superiority in most benchmarking criteria, making it a promising choice for various applications. It efficiently utilizes hardware resources with low power consumption, achieving high classification accuracy. This work also emphasizes the potential of encoders in spike-based processing to improve the efficiency and performance of neural computing systems.

Index Terms— Sound classification, spike encoding, hardware encoder, auditory perception, neuromorphic cochlea.

I. INTRODUCTION

TO attain energy-efficient brain-like intelligence computing, a promising approach would be to build dedicated neuromorphic spike-based hardware that closely emulates the brain’s processing and biological sensing principles. Many of the existing acoustic spike-based encoding algorithms are either hardware-efficient but do not closely follow the functionality observed in the ear, or they are biologically-plausible but cannot efficiently be realized in hardware. Most of the hardware-efficient spike-based algorithms extract features based on spectrogram representations (time vs frequency plots) of acoustic signals [1-3].

However, such techniques used by the algorithms cannot efficiently extract both temporal and spectral information from harmonic-rich acoustic signals, resulting in significant information loss during the waveform-to-spike transform process. On the other hand, biologically-plausible models mimic most of the relevant physiological functions found in the cochlea, such as the function of the inner hair cells, outer hair cells, or the ribbon synaptic mechanism [4-6]. These models represent acoustic information in a similar way to the auditory nerves and contribute to further understanding of auditory perception. However, implementing such models efficiently in hardware is challenging due to their complex computation and tuning parameters. Designing neuromorphic architectures with mimicking low-level details of complex biological sensory systems could provide insights into the techniques used by the biological system. Nevertheless, implementing such architectures in hardware may not be power- and resource-efficient. Therefore, introducing a higher level of abstraction in the cochlear model, while retaining the ability to design and implement the model in the latest low-power electronic technologies, could lead to a more power-efficient, compact and stable sensor for computing machines and neural implantable devices.

The Spiketrum algorithm, a spike-coding scheme introduced in [7], replicates the human ear’s observed mechanism, maintaining relatively low computational complexity. Spiketrum modulates the spike timing and the instantaneous spike rate in a way similar to biological auditory coding and possesses informational robustness to neural fluctuations and spike losses. It provides an efficient coding scheme not only fully compatible with spike-based computational models, but also implementable in hardware for use with neuromorphic hardware technologies. In [8], we provide the hardware implementation details of a real-time, FPGA (Field Programmable Gate Array)-based neuromorphic cochlea, which is founded on Spiketrum algorithm. The hardware cochlea provides a versatile and efficient coding scheme easily accessible to neuromorphic hardware technologies, suitable for complex machine hearing tasks like sound classifications. It can perform real-time processing with a controllable output spike rate, enhancing flexibility in efficiently encoding rich audio signals. The spike rate configuration of Spiketrum hardware is an important factor in determining its performance and usefulness across various user cases.

This paper comprehensively study the Spiketrum hardware configuration, followed by an evaluation of the performance of both the hardware Spiketrum encoder and its software counterpart against state-of-the-art algorithms such as

Manuscript received Jun XX, 2025; revised Jul XX, 2025; accepted Aug XX, 2025. Date of publication Sep XX, 2025; date of current version Sep XX, 2025. MHD Anas Alsakkal, Runze Wang, Jayawan Wijekoon are with the Department of Electrical and Electronic Engineering, The University of Manchester, Manchester, UK. Huajin Tang is with the State Key Lab of Brain-Machine Intelligence, College of Computer Science and Technology, Zhejiang University, Hangzhou, China. Corresponding author Jayawan Wijekoon (e-mail: jayawan.wijekoon@manchester.ac.uk). Color versions of one or more of the figures in this article are available online at <http://ieeexplore.ieee.org>.

> REPLACE THIS LINE WITH YOUR MANUSCRIPT ID NUMBER (DOUBLE-CLICK HERE TO EDIT) <

MATLAB-based Auditory Peripheral (MAP) [9], and to other hardware-efficient algorithms, namely Spectrogram [10] and Lauscher [11]. The paper assesses encoder performance in various sound classification tasks, including classification accuracy, training time, and sparsity. Different classification tasks are demonstrated across various spiking and non-spiking processing neural architectures, namely, Recurrent Spiking Neural Network (RSNN), Long Short-Term Memory (LSTM), and Convolutional Neural Network (CNN). Further evaluation includes assessing information entropy and gain, hardware resource utilization, and power consumption for the hardware versions of the encoders. The paper provides an application-based analysis of each encoder, comparing trade-offs and using a performance matrix for summarizing remarks.

First, the paper introduces Spiketrum and its hardware implementation. This is followed by a description of the methodology, which encompasses details about encoders, classifiers, datasets, and performance assessment methods. The characterization and benchmarking section evaluates the hardware Spiketrum encoder's characteristics and performance across various spike rate configurations. It also includes performance comparisons between Spiketrum and other state-of-the-art spike-based encoders in various classification tasks. Then, the paper provides a discussion summarizing the key findings, followed by a concluding remark.

II. SPIKETRUM AND ITS HARDWARE IMPLEMENTATION

Spiketrum is an advanced spike-based encoder that transforms continuous signals into neuron-friendly formats. Its architecture comprises three stages: Efficient Encoding, Residual Computing, and Intensity-to-Place Coding (as in Fig. 1-a). In the Efficient Encoding stage, the input signal undergoes matching pursuit signal decomposition using a dictionary of 40 predetermined Gammatone kernels ($\phi(t)$), closely mimicking human ear frequency selectivity. Convolution operations identify the best-matching kernels for the captured input audio signal $\hat{x}(t)$. This frequency-domain process involves computing the Fast Fourier Transform (FFT) of the input audio signal, multiplying it with stored FFT values of the kernel set, and finally, performing an inverse FFT (IFFT) on the multiplied result. This process generates detailed codes that capture the kernel index (spatial position) m , precise temporal positioning τ , and the correlation intensity between the signal and the matched Gammatone kernel s . Each code (m, τ, s) effectively preserves the distinct characteristics of the input signal, ensuring important features are retained. As the algorithm follows an iterative approach, it prioritizes encoding significant features before less important ones, ensuring essential characteristics are preserved. The Residual Computing unit removes already captured features, resulting in unique auditory signal representations. This involves shifting the matching kernel's center to τ , aligning it with the maximum correlation in time, and scaling it by intensity (s). The shifted scaled kernel is subtracted from the input segment $x(t)$ to calculate the residual $x_{new}(t)$, which overwrites the Signal RAM for a new code generation operation. In the Intensity-to-Place (ITP) Coding stage, codes are mapped onto output channels as binary spike

trains, minimizing information loss during the transformation from continuous waveform to discrete spikes. In this scheme, each code in a sequence is deterministically encoded by a spike from a specific output channel (functioning as a 'neuron'). Each kernel is associated with three distinct output channels, each having its own intensity level. When a code is generated, the circuit identifies the channel (out of the three allocated for the kernel) with the nearest intensity level to the convolution intensity. Subsequently, it generates a spike at the precise temporal positioning τ within the output channel closely matching the convolution intensity. It preserves the spatiotemporal information, allowing dense, continuous signals to be translated into a discrete format while retaining the original signal's characteristics [7].

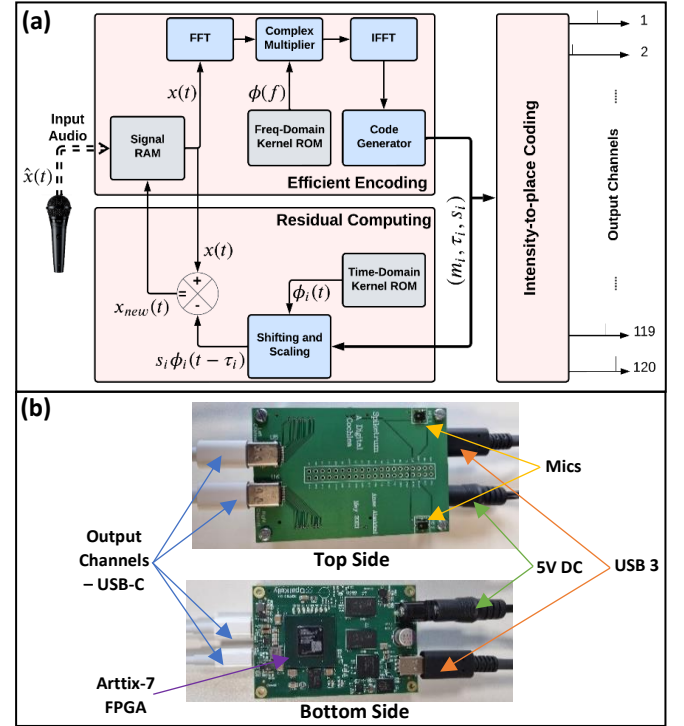


Fig. 1. The processing steps of the hardware Spiketrum are presented along with its hardware implementation prototype. (a) A block diagram of the processing units of the Spiketrum hardware implementation. (b) An FPGA-based Spiketrum hardware. An audio input signal can be streamed into the Signal RAM of the Spiketrum via two microphones in real-time or USB-3 interface for use with offline (for pre-recorded inputs). The 120 spike output channels of the Spiketrum are accessible via a USB-C interface.

The number of codes generated (i.e., the number of iterations, i) per input audio segment, denoted as sps, is configurable and determines the output spike rate of the Spiketrum hardware. After completing the specified number of iterations in real-time, the newly captured input audio segment is processed in the same manner. A noteworthy feature of the Spiketrum algorithm is its ability to perform lossless decoding of the generated spikes or codes, facilitating the reconstruction of signals without loss [7]. This capability enables the verification of Spiketrum's ability to preserve temporal and spatial features with minimal information loss. Further,

> REPLACE THIS LINE WITH YOUR MANUSCRIPT ID NUMBER (DOUBLE-CLICK HERE TO EDIT) <

Spiketrum can process diverse inputs, extending its utility to various signal encoding applications beyond audio signals. For more algorithm details, refer to [7].

The Spiketrum hardware is implemented on the XEM7310 Opal Kelly board, equipped with the Xilinx Artix-7 FPGA (Fig. 1-b). The primary hardware consideration is given to real-time operation, striking a balance between accuracy and hardware resources. This allows the system to deliver fast and efficient performance, making it well-suited for applications that require real-time or near-real-time processing. One key advantage of Spiketrum is its precise control over the output spike rate. This feature enables a fine balance between encoding efficiency and power consumption, making it adaptable to the specific requirements of various applications. For a comprehensive understanding of internal circuits, resources, and optimization techniques within the hardware implementation, please refer to our earlier work [8]. On the other hand, the software implementation provides flexibility and ease of use, allowing users to implement Spiketrum on various computing platforms. The choice between hardware and software implementations depends on the specific requirements of the application. Hardware implementations excel in real-time processing and performance optimization, while software implementations provide flexibility, accessibility and higher precision.

III. METHODOLOGY

A. Benchmarked Spike-based Encoders

The Spiketrum's performance is assessed by benchmarking the proposed design against other well-known biologically-plausible encoders: the MATLAB-based Auditory Peripheral (MAP) [9], Spectrogram [10], and Lauscher [11]. **MAP:** The MAP model [9] implements most of the principles and functionalities found in the human auditory system, encompassing the ear's periphery sensor and neural processing in the brain. The model's ear structure comprises cascading modules emulating outer and middle ear resonances, basilar membrane response, inner hair cell stereocilia coupling, receptor potential, calcium dynamics, transmitter release, and adaptation at the auditory-nerve synapse [12-15]. **Lauscher:** The Lauscher algorithm [11] converts audio waveforms to spikes through three stages. It first achieves spatial frequency dispersion via a simplified basilar membrane (BM) model, extracting key frequency features across 700 channels. Second, intensity is converted to firing rates in hair cells (HCs), producing phase-encoded spike trains. Refractory periods are respected, and bushy cells (BCs) further enhance phase-locking of HCs' output. BCs are leaky integrate-and-fire neurons with feed-forward weights. Details and analysis are available in [11]. **Spectrogram:** The Spectrogram algorithm, as proposed by Dennis et al. [10], extracts local features from the input sound waveforms using time-frequency spectrograms based on 40 Mel filters. Subsequently, a codebook is generated by learning the variations in local feature information through a clustering architecture (such as k-means clustering or self-organized maps). The selected output channel generates spike trains by matching the nearest codebook entry to the extracted local features. Self-organized maps (SOMs) with dimensions of

50x10 neurons are employed for codebook generation. Further insights into the spectrogram algorithm can be found in [10].

B. Neural Network Classifiers Used

Various classification tasks are demonstrated using non-spiking neural network classifiers (CNN and LSTM), as well as two types of spiking classifiers (RSNNs). Their performances are compared to assess the proposed design against other well-known state-of-the-art encoders.

1) Non-spiking classifiers

This study employed CNN and LSTM, as non-spiking classifiers. These established classifiers serve as baselines for comparison with spike-based classifiers in subsequent sections. These classifiers are built and trained using TensorFlow 1.14.0 [16] and Keras 2.3.0 [17]. The training utilized the ADAM optimizer [18], with an initial learning rate of 10^{-3} , decreasing by 10^{-4} per epoch. Training spanned 100 epochs, with accuracy evaluation each epoch. **CNN:** CNNs excel in image recognition, capitalizing on translation-invariant patterns and spatially-independent hierarchies [19]. The CNN architecture employed here comprises an input layer with M nodes (corresponds to the N output channels of the encoders that vary among encoders), followed by three 2-D convolutional layers (for flattening and output) with max-pooling, dropout, and Rectified Linear Unit (ReLU) activation. Max-pooling downsamples feature maps, while dropout prevents overfitting. Further training details are in the results section. **LSTM:** LSTMs combat vanishing gradients, process long-term dependencies, and are chosen for temporal sound analysis due to their unique ability to retain and manipulate information over extended periods. The employed LSTM architecture consists of an input layer with N nodes, a 128-node LSTM layer, a fully connected 128-node ReLU layer, dropout (rate 0.3) for generalization, and a 10-node SoftMax output layer. Additional training insights can be found in the results section, which includes diverse experimental demonstrations.

2) Spiking classifiers

RSNNs efficiently process temporal information using event-based recurrent connections. The study employs RSNN-based classifiers via two spiking neuron models: Leaky Integrate and Fire (LIF) [11] and Adaptive Leaky Integrate and Fire (aLIF) [20]. All connections, both input-to-hidden and hidden-to-output, are fully connected, and used SpyTorch [21] to build and train spiking classifiers. Categorical cross-entropy loss functions are employed, and input spikes are time-binned into 10 ms trains. The 10-node SoftMax-activated output layer used to produce classified 10 distinct audio categories. Training uses supervised learning, Backpropagation Through Time (BPTT), and surrogate gradient descent for loss reduction, enhancing Heaviside function transition in the forward pass.

C. Utilized Datasets

In this study, we present experimental results for sound classification, clustering, and speaker identification tasks, using diverse datasets encompassing various sound types. The utilized datasets, Spoken Heidelberg Digits (SHD) [11], Google

> REPLACE THIS LINE WITH YOUR MANUSCRIPT ID NUMBER (DOUBLE-CLICK HERE TO EDIT) <

Speech Commands V2 (GSC2) [22], Medley DB (MDB) [23], and Kaggle Forest-Specific Sound 2022 (FSC22) [24], offer comprehensive samples for fair benchmarking and thorough encoder evaluation.

SHD: This dataset includes 10,420 spoken digits (0-9) by 12 speakers in English and German. We used 5090 English digit samples, split into training (4011) and testing (1079) subsets. The test subset primarily featured digits from speakers 4 and 5, with a 5% inclusion of trials taken from other speakers, also serving to estimate sparsity and entropy results for all the encoders. **GSC2:** This dataset contains 65,000 samples of 30 English words from diverse individuals from public. It is used to evaluate encoders' generic feature extraction capability. It includes common words, numerical digits, and directional indicators. We trained the architectures using the SHD dataset and tested on digit samples from GSC2. **MDB:** This dataset offers 3187 pre-annotated sound segments, divided into 14 classes representing musical instruments. A training subset of 1000 samples from these 14 classes was used for the music clustering task. **FSC22:** This dataset contains 2025 labeled 5-second sound samples. It spans six parent-level classes and multiple subclasses, e.g., Mechanical Sounds, Animal Sounds, etc. Each of these six classes is further bifurcated into subclasses representing specific sounds within the principal category. A uniform collection of 75 audio samples was taken from each of the available 27 subclasses. We extracted 1000 samples primarily from Animal Sounds and Environmental Sounds for sound clustering, combining them with English digit and music instrument sounds obtained from other datasets.

D. Sparsity

Sparsity is pivotal in spike-based encoding and processing, denoting the percentage of active neurons at a given time. It's crucial for gauging computational load and energy efficiency when processing encoded audio outputs. Lower sparsity signifies fewer active neurons, enhancing efficiency and conserving energy. We calculate the average sparsity (using the sparsity definition from [20] (Eq. 1)) for each task to assess encoding scheme efficiency—where fewer active neurons convey the same information. This provides insights into classifier efficiency and potential energy conservation.

$$Sparsity = \frac{total\ spikes}{total\ neurons \times time\ steps} \times 100\% \quad (1)$$

E. Entropy and Information Gain

Entropy evaluates information and uncertainty within a system, especially when assessing spike-based encoders. Our study employs an FFT-based entropy method [25], offering versatile measurement of information transmission. It accommodates populations of any size, allowing comprehensive content assessments. To calculate FFT-based entropy, the power spectrum of each neuron's spike train is computed, capturing signal power distribution across different frequencies. Combining these spectra from all neurons forms an overall power spectrum, yielding the determined entropy value. This quantifies information transmitted by the neural population, accounting for correlations among spike trains.

Furthermore, we assessed the correlation level between output channels (neurons) in terms of population coding, referred to as information gain.

IV. CHARACTERIZATION AND BENCHMARKING

In this section, we conduct a detailed analysis of the hardware implementation of Spiketrum, examining its performance across a range of classification methods under different configurations. Furthermore, we compare the selected configuration of Spiketrum with other state-of-the-art spike-based encoding algorithms, providing valuable insights into its hardware efficiency and effectiveness in comparison to alternative approaches. This comprehensive examination allows for a broad understanding of Spiketrum's hardware performance and its comparative advantages and limitations.

A. Spiketrum Hardware Performance Across Different Configurations

This section explores the impact of Spiketrum encoder output spike rates on hardware properties and assesses its applicability across various use cases. The encoder's spike rate parameter dictates the resolution of the encoded spike output. Higher spike rates generate more spikes per audio input, potentially extending processing time and increasing power consumption. To guide spike rate selection, this section analyzes Spiketrum hardware outputs for different rates (32, 64, 128, 256, 512, and 1024 spikes per segment (sps)) with a processed segment size of 43.5 ms. Elevated spike rates result in longer processing times, heightened power consumption, and increased resource utilization. However, they also enhance the encoding of finer input signal features. Note that raising spike rates doesn't guarantee improved encoding or system efficiency; careful analysis is crucial. Optimal spike rates vary by application for efficient translation of signals into spike-based representations. The efficiency of encoding at different spike rate configurations is assessed by characterizing outputs based on their effectiveness in classifying audio input features, entropy, and information gain. Most hardware resources remain consistent across configurations, excluding storage units like FIFOs. Power and resource estimates are provided for Spiketrum and other encoders (refer to Section IV C for an overall comparison). Additionally, a comparison of sparsities (spike activities) and training times among classification methods gauges processing requirements for achieving classifications.

1) Classification Performance: Accuracy, Training Time and Sparsity

We assess the classification efficiency of Spiketrum's encoded outputs at varying spike rates through a sound classification task, deploying an array of non-spiking (LSTM and CNN) and spiking (RSNN and aRSNN) classifiers. To this end, we employ all samples from the spoken English digits dataset, provided by the SHD dataset [11], encoding them via Spiketrum to generate spikes (and codes for non-spiking classifiers), which are then processed by the four implemented classifiers. A fraction of 78.8% (comprising 4011 audio samples from 12 distinct speakers, with each sample lasting

> REPLACE THIS LINE WITH YOUR MANUSCRIPT ID NUMBER (DOUBLE-CLICK HERE TO EDIT) <

from 0.2343s to 1.1608 s) of the dataset serves as training data, while the remaining part is used to evaluate the test accuracy of spoken words. As anticipated, increasing the spike rate prompts an increase in classification accuracies for all classifiers until the spike rate hits 256 sps (or 512 sps for RSNN), as demonstrated in Fig. 2-a. Notably, non-spiking classifiers outperform their spiking counterparts, although the latter shows an improved tolerance towards oversampled data (>256 sps).

The optimal accuracy values attained stand at 98%, 99%, 96%, and 95% for CNN, LSTM, RSNN, and aRSNN classifiers, respectively. These results were realized at a spike rate of 256 sps for all classifiers, except RSNN which peaked at 512 sps. Fig. 2-b visually presents the number of epochs needed to achieve the maximum accuracy attained per classifier at different spike rates on the test dataset after 60 epochs of training. Intriguingly, classifiers manage to maintain an accuracy exceeding 85% even at the lowest spike rates in all instances, except for RSNN at 32 sps, which remains slightly above 80%. For most cases, CNN demonstrates superior classification accuracy performance over LSTM. Nevertheless, the performance gap narrows with increasing spike rates, and at a rate of 1024, LSTMs noticeably surpass CNNs. Meanwhile, aRSNN significantly outperforms RSNN at lower and moderate spike rates, although its accuracy plunges significantly at higher rates, falling short of RSNN values. The average training duration per epoch stands approximately at 3, 1.28, 28, and 30 seconds for CNN, LSTM, RSNN, and aRSNN, respectively. These times were obtained by averaging the time taken over 60 epochs and are provided for relative comparison, as they depend on the computer's performance. Considering both classification accuracy and training time, a spike rate of 128 sps proves optimal for LSTM and aRSNN. At this rate, LSTM and aRSNN achieve a training accuracy of 85% in just 2 and 9 epochs, respectively. We chose 85% as a reference because most classifiers reach this accuracy exponentially fast before fine-tuning gradually to reach their maximum accuracy. Interestingly, CNN and aRSNN show an inverse proportional relationship between training time and spike rates.

To quantify the sparsity values in our classification tasks using the spiking classifiers (RSNN and aRSNN), we employed the sparsity definition provided in [20] (see Methods for more details). Fig. 3-a illustrates the relationship between sparsity and test accuracy across different spike rates for the spiking classifiers. Sparsity plays a crucial role in facilitating efficient information encoding by neurons, as it allows for more effective differentiation between activity patterns. Higher levels of neuronal activity could introduce complexity that might, in certain cases, hinder a network's ability to accurately classify inputs. As shown in Fig. 3-a, the sparsity values of RSNN and aRSNN exhibit variations in response to the spike rate used by Spiketrum. Interestingly, there is a significant disparity between the lowest and highest sparsity values for aRSNN, amounting to approximately a 40% shift. In contrast, the corresponding changes in accuracy are relatively modest, less than 10%. It is important to note that the relationships between spike rate and sparsity are not linear. Therefore, when determining the appropriate spike rate for a specific application, careful

consideration of the requirements and constraints is necessary to strike the right balance between efficiency and accuracy. Optimal performance in spiking neural networks relies on the careful selection of spike rates tailored to the specific task at hand.

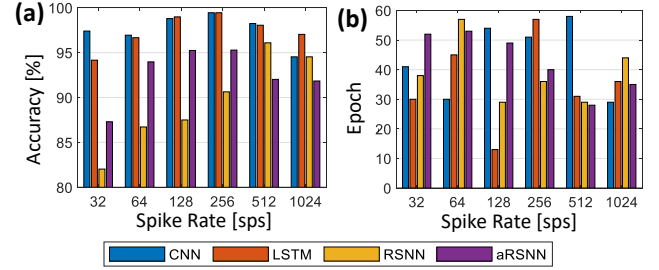


Fig. 2: Classification accuracy and training time analysis of the Spiketrum hardware at different spike rates (Spikes Per Segment, sps unit is used, and the segment size is 43.5 ms) for spiking and non-spiking classifiers. (a) illustrates the maximum classification accuracy on the test dataset after 60 epochs of training for Convolutional Neural Networks (CNNs), Long Short-Term Memory (LSTM), Recurrent Spiking Neural Network (RSNN), and Adaptive Recurrent Spiking Neural Network (aRSNN). (b) illustrates the number of epochs required to achieve the maximum accuracy across various spike rates. These results are based on the analysis performed using the SHD dataset [11].

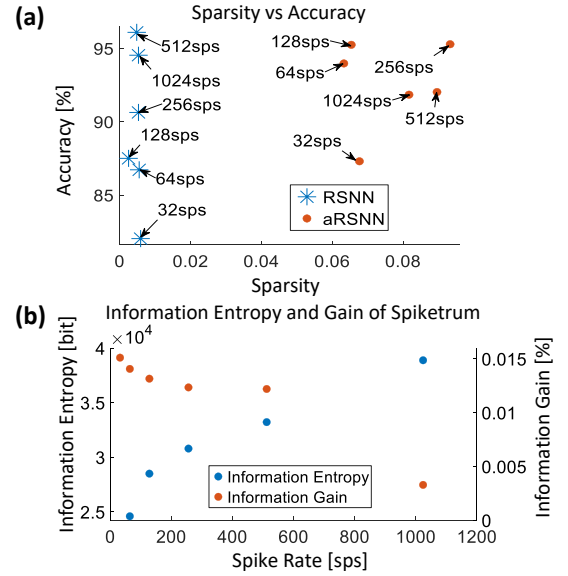


Fig. 3. Analysis of Spiketrum Hardware: (a) Sparsity vs. test accuracy with two spike-based classifiers. (b) Information entropy (left y-axis) and gain (right y-axis) of the encoded spikes vs. output spike rates of the Spiketrum hardware.

2) Entropy and Information gain

In this section, we utilize entropy and information gain as measures to quantify the information content of the encoded audio outputs generated by the Spiketrum hardware. To estimate entropy, we employ the Fast Fourier Transform (FFT)-based entropy estimation method proposed in [25] (see Methods section for more details). Fig. 3-b presents the information entropy and gain of the encoded outputs using the

> REPLACE THIS LINE WITH YOUR MANUSCRIPT ID NUMBER (DOUBLE-CLICK HERE TO EDIT) <

same test subset of the SHD dataset (see Methods section for dataset details) that was utilized for the classification task. As expected, we observe that increasing the spike rate leads to a higher amount of information conveyed by the hardware implementation. However, what is particularly noteworthy is the remarkably low information gain (a comparison with other encoders is given in section IV B, Fig. 4-f) exhibited by the hardware implementation. Information gain represents the correlation level between spike patterns generated by the output channels. This indicates that the Spiketrum hardware is capable of generating sparse spike-based codes, effectively representing information with fewer but more meaningful spikes. This property of the Spiketrum hardware facilitates efficient information processing by conveying relevant information while minimizing redundant and irrelevant spikes.

TABLE I: RESULTS SUMMARY OF SPIKETRUM HARDWARE

Classifiers	Criteria	Best Classification Accuracy [%]	Training Latency [no. epochs]	Entropy $\times 10^4$ [bit]	Overall Score
	Spike rate				
CNN	32	97.40	41	2.42	0.398
	128	98.79	54	2.85	0.375
	512	98.24	58	3.32	0.395
LSTM	32	94.16	30	2.42	0.442
	128	98.98	13	2.85	0.588
	512	98.05	31	3.32	0.534
RSNN	32	82.03	38	2.42	0.352
	128	87.50	29	2.85	0.459
	512	96.09	29	3.32	0.536
aRSNN	32	87.30	52	2.42	0.300
	128	95.24	49	2.85	0.387
	512	92.02	28	3.32	0.525

Table 1 presents a comprehensive performance summary of various spike rates of Spiketrum over spiking and non-spiking classifiers. The overall performance score is calculated using a weighted scoring method that considers multiple criteria, including classification accuracy, training time, and entropy. Due to the fact that sparsity only applies to spike-based encoders, we did not consider sparsity in our calculations. Each criterion has been normalized to facilitate a fair comparison across the different configurations. To determine the overall performance, specific weights have been assigned to each criterion, reflecting their relative importance. Classification accuracy, with a weight of 0.4, captures the configuration's ability to accurately classify input data. The approximate average training time, assigned a weight of 0.3, represents the duration required for the configuration to complete the training process and achieve optimal accuracy, with shorter times being preferred. Additionally, entropy, also assigned a weight of 0.3, serves as a measure of the encoder's information content and efficiency. The overall score for each encoder configuration is computed by adding the normalized weighted values of accuracy and entropy, while subtracting the average training time. This holistic score allows for a comprehensive assessment of the encoder's performance, considering its accuracy, hardware resource utilization (which involves balancing trade-offs and customization for specific applications), and

information content. The configuration with 128 sps achieves the highest overall score and is used to benchmark Spiketrum results against other encoders.

B. Application-Based evaluation of Spiketrum and Other Spike-based Encoders

The comparative analysis of Spiketrum hardware with other state-of-the-art spike-based encoders, including MAP [9], Spectrogram [10], and Lauscher [11], is conducted to assess their performance and resource utilization in applications such as speaker identification, sound classification, and sound clustering. The exercise utilizes the Spiketrum hardware with the 128 sps output spike rate configuration, as it achieves the highest overall performance observed in the previous section. The exercise helps to gain a comprehensive understanding of the relative strengths and weaknesses of the Spiketrum hardware and other spike-based encoders. The analysis can guide decision-making and facilitate the selection of the most suitable encoder for specific applications, taking into account factors such as classification accuracy, training time, sparsity, information gain, and hardware efficiency. The aim is to determine the efficiency and effectiveness of these encoders in minimizing resource utilization and providing overall savings in data storage and processing. This analysis will provide valuable insights and guidance for future deployments of spike encoding technologies in practical applications.

1) Classification Performance: Accuracy and Training Time and Sparsity

Employing different types of classifications and datasets in the evaluation of spike-based encoders is a valuable approach to assess their ability to extract and generalize sound features across various contexts. To evaluate the performance of the Spiketrum, Spectrogram, Lauscher, and MAP encoders, various types of classification tasks were conducted using four implemented classifiers: CNN, LSTM, RSNN, and aRSNN.

This multifaceted evaluation enables a comprehensive analysis of the benchmarked encoders and provides insights into their performance in different scenarios and their potential for handling diverse sound-related tasks. Fig. 4 presents the classification accuracy and the corresponding number of training epochs required to achieve the best accuracy for the benchmarked encoders across different implemented classifiers for the four experiments conducted. The four classification experiments encompassed sound classification based on split cross-validation, sound classification based on external dataset cross-validation, speaker identification, and sound clustering as described below:

a) Sound Classification with Split Cross-Validation:

In this task, we conducted a classification experiment with the spoken English digits dataset from the SHD dataset, containing 10 classes. The dataset was divided into training and testing subsets with an 80:20 ratio. We used hardware implementations of the Spiketrum (128 sps), Spectrogram, Lauscher, and MAP encoders to encode the SHD dataset. For the classification task, spiking classifiers utilized generated spikes, while non-spiking classifiers used generated codes. The

> REPLACE THIS LINE WITH YOUR MANUSCRIPT ID NUMBER (DOUBLE-CLICK HERE TO EDIT) <

training process involved the ADAM optimizer [18] with an initial learning rate of 10^{-3} , decreasing by 10^{-4} for each training epoch for non-spiking classifiers. Spiking classifiers adjusted the learning rate by 0.5 times the initial rate (10^{-2}) every 10 epochs for aRSNN and used a fixed rate of 5×10^{-4} for RSNN. Training spanned 100 epochs, with evaluations at every 10 epochs. Classifiers used the Categorical cross-entropy loss function, and input spikes were time-binned into 10 ms trains. The CNN and LSTM classifiers were equipped with a dropout layer featuring dropout rates of 0.5 and 0.3, respectively. The output layer, activated using the SoftMax function, had 10 nodes corresponding to the 10 classes. These training and configuration settings were consistently applied across all encoders and classifiers, ensuring a standardized evaluation procedure for fair comparison and performance analysis in the classification task. Findings demonstrate strong performance for Spiketrum, Lauscher, and MAP spike encoders across different classifiers, achieving a minimum test classification accuracy of 85% (Fig. 4-a). Spectrogram showed less competitive performance, especially in CNN testing. Among the classifiers used, the LSTM model notably outperformed others, attributed to its exceptional ability to capture long-term dependencies crucial for learning speech patterns. Overall, Spiketrum exhibited very competitive performance across all classifiers, achieving the fastest training time of 39 and 12 epochs over the LSTM classifier for software and hardware implementations, respectively.

b) Sound Classification with External Dataset Cross-Validation:

To assess the robustness of the extracted features and evaluate the generalization capability of the benchmarked encoders, we conducted an experiment where the four encoders were trained on the GSC2 dataset and then tested on the SHD digit dataset. The training set comprised 6000 samples from 10 classes, representing spoken English digits ranging from 0 to 9. The SHD test subset (see Methods for more details) was utilized to evaluate the performance of the encoders on this external dataset. As expected in a more challenging experiment, the results demonstrate lower classification accuracy for all encoders compared to the split cross-validation presented earlier, with the exception of Spectrogram, which shows a slight improvement in overall accuracy for both CNN and aRSNN. This observation could be attributed to the number of features available in the training dataset and the quality of its audio recordings. Among the classifiers, LSTM consistently achieves the best overall results, while RSNN experiences the largest drop in performance. Notably, the highest accuracy achieved, approximately 95%, was observed when LSTM was trained on Spiketrum and MAP encoded spikes. These results indicate that the classifiers' ability to generalize from one dataset to another may be influenced by the characteristics of the training dataset and the specific classifier being used. Furthermore, the time taken for the classifier to achieve the best accuracy seems to be similar across all encoders, with no significant differences or outliers in terms of peak training time. These findings highlight the significance of thoughtful dataset selection and the need to

carefully assess the generalization capabilities of the classifiers when applying spike-based encoders to different datasets.

c) Speaker Identification:

Speaker identification poses a unique challenge in classification tasks. In this experiment, we utilized audio samples from 12 different speakers available in the SHD dataset and employed all classifiers to identify individual speakers, while comparing the performance of different encoders. The SHD dataset was used, with 3890 samples allocated for the training subset and 1200 samples for the testing subset. To ensure fairness, we maintained an equal distribution of samples per speaker in the training set, with each contributing approximately 300 samples. The results depicted in (Fig. 4-c) highlight the performance of different encoders in speaker identification. Among them, the MAP encoder, when combined with the LSTM classifier, demonstrated the highest accuracy. This suggests that the spike patterns encoded by MAP are more distinct and distinguishable, enabling more accurate separation of speakers. In comparison, the Spiketrum hardware exhibited higher separability than the Lauscher encoder, making it a more suitable choice for tasks requiring clear speaker identification. The Spectrogram encoder had the lowest accuracy in speaker identification, suggesting it may not be the optimal choice. However, when combined with RSNN, it offers a fast solution with 20 epochs of training time and achieves a relatively good accuracy of 85%. These findings emphasize the importance of selecting the appropriate encoder based on the specific requirements, as different encoders have varying levels of separability and performance in this context.

d) Sound Clustering:

The experiment explores the capability of benchmarked spike encoders to differentiate between various sound types, including music, natural sounds, and speech (spoken digits or instructions). This unique classification task targets overarching categories rather than individual classes, utilizing a combined dataset synthesized from three different datasets: SHD (spoken English digits), MDB (samples of various musical instruments), and Natural Sounds from FSC22 (recordings of natural sounds). The combined dataset, with 3000 samples (2400 for training and 600 for testing), ensures equal representation of each sound cluster. Before encoding, all samples are resampled to 16 kHz.

Results reveal that all encoders achieve accuracy above 85% with relatively short training times, indicating that clustering is an easier task compared to classification. To evaluate classifier spiking activities, sparsity theory from [20] is employed, considering the total spikes and output channels for each encoder. Spiketrum (120 channels), Spectrogram (500), Lauscher (700), and MAP (820) are analyzed. Fig. 4-e compares encoder sparsity with classification accuracy, with Spiketrum's spike rate set to 128 sps. For RSNN, all encoders exhibit low sparsity (0.01 to 0.015), suggesting dense information representation. While Spiketrum hardware and Spectrogram achieve 89% and 85% accuracy, Lauscher trails slightly at 86%. Surprisingly, MAP outperforms others significantly at 99% accuracy. For aRSNN, higher sparsity

> REPLACE THIS LINE WITH YOUR MANUSCRIPT ID NUMBER (DOUBLE-CLICK HERE TO EDIT) <

(0.0455 to 0.1145) is observed, indicating a sparser representation. HW Spiketrum achieves 95% accuracy with approximately 0.0734 sparsity, SW Spiketrum reaches 98% accuracy and 0.0936 sparsity, Lauscher at 94% and 0.1145 sparsity, Spectrogram drops to 78% with 0.0455 sparsity, and MAP maintains 98% accuracy with approximately 0.1 sparsity. This suggests that higher sparsity doesn't necessarily lead to reduced accuracy, with Spiketrum and MAP demonstrating both high accuracy and moderate sparsity.

The number of spikes per sample varies significantly across encoders, impacting power consumption and hardware resource requirements. Spiketrum generates the fewest spikes (1,951 per sample), Lauscher has a higher rate (7,687), Spectrogram is lower (81), and MAP produces the highest (53,138). The sparsity aspect plays a crucial role in determining the practicality of spike-based encoders in terms of power consumption and hardware resources.

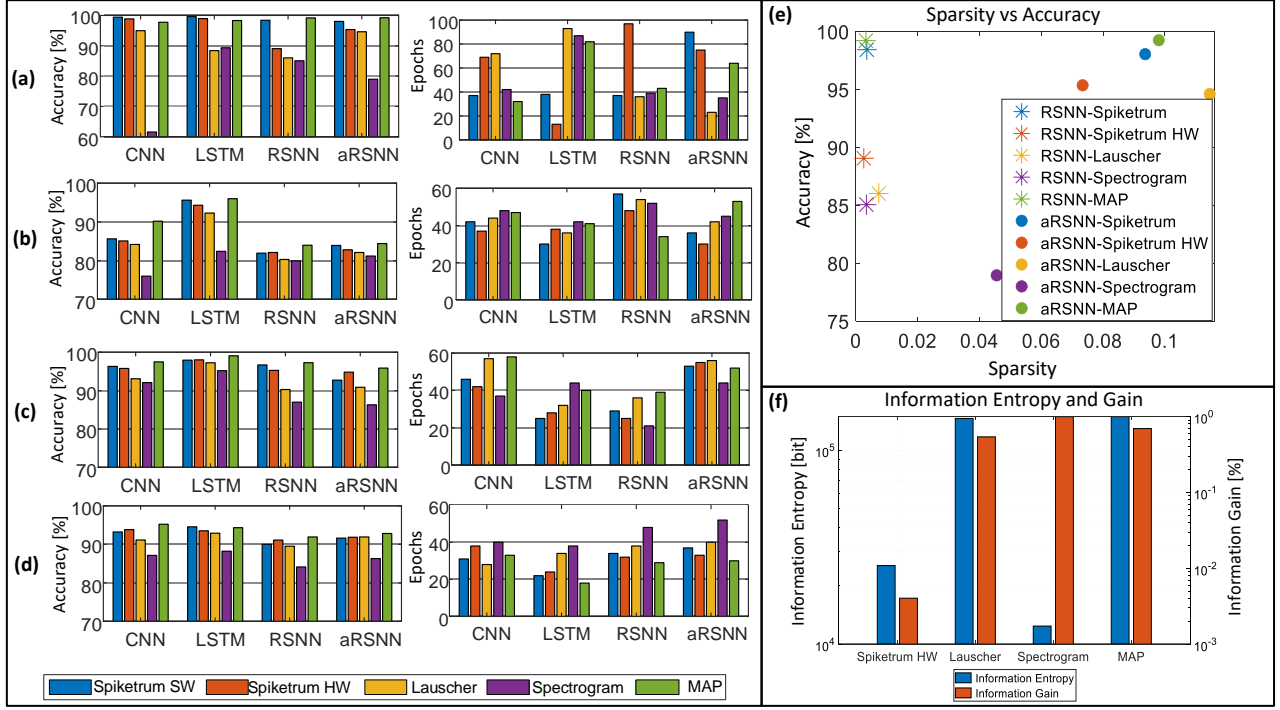


Fig. 4. Performance analysis of benchmarked encoders across sound classification and clustering tasks. Left plots display best test accuracy and epochs needed by each encoder for different classifiers to achieve the highest accuracy. Right plots show sparsity and entropy. (a) Sound Classification Split Cross-Validation (SHD dataset, 10 classes). (b) Sound Classification External Dataset Cross-Validation (GSC2 training, SHD testing). (c) Speaker Identification (SHD, 12 speakers). (d) Sound Clustering (SHD, GSC2, MDB). (e) Sparsity vs. accuracy for RSNN and aRSNN. (f) Demonstrates information entropy and gain (FFT-based) on SHD test subset for different encoders.

2) Entropy and Information gain

In this part, we aim to analyze the entropy of different benchmarked encoders, aiding the evaluation of their performance and determining their applicability across various use-cases. The test subset of the SHD dataset (See Methods for more details) is encoded by all encoders. Then, the information entropy and the information gain are estimated based on the FFT-based method proposed in [25] (see Methods for more details). Fig. 4-f presents the results of the estimated entropy and the information gain. Entropy analysis reveals varying levels of randomness and uncertainty among the benchmarked encoders. Lauscher and MAP exhibit higher entropy, indicating a higher information content encoded. However, Spiketrum demonstrates lower information redundancy, conveying a substantial amount of information with fewer spikes. Notably, the number of output channels plays a significant role, with MAP and Lauscher having a higher number of channels compared to Spiketrum and Spectrogram.

C. Hardware Resources and Power Efficiency of Encoders

This section examines the hardware efficiency and power usage of the spike-based benchmarked encoders which are crucial for practical deployment and real-world applications. For several use-cases, the hardware resources required to operate a spike-based encoder can significantly impact its applicability and feasibility, particularly in scenarios requiring real-time processing.

To conduct a fair and accurate comparison of the hardware resources and power consumption across various algorithms, a set of assumptions have been made. Firstly, all evaluations are executed using the same hardware and software tools. These include the XEM7310 Opal Kelly board featuring a Xilinx Artix-7 FPGA and Xilinx Vivado 2018.3 software. Secondly, computations solely relevant to the encoding scheme in use are taken into account in these estimations. I.e. early stages of neural and brain processing (including the brain stem and

> REPLACE THIS LINE WITH YOUR MANUSCRIPT ID NUMBER (DOUBLE-CLICK HERE TO EDIT) <

auditory cortex with efferent feedback) within the cochlea algorithm are not included in the assessments. Lastly, design and optimization methodologies are applied uniformly across all the encoder implementations, such as filtering using frequency-based convolution, pipelined architectures for optimized speed, etc. Fig. 5 compares hardware resources and power consumption for the discussed algorithms, offering insights crucial for real-world deployment, especially in low-resource scenarios. Notably, MAP's implementation on Artix-7 FPGA is infeasible due to its resource demands, requiring 5 times more BRAMs and 12 times more DSP slices than available. Lauscher also struggles with FPGA constraints, mainly due to substantial DSP slice needs. It's essential to note that Fig. 5 reflects MAP and Lauscher's resource and power requirements with partial algorithm implementations. Full implementations, with added complexities and higher resource demands, would pose even greater challenges to fit within low-power small-scale FPGAs while achieving comparable accuracies as presented in this paper.

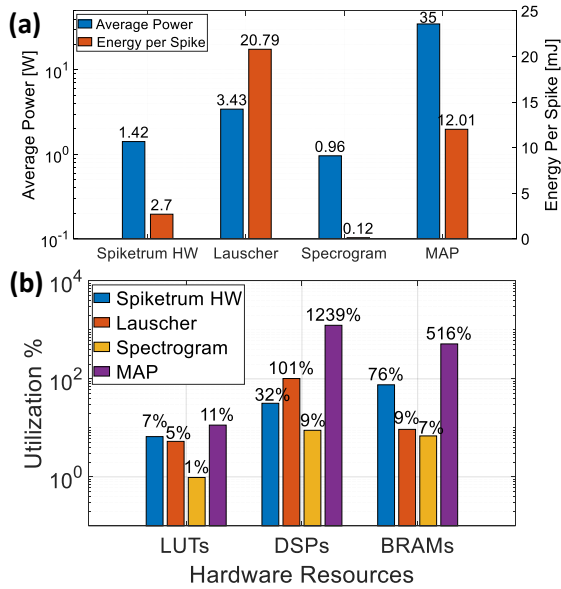


Fig. 5. Comparison of Power Consumption and Hardware Resources: (a) Average power and energy required to generate a spike for various encoders. (b) Hardware utilization estimation on Xilinx Artix-7 FPGA for benchmarked encoders. Power and resource requirements for algorithm processing blocks estimated using Xilinx Vivado 2018.3 tools.

V. DISCUSSION

Section IV A analyzes Spiketrum's hardware performance with various configurations and classifiers, focusing on the crucial spike rate parameter. Table 1 summarizes performance across different spike rates, with 128 sps as the reference point, emphasizing its impact on output quality, processing efficiency, power consumption, and resource utilization.

Section IV B benchmarks four spike-based encoders (Spiketrum, Spectrogram, Lauscher, and MAP), revealing their strengths and weaknesses. Section IV C delves into hardware resources and power efficiency, differentiating the encoders and offering guidance for real-world implementation decisions. Evaluation criteria encompass classification accuracy,

efficiency (evaluated through entropy and sparsity), and considerations of hardware resources and power consumption, providing a holistic view of encoder effectiveness. Experiments yield insights into the strengths, limitations, and potential advancements of these encoders, informing their applicability in spike-based encoding systems. Classification accuracy is pivotal, with CNN and LSTM consistently excelling, RSNN and aRSNN showing slightly lower accuracies, and MAP and Spiketrum demonstrating strong performance. LSTM excels in speaker identification and sound clustering, but challenges in generalizing to external datasets underscore the need for optimization.

Table II summarizes benchmarking results, featuring accuracy, best classifier, and training time for the four encoders. Bold highlighting indicates the best encoder, with a preference for faster architectures when accuracy is comparable. This aids in selecting the most suitable encoder-classifier combination, considering accuracy and efficiency for spike-based sound processing. Sparsity, measuring non-zero elements in spike-based encoding, varies among encoders, impacting classification accuracy and spike count per sample. Spiketrum stands out with competitive accuracy and a low average spike count, offering efficiency in computational load, energy consumption, and resource utilization for spike-based systems.

Entropy analysis indicates that Lauscher and MAP exhibit higher entropy values than Spiketrum and Spectrogram, suggesting their potential for capturing more information. However, Spiketrum stands out by maintaining high accuracy with lower redundancy, as reflected in its lower information gain compared to all other encoders. This suggests superior information compression, translating to more efficient computational resource use and reduced power consumption.

In hardware efficiency assessment, a crucial metric for encoding schemes, Spiketrum excels by achieving commendable accuracy with fewer resources compared to other encoders. In contrast, Lauscher and MAP demand significantly more hardware for similar accuracy, posing challenges for practical implementation. Spectrogram stands out with minimal resource requirements but lowest accuracy. Hence, Spiketrum emerges as an efficient choice for information encoding, offering impressive classification accuracy with minimal resource usage and low power consumption. It also strikes a balance by extracting both frequency and temporal features, generating a sparse, controllable spike train, which contributes to its efficiency in information processing. These qualities make it a favorable choice for spike-based encoding systems.

VI. CONCLUSION

In conclusion, this study thoroughly analyses four spike-based encoders, assessing classifier performance across various sound classification tasks, as well as evaluating the entropy and hardware efficiency of the encoders. The authors' hardware-implemented Spiketrum encoder emerges as a promising choice, demonstrating real-world potential and balancing classification performance, resource utilization, and efficiency. Lauscher and MAP achieve high accuracy but require more resources, while Spectrogram demands fewer resources with

> REPLACE THIS LINE WITH YOUR MANUSCRIPT ID NUMBER (DOUBLE-CLICK HERE TO EDIT) <

lower accuracy. This research enhances our understanding of spike encoding and its potential applications in sound classification and clustering. Future work may involve optimizing Spiketrum further and assessing its performance on larger datasets. Improving classification accuracy and efficiency in other hardware-efficient encoders, such as Spectrogram, is also a valuable avenue for exploration. This comprehensive study serves as a valuable resource for researchers and practitioners in spike-based processing, fostering advancements in algorithms and practical implementations.

TABLE II: Encoder Performance Across Classifiers and Experiments

Task	Encoder	Highest Accuracy [%]	Best Classifier	Training Time [no. epochs]
Sound Classification (split C-V)	Spiketrum HW	97	LSTM	39
	Lauscher	96	LSTM	37
	Spectrogram	95	LSTM	42
	MAP	99	LSTM	40
Sound Classification (external C-V)	Spiketrum HW	94	CNN	42
	Lauscher	93	LSTM	32
	Spectrogram	87	LSTM	43
	MAP	95	CNN	58
Speaker Identification	Spiketrum HW	99	LSTM	23
	Lauscher	95	LSTM	33
	Spectrogram	89	LSTM	38
	MAP	99	RSNN	29
Sound Clustering	Spiketrum HW	94	LSTM	12
	Lauscher	92	LSTM	91
	Spectrogram	82	LSTM	86
	MAP	96	LSTM	82

REFERENCES

- [1] J. Dennis, H. D. Tran, and H. Li, "Combining robust spike coding with spiking neural networks for sound event classification," in *2015 IEEE international conference on acoustics, speech and signal processing (ICASSP)*, 2015: IEEE, pp. 176-180.
- [2] R. Gütig and H. J. P. B. Sompolsky, "Time-warp-invariant neuronal processing," vol. 7, no. 7, p. e1000141, 2009.
- [3] P. B. Schafer and D. Z. J. N. c. Jin, "Noise-robust speech recognition through auditory feature detection and spike sequence decoding," vol. 26, no. 3, pp. 523-556, 2014.
- [4] M. Holmberg, *Speech encoding in the human auditory periphery: Modeling and quantitative assessment by means of automatic speech recognition*. VDI Verlag, 2009.
- [5] M. S. Zilany, I. C. Bruce, and L. H. J. T. J. o. t. A. S. o. A. Carney, "Updated parameters and expanded simulation options for a model of the auditory periphery," vol. 135, no. 1, pp. 283-286, 2014.
- [6] M. Rudnicki, O. Schoppe, M. Isik, F. Völk, W. J. C. Hemmert, and t. research, "Modeling auditory coding: from sound to spikes," vol. 361, no. 1, pp. 159-175, 2015.
- [7] P. G. Huajin Tang, Jayawan Wijekoon, MHD Anas Alsakkal, Ziming Wang, Jiangrong Shen, Rui Yan and and G. Pan, "Neuromorphic Auditory Perception by Neural Spiketrum," *IEEE Transactions on Emerging Topics in Computational Intelligence*, 2024, doi: <https://doi.org/10.48550/arXiv.2309.05430>.
- [8] M. A. Alsakkal, "Spiketrum: An FPGA-based Implementation of a Neuromorphic Cochlea," *IEEE Transactions on Circuits and Systems*, 2024, doi: <https://arxiv.org/abs/2405.15923>.
- [9] R. Meddis *et al.*, "A computer model of the auditory periphery and its application to the study of hearing," *Basic Aspects of Hearing*, pp. 11-20, 2013.
- [10] J. Dennis, T. H. Dat, and H. Li, "Combining robust spike coding with spiking neural networks for sound event classification," in *2015 IEEE international conference on acoustics, speech and signal processing (ICASSP)*, 2015: IEEE, pp. 176-180.
- [11] B. Cramer, Y. Stradmann, J. Schemmel, and F. Zenke, "The heidelberg spiking data sets for the systematic evaluation of spiking neural networks," *IEEE Transactions on Neural Networks and Learning Systems*, 2020.
- [12] E. A. Lopez-Poveda and R. Meddis, "A human nonlinear cochlear filterbank," *The Journal of the Acoustical Society of America*, vol. 110, no. 6, pp. 3107-3118, 2001.
- [13] R. Meddis, "Auditory-nerve first-spike latency and auditory absolute threshold: a computer model," *The Journal of the Acoustical Society of America*, vol. 119, no. 1, pp. 406-417, 2006.
- [14] R. Meddis, L. P. O'Mard, and E. A. Lopez-Poveda, "A computational algorithm for computing nonlinear auditory frequency selectivity," *The Journal of the Acoustical Society of America*, vol. 109, no. 6, pp. 2852-2861, 2001.
- [15] C. J. Sumner, E. A. Lopez-Poveda, L. P. O'Mard, and R. Meddis, "A revised model of the inner-hair cell and auditory-nerve complex," *The Journal of the Acoustical Society of America*, vol. 111, no. 5, pp. 2178-2188, 2002.
- [16] M. Abadi *et al.*, "Tensorflow: Large-scale machine learning on heterogeneous distributed systems," *arXiv preprint arXiv:1603.04467*, 2016.
- [17] F. Chollet, "Keras (2015)," ed, 2017.
- [18] D. P. Kingma and J. Ba, "Adam: A method for stochastic optimization," *arXiv preprint arXiv:1412.6980*, 2014.
- [19] Y. Su, K. Zhang, J. Wang, and K. Madani, "Environment sound classification using a two-stream CNN based on decision-level fusion," *Sensors*, vol. 19, no. 7, p. 1733, 2019.
- [20] B. Yin, F. Corradi, and S. M. Bohtë, "Effective and efficient computation with multiple-timescale spiking recurrent neural networks," in *International Conference on Neuromorphic Systems 2020*, 2020, pp. 1-8.
- [21] F. Zenke, "Spytorch," Online: <https://github.com/fzenke/spytorch>, 2019.
- [22] P. Warden, "Speech commands: A public dataset for single-word speech recognition," *Dataset available from http://download.tensorflow.org/data/speech_commands_v0*, vol. 1, 2017.
- [23] R. M. Bittner, J. Salamon, M. Tierney, M. Mauch, C. Cannam, and J. P. Bello, "Medleydb: A multitrack dataset for annotation-intensive mir research," in *ISMIR*, 2014, vol. 14, pp. 155-160.
- [24] M. Bandara, R. Jayasundara, I. Ariyaratne, D. Meedeniya, and C. Perera, "Forest sound classification dataset: Fsc22," *Sensors*, vol. 23, no. 4, p. 2032, 2023.
- [25] M. Crumiller, B. Knight, and E. Kaplan, "The measurement of information transmitted by a neural population: Promises and challenges," *Entropy*, vol. 15, no. 9, pp. 3507-3527, 2013.