Kronecker-Factored Approximate Curvature for Physics-Informed Neural Networks

Felix Dangel*

Vector Institute
Toronto
Canada
fdangel@vectorinstitute.ai

Johannes Müller*

Chair of Mathematics of Information Processing RWTH Aachen University Aachen, Germany mueller@mathc.rwth-aachen.de

Marius Zeinhofer*

Seminar for Applied Mathematics, ETH Zürich, Department of Nuclear Medicine, University Hospital Freiburg marius.zeinhofer@uniklinik-freiburg.de

Abstract

Physics-informed neural networks (PINNs) are infamous for being hard to train. Recently, second-order methods based on natural gradient and Gauss-Newton methods have shown promising performance, improving the accuracy achieved by first-order methods by several orders of magnitude. While promising, the proposed methods only scale to networks with a few thousand parameters due to the high computational cost to evaluate, store, and invert the curvature matrix. We propose Kronecker-factored approximate curvature (KFAC) for PINN losses that greatly reduces the computational cost and allows scaling to much larger networks. Our approach goes beyond the established KFAC for traditional deep learning problems as it captures contributions from a PDE's differential operator that are crucial for optimization. To establish KFAC for such losses, we use Taylor-mode automatic differentiation to describe the differential operator's computation graph as a forward network with shared weights. This allows us to apply KFAC thanks to a recently developed general formulation for networks with weight sharing. Empirically, we find that our KFAC-based optimizers are competitive with expensive second-order methods on small problems, scale more favorably to higher-dimensional neural networks and PDEs, and consistently outperform first-order methods and LBFGS.

1 Introduction

Neural network-based approaches to numerically solve partial differential equations (PDEs) are growing at an unprecedented speed. The idea to train network parameters to minimize the residual of a PDE traces back to at least Dissanayake & Phan-Thien [15], Lagaris et al. [28], but was only recently popularized under the name *deep Galerkin method* (DGM) and *Physics-informed neural networks* (PINNs) through the works of Sirignano & Spiliopoulos [52], Raissi et al. [50]. PINNs are arguably one of the most popular network-based approaches to the numerical solution of PDEs as they are easy to implement, seamlessly incorporate measurement data, and promise to work well in high dimensions. Despite their immense popularity, PINNs are notoriously difficult to optimize [57] and fail to provide satisfactory accuracy when trained with first-order methods, even for simple problems [64, 41]. Recently, second-order methods that use the function space geometry to design preconditioners

^{*}Equal contribution

have shown remarkable promise in addressing the training difficulties of PINNs [64, 41, 14, 24, 42]. However, these methods require solving a linear system in the network's high-dimensional parameter space at cubic computational iteration cost, which prohibits scaling such approaches. To address this, we build on the idea of Kronecker-factored approximate curvature (KFAC) and apply it to Gauss-Newton matrices of PINN losses which greatly reduces the computational cost:

- We use higher-order forward (Taylor) mode automatic differentiation to interpret the computation graph of a network's input derivatives as a larger net with weight sharing (§3.1).
- We use this weight sharing view to propose KFAC for Gauss-Newton matrices of objectives with differential operators, like PINN losses (§3.3 and eq. (14)). Thanks to the generality of Taylor-mode and KFAC for weight sharing layers [17], our approach is widely applicable.
- We show that, for specific differential operators, the weight sharing in Taylor-mode can be further reduced by absorbing the reduction of partial derivatives into the forward propagation, producing a more efficient scheme. For the prominent example of the Laplace operator, this recovers and generalizes the *forward Laplacian* framework [29] (§3.2 and eq. (9)).
- Empirically, we find that our KFAC-based optimizers are competitive with expensive secondorder methods on small problems, scale more favorably to higher-dimensional neural networks and PDEs, and consistently outperform first-order methods and LBFGS (§4).

Related work Various approaches were developed to improve the optimization of PINNs such as adaptive re-weighting of loss terms [57, 56, 59], different sampling strategies for discretizing the loss [34, 43, 13, 63, 58, 61], and curriculum learning [26, 58]. While LBFGS is known to improve upon first-order optimizers [35], recently, other second-order methods that design meaningful preconditioners that respect the problem's geometry have significantly outperformed it [64, 41, 14, 33, 24, 7, 62]. Müller & Zeinhofer [42] provide a unified view on these approaches which greatly improve the accuracy of PINNs, but come with a significant per-iteration cost as one needs to solve a linear system in the network's high-dimensional parameter space, which is only feasible for small networks when done naively. One approach is to use matrix-free methods to approximately compute Gauss-Newton directions by introducing an inner optimization loop, see [51, 36] for supervised learning problems and [64, 4, 24, 62] for PINNs. Instead, our KFAC-based approach uses an explicit structured curvature representation which can be updated over iterations and inverted more cheaply.

We build on the literature on Kronecker-factored approximate curvature (KFAC), which was initially introduced in Heskes [22], Martens [36] as an approximation of the per-layer Fisher matrix to perform approximate natural gradient descent. Later, KFAC was extended to convolutional [20], recurrent [39], attention [47, 44, 21], and recently to general linear layers with weight sharing [17]. These works do not address preconditioners for losses with contributions from differential operators, as is the case for PINN losses. Our interpretation via Taylor-mode makes the computation graph of such losses explicit, and allows us to establish KFAC based on its generalization to linear weight sharing layers [17].

2 Background

For simplicity, we present our approach for multi-layer perceptrons (MLPs) consisting of fully-connected and element-wise activation layers. However, the generality of Taylor-mode automatic differentiation and KFAC for linear layers with weight sharing allows our KFAC to be applied to such layers (e.g. fully-connected, convolution, attention) in arbitrary neural network architectures.

Flattening & Derivatives We vectorize matrices using the *first-index-varies-fastest* convention, i.e. column-stacking (row index varies first, column index varies second) and denote the corresponding flattening operation by vec. This allows to reduce derivatives of matrix- or tensor-valued objects back to the vector case by flattening a function's input and output before differentiation. The Jacobian of a vector-to-vector function $a \mapsto b(a)$ has entries $[J_a b]_{i,j} = \frac{\partial b_i}{\partial a_j}$. For a matrix-to-matrix function $A \mapsto B(A)$, the Jacobian is $J_A B = J_{\text{vec} A} \text{ vec } B$. A useful property of vec is $\text{vec}(AXB) = (B^\top \otimes A) \text{ vec } X$ for matrices A, X, B which implies $J_X(AXB) = B^\top \otimes A$.

Sequential neural nets Consider a sequential neural network $u_{\boldsymbol{\theta}} = f_{\boldsymbol{\theta}^{(L)}} \circ f_{\boldsymbol{\theta}^{(L-1)}} \circ \ldots \circ f_{\boldsymbol{\theta}^{(1)}}$ of depth $L \in \mathbb{N}$. It consists of layers $f_{\boldsymbol{\theta}^{(l)}} \colon \mathbb{R}^{h^{(l-1)}} \to \mathbb{R}^{h^{(l)}}$, $\boldsymbol{z}^{(l-1)} \mapsto \boldsymbol{z}^{(l)} = f_{\boldsymbol{\theta}^{(l)}}(\boldsymbol{z}^{(l-1)})$ with

trainable parameters $\boldsymbol{\theta}^{(l)} \in \mathbb{R}^{p^{(l)}}$ that transform an input $\boldsymbol{z}^{(0)} \coloneqq \boldsymbol{x} \in \mathbb{R}^{d:=h^{(0)}}$ into a prediction $u_{\boldsymbol{\theta}}(\boldsymbol{x}) = \boldsymbol{z}^{(L)} \in \mathbb{R}^{h^{(L)}}$ via intermediate representations $\boldsymbol{z}^{(l)} \in \mathbb{R}^{h^{(l)}}$. In the context of PINNs, we use networks with scalar outputs $(h^{(L)} = 1)$ and denote the concatenation of all parameters by $\boldsymbol{\theta} = (\boldsymbol{\theta}^{(1)\top}, \dots, \boldsymbol{\theta}^{(L)\top})^{\top} \in \mathbb{R}^{D}$. A common choice is to alternate fully-connected and activation layers. Linear layers map $\boldsymbol{z}^{(l-1)} \mapsto \boldsymbol{z}^{(l)} = \boldsymbol{W}^{(l)} \boldsymbol{z}^{(l-1)}$ using a weight matrix $\boldsymbol{W}^{(l)} = \text{vec}^{-1} \boldsymbol{\theta}^{(l)} \in \mathbb{R}^{h^{(l)} \times h^{(l-1)}}$ (bias terms can be added as an additional column and by appending a 1 to the input). Activation layers map $\boldsymbol{z}^{(l-1)} \mapsto \boldsymbol{z}^{(l)} = \sigma(\boldsymbol{z}^{(l-1)})$ element-wise for a (typically smooth) $\sigma \colon \mathbb{R} \to \mathbb{R}$.

2.1 Energy Natural Gradients for Physics-Informed Neural Networks

Let us consider a domain $\Omega \subseteq \mathbb{R}^d$ and the partial differential equation

$$\mathcal{L}u = f \quad \text{in } \Omega, \qquad u = q \quad \text{on } \partial\Omega,$$

with right-hand side f, boundary data g and a differential operator \mathcal{L} , e.g. the negative Laplacian $-\mathcal{L}u = \Delta_{\boldsymbol{x}}u = \sum_{i=1}^d \partial_{x_i}^2 u$. We parametrize u with a neural net and train its parameters $\boldsymbol{\theta}$ to minimize the loss

$$L(\boldsymbol{\theta}) = \frac{1}{2N_{\Omega}} \sum_{n=1}^{N_{\Omega}} (\mathcal{L}u_{\boldsymbol{\theta}}(\boldsymbol{x}_n) - f(\boldsymbol{x}_n))^2 + \frac{1}{2N_{\partial\Omega}} \sum_{n=1}^{N_{\partial\Omega}} (u_{\boldsymbol{\theta}}(\boldsymbol{x}_n^{\mathsf{b}}) - g(\boldsymbol{x}_n^{\mathsf{b}}))^2$$

$$=: L_{\Omega}(\boldsymbol{\theta}) + L_{\partial\Omega}(\boldsymbol{\theta})$$
(1)

with points $\{x_n \in \Omega\}_{n=1}^{N_{\Omega}}$ from the domain's interior, and points $\{x_n^b \in \partial \Omega\}_{n=1}^{N_{\partial \Omega}}$ on its boundary.

First-order optimizers like gradient descent and Adam struggle at producing satisfactory solutions when used to train PINNs [9]. Instead, function space-inspired second-order methods have lately shown promising results [42]. We focus on *energy natural gradient descent (ENGD [41])* which—applied to PINN objectives like (1)—corresponds to the Gauss-Newton method [6, Chapter 6.3]. ENGD mimics Newton's method *in function space* up to a projection onto the model's tangent space and a discretization error that vanishes quadratically in the step size, thus providing locally optimal residual updates. Alternatively, the Gauss-Newton method can be motivated from the standpoint of operator preconditioning, where the Gauss-Newton matrix leads to optimal conditioning of the problem [14].

Natural gradient methods perform parameter updates via a preconditioned gradient descent scheme $\theta \leftarrow \theta - \alpha G(\theta)^+ \nabla L(\theta)$, where $G(\theta)^+$ denotes the pseudo-inverse of a suitable *Gramian matrix* $G(\theta) \in \mathbb{R}^{D \times D}$ and α is a step size. ENGD for the PINN loss (1) uses the Gramian

$$G(\boldsymbol{\theta}) = \frac{1}{N_{\Omega}} \sum_{n=1}^{N_{\Omega}} \left(J_{\boldsymbol{\theta}} \mathcal{L} u_{\boldsymbol{\theta}}(\boldsymbol{x}_n) \right)^{\top} J_{\boldsymbol{\theta}} \mathcal{L} u_{\boldsymbol{\theta}}(\boldsymbol{x}_n) + \frac{1}{N_{\partial \Omega}} \sum_{n=1}^{N_{\partial \Omega}} \left(J_{\boldsymbol{\theta}} u_{\boldsymbol{\theta}}(\boldsymbol{x}_n^{\mathsf{b}}) \right)^{\top} J_{\boldsymbol{\theta}} u_{\boldsymbol{\theta}}(\boldsymbol{x}_n^{\mathsf{b}})$$

$$=: G_{\Omega}(\boldsymbol{\theta}) + G_{\partial \Omega}(\boldsymbol{\theta}).$$
(2)

(2) is the Gauss-Newton matrix of the residual $r(\boldsymbol{\theta}) = (r_{\Omega}(\boldsymbol{\theta})^{\top}/\sqrt{N_{\Omega}}, r_{\partial\Omega}(\boldsymbol{\theta})^{\top}/\sqrt{N_{\partial\Omega}})^{\top} \in \mathbb{R}^{N_{\Omega}+N_{\partial\Omega}}$ with interior and boundary residuals $r_{\Omega,n}(\boldsymbol{\theta}) = \mathcal{L}u_{\boldsymbol{\theta}}(\boldsymbol{x}_n) - f(\boldsymbol{x}_n)$ and $r_{\partial\Omega,n}(\boldsymbol{\theta}) = u_{\boldsymbol{\theta}}(\boldsymbol{x}_n^{\mathrm{b}}) - g(\boldsymbol{x}_n^{\mathrm{b}})$.

2.2 Kronecker-factored Approximate Curvature

We review Kronecker-factored approximate curvature (KFAC) which was introduced by Heskes [22], Martens & Grosse [38] in the context of maximum likelihood estimation to approximate the per-layer Fisher information matrix by a Kronecker product to speed up approximate natural gradient descent [1]. The Fisher associated with the loss $1/2N\sum_{n=1}^{N}\|u_{\theta}(\boldsymbol{x}_n)-y_n\|_2^2$ with targets $y_n \in \mathbb{R}$ is

$$\boldsymbol{F}(\boldsymbol{\theta}) = \frac{1}{N} \sum_{n=1}^{N} \left(\mathbf{J}_{\boldsymbol{\theta}} u_{\boldsymbol{\theta}}(\boldsymbol{x}_n) \right)^{\top} \mathbf{J}_{\boldsymbol{\theta}} u_{\boldsymbol{\theta}}(\boldsymbol{x}_n) = \frac{1}{N} \sum_{n=1}^{N} \left(\mathbf{J}_{\boldsymbol{\theta}} u_n \right)^{\top} \mathbf{J}_{\boldsymbol{\theta}} u_n \quad \in \mathbb{R}^{D \times D} ,$$
 (3)

where $u_n = u_{\theta}(x_n)$, and it coincides with the classical Gauss-Newton matrix [37]. The established KFAC approximates (3). While the boundary Gramian $G_{\partial\Omega}(\theta)$ has the same structure as $F(\theta)$, the interior Gramian $G_{\Omega}(\theta)$ does not as it involves derivative rather than function evaluations of the net.

²The second regression loss can also include other constraints like measurement data.

KFAC tackles the Fisher's per-layer block diagonal, $F(\theta) \approx \operatorname{diag}(F^{(1)}(\theta), \dots, F^{(L)}(\theta))$ with $F^{(l)}(\theta) = \frac{1}{N} \sum_{n=1}^{N} (\mathbf{J}_{\boldsymbol{\theta}^{(l)}} u_n)^{\top} \mathbf{J}_{\boldsymbol{\theta}^{(l)}} u_n \in \mathbb{R}^{p^{(l)} \times p^{(l)}}$. For a fully-connected layer's block, let's examine the term $\mathbf{J}_{\boldsymbol{\theta}^{(l)}} u_{\boldsymbol{\theta}}(\boldsymbol{x})$ from Equation (3) for a fixed data point. The layer parameters $\boldsymbol{\theta}^{(l)} = \operatorname{vec} \boldsymbol{W}^{(l)}$ enter the computation via $\boldsymbol{z}^{(l)} = \boldsymbol{W}^{(l)} \boldsymbol{z}^{(l-1)}$ and we have $\mathbf{J}_{\boldsymbol{W}^{(l)}} \boldsymbol{z}^{(l)} = \boldsymbol{z}^{(l-1)^{\top}} \otimes \boldsymbol{I}$ [e.g. 10]. Further, the chain rule gives the decomposition $\mathbf{J}_{\boldsymbol{W}^{(l)}} u = (\mathbf{J}_{\boldsymbol{z}^{(l)}} u) \mathbf{J}_{\boldsymbol{W}^{(l)}} \boldsymbol{z}^{(l)} = \boldsymbol{z}^{(l-1)^{\top}} \otimes \mathbf{J}_{\boldsymbol{z}^{(l)}} u$. Inserting into $F^{(l)}(\theta)$, summing over data points, and using the expectation approximation $\sum_{n} \boldsymbol{A}_{n} \otimes \boldsymbol{B}_{n} \approx N^{-1}(\sum_{n} \boldsymbol{A}_{n}) \otimes (\sum_{n} \boldsymbol{B}_{n})$ from Martens & Grosse [38], we obtain the KFAC approximation for linear layers in supervised square loss regression with a network's output,

$$\boldsymbol{F}^{(l)}(\boldsymbol{\theta}) \approx \underbrace{\left(\frac{1}{N} \sum_{n=1}^{N} \boldsymbol{z}_{n}^{(l-1)} \boldsymbol{z}_{n}^{(l-1)^{\top}}\right)}_{=:\boldsymbol{A}^{(l)} \in \mathbb{R}^{h^{(l-1)} \times h^{(l-1)}}} \otimes \underbrace{\left(\frac{1}{N} \sum_{n=1}^{N} \left(\mathbf{J}_{\boldsymbol{z}^{(l)}} u_{n}\right)^{\top} \mathbf{J}_{\boldsymbol{z}^{(l)}} u_{n}\right)}_{=:\boldsymbol{B}^{(l)} \in \mathbb{R}^{h^{(l)} \times h^{(l)}}}.$$
(4)

It is cheap to store and invert by inverting the two Kronecker factors.

3 Kronecker-Factored Approximate Curvature for PINNs

ENGD's Gramian is a sum of PDE and boundary Gramians, $G(\theta) = G_{\Omega}(\theta) + G_{\partial\Omega}(\theta)$. We will approximate each Gramian separately with a block diagonal matrix with Kronecker-factored blocks, $G_{\bullet}(\theta) \approx \operatorname{diag}(G_{\bullet}^{(1)}(\theta), \ldots, G_{\bullet}^{(L)}(\theta))$ for $\bullet \in \{\Omega, \partial\Omega\}$ with $G_{\bullet}^{(l)}(\theta) \approx A_{\bullet}^{(l)} \otimes B_{\bullet}^{(l)}$. For the boundary Gramian $G_{\partial\Omega}(\theta)$, we can re-use the established KFAC from Equation (4) as its loss corresponds to regression over the network's output. The interior Gramian $G_{\Omega}(\theta)$, however, involves PDE terms in the form of network derivatives and therefore *cannot* be approximated with the existing KFAC. It requires a new approximation that we develop here for the running example of the Poisson equation and more general PDEs (Equations (9) and (14)). To do so, we need to make the dependency between the weights and the differential operator $\mathcal{L}u$ explicit. We use Taylor-mode automatic differentiation to express this computation of higher-order derivatives as forward passes of a larger net with shared weights, for which we then propose a Kronecker-factored approximation, building on KFAC's recently-proposed generalization to linear layers with weight sharing [17].

3.1 Higher-order Forward Mode Automatic Differentiation as Weight Sharing

Here, we review higher-order forward mode, also known as *Taylor-mode*, automatic differentiation [19, 18, 3, tutorial in §C]. Many PDEs only incorporate first- and second-order partial derivatives and we focus our discussion on second-order Taylor-mode for MLPs to keep the presentation light. However, one can treat higher-order PDEs and arbitrary network architectures completely analogously.

Taylor-mode propagates directional (higher-order) derivatives. We now recap the forward propagation rules for MLPs consisting of fully-connected and element-wise activation layers. Our goal is to evaluate first-and second-order partial derivatives of the form $\partial_{x_i} u, \partial^2_{x_i, x_j} u$ for $i, j = 1, \ldots, d$. At the first layer, set $\boldsymbol{z}^{(0)} = \boldsymbol{x} \in \mathbb{R}^d, \partial_{x_i} \boldsymbol{z}^{(0)} = \boldsymbol{e}_i \in \mathbb{R}^d$, i.e., the i-th basis vector and $\partial^2_{x_i, x_j} \boldsymbol{z}^{(0)} = \boldsymbol{0} \in \mathbb{R}^d$.

For a linear layer $f_{\boldsymbol{\theta}^{(l)}}(z^{(l-1)}) = \boldsymbol{W}^{(l)}z^{(l-1)}$, applying the chain rule yields the propagation rule

$$z^{(l)} = W^{(l)} z^{(l-1)} \in \mathbb{R}^{h^{(l)}},$$
 (5a)

$$\partial_{x_i} \boldsymbol{z}^{(l)} = \boldsymbol{W}^{(l)} \partial_{x_i} \boldsymbol{z}^{(l-1)} \in \mathbb{R}^{h^{(l)}},$$
 (5b)

$$\partial_{x_i,x_j}^2 \mathbf{z}^{(l)} = \mathbf{W}^{(l)} \partial_{x_i,x_j}^2 \mathbf{z}^{(l-1)} \in \mathbb{R}^{h^{(l)}}$$
 (5c)

The propagation rule through a nonlinear element-wise activation layer $z^{(l-1)} \mapsto \sigma(z^{(l-1)})$ is

$$\boldsymbol{z}^{(l)} = \sigma(\boldsymbol{z}^{(l-1)}) \quad \in \mathbb{R}^{h^{(l)}}, \tag{6a}$$

$$\partial_{x_i} \mathbf{z}^{(l)} = \sigma'(\mathbf{z}^{(l-1)}) \odot \partial_{x_i} \mathbf{z}^{(l-1)} \in \mathbb{R}^{h^{(l)}}, \tag{6b}$$

$$\partial_{x_i,x_j}^2 \boldsymbol{z}^{(l)} = \partial_{x_i} \boldsymbol{z}^{(l-1)} \odot \sigma''(\boldsymbol{z}^{(l-1)}) \odot \partial_{x_j} \boldsymbol{z}^{(l-1)} + \sigma'(\boldsymbol{z}^{(l-1)}) \odot \partial_{x_i,x_j}^2 \boldsymbol{z}^{(l-1)} \quad \in \mathbb{R}^{h^{(l)}} \,. \quad (6c)$$

Forward Laplacian For differential operators of special structure, we can fuse the Taylor-mode forward propagation of individual directional derivatives in Equations (5) and (6) and obtain a more efficient computation. E.g., to compute not the full Hessian but only the Laplacian, we can simplify the forward pass, which yields the *forward Laplacian* framework of Li et al. [29]. To the best of our knowledge, this connection has not been pointed out in the literature. Concretely, by summing (5c) and (6c) over i = j, we obtain the Laplacian forward pass for linear and activation layers

$$\Delta_{\boldsymbol{x}} \boldsymbol{z}^{(l)} = \boldsymbol{W}^{(l)} \Delta_{\boldsymbol{x}} \boldsymbol{z}^{(l-1)} \in \mathbb{R}^{h^{(l)}}, \tag{7a}$$

$$\Delta_{\boldsymbol{x}} \boldsymbol{z}^{(l)} = \sigma'(\boldsymbol{z}^{(l-1)}) \odot \Delta_{\boldsymbol{x}} \boldsymbol{z}^{(l-1)} + \sum_{i=1}^{d} \sigma''(\boldsymbol{z}^{(l-1)}) \odot (\partial_{x_i} \boldsymbol{z}^{(l-1)})^{\odot 2} \quad \in \mathbb{R}^{h^{(l)}}. \tag{7b}$$

This reduces computational cost, but is restricted to PDEs that involve second-order derivatives only via the Laplacian, or a partial Laplacian over a sub-set of input coordinates (e.g. heat equation, §4). For a more general second-order linear PDE operator $\mathcal{L} = \sum_{i,j=1}^d c_{i,j} \partial_{x_i,x_j}^2$, the forward pass for a linear layer is $\mathcal{L}z^{(l)} = \mathbf{W}^{(l)}\mathcal{L}z^{(l-1)} \in \mathbb{R}^{h^{(l)}}$, generalizing (7a), and similarly for Equation (7b)

$$\mathcal{L}oldsymbol{z}^{(l)} = \sigma'(oldsymbol{z}^{(l-1)}) \odot \mathcal{L}oldsymbol{z}^{(l-1)} + \sum_{i \ j=1}^d c_{i,j} \sigma''(oldsymbol{z}^{(l-1)}) \odot \partial_{x_i} oldsymbol{z}^{(l-1)} \odot \partial_{x_j} oldsymbol{z}^{(l-1)} \quad \in \mathbb{R}^{h^{(l)}} \,,$$

see §C.3 for details. This is different from [30], which transforms the input space such that the coefficients are diagonal with entries $\{0, \pm 1\}$, reducing the computation to two forward Laplacians.

Importantly, the computation of higher-order derivatives for linear layers boils down to a forward pass through the layer with weight sharing over the different partial derivatives (Equation (5)), and weight sharing can potentially be reduced depending on the differential operator's structure (Equation (7a)). Therefore, we can use the concept of KFAC in the presence of weight sharing to derive a principled Kronecker approximation for Gramians containing differential operator terms.

3.2 KFAC for Gauss-Newton Matrices with the Laplace Operator

Let's consider the Poisson equation's interior Gramian block for a linear layer (suppressing Ω in N_{Ω})

$$\boldsymbol{G}_{\Omega}^{(l)}(\boldsymbol{\theta}) = \frac{1}{N} \sum_{n=1}^{N} \left(\mathbf{J}_{\boldsymbol{W}^{(l)}} \Delta_{\boldsymbol{x}} u_n \right)^{\top} \mathbf{J}_{\boldsymbol{W}^{(l)}} \Delta_{\boldsymbol{x}} u_n.$$

Because we made the Laplacian computation explicit through Taylor-mode autodiff (§3.1, specifically Equation (7a)), we can stack all output vectors that share the layer's weight into a matrix $\boldsymbol{Z}_n^{(l)} \in \mathbb{R}^{h^{(l)} \times S}$ with S = d+2 and columns $\boldsymbol{Z}_{n,1}^{(l)} = \boldsymbol{z}_n^{(l)}, \boldsymbol{Z}_{n,2}^{(l)} = \partial_{x_1} \boldsymbol{z}_n^{(l)}, \ldots, \boldsymbol{Z}_{n,1+d}^{(l)} = \partial_{x_d} \boldsymbol{z}_n^{(l)}$, and $\boldsymbol{Z}_{n,2+d}^{(l)} = \Delta_{\boldsymbol{x}} \boldsymbol{z}_n^{(l)}$ (likewise $\boldsymbol{Z}_n^{(l-1)} \in \mathbb{R}^{h^{(l-1)} \times S}$ for the layer inputs), then apply the chain rule

$$\mathbf{J}_{\boldsymbol{W}^{(l)}}\Delta_{\boldsymbol{x}}u_n = (\mathbf{J}_{\boldsymbol{Z}_n^{(l)}}\Delta_{\boldsymbol{x}}u_n)\mathbf{J}_{\boldsymbol{W}^{(l)}}\boldsymbol{Z}_n^{(l)} = \sum_{s=1}^S\underbrace{\boldsymbol{Z}_{n,s}^{(l-1)}}_{\in\mathbb{R}^{h^{(l-1)}}}^\top \otimes \underbrace{\mathbf{J}_{\boldsymbol{Z}_{n,s}^{(l)}}\Delta_{\boldsymbol{x}}u_n}_{=:\boldsymbol{g}_{n,s}^{(l)}\in\mathbb{R}^{h^{(l)}}},$$

which has a structure similar to the Jacobian in $\S 2.2$, but with an additional sum over the S shared vectors. With that, we can now express the exact interior Gramian for a layer as

$$G_{\Omega}^{(l)}(\boldsymbol{\theta}) = \frac{1}{N} \sum_{n=1}^{N} \sum_{s=1}^{S} \sum_{s'=1}^{S} Z_{n,s}^{(l-1)} Z_{n,s'}^{(l-1)\top} \otimes \boldsymbol{g}_{n,s}^{(l)} \boldsymbol{g}_{n,s'}^{(l)\top}.$$
 (8)

Next, we want to approximate Equation (8) with a Kronecker product. To avoid introducing a new convention, we rely on the KFAC approximation for linear layers with weight sharing developed by Eschenhagen et al. [17]—specifically, the approximation called *KFAC-expand*. This drops all terms with $s \neq s'$, then applies the expectation approximation from §2.2 over the batch and shared axes:

KFAC for the Gauss-Newton matrix of a Laplace operator

$$\boldsymbol{G}_{\Omega}^{(l)}(\boldsymbol{\theta}) \approx \left(\frac{1}{NS} \sum_{n,s=1}^{N,S} \boldsymbol{Z}_{n,s}^{(l-1)} \boldsymbol{Z}_{n,s}^{(l-1)^{\top}}\right) \otimes \left(\frac{1}{N} \sum_{n,s=1}^{N,S} \boldsymbol{g}_{n,s}^{(l)} \boldsymbol{g}_{n,s}^{(l)^{\top}}\right) =: \boldsymbol{A}_{\Omega}^{(l)} \otimes \boldsymbol{B}_{\Omega}^{(l)} \quad (9)$$

3.3 KFAC for Generalized Gauss-Newton Matrices Involving General PDE Terms

To generalize the previous section, let's consider the general M-dimensional PDE system of order k,

$$\Psi(u, D_{\boldsymbol{x}}u, \dots, D_{\boldsymbol{x}}^k u) = \mathbf{0} \in \mathbb{R}^M, \tag{10}$$

where $D_{\boldsymbol{x}}^m u$ collects all partial derivatives of order m. For $m \in \{0,\dots,k\}$ there are $S_m = \binom{d+m-1}{d-1}$ independent partial derivatives and the total number of independent derivatives is $S := \sum_{m=0}^k S_m = \binom{d+k}{k}$. Ψ is a smooth mapping from all partial derivatives to \mathbb{R}^M , $\Psi \colon \mathbb{R}^S \to \mathbb{R}^M$. To construct a PINN loss for Equation (10), we feed the residual $\boldsymbol{r}_{\Omega,n}(\boldsymbol{\theta}) := \Psi(u_{\boldsymbol{\theta}}(\boldsymbol{x}_n), D_{\boldsymbol{x}} u_{\boldsymbol{\theta}}(\boldsymbol{x}_n), \dots, D_{\boldsymbol{x}}^k u_{\boldsymbol{\theta}}(\boldsymbol{x}_n)) \in \mathbb{R}^M$ where $D_{\boldsymbol{x}}^m u_{\boldsymbol{\theta}}(\boldsymbol{x}_n) \in \mathbb{R}^{d \times S_m}$ into a smooth convex criterion function $\ell \colon \mathbb{R}^M \to \mathbb{R}$,

$$L_{\Omega}(\boldsymbol{\theta}) := \frac{1}{N} \sum_{n=1}^{N} \ell(\boldsymbol{r}_{\Omega,n}(\boldsymbol{\theta})). \tag{11}$$

The generalized Gauss-Newton (GGN) matrix [51] is the Hessian of $L_{\Omega}(\theta)$ when the residual is linearized w.r.t. θ before differentiation. It is positive semi-definite and has the form

$$G_{\Omega}(\boldsymbol{\theta}) := \frac{1}{N} \sum_{n=1}^{N} \left(J_{\boldsymbol{\theta}} \boldsymbol{r}_{\Omega,n}(\boldsymbol{\theta}) \right)^{\top} \boldsymbol{\Lambda}(\boldsymbol{r}_{\Omega,n}) \left(J_{\boldsymbol{\theta}} \boldsymbol{r}_{\Omega,n}(\boldsymbol{\theta}) \right) , \qquad (12)$$

with $\Lambda(r) := \nabla_r^2 \ell(r) \in \mathbb{R}^{M \times M} \succ 0$ the criterion's Hessian, e.g. $\ell(r) = 1/2 ||r||_2^2$ and $\Lambda(r) = I_M$. Generalizing the second-order Taylor-mode from §3.1 to higher orders for the linear layer, we find

$$D_{m}^{m} \mathbf{z}^{(l)} = \mathbf{W}^{(l)} D_{m}^{m} \mathbf{z}^{(l-1)} \qquad \in \mathbb{R}^{h^{(l)} \times S_{m}}$$
(13)

for any m. Hence, we can derive a forward propagation for the required derivatives where a linear layer processes at most S vectors 3 , i.e. the linear layer's weight is shared over the matrices $D_{\boldsymbol{x}}^0 \boldsymbol{z}^{(l-1)} := \boldsymbol{z}^{(l-1)}, D_{\boldsymbol{x}}^1 \boldsymbol{z}^{(l-1)}, \dots, D_{\boldsymbol{x}}^k \boldsymbol{z}^{(l-1)}$. Stacking them into a matrix $\boldsymbol{Z}_n^{(l-1)} = (\boldsymbol{z}^{(l-1)}, D_{\boldsymbol{x}}^1 \boldsymbol{z}^{(l-1)}, \dots, D_{\boldsymbol{x}}^k \boldsymbol{z}^{(l-1)}) \in \mathbb{R}^{h^{(l-1)} \times S}$ (and $\boldsymbol{Z}_n^{(l)}$ for the outputs), the chain rule yields

$$\begin{split} \boldsymbol{G}_{\Omega}^{(l)}(\boldsymbol{\theta}) &= \frac{1}{N} \sum_{n=1}^{N} \left(\mathbf{J}_{\boldsymbol{W}^{(l)}} \boldsymbol{Z}_{n}^{(l)} \right)^{\top} \left(\mathbf{J}_{\boldsymbol{Z}_{n}^{(l)}} \boldsymbol{r}_{\Omega,n} \right)^{\top} \boldsymbol{\Lambda}(\boldsymbol{r}_{\Omega,n}) \left(\mathbf{J}_{\boldsymbol{Z}_{n}^{(l)}} \boldsymbol{r}_{\Omega,n} \right) \left(\mathbf{J}_{\boldsymbol{W}^{(l)}} \boldsymbol{Z}_{n}^{(l)} \right) \\ &= \frac{1}{N} \sum_{n,s,s'=1}^{N,S,S} \left(\mathbf{J}_{\boldsymbol{W}^{(l)}} \boldsymbol{Z}_{n,s}^{(l)} \right)^{\top} \left(\mathbf{J}_{\boldsymbol{Z}_{n,s}^{(l)}} \boldsymbol{r}_{\Omega,n} \right)^{\top} \boldsymbol{\Lambda}(\boldsymbol{r}_{\Omega,n}) \left(\mathbf{J}_{\boldsymbol{Z}_{n,s'}^{(l)}} \boldsymbol{r}_{\Omega,n} \right) \left(\mathbf{J}_{\boldsymbol{W}^{(l)}} \boldsymbol{Z}_{n,s'}^{(l)} \right) \\ &= \frac{1}{N} \sum_{n,s,s'=1}^{N,S,S} \boldsymbol{Z}_{n,s}^{(l-1)} \boldsymbol{Z}_{n,s'}^{(l-1)\top} \otimes \left(\mathbf{J}_{\boldsymbol{Z}_{n,s}^{(l)}} \boldsymbol{r}_{\Omega,n} \right)^{\top} \boldsymbol{\Lambda}(\boldsymbol{r}_{\Omega,n}) \left(\mathbf{J}_{\boldsymbol{Z}_{n,s'}^{(l)}} \boldsymbol{r}_{\Omega,n} \right) \end{split}$$

where $Z_{n,s}^{(l-1)} \in \mathbb{R}^{h^{(l-1)}}$ denotes the s-th column of $Z_n^{(l-1)}$. Following the same steps as in §3.2, we apply the KFAC-expand approximation from [17] to obtain the generalization of Equation (9):

KFAC for the GGN matrix of a general PDE operator

$$G_{\Omega}^{(l)}(\boldsymbol{\theta}) \approx \left(\frac{1}{NS} \sum_{n,s=1}^{N,S} \mathbf{Z}_{n,s}^{(l-1)} \mathbf{Z}_{n,s'}^{(l-1)\top}\right) \otimes \left(\frac{1}{N} \sum_{n,s=1}^{N,S} \left(\mathbf{J}_{\mathbf{Z}_{n,s}^{(l)}} \boldsymbol{r}_{\Omega,n}\right)^{\top} \boldsymbol{\Lambda}(\boldsymbol{r}_{\Omega,n}) \left(\mathbf{J}_{\mathbf{Z}_{n,s}^{(l)}} \boldsymbol{r}_{\Omega,n}\right)\right)$$

$$=: \boldsymbol{A}_{\Omega}^{(l)} \otimes \boldsymbol{B}_{\Omega}^{(l)}$$
(14)

To bring this expression even closer to Equation (9), we can re-write the second Kronecker factor using an outer product decomposition $\mathbf{\Lambda}(\mathbf{r}_{\Omega,n}) = \sum_{m=1}^M \mathbf{l}_{n,m} \mathbf{l}_{n,m}$ with $\mathbf{l}_{n,m} \in \mathbb{R}^M$, then introduce $\mathbf{g}_{n,s,m}^{(l)} \coloneqq (\mathbf{J}_{\mathbf{Z}_{n,s}^{(l)}} \mathbf{r}_{\Omega,n})^{\top} \mathbf{l}_{n,m} \in \mathbb{R}^{h^{(l)}}$ and write the second term as $1/N \sum_{n,s,m=1}^{N,S,M} \mathbf{g}_{n,s,m}^{(l)} \mathbf{g}_{n,s,m}^{(l)}$, similar to the Kronecker-factored low-rank (KFLR) approach of Botev et al. [5].

³Depending on the linear operator, one may reduce weight sharing, as demonstrated for the Laplacian in §3.1.

KFAC for variational problems Our proposed KFAC approximation is not limited to PINNs and can be used for variational problems of the form

$$\min_{u} \int_{\Omega} \ell(u, \partial_{\boldsymbol{x}} u, \dots, \partial_{\boldsymbol{x}}^{k} u) d\boldsymbol{x}, \qquad (15)$$

where $\ell \colon \mathbb{R}^K \to \mathbb{R}$ is a convex function. We can perceive this as a special case of the setting above with $\Psi = \operatorname{id}$ and hence the KFAC approximation (14) remains meaningful. In particular, it can be used for the *deep Ritz method* and other variational approaches to solve PDEs [16].

3.4 Algorithmic Details

To design an optimizer based on our KFAC approximation, we re-use techniques from the original KFAC [38] & ENGD [41] algorithms. §B shows pseudo-code for our method on the Poisson equation.

At iteration t, we approximate the per-layer interior and boundary Gramians using our derived Kronecker approximation (Equations (9) and (14)), $G_{\Omega,t}^{(l)} \approx A_{\Omega,t}^{(l)} \otimes B_{\Omega,t}^{(l)}$ and $G_{\partial\Omega,t}^{(l)} \approx A_{\Omega,t}^{(l)} \otimes B_{\Omega,t}^{(l)}$

Exponential moving average and damping For preconditioning, we accumulate the Kronecker factors $A_{\bullet,t}^{(l)}, B_{\bullet,t}^{(l)}$ over time using an exponential moving average $\hat{A}_{\bullet,t}^{(l)} = \beta \hat{A}_{\bullet,t-1}^{(l)} + (1-\beta) A_{\bullet,t}^{(l)}$ of factor $\beta \in [0,1)$ (identically for $\hat{B}_{\bullet,t}^{(l)}$), similar to the original KFAC. Moreover, we apply the same constant damping of strength $\lambda > 0$ to all Kronecker factors, $\tilde{A}_{\bullet,t}^{(l)} = \hat{A}_{\bullet,t}^{(l)} + \lambda I$ and $\tilde{B}_{\bullet,t}^{(l)} = \hat{B}_{\bullet,t}^{(l)} + \lambda I$ such that the curvature approximation used for preconditioning at step t is

$$m{G}_{ullet,t}pprox \mathrm{diag}\left(ilde{m{A}}_{\Omega,t}^{(1)}\otimes ilde{m{B}}_{\Omega,t}^{(1)},\ldots, ilde{m{A}}_{\Omega,t}^{(L)}\otimes ilde{m{B}}_{\Omega,t}^{(L)}
ight) + \mathrm{diag}\left(ilde{m{A}}_{\partial\Omega,t}^{(1)}\otimes ilde{m{B}}_{\partial\Omega,t}^{(1)},\ldots, ilde{m{A}}_{\partial\Omega,t}^{(L)}\otimes ilde{m{B}}_{\partial\Omega,t}^{(L)}
ight) \,.$$

Gradient preconditioning Given layer l's mini-batch gradient $\boldsymbol{g}_t^{(l)} = \frac{\partial L(\boldsymbol{\theta}_t)}{\partial \boldsymbol{\theta}_t^{(l)}} \in \mathbb{R}^{p^{(l)}}$, we obtain an update direction $\boldsymbol{\Delta}_t^{(l)} = -(\tilde{\boldsymbol{A}}_{\Omega,t}^{(l)} \otimes \tilde{\boldsymbol{B}}_{\Omega,t}^{(l)} + \tilde{\boldsymbol{A}}_{\partial\Omega,t}^{(l)} \otimes \tilde{\boldsymbol{B}}_{\partial\Omega,t}^{(l)})^{-1} \boldsymbol{g}_t^{(l)} \in \mathbb{R}^{p^{(l)}}$ using the trick of [38, Appendix I] to invert the Kronecker sum via eigen-decomposing all Kronecker factors.

Learning rate and momentum From the preconditioned gradient $\Delta_t \in \mathbb{R}^D$, we consider two different updates $\theta_{t+1} = \theta_t + \delta_t$ we call *KFAC* and *KFAC**. KFAC uses momentum over previous updates, $\hat{\delta}_t = \mu \delta_{t-1} + \Delta_t$, and μ is chosen by the practitioner. Like ENGD, it uses a logarithmic grid line search, selecting $\delta_t = \alpha_\star \hat{\delta}_t$ with $\alpha_\star = \arg\min_{\alpha} L(\theta_t + \alpha \hat{\delta}_t)$ where $\alpha \in \{2^{-30}, \dots, 2^0\}$. KFAC* uses the automatic learning rate and momentum heuristic of the original KFAC optimizer. It parametrizes the iteration's update as $\delta_{t+1}(\alpha,\mu) = \alpha \Delta_t + \mu \delta_t$, then obtains the optimal parameters by minimizing the quadratic model $m(\delta_{t+1}) = L(\theta_t) + \delta_{t+1}^{\top} g_t + 1/2 \delta_{t+1}^{\top} (G(\theta_t) + \lambda I) \delta_{t+1}$ with the exact damped Gramian. The optimal learning rate and momentum $\arg\min_{\alpha,\mu} m(\delta_{t+1})$ are

$$\begin{pmatrix} \alpha_{\star} \\ \mu_{\star} \end{pmatrix} = -\begin{pmatrix} \boldsymbol{\Delta}_{t}^{\top} \boldsymbol{G}(\boldsymbol{\theta}_{t}) \boldsymbol{\Delta}_{t} + \lambda \left\| \boldsymbol{\Delta}_{t} \right\|^{2} & \boldsymbol{\Delta}_{t}^{\top} \boldsymbol{G}(\boldsymbol{\theta}_{t}) \boldsymbol{\delta}_{t} + \lambda \boldsymbol{\Delta}_{t}^{\top} \boldsymbol{\delta}_{t} \\ \boldsymbol{\Delta}_{t}^{\top} \boldsymbol{G}(\boldsymbol{\theta}_{t}) \boldsymbol{\delta}_{t} + \lambda \boldsymbol{\Delta}_{t}^{\top} \boldsymbol{\delta}_{t} & \boldsymbol{\delta}_{t}^{\top} \boldsymbol{G}(\boldsymbol{\theta}_{t}) \boldsymbol{\Delta}_{t} + \lambda \left\| \boldsymbol{\delta}_{t} \right\|^{2} \end{pmatrix}^{-1} \begin{pmatrix} \boldsymbol{\Delta}_{t}^{\top} \boldsymbol{g}_{t} \\ \boldsymbol{\delta}_{t}^{\top} \boldsymbol{g}_{t} \end{pmatrix}$$

(see [38, Section 7] for details). The computational cost is dominated by the two Gramian-vector products with Δ_t and δ_t . By using the Gramian's outer product structure [12, 45], we perform them with autodiff [48, 51] using one Jacobian-vector product each, as recommended in [38].

Computational complexity Inverting layer l's Kronecker approximation of the Gramian requires $\mathcal{O}(h^{(l)^3}+h^{(l+1)^3})$ time and $\mathcal{O}(h^{(l)^2}+h^{(l+1)^2})$ storage, where $h^{(l)}$ is the number of neurons in the l-th layer, whereas inverting the exact block for layer would require $\mathcal{O}(h^{(l)^3}h^{(l+1)^3})$ time and $\mathcal{O}(h^{(l)^2}h^{(l+1)^2})$ memory. In general, the improvement from the Kronecker factorization depends on how close to square the weight matrices of a layer are, and therefore on the architecture. In practise, the Kronecker factorization usually significantly reduces memory and run time. Further improvements can be achieved by using structured Kronecker factors, e.g. (block-)diagonal matrices [32].

We use the forward Laplacian framework in our implementation, which we found to be significantly faster and more memory efficient than computing batched Hessian traces, see §C.4.

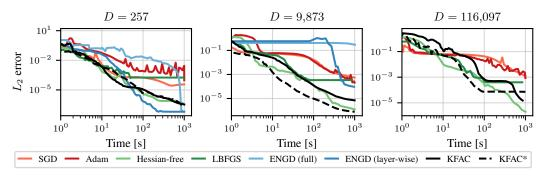


Figure 1: Performance of different optimizers on the 2d Poisson equation (16) measured in relative L_2 error against wall clock time for architectures with different parameter dimensions D.

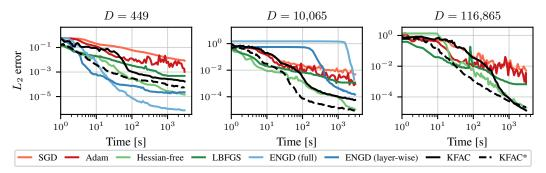


Figure 2: Performance of different optimizers on the (4+1)d heat equation (17) measured in relative L^2 error against wall clock time for architectures with different parameter dimensions D.

4 Experiments

We implement KFAC, KFAC*, and ENGD with either the per-layer or full Gramian in PyTorch [46]. As a matrix-free version of ENGD, we use the Hessian-free optimizer [36] which uses truncated conjugate gradients (CG) with exact Gramian-vector products to precondition the gradient. We chose this because there is a fully-featured implementation from Tatzel et al. [55] which offers many additional heuristics like adaptive damping, CG backtracking, and backtracking line search, allowing this algorithm to work well with little hyper-parameter tuning. As baselines, we use SGD with tuned learning rate and momentum, Adam with tuned learning rate, and LBFGS with tuned learning rate and history size. We tune hyper-parameters using Weights & Biases [60] (see §A.1 for the exact protocol). For random/grid search, we run an initial round of approximately 50 runs with generous search spaces, then narrow them down and re-run for another 50 runs; for Bayesian search, we assign the same total compute to each optimizer. We report runs with lowest L_2 error estimated on a held-out data set with the known solution to the studied PDE. To be comparable, all runs are executed on a compute cluster with RTX 6000 GPUs (24 GiB RAM) in double precision, and we use the same computation time budget for all optimizers on a fixed PINN problem. All search spaces and best run hyper-parameters, as well as training curves over iteration count rather than time, are in §A.

Pedagogical example: 2d Poisson equation We start with a low-dimensional Poisson equation from Müller & Zeinhofer [41] to reproduce ENGD's performance (Figure 1). It is given by

$$-\Delta u(x,y) = 2\pi^2 \sin(\pi x) \sin(\pi y) \quad \text{for } (x,y) \in [0,1]^2$$

$$u(x,y) = 0 \quad \text{for } (x,y) \in \partial [0,1]^2.$$
 (16)

We choose a fixed data set of same size as the original paper, then use random/grid search to evaluate the performance of all optimizers for different tanh-activated MLPs, one shallow and two with five fully-connected layers of different width (all details in §A.2). We include ENGD whenever the network's parameter space is small enough to build up the Gramian.

For the shallow net (Figure 1, left), we can reproduce the results of [41], where exact ENGD achieves high accuracy. In terms of computation time, our KFACs are competitive with full-ENGD for a long

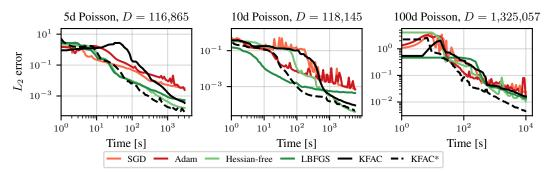


Figure 3: Optimizer performance on Poisson equations in high dimensions and different boundary conditions measured in relative L_2 error against wall clock time for networks with D parameters.

phase, outperforming the first-order and quasi-Newton baselines. In contrast to ENGD, which runs out of memory for networks with more than $10\,000$ parameters, KFAC scales to larger networks (Figure 1, center and right) and is competitive with other second-order optimizers like Hessian-free, which uses more sophisticated heuristics. We make similar observations on a small (1+1)d heat equation with the same models, see $\S A.7$ and fig. A10.

An evolutionary problem: (4+1)d heat equation To demonstrate that our methods can also be applied to other problems than the Poisson equation, we consider a four-dimensional heat equation

$$\partial_{t}u(t, \boldsymbol{x}) - \kappa \Delta_{\boldsymbol{x}}u(t, \boldsymbol{x}) = 0 \quad \text{for } t \in [0, 1], \boldsymbol{x} \in [0, 1]^{4},$$

$$u(0, \boldsymbol{x}) = \sum_{i=1}^{4} \sin(2x_{i}) \quad \text{for } \boldsymbol{x} \in [0, 1]^{4},$$

$$u(t, \boldsymbol{x}) = \exp(-t) \sum_{i=1}^{4} \sin(2x_{i}) \quad \text{for } t \in [0, 1], \boldsymbol{x} \in \partial[0, 1]^{4},$$

$$(17)$$

with diffusivity constant $\kappa=1/4$, similar to that studied in [41] (see §A.6 for the heat equation's PINN loss). We use the previous architectures with same hidden widths and evaluate optimizer performance with random/grid search (all details in §A.8), see Figure 2. To prevent over-fitting, we use mini-batches and sample a new batch each iteration. We noticed that KFAC improves significantly when batches are sampled less frequently and hypothesize that it might need more iterations to make similar progress than one iteration of Hessian-free or ENGD on a batch. Consequently we sample a new batch only every 100 iterations for KFAC. To ensure that this does not lead to an unfair advantage for KFAC, we conduct an additional experiment for the MLP with $D=116\,864$ where we tune batch sizes, batch sampling frequencies, and all hyper-parameters with generous search spaces using Bayesian search (§A.10). We find that this does not significantly boost performance of the other methods (compare Figures 2 and A14). Again, we observe that KFAC offers competitive performance compared to other second-order methods for networks with prohibitive size for ENGD and consistently outperforms SGD, Adam, and LBFGS. We confirmed these observations with another 5d Poisson equation on the same architectures, see §A.3 and fig. A7.

High-dimensional Poisson equations To demonstrate scaling to high-dimensional PDEs and even larger neural networks, we consider three Poisson equations (d = 5, 10, 100) with different boundary conditions used in [16, 41], which admit the solutions

$$u_{\star}(\boldsymbol{x}) = \sum_{i=1}^{5} \cos(\pi x_{i}) \quad \text{for } \boldsymbol{x} \in [0, 1]^{5},$$

$$u_{\star}(\boldsymbol{x}) = \sum_{k=1}^{5} x_{2k-1} x_{2k} \quad \text{for } \boldsymbol{x} \in [0, 1]^{10},$$

$$u_{\star}(\boldsymbol{x}) = \|\boldsymbol{x}\|_{2}^{2} \quad \text{for } \boldsymbol{x} \in [0, 1]^{100}.$$
(18)

We use the same architectures as before, but with larger intermediate widths and parameters up to a million (Figure 3). Due to lacking references for training such high-dimensional problems, we

select all hyper-parameters via Bayesian search, including batch sizes and batch sampling frequencies (details in §A.5). We see a similar picture as before with KFAC consistently outperforming first-order methods and LBFGS, offering competitive performance with Hessian-free. To account for the possibility that the Bayesian search did not properly identify good hyper-parameters, we conduct a random/grid search experiment for the 10d Poisson equation (Figure 3, middle), using similar batch sizes and same batch sampling frequencies as for the (4+1)d heat equation (details in §A.4). In this experiment, KFAC also achieved similar performance than Hessian-free and outperformed SGD, Adam, and LBFGS (Figure A8).

(9+1)d Fokker-Planck equation To show the applicability to nonlinear PDEs, we consider a Fokker-Planck equation in logarithmic space. PINN formulations of the Fokker-Planck equation have been considered in [23, 54]. Concretely, we are solving a nine-dimensional equation of the form

$$\partial_t q(t, \boldsymbol{x}) - \frac{d}{2} - \frac{1}{2} \nabla q(t, \boldsymbol{x}) \cdot \boldsymbol{x} - \|\nabla q(t, \boldsymbol{x})\|^2 - \Delta q(t, \boldsymbol{x}) = 0, \quad q(0) = \log(p^*(0)), \quad (19)$$

with d = 9, $t \in [0,1]$ and $\boldsymbol{x} \in \mathbb{R}^9$, where in practice \mathbb{R}^9 is replaced by $[-5, 5]^9$. The solution is $q^* = \log(p^*)$ and p^* is given by $p^*(t, \boldsymbol{x}) \sim$ $\mathcal{N}(0, \exp(-t)\mathbf{I} + (1 - \exp(-t))2\mathbf{I})$. We model the solution with a medium sized tanh-activated MLP with D = 118145 parameters, batch sizes are $N_{\Omega} = 3\,000$, $N_{\partial\Omega} = 1\,000$, and we assign each run a computation time budget of 6 000 s. As in previous experiments, the batches are resampled every iteration for all optimizers except for KFAC and KFAC*, which use the same batch for ten steps (details in §A.11). Figure 4 reports the L^2 error over training time. Again, KFAC is among the best performing optimizers offering competitive performance to Hessian-free and clearly outperforming all first-order methods.

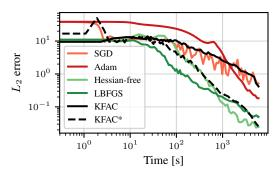


Figure 4: Performance of different optimizers on a (9+1)d logarithmic Fokker-Planck equation in relative L_2 error against wall clock time.

5 Discussion and Conclusion

We extended the concept of Kronecker-factored approximate curvature (KFAC) to Gauss-Newton matrices of Physics-informed neural network (PINN) losses that involve derivatives, rather than function evaluations, of the neural net. This greatly reduces the computational cost of approximate natural gradient methods, which are known to work well on PINNs, and allows them to scale to much larger nets. Our approach goes beyond the established KFAC for traditional supervised problems as it captures contributions from a PDE's differential operator that are crucial for optimization. To establish KFAC for such losses, we use Taylor-mode autodiff to view the differential operator's compute graph as a forward net with shared weights, then apply the recently-developed formulation of KFAC for linear layers with weight sharing. Empirically, we find that our KFAC-based optimizers are competitive with expensive second-order methods on small problems and scale to high-dimensional neural networks and PDEs while consistently outperforming first-order methods and LBFGS.

Limitations & future directions While our implementation currently only supports MLPs and the Poisson and heat equations, the concepts we use to derive KFAC (Taylor-mode, weight sharing) apply to arbitrary architectures and PDEs, as described in §3.3. We are excited that our current algorithms show promising performance when compared to second-order methods with sophisticated heuristics. In fact, the original KFAC optimizer itself [38] relies heavily on such heuristics that are said to be crucial for its performance [8]. Our algorithms borrow components, but we did not explore all bells and whistles, e.g. adaptive damping and heuristics to distribute damping over the Kronecker factors. We believe our current algorithm's performance can further be improved, e.g. by exploring (1) updating the KFAC matrices less frequently, as is standard for traditional KFAC, (2) merging the two Kronecker approximations for boundary and interior Gramians into a single one, (3) removing matrix inversions [31], (4) using structured Kronecker factors [32], (5) computing the Kronecker factors in parallel with the gradient [11], (6) using single or mixed precision training [40], and (7) studying cheaper KFAC flavours based on the empirical Fisher [27] or input-based curvature [2, 49].

Acknowledgments and Disclosure of Funding

The authors thank Runa Eschenhagen for insightful discussions on KFAC for linear weight sharing layers. FD would like to thank Luca Thiede for his adamant questions about Taylor mode and forward Laplacians. Resources used in preparing this research were provided, in part, by the Province of Ontario, the Government of Canada through CIFAR, and companies sponsoring the Vector Institute. JM acknowledges funding by the Deutsche Forschungsgemeinschaft (DFG, German Research Foundation) under the project number 442047500 through the Collaborative Research Center *Sparsity and Singular Structures* (SFB 1481). MZ acknowledges support from an ETH Postdoctoral Fellowship for the project "Reliable, Efficient, and Scalable Methods for Scientific Machine Learning".

References

- [1] Amari, S.-I. Natural gradient works efficiently in learning. *Neural computation*, 10(2):251–276, 1998.
- [2] Benzing, F. Gradient Descent on Neurons and its Link to Approximate Second-order Optimization. In *International Conference on Machine Learning (ICML)*, 2022.
- [3] Bettencourt, J., Johnson, M. J., and Duvenaud, D. Taylor-mode automatic differentiation for higher-order derivatives in JAX. In *Advances in Neural Information Processing Systems (NeurIPS); Workhop on Program Transformations for ML*, 2019.
- [4] Bonfanti, A., Bruno, G., and Cipriani, C. The Challenges of the Nonlinear Regime for Physics-Informed Neural Networks. *arXiv preprint arXiv:2402.03864*, 2024.
- [5] Botev, A., Ritter, H., and Barber, D. Practical Gauss-Newton optimisation for deep learning. In *International Conference on Machine Learning (ICML)*, 2017.
- [6] Bottou, L., Curtis, F. E., and Nocedal, J. Optimization methods for large-scale machine learning. *SIAM Review (SIREV)*, 60, 2016.
- [7] Chen, Z., McCarran, J., Vizcaino, E., Soljačić, M., and Luo, D. TENG: Time-Evolving Natural Gradient for Solving PDEs with Deep Neural Net. *arXiv preprint arXiv:2404.10771*, 2024.
- [8] Clarke, R. M., Su, B., and Hernández-Lobato, J. M. Adam through a second-order lens. 2023.
- [9] Cuomo, S., Di Cola, V. S., Giampaolo, F., Rozza, G., Raissi, M., and Piccialli, F. Scientific machine learning through physics–informed neural networks: Where we are and what's next. *Journal of Scientific Computing*, 92(3):88, 2022.
- [10] Dangel, F., Harmeling, S., and Hennig, P. Modular Block-diagonal Curvature Approximations for Feedforward Architectures. In *International Conference on Artificial Intelligence and Statistics (AISTATS)*, 2020.
- [11] Dangel, F., Kunstner, F., and Hennig, P. BackPACK: Packing more into Backprop. In *International Conference on Learning Representations (ICLR)*, 2020.
- [12] Dangel, F., Tatzel, L., and Hennig, P. ViViT: Curvature access through the generalized gauss-newton's low-rank structure. *Transactions on Machine Learning Research (TMLR)*, 2022.
- [13] Daw, A., Bu, J., Wang, S., Perdikaris, P., and Karpatne, A. Rethinking the importance of sampling in physics-informed neural networks. *arXiv preprint arXiv:2207.02338*, 2022.
- [14] De Ryck, T., Bonnet, F., Mishra, S., and de Bézenac, E. An operator preconditioning perspective on training in physics-informed machine learning. *arXiv preprint arXiv:2310.05801*, 2023.
- [15] Dissanayake, M. and Phan-Thien, N. Neural-network-based approximations for solving partial differential equations. communications in Numerical Methods in Engineering, 10(3):195–201, 1994
- [16] E, W. and Yu, B. The deep ritz method: a deep learning-based numerical algorithm for solving variational problems. *Communications in Mathematics and Statistics*, 6(1):1–12, 2018.

- [17] Eschenhagen, R., Immer, A., Turner, R. E., Schneider, F., and Hennig, P. Kronecker-Factored Approximate Curvature for Modern Neural Network Architectures. In *Advances in Neural Information Processing Systems (NeurIPS)*, 2023.
- [18] Griewank, A. and Walther, A. Evaluating derivatives: principles and techniques of algorithmic differentiation. SIAM, 2008.
- [19] Griewank, A., Juedes, D., and Utke, J. Algorithm 755: ADOL-C: A package for the automatic differentiation of algorithms written in C/C++. ACM Transactions on Mathematical Software (TOMS), 22(2):131–167, 1996.
- [20] Grosse, R. and Martens, J. A Kronecker-Factored Approximate Fisher Matrix for Convolution Layers. In *International Conference on Machine Learning (ICML)*, 2016.
- [21] Grosse, R., Bae, J., Anil, C., Elhage, N., Tamkin, A., Tajdini, A., Steiner, B., Li, D., Durmus, E., Perez, E., et al. Studying large language model generalization with influence functions. *arXiv* preprint arXiv:2308.03296, 2023.
- [22] Heskes, T. On "natural" learning and pruning in multilayered perceptrons. *Neural Computation*, 12(4):881–901, 2000.
- [23] Hu, Z., Zhang, Z., Karniadakis, G. E., and Kawaguchi, K. Score-based physics-informed neural networks for high-dimensional fokker-planck equations. arXiv preprint arXiv:2402.07465, 2024.
- [24] Jnini, A., Vella, F., and Zeinhofer, M. Gauss-Newton Natural Gradient Descent for Physics-Informed Computational Fluid Dynamics. *arXiv preprint arXiv:2402.10680*, 2024.
- [25] Johnson, M. J., Bettencourt, J., Maclaurin, D., and Duvenaud, D. Taylor-made higher-order automatic differentiation. 2021. URL https://github.com/google/jax/files/6717197/jet.pdf. Accessed January 03, 2024.
- [26] Krishnapriyan, A., Gholami, A., Zhe, S., Kirby, R., and Mahoney, M. W. Characterizing possible failure modes in physics-informed neural networks. *Advances in Neural Information Processing Systems*, 34:26548–26560, 2021.
- [27] Kunstner, F., Hennig, P., and Balles, L. Limitations of the empirical Fisher approximation for natural gradient descent. *Advances in neural information processing systems*, 32, 2019.
- [28] Lagaris, I. E., Likas, A., and Fotiadis, D. I. Artificial neural networks for solving ordinary and partial differential equations. *IEEE transactions on neural networks*, 9(5):987–1000, 1998.
- [29] Li, R., Ye, H., Jiang, D., Wen, X., Wang, C., Li, Z., Li, X., He, D., Chen, J., Ren, W., et al. Forward Laplacian: A New Computational Framework for Neural Network-based Variational Monte Carlo. 2023.
- [30] Li, R., Wang, C., Ye, H., He, D., and Wang, L. DOF: Accelerating high-order differential operators with forward propagation. In *International Conference on Learning Representations* (*ICLR*), *Workshop on AI4DifferentialEquations In Science*, 2024.
- [31] Lin, W., Duruisseaux, V., Leok, M., Nielsen, F., Khan, M. E., and Schmidt, M. Simplifying Momentum-based Riemannian Submanifold Optimization. 2023.
- [32] Lin, W., Dangel, F., Eschenhagen, R., Neklyudov, K., Kristiadi, A., Turner, R. E., and Makhzani, A. Structured inverse-free natural gradient descent: Memory-efficient & numerically-stable KFAC. In *International Conference on Machine Learning (ICML)*, 2024.
- [33] Liu, S., Su, C., Yao, J., Hao, Z., Su, H., Wu, Y., and Zhu, J. Preconditioning for physics-informed neural networks. *arXiv preprint arXiv:2402.00531*, 2024.
- [34] Lu, L., Meng, X., Mao, Z., and Karniadakis, G. E. DeepXDE: A deep learning library for solving differential equations. *SIAM Review*, 63(1):208–228, 2021.
- [35] Markidis, S. The old and the new: Can physics-informed deep-learning replace traditional linear solvers? *Frontiers in big Data*, 4:669097, 2021.

- [36] Martens, J. Deep learning via Hessian-free optimization. In *International Conference on Machine Learning (ICML)*, 2010.
- [37] Martens, J. New insights and perspectives on the natural gradient method, 2020.
- [38] Martens, J. and Grosse, R. Optimizing Neural Networks with Kronecker-factored Approximate Curvature. In *International Conference on Machine Learning (ICML)*, 2015.
- [39] Martens, J., Ba, J., and Johnson, M. Kronecker-factored Curvature Approximations for Recurrent Neural Networks. In *International Conference on Learning Representations*, 2018. URL https://openreview.net/forum?id=HyMTkQZAb.
- [40] Micikevicius, P., Narang, S., Alben, J., Diamos, G., Elsen, E., Garcia, D., Ginsburg, B., Houston, M., Kuchaiev, O., Venkatesh, G., et al. Mixed precision training. 2017.
- [41] Müller, J. and Zeinhofer, M. Achieving high accuracy with PINNs via energy natural gradient descent. In *International Conference on Machine Learning*, pp. 25471–25485. PMLR, 2023.
- [42] Müller, J. and Zeinhofer, M. Optimization in SciML–A Function Space Perspective. *arXiv* preprint arXiv:2402.07318, 2024.
- [43] Nabian, M. A., Gladstone, R. J., and Meidani, H. Efficient training of physics-informed neural networks via importance sampling. *Computer-Aided Civil and Infrastructure Engineering*, 36 (8):962–977, 2021.
- [44] Osawa, K., Li, S., and Hoefler, T. Pipefisher: Efficient training of large language models using pipelining and Fisher information matrices. *Proceedings of Machine Learning and Systems*, 5, 2023.
- [45] Papyan, V. Measurements of three-level hierarchical structure in the outliers in the spectrum of deepnet Hessians. In *International Conference on Machine Learning (ICML)*, 2019.
- [46] Paszke, A., Gross, S., Massa, F., Lerer, A., Bradbury, J., Chanan, G., Killeen, T., Lin, Z., Gimelshein, N., Antiga, L., Desmaison, A., Kopf, A., Yang, E., DeVito, Z., Raison, M., Tejani, A., Chilamkurthy, S., Steiner, B., Fang, L., Bai, J., and Chintala, S. PyTorch: An Imperative Style, High-Performance Deep Learning Library. In *Advances in Neural Information Processing Systems (NeurIPS)*. 2019.
- [47] Pauloski, J. G., Huang, Q., Huang, L., Venkataraman, S., Chard, K., Foster, I., and Zhang, Z. Kaisa: an adaptive second-order optimizer framework for deep neural networks. In *Proceedings of the International Conference for High Performance Computing, Networking, Storage and Analysis*, pp. 1–14, 2021.
- [48] Pearlmutter, B. A. Fast Exact Multiplication by the Hessian. Neural Computation, 1994.
- [49] Petersen, F., Sutter, T., Borgelt, C., Huh, D., Kuehne, H., Sun, Y., and Deussen, O. ISAAC Newton: Input-based Approximate Curvature for Newton's Method. In *International Conference on Learning Representations (ICLR)*, 2023.
- [50] Raissi, M., Perdikaris, P., and Karniadakis, G. E. Physics-informed neural networks: A deep learning framework for solving forward and inverse problems involving nonlinear partial differential equations. *Journal of Computational physics*, 378:686–707, 2019.
- [51] Schraudolph, N. N. Fast curvature matrix-vector products for second-order gradient descent. *Neural Computation*, 2002.
- [52] Sirignano, J. and Spiliopoulos, K. Dgm: A deep learning algorithm for solving partial differential equations. *Journal of computational physics*, 375:1339–1364, 2018.
- [53] Skorski, M. Chain rules for hessian and higher derivatives made easy by tensor calculus. *arXiv* preprint arXiv:1911.13292, 2019.
- [54] Sun, J., Berner, J., Richter, L., Zeinhofer, M., Müller, J., Azizzadenesheli, K., and Anandkumar, A. Dynamical measure transport and neural pde solvers for sampling. arXiv preprint arXiv:2407.07873, 2024.

- [55] Tatzel, L., Hennig, P., and Schneider, F. Late-Phase Second-Order Training. In *Advances in Neural Information Processing Systems (NeurIPS), Workshop Has it Trained Yet?*, 2022.
- [56] van der Meer, R., Oosterlee, C. W., and Borovykh, A. Optimally weighted loss functions for solving PDEs with neural networks. *Journal of Computational and Applied Mathematics*, 405: 113887, 2022.
- [57] Wang, S., Teng, Y., and Perdikaris, P. Understanding and mitigating gradient flow pathologies in physics-informed neural networks. SIAM Journal on Scientific Computing, 43(5):A3055–A3081, 2021.
- [58] Wang, S., Sankaran, S., and Perdikaris, P. Respecting causality is all you need for training physics-informed neural networks. *arXiv preprint arXiv:2203.07404*, 2022.
- [59] Wang, S., Yu, X., and Perdikaris, P. When and why PINNs fail to train: A neural tangent kernel perspective. *Journal of Computational Physics*, 449:110768, 2022.
- [60] Weights and Biases. Experiment Tracking with Weights and Biases, 2020. URL https://www.wandb.ai/. Software available from wandb.ai.
- [61] Wu, C., Zhu, M., Tan, Q., Kartha, Y., and Lu, L. A comprehensive study of non-adaptive and residual-based adaptive sampling for physics-informed neural networks. *Computer Methods in Applied Mechanics and Engineering*, 403:115671, 2023.
- [62] Zampini, S., Zerbinati, U., Turkiyyah, G., and Keyes, D. PETScML: Second-order solvers for training regression problems in Scientific Machine Learning. arXiv preprint arXiv:2403.12188, 2024.
- [63] Zapf, B., Haubner, J., Kuchta, M., Ringstad, G., Eide, P. K., and Mardal, K.-A. Investigating molecular transport in the human brain from MRI with physics-informed neural networks. *Scientific Reports*, 12(1):1–12, 2022.
- [64] Zeng, Q., Kothari, Y., Bryngelson, S. H., and Schäfer, F. Competitive physics informed networks. *arXiv preprint arXiv:2204.11144*, 2022.

Kronecker-Factored Approximate Curvature for Physics-Informed Neural Networks (Supplementary Material)

A	Exp	erimental Details and Additional Results	15
	A. 1	Hyper-Parameter Tuning Protocol	15
	A.2	2d Poisson Equation	16
	A.3	5d Poisson Equation	20
	A.4	10d Poisson Equation	22
	A.5	5/10/100-d Poisson Equations with Bayesian Search	24
	A.6	PINN Loss for the Heat Equation	27
	A.7	1+1d Heat Equation	28
	A.8	4+1d Heat Equation	31
	A.9	Robustness Under Model Initialization for 4+1d Heat Equation	34
	A.10	4+1d Heat Equation with Bayesian Search	34
	A. 11	9+1-d Logarithmic Fokker-Planck Equation with Random Search	36
В	Pseu	do-Code: KFAC for the Poisson Equation	38
C	Taylor-Mode Automatic Differentiation & Forward Laplacian		39
	C .1	Taylor-Mode Automatic Differentiation	39
	C.2	Forward Laplacian	40
	C.3	Generalization of the Forward Laplacian to Weighted Sums of Second Derivatives .	42
	C .4	Comparison of Forward Laplacian and Autodiff Laplacian	43
D	Backpropagation Perspective of the Laplacian		43
	D.1	Hessian Backpropagation and Backward Laplacian	44
	D.2	Parameter Jacobian of the Backward Laplacian	46
	D 3	Gramian of the Backward Laplacian	46

A Experimental Details and Additional Results

A.1 Hyper-Parameter Tuning Protocol

In all our experiments, we tune the following optimizer hyper-parameters and otherwise use the PyTorch default values:

• SGD: learning rate, momentum

- Adam: learning rate
- **Hessian-free:** type of curvature matrix (Hessian or GGN), damping, whether to adapt damping over time (yes or no), maximum number of CG iterations
- LBFGS: learning rate, history size
- ENGD: damping, factor of the exponential moving average applied to the Gramian, initialization of the Gramian (zero or identity matrix)
- KFAC: factor of the exponential moving average applied to the Kronecker factors, damping, momentum, initialization of the Kronecker factors (zero or identity matrix)
- KFAC*: factor of the exponential moving average applied to the Kronecker factors, damping, initialization of the Kronecker factors (zero or identity matrix)

Depending on the optimizer and experiment we use grid, random, or Bayesian search from Weights & Biases to determine the hyper-parameters. Each individual run is executed in double precision and allowed to run for a given time budget, and we rank runs by the final L_2 error on a fixed evaluation data set. To allow comparison, all runs are executed on RTX 6000 GPUs with 24 GiB of RAM. For grid and random searches, we use a round-based approach. First, we choose a relatively wide search space and limit to approximately 50 runs. In a second round, we narrow down the hyper-parameter space based on the first round, then re-run for another approximately 50 runs. We will release the details of all hyper-parameter search spaces, as well as the hyper-parameters for the best runs in our implementation.

A.2 2d Poisson Equation

Setup We consider a two-dimensional Poisson equation $-\Delta u(x,y) = 2\pi^2\sin(\pi x)\sin(\pi y)$ on the unit square $(x,y) \in [0,1]^2$ with sine product right-hand side and zero boundary conditions u(x,y) = 0 for $(x,y) \in \partial [0,1]^2$. We choose a single set of training points with $N_\Omega = 900$, $N_{\partial\Omega} = 120$. The L_2 error is evaluated on a separate set of $9\,000$ data points using the known solution $u_\star(x,y) = \sin(\pi x)\sin(\pi y)$. Each run is limited to a compute time of $1\,000\,\mathrm{s}$. We compare three MLP architectures of increasing size, each of whose linear layers are Tanh-activated except for the final one: a shallow $2\to 64\to 1$ MLP with D=257 trainable parameters, a five layer $2\to 64\to 64\to 48\to 48\to 1$ MLP with $D=9\,873$ trainable parameters, and a five layer $2\to 256\to 256\to 128\to 128\to 1$ MLP with $D=116\,097$ trainable parameters. For the biggest architecture, full and per-layer ENGD lead to out-of-memory errors and are thus not tested in the experiments. Figure A5 visualizes the results, and Figure A6 illustrates the learned solutions over training for all optimizers on the shallow MLP.

Best run details The runs shown in Figure A5 correspond to the following hyper-parameters:

- $2 \rightarrow 64 \rightarrow 1$ MLP with D=257
 - SGD: learning rate: $1.805015 \cdot 10^{-2}$, momentum: $9.9 \cdot 10^{-1}$
 - **Adam:** learning rate: $1.692339 \cdot 10^{-3}$
 - Hessian-free: curvature matrix: GGN, initial damping: 500, constant damping: no, maximum CG iterations: 300
 - **LBFGS:** learning rate: $5 \cdot 10^{-1}$, history size: 150
 - **ENGD (full):** damping: $1 \cdot 10^{-10}$, exponential moving average: $3 \cdot 10^{-1}$, initialize Gramian to identity: yes
 - **ENGD (layer-wise):** damping: 0, exponential moving average: $9 \cdot 10^{-1}$, initialize Gramian to identity: yes
 - **KFAC:** damping: $1.544\,099\cdot10^{-12}$, momentum: $5.117\,575\cdot10^{-1}$, exponential moving average: $4.496\,490\cdot10^{-1}$, initialize Kronecker factors to identity: yes
 - **KFAC*:** damping: $1.215640 \cdot 10^{-10}$, exponential moving average: $9.263314 \cdot 10^{-1}$, initialize Kronecker factors to identity: yes
- $2 \rightarrow 64 \rightarrow 64 \rightarrow 48 \rightarrow 48 \rightarrow 1$ MLP with $D=9\,873$
 - **SGD:** learning rate: $3.758303 \cdot 10^{-3}$, momentum: $9 \cdot 10^{-1}$
 - **Adam:** learning rate: $2.052448 \cdot 10^{-4}$

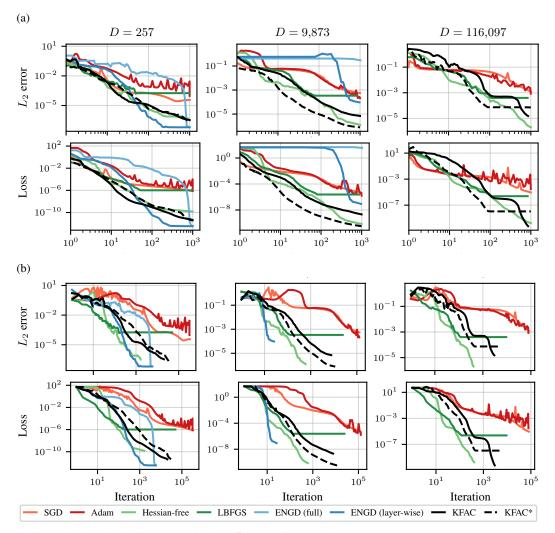


Figure A5: Training loss and evaluation L_2 error for learning the solution to a 2d Poisson equation over (a) time and (b) steps. Columns are different neural networks.

- Hessian-free: curvature matrix: GGN, initial damping: $1\cdot 10^{-1}$, constant damping: no, maximum CG iterations: 350
- **LBFGS:** learning rate: $1 \cdot 10^{-1}$, history size: 200
- ENGD (full): damping: $1 \cdot 10^{-10}$, exponential moving average: $6 \cdot 10^{-1}$, initialize Gramian to identity: no
- ENGD (layer-wise): damping: $1 \cdot 10^{-6}$, exponential moving average: $3 \cdot 10^{-1}$, initialize Gramian to identity: no
- **KFAC:** damping: $2.640\,390\cdot10^{-11}$, momentum: $9.995\,595\cdot10^{-2}$, exponential moving average: $5.556\,664\cdot10^{-1}$, initialize Kronecker factors to identity: yes
- **KFAC*:** damping: $2.989247 \cdot 10^{-13}$, exponential moving average: $6.258340 \cdot 10^{-1}$, initialize Kronecker factors to identity: yes
- $2 \rightarrow 256 \rightarrow 256 \rightarrow 128 \rightarrow 128 \rightarrow 1$ MLP with $D=116\,097$
 - **SGD:** learning rate: $2.478674 \cdot 10^{-3}$, momentum: $9 \cdot 10^{-1}$
 - **Adam:** learning rate: $6.406108 \cdot 10^{-4}$
 - Hessian-free: curvature matrix: GGN, initial damping: 50, constant damping: no, maximum CG iterations: 350
 - **LBFGS:** learning rate: $1 \cdot 10^{-1}$, history size: 225

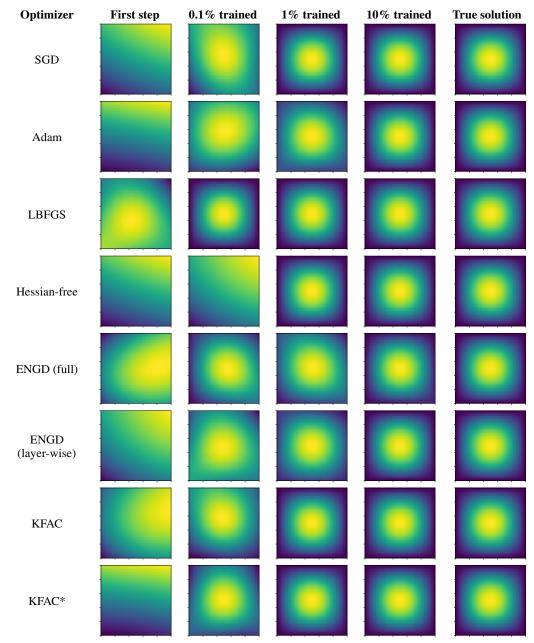


Figure A6: Visual comparison learned and true solutions while training with different optimizers for the 2d Poisson equation using a two-layer MLP (corresponding to the curves in Figure 1 left). All functions are shown on the unit square $(x, y) \in \Omega = [0; 1]^2$ and normalized to the unit interval.

- **KFAC:** damping: $1.710\,269\cdot10^{-13}$, momentum: $8.484\,996\cdot10^{-1}$, exponential moving average: $9.636\,460\cdot10^{-1}$, initialize Kronecker factors to identity: yes
- **KFAC*:** damping: $1.232\,407\cdot10^{-13}$, exponential moving average: $9.488\,207\cdot10^{-1}$, initialize Kronecker factors to identity: yes

Search space details The runs shown in Figure A5 were determined to be the best via a search with approximately 50 runs on the following search spaces which were obtained by refining an initially wider search (\mathcal{U} denotes a uniform, and $\mathcal{L}\mathcal{U}$ a log-uniform distribution):

• $2 \rightarrow 64 \rightarrow 1$ MLP with D=257

- **SGD:** learning rate: $\mathcal{LU}([1\cdot 10^{-3};1\cdot 10^{-1}])$, momentum: $\mathcal{U}(\{0,3\cdot 10^{-1},6\cdot 10^{-1},9\cdot 10^{-1},9\cdot 10^{-1}\})$
- **Adam:** learning rate: $\mathcal{LU}([5 \cdot 10^{-4}; 1 \cdot 10^{-1}])$
- **Hessian-free:** curvature matrix: $\mathcal{U}(\{\text{GGN}, \text{Hessian}\})$, initial damping: $\mathcal{U}(\{100, 1, 1\cdot 10^{-2}, 1\cdot 10^{-4}, 1\cdot 10^{-6}\})$, constant damping: $\mathcal{U}(\{\text{no}, \text{yes}\})$, maximum CG iterations: $\mathcal{U}(\{50, 250\})$
- **LBFGS:** learning rate: $\mathcal{U}(\{5 \cdot 10^{-1}, 2 \cdot 10^{-1}, 1 \cdot 10^{-1}, 5 \cdot 10^{-2}, 2 \cdot 10^{-2}, 1 \cdot 10^{-2}\})$, history size: $\mathcal{U}(\{75, 100, 125, 150, 175, 200, 225, 250\})$
- **ENGD (full):** damping: $\mathcal{U}(\{1\cdot 10^{-6}, 1\cdot 10^{-8}, 1\cdot 10^{-10}, 1\cdot 10^{-12}, 0\})$, exponential moving average: $\mathcal{U}(\{0, 3\cdot 10^{-1}, 6\cdot 10^{-1}, 9\cdot 10^{-1}, 9.9\cdot 10^{-1}\})$, initialize Gramian to identity: $\mathcal{U}(\{\text{no}, \text{yes}\})$
- **ENGD (layer-wise):** damping: $\mathcal{U}(\{1\cdot 10^{-4}, 1\cdot 10^{-6}, 1\cdot 10^{-8}, 1\cdot 10^{-10}, 0\})$, exponential moving average: $\mathcal{U}(\{0, 3\cdot 10^{-1}, 6\cdot 10^{-1}, 9\cdot 10^{-1}, 9.9\cdot 10^{-1}\})$, initialize Gramian to identity: $\mathcal{U}(\{\text{no, yes}\})$
- **KFAC:** damping: $\mathcal{LU}([1\cdot 10^{-13}; 1\cdot 10^{-7}])$, momentum: $\mathcal{U}([0; 9.9\cdot 10^{-1}])$, exponential moving average: $\mathcal{U}([0; 9.9\cdot 10^{-1}])$, initialize Kronecker factors to identity: yes
- **KFAC*:** damping: $\mathcal{LU}([1 \cdot 10^{-13}; 1 \cdot 10^{-7}])$, exponential moving average: $\mathcal{U}([0; 9.9 \cdot 10^{-1}])$, initialize Kronecker factors to identity: yes
- $2 \rightarrow 64 \rightarrow 64 \rightarrow 48 \rightarrow 48 \rightarrow 1$ MLP with $D=9\,873$
 - **SGD:** learning rate: $\mathcal{LU}([1 \cdot 10^{-3}; 1 \cdot 10^{-2}])$, momentum: $\mathcal{U}(\{0, 3 \cdot 10^{-1}, 6 \cdot 10^{-1}, 9 \cdot 10^{-1}\})$
 - Adam: learning rate: $\mathcal{LU}([1 \cdot 10^{-4}; 5 \cdot 10^{-1}])$
 - **Hessian-free:** curvature matrix: $\mathcal{U}(\{GGN, Hessian\})$, initial damping: $\mathcal{U}(\{1, 1 \cdot 10^{-1}, 1 \cdot 10^{-2}, 1 \cdot 10^{-3}, 1 \cdot 10^{-4}\})$, constant damping: $\mathcal{U}(\{no, yes\})$, maximum CG iterations: $\mathcal{U}(\{50, 250\})$
 - **LBFGS:** learning rate: $\mathcal{U}(\{5 \cdot 10^{-1}, 2 \cdot 10^{-1}, 1 \cdot 10^{-1}, 5 \cdot 10^{-2}, 2 \cdot 10^{-2}, 1 \cdot 10^{-2}\})$, history size: $\mathcal{U}(\{50, 75, 100, 125, 150, 175, 200, 225\})$
 - **ENGD (full):** damping: $\mathcal{U}(\{1 \cdot 10^{-8}, 1 \cdot 10^{-9}, 1 \cdot 10^{-10}, 1 \cdot 10^{-11}, 1 \cdot 10^{-12}, 0\})$, exponential moving average: $\mathcal{U}(\{0, 3 \cdot 10^{-1}, 6 \cdot 10^{-1}, 9 \cdot 10^{-1}\})$, initialize Gramian to identity: $\mathcal{U}(\{\text{no}, \text{yes}\})$
 - **ENGD (layer-wise):** damping: $\mathcal{U}(\{1 \cdot 10^{-2}, 1 \cdot 10^{-3}, 1 \cdot 10^{-4}, 1 \cdot 10^{-5}, 1 \cdot 10^{-6}\})$, exponential moving average: $\mathcal{U}(\{0, 3 \cdot 10^{-1}, 6 \cdot 10^{-1}, 9 \cdot 10^{-1}, 9 \cdot 10^{-1}\})$, initialize Gramian to identity: $\mathcal{U}(\{\text{no, yes}\})$
 - **KFAC:** damping: $\mathcal{LU}([1 \cdot 10^{-13}; 1 \cdot 10^{-7}])$, momentum: $\mathcal{U}([0; 9.9 \cdot 10^{-1}])$, exponential moving average: $\mathcal{U}([0; 9.9 \cdot 10^{-1}])$, initialize Kronecker factors to identity: $\mathcal{U}(\{\text{no, yes}\})$
 - **KFAC*:** damping: $\mathcal{LU}([1\cdot 10^{-13}; 1\cdot 10^{-7}])$, exponential moving average: $\mathcal{U}([0; 9.9\cdot 10^{-1}])$, initialize Kronecker factors to identity: $\mathcal{U}(\{\text{no, yes}\})$
- $2 \rightarrow 256 \rightarrow 256 \rightarrow 128 \rightarrow 128 \rightarrow 1$ MLP with $D=116\,097$
 - **SGD:** learning rate: $\mathcal{LU}([1 \cdot 10^{-3}; 1 \cdot 10^{-2}])$, momentum: $\mathcal{U}(\{0, 3 \cdot 10^{-1}, 6 \cdot 10^{-1}, 9 \cdot 10^{-1}\})$
 - Adam: learning rate: $\mathcal{LU}([1 \cdot 10^{-4}; 5 \cdot 10^{-1}])$
 - **Hessian-free:** curvature matrix: $\mathcal{U}(\{\text{GGN}, \text{Hessian}\})$, initial damping: $\mathcal{U}(\{1, 1 \cdot 10^{-1}, 1 \cdot 10^{-2}, 1 \cdot 10^{-3}, 1 \cdot 10^{-4}\})$, constant damping: $\mathcal{U}(\{\text{no}, \text{yes}\})$, maximum CG iterations: $\mathcal{U}(\{50, 250\})$
 - **LBFGS:** learning rate: $\mathcal{U}(\{5 \cdot 10^{-1}, 2 \cdot 10^{-1}, 1 \cdot 10^{-1}, 5 \cdot 10^{-2}, 2 \cdot 10^{-2}, 1 \cdot 10^{-2}\})$, history size: $\mathcal{U}(\{50, 75, 100, 125, 150, 175, 200, 225\})$
 - **KFAC:** damping: $\mathcal{LU}([1 \cdot 10^{-13}; 1 \cdot 10^{-7}])$, momentum: $\mathcal{U}([0; 9.9 \cdot 10^{-1}])$, exponential moving average: $\mathcal{U}([0; 9.9 \cdot 10^{-1}])$, initialize Kronecker factors to identity: $\mathcal{U}(\{\text{no, yes}\})$
 - **KFAC*:** damping: $\mathcal{LU}([1\cdot 10^{-13}; 1\cdot 10^{-7}])$, exponential moving average: $\mathcal{U}([0; 9.9\cdot 10^{-1}])$, initialize Kronecker factors to identity: $\mathcal{U}(\{\text{no, yes}\})$

A.3 5d Poisson Equation

Setup We consider a five-dimensional Poisson equation $-\Delta u(x) = \pi^2 \sum_{i=1}^5 \cos(\pi x_i)$ on the five-dimensional unit square $x \in [0,1]^5$ with cosine sum right-hand side and boundary conditions $u(x) = \sum_{i=1}^5 \cos(\pi x_i)$ for $x \in \partial [0,1]^5$. We sample training batches of size $N_\Omega = 3\,000$, $N_{\partial\Omega} = 500$ and evaluate the L_2 error on a separate set of $30\,000$ data points using the known solution $u_{\star}(x) = \sum_{i=1}^5 \cos(\pi x_i)$. All optimizers except for KFAC sample a new training batch each iteration. KFAC only re-samples every 100 iterations because we noticed significant improvement with multiple iterations on a fixed batch. To make sure that this does not lead to an unfair advantage of KFAC, we conduct an additional experiment where we also tune the batch sampling frequency, as well as other hyper-parameters; see §A.5. The results presented in this section are consistent with this additional experiment (compare the rightmost column of Figure A7 and the leftmost column of Figure A9). Each run is limited to $3000\,\mathrm{s}$. We compare three MLP architectures of increasing size, each of whose linear layers are Tanh-activated except for the final one: a shallow $5 \to 64 \to 1\,\mathrm{MLP}$ with $D = 449\,\mathrm{trainable}$ parameters, a five layer $5 \to 64 \to 64 \to 48 \to 48 \to 1\,\mathrm{MLP}$ with $D = 10\,065\,\mathrm{trainable}$ parameters, and a five layer $5 \to 256 \to 256 \to 128 \to 128 \to 1\,\mathrm{MLP}$ with $D = 116\,864\,\mathrm{trainable}$ parameters. For the biggest architecture, full and layer-wise ENGD lead to out-of-memory errors and are thus not tested in the experiments. Figure A7 visualizes the results.

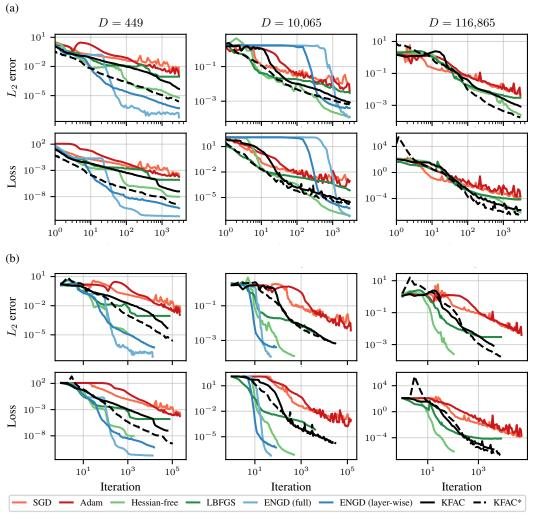


Figure A7: Training loss and evaluation L_2 error for learning the solution to a 5d Poisson equation over (a) time and (b) steps. Columns are different neural networks.

Best run details The runs shown in Figure A7 correspond to the following hyper-parameters:

- $5 \rightarrow 64 \rightarrow 1$ MLP with D = 449
 - **SGD:** learning rate: $4.829757 \cdot 10^{-3}$, momentum: $9 \cdot 10^{-1}$
 - **Adam:** learning rate: $1.527 \, 101 \cdot 10^{-3}$
 - Hessian-free: curvature matrix: GGN, initial damping: 5, constant damping: no, maximum CG iterations: 350
 - **LBFGS:** learning rate: $5 \cdot 10^{-2}$, history size: 125
 - ENGD (full): damping: $1 \cdot 10^{-11}$, exponential moving average: $6 \cdot 10^{-1}$, initialize Gramian to identity: yes
 - ENGD (layer-wise): damping: $1 \cdot 10^{-6}$, exponential moving average: $6 \cdot 10^{-1}$, initialize Gramian to identity: yes
 - **KFAC:** damping: $3.030734 \cdot 10^{-13}$, momentum: $4.410155 \cdot 10^{-1}$, exponential moving average: $3.260663 \cdot 10^{-1}$, initialize Kronecker factors to identity: yes
 - **KFAC*:** damping: $9.835\,853\cdot10^{-13}$, exponential moving average: $7.714\,287\cdot10^{-1}$, initialize Kronecker factors to identity: yes
- $5 \rightarrow 64 \rightarrow 64 \rightarrow 48 \rightarrow 48 \rightarrow 1$ MLP with D = 10065
 - **SGD:** learning rate: $1.007555 \cdot 10^{-3}$, momentum: $9 \cdot 10^{-1}$
 - **Adam:** learning rate: $6.999994 \cdot 10^{-4}$
 - **Hessian-free:** curvature matrix: GGN, initial damping: $1 \cdot 10^{-1}$, constant damping: no, maximum CG iterations: 350
 - **LBFGS:** learning rate: $1 \cdot 10^{-1}$, history size: 225
 - **ENGD (full):** damping: $1 \cdot 10^{-8}$, exponential moving average: $3 \cdot 10^{-1}$, initialize Gramian to identity: no
 - ENGD (layer-wise): damping: $1 \cdot 10^{-6}$, exponential moving average: $3 \cdot 10^{-1}$, initialize Gramian to identity: no
 - **KFAC:** damping: $1.183063 \cdot 10^{-12}$, momentum: $9.058900 \cdot 10^{-1}$, exponential moving average: $9.588846 \cdot 10^{-1}$, initialize Kronecker factors to identity: yes
 - **KFAC*:** damping: $2.829461 \cdot 10^{-10}$, exponential moving average: $9.001393 \cdot 10^{-1}$, initialize Kronecker factors to identity: yes
- $5 \rightarrow 256 \rightarrow 256 \rightarrow 128 \rightarrow 128 \rightarrow 1$ MLP with $D=116\,865$
 - **SGD:** learning rate: $1.924173 \cdot 10^{-3}$, momentum: $9 \cdot 10^{-1}$
 - **Adam:** learning rate: $5.416376 \cdot 10^{-4}$
 - Hessian-free: curvature matrix: GGN, initial damping: 5, constant damping: no, maximum CG iterations: 350
 - **LBFGS:** learning rate: $2 \cdot 10^{-2}$, history size: 225
 - **KFAC:** damping: $1.844213 \cdot 10^{-11}$, momentum: $7.528559 \cdot 10^{-1}$, exponential moving average: $9.307849 \cdot 10^{-1}$, initialize Kronecker factors to identity: yes
 - **KFAC*:** damping: $2.183\,605\cdot10^{-12}$, exponential moving average: $9.563\,992\cdot10^{-1}$, initialize Kronecker factors to identity: yes

Search space details The runs shown in Figure A7 were determined to be the best via a search with approximately 50 runs on the following search spaces which were obtained by refining an initially wider search (\mathcal{U} denotes a uniform, and $\mathcal{L}\mathcal{U}$ a log-uniform distribution):

- $5 \rightarrow 64 \rightarrow 1$ MLP with D = 449
 - **SGD:** learning rate: $\mathcal{LU}([1 \cdot 10^{-3}; 1 \cdot 10^{-2}])$, momentum: $\mathcal{U}(\{0, 3 \cdot 10^{-1}, 6 \cdot 10^{-1}, 9 \cdot 10^{-1}\})$
 - Adam: learning rate: $\mathcal{LU}([1 \cdot 10^{-4}; 5 \cdot 10^{-1}])$
 - **Hessian-free:** curvature matrix: $\mathcal{U}(\{\text{GGN}, \text{Hessian}\})$, initial damping: $\mathcal{U}(\{1, 1\cdot 10^{-1}, 1\cdot 10^{-2}, 1\cdot 10^{-3}, 1\cdot 10^{-4}\})$, constant damping: $\mathcal{U}(\{\text{no}, \text{yes}\})$, maximum CG iterations: $\mathcal{U}(\{50, 250\})$
 - **LBFGS:** learning rate: $\mathcal{U}(\{5\cdot 10^{-1}, 2\cdot 10^{-1}, 1\cdot 10^{-1}, 5\cdot 10^{-2}, 2\cdot 10^{-2}, 1\cdot 10^{-2}\})$, history size: $\mathcal{U}(\{50, 75, 100, 125, 150, 175, 200, 225\})$

- **ENGD (full):** damping: $\mathcal{U}(\{1 \cdot 10^{-8}, 1 \cdot 10^{-9}, 1 \cdot 10^{-10}, 1 \cdot 10^{-11}, 1 \cdot 10^{-12}, 0\})$, exponential moving average: $\mathcal{U}(\{0, 3 \cdot 10^{-1}, 6 \cdot 10^{-1}, 9 \cdot 10^{-1}\})$, initialize Gramian to identity: $\mathcal{U}(\{\text{no, yes}\})$
- **ENGD (layer-wise):** damping: $\mathcal{U}(\{1 \cdot 10^{-2}, 1 \cdot 10^{-3}, 1 \cdot 10^{-4}, 1 \cdot 10^{-5}, 1 \cdot 10^{-6}\})$, exponential moving average: $\mathcal{U}(\{0, 3 \cdot 10^{-1}, 6 \cdot 10^{-1}, 9 \cdot 10^{-1}, 9 \cdot 10^{-1}\})$, initialize Gramian to identity: $\mathcal{U}(\{\text{no, yes}\})$
- **KFAC:** damping: $\mathcal{LU}([1\cdot 10^{-13}; 1\cdot 10^{-7}])$, momentum: $\mathcal{U}([0; 9.9\cdot 10^{-1}])$, exponential moving average: $\mathcal{U}([0; 9.9\cdot 10^{-1}])$, initialize Kronecker factors to identity: yes
- **KFAC*:** damping: $\mathcal{LU}([1 \cdot 10^{-13}; 1 \cdot 10^{-7}])$, exponential moving average: $\mathcal{U}([0; 9.9 \cdot 10^{-1}])$, initialize Kronecker factors to identity: yes
- $5 \rightarrow 64 \rightarrow 64 \rightarrow 48 \rightarrow 48 \rightarrow 1$ MLP with $D=10\,065$
 - **SGD:** learning rate: $\mathcal{LU}([1\cdot 10^{-3}; 1\cdot 10^{-2}])$, momentum: $\mathcal{U}(\{0, 3\cdot 10^{-1}, 6\cdot 10^{-1}, 9\cdot 10^{-1}\})$
 - Adam: learning rate: $\mathcal{LU}([1 \cdot 10^{-4}; 5 \cdot 10^{-1}])$
 - **Hessian-free:** curvature matrix: $\mathcal{U}(\{GGN, Hessian\})$, initial damping: $\mathcal{U}(\{1, 1 \cdot 10^{-1}, 1 \cdot 10^{-2}, 1 \cdot 10^{-3}, 1 \cdot 10^{-4}\})$, constant damping: $\mathcal{U}(\{no, yes\})$, maximum CG iterations: $\mathcal{U}(\{50, 250\})$
 - **LBFGS:** learning rate: $\mathcal{U}(\{5\cdot 10^{-1}, 2\cdot 10^{-1}, 1\cdot 10^{-1}, 5\cdot 10^{-2}, 2\cdot 10^{-2}, 1\cdot 10^{-2}\})$, history size: $\mathcal{U}(\{50, 75, 100, 125, 150, 175, 200, 225\})$
 - **ENGD (full):** damping: $\mathcal{U}(\{1 \cdot 10^{-8}, 1 \cdot 10^{-9}, 1 \cdot 10^{-10}, 1 \cdot 10^{-11}, 1 \cdot 10^{-12}, 0\})$, exponential moving average: $\mathcal{U}(\{0, 3 \cdot 10^{-1}, 6 \cdot 10^{-1}, 9 \cdot 10^{-1}\})$, initialize Gramian to identity: $\mathcal{U}(\{\text{no, yes}\})$
 - **ENGD (layer-wise):** damping: $\mathcal{U}(\{1\cdot 10^{-2}, 1\cdot 10^{-3}, 1\cdot 10^{-4}, 1\cdot 10^{-5}, 1\cdot 10^{-6}\})$, exponential moving average: $\mathcal{U}(\{0, 3\cdot 10^{-1}, 6\cdot 10^{-1}, 9\cdot 10^{-1}, 9.9\cdot 10^{-1}\})$, initialize Gramian to identity: $\mathcal{U}(\{\text{no, yes}\})$
 - **KFAC:** damping: $\mathcal{LU}([1\cdot 10^{-13}; 1\cdot 10^{-7}])$, momentum: $\mathcal{U}([0; 9.9\cdot 10^{-1}])$, exponential moving average: $\mathcal{U}([0; 9.9\cdot 10^{-1}])$, initialize Kronecker factors to identity: yes
 - **KFAC*:** damping: $\mathcal{LU}([1\cdot 10^{-12}; 1\cdot 10^{-6}])$, exponential moving average: $\mathcal{U}([0; 9.9\cdot 10^{-1}])$, initialize Kronecker factors to identity: yes
- $5 \rightarrow 256 \rightarrow 256 \rightarrow 128 \rightarrow 128 \rightarrow 1$ MLP with $D=116\,865$
 - **SGD:** learning rate: $\mathcal{LU}([1 \cdot 10^{-3}; 1 \cdot 10^{-2}])$, momentum: $\mathcal{U}(\{0, 3 \cdot 10^{-1}, 6 \cdot 10^{-1}, 9 \cdot 10^{-1}\})$
 - Adam: learning rate: $\mathcal{LU}([1 \cdot 10^{-4}; 5 \cdot 10^{-1}])$
 - **Hessian-free:** curvature matrix: $\mathcal{U}(\{\text{GGN}, \text{Hessian}\})$, initial damping: $\mathcal{U}(\{1, 1 \cdot 10^{-1}, 1 \cdot 10^{-2}, 1 \cdot 10^{-3}, 1 \cdot 10^{-4}\})$, constant damping: $\mathcal{U}(\{\text{no}, \text{yes}\})$, maximum CG iterations: $\mathcal{U}(\{50, 250\})$
 - **LBFGS:** learning rate: $\mathcal{U}(\{5\cdot 10^{-1}, 2\cdot 10^{-1}, 1\cdot 10^{-1}, 5\cdot 10^{-2}, 2\cdot 10^{-2}, 1\cdot 10^{-2}\})$, history size: $\mathcal{U}(\{50, 75, 100, 125, 150, 175, 200, 225\})$
 - **KFAC:** damping: $\mathcal{LU}([1\cdot 10^{-13}; 1\cdot 10^{-7}])$, momentum: $\mathcal{U}([0; 9.9\cdot 10^{-1}])$, exponential moving average: $\mathcal{U}([0; 9.9\cdot 10^{-1}])$, initialize Kronecker factors to identity: yes
 - **KFAC*:** damping: $\mathcal{LU}([1 \cdot 10^{-12}; 1 \cdot 10^{-6}])$, exponential moving average: $\mathcal{U}([0; 9.9 \cdot 10^{-1}])$, initialize Kronecker factors to identity: yes

A.4 10d Poisson Equation

Setup We consider a 10-dimensional Poisson equation $-\Delta u(\boldsymbol{x})=0$ on the 10-dimensional unit square $\boldsymbol{x}\in[0,1]^5$ with zero right-hand side and harmonic mixed second order polynomial boundary conditions $u(\boldsymbol{x})=\sum_{i=1}^{d/2}x_{2i-1}x_{2i}$ for $\boldsymbol{x}\in\partial[0,1]^d$. We sample training batches of size $N_\Omega=3\,000,N_{\partial\Omega}=1000$ and evaluate the L_2 error on a separate set of 30 000 data points using the known solution $u_\star(\boldsymbol{x})=\sum_{i=1}^{d/2}x_{2i-1}x_{2i}$. All optimizers except for KFAC sample a new training batch each iteration. KFAC only re-samples every 100 iterations because we noticed significant improvement with multiple iterations on a fixed batch. Each run is limited to $6\,000\,\mathrm{s}$. We use a $10\to256\to256\to128\to128\to1$ MLP with $D=118\,145$ MLP whose linear layers are Tanh-activated except for the final one. Figure A8 visualizes the results.

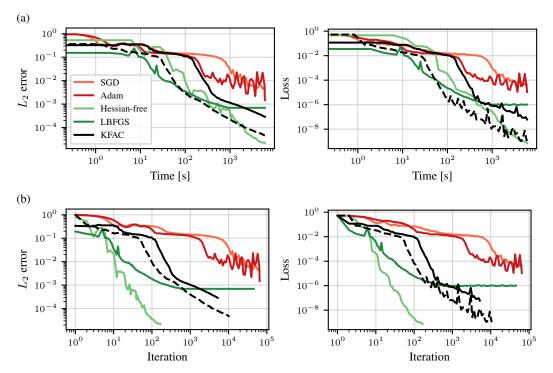


Figure A8: Training loss and evaluation L_2 error for learning the solution to a 10d Poisson equation over (a) time and (b) steps.

Best run details The runs shown in Figure A8 correspond to the following hyper-parameters:

- **SGD:** learning rate: $6.550109 \cdot 10^{-3}$, momentum: $9 \cdot 10^{-1}$
- **Adam:** learning rate: $1.359480 \cdot 10^{-4}$
- Hessian-free: curvature matrix: GGN, initial damping: $1\cdot 10^{-3}$, constant damping: no, maximum CG iterations: 250
- **LBFGS:** learning rate: $2 \cdot 10^{-1}$, history size: 200
- **KFAC:** damping: $1.056\,857\cdot10^{-13}$, momentum: $7.160\,131\cdot10^{-1}$, exponential moving average: $9.622\,372\cdot10^{-1}$, initialize Kronecker factors to identity: yes
- KFAC*: damping: $7.978\,934\cdot10^{-11}$, exponential moving average: $8.950\,193\cdot10^{-1}$, initialize Kronecker factors to identity: yes

Search space details The runs shown in Figure A8 were determined to be the best via a Bayesian search on the following search spaces which each optimizer given approximately the same total computational time (\mathcal{U} denotes a uniform, and $\mathcal{L}\mathcal{U}$ a log-uniform distribution):

- **SGD:** learning rate: $\mathcal{LU}([1 \cdot 10^{-3}; 1 \cdot 10^{-2}])$, momentum: $\mathcal{U}(\{0, 3 \cdot 10^{-1}, 6 \cdot 10^{-1}, 9 \cdot 10^{-1}\})$
- Adam: learning rate: $\mathcal{LU}([5e-05; 5 \cdot 10^{-3}])$
- Hessian-free: curvature matrix: $\mathcal{U}(\{\text{GGN}, \text{Hessian}\})$, initial damping: $\mathcal{U}(\{1, 1 \cdot 10^{-1}, 1 \cdot 10^{-2}, 1 \cdot 10^{-3}, 1 \cdot 10^{-4}\})$, constant damping: $\mathcal{U}(\{\text{no}, \text{yes}\})$, maximum CG iterations: $\mathcal{U}(\{50, 250\})$
- **LBFGS:** learning rate: $\mathcal{U}(\{5\cdot 10^{-1}, 2\cdot 10^{-1}, 1\cdot 10^{-1}, 5\cdot 10^{-2}, 2\cdot 10^{-2}, 1\cdot 10^{-2}\})$, history size: $\mathcal{U}(\{50, 75, 100, 125, 150, 175, 200, 225\})$
- KFAC: damping: $\mathcal{LU}([1\cdot 10^{-14};1\cdot 10^{-8}])$, momentum: $\mathcal{U}([0;9.9\cdot 10^{-1}])$, exponential moving average: $\mathcal{U}([5\cdot 10^{-1};9.9\cdot 10^{-1}])$, initialize Kronecker factors to identity: yes
- KFAC*: damping: $\mathcal{LU}([1\cdot 10^{-12}; 1\cdot 10^{-6}])$, exponential moving average: $\mathcal{U}([0; 9.9\cdot 10^{-1}])$, initialize Kronecker factors to identity: yes

A.5 5/10/100-d Poisson Equations with Bayesian Search

Setup Here, we consider three Poisson equations $-\Delta u(x) = f(x)$ with different right-hand sides and boundary conditions on the unit square $x \in [0,1]^d$:

- d=5 with cosine sum right-hand side $f(\boldsymbol{x})=\pi^2\sum_{i=1}^d\cos(\pi x_i)$, boundary conditions $u(\boldsymbol{x})=\sum_{i=1}^d\cos(\pi x_i)$ for $\boldsymbol{x}\in\partial[0,1]^d$, and known solution $u_\star(\boldsymbol{x})=\sum_{i=1}^d\cos(\pi x_i)$. We assign each run a budget of $3\,000\,\mathrm{s}$.
- d=10 with zero right-hand side $f(\boldsymbol{x})=0$, harmonic mixed second order polynomial boundary conditions $u(\boldsymbol{x})=\sum_{i=1}^{d/2}x_{2i-1}x_{2i}$ for $\boldsymbol{x}\in\partial[0,1]^d$, and known solution $u_\star(\boldsymbol{x})=\sum_{i=1}^{d/2}x_{2i-1}x_{2i}$. We assign each run a budget of $6\,000\,\mathrm{s}$.
- d=100 with constant non-zero right-hand side $f(\boldsymbol{x})=-2d$, square norm boundary conditions $u(\boldsymbol{x})=\|\boldsymbol{x}\|_2^2$ for $\boldsymbol{x}\in\partial[0,1]^d$, and known solution $u_\star(\boldsymbol{x})=\|\boldsymbol{x}\|_2^2$. We assign each run a budget of $10\,000\,\mathrm{s}$.

We tune the optimizer-hyperparameters described in §A.1, as well as the batch sizes N_{Ω} , $N_{\partial\Omega}$, and their associated re-sampling frequencies using Bayesian search. We use five layer MLP architectures with varying widths whose layers are Tanh-activated except for the final layer. These architectures are too large to be optimized by ENGD. Figure A9 visualizes the results.

Best run details The runs shown in Figure A9 correspond to the following hyper-parameters:

- 5d Poisson equation, $5 \rightarrow 256 \rightarrow 256 \rightarrow 128 \rightarrow 128 \rightarrow 1$ MLP with $D=116\,865$
 - **SGD:** learning rate: $2.686653 \cdot 10^{-4}$, momentum: $9.878243 \cdot 10^{-1}$, N_{Ω} : 606, $N_{\partial\Omega}$: 2001, batch sampling frequency: 1570
 - Adam: learning rate: $6.111767 \cdot 10^{-5}$, N_{Ω} : 534, $N_{\partial\Omega}$: 1021, batch sampling frequency: 8220
 - **Hessian-free:** curvature matrix: GGN, initial damping: $1.541\,954\cdot10^1$, constant damping: no, maximum CG iterations: 358, N_{Ω} : $1\,084$, $N_{\partial\Omega}$: $3\,837$, batch sampling frequency: 230
 - **LBFGS:** learning rate: $1.749124 \cdot 10^{-1}$, history size: 339, N_{Ω} : 5391, $N_{\partial\Omega}$: 4768, batch sampling frequency: 155
 - **KFAC:** damping: $4.251\,462\cdot10^{-10}$, momentum: $9.198\,986\cdot10^{-1}$, exponential moving average: $9.737\,093\cdot10^{-1}$, initialize Kronecker factors to identity: yes, N_Ω : $4\,690$, $N_{\partial\Omega}$: $2\,708$, batch sampling frequency: $2\,369$
 - KFAC*: damping: $2.240\,865\cdot10^{-12}$, exponential moving average: $8.522\,194\cdot10^{-1}$, initialize Kronecker factors to identity: yes, N_Ω : $3\,149,\,N_{\partial\Omega}$: $3\,801$, batch sampling frequency: $1\,393$
- 10d Poisson equation, $10 \rightarrow 256 \rightarrow 256 \rightarrow 128 \rightarrow 128 \rightarrow 1$ MLP with D=118145
 - **SGD:** learning rate: $5.805\,516\cdot10^{-2}$, momentum: $9.715\,522\cdot10^{-1}$, N_{Ω} : 537, $N_{\partial\Omega}$: $1\,173$, batch sampling frequency: $1\,083$
 - **Adam:** learning rate: $1.337679 \cdot 10^{-4}$, N_{Ω} : 115, $N_{\partial\Omega}$: 1960, batch sampling frequency: 4975
 - **Hessian-free:** curvature matrix: GGN, initial damping: $8.963629 \cdot 10^{-1}$, constant damping: no, maximum CG iterations: 143, N_{Ω} : 3736, $N_{\partial\Omega}$: 961, batch sampling frequency: 3
 - **LBFGS:** learning rate: $1.695\,334\cdot10^{-1}$, history size: $338,\,N_\Omega$: $342,\,N_{\partial\Omega}$: 765, batch sampling frequency: 845
 - **KFAC:** damping: $6.575415 \cdot 10^{-4}$, momentum: $9.772500 \cdot 10^{-1}$, exponential moving average: $2.745481 \cdot 10^{-1}$, initialize Kronecker factors to identity: yes, N_{Ω} : 1284, $N_{\partial\Omega}$: 2258, batch sampling frequency: 455
 - **KFAC*:** damping: $7.530\,350\cdot10^{-12}$, exponential moving average: $9.648\,138\cdot10^{-1}$, initialize Kronecker factors to identity: yes, N_Ω : $1\,090$, $N_{\partial\Omega}$: $1\,930$, batch sampling frequency: $2\,454$
- 100d Poisson equation, $100 \to 768 \to 768 \to 512 \to 512 \to 1$ MLP with $D=1\,325\,057$

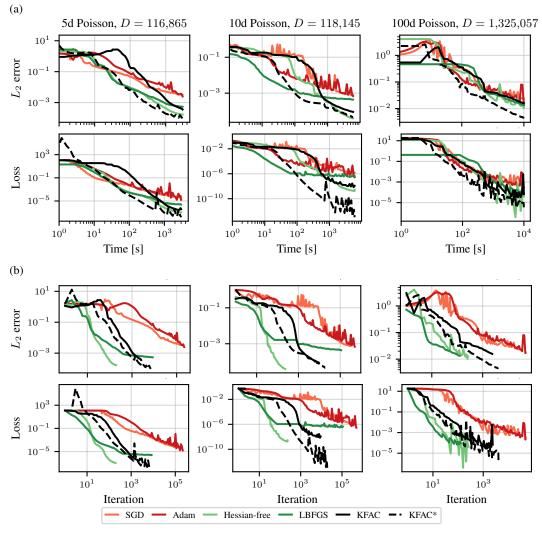


Figure A9: Training loss and evaluation L_2 error for learning the solution to high-dimensional Poisson equations over (a) time and (b) steps using Bayesian search.

- **SGD:** learning rate: $1.450\,764 \cdot 10^{-3}$, momentum: $9.747\,671 \cdot 10^{-1}$, N_{Ω} : $177, N_{\partial\Omega}$: $2\,422$, batch sampling frequency: 519
- Adam: learning rate: $7.894\,685\cdot10^{-5},\,N_\Omega$: $100,\,N_{\partial\Omega}$: 601, batch sampling frequency: 19
- **Hessian-free:** curvature matrix: GGN, initial damping: $7.705318 \cdot 10^{-4}$, constant damping: no, maximum CG iterations: 263, N_{Ω} : 108, $N_{\partial\Omega}$: 2372, batch sampling frequency: 55
- **LBFGS:** learning rate: $1.797\,096\cdot10^{-1}$, history size: 112, N_{Ω} : $2\,115$, $N_{\partial\Omega}$: $1\,852$, batch sampling frequency: 23
- **KFAC:** damping: $9.724\,117\cdot10^{-3}$, momentum: $5.015\,715\cdot10^{-1}$, exponential moving average: $9.200\,952\cdot10^{-1}$, initialize Kronecker factors to identity: yes, N_Ω : $124,\,N_{\partial\Omega}$: $2\,332$, batch sampling frequency: 322
- **KFAC*:** damping: $1.236763 \cdot 10^{-7}$, exponential moving average: $8.302663 \cdot 10^{-1}$, initialize Kronecker factors to identity: yes, N_{Ω} : 175, $N_{\partial\Omega}$: 2086, batch sampling frequency: 16

Search space details The runs shown in Figure A9 were determined to be the best via a Bayesian search on the following search spaces which each optimizer given approximately the same total computational time (\mathcal{U} denotes a uniform, and $\mathcal{L}\mathcal{U}$ a log-uniform distribution):

- 5d Poisson equation, $5 \rightarrow 256 \rightarrow 256 \rightarrow 128 \rightarrow 128 \rightarrow 1$ MLP with $D=116\,865$
 - **SGD:** learning rate: $\mathcal{L}\mathcal{U}([1\cdot 10^{-6};1])$, momentum: $\mathcal{U}([0;9.9\cdot 10^{-1}])$, N_{Ω} : $\mathcal{U}(\{100,101,\ldots,10\,000\})$, $N_{\partial\Omega}$: $\mathcal{U}(\{50,51,\ldots,5\,000\})$, batch sampling frequency: $\mathcal{U}(\{0,1,\ldots,10\,000\})$
 - **Adam:** learning rate: $\mathcal{LU}([1 \cdot 10^{-6}; 1])$, N_{Ω} : $\mathcal{U}(\{100, 101, ..., 10000\})$, $N_{\partial\Omega}$: $\mathcal{U}(\{50, 51, ..., 5000\})$, batch sampling frequency: $\mathcal{U}(\{0, 1, ..., 10000\})$
 - Hessian-free: curvature matrix: $\mathcal{U}(\{\text{GGN}, \text{Hessian}\})$, initial damping: $\mathcal{L}\mathcal{U}([1\cdot 10^{-15};1])$, constant damping: $\mathcal{U}(\{\text{no},\text{yes}\})$, maximum CG iterations: $\mathcal{U}(\{1,2,\ldots,500\})$, N_{Ω} : $\mathcal{U}(\{100,101,\ldots,10\,000\})$, $N_{\partial\Omega}$: $\mathcal{U}(\{50,51,\ldots,5\,000\})$, batch sampling frequency: $\mathcal{U}(\{0,1,\ldots,10\,000\})$
 - **LBFGS:** learning rate: $\mathcal{LU}([1 \cdot 10^{-6}; 1])$, history size: $\mathcal{U}(\{5, 6, \dots, 500\})$, N_{Ω} : $\mathcal{U}(\{100, 101, \dots, 10\,000\})$, $N_{\partial\Omega}$: $\mathcal{U}(\{50, 51, \dots, 5\,000\})$, batch sampling frequency: $\mathcal{U}(\{0, 1, \dots, 10\,000\})$
 - **KFAC:** damping: $\mathcal{LU}([1 \cdot 10^{-15}; 1 \cdot 10^{-2}])$, momentum: $\mathcal{U}([0; 9.9 \cdot 10^{-1}])$, exponential moving average: $\mathcal{U}([0; 9.9 \cdot 10^{-1}])$, initialize Kronecker factors to identity: $\mathcal{U}(\{\text{no, yes}\})$, N_{Ω} : $\mathcal{U}(\{100, 101, \dots, 10000\})$, $N_{\partial\Omega}$: $\mathcal{U}(\{50, 51, \dots, 5000\})$, batch sampling frequency: $\mathcal{U}(\{0, 1, \dots, 10000\})$
 - KFAC*: damping: $\mathcal{L}\mathcal{U}([1\cdot 10^{-15}; 1\cdot 10^{-2}])$, exponential moving average: $\mathcal{U}([0; 9.9\cdot 10^{-1}])$, initialize Kronecker factors to identity: $\mathcal{U}(\{\text{no, yes}\})$, N_{Ω} : $\mathcal{U}(\{100, 101, \dots, 10\,000\})$, $N_{\partial\Omega}$: $\mathcal{U}(\{50, 51, \dots, 5\,000\})$, batch sampling frequency: $\mathcal{U}(\{0, 1, \dots, 10\,000\})$
- 10d Poisson equation, $10 \rightarrow 256 \rightarrow 256 \rightarrow 128 \rightarrow 128 \rightarrow 1$ MLP with D=118145
 - **SGD:** learning rate: $\mathcal{LU}([1 \cdot 10^{-6}; 1])$, momentum: $\mathcal{U}([0; 9.9 \cdot 10^{-1}])$, N_{Ω} : $\mathcal{U}(\{100, 101, \dots, 5000\})$, $N_{\partial\Omega}$: $\mathcal{U}(\{50, 51, \dots, 2500\})$, batch sampling frequency: $\mathcal{U}(\{0, 1, \dots, 5000\})$
 - **Adam:** learning rate: $\mathcal{LU}([1 \cdot 10^{-6}; 1])$, N_{Ω} : $\mathcal{U}(\{100, 101, ..., 5000\})$, $N_{\partial\Omega}$: $\mathcal{U}(\{50, 51, ..., 2500\})$, batch sampling frequency: $\mathcal{U}(\{0, 1, ..., 5000\})$
 - Hessian-free: curvature matrix: $\mathcal{U}(\{\text{GGN}, \text{Hessian}\})$, initial damping: $\mathcal{L}\mathcal{U}([1\cdot 10^{-15};1])$, constant damping: $\mathcal{U}(\{\text{no},\text{yes}\})$, maximum CG iterations: $\mathcal{U}(\{1,2,\ldots,500\})$, N_{Ω} : $\mathcal{U}(\{100,101,\ldots,5000\})$, $N_{\partial\Omega}$: $\mathcal{U}(\{50,51,\ldots,2500\})$, batch sampling frequency: $\mathcal{U}(\{0,1,\ldots,5000\})$
 - **LBFGS:** learning rate: $\mathcal{LU}([1 \cdot 10^{-6}; 1])$, history size: $\mathcal{U}(\{5, 6, ..., 500\})$, N_{Ω} : $\mathcal{U}(\{100, 101, ..., 5\,000\})$, $N_{\partial\Omega}$: $\mathcal{U}(\{50, 51, ..., 2\,500\})$, batch sampling frequency: $\mathcal{U}(\{0, 1, ..., 5\,000\})$
 - **KFAC:** damping: $\mathcal{L}\mathcal{U}([1 \cdot 10^{-15}; 1 \cdot 10^{-2}])$, momentum: $\mathcal{U}([0; 9.9 \cdot 10^{-1}])$, exponential moving average: $\mathcal{U}([0; 9.9 \cdot 10^{-1}])$, initialize Kronecker factors to identity: $\mathcal{U}(\{\text{no, yes}\})$, N_{Ω} : $\mathcal{U}(\{100, 101, \dots, 5000\})$, $N_{\partial\Omega}$: $\mathcal{U}(\{50, 51, \dots, 2500\})$, batch sampling frequency: $\mathcal{U}(\{0, 1, \dots, 5000\})$
 - KFAC*: damping: $\mathcal{LU}([1\cdot 10^{-15}; 1\cdot 10^{-2}])$, exponential moving average: $\mathcal{U}([0; 9.9\cdot 10^{-1}])$, initialize Kronecker factors to identity: $\mathcal{U}(\{\text{no, yes}\})$, N_{Ω} : $\mathcal{U}(\{100, 101, \ldots, 5\,000\})$, $N_{\partial\Omega}$: $\mathcal{U}(\{50, 51, \ldots, 2\,500\})$, batch sampling frequency: $\mathcal{U}(\{0, 1, \ldots, 5\,000\})$
- 100d Poisson equation, $100 \to 768 \to 768 \to 512 \to 512 \to 1$ MLP with $D=1\,325\,057$
 - **SGD:** learning rate: $\mathcal{L}\mathcal{U}([1 \cdot 10^{-6}; 1])$, momentum: $\mathcal{U}([0; 9.9 \cdot 10^{-1}])$, N_{Ω} : $\mathcal{U}(\{100, 101, \dots, 5000\})$, $N_{\partial\Omega}$: $\mathcal{U}(\{50, 51, \dots, 2500\})$, batch sampling frequency: $\mathcal{U}(\{0, 1, \dots, 1000\})$
 - **Adam:** learning rate: $\mathcal{LU}([1 \cdot 10^{-6}; 1])$, N_{Ω} : $\mathcal{U}(\{100, 101, \dots, 5000\})$, $N_{\partial\Omega}$: $\mathcal{U}(\{50, 51, \dots, 2500\})$, batch sampling frequency: $\mathcal{U}(\{0, 1, \dots, 1000\})$
 - **Hessian-free:** curvature matrix: $\mathcal{U}(\{\text{GGN}, \text{Hessian}\})$, initial damping: $\mathcal{L}\mathcal{U}([1\cdot 10^{-15};1])$, constant damping: $\mathcal{U}(\{\text{no},\text{yes}\})$, maximum CG iterations: $\mathcal{U}(\{1,2,\ldots,500\})$, N_{Ω} : $\mathcal{U}(\{100,101,\ldots,5000\})$, $N_{\partial\Omega}$: $\mathcal{U}(\{50,51,\ldots,2500\})$, batch sampling frequency: $\mathcal{U}(\{0,1,\ldots,1000\})$

- **LBFGS:** learning rate: $\mathcal{LU}([1 \cdot 10^{-6}; 1])$, history size: $\mathcal{U}(\{5, 6, ..., 500\})$, N_{Ω} : $\mathcal{U}(\{100, 101, ..., 5\,000\})$, $N_{\partial\Omega}$: $\mathcal{U}(\{50, 51, ..., 2\,500\})$, batch sampling frequency: $\mathcal{U}(\{0, 1, ..., 1\,000\})$
- **KFAC:** damping: $\mathcal{LU}([1 \cdot 10^{-15}; 1 \cdot 10^{-2}])$, momentum: $\mathcal{U}([0; 9.9 \cdot 10^{-1}])$, exponential moving average: $\mathcal{U}([0; 9.9 \cdot 10^{-1}])$, initialize Kronecker factors to identity: $\mathcal{U}(\{\text{no, yes}\})$, N_{Ω} : $\mathcal{U}(\{100, 101, \dots, 5000\})$, $N_{\partial\Omega}$: $\mathcal{U}(\{50, 51, \dots, 2500\})$, batch sampling frequency: $\mathcal{U}(\{0, 1, \dots, 1000\})$
- **KFAC*:** damping: $\mathcal{LU}([1 \cdot 10^{-15}; 1 \cdot 10^{-2}])$, exponential moving average: $\mathcal{U}([0; 9.9 \cdot 10^{-1}])$, initialize Kronecker factors to identity: $\mathcal{U}(\{\text{no, yes}\})$, N_{Ω} : $\mathcal{U}(\{100, 101, \ldots, 5000\})$, $N_{\partial\Omega}$: $\mathcal{U}(\{50, 51, \ldots, 2500\})$, batch sampling frequency: $\mathcal{U}(\{0, 1, \ldots, 1000\})$

A.6 PINN Loss for the Heat Equation

Consider the $(\tilde{d}+1)$ -dimensional homogeneous heat equation

$$\partial_t u(t, \tilde{\boldsymbol{x}}) - \kappa \Delta_{\tilde{\boldsymbol{x}}} u(t, \tilde{\boldsymbol{x}}) = 0$$

with spatial coordinates $\tilde{\boldsymbol{x}} \in \Omega \subseteq \mathbb{R}^{\tilde{d}}$ and time coordinate $t \in T \subseteq \mathbb{R}$ where T is a time interval and $\kappa > 0$ denotes the heat conductivity. In this case, our neural network processes a $(d = \tilde{d} + 1)$ -dimensional vector $\boldsymbol{x} = (t, \tilde{\boldsymbol{x}}^\top)^\top \in \mathbb{R}^d$ and we can re-write the heat equation as

$$\partial_{x_1} u(\boldsymbol{x}) - \kappa \sum_{d=2}^d \Delta_{x_d} u(\boldsymbol{x}) = 0.$$

In the following, we consider the unit time interval T=[0;1], the unit square $\Omega=[0;1]^{\bar{d}}$ and set $\kappa=1/4$. There are two types of constraints we need to enforce on the heat equation in order to obtain unique solutions: initial conditions and boundary conditions. As our framework for the KFAC approximation assumes only two terms in the loss function, we combine the contributions from the boundary and initial values into one term.

To make this more precise, consider the following example solution of the heat equation, which will be used later on as well. As initial conditions, we use $u_0(\tilde{\boldsymbol{x}}) = u(0, \tilde{\boldsymbol{x}}) = \prod_{i=1}^{\tilde{d}} \sin(\pi \tilde{x}_i)$ for $\tilde{\boldsymbol{x}} \in \Omega$. For boundary conditions, we use $g(t, \tilde{\boldsymbol{x}}) = 0$ for $(t, \tilde{\boldsymbol{x}}) \in T \times \partial \Omega$. The manufactured solution is

$$u_{\star}(t, \tilde{\boldsymbol{x}}) = \exp\left(-\frac{\pi^2 \tilde{d}t}{4}\right) \prod_{i=1}^{\tilde{d}} \sin(\pi[\tilde{x}_i]).$$

The PINN loss for this problem consists of three terms: a PDE term, an initial value condition term, and a spatial boundary condition term,

$$L(\boldsymbol{\theta}) = \frac{1}{N_{\Omega}} \sum_{n=1}^{N_{\Omega}} \left(\partial_t u_{\boldsymbol{\theta}}(\boldsymbol{x}_n^{\Omega}) - \frac{1}{4} \Delta_{\tilde{\boldsymbol{x}}_n} u_{\boldsymbol{\theta}}(\boldsymbol{x}_n^{\Omega}) \right)^2$$
$$+ \frac{1}{N_{\partial \Omega}} \sum_{n=1}^{N_{\partial \Omega}} \left(u_{\boldsymbol{\theta}}(\boldsymbol{x}_n^{\partial \Omega}) - g(\boldsymbol{x}_n^{\partial \Omega}) \right)^2$$
$$+ \frac{1}{N_0} \sum_{n=1}^{N_0} \left(u_{\boldsymbol{\theta}}(0, \boldsymbol{x}_n^0) - u_0(\boldsymbol{x}_n^0) \right)^2$$

with $\boldsymbol{x}_n^\Omega \sim \mathrm{T} \times \Omega$, and $\boldsymbol{x}_n^{\partial\Omega} \sim \mathrm{T} \times \partial\Omega$, and $\boldsymbol{x}_n^0 \sim \{0\} \times \Omega$. To fit this loss into our framework which assumes two loss terms, each of whose curvature is approximated with a Kronecker factor, we combine the initial value and boundary value conditions into a single term. Assuming $N_{\partial\Omega} = N_0 = N_{\text{cond}}/2$ without loss of generality, we write

$$L(\boldsymbol{\theta}) = \underbrace{\frac{1}{N_{\Omega}} \sum_{n=1}^{N_{\Omega}} \left\| \partial_{t} u_{\boldsymbol{\theta}}(\boldsymbol{x}_{n}^{\Omega}) - \frac{1}{4} \Delta_{\tilde{\boldsymbol{x}}_{n}} u_{\boldsymbol{\theta}}(\boldsymbol{x}_{n}^{\Omega}) - y_{n}^{\Omega} \right\|_{2}^{2}}_{L_{\Omega}(\boldsymbol{\theta})} + \underbrace{\frac{1}{N_{\text{cond}}} \sum_{n=1}^{N_{\text{cond}}} \left\| u_{\boldsymbol{\theta}}(\boldsymbol{x}_{n}^{\text{cond}}) - y_{n}^{\text{cond}} \right\|_{2}^{2}}_{L_{\text{cond}}(\boldsymbol{\theta})}$$

with domain inputs $\boldsymbol{x}_n^{\Omega} \sim \operatorname{T} \times \Omega$ and targets $y_n^{\Omega} = 0$, boundary and initial condition targets $y_n^{\operatorname{cond}} = u_\star(\boldsymbol{x}_n^{\operatorname{cond}})$ with initial inputs $\boldsymbol{x}_n^{\operatorname{cond}} \sim \{0\} \times \Omega$ for $n = 1, \dots, \frac{N_{\operatorname{cond}}}{2}$ and boundary inputs $\boldsymbol{x}_n^{\operatorname{cond}} \sim \operatorname{T} \times \partial \Omega$ for $n = \frac{N_{\operatorname{cond}}}{2} + 1, \dots, N_{\operatorname{cond}}$. This loss has the same structure as the PINN loss in Equation (1).

A.7 1+1d Heat Equation

Setup We consider a 1+1-dimensional heat equation $\partial_t u(t,x) - \kappa \Delta_x u(t,x) = 0$ with $\kappa = 1/4$ on the unit square and unit time interval, $x,t \in [0,1] \times [0,1]$. The equation has zero spatial boundary conditions and the initial values are given by $u(0,x) = \sin(\pi x)$ for $x \in [0,1]$. We sample a single training batch of size $N_\Omega = 900$, $N_{\partial\Omega} = 120$ ($N_{\partial\Omega}/2$ points for the initial value and spatial boundary conditions each) and evaluate the L_2 error on a separate set of 9 000 data points using the known solution $u_\star(t,x) = \exp(-\pi^2 t/4) \sin(\pi x)$. Each run is limited to 1 000 s. We compare three MLP architectures of increasing size, each of whose linear layers are Tanh-activated except for the final one: a shallow $2 \to 64 \to 1$ MLP with D = 257 trainable parameters, a five layer $2 \to 64 \to 64 \to 48 \to 48 \to 1$ MLP with $D = 9\,873$ trainable parameters, and a five layer $2 \to 256 \to 256 \to 128 \to 128 \to 1$ MLP with $D = 116\,097$ trainable parameters. For the biggest architecture, full and layer-wise ENGD lead to out-of-memory errors and are thus not part of the experiments. Figure Figure A10 summarizes the results, and Figure A11 illustrates the learned solutions over training for all optimizers on the shallow MLP

Best run details The runs shown in Figure A10 correspond to the following hyper-parameters:

- $2 \rightarrow 64 \rightarrow 1$ MLP with D = 257
 - **SGD:** learning rate: $1.752752 \cdot 10^{-2}$, momentum: $9.9 \cdot 10^{-1}$
 - **Adam:** learning rate: $8.629\,006\cdot10^{-4}$
 - **Hessian-free:** curvature matrix: GGN, initial damping: $1 \cdot 10^{-4}$, constant damping: no, maximum CG iterations: 350
 - **LBFGS:** learning rate: $1 \cdot 10^{-1}$, history size: 125
 - ENGD (full): damping: $1 \cdot 10^{-12}$, exponential moving average: $9 \cdot 10^{-1}$, initialize Gramian to identity: no
 - **ENGD (layer-wise):** damping: $1 \cdot 10^{-10}$, exponential moving average: $3 \cdot 10^{-1}$, initialize Gramian to identity: no
 - **KFAC:** damping: $1.273754 \cdot 10^{-8}$, momentum: $7.562617 \cdot 10^{-1}$, exponential moving average: $3.611724 \cdot 10^{-1}$, initialize Kronecker factors to identity: yes
 - **KFAC*:** damping: $1.968427 \cdot 10^{-9}$, exponential moving average: $9.703638 \cdot 10^{-1}$, initialize Kronecker factors to identity: yes
- $2 \rightarrow 64 \rightarrow 64 \rightarrow 48 \rightarrow 48 \rightarrow 1$ MLP with $D=9\,873$
 - **SGD:** learning rate: $9.276\,977\cdot 10^{-2}$, momentum: $9.9\cdot 10^{-1}$
 - **Adam:** learning rate: $2.551515 \cdot 10^{-3}$
 - **Hessian-free:** curvature matrix: GGN, initial damping: $1 \cdot 10^{-3}$, constant damping: no, maximum CG iterations: 200
 - **LBFGS:** learning rate: $2 \cdot 10^{-1}$, history size: 125
 - **ENGD (full):** damping: $1 \cdot 10^{-6}$, exponential moving average: $9 \cdot 10^{-1}$, initialize Gramian to identity: no
 - ENGD (layer-wise): damping: $1 \cdot 10^{-8}$, exponential moving average: $6 \cdot 10^{-1}$, initialize Gramian to identity: no
 - **KFAC:** damping: $3.169\,186\cdot10^{-13}$, momentum: $7.075\,879\cdot10^{-1}$, exponential moving average: $8.860\,410\cdot10^{-1}$, initialize Kronecker factors to identity: yes
 - **KFAC*:** damping: $5.035\,695\cdot10^{-14}$, exponential moving average: $9.815\,164\cdot10^{-1}$, initialize Kronecker factors to identity: yes
- $2 \rightarrow 256 \rightarrow 256 \rightarrow 128 \rightarrow 128 \rightarrow 1$ MLP with $D=116\,097$
 - **SGD:** learning rate: $5.709474 \cdot 10^{-2}$, momentum: $9.9 \cdot 10^{-1}$
 - **Adam:** learning rate: $6.716485 \cdot 10^{-4}$

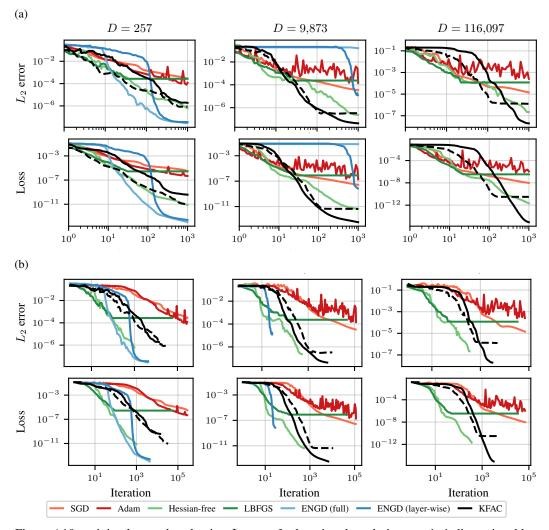


Figure A10: training loss and evaluation L_2 error for learning the solution to a 1+1-dimensional heat equation over (a) time and (b). each column corresponds to a different neural network.

- **Hessian-free:** curvature matrix: GGN, initial damping: $1 \cdot 10^{-2}$, constant damping: no, maximum CG iterations: 300
- **LBFGS:** learning rate: $2 \cdot 10^{-1}$, history size: 125
- **KFAC:** damping: $2.576\,488\cdot10^{-13}$, momentum: $2.043\,395\cdot10^{-2}$, exponential moving average: $9.727\,829\cdot10^{-1}$, initialize Kronecker factors to identity: yes
- **KFAC*:** damping: $7.343493 \cdot 10^{-11}$, exponential moving average: $9.765844 \cdot 10^{-1}$, initialize Kronecker factors to identity: yes

Search space details The runs shown in Figure A10 were determined to be the best via a search with approximately 50 runs on the following search spaces which were obtained by refining an initially wider search (\mathcal{U} denotes a uniform, and $\mathcal{L}\mathcal{U}$ a log-uniform distribution):

- $2 \rightarrow 64 \rightarrow 1$ MLP with D=257
 - **SGD:** learning rate: $\mathcal{LU}([1\cdot 10^{-3};1\cdot 10^{-1}])$, momentum: $\mathcal{U}(\{0,3\cdot 10^{-1},6\cdot 10^{-1},9\cdot 10^{-1},9\cdot 10^{-1}\})$
 - Adam: learning rate: $\mathcal{LU}([5 \cdot 10^{-4}; 1 \cdot 10^{-1}])$

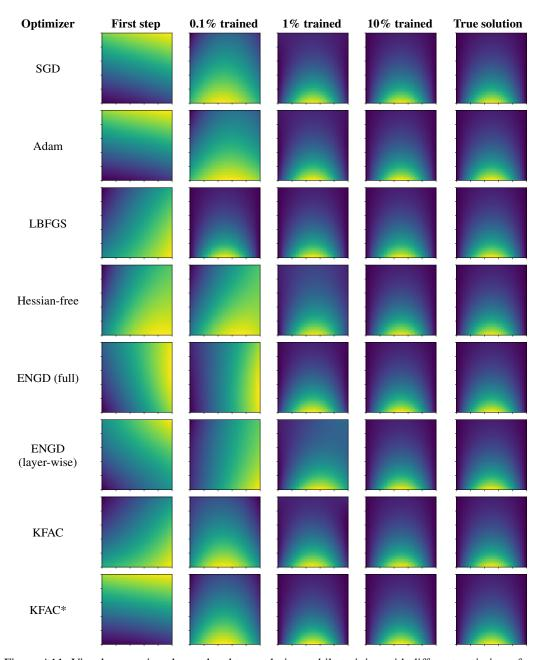


Figure A11: Visual comparison learned and true solutions while training with different optimizers for the 1+1d heat equation using a two-layer MLP (corresponding to the curves in Figure A10 left). All functions are shown on the unit square $(x,t) \in \Omega = [0;1]^2$ and normalized to the unit interval.

- Hessian-free: curvature matrix: $\mathcal{U}(\{\text{GGN}, \text{Hessian}\})$, initial damping: $\mathcal{U}(\{100, 1, 1\cdot 10^{-2}, 1\cdot 10^{-4}, 1\cdot 10^{-6}\})$, constant damping: $\mathcal{U}(\{\text{no}, \text{yes}\})$, maximum CG iterations: $\mathcal{U}(\{50, 250\})$
- **LBFGS:** learning rate: $\mathcal{U}(\{5 \cdot 10^{-1}, 2 \cdot 10^{-1}, 1 \cdot 10^{-1}, 5 \cdot 10^{-2}, 2 \cdot 10^{-2}, 1 \cdot 10^{-2}\})$, history size: $\mathcal{U}(\{75, 100, 125, 150, 175, 200, 225, 250\})$
- **ENGD (full):** damping: $\mathcal{U}(\{1\cdot 10^{-6}, 1\cdot 10^{-8}, 1\cdot 10^{-10}, 1\cdot 10^{-12}, 0\})$, exponential moving average: $\mathcal{U}(\{0, 3\cdot 10^{-1}, 6\cdot 10^{-1}, 9\cdot 10^{-1}, 9.9\cdot 10^{-1}\})$, initialize Gramian to identity: $\mathcal{U}(\{\text{no, yes}\})$

- **ENGD (layer-wise):** damping: $\mathcal{U}(\{1\cdot 10^{-4}, 1\cdot 10^{-6}, 1\cdot 10^{-8}, 1\cdot 10^{-10}, 0\})$, exponential moving average: $\mathcal{U}(\{0, 3\cdot 10^{-1}, 6\cdot 10^{-1}, 9\cdot 10^{-1}, 9\cdot 10^{-1}\})$, initialize Gramian to identity: $\mathcal{U}(\{\text{no, yes}\})$
- **KFAC:** damping: $\mathcal{LU}([1 \cdot 10^{-13}; 1 \cdot 10^{-7}])$, momentum: $\mathcal{U}([5 \cdot 10^{-1}; 9.9 \cdot 10^{-1}])$, exponential moving average: $\mathcal{U}([0; 9.9 \cdot 10^{-1}])$, initialize Kronecker factors to identity:
- **KFAC*:** damping: $\mathcal{LU}([1 \cdot 10^{-13}; 1 \cdot 10^{-7}])$, exponential moving average: $\mathcal{U}([5 \cdot$ 10^{-1} ; $9.9 \cdot 10^{-1}$), initialize Kronecker factors to identity: yes
- $2 \rightarrow 64 \rightarrow 64 \rightarrow 48 \rightarrow 48 \rightarrow 1$ MLP with $D=9\,873$
 - **SGD:** learning rate: $\mathcal{LU}([1 \cdot 10^{-3}; 1 \cdot 10^{-1}])$, momentum: $\mathcal{U}(\{0, 3 \cdot 10^{-1}, 6 \cdot 10^{-1}, 9 \cdot 10^{-1}\})$ $10^{-1}, 9.9 \cdot 10^{-1}$
 - Adam: learning rate: $\mathcal{LU}([5 \cdot 10^{-4}; 1 \cdot 10^{-1}])$
 - **Hessian-free:** curvature matrix: $\mathcal{U}(\{GGN, Hessian\})$, initial damping: $\mathcal{U}(\{100, 1, 1 \cdot$ 10^{-2} , $1 \cdot 10^{-4}$, $1 \cdot 10^{-6}$ }), constant damping: $\mathcal{U}(\{\text{no, yes}\})$, maximum CG iterations: $\mathcal{U}(\{50, 250\})$
 - **LBFGS:** learning rate: $\mathcal{U}(\{5 \cdot 10^{-1}, 2 \cdot 10^{-1}, 1 \cdot 10^{-1}, 5 \cdot 10^{-2}, 2 \cdot 10^{-2}, 1 \cdot 10^{-2}\})$, history size: $\mathcal{U}(\{75, 100, 125, 150, 175, 200, 225, 250\})$
 - **ENGD** (full): damping: $\mathcal{U}(\{1 \cdot 10^{-6}, 1 \cdot 10^{-8}, 1 \cdot 10^{-10}, 1 \cdot 10^{-12}, 0\})$, exponential moving average: $\mathcal{U}(\{0, 3 \cdot 10^{-1}, 6 \cdot 10^{-1}, 9 \cdot 10^{-1}, 9.9 \cdot 10^{-1}\})$, initialize Gramian to identity: $\mathcal{U}(\{no, yes\})$
 - **ENGD (layer-wise):** damping: $\mathcal{U}(\{1\cdot 10^{-4}, 1\cdot 10^{-6}, 1\cdot 10^{-8}, 1\cdot 10^{-10}, 0\})$, exponential moving average: $\mathcal{U}(\{0, 3\cdot 10^{-1}, 6\cdot 10^{-1}, 9\cdot 10^{-1}, 9\cdot 10^{-1}\})$, initialize Gramian to identity: $\mathcal{U}(\{\text{no, yes}\})$
 - KFAC: damping: $\mathcal{LU}([1\cdot 10^{-13}; 1\cdot 10^{-7}])$, momentum: $\mathcal{U}([0; 9.9\cdot 10^{-1}])$, exponential moving average: $\mathcal{U}([5\cdot 10^{-1}; 9.9\cdot 10^{-1}])$, initialize Kronecker factors to identity: yes KFAC*: damping: $\mathcal{LU}([1\cdot 10^{-15}; 1\cdot 10^{-9}])$, exponential moving average: $\mathcal{U}([5\cdot 10^{-15}; 1\cdot 10^{-9}])$
 - 10^{-1} ; $9.9 \cdot 10^{-1}$]), initialize Kronecker factors to identity: yes
- $2 \rightarrow 256 \rightarrow 256 \rightarrow 128 \rightarrow 128 \rightarrow 1$ MLP with $D=116\,097$
 - **SGD:** learning rate: $\mathcal{LU}([1 \cdot 10^{-3}; 1 \cdot 10^{-1}])$, momentum: $\mathcal{U}(\{0, 3 \cdot 10^{-1}, 6 \cdot 10^{-1}, 9 \cdot 10^{-1}\})$ $10^{-1}, 9.9 \cdot 10^{-1})$
 - Adam: learning rate: $\mathcal{LU}([5 \cdot 10^{-4}; 1 \cdot 10^{-1}])$
 - **Hessian-free:** curvature matrix: $\mathcal{U}(\{GGN, Hessian\})$, initial damping: $\mathcal{U}(\{100, 1, 1 \cdot$ 10^{-2} , $1 \cdot 10^{-4}$, $1 \cdot 10^{-6}$ }), constant damping: $\mathcal{U}(\{\text{no, yes}\})$, maximum CG iterations:
 - **LBFGS:** learning rate: $\mathcal{U}(\{5 \cdot 10^{-1}, 2 \cdot 10^{-1}, 1 \cdot 10^{-1}, 5 \cdot 10^{-2}, 2 \cdot 10^{-2}, 1 \cdot 10^{-2}\})$, history size: $\mathcal{U}(\{75, 100, 125, 150, 175, 200, 225, 250\})$
 - **KFAC:** damping: $\mathcal{LU}([1\cdot 10^{-14}; 1\cdot 10^{-7}])$, momentum: $\mathcal{U}([0; 9.9\cdot 10^{-1}])$, exponential moving average: $\mathcal{U}([5\cdot 10^{-1}; 9.9\cdot 10^{-1}])$, initialize Kronecker factors to identity: yes
 - KFAC*: damping: $\mathcal{LU}([1 \cdot 10^{-14}; 1 \cdot 10^{-6}])$, exponential moving average: $\mathcal{U}([5 \cdot$ 10^{-1} ; $9.9 \cdot 10^{-1}$]), initialize Kronecker factors to identity: yes

A.8 4+1d Heat Equation

Setup We consider a 4+1-dimensional heat equation $\partial_t u(t, x) - \kappa \Delta_x u(t, x) = 0$ with $\kappa = 1/4$ on the four-dimensional unit square and unit time interval, $x, t \in [0, 1]^4 \times [0, 1]$. The equation has spatial boundary conditions $u(t, x) = \exp(-t) \sum_{i=1}^4 \sin(2x_i)$ for $t, x \in [0, 1]^4 \times [0, 1]^4$ throughout time, and initial value conditions $u(0, x) = \sum_{i=1}^4 \sin(2x_i)$ for $t, x \in [0, 1] \times \partial [0, 1]^4$ throughout time, and initial value conditions $u(0, x) = \sum_{i=1}^4 \sin(2x_i)$ for $t, x \in [0, 1]$. We sample training batches of size $N_\Omega = 3\,000$, $N_{\partial\Omega} = 500$ ($N_{\partial\Omega}/2$ points for the initial value and spatial boundary conditions each) and evaluate the L_2 error on a separate set of 30 000 data points using the known solution $u_*(t, x) = \exp(-t) \sum_{i=1}^4 \sin(2x_i)$. All optimizers except for KFAC sample a new training batch each iteration. KFAC only re-samples every 100 iterations because we noticed significant improvement with multiple iterations on a fixed batch. To make sure that this does not lead to improvement with multiple iterations on a fixed batch. To make sure that this does not lead to an unfair advantage of KFAC, we conduct an additional experiment where we also tune the batch sampling frequency, as well as other hyper-parameters; see §A.10. The results presented in this section are consistent with this additional experiment (compare the rightmost column of Figure A12

and Figure A14). Each run is limited to 3000 s. We compare three MLP architectures of increasing size, each of whose linear layers are Tanh-activated except for the final one: a shallow $5 \rightarrow 64 \rightarrow 1$ MLP with D=449 trainable weights, a five layer $5 \rightarrow 64 \rightarrow 64 \rightarrow 48 \rightarrow 48 \rightarrow 1$ MLP with $D=10\,065$ trainable weights, and a five layer $5 \rightarrow 256 \rightarrow 256 \rightarrow 128 \rightarrow 128 \rightarrow 1$ MLP with $D=116\,864$ trainable weights. For the biggest architecture, full and layer-wise ENGD lead to out-of-memory errors and are thus not tested. Figure A12 visualizes the results.

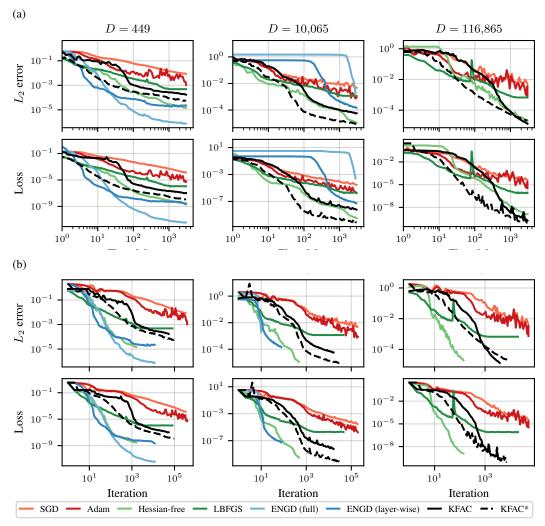


Figure A12: Training loss and evaluation L_2 error for learning the solution to a 4+1-d heat equation over (a) time and (b) steps. Columns are different neural networks.

Search space details The runs shown in Figure A12 were determined to be the best via a search with approximately 50 runs on the following search spaces which were obtained by refining an initially wider search (\mathcal{U} denotes a uniform, and $\mathcal{L}\mathcal{U}$ a log-uniform distribution):

- $5 \rightarrow 64 \rightarrow 1$ MLP with D=449
 - **SGD:** learning rate: $7.737742 \cdot 10^{-3}$, momentum: $9 \cdot 10^{-1}$
 - **Adam:** learning rate: $3.708460 \cdot 10^{-3}$
 - **Hessian-free:** curvature matrix: GGN, initial damping: $2 \cdot 10^{-1}$, constant damping: no, maximum CG iterations: 300
 - **LBFGS:** learning rate: $2 \cdot 10^{-1}$, history size: 175
 - **ENGD** (full): damping: $1 \cdot 10^{-10}$, exponential moving average: $6 \cdot 10^{-1}$, initialize Gramian to identity: yes

- ENGD (layer-wise): damping: $1 \cdot 10^{-6}$, exponential moving average: 0, initialize Gramian to identity: ves
- **KFAC:** damping: $1.000\,288\cdot10^{-9}$, momentum: $9.474\,108\cdot10^{-1}$, exponential moving average: $7.783\,519\cdot10^{-1}$, initialize Kronecker factors to identity: yes
- **KFAC*:** damping: $2.965\,060\cdot10^{-8}$, exponential moving average: $9.574\,717\cdot10^{-1}$, initialize Kronecker factors to identity: yes
- $5 \rightarrow 64 \rightarrow 64 \rightarrow 48 \rightarrow 48 \rightarrow 1$ MLP with $D=10\,065$
 - **SGD:** learning rate: $9.357973 \cdot 10^{-3}$, momentum: $9 \cdot 10^{-1}$
 - **Adam:** learning rate: $7.801748 \cdot 10^{-4}$
 - **Hessian-free:** curvature matrix: GGN, initial damping: $5 \cdot 10^{-3}$, constant damping: no, maximum CG iterations: 400
 - **LBFGS:** learning rate: $1 \cdot 10^{-1}$, history size: 225
 - ENGD (full): damping: $1 \cdot 10^{-8}$, exponential moving average: 0, initialize Gramian to identity: yes
 - ENGD (layer-wise): damping: $1 \cdot 10^{-6}$, exponential moving average: $3 \cdot 10^{-1}$, initialize Gramian to identity: no
 - **KFAC:** damping: $4.143\,385\cdot10^{-14}$, momentum: $7.660\,303\cdot10^{-1}$, exponential moving average: $9.821\,414\cdot10^{-1}$, initialize Kronecker factors to identity: yes
 - **KFAC*:** damping: $1.955740 \cdot 10^{-10}$, exponential moving average: $9.821778 \cdot 10^{-1}$, initialize Kronecker factors to identity: yes
- $5 \rightarrow 256 \rightarrow 256 \rightarrow 128 \rightarrow 128 \rightarrow 1$ MLP with $D=116\,865$
 - **SGD:** learning rate: $7.192473 \cdot 10^{-3}$, momentum: $9 \cdot 10^{-1}$
 - **Adam:** learning rate: $5.266284 \cdot 10^{-4}$
 - **Hessian-free:** curvature matrix: GGN, initial damping: $2 \cdot 10^{-3}$, constant damping: no, maximum CG iterations: 250
 - **LBFGS:** learning rate: $2 \cdot 10^{-1}$, history size: 200
 - **KFAC:** damping: $8.581\,322\cdot10^{-13}$, momentum: $8.501\,747\cdot10^{-1}$, exponential moving average: $9.803\,115\cdot10^{-1}$, initialize Kronecker factors to identity: yes
 - **KFAC*:** damping: $3.405\,440\cdot10^{-14}$, exponential moving average: $8.445\,471\cdot10^{-1}$, initialize Kronecker factors to identity: yes

Search space details The runs shown in Figure A12 were determined to be the best via a search with approximately 50 runs on the following search spaces which were obtained by refining an initially wider search (\mathcal{U} denotes a uniform, and $\mathcal{L}\mathcal{U}$ a log-uniform distribution):

- $5 \rightarrow 64 \rightarrow 1$ MLP with D = 449
 - **SGD:** learning rate: $\mathcal{LU}([1\cdot 10^{-3}; 1\cdot 10^{-2}])$, momentum: $\mathcal{U}(\{0, 3\cdot 10^{-1}, 6\cdot 10^{-1}, 9\cdot 10^{-1}\})$
 - **Adam:** learning rate: $\mathcal{LU}([5 \cdot 10^{-4}; 1 \cdot 10^{-1}])$
 - **Hessian-free:** curvature matrix: $\mathcal{U}(\{\text{GGN}, \text{Hessian}\})$, initial damping: $\mathcal{U}(\{1, 1\cdot 10^{-1}, 1\cdot 10^{-2}, 1\cdot 10^{-3}, 1\cdot 10^{-4}\})$, constant damping: $\mathcal{U}(\{\text{no}, \text{yes}\})$, maximum CG iterations: $\mathcal{U}(\{50, 250\})$
 - **LBFGS:** learning rate: $\mathcal{U}(\{5 \cdot 10^{-1}, 2 \cdot 10^{-1}, 1 \cdot 10^{-1}, 5 \cdot 10^{-2}, 2 \cdot 10^{-2}, 1 \cdot 10^{-2}\})$, history size: $\mathcal{U}(\{50, 75, 100, 125, 150, 175, 200, 225\})$
 - **ENGD (full):** damping: $\mathcal{U}(\{1\cdot 10^{-8}, 1\cdot 10^{-9}, 1\cdot 10^{-10}, 1\cdot 10^{-11}, 1\cdot 10^{-12}, 0\})$, exponential moving average: $\mathcal{U}(\{0, 3\cdot 10^{-1}, 6\cdot 10^{-1}, 9\cdot 10^{-1}\})$, initialize Gramian to identity: $\mathcal{U}(\{\text{no}, \text{yes}\})$
 - **ENGD (layer-wise):** damping: $\mathcal{U}(\{1\cdot 10^{-2}, 1\cdot 10^{-3}, 1\cdot 10^{-4}, 1\cdot 10^{-5}, 1\cdot 10^{-6}\})$, exponential moving average: $\mathcal{U}(\{0, 3\cdot 10^{-1}, 6\cdot 10^{-1}, 9\cdot 10^{-1}, 9.9\cdot 10^{-1}\})$, initialize Gramian to identity: $\mathcal{U}(\{\text{no, yes}\})$
 - **KFAC:** damping: $\mathcal{LU}([1\cdot 10^{-12}; 1\cdot 10^{-6}])$, momentum: $\mathcal{U}([0; 9.9\cdot 10^{-1}])$, exponential moving average: $\mathcal{U}([5\cdot 10^{-1}; 9.9\cdot 10^{-1}])$, initialize Kronecker factors to identity: yes
 - **KFAC*:** damping: $\mathcal{LU}([1 \cdot 10^{-13}; 1 \cdot 10^{-7}])$, exponential moving average: $\mathcal{U}([5 \cdot 10^{-1}; 9.9 \cdot 10^{-1}])$, initialize Kronecker factors to identity: yes

- $5 \rightarrow 64 \rightarrow 64 \rightarrow 48 \rightarrow 48 \rightarrow 1$ MLP with $D=10\,065$
 - **SGD:** learning rate: $\mathcal{LU}([1 \cdot 10^{-3}; 1 \cdot 10^{-2}])$, momentum: $\mathcal{U}(\{0, 3 \cdot 10^{-1}, 6 \cdot 10^{-1}, 9 \cdot 10^{-1}\})$
 - Adam: learning rate: $\mathcal{LU}([5 \cdot 10^{-4}; 1 \cdot 10^{-1}])$
 - **Hessian-free:** curvature matrix: $\mathcal{U}(\{\text{GGN}, \text{Hessian}\})$, initial damping: $\mathcal{U}(\{1, 1 \cdot 10^{-1}, 1 \cdot 10^{-2}, 1 \cdot 10^{-3}, 1 \cdot 10^{-4}\})$, constant damping: $\mathcal{U}(\{\text{no}, \text{yes}\})$, maximum CG iterations: $\mathcal{U}(\{50, 250\})$
 - **LBFGS:** learning rate: $\mathcal{U}(\{5 \cdot 10^{-1}, 2 \cdot 10^{-1}, 1 \cdot 10^{-1}, 5 \cdot 10^{-2}, 2 \cdot 10^{-2}, 1 \cdot 10^{-2}\})$, history size: $\mathcal{U}(\{50, 75, 100, 125, 150, 175, 200, 225\})$
 - **ENGD (full):** damping: $\mathcal{U}(\{1 \cdot 10^{-8}, 1 \cdot 10^{-9}, 1 \cdot 10^{-10}, 1 \cdot 10^{-11}, 1 \cdot 10^{-12}, 0\})$, exponential moving average: $\mathcal{U}(\{0, 3 \cdot 10^{-1}, 6 \cdot 10^{-1}, 9 \cdot 10^{-1}\})$, initialize Gramian to identity: $\mathcal{U}(\{\text{no, yes}\})$
 - **ENGD (layer-wise):** damping: $\mathcal{U}(\{1\cdot 10^{-2}, 1\cdot 10^{-3}, 1\cdot 10^{-4}, 1\cdot 10^{-5}, 1\cdot 10^{-6}\})$, exponential moving average: $\mathcal{U}(\{0, 3\cdot 10^{-1}, 6\cdot 10^{-1}, 9\cdot 10^{-1}, 9.9\cdot 10^{-1}\})$, initialize Gramian to identity: $\mathcal{U}(\{\text{no, yes}\})$
 - **KFAC:** damping: $\mathcal{LU}([1\cdot 10^{-14}; 1\cdot 10^{-8}])$, momentum: $\mathcal{U}([0; 9.9\cdot 10^{-1}])$, exponential moving average: $\mathcal{U}([5\cdot 10^{-1}; 9.9\cdot 10^{-1}])$, initialize Kronecker factors to identity: yes
 - **KFAC*:** damping: $\mathcal{L}\mathcal{U}([1\cdot 10^{-14}; 1\cdot 10^{-8}])$, exponential moving average: $\mathcal{U}([5\cdot 10^{-1}; 9.9\cdot 10^{-1}])$, initialize Kronecker factors to identity: yes
- $5 \rightarrow 256 \rightarrow 256 \rightarrow 128 \rightarrow 128 \rightarrow 1$ MLP with $D=116\,865$
 - **SGD:** learning rate: $\mathcal{LU}([1\cdot 10^{-3}; 1\cdot 10^{-2}])$, momentum: $\mathcal{U}(\{0, 3\cdot 10^{-1}, 6\cdot 10^{-1}, 9\cdot 10^{-1}\})$
 - Adam: learning rate: $\mathcal{LU}([5 \cdot 10^{-4}; 1 \cdot 10^{-1}])$
 - **Hessian-free:** curvature matrix: $\mathcal{U}(\{\text{GGN}, \text{Hessian}\})$, initial damping: $\mathcal{U}(\{1, 1\cdot 10^{-1}, 1\cdot 10^{-2}, 1\cdot 10^{-3}, 1\cdot 10^{-4}\})$, constant damping: $\mathcal{U}(\{\text{no}, \text{yes}\})$, maximum CG iterations: $\mathcal{U}(\{50, 250\})$
 - **LBFGS:** learning rate: $\mathcal{U}(\{5 \cdot 10^{-1}, 2 \cdot 10^{-1}, 1 \cdot 10^{-1}, 5 \cdot 10^{-2}, 2 \cdot 10^{-2}, 1 \cdot 10^{-2}\})$, history size: $\mathcal{U}(\{50, 75, 100, 125, 150, 175, 200, 225\})$
 - **KFAC:** damping: $\mathcal{LU}([1\cdot 10^{-14}; 1\cdot 10^{-8}])$, momentum: $\mathcal{U}([0; 9.9\cdot 10^{-1}])$, exponential moving average: $\mathcal{U}([5\cdot 10^{-1}; 9.9\cdot 10^{-1}])$, initialize Kronecker factors to identity: yes
 - **KFAC*:** damping: $\mathcal{L}\mathcal{U}([1\cdot 10^{-14}; 1\cdot 10^{-8}])$, exponential moving average: $\mathcal{U}([5\cdot 10^{-1}; 9.9\cdot 10^{-1}])$, initialize Kronecker factors to identity: yes

A.9 Robustness Under Model Initialization for 4+1d Heat Equation

Here we study the robustness of our results from §A.8 for the 4+1d heat equation when initializing the neural network differently. We choose the MLP with $D=10\,065$ parameters from Figure 2's middle panel which is bigger than the two-layer toy model, while still allowing to run ENGD. Using the same hyper-parameters, we re-run all optimizers with 10 different model initializations. The results are shown in Figure A13. We observe that all optimizers perform similar to Figure 2, except for LBFGS which diverges for some runs.

A.10 4+1d Heat Equation with Bayesian Search

Setup We consider the same heat equation as in §A.8 and use the $5 \to 256 \to 256 \to 128 \to 128 \to 1$ MLP with $D=116\,865$. We tune all optimizer hyper-parameters as described in §A.1 and also tune the batch sizes $N_{\Omega}, N_{\partial\Omega}$, as well as their re-sampling frequencies. Figure A14 summarizes the results.

Best run details The runs shown in Figure A14 correspond to the following hyper-parameters:

- **SGD:** learning rate: $1.614965 \cdot 10^{-2}$, momentum: $9.899167 \cdot 10^{-1}$, N_{Ω} : 527, $N_{\partial\Omega}$: 2157, batch sampling frequency: 543
- Adam: learning rate: $2.583\,569\cdot 10^{-4},\,N_\Omega$: $472,\,N_{\partial\Omega}$: $3\,018$, batch sampling frequency: 177

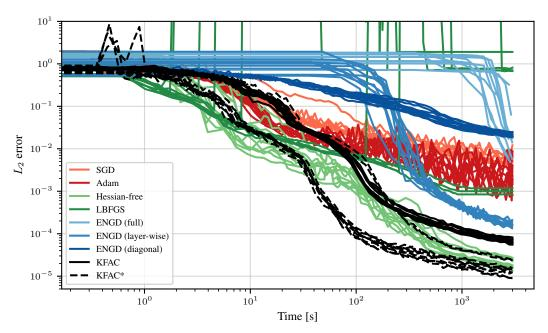


Figure A13: Best runs from the MLP with $10\,065$ parameters on the 4+1d heat equation from Figure 2 middle repeated over 10 different model initializations. All optimizers perform similarly, except for LBFGS which diverges for some runs.

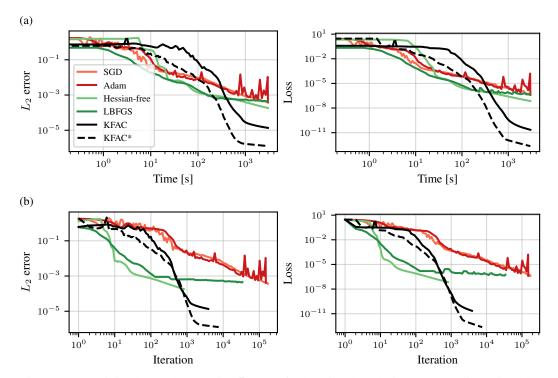


Figure A14: Training loss and evaluation L_2 error for learning the solution to a 4+1-dimensional heat equation over (a) time and (b) using Bayesian search.

• Hessian-free: curvature matrix: GGN, initial damping: $5.077\,634\cdot10^{-4}$, constant damping: yes, maximum CG iterations: 163, N_{Ω} : 1172, $N_{\partial\Omega}$: 1637, batch sampling frequency: $5\,440$

- **LBFGS:** learning rate: $1.029\,194\cdot10^{-1}$, history size: 488, N_{Ω} : 582, $N_{\partial\Omega}$: 2038, batch sampling frequency: 315
- KFAC: damping: $8.435\,180\cdot10^{-14}$, momentum: $9.718\,645\cdot10^{-1}$, exponential moving average: $9.800\,744\cdot10^{-1}$, initialize Kronecker factors to identity: yes, N_Ω : $2\,525$, $N_{\partial\Omega}$: $2\,663$, batch sampling frequency: $7\,916$
- KFAC*: damping: $8.837\,871\cdot 10^{-15}$, exponential moving average: $9.887\,596\cdot 10^{-1}$, initialize Kronecker factors to identity: yes, N_Ω : $2\,563$, $N_{\partial\Omega}$: $2\,873$, batch sampling frequency: $9\,647$

Search space details The runs shown in Figure A14 were determined to be the best via a Bayesian search on the following search spaces which each optimizer given approximately the same total computational time (\mathcal{U} denotes a uniform, and $\mathcal{L}\mathcal{U}$ a log-uniform distribution):

- SGD: learning rate: $\mathcal{LU}([1 \cdot 10^{-6}; 1])$, momentum: $\mathcal{U}([0; 9.9 \cdot 10^{-1}])$, N_{Ω} : $\mathcal{U}(\{100, 101, \dots, 10000\})$, $N_{\partial\Omega}$: $\mathcal{U}(\{50, 51, \dots, 5000\})$, batch sampling frequency: $\mathcal{U}(\{0, 1, \dots, 10000\})$
- Adam: learning rate: $\mathcal{LU}([1 \cdot 10^{-6}; 1])$, N_{Ω} : $\mathcal{U}(\{100, 101, ..., 10000\})$, $N_{\partial\Omega}$: $\mathcal{U}(\{50, 51, ..., 5000\})$, batch sampling frequency: $\mathcal{U}(\{0, 1, ..., 10000\})$
- Hessian-free: curvature matrix: $\mathcal{U}(\{\text{GGN}, \text{Hessian}\})$, initial damping: $\mathcal{L}\mathcal{U}([1\cdot 10^{-15};1])$, constant damping: $\mathcal{U}(\{\text{no}, \text{yes}\})$, maximum CG iterations: $\mathcal{U}(\{1, 2, \dots, 500\})$, N_{Ω} : $\mathcal{U}(\{100, 101, \dots, 10000\})$, $N_{\partial\Omega}$: $\mathcal{U}(\{50, 51, \dots, 5000\})$, batch sampling frequency: $\mathcal{U}(\{0, 1, \dots, 10000\})$
- LBFGS: learning rate: $\mathcal{LU}([1 \cdot 10^{-6}; 1])$, history size: $\mathcal{U}(\{5, 6, \dots, 500\})$, N_{Ω} : $\mathcal{U}(\{100, 101, \dots, 10000\})$, $N_{\partial\Omega}$: $\mathcal{U}(\{50, 51, \dots, 5000\})$, batch sampling frequency: $\mathcal{U}(\{0, 1, \dots, 10000\})$
- KFAC: damping: $\mathcal{LU}([1\cdot 10^{-15}; 1\cdot 10^{-2}])$, momentum: $\mathcal{U}([0; 9.9\cdot 10^{-1}])$, exponential moving average: $\mathcal{U}([0; 9.9\cdot 10^{-1}])$, initialize Kronecker factors to identity: $\mathcal{U}(\{\text{no, yes}\})$, N_{Ω} : $\mathcal{U}(\{100, 101, \dots, 10\,000\})$, $N_{\partial\Omega}$: $\mathcal{U}(\{50, 51, \dots, 5\,000\})$, batch sampling frequency: $\mathcal{U}(\{0, 1, \dots, 10\,000\})$
- KFAC*: damping: $\mathcal{LU}([1\cdot 10^{-15}; 1\cdot 10^{-2}])$, exponential moving average: $\mathcal{U}([0; 9.9\cdot 10^{-1}])$, initialize Kronecker factors to identity: $\mathcal{U}(\{\text{no, yes}\})$, N_{Ω} : $\mathcal{U}(\{100, 101, \dots, 10\,000\})$, $N_{\partial\Omega}$: $\mathcal{U}(\{50, 51, \dots, 5\,000\})$, batch sampling frequency: $\mathcal{U}(\{0, 1, \dots, 10\,000\})$

A.11 9+1-d Logarithmic Fokker-Planck Equation with Random Search

For a given drift $\mu:[0,1]\times\mathbb{R}^d\to\mathbb{R}^d$ and diffusivity $\sigma:[0,1]\to\mathbb{R}^{d\times d}$ the Fokker-Planck equation with initial probability density p_0 is given by

$$\partial_t p + \operatorname{div}(\boldsymbol{\mu} p) - \frac{1}{2}\operatorname{Tr}(\sigma \sigma^\top \nabla^2 p) = 0, \quad p(0) = p_0,$$

which is posed on $[0,1] \times \mathbb{R}^d$. Note that $p(t,\cdot)$ is a probability density on \mathbb{R}^d for all $t \in [0,1]$. We transform the above equation into logarithmic space via $q = \log(p)$. Then q solves

$$\partial_t q + \operatorname{div}(\boldsymbol{\mu}) + \nabla q \cdot \boldsymbol{\mu} - \frac{1}{2} \|\sigma^\top \nabla q\|^2 - \frac{1}{2} \operatorname{tr}(\sigma \sigma^\top \nabla^2 q) = 0, \quad q(0) = \log p_0.$$

For the concrete example of the main text, we set $\mu(t, x) = -\frac{1}{2}x$ and $\sigma = \sqrt{2}I \in \mathbb{R}^{d \times d}$. We consider a 9+1 dimensional Fokker-Planck equation in logarithmic space and replace the unbounded domain by $[0,1] \times [-5,5]^d$. Precisely, we aim to solve the equation

$$\partial_t q(t, \boldsymbol{x}) - \frac{d}{2} - \frac{1}{2} \nabla q(t, \boldsymbol{x}) \cdot \boldsymbol{x} - \|\nabla q(t, \boldsymbol{x})\|^2 - \Delta q(t, \boldsymbol{x}) = 0, \quad q(0) = \log(p^*(0)),$$

where $d=9, t\in [0,1]$ and $\boldsymbol{x}\in [-5,5]$. The solution $q^*=\log(p^*)$ is given as $p^*(t,\boldsymbol{x})\sim \mathcal{N}(0,\exp(-t)\boldsymbol{I}+(1-\exp(-t))2\boldsymbol{I})$. The PINN loss includes the PDE residual and the initial conditions. We model the solution with a medium sized tanh-activated MLP with $D=118\,145$ and the layer structure $10\to 256\to 256\to 128\to 128\to 1$ and use batch sizes of $N_\Omega=3\,000$, $N_{\partial\Omega}=1\,000$. Each run is assigned a budget of $6\,000\,\mathrm{s}$. Figure A15 visualizes the results.

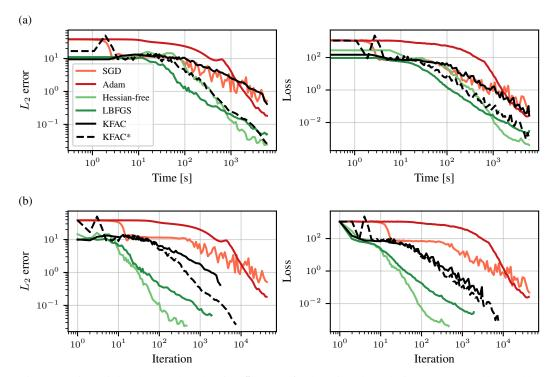


Figure A15: Training loss and evaluation L_2 error for learning the solution to a (9+1)d log Fokker-Planck equation over (a) time and (b) steps.

Search space details The runs shown in Figure A15 were determined to be the best via a random search on the following search spaces which each optimizer given approximately the same total computational time (\mathcal{U} denotes a uniform, and $\mathcal{L}\mathcal{U}$ a log-uniform distribution):

- **SGD:** learning rate: $\mathcal{LU}([1 \cdot 10^{-3}; 1 \cdot 10^{-2}])$, momentum: $\mathcal{U}(\{0, 3 \cdot 10^{-1}, 6 \cdot 10^{-1}, 9 \cdot 10^{-1}\})$
- Adam: learning rate: $\mathcal{LU}([5e-05; 5\cdot 10^{-3}])$
- Hessian-free: curvature matrix: $\mathcal{U}(\{GGN, Hessian\})$, initial damping: $\mathcal{U}(\{1, 1 \cdot 10^{-1}, 1 \cdot 10^{-2}, 1 \cdot 10^{-3}, 1 \cdot 10^{-4}\})$, constant damping: $\mathcal{U}(\{no, yes\})$, maximum CG iterations: $\mathcal{U}(\{50, 250\})$
- **LBFGS:** learning rate: $\mathcal{U}(\{5\cdot 10^{-1}, 2\cdot 10^{-1}, 1\cdot 10^{-1}, 5\cdot 10^{-2}, 2\cdot 10^{-2}, 1\cdot 10^{-2}\})$, history size: $\mathcal{U}(\{50, 75, 100, 125, 150, 175, 200, 225\})$
- KFAC: damping: $\mathcal{LU}([1\cdot 10^{-11};1\cdot 10^{-5}])$, momentum: $\mathcal{U}([0;9.9\cdot 10^{-1}])$, exponential moving average: $\mathcal{U}([9.99\cdot 10^{-1};9.999\cdot 10^{-1}])$, initialize Kronecker factors to identity: yes
- KFAC*: damping: $\mathcal{LU}([1 \cdot 10^{-11}; 1 \cdot 10^{-5}])$, exponential moving average: $\mathcal{U}([9.99 \cdot 10^{-1}; 9.999 \cdot 10^{-1}])$, initialize Kronecker factors to identity: yes We found that KFAC* requires very large exponential moving averages to work well.

Pseudo-Code: KFAC for the Poisson Equation

```
Algorithm 1 KFAC for the Poisson equation.
Require:
      MLP u_{\theta} with parameters v_{0} interior data \{(\boldsymbol{x}_{n},y_{n})\}_{n=1}^{N_{\Omega}},
      MLP u_{\boldsymbol{\theta}} with parameters \boldsymbol{\theta}_0 = (\boldsymbol{\theta}_0^{(1)}, \dots, \boldsymbol{\theta}_0^{(L)}) = (\text{vec } \boldsymbol{W}_0^{(1)}, \dots, \text{vec } \boldsymbol{W}_0^{(L)}),
      boundary data \{(\boldsymbol{x}_n^{\mathrm{b}}, y_n^{\mathrm{b}})\}_{n=1}^{N_{\partial}}
      exponential moving average \beta, momentum \mu, Damping \lambda, number of steps T
      0) Initialization
      for l=1,\ldots,L do A_{\Omega}^{(l)},B_{\Omega}^{(l)},A_{\partial\Omega}^{(l)},B_{\partial\Omega}^{(l)}\leftarrow \mathbf{0} or I
                                                                                                                                                                                                                          ▶ Initialize Kronecker factors
      for t = 0, ..., T - 1 do
                 1) Compute the interior loss and update its approximate curvature
                 (\boldsymbol{Z}_n^{(0)},\ldots,\boldsymbol{Z}_n^{(L)},\Delta u_n) \leftarrow \Delta u_{\boldsymbol{\theta}_{\star}}(\boldsymbol{x}_n) \quad n=1,\ldots,N_{\Omega}
                                                                                                                                                                                ⊳ Forward Laplacian wit intermediates
                Compute layer output gradients g_{n,s}^{(l)} \coloneqq \partial \Delta u_n / \partial Z_{n,s}^{(l)} with autodiff in one backward pass
                (\boldsymbol{g}_{n,s}^{(1)},\ldots,\boldsymbol{g}_{n,s}^{(L)}) \leftarrow \operatorname{grad}(\Delta u_n,(\boldsymbol{Z}_{n,s}^{(1)},\ldots,\boldsymbol{Z}_{n,s}^{(L)})) \quad n=1,\ldots,N_{\Omega}, \quad s=1,\ldots,S \coloneqq d+2 for all l=1,\ldots,L do
              \begin{aligned} & \textbf{for all } l = 1, \dots, L \textbf{ do} & \Rightarrow \text{Update Kronecker factors of the interior loss} \\ & \hat{A}_{\Omega}^{(l)} \leftarrow \beta \hat{A}_{\Omega}^{(l)} + (1-\beta) \frac{1}{N_{\Omega}S} \sum_{n=1}^{N_{\Omega}} \boldsymbol{Z}_{n,s}^{(l-1)} \boldsymbol{Z}_{n,s}^{(l-1)\top} \\ & \hat{B}_{\Omega}^{(l)} \leftarrow \beta \hat{B}_{\Omega}^{(l)} + (1-\beta) \frac{1}{N_{\Omega}} \sum_{n=1}^{N_{\Omega}} \boldsymbol{g}_{n,s}^{(l)} \boldsymbol{g}_{n,s}^{(l)\top} \end{aligned}
& \textbf{end for} \\ & L_{\Omega}(\boldsymbol{\theta}_t) \leftarrow \frac{1}{2N_{\Omega}} \sum_{n=1}^{N_{\Omega}} (\Delta u_n - y_n)^2 \qquad \qquad \Rightarrow \text{Compute interior loss}
                2) Compute the boundary loss and update its approximate curvature
                (\boldsymbol{z}_n^{(0)},\ldots,\boldsymbol{z}_n^{(L)},u_n)\leftarrow u_{\boldsymbol{\theta}_t}(\boldsymbol{x}_n^{\mathrm{b}}) n=1,\ldots,N_{\partial\Omega} \triangleright Forward pass Compute layer output gradients \boldsymbol{g}_n^{(l)}:=\partial u_n/\boldsymbol{z}_n^{(l)} with autodiff in one backward pass
                                                                                                                                                                                                            ⊳ Forward pass with intermediates
                Compute rayer output gradients m{g}_n^{r'} \coloneqq {}^{ou_n}/m{z}_n^{t'} with autodiff in one backward pass (m{g}_n^{(1)}\dots,\partial m{g}_n^{(L)}) \leftarrow \operatorname{grad}(u_n,(m{z}_n^{(0)}\dots,m{z}_n^{(L)})) \quad n=1,\dots,N_{\partial\Omega} for all l=1,\dots,L do \qquad \qquad > Update Kronecker factors of the boundary loss \hat{m{A}}_{\partial\Omega}^{(l)}\leftarrow m{\beta}\hat{m{A}}_{\partial\Omega}^{(l)}+(1-m{\beta})\frac{1}{N_{\partial\Omega}}\sum_{n=1}^{N_{\partial\Omega}}m{z}_n^{(l-1)}m{z}_n^{(l-1)\top} \hat{m{B}}_{\partial\Omega}^{(l)}\leftarrow m{\beta}\hat{m{B}}_{\partial\Omega}^{(l)}+(1-m{\beta})\frac{1}{N_{\partial\Omega}}\sum_{n=1}^{N_{\partial\Omega}}m{g}_n^{(l)} m{g}_n^{(l)} end for
                L_{\partial\Omega}(\boldsymbol{\theta}_t) \leftarrow \frac{1}{2N_{\Omega\Omega}} \sum_{n=1}^{N_{\partial\Omega}} (u_n - y_n^{\mathsf{b}})^2
                                                                                                                                                                                                                                    3) Update the preconditioner (use inverse of Kronecker sum trick)
                          oldsymbol{C}^{(l)} \leftarrow \left[ (\hat{oldsymbol{A}}_{\Omega}^{(l)} + \lambda oldsymbol{I}) \otimes (\hat{oldsymbol{B}}_{\Omega}^{(l)} + \lambda oldsymbol{I}) + (\hat{oldsymbol{A}}_{\partial\Omega}^{(l)} + \lambda oldsymbol{I}) \otimes (\hat{oldsymbol{B}}_{\partial\Omega}^{(l)} + \lambda oldsymbol{I}) 
ight]^{-1}
                end for
              From the gradient using autodiff, precondition the grad (g^{(1)},\ldots,g^{(L)})\leftarrow \operatorname{grad}(L_{\Omega}(\theta_t)+L_{\partial\Omega}(\theta_t),(\theta_t^{(1)},\ldots,\theta_t^{(L)})) for all l=1,\ldots,L do  \Delta_t \leftarrow -C^{(l)}g^{(l)} \\ \hat{\delta}_t^{(l)} \leftarrow \mu \delta_{t-1}^{(l)} + \Delta_t^{(l)} \text{ if } t>0 \text{ else } \Delta_t^{(l)} \\ \text{end for } 
                4) Compute the gradient using autodiff, precondition the gradient
                                                                                                                                                                                                                                        ⊳ Gradient with autodiff
                                                                                                                                                                                                                                         ▶ Precondition gradient
                                                                                                                                                                                                                             ⊳ Proposed update direction
                                                                                                                                                                                            > Add momentum from previous update
                5) Given the direction \hat{\delta}_t^{(1)}, \dots, \hat{\delta}_t^{(L)}, choose learning rate \alpha by line search & update
                \begin{aligned} & \textbf{for } l = 1, \dots, L \textbf{ do} \\ & \boldsymbol{\delta}_t^{(l)} \leftarrow \alpha \hat{\boldsymbol{\delta}}_t^{(l)} \\ & \boldsymbol{\theta}_{t+1}^{(l)} \leftarrow \boldsymbol{\theta}_t^{(l)} + \alpha \boldsymbol{\delta}_t^{(l)} \end{aligned}
                                                                                                                                                                                                                                                     ▶ Parameter update
```

return Trained parameters θ_T

end for end for

C Taylor-Mode Automatic Differentiation & Forward Laplacian

PINN losses involve differential operators of the neural network, for instance the Laplacian. Recently, Li et al. [29] proposed a new computational framework called *forward Laplacian* to evaluate the Laplacian and the neural network's prediction in one forward traversal. To establish a Kronecker-factorized approximation of the Gramian, which consists of the Laplacian's gradient, we need to know how a weight matrix enters its computation. Here, we describe how the weight matrix of a linear layer inside a feed-forward net enters the Laplacian's computation when using the forward Laplacian framework. We start by connecting the forward Laplacian framework to Taylor-mode automatic differentiation [18, 3], both to make the presentation self-contained and to explicitly point out this connection which we believe has not been done previously.

C.1 Taylor-Mode Automatic Differentiation

The idea of Taylor-mode is to forward-propagate Taylor coefficients, i.e. directional derivatives, through the computation graph. We provide a brief summary based on its description in [3].

Taylor series and directional derivatives Consider a function $f : \mathbb{R}^d \to \mathbb{R}$ and its K-th order Taylor expansion at a point $x \in \mathbb{R}^d$ along a direction $\alpha v \in \mathbb{R}^d$ with $\alpha \in \mathbb{R}$,

$$\hat{f}(\alpha) = f(\boldsymbol{x} + \alpha \boldsymbol{v}) = f(\boldsymbol{x}) + \alpha \left(\frac{\partial f(\boldsymbol{x})}{\partial \boldsymbol{x}}\right)^{\top} \boldsymbol{v} + \frac{\alpha^{2}}{2!} \boldsymbol{v}^{\top} \left(\frac{\partial^{2} f(\boldsymbol{x})}{\partial \boldsymbol{x}^{2}}\right) \boldsymbol{v}$$

$$+ \frac{\alpha^{3}}{3!} \sum_{i_{1}, i_{2} i_{3}} \left(\frac{\partial^{3} f(\boldsymbol{x})}{\partial \boldsymbol{x}^{3}}\right)_{i_{1}, i_{2}, i_{3}} v_{i_{1}} v_{i_{2}} v_{i_{3}}$$

$$+ \dots$$

$$+ \frac{\alpha^{K}}{K!} \sum_{i_{1}, \dots, i_{K}} \left(\frac{\partial^{K} f(\boldsymbol{x})}{\partial \boldsymbol{x}^{K}}\right)_{i_{1}, \dots, i_{K}} v_{i_{1}} \dots v_{i_{K}}.$$

We can unify this expression by introducing the K-th order directional derivative of f at x along v,

$$\partial^K f(oldsymbol{x}) \underbrace{[oldsymbol{v}, \dots, oldsymbol{v}]}_{K ext{ times}} \coloneqq \sum_{i_1, \dots, i_K} \left(\frac{\partial^K f(oldsymbol{x})}{\partial oldsymbol{x}^K}
ight)_{i_1, \dots, i_K} v_{i_1} \dots v_{i_K} \,.$$

This simplifies the uni-directional Taylor expansion to

$$\hat{f}(\alpha) = f(\boldsymbol{x} + \alpha \boldsymbol{v}) = f(\boldsymbol{x}) + \alpha \partial f(\boldsymbol{x})[\boldsymbol{v}] + \frac{\alpha^2}{2!} \partial^2 f(\boldsymbol{x})[\boldsymbol{v}, \boldsymbol{v}] + \frac{\alpha^3}{3!} \partial^3 f(\boldsymbol{x})[\boldsymbol{v}, \boldsymbol{v}, \boldsymbol{v}]$$

$$+ \dots + \frac{\alpha^K}{K!} \partial^K f(\boldsymbol{x})[\boldsymbol{v}, \dots, \boldsymbol{v}]$$

$$=: \sum_{k=1}^K \frac{\alpha^k}{k!} \partial^k f(\boldsymbol{x}) \left[\otimes^k \boldsymbol{v} \right] =: \sum_{k=1}^K w_k^f \alpha^k$$

where we have used the notation $\otimes^k v$ to indicate k copies of v, and introduced the k-th order Taylor coefficient $w_k^f \in \mathbb{R}$ of f. This generalizes to vector-valued functions: If f's output was vector-valued, say $f(x) \in \mathbb{R}^c$, we would have Taylor-expanded each component individually and grouped coefficients of same order into vectors $w_k^f \in \mathbb{R}^c$ such that $[w_k^f]_i$ is the k-th order Taylor coefficient of the ith component of f.

A note on generality: In this introduction to Taylor-mode, we limit the discussion to the computation of higher-order derivatives along a single direction v, i.e. $\partial^K f(x)[v,\ldots,v]$. This is limited though, e.g. if we set K=2 then we can compute $\partial^2 f(x)[v,v]=v^\top(\partial^2 f(x)/\partial x^2)v$. We can set $v=e_i$ to the i-th standard basis vector to compute the i-th diagonal element of the Hessian. But we cannot evaluate off-diagonal elements, as this would require multi-directional derivatives, like $\partial^2 f(x)[e_i,e_{j\neq i}]$. A more general description of Taylor-mode for multi-directional Taylor series along M directions, $\hat{f}(\alpha_1,\ldots,\alpha_M)=f(x+\alpha_1v_1+\cdots+\alpha_Mv_M)$, which require more general directional derivatives $\partial^K f(x)[v_1,\ldots,v_K]$ (each vector can be different) are discussed in [25]. We will use this formulation later to generalize the forward Laplacian scheme to more general weighted sums of second-order derivatives in §C.3.

Composition rule Next, we consider the case where $f = g \circ h$ is a composition of two functions. Starting from the Taylor coefficients $\boldsymbol{w}_0^h, \dots \boldsymbol{w}_K^h$ of $\hat{h}(\alpha) = h(\boldsymbol{x} + \alpha \boldsymbol{v})$, the Taylor coefficients $\boldsymbol{w}_0^f, \dots, \boldsymbol{w}_K^f$ of $\hat{f}(\alpha) = f(\boldsymbol{x} + \alpha \boldsymbol{v})$ follow from Faà di Bruno's formula [18, 3]:

$$\boldsymbol{w}_{k}^{f} = \sum_{\sigma \in \text{part}(k)} \frac{1}{n_{1}! \dots n_{K}!} \partial^{|\sigma|} g(\boldsymbol{w}_{0}^{h}) \left[\bigotimes_{s \in \sigma} \boldsymbol{w}_{s}^{h} \right]$$
 (C20)

In the above, part(k) is the set of all integer partitionings of k; a set of sets. $|\sigma|$ denotes the length of a set $\sigma \in part(k)$, n_i is the count of integer i in σ , and $\boldsymbol{w}_0^h = h(\boldsymbol{x})$.

Second-order Taylor-mode Our goal is the computation of second-order derivatives of f w.r.t. x. So let's work out Equation (C20) up to order K=2. The zeroth and first order are simply the forward pass and the forward-mode gradient chain rule. For the second-order term, we need the integer partitioning of 2, given by part(2) = $\{\{1,1\},\{2\}\}$. This results in

$$\boldsymbol{w}_0^f = g(\boldsymbol{w}_0^h), \tag{C21a}$$

$$\boldsymbol{w}_1^f = \partial g(\boldsymbol{w}_0^h)[\boldsymbol{w}_1^h], \tag{C21b}$$

$$\boldsymbol{w}_2^f = \frac{1}{2} \partial^2 g(\boldsymbol{w}_0^h) [\boldsymbol{w}_1^h, \boldsymbol{w}_1^h] + \partial g(\boldsymbol{w}_0^h) [\boldsymbol{w}_2^h].$$
 (C21c)

We can also express w_1^f, w_2^f in terms of Jacobian- and Hessian-vector products of g,

$$\boldsymbol{w}_1^f = \left(\mathbf{J}_{\boldsymbol{w}_0^h} g(\boldsymbol{w}_0^h) \right) \boldsymbol{w}_1^h, \tag{C22a}$$

$$\boldsymbol{w}_{2}^{f} = \frac{1}{2} \begin{pmatrix} \boldsymbol{w}_{1}^{h \top} \frac{\partial^{2} \left[g(\boldsymbol{w}_{0}^{h})\right]_{1}}{\partial \boldsymbol{w}_{0}^{h 2}} \boldsymbol{w}_{1}^{h} \\ \vdots \\ \boldsymbol{w}_{1}^{h \top} \frac{\partial^{2} \left[g(\boldsymbol{w}_{0}^{h})\right]_{D}}{\partial \boldsymbol{w}_{0}^{h 2}} \boldsymbol{w}_{1}^{h} \end{pmatrix} + \left(\mathbf{J}_{\boldsymbol{w}_{0}^{h}} g(\boldsymbol{w}_{0}^{h})\right) \boldsymbol{w}_{2}^{h}. \tag{C22b}$$

Note that first-order Taylor-mode (Equation (C22a)) corresponds to the standard forward-mode autodiff which pushes forward error signals through Jacobian-vector products.

C.2 Forward Laplacian

Our goal is to compute the Laplacian of $f: \mathbb{R}^d \to \mathbb{R}^c$ (in practise, c = 1),

$$\Delta_{\boldsymbol{x}} f(\boldsymbol{x}) = \sum_{i=1}^{d} \begin{pmatrix} \partial^{2}[f(\boldsymbol{x})]_{1}[\boldsymbol{e}_{i}, \boldsymbol{e}_{i}] \\ \vdots \\ \partial^{2}[f(\boldsymbol{x})]_{c}[\boldsymbol{e}_{i}, \boldsymbol{e}_{i}] \end{pmatrix} := 2 \sum_{i=1}^{d} \boldsymbol{w}_{2,i}^{f} \in \mathbb{R}^{c},$$
(C23)

where e_i is the *i*-th standard basis vector, $[f(x)]_j$ is the *j*-th component of f(x), and we have introduced the second-order Taylor coefficients $w_{2,i}^f$ of f along e_i . The Laplacian requires computing, then summing, the second-order Taylor coefficients of d Taylor approximations $\{f(x+e_i)\}_{i=1,\dots,d}$.

Naive approach We can use Taylor-mode differentiation to compute all these components in one forward traversal. Adding the extra loop over the Taylor expansions we want to compute in parallel, we obtain the following scheme from Equation (C21),

$$\boldsymbol{w}_0^f = g(\boldsymbol{w}_0^h), \tag{C24a}$$

$$\left\{ \boldsymbol{w}_{1,i}^{f} \right\}_{i=1,...,d} = \left\{ \partial g(\boldsymbol{w}_{0}^{h})[\boldsymbol{w}_{1,i}^{h}] \right\}_{i=1,...,d}, \tag{C24b}$$

$$\left\{ \boldsymbol{w}_{2,i}^{f} \right\}_{i=1,...,d} = \left\{ \frac{1}{2} \partial^{2} g(\boldsymbol{w}_{0}^{h}) [\boldsymbol{w}_{1,i}^{h}, \boldsymbol{w}_{1,i}^{h}] + \partial g(\boldsymbol{w}_{0}^{h}) [\boldsymbol{w}_{2,i}^{h}] \right\}_{i=1,...,d}. \tag{C24c}$$

Forward Laplacian framework Computing the Laplacian via Equation (C24) first computes, then sums, the diagonal second-order derivatives $\{w_{2,i}^f\}_{i=1,\dots,d}$. Note that we can pull the sum

inside the forward propagation scheme, specifically Equation (C24c), and push-forward the summed second-order coefficients. This simplifies Equation (C24) to

$$\boldsymbol{w}_0^f = g(\boldsymbol{w}_0^h), \tag{C25a}$$

$$\left\{ \boldsymbol{w}_{1,i}^{f} \right\}_{i=1,...,d} = \left\{ \partial g(\boldsymbol{w}_{0}^{h})[\boldsymbol{w}_{1,i}^{h}] \right\}_{i=1,...,d}$$
 (C25b)

$$\sum_{i=1}^{d} \boldsymbol{w}_{2,i}^{f} = \left(\frac{1}{2} \sum_{i=1}^{d} \partial^{2} g(\boldsymbol{w}_{0}^{h}) [\boldsymbol{w}_{1,i}^{h}, \boldsymbol{w}_{1,i}^{h}]\right) + \partial g(\boldsymbol{w}_{0}^{h}) \underbrace{\left[\sum_{i=1}^{d} \boldsymbol{w}_{2,i}^{h}\right]}_{^{1/2} \Delta_{\boldsymbol{x}} g(\boldsymbol{x})}.$$
 (C25c)

Equation (C25) is the forward Laplacian framework from Li et al. [29] for computing the Laplacian of a neural network. Here, we have derived it from Taylor-mode automatic differentiation. Note that Equation (C25) requires less computations and memory than Equation (C24) because we can pull the summation from the Laplacian into the forward propagation scheme.

C.2.1 Forward Laplacian for Elementwise Activation Layers

We now describe Equation (C25) for the case where $g:\mathbb{R}^c\to\mathbb{R}^c$ acts element-wise via $\sigma:\mathbb{R}\to\mathbb{R}$. We will write $\sigma(\bullet),\sigma'(\bullet),\sigma''(\bullet)$ to indicate element-wise application of σ , its first derivative σ' , and second derivative σ'' to all elements of \bullet . Further, let \odot denote element-wise multiplication, and $(\bullet)^{\odot 2}$ element-wise squaring. With that, we can write the Jacobian as $J_{h(x)}g(x)=\mathrm{diag}(\sigma(h(x)))$ where $\mathrm{diag}(\bullet)$ embeds a vector \bullet into the diagonal of a matrix. The Hessian of component i is $\partial^2[g(h(x))]_i/\partial h(x)^2=[\sigma''(h(x))]_ie_ie_i^{\mathsf{T}}$. Inserting Equation (C22) into Equation (C25) and using the Jacobian and Hessian expressions of the element-wise activation function yields the following forward Laplacian forward propagation:

$$\boldsymbol{w}_0^f = \sigma(\boldsymbol{w}_0^h), \tag{C26a}$$

$$\left\{ \boldsymbol{w}_{1,i}^{f} \right\} = \left\{ \sigma'(\boldsymbol{w}_{0}^{h}) \odot \boldsymbol{w}_{1,i}^{h} \right\}_{i=1,...,d}, \tag{C26b}$$

$$\sum_{i=1}^{d} \boldsymbol{w}_{2,i}^{f} = \frac{1}{2} \sigma''(\boldsymbol{w}_{0}^{h}) \odot \left(\sum_{i=1}^{d} \left(\boldsymbol{w}_{1,i}^{h}\right)^{\odot 2}\right) + \sigma'(\boldsymbol{w}_{0}^{h}) \odot \left(\sum_{i=1}^{d} \boldsymbol{w}_{2,i}^{h}\right). \tag{C26c}$$

C.2.2 Forward Laplacian for Linear Layers

Now, let $g: \mathbb{R}^{D_{\text{in}}} \to \mathbb{R}^{D_{\text{out}}}$ be a linear layer with weight matrix $\boldsymbol{W} \in \mathbb{R}^{D_{\text{out}} \times D_{\text{in}}}$ and bias vector $\boldsymbol{b} \in \mathbb{R}^{D_{\text{out}}}$. Its Jacobian is $J_{h(\boldsymbol{x})}(\boldsymbol{W}h(\boldsymbol{x}) + \boldsymbol{b}) = \boldsymbol{W}$ and the second-order derivative is zero. Hence, Equation (C25) for linear layers becomes

$$\boldsymbol{w}_0^f = \boldsymbol{W} \boldsymbol{w}_0^h + \boldsymbol{b} \,, \tag{C27a}$$

$$\left\{ m{w}_{1,i}^f \right\}_{i=1,...,d} = \left\{ m{W} m{w}_{1,i}^h \right\}_{i=1,...,d}$$
, (C27b)

$$\sum_{i=1}^{d} \mathbf{w}_{2,i}^{f} = \mathbf{W} \left(\sum_{i=1}^{d} \mathbf{w}_{2,i}^{h} \right).$$
 (C27c)

We can summarize Equation (C27) in a single equation by grouping all quantities that are multiplied by W into a single matrix, and appending a single row of ones or zeros to account for the bias:

$$\underbrace{\begin{pmatrix} \boldsymbol{w}_0^f & \boldsymbol{w}_{1,1}^f & \dots & \boldsymbol{w}_{1,d}^f & \sum_{i=1}^D \boldsymbol{w}_{2,i}^f \end{pmatrix}}_{:=\boldsymbol{T}^f \in \mathbb{R}^{D_{\text{out}} \times (d+2)}} = (\boldsymbol{W} \quad \boldsymbol{b}) \underbrace{\begin{pmatrix} \boldsymbol{w}_0^h & \boldsymbol{w}_{1,1}^h & \dots & \boldsymbol{w}_{1,d}^h & \sum_{i=1}^d \boldsymbol{w}_{2,i}^h \\ 1 & 0 & \dots & 0 & 0 \end{pmatrix}}_{:=\boldsymbol{T}^h \in \mathbb{R}^{(D_{\text{in}}+1) \times (d+2)}},$$

or, in compact form,

$$T^f = \tilde{W}T^h. (C28)$$

Equation (C28) shows that the weight matrix $\tilde{\boldsymbol{W}}^{(l)} = (\boldsymbol{W}^{(l)} \ \boldsymbol{b}^{(l)})$ of a linear layer $f^{(l)}$ inside a neural network $f^{(L)} \circ \ldots \circ f^{(1)}$ is applied to a matrix $\boldsymbol{T}^{(l-1)} \in \mathbb{R}^{D_{\text{in}} \times (d+2)}$ during the computation of the net's prediction and Laplacian via the forward Laplacian framework and yields another matrix $\boldsymbol{T}^{(l)} \in \mathbb{R}^{D_{\text{out}} \times (d+2)}$.

C.3 Generalization of the Forward Laplacian to Weighted Sums of Second Derivatives

The Laplacian is of the form $\Delta_{\boldsymbol{x}} f = \sum_i \partial^2 f(\boldsymbol{x})[\boldsymbol{e}_i, \boldsymbol{e}_i]$ and we previously described the forward Laplacian framework of Li et al. [29] as a consequence of pulling the summation into Taylor-mode's forward propagation. Here, we derive the forward propagation to more general operators of the form $\sum_{i,j} c_{i,j} \partial^2 f(\boldsymbol{x})[\boldsymbol{e}_i, \boldsymbol{e}_j]$, which contain the Laplacian for $c_{i,j} = \delta_{i,j}$.

As mentioned in §C.1, this requires a generalization of Taylor-mode which computes derivatives of the form $\partial^K f(x)[v,\ldots,v]$, where the directions v must be identical. We start with the formulation in [25] which expresses the K-th multi-directional derivative of a function $f=g\circ h$ through the composites' derivatives (all functions can be vector-to-vector)

$$\partial^{K} f(\boldsymbol{x})[\boldsymbol{v}_{1},\ldots,\boldsymbol{v}_{K}] = \sum_{\sigma \in \text{part}(\{1,\ldots,K\})} \partial^{|\sigma|} g(h(\boldsymbol{x})) \left[\bigotimes_{\eta \in \sigma} \partial^{|\eta|} h(\boldsymbol{x}) \left[\bigotimes_{l \in \eta} \boldsymbol{v}_{l} \right] \right]. \tag{C29}$$

Here, $part(\{1,\ldots,K\})$ denotes the set of all set partitions of $\{1,\ldots,K\}$ (σ is a set of sets). E.g.,

$$part(\{1\}) = \{\{\{1\}\}\}\$$
,

$$part(\{1,2\}) = \{\{\{1,2\}\}, \{\{1\}, \{2\}\}\}\},\$$

$$part(\{1,2,3\}) = \{\{\{1,2,3\}\}, \{\{1\},\{2,3\}\}, \{\{1,2\},\{3\}\}, \{\{1,3\},\{2\}\}, \{\{1\},\{2\},\{3\}\}\}.$$

To make this more concrete, let's consider Equation (C29) for first- and second-order derivatives,

$$\partial f(\mathbf{x})[\mathbf{v}] = \partial g(h(\mathbf{x}))[\partial h(\mathbf{x})[\mathbf{v}]],$$
 (C30a)

$$\partial^2 f(\boldsymbol{x})[\boldsymbol{v}_1, \boldsymbol{v}_2] = \partial g^2(h(\boldsymbol{x}))[\partial h(\boldsymbol{x})[\boldsymbol{v}_1], \partial h(\boldsymbol{x})[\boldsymbol{v}_2]] + \partial g(h(\boldsymbol{x}))[\partial h^2(\boldsymbol{x})[\boldsymbol{v}_1, \boldsymbol{v}_2]].$$
 (C30b)

From Equation (C30), we can see that if we want to compute a weighted sum of second-order derivatives $\sum_{i,j} c_{i,j} \partial^2 f(x)[v_i, v_j]$, we can pull the sum inside the second equation,

$$\sum_{i,j} c_{i,j} \partial^{2} f(\boldsymbol{x})[\boldsymbol{v}_{i}, \boldsymbol{v}_{j}] = \sum_{i,j} c_{i,j} \partial^{2} g(h(\boldsymbol{x}))[\partial h(\boldsymbol{x})[\boldsymbol{v}_{i}], \partial h(\boldsymbol{x})[\boldsymbol{v}_{j}]]$$

$$+ \partial g(h(\boldsymbol{x})) \left[\sum_{i,j} c_{i,j} \partial^{2} h(\boldsymbol{x})[\boldsymbol{v}_{i}, \boldsymbol{v}_{j}] \right]. \tag{C31}$$

Hence, we can propagate the collapsed second-order derivatives, together with all first-order derivatives along v_1, v_2, \ldots . The only difference to the forward Laplacian is how second-order effects of an operation are incorporated (first term in Equation (C31)).

We now specify Equations (C29) and (C31) for linear layers and element-wise activation functions.

For a linear layer $g: h(x) \mapsto Wh(x) + b$, we have $\partial^{m>1}g(h(x))[v_1, \dots, v_m] = 0$, and thus

$$\partial f(x)[\mathbf{v}] = \mathbf{W} \partial h(x)[\mathbf{v}],$$
 (C32a)

$$\partial^2 f(x)[\mathbf{v}_1, \mathbf{v}_2] = \mathbf{W} \partial^2 h(x)[\mathbf{v}_1, \mathbf{v}_2], \tag{C32b}$$

$$\partial^K f(x)[\mathbf{v}_1, \dots, \mathbf{v}_K] = \mathbf{W} \partial^K h(x)[\mathbf{v}_1, \dots, \mathbf{v}_K].$$
 (C32c)

The last equation is because only the set partition $\{1, \ldots, K\}$ contributes to Equation (C29).

For elementwise activations $g:h(x)\mapsto \sigma(h(x))$ with $\sigma:\mathbb{R}\to\mathbb{R}$ applied component-wise, we have the structured derivative tensor $[\partial^m g(h(x))]_{i_1,\ldots,i_m}=\partial^m \sigma(h(x)_{i_1})\delta_{i_1,\ldots,i_m}$ and multi-directional derivative $\partial^K g(h(x))[v_1,\ldots,v_K]=\partial^K \sigma(x)\odot v_1\odot\cdots\odot v_K$. Equation (C30) becomes

$$\partial f(x)[\mathbf{v}] = \sigma'(h(x)) \odot \partial h(x)[\mathbf{v}],$$
 (C33a)

$$\partial^2 f(x)[\mathbf{v}_1, \mathbf{v}_2] = \sigma''(h(x)) \odot \partial h(x)[\mathbf{v}_1] \odot \partial h(x)[\mathbf{v}_2] + \sigma'(h(x)) \odot \partial^2 h(x)[\mathbf{v}_1, \mathbf{v}_2]. \tag{C33b}$$

As shown in Equation (C30b), for both Equations (C32) and (C33), we can pull the summation inside the propagation scheme. Specifically, to compute $\sum_{i,j} c_{i,j} \partial^2 f(\boldsymbol{x}) [\boldsymbol{e}_i, \boldsymbol{e}_j]$, we have for linear layers

$$f(\mathbf{x}) = g(h(\mathbf{x})), \tag{C34a}$$

$$\partial f(\mathbf{x})[\mathbf{e}_i] = \mathbf{W} \partial h(\mathbf{x})[\mathbf{e}_i], \qquad i = 1, \dots, d,$$
 (C34b)

$$\sum_{i,j} c_{i,j} \partial^2 f(\boldsymbol{x})[\boldsymbol{e}_i, \boldsymbol{e}_j] = \boldsymbol{W} \left(\sum_{i,j} c_{i,j} \partial^2 h(\boldsymbol{x})[\boldsymbol{e}_i, \boldsymbol{e}_j] \right).$$
 (C34c)

and for activation layers

$$f(\mathbf{x}) = \sigma(h(\mathbf{x})), \tag{C34d}$$

$$\partial f(\mathbf{x})[\mathbf{e}_i] = \sigma'(h(\mathbf{x})) \odot \partial h(\mathbf{x})[\mathbf{e}_i], \qquad i = 1, \dots, d,$$
 (C34e)

$$\sum_{i,j} c_{i,j} \partial^2 f(\boldsymbol{x}) [\boldsymbol{e}_i, \boldsymbol{e}_j] = \sum_{i,j} c_{i,j} \sigma''(h(\boldsymbol{x})) \odot \partial h(\boldsymbol{x}) [\boldsymbol{e}_i] \odot \partial h(\boldsymbol{x}) [\boldsymbol{e}_j]$$

$$+ \sigma'(h(\boldsymbol{x})) \odot \left(\sum_{i,j} c_{i,j} \partial^2 h(\boldsymbol{x}) [\boldsymbol{e}_i, \boldsymbol{e}_j] \right). \tag{C34f}$$

(the summed second-order derivatives that are forward-propagated are highlighted). This propagation reduces back to the forward Laplacian Equations (C26) and (C27) when we set $c_{i,j} = \delta_{i,j}$. In contrast to other attempts to compute such a weighted sum of second-order derivatives by reducing it to (multiple) partial standard forward Laplacians [30], we do not need to diagonalize the coefficient matrix and can compute the linear operator in one forward propagation.

C.4 Comparison of Forward Laplacian and Autodiff Laplacian

Setup We compare the efficiency of the forward Laplacian, that we use in all our experiments, to an off-the shelve solution. We consider two Laplacian implementations:

- 1. Autodiff Laplacian. Computes the Laplacian with PyTorch's automatic differentiation (functorch) by computing the batched Hessian trace (via torch.func.hessian and torch.func.vmap). This is the standard approach in many PINN implementations.
- 2. *Forward Laplacian*. Computes the Laplacian via the forward Laplacian framework. We used this approach for all PDEs and optimizers, except ENGD, presented in the experiments.

We use the biggest network from our experiments (the $D_\Omega \to 768 \to 768 \to 512 \to 512 \to 1$ MLP with tanh-activations from Figure 3), then measure run time and peak memory of computing the net's Laplacian on a mini-batch of size N=1024 with varying values of D_Ω . To reduce measurement noise, we repeat each run over five independent Python sessions and report the smallest value (using the same GPU as in all other experiments, an NVIDIA RTX 6000 with 24 GiB memory).

Results The following tables compare run time and peak memory between the two approaches:

D_{Ω}	Autodiff Laplacian [s]	Forward Laplacian [s]	D_{Ω}	Autodiff Laplacian [GiB]	Forward Laplacian [GiB]
1	0.051 (1.6x)	0.033 (1.0x)	1	0.21 (0.96x)	0.22 (1.0x)
10	0.20(2.0x)	0.10(1.0x)	10	0.98(1.6x)	0.61(1.0x)
100	1.7(2.0x)	0.84(1.0x)	100	8.8(1.9x)	4.6(1.0x)

We observe that the forward Laplacian is roughly twice as fast as the functorch Laplacian, and that it uses significantly less memory for large input dimensions, up to only one half when $D_{\Omega}=100$. We visualized both tables using more values for D_{Ω} , see Figure C16. In the shown regime, we find that the MLP's increasing cost in D_{Ω} (due to the growing first layer) is negligible as we observe linear scaling in both memory and run time. For extremely large D_{Ω} , it would eventually become quadratic.

D Backpropagation Perspective of the Laplacian

Here, we derive the computation graphs for the Laplacian and its associated Gramian when using reverse-mode AD, aka backpropagation. In contrast to the Taylor-mode perspective, the resulting expressions cannot be interpreted as simple weight-sharing. This complicates defining a Kronecker-factored approximation for the Gramian without introducing new approximations that are different from Eschenhagen et al. [17], rendering the Taylor-mode perspective advantageous.

We start by deriving the Laplacian $\Delta u := \text{Tr}(\nabla_x^2 u)$ of a feed-forward NN (see §2.1), assuming a single data point for simplicity (see §D.1) and abbreviating u_θ as u. The goal is to make the Laplacian's dependence w.r.t. a weight $W^{(i)}$ in one layer of the network explicit. Then, we can write

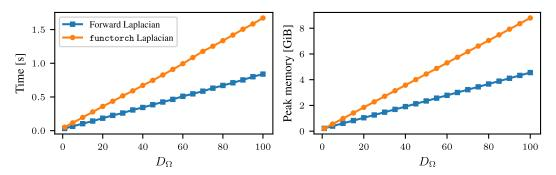


Figure C16: Time (left) and memory (right) required with the forward Laplacian used in our implementation and the functorch implementation.

down the Jacobian $J_{\boldsymbol{W}^{(i)}}\Delta u$ (see §D.2) which is required for the Gramian in Equation (2) (see §D.3). We do this based on the concept of *Hessian backpropagation* [10, HBP,] which yields a recursion for the Hessian $\nabla_{\boldsymbol{x}}^2 u$. The Laplacian follows by taking the trace of the latter. Finally, we use the chain rule express the Laplacian's Jacobian $J_{\boldsymbol{W}^{(i)}}\Delta u$ in terms of $\boldsymbol{W}^{(i)}$'s children in the compute graph.

D.1 Hessian Backpropagation and Backward Laplacian

Gradient backpropagation describes a recursive procedure to compute gradients by backpropagating a signal via vector-Jacobian products (VJPs). A similar procedure can be derived to compute Hessians w.r.t. nodes in a graph ($z^{(i)}$ or $\theta^{(i)}$). We call this recursive procedure Hessian backpropagation [10].

Gradient backpropagation As a warm-up, let's recall how to compute the gradient $\nabla_{\theta}u = (\nabla_{\theta^{(1)}}u, \dots, \nabla_{\theta^{(L)}}u)$. We start by setting $\nabla_{\mathbf{z}^{(L)}}u = \nabla_u u = 1$ (assuming u is scalar for simplicity), then backpropagate the error via VJPs according to the recursion

$$\nabla_{\boldsymbol{z}^{(i-1)}} u = \left(\mathbf{J}_{\boldsymbol{z}^{(i-1)}} \boldsymbol{z}^{(i)} \right)^{\top} \nabla_{\boldsymbol{z}^{(i)}} u,$$

$$\nabla_{\boldsymbol{\theta}^{(i)}} u = \left(\mathbf{J}_{\boldsymbol{\theta}^{(i)}} \boldsymbol{z}^{(i)} \right)^{\top} \nabla_{\boldsymbol{z}^{(i)}} u$$
(D35)

for $i = L, \dots, 1$. This yields the gradients of u w.r.t. all intermediate representations and parameters.

Hessian backpropagation Just like gradient backpropagation, we can derive a recursive scheme for the Hessian. Recall the Hessian chain rule

$$\nabla^2 (f \circ g) = (Jg)^\top \nabla^2 f(g)(Jg) + \sum_k (\nabla_g f)_k \cdot \nabla^2 g_k, \tag{D36}$$

where g_i denotes the individual components of g, see [53]. The recursion for computing Hessians of u w.r.t. intermediate representations and parameters starts by initializing the recursion with $\nabla^2_{\boldsymbol{z}^{(L)}}u = \nabla^2_u u = 0$, and then backpropagating according to (see Dangel et al. [10] for details)

$$\nabla_{\mathbf{z}^{(i-1)}}^{2} u = \left(\mathbf{J}_{\mathbf{z}^{(i-1)}} \mathbf{z}^{(i)} \right)^{\top} \nabla_{\mathbf{z}^{(i)}}^{2} u \left(\mathbf{J}_{\mathbf{z}^{(i-1)}} \mathbf{z}^{(i)} \right) + \sum_{k=1}^{h^{(i)}} \left(\nabla_{\mathbf{z}^{(i-1)}}^{2} [\mathbf{z}^{(i)}]_{k} \right) [\nabla_{\mathbf{z}^{(i)}} u]_{k},
\nabla_{\boldsymbol{\theta}^{(i)}}^{2} u = \left(\mathbf{J}_{\boldsymbol{\theta}^{(i)}} \mathbf{z}^{(i)} \right)^{\top} \nabla_{\mathbf{z}^{(i)}}^{2} u \left(\mathbf{J}_{\boldsymbol{\theta}^{(i)}} \mathbf{z}^{(i)} \right) + \sum_{k=1}^{h^{(i)}} \left(\nabla_{\boldsymbol{\theta}^{(i)}}^{2} [\mathbf{z}^{(i)}]_{k} \right) [\nabla_{\mathbf{z}^{(i)}} u]_{k}$$
(D37)

for $i=L,\ldots,1$. The first term takes the incoming Hessian (w.r.t. a layer's output) and sandwiches it between the layer's Jacobian. It can be seen as backpropagating curvature from downstream layers. The second term adds in curvature introduced by the current layer. It is only non-zero if the layer is nonlinear. For linear layers, convolutional layers, and ReLU layers, it is zero.

Following the Hessian backpropagation procedure of Equation (D37) yields the per-layer parameter and feature Hessians $\nabla^2_{\boldsymbol{z}^{(i)}} u, \nabla^2_{\boldsymbol{\theta}^{(i)}} u$. In Figure D17 we depict the dependencies of intermediate gradients and Hessians for computing $\nabla^2_{\boldsymbol{x}} u = \nabla^2_{\boldsymbol{z}^{(0)}} u$:

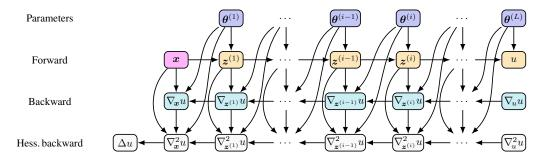


Figure D17: Computation graph of a sequential neural network's Laplacian Δu when using (Hessian) backpropagation. Arrows indicate dependencies between intermediates. Note that $\boldsymbol{z}^{(0)} := \boldsymbol{x}$, $\boldsymbol{z}^{(L)} := u$, $\nabla_u u = 1$, and $\nabla_u^2 u = 0$. For the Gramian, we are interested in how the neural network parameters enter the Laplacian's computation. Each parameter is used three times: during (i) the forward pass, (ii) the backward pass for the gradient, and (iii) the backward pass for the Hessian.

- $\nabla_{z^{(i-1)}}u$ depends on $\nabla_{z^{(i)}}u$ due to the recursion in Equation (D35), and on $z^{(i-1)}$, $\theta^{(i)}$ due to the Jacobian $J_{z^{(i-1)}}z^{(i)}$ in the gradient backpropagation Equation (D35).
- $\nabla^2_{\boldsymbol{z}^{(i-1)}}u$ depends on $\nabla^2_{\boldsymbol{z}^{(i)}}u$ and $\nabla_{\boldsymbol{z}^{(i)}}u$ due to the recursion in Equation (D37), and on $\boldsymbol{z}^{(i-1)}, \boldsymbol{\theta}^{(i)}$ due to the Jacobian $\boldsymbol{J}_{\boldsymbol{z}^{(i-1)}}\boldsymbol{z}^{(i)}$ and Hessian $\nabla^2_{\boldsymbol{z}^{(i-1)}}[\boldsymbol{z}^{(i)}]_k$ in the Hessian backpropagation Equation (D35).

The Laplacian Δu follows by taking the trace of $\nabla_x^2 u$ from above, and is hence recursively defined. To make these expressions more concrete, we now recap the HBP equations for fully-connected layers and element-wise nonlinear activations.

Hessian backpropagation through nonlinear layers We mostly consider nonlinear layers without trainable parameters and consist of a componentwise nonlinearity $z\mapsto\sigma(z)$ for some $\sigma\colon\mathbb{R}\to\mathbb{R}$. The Jacobian of such a nonlinear layer is given by $\mathbf{J}_{\boldsymbol{z}^{(i-1)}}\boldsymbol{z}^{(i)}=\mathrm{diag}(\sigma'(\boldsymbol{z}^{(i-1)}))$ and the Hessian terms are given by $\nabla^2_{\boldsymbol{z}^{(i-1)}}[\boldsymbol{z}^{(i)}]_k=\sigma''(\boldsymbol{z}^{(i-1)}_k)e_ke_k^{\top}$ where e_k is the unit vector along coordinate k. With these two identities we can backpropogate the input Hessian through such layers via

$$\nabla_{\boldsymbol{z}^{(i-1)}}^{2} u = \left(\operatorname{diag}(\sigma'(\boldsymbol{z}^{(i-1)}))\right)^{\top} \nabla_{\boldsymbol{z}^{(i)}}^{2} u \left(\operatorname{diag}(\sigma'(\boldsymbol{z}^{(i-1)}))\right) + \sum_{k=1}^{h^{(i)}} \sigma''(\boldsymbol{z}_{k}^{(i-1)}) e_{k} e_{k}^{\top} [\nabla_{\boldsymbol{z}^{(i)}} u]_{k}.$$
(D38)

Hessian backpropagation through a linear layer To de-clutter the dependency graph of Figure D17, we will now consider the dependency of Δu w.r.t. the weight of a single layer. We assume this layer i to be a linear layer with parameters $\mathbf{W}^{(i)}$ such that $\mathbf{\theta}^{(i)} = \text{vec}(\mathbf{W}^{(i)})$,

$$z^{(i)} = W^{(i)} z^{(i-1)}$$
. (D39)

For this layer, the second terms in Equation (D37) disappears because the local Hessians are zero, that is $\nabla^2_{\boldsymbol{z}^{(i-1)}}[\boldsymbol{z}^{(i)}]_k = \mathbf{0}$ and $\nabla^2_{\boldsymbol{W}^{(i)}}[\boldsymbol{z}^{(i)}]_k = \mathbf{0}$. Also, the Jacobians are $J_{\boldsymbol{W}^{(i)}}\boldsymbol{z}^{(i)} = \boldsymbol{z}^{(i-1)^\top} \otimes \boldsymbol{I}$ and $J_{\boldsymbol{z}^{(i-1)}}\boldsymbol{z}^{(i)} = \boldsymbol{W}^{(i)}$ and hence only depend on one of the two layer inputs. This simplifies the computation graph. Figure D18 shows the dependencies of $\boldsymbol{W}^{(i)}$ on the Laplacian, highlighting its three direct children,

$$\mathbf{z}^{(i)} = \mathbf{W}^{(i)} \mathbf{z}^{(i-1)} ,
\nabla_{\mathbf{z}^{(i-1)}} u = \mathbf{W}^{(i)^{\top}} (\nabla_{\mathbf{z}^{(i)}} u) ,
\nabla_{\mathbf{z}^{(i-1)}}^{2} u = \mathbf{W}^{(i)^{\top}} (\nabla_{\mathbf{z}^{(i)}}^{2} u) \mathbf{W}^{(i)} .$$
(D40)

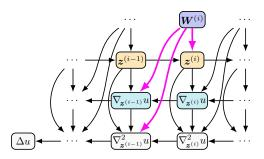


Figure D18: Direct dependencies of a linear layer's weight matrix $\boldsymbol{W}^{(i)}$ in the Laplacian's computation graph. There are three direct children: (i) the layer's output from the forward pass, (ii) the Laplacian's gradient w.r.t. the layer's input from the gradient backpropagation, and (iii) the Laplacian's Hessian w.r.t. the layer's input from the Hessian backpropagation. The Jacobians $J_{\boldsymbol{W}^{(i)}}\Delta u$ required for the Gramian are the vector-Jacobian products accumulated over those children.

D.2 Parameter Jacobian of the Backward Laplacian

Recall that the entries of the Gramian are composed from parameter derivatives of the input Laplacian, see Equation (2). We have identified the direct children of $W^{(i)}$ in the Laplacian's compute graph, see Equation (D40). This allows us to compute the Jacobian $J_{W^{(i)}}\Delta u$ by the chain rule, i.e. by accumulating the Jacobians over all direct children,

$$\begin{split} \mathbf{J}_{\boldsymbol{W}^{(i)}} \Delta u &= \sum_{\bullet \in \left\{\boldsymbol{z}^{(i)}, \nabla_{\boldsymbol{z}^{(i-1)}} u, \nabla_{\boldsymbol{z}^{(i-1)}}^{2} u\right\}} \left(\mathbf{J}_{\boldsymbol{W}^{(i)}} \bullet\right)^{\top} \nabla_{\bullet} \Delta u \\ &= \left(\mathbf{J}_{\boldsymbol{W}^{(i)}} \boldsymbol{z}^{(i)}\right)^{\top} \nabla_{\boldsymbol{z}^{(i)}} \Delta u \\ &+ \left(\mathbf{J}_{\boldsymbol{W}^{(i)}} \nabla_{\boldsymbol{z}^{(i-1)}} u\right)^{\top} \nabla_{\nabla_{\boldsymbol{z}^{(i-1)}}} u \Delta u \\ &+ \left(\mathbf{J}_{\boldsymbol{W}^{(i)}} \nabla_{\boldsymbol{z}^{(i-1)}}^{2} u\right)^{\top} \nabla_{\nabla_{\boldsymbol{z}^{(i-1)}}} u \Delta u \,. \end{split} \tag{D41}$$

The terms $\nabla_{\bullet} \Delta u$ can be computed with gradient backpropagation to the respective intermediates.

D.3 Gramian of the Backward Laplacian

With the Laplacian's Jacobian from Equation (D41), we can now write down the Gramian block of the interior loss (up to summation over the data) for $W^{(i)}$ as

$$G_{\Omega}^{(i)} = (\mathbf{J}_{\boldsymbol{W}^{(i)}} \Delta u) (\mathbf{J}_{\boldsymbol{W}^{(i)}} \Delta u)^{\top}$$

$$= \sum_{\bullet, \bullet \in \left\{\boldsymbol{z}^{(i)}, \nabla_{\boldsymbol{z}^{(i-1)}} u, \nabla_{\boldsymbol{z}^{(i-1)}}^{2} u\right\}} \underbrace{(\mathbf{J}_{\boldsymbol{W}^{(i)}} \bullet)^{\top} \left[(\nabla_{\bullet} \Delta u) (\nabla_{\bullet} \Delta u)^{\top} \right] (\mathbf{J}_{\boldsymbol{W}^{(i)}} \bullet)}_{=:G_{\Omega,\bullet}^{(i)}}. \tag{D42}$$

The Gramian consists of nine different terms, see Figure D19 for a visualization which shows not only the diagonal blocks $G_{\Omega}^{(i)}$, but also the full Gramian G_{Ω} which decomposes in the same way. The terms $\nabla_{\bullet} \Delta u$ are automatically computed when computing the gradient of the loss via backpropagation. We will now proceed and simplify the terms by inserting the Jacobians into Equation (D41) and studying the Gramian's block diagonal, which is approximated by KFAC, in more detail.

Computing $J_{W^{(i)}} \bullet$ Let us first compute the Jacobians $J_{W^{(i)}} \bullet$ in Equation (D41). The Jacobian of the linear layer's forward pass is

$$J_{\boldsymbol{W}}\left(\boldsymbol{W}\boldsymbol{x}\right) = \boldsymbol{x}^{\top} \otimes \boldsymbol{I}. \tag{D43a}$$

The Jacobian from the gradient backpropagation is

$$J_{\boldsymbol{W}}\left(\boldsymbol{W}^{\top}\boldsymbol{x}\right) = \boldsymbol{I} \otimes \boldsymbol{x}^{\top},\tag{D43b}$$

and the Jacobian from the Hessian backpropagation is

$$J_{\boldsymbol{W}}\left(\boldsymbol{W}^{\top}\boldsymbol{X}\boldsymbol{W}\right) = \boldsymbol{I} \otimes \boldsymbol{W}^{\top}\boldsymbol{X} + \boldsymbol{K}\left(\boldsymbol{I} \otimes \boldsymbol{W}^{\top}\boldsymbol{X}^{\top}\right), \tag{D43c}$$

where $K \in \mathbb{R}^{\dim(Z) \times \dim(Z)}$ (denoting $Z := W^\top X W$) is a permutation matrix that, when multiplied onto a vector whose basis corresponds to that of the flattened output Z, modifies the order from first-varies-fastest to last-varies-fastest, i.e.

$$K \operatorname{vec}(\mathbf{Z}) = \operatorname{vec}(\mathbf{Z}^{\top}).$$

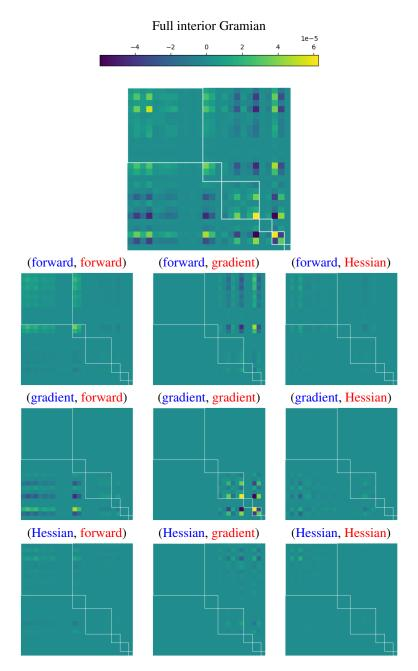


Figure D19: Contributions $G_{\Omega,\bullet,\bullet}$ to the Laplacian's Gramian G_{Ω} from different children in the computation graph on a synthetic toy problem. We use a $4 \to 3 \to 2 \to 1$ sigmoid-activated MLP and 10 randomly generated inputs. The contributions are highlighted as in Equation (D42).

Re-introducing the layer indices, the expressions in Equation (D40) become

$$J_{\boldsymbol{W}^{(i)}} \boldsymbol{z}^{(i)} = \boldsymbol{z}^{(i-1)^{\top}} \otimes \boldsymbol{I}$$

$$J_{\boldsymbol{W}^{(i)}} \nabla_{\boldsymbol{z}^{(i-1)}} u, = \boldsymbol{I} \otimes \nabla_{\boldsymbol{z}^{(i)}} u$$

$$J_{\boldsymbol{W}^{(i)}} \nabla_{\boldsymbol{z}^{(i-1)}}^{2} u, = \boldsymbol{I} \otimes \left[\boldsymbol{W}^{(i)^{\top}} \left(\nabla_{\boldsymbol{z}^{(i)}}^{2} u \right) \right] + \boldsymbol{K} \left(\boldsymbol{I} \otimes \left[\boldsymbol{W}^{(i)^{\top}} \left(\nabla_{\boldsymbol{z}^{(i)}}^{2} u \right)^{\top} \right] \right).$$
(D44)

We will now use symmetries in the objects used during Hessian backpropagation to simplify this further. At a first glance, it looks like the Gramian consists of 16 terms, as there are 4 summands from the Jacobians in Equation (D43). However, we can simplify into 9 terms:

First, $\nabla^2_{\mathbf{z}^{(i)}}u$ is symmetric, that is

$$\mathbf{J}_{\boldsymbol{W}^{(i)}}\left(\boldsymbol{W}^{(i)^{\top}}\left(\nabla^{2}_{\boldsymbol{z}^{(i)}}u\right)\boldsymbol{W}^{(i)}\right) = \boldsymbol{I}\otimes\left[\boldsymbol{W}^{(i)^{\top}}\left(\nabla^{2}_{\boldsymbol{z}^{(i)}}u\right)\right] + \boldsymbol{K}\left(\boldsymbol{I}\otimes\left[\boldsymbol{W}^{(i)^{\top}}\left(\nabla^{2}_{\boldsymbol{z}^{(i)}}u\right)\right]\right),$$
 and the transposed Jacobian is

$$m{I} \otimes \left[\left(
abla_{m{z}^{(i)}}^2 u
ight) m{W}^{(i)}
ight] + \left(m{I} \otimes \left[\left(
abla_{m{z}^{(i)}}^2 u
ight) m{W}^{(i)}
ight]
ight) m{K}^ op$$
 .

Second, we multiply the transpose Jacobian onto $\nabla_{\nabla^2_{\boldsymbol{z}^{(i-1)}}u}\Delta u$, which inherits symmetry from the Hessian, $[\nabla_{\nabla^2_{\boldsymbol{z}^{(i-1)}}u}\Delta u]_{j,k} = [\nabla_{\nabla^2_{\boldsymbol{z}^{(i-1)}}u}\Delta u]_{k,j}$. Due to this symmetry, the action of \boldsymbol{K} (or \boldsymbol{K}^{\top}) does not alter it.

$$\boldsymbol{K}^{\top} \left(\nabla_{\nabla^2_{\boldsymbol{z}^{(i-1)}} u} \Delta u \right) = \nabla_{\nabla^2_{\boldsymbol{z}^{(i-1)}} u} \Delta u.$$

In other words, it does not matter how we flatten (first- or last-varies-fastest). This simplifies the VJP (last line in Equation (D42)) to

$$\left(\boldsymbol{I} \otimes \left[\left(\nabla_{\boldsymbol{z}^{(i)}}^{2} u \right) \boldsymbol{W}^{(i)} \right] \right) \nabla_{\nabla_{\boldsymbol{z}^{(i-1)}}^{2} u} \Delta u + \left(\boldsymbol{I} \otimes \left[\left(\nabla_{\boldsymbol{z}^{(i)}}^{2} u \right) \boldsymbol{W}^{(i)} \right] \right) \boldsymbol{K}^{\top} \nabla_{\nabla_{\boldsymbol{z}^{(i-1)}}^{2} u} \Delta u \\
= 2 \left(\boldsymbol{I} \otimes \left[\left(\nabla_{\boldsymbol{z}^{(i)}}^{2} u \right) \boldsymbol{W}^{(i)} \right] \right) \nabla_{\nabla_{\boldsymbol{z}^{(i-1)}}^{2} u} \Delta u.$$

We can now write down the simplified Jacobian from Equation (D41), whose self-outer product forms the Gramian block for a linear layer's weight matrix,

$$J_{\boldsymbol{W}^{(i)}} \Delta u = \underbrace{\left(\boldsymbol{z}^{(i-1)^{\top}} \otimes \boldsymbol{I}\right)^{\top} \nabla_{\boldsymbol{z}^{(i)}} \Delta u}_{(1)} + \underbrace{\left(\boldsymbol{I} \otimes \nabla_{\boldsymbol{z}^{(i)}} u\right)^{\top} \nabla_{\nabla_{\boldsymbol{z}^{(i-1)}} u} \Delta u}_{(2)} + 2\left(\boldsymbol{I} \otimes \left[\left(\nabla_{\boldsymbol{z}^{(i)}}^{2} u\right) \boldsymbol{W}^{(i)}\right]\right) \nabla_{\nabla_{\boldsymbol{z}^{(i-1)}}^{2} u} \Delta u}_{(3)},$$
(D45)

where (1) is the contribution from the forward pass, (2) is the contribution from the gradient back-propagation, and (3) is the contribution from the Hessian backpropagation. The Jacobians from Equation (D43) allow to express the Gramian in terms of Kronecker-structured expressions consisting of 9 terms in total. Figure D19 shows the 6 contributions from different children pairs.

Conclusion One problem of computing the Laplacian and its Jacobian with backpropagation according to Equation (D45) is that if we write out the Gramian's block $G_{\Omega}^{(i)} = J_{\boldsymbol{W}^{(i)}} \Delta u (J_{\boldsymbol{W}^{(i)}} \Delta u)^{\top}$, we obtain 9 terms of different structure. Defining a single Kronecker product approximation would involve introducing new approximations on top of those employed by Eschenhagen et al. [17]. Therefore, the forward Laplacian, or Taylor-mode, perspective we choose in the main text is advantageous as it allows to define KFAC without introducing new approximations.

NeurIPS Paper Checklist

1. Claims

Question: Do the main claims made in the abstract and introduction accurately reflect the paper's contributions and scope?

Answer: [Yes]

Justification: We list our contributions as bullet points in §1 and provide references to the parts of the paper that present them.

Guidelines:

- The answer NA means that the abstract and introduction do not include the claims made in the paper.
- The abstract and/or introduction should clearly state the claims made, including the contributions made in the paper and important assumptions and limitations. A No or NA answer to this question will not be perceived well by the reviewers.
- The claims made should match theoretical and experimental results, and reflect how much the results can be expected to generalize to other settings.
- It is fine to include aspirational goals as motivation as long as it is clear that these goals are not attained by the paper.

2. Limitations

Question: Does the paper discuss the limitations of the work performed by the authors?

Answer: [Yes]

Justification: See the paragraph dedicated to limitations in §5.

Guidelines:

- The answer NA means that the paper has no limitation while the answer No means that the paper has limitations, but those are not discussed in the paper.
- The authors are encouraged to create a separate "Limitations" section in their paper.
- The paper should point out any strong assumptions and how robust the results are to violations of these assumptions (e.g., independence assumptions, noiseless settings, model well-specification, asymptotic approximations only holding locally). The authors should reflect on how these assumptions might be violated in practice and what the implications would be.
- The authors should reflect on the scope of the claims made, e.g., if the approach was only tested on a few datasets or with a few runs. In general, empirical results often depend on implicit assumptions, which should be articulated.
- The authors should reflect on the factors that influence the performance of the approach. For example, a facial recognition algorithm may perform poorly when image resolution is low or images are taken in low lighting. Or a speech-to-text system might not be used reliably to provide closed captions for online lectures because it fails to handle technical jargon.
- The authors should discuss the computational efficiency of the proposed algorithms and how they scale with dataset size.
- If applicable, the authors should discuss possible limitations of their approach to address problems of privacy and fairness.
- While the authors might fear that complete honesty about limitations might be used by reviewers as grounds for rejection, a worse outcome might be that reviewers discover limitations that aren't acknowledged in the paper. The authors should use their best judgment and recognize that individual actions in favor of transparency play an important role in developing norms that preserve the integrity of the community. Reviewers will be specifically instructed to not penalize honesty concerning limitations.

3. Theory Assumptions and Proofs

Question: For each theoretical result, does the paper provide the full set of assumptions and a complete (and correct) proof?

Answer: [NA]

Justification: Whereas we provide a derivation of the proposed Kronecker-factored approximation, our work does not provide any rigorous mathematical statements.

Guidelines:

- The answer NA means that the paper does not include theoretical results.
- All the theorems, formulas, and proofs in the paper should be numbered and cross-referenced.
- All assumptions should be clearly stated or referenced in the statement of any theorems.
- The proofs can either appear in the main paper or the supplemental material, but if they appear in the supplemental material, the authors are encouraged to provide a short proof sketch to provide intuition.
- Inversely, any informal proof provided in the core of the paper should be complemented by formal proofs provided in appendix or supplemental material.
- Theorems and Lemmas that the proof relies upon should be properly referenced.

4. Experimental Result Reproducibility

Question: Does the paper fully disclose all the information needed to reproduce the main experimental results of the paper to the extent that it affects the main claims and/or conclusions of the paper (regardless of whether the code and data are provided or not)?

Answer: [Yes]

Justification: We provide a detailed description of the general experimental protocol in §A.1 and details for each individual experiment in §A, including all hyper-parameter search spaces and hyper-parameters of the best runs. We also show pseudo-code for our algorithm in §B.

Guidelines:

- The answer NA means that the paper does not include experiments.
- If the paper includes experiments, a No answer to this question will not be perceived well by the reviewers: Making the paper reproducible is important, regardless of whether the code and data are provided or not.
- If the contribution is a dataset and/or model, the authors should describe the steps taken to make their results reproducible or verifiable.
- Depending on the contribution, reproducibility can be accomplished in various ways. For example, if the contribution is a novel architecture, describing the architecture fully might suffice, or if the contribution is a specific model and empirical evaluation, it may be necessary to either make it possible for others to replicate the model with the same dataset, or provide access to the model. In general, releasing code and data is often one good way to accomplish this, but reproducibility can also be provided via detailed instructions for how to replicate the results, access to a hosted model (e.g., in the case of a large language model), releasing of a model checkpoint, or other means that are appropriate to the research performed.
- While NeurIPS does not require releasing code, the conference does require all submissions to provide some reasonable avenue for reproducibility, which may depend on the nature of the contribution. For example
 - (a) If the contribution is primarily a new algorithm, the paper should make it clear how to reproduce that algorithm.
- (b) If the contribution is primarily a new model architecture, the paper should describe the architecture clearly and fully.
- (c) If the contribution is a new model (e.g., a large language model), then there should either be a way to access this model for reproducing the results or a way to reproduce the model (e.g., with an open-source dataset or instructions for how to construct the dataset).
- (d) We recognize that reproducibility may be tricky in some cases, in which case authors are welcome to describe the particular way they provide for reproducibility. In the case of closed-source models, it may be that access to the model is limited in some way (e.g., to registered users), but it should be possible for other researchers to have some path to reproducing or verifying the results.

5. Open access to data and code

Question: Does the paper provide open access to the data and code, with sufficient instructions to faithfully reproduce the main experimental results, as described in supplemental material?

Answer: [Yes]

Justification: We will open-source our KFAC implementations, as well as the code to fully reproduce all experiments and the original data presented in this manuscript.

Guidelines:

- The answer NA means that paper does not include experiments requiring code.
- Please see the NeurIPS code and data submission guidelines (https://nips.cc/public/guides/CodeSubmissionPolicy) for more details.
- While we encourage the release of code and data, we understand that this might not be possible, so "No" is an acceptable answer. Papers cannot be rejected simply for not including code, unless this is central to the contribution (e.g., for a new open-source benchmark).
- The instructions should contain the exact command and environment needed to run to reproduce the results. See the NeurIPS code and data submission guidelines (https://nips.cc/public/guides/CodeSubmissionPolicy) for more details.
- The authors should provide instructions on data access and preparation, including how
 to access the raw data, preprocessed data, intermediate data, and generated data, etc.
- The authors should provide scripts to reproduce all experimental results for the new
 proposed method and baselines. If only a subset of experiments are reproducible, they
 should state which ones are omitted from the script and why.
- At submission time, to preserve anonymity, the authors should release anonymized versions (if applicable).
- Providing as much information as possible in supplemental material (appended to the paper) is recommended, but including URLs to data and code is permitted.

6. Experimental Setting/Details

Question: Does the paper specify all the training and test details (e.g., data splits, hyperparameters, how they were chosen, type of optimizer, etc.) necessary to understand the results?

Answer: [Yes]

Justification: We list all details in §A.

Guidelines:

- The answer NA means that the paper does not include experiments.
- The experimental setting should be presented in the core of the paper to a level of detail that is necessary to appreciate the results and make sense of them.
- The full details can be provided either with the code, in appendix, or as supplemental material.

7. Experiment Statistical Significance

Question: Does the paper report error bars suitably and correctly defined or other appropriate information about the statistical significance of the experiments?

Answer: [Yes]

Justification: While we do not show mean and standard deviations over different model initializations for training curves, we aimed to use a thorough tuning protocol to avoid artifacts from insufficient hyper-parameter tuning and also conducted experiments with alternative hyper-parameter search methods (Bayesian versus random/grid) to ensure the consistency of our results. To further probe the robustness of our results, we analyzed their stability w.r.t. random seed in for one experiment in §A.9.

Guidelines:

• The answer NA means that the paper does not include experiments.

- The authors should answer "Yes" if the results are accompanied by error bars, confidence intervals, or statistical significance tests, at least for the experiments that support the main claims of the paper.
- The factors of variability that the error bars are capturing should be clearly stated (for example, train/test split, initialization, random drawing of some parameter, or overall run with given experimental conditions).
- The method for calculating the error bars should be explained (closed form formula, call to a library function, bootstrap, etc.)
- The assumptions made should be given (e.g., Normally distributed errors).
- It should be clear whether the error bar is the standard deviation or the standard error
 of the mean.
- It is OK to report 1-sigma error bars, but one should state it. The authors should preferably report a 2-sigma error bar than state that they have a 96% CI, if the hypothesis of Normality of errors is not verified.
- For asymmetric distributions, the authors should be careful not to show in tables or figures symmetric error bars that would yield results that are out of range (e.g. negative error rates).
- If error bars are reported in tables or plots, The authors should explain in the text how they were calculated and reference the corresponding figures or tables in the text.

8. Experiments Compute Resources

Question: For each experiment, does the paper provide sufficient information on the computer resources (type of compute workers, memory, time of execution) needed to reproduce the experiments?

Answer: [Yes]

Justification: We describe the hardware in §4. The total computation time can be inferred from the description of the tuning protocol in combination with the assigned time budget per run.

Guidelines:

- The answer NA means that the paper does not include experiments.
- The paper should indicate the type of compute workers CPU or GPU, internal cluster, or cloud provider, including relevant memory and storage.
- The paper should provide the amount of compute required for each of the individual experimental runs as well as estimate the total compute.
- The paper should disclose whether the full research project required more compute than the experiments reported in the paper (e.g., preliminary or failed experiments that didn't make it into the paper).

9. Code Of Ethics

Question: Does the research conducted in the paper conform, in every respect, with the NeurIPS Code of Ethics https://neurips.cc/public/EthicsGuidelines?

Answer: [Yes]

Justification: We have read the Code of Ethics and believe that our submission conforms to it.

Guidelines:

- The answer NA means that the authors have not reviewed the NeurIPS Code of Ethics.
- If the authors answer No, they should explain the special circumstances that require a deviation from the Code of Ethics.
- The authors should make sure to preserve anonymity (e.g., if there is a special consideration due to laws or regulations in their jurisdiction).

10. Broader Impacts

Question: Does the paper discuss both potential positive societal impacts and negative societal impacts of the work performed?

Answer: [No]

Justification: It is the goal of this paper to improve the accuracy of neural network-based PDE solvers. As the numerical solution of PDEs is a classic topic in applied mathematics and engineering, we believe there is no immediate negative societal impact.

Guidelines:

- The answer NA means that there is no societal impact of the work performed.
- If the authors answer NA or No, they should explain why their work has no societal impact or why the paper does not address societal impact.
- Examples of negative societal impacts include potential malicious or unintended uses (e.g., disinformation, generating fake profiles, surveillance), fairness considerations (e.g., deployment of technologies that could make decisions that unfairly impact specific groups), privacy considerations, and security considerations.
- The conference expects that many papers will be foundational research and not tied to particular applications, let alone deployments. However, if there is a direct path to any negative applications, the authors should point it out. For example, it is legitimate to point out that an improvement in the quality of generative models could be used to generate deepfakes for disinformation. On the other hand, it is not needed to point out that a generic algorithm for optimizing neural networks could enable people to train models that generate Deepfakes faster.
- The authors should consider possible harms that could arise when the technology is being used as intended and functioning correctly, harms that could arise when the technology is being used as intended but gives incorrect results, and harms following from (intentional or unintentional) misuse of the technology.
- If there are negative societal impacts, the authors could also discuss possible mitigation strategies (e.g., gated release of models, providing defenses in addition to attacks, mechanisms for monitoring misuse, mechanisms to monitor how a system learns from feedback over time, improving the efficiency and accessibility of ML).

11. Safeguards

Question: Does the paper describe safeguards that have been put in place for responsible release of data or models that have a high risk for misuse (e.g., pretrained language models, image generators, or scraped datasets)?

Answer: [NA]

Justification: The paper does not release any data or models that have a high risk for misuse.

Guidelines:

- The answer NA means that the paper poses no such risks.
- Released models that have a high risk for misuse or dual-use should be released with necessary safeguards to allow for controlled use of the model, for example by requiring that users adhere to usage guidelines or restrictions to access the model or implementing safety filters.
- Datasets that have been scraped from the Internet could pose safety risks. The authors should describe how they avoided releasing unsafe images.
- We recognize that providing effective safeguards is challenging, and many papers do not require this, but we encourage authors to take this into account and make a best faith effort.

12. Licenses for existing assets

Question: Are the creators or original owners of assets (e.g., code, data, models), used in the paper, properly credited and are the license and terms of use explicitly mentioned and properly respected?

Answer: [NA]

Justification: The paper does not use any existing assets.

Guidelines:

- The answer NA means that the paper does not use existing assets.
- The authors should cite the original paper that produced the code package or dataset.

- The authors should state which version of the asset is used and, if possible, include a URL.
- The name of the license (e.g., CC-BY 4.0) should be included for each asset.
- For scraped data from a particular source (e.g., website), the copyright and terms of service of that source should be provided.
- If assets are released, the license, copyright information, and terms of use in the
 package should be provided. For popular datasets, paperswithcode.com/datasets
 has curated licenses for some datasets. Their licensing guide can help determine the
 license of a dataset.
- For existing datasets that are re-packaged, both the original license and the license of the derived asset (if it has changed) should be provided.
- If this information is not available online, the authors are encouraged to reach out to the asset's creators.

13. New Assets

Question: Are new assets introduced in the paper well documented and is the documentation provided alongside the assets?

Answer: [NA]

Justification: The paper does not release any new assets.

Guidelines:

- The answer NA means that the paper does not release new assets.
- Researchers should communicate the details of the dataset/code/model as part of their submissions via structured templates. This includes details about training, license, limitations, etc.
- The paper should discuss whether and how consent was obtained from people whose asset is used.
- At submission time, remember to anonymize your assets (if applicable). You can either create an anonymized URL or include an anonymized zip file.

14. Crowdsourcing and Research with Human Subjects

Question: For crowdsourcing experiments and research with human subjects, does the paper include the full text of instructions given to participants and screenshots, if applicable, as well as details about compensation (if any)?

Answer: [NA]

Justification: The paper does not involve crowdsourcing nor research with human subjects.

Guidelines:

- The answer NA means that the paper does not involve crowdsourcing nor research with human subjects.
- Including this information in the supplemental material is fine, but if the main contribution of the paper involves human subjects, then as much detail as possible should be included in the main paper.
- According to the NeurIPS Code of Ethics, workers involved in data collection, curation, or other labor should be paid at least the minimum wage in the country of the data collector.

15. Institutional Review Board (IRB) Approvals or Equivalent for Research with Human Subjects

Question: Does the paper describe potential risks incurred by study participants, whether such risks were disclosed to the subjects, and whether Institutional Review Board (IRB) approvals (or an equivalent approval/review based on the requirements of your country or institution) were obtained?

Answer: [NA]

Justification: The paper does not involve crowdsourcing nor research with human subjects. Guidelines:

- The answer NA means that the paper does not involve crowdsourcing nor research with human subjects.
- Depending on the country in which research is conducted, IRB approval (or equivalent) may be required for any human subjects research. If you obtained IRB approval, you should clearly state this in the paper.
- We recognize that the procedures for this may vary significantly between institutions and locations, and we expect authors to adhere to the NeurIPS Code of Ethics and the guidelines for their institution.
- For initial submissions, do not include any information that would break anonymity (if applicable), such as the institution conducting the review.