Future Aware Safe Active Learning of Time Varying Systems using Gaussian Processes

Markus Lange-Hegermann Department of Electrical Engineering and Computer Science Institute Industrial IT - inIT OWL University of Applied Sciences and Arts Lemgo, Germany markus.lange-hegermann@th-owl.de

> Christoph Zimmer Bosch Center for Artificial Intelligence Renningen, Germany Christoph.Zimmer@de.bosch.com

Abstract

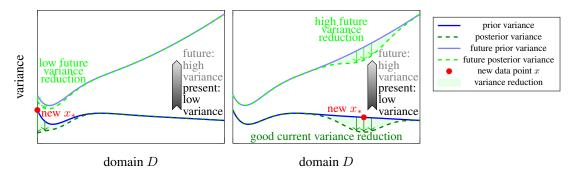
Experimental exploration of high-cost systems with safety constraints, common in engineering applications, is a challenging endeavor. Data-driven models offer a promising solution, but acquiring the requisite data remains expensive and is potentially unsafe. Safe active learning techniques prove essential, enabling the learning of high-quality models with minimal expensive data points and high safety. This paper introduces a safe active learning framework tailored for timevarying systems, addressing drift, seasonal changes, and complexities due to dynamic behavior. The proposed Time-aware Integrated Mean Squared Prediction Error (T-IMSPE) method minimizes posterior variance over current and future states, optimizing information gathering also in the time domain. Empirical results highlight T-IMSPE's advantages in model quality through toy and real-world examples. State of the art Gaussian processes are compatible with T-IMSPE. Our theoretical contributions include a clear delineation which Gaussian process kernels, domains, and weighting measures are suitable for T-IMSPE and even beyond for its non-time aware predecessor IMSPE.

1 Introduction

Many systems pose challenges for experimentation due to their high costs, whether in actual implementation or simulation, a concern particularly pronounced in engineering applications. Data-driven models emerged as a valuable solution for swiftly simulating such systems. However, acquiring the necessary data for these models can still be prohibitively expensive, e.g. in machine calibration [5], biology [78], numerical simulation [2], prototype building [84], or process optimization [38]. To address this situation where measurements can be taken at almost arbitrary positions in a continuous domain, *active learning* techniques become crucial, allowing the learning of a high-quality system using a minimal amount of expensive data points. This involves setting inputs or calibration parameters in a manner that maximizes the information gathered from experiments.

Moreover, many real world systems are subject to *safety constraints*, such as critical temperatures, pressures, or restricted sensor working conditions, which must be adhered to during measurements. Often, these safety constraints are unknown and need to be modeled, leading to the application of safe active learning and related methodologies [7, 21, 77, 74]. While active learning is usually superior

Preprint. Under review.



(a) Entropy, measure high current variance (b) T-IMSPE (ours), reduce future variance

Figure 1: This illustrative sketch showcases the efficacy of our acquisition function T-IMSPE in variance reduction on a domain D in present (dark color) and future (light color). The darker color at the bottom exhibits the transition from the prior blue line to the posterior green dashed line when conditioning on the red data point x at present time. The lighter colored top delineates the induced variance reduction in a future time step. The left subplot (a) highlights the suboptimal variance reduction when employing the entropy acquisition function: it leads to a measurement at the boundary and to a very low reduction of the future variance. The right subplot (b) reveals the capability of T-IMSPE to outperform entropy in reducing the average variance at current and future time steps.

to static Design of Experiments (DoE) approaches, static DoE is not even applicable in the face of safety constraints.

Real-world scenarios frequently involve *time-varying systems*, presenting additional complexities. Examples include systems affected by drift [79], possibly caused by continuously polluting sensors [82]; systems influenced by periodic trends like seasonal variations [4, 71]; or dynamic systems, where current decisions influence future behavior, such as is reflected in NX (non-linear exogenous) model structures [18, 95]; Actively learning such systems proves challenging, as parts of the system may change or certain operation points might be currently unreachable. Despite these challenges, there is a substantial demand for learning such systems. For example production systems with periodic changes may require accurate model-based anomaly detection, drift in sensors needs to be counteracted, or engines needs to be modeled for an economic calibration. Dynamic systems necessitate an understanding of their dynamic behavior.

This paper introduces a safe active learning framework tailored for time-varying systems. The approach involves measuring at safe positions where the maximum information can be collected. Notably, we focus on also *gathering information about future scenarios*, rather than solely the current system state.

Technically, we start from the acquisition function IMSPE (Integrated Mean Squared Prediction Error), also known under various other names such as ALC (Active Learning Cohn) or IMSE (Integrated mean squared error). This acquisition function chooses measurement points that minimize the posterior prediction variances, integrated over the entire relevant domain. We extend IMSPE to the acquisition function Time-aware Integrated Mean Squared Prediction Error (T-IMSPE), which minimizes the posterior variance over *current and future states* of the systems. Surprisingly, the necessary integration in both IMSPE and T-IMSPE can be computed in closed form for many Gaussian process models, in particular the ones that are state of the art in active learning scenarios.

Our main contributions are:

- We introduce the novel T-IMSPE acquisition function for safe active learning of timevarying systems. We compute the defining integral in closed form, improving computational complexity and accuracy.
- We demonstrate the advantages of T-IMSPE in terms of model quality in several toy and real world examples, see Section 5.
- We provide several theoretical contribution to the theory T-IMSPE and more generally of IMSPE, see Section 4. In particular, we provide a cookbook of usage for various Gaussian processes kernels and domains.

• We distinctly delineate the theoretical scope of closed-form integrals and show the boundaries of practical supremacy of T-IMSPE in various delineating scenarios in Appendix D.

2 Background

Active learning applications typically use Gaussian process (GP) models due to their Bayesian capabilities in dealing with few data points and their reliable uncertainty estimates through variances.

2.1 Gaussian processes (GPs)

A Gaussian process (GP) $g = \mathcal{GP}(m, k)$ defines a probability distribution on the evaluations of functions $D \to \mathbb{R}$ where the domain $D \subseteq \mathbb{R}^d \equiv \mathbb{R}^{1 \times d}$ such that function values $g(x_1), \ldots, g(x_n)$ at points $x_1, \ldots, x_n \in D$ are jointly (multivariate) Gaussian. Such a GP $g = \mathcal{GP}(m, k)$ is specified by a mean function $m : D \to \mathbb{R} : x \mapsto E(g(x))$ and a positive semidefinite covariance function

$$k: D^2 \to \mathbb{R}: (x, w) \mapsto E\left((g(x) - m(x))(g(w) - m(w))\right).$$

Our experiments use the kind-of-default squared exponential covariance function $k_{SE} : (x, x') \mapsto \exp\left(-\frac{||x-x'||_2^2}{2}\right)$. Any finite list of evaluations of g at $x = [x_1, \ldots, x_n]$ follows the multivariate Gaussian distribution $g(x) \sim \mathcal{N}(m(x), k(x, x))$ for $g(x), m(x) \in \mathbb{R}^n$ and $k(x, x) \in \mathbb{R}^{n \times n}$ with $g(x)_i = g(x_i), m(x)_i = m(x_i)$, and $k(x, x)_{i,j} = k(x_i, x_j)$. Likelihoods and posteriors can now be computed via linear algebra from this multivariate Gaussian [65]. We denote the posterior covariance function of a GP conditioned on a dataset $(x, y) \in (D \times \mathbb{R})^n$ by k(-, -|x) and we define k(x) = k(x, x) and $k(x, w)_{i,j} = k(x_i, w_j)$ for $w = [w_1, \ldots, w_m]$. The posterior covariance is independent of the output data y, which is used in active learning to plan the input x.

GPs are used to model dynamical systems in various ways. This paper uses NX structures in GP models [18, 22]. Additionally, GPs have been used to model state space systems [29, 24], linear differential equations [9, 35], or periodic dynamics [41]

2.2 Safe active learning

Safe Active Learning (SAL) is a sequential experimental design which strives for safety under previously unknown constraints. SAL iteratively determines a new point x_* for labelling that maximizes information $I(x_*)$ constraint on safety with high probability. Entropy is commonly used as a measure for information and is in case of Gaussian distribution proportional to the predictive variance of the regression GP. This approach is often called ALM (Active Learning Mackay) [57]. Further candidates for information or acquisition functions are elaborated in Subsections 2.3 and 3.1.

Assuming that a safety critical quantity is known, e.g. temperature should stay below a critical temperature, one can calculate a safety indicator z that indicates safety for non-negative values $z \ge 0$. Assuming that measurements on this safety critical quantity can be obtained, a safety GP $g_{\text{safe}} = \mathcal{GP}(m_{\text{safe}}, k_{\text{safe}})$ modeling the values of $z \sim g_{\text{safe}}(x_*)$ can be trained. Often but not necessary, the safety GP is the (or amongst the) model(s) that we strive to learn. This yield the probability of safely optaining a new point x_* when already some data (x, y) has been obtained as

$$\xi(x_*) = \int_{z \ge 0} \mathcal{N}(z; m_{\text{safe}}(x_*|x, y), k_{\text{safe}}(x_*, x_*|x)) \, \mathrm{d}z.$$

Now, a new point x_* can be determined by maximizing information constrained on safety:

$$x_* = \operatorname{argmax}_{x_* \in D, \xi(x_*) > \alpha} I(x_*) \tag{1}$$

where $0 \le \alpha < 1$ indicates the desired safety level. Our experiments use $\alpha = 0.977$ such that two standard deviations from the mean of a Gaussian is predicted as being safe. After a new label y_* has been obtained, both the regression and the safety GP can be retrained and the next constrained optimization problem (1) solved. More formally, SAL can be summarized in the following algorithm.

Input: budget n, initial data $(x, y) = (x_i, y_i)_{i=1}^{n_{\text{initial}}}$ Train initial GPs for i = 1, ..., n do Determine x_* by solving (1) and get label y_* for x_* . Update $(x, y) = ((x, y), (x_*, y_*))$ and retrain GPs and for

end for

GP hyperparameter training is well established and fast. If in certain real-time applications further speed up is required, techniques of amortized inference are at hand [13, 55]

2.3 Integrated mean squared prediction error (IMSPE)

The Integrated mean squared prediction error (IMSPE) acquisition function strives for a model posterior with minimal average variance. Start with a (prior) Gaussian process $g \sim \mathcal{GP}(m, k)$ and have already measured at n positions $x \in \mathbb{R}^{n \times d}$. IMSPE selects $x_* \in \mathbb{R}^{1 \times d}$ with minimal

$$\int_{\mathbb{R}^d} k(x_r | x_*, x) \,\mathrm{d}\mu(x_r),\tag{2}$$

where $k(x_r|x_*, x)$ is the posterior variance of the Gaussian processes g when conditioned on observations at x_* and x, and μ is a suitable finite measure used to average over reference points x_r . We comment on a comparison of IMSPE and entropy in Appendix D.2.

3 Related work

3.1 Acquisition functions for active learning

The acquisition function mutual information has gained prominence in safe active learning scenarios. Originally applied in the context of sensor placement for fixed sensors [43], mutual information-based acquisition functions have found applications in active learning scenarios with discrete domain D [88, 40, 50]. For a detailed comparison of IMSPE with averaging mutual information [43] and β -diversity [48], refer to Appendix D.3.

While classical criteria from the Design of Experiments (DoE) theory [76, 64], such as *D*-optimal designs, could be potential acquisition functions, they have not gained traction in machine learning due to their emphasis on learning parameters rather than making predictions. IMSPE is closely connected to the classical V-optimality criterion in DoE theory, where measurement points are chosen to minimize the model's variance at a finite number of points [26, (2.1.18)]. IMSPE can be considered a variant of A-optional designs, where it minimizes the average variance of the response, while A-optimality minimizes the average variance of the model parameters. Other geometric criteria have also been proposed in practice [81]. None of these DoE criteria allow to include safety constraints.

IMSPE has a long history. The seminal work by [69], see also [68] and the authors' book [70], introduced the acquisition function IMSE (Integrated Mean Squared Error), estimating mean squared error via posterior variance for polynomial covariance functions. [91] renamed IMSE into IMSPE and conducts extensive theoretical investigations into its asymptotic properties. The second time the name IMSPE appears in the literature is in [25]. [3] proposes the use of IMSE, for which they use a closed form formula, for active learning. [44] gives a thorough overview about techniques for static designs with IMSPE. [45] computes the IMSPE for certain finite dimensional GPs. For modern references to IMSPE we refer to [33, 10], with extensive implementation hetGP [11] in the system R.

IMSPE has been reintroduced under different names. [20] introduced active learning for mixtures of Gaussian with the goal of minimizing IV (Integrated Variance), for which they found a simple closed form; this is another special case of IMSPE later named ALC (Active Learning Cohn). [75] introduced active learning to GPs, where they used VI from ALC while approximating the integral using sampled points. [16] independently introduced IMSPE as IntegratedMSEGain, providing an unproven closed form. [32] independently introduce IMSPE under the name IVAR (Integrated VARiance), where they compute the integral numerically. Recent literature has extensively utilized IMSPE or its variants. [89] focuses on safety boundaries, [59] applies ALC in closed-set active learning, [47] investigates IMSE, ALC, and ALM in safe active learning, and [46] employs a discrete approximation to ALC/IMSE for local GPs.

None of these approaches use IMSPE or its variants under different names to specifically collect information for future time steps.

3.2 Active learning in dynamic systems

Active learning has also been explored in dynamic systems. [73, 86] consider dropping old data points when their information content becomes irrelevant. [56] provides an overview of active learning in data streams, while [39] applies active learning to GP models for non-linear control during closed-loop control. Safety considerations in dynamic systems are addressed by [95], and [15] proposes an iterative active learning scheme in dynamical systems based on mutual information. [92] conducts active learning specifically for GP state space models, and [36] learns safety constraints in dynamical systems. Similar strategies can be found in reinforcement learning for non-stationary environments [62, 61, 66, 21], control [28, 1, 17], concept drift [34], and theoretical work on regret in non-stationary systems [93, 94]. The papers [27, 42] consider regret in the current time/context and show that their choice of acquisition function is still sublinear in changing contexts.

Notably, none of these approaches considers acquisition functions that account for information or prediction accuracy at future time steps.

3.3 Safe learning

Safe exploration has been employed in robotics [77, 8, 6], energy management [30], terrain exploration, [60, 85] and engine modeling [74, 95, 72, 49]. While most of this Safe Learning work is on Bayesian optimization, some is on Active Learning but does not consider future information or future prediction accuracy.

4 T-IMSPE - Time-aware Integrated mean squared prediction error

Our criterion T-IMSPE uses the concepts and formulas from IMSPE in time-dependent models, to ensure variance reduction not only for the current time step, but also for future time steps. We first consider GP models with time as an additional input for both continuous and discrete time domains, and afterwards we consider NX-GP models for dynamic systems in discrete time domain. In both cases, T-IMSPE work with a wide range of GP covariance structures.

4.1 T-IMSPE for GPs with time amongst its inputs

Consider a GP $g = \mathcal{GP}(m, k)$ defined on the domain $\mathbb{R} \times D$, where \mathbb{R} represents the time domain and $D \subseteq \mathbb{R}^d$ represents the remaining inputs, e.g. "spatial" inputs. For example, when not encoding any specific time dependent behavior in the GP prior, k might be a squared exponential covariance function on \mathbb{R}^{d+1} . Let μ be a finite measure on $\mathbb{R} \times D$. We define T-IMPSE for choosing a new data point $x_* \in D$ at time $t_* \in \mathbb{R}$ after already obtained data $(\tau, x) \in (\mathbb{R} \times D)^n$ for such GPs as

T-IMSPE
$$(x_*) = \int k((t_r, x_r) | (t_*, x_*), (\tau, x)) \, \mathrm{d}\mu(t_r, x_r).$$
 (3)

By Theorem 4.4 below, this integral is computable in closed form for most common covariance functions. The time-aware aspect can now be included in the measure μ . Assume we have a suitable measure μ_D on the domain D. Then, we can encode our desire to accumulate information in the relevant time interval $[t_*, t_* + \Delta t]$ by a uniform distribution $\mu_t = \mathbf{1}_{[t_*, t_* + \Delta t]}$. Then, defining μ as the product measure $\mu := \mu_t \otimes \mu_D$ strives to choose a new data point as follow: the posterior variance over the domain D is reduced being weighed by μ_D , while this reduction is not only achieved at t_* , but aware of future times in all of $[t_*, t_* + \Delta t]$. The relevant time domain might also be considered discrete via $\mu_t = \mathbf{1}_{\{t_*, t_* + 1, \dots, t_* + \Delta t\}}$, then $\mu := \mu_t \otimes \mu_D = \sum_{t=t_*}^{t_* + \Delta t} \delta_t \otimes \mu_D$ for the Kronecker delta δ_t .

4.2 T-IMSPE for GPs with NX-structure

Consider modeling time dependent behavior via NX (non-linear exogenous) structure $y_t = f(x_t, x_{t-1}, \ldots, x_{t-\ell+1})$ for some positive $\ell \in \mathbb{N}$ by placing a GP prior $g = \mathcal{GP}(m, k)$ on the function $f : D^{\ell} \to \mathbb{R}$. Such models work in discrete time domain. Let μ be a finite measure defined on D^{ℓ} . Assume already obtained data at $x \in (D^{\ell})^n$, where the condition $x_{i,t} = x_{i+1,t+1} \in D$ for the NX structure for $i \in \{1, 2, \ldots, \ell-1\}$ and $t \in \{1, 2, \ldots, n-1\}$. We define T-IMPSE for

choosing a new data point $x_* \in D$ for such NX GPs as

$$\text{T-IMSPE}(x_*) = \int k(x_r | \overline{x_*}, x) \,\mathrm{d}\mu(x_r), \tag{4}$$

where $\overline{x_*} = (x_*, x_{1,n}, \dots, x_{\ell-1,n}) \in D^{\ell}$ is the new measurement position with previous measurement positions to predict the model dynamics. Since $x_{1,n}, \dots, x_{\ell-1,n}$ are the measurement positions from previous steps, they are well known values, to which we add the vector x_* of new inputs. We now use the closed formula for T-IMSPE in $\int k(x_r \mid x_*, x) d\mu(x_r)$ from Theorem 4.4, where instead of x_* we substitute $\overline{x_*}$. This formula allows optimization for x_* .

In our experiments we chose the ℓ -times product measure $\mu := \bigotimes_{i=1}^{\ell} \mu_D$ for a fixed finite measure μ_D on the domain D. Note that if μ_D is Gaussian or a uniform measure on a multi-dimensional interval, then so is μ . This acquisition function is time-aware, as points are chosen that reduce the variance over all possible dynamical behaviour.

4.3 *P*-elementary functions for closed form (T-)IMSPE

A key step to applicability of our new T-IMSPE criterion is the evaluation of the integral in Equation (2), and hence in the Equations (3) and (4). This section shows that the integral can be computed in closed form for a variety of covariance functions and measures. This decreases computational load improves numerical stability of values and gradient. Even though this work uses the squared exponential kernel, work on efficient kernel selection [12] allows the modeler to quickly pick a suitable composed kernel. Our theoretical contribution actually extends beyond our T-IMSPE criterion to the general situation of IMSPE. We summarize and extend existing results [69, 45] that this integral can be computed in *closed form*, putting them into a more abstract and widely applicable framework.

Recall the class of elementary functions, which was defined in the 19th century [52, 54, 53, 14] to e.g. describe the well known result that while $\operatorname{erf}(x) := \int \exp(-x^2) dx$ is analytical and even entire, it is not expressible in closed form using classical functions. The class of elementary functions is not suitable to describe functions being computable in PyTorch, e.g. it is too big in the sense that it is closed under inverse functions and it is too small as functions like $\operatorname{erf}(x)$ are nowadays easily computable. Furthermore, the class of elementary functions only considers univariate scalar function $f: U \to \mathbb{R}$ for $U \subseteq \mathbb{R}$, whereas multivariate multi-ouput functions are common in machine learning. Now, we adapt this definition of elementary functions to formally define what it means to compute functions in closed form in a system like PyTorch.

Fix a programming framework P. We think of P as PyTorch, but one might as well think of P as JAX, TF or any other current or future framework. Then, we view the following operation as computable in closed form in P: (a) they have access to functions in P, (b) one can compose functions, and (c) one can perform arithmetic operations. More formally, we define the following.

Definition 4.1. We define the set of *P*-elementary functions as the intersection¹ of all sets of partial² functions $U \to \mathbb{R}^{d''}$ for $U \subseteq \mathbb{R}^{d'}$, $d', d'' \in \mathbb{Z}_{>0}$, that

- (a) include all constants (considered as constant functions) and functions available in P,
- (b) are closed under function composition \circ , and
- (c) are closed under (multivariate and multi-output) rational maps; in particular additions, subtractions, multiplications, divisions, and linear maps.

Example 4.2. The following functions are PyTorch-elementary:

- i. $(x_1, x_2) \mapsto 2x_1 42x_2$ by Definition 4.1.(c).
- ii. $x_1 \mapsto \operatorname{erf}(x_1)$ by Definition 4.1.(a).
- iii. $(x_1, x_2) \mapsto \operatorname{erf}(x_1)$ by using all of Definition 4.1, as $(x_1 \mapsto \operatorname{erf}(x_1)) \circ ((x_1, x_2) \mapsto x_1)$.

¹Intersecting is a way of constructing mathematical objects when direct constructions are inconvenient. E.g., the span of a set of vectors can be defined as intersection of all linear subspaces containing this set of vectors.

²Partial functions are functions that are not defined in all of their domain. This is necessary, e.g. as we divide through functions having zeros or use logarithms.

iv. $(x_1, x_2, x_3) \mapsto \operatorname{erf}(\operatorname{softmax}(x_1 + \pi \cdot x_2, \Gamma(\frac{x_3}{x_2})^2))$ by using all of Definition 4.1.

We now show that IMSPE and T-IMSPE are PyTorch-elementary for a wide range of covariance functions, making safe active learning with them is computationally efficient and numerically stable.

4.4 Computability in closed form

IMSPE and T-IMSPE can be computed in closed form with a mild assumption on the GP covariance.

Definition 4.3. Let μ be a finite measure on \mathbb{R}^d . We say a covariance function k is P-elementary covariance marginalizable w.r.t. μ if the integral $\int k(x_1, x_r)k(x_r, x_2) d\mu(x_r)$ exists as a P-elementary function in x_1 and x_2 .

This is a non-trivial definition. In the appendices, we show or recall from the existing literature that constant (Example A.3), ARD squared exponential (Examples A.4), polynomial (Example A.5), half-integer Matérn (Example A.5), Wiener process (Example A.5), and random Fourier feature (Example A.11) covariance functions are Pytorch-elementary covariance, while rational quadratic and periodic covariance functions are probably not (Example A.6), all when considering μ as a non-degenerate continuous uniform distribution on a multidimensional interval or non-degenerate Gaussian distribution.

The class of *P*-elementary covariance marginalizable covariance functions is closed under various operations: scaling (Proposition A.8), multiplication on independent inputs (Proposition A.9), and also under sums when the covariance functions satisfy another condition (Proposition A.10). Furthermore, if a covariance function is *P*-elementary covariance marginalizable w.r.t. two measures, then so it is w.r.t. the sum of these two measures (Proposition A.12). This *cookbook* allows to construct new GPs from previous ones, such that T-IMSPE stays applicable. For more details on this cookbook see Appendix A.3. From this discussion we conclude that the following theorem is widely applicable.

Theorem 4.4. Assume the prior covariance function k of a prior GP g to be P-elementary covariance marginalizable w.r.t. a measure μ . Then, IMSPE and T-IMSPE are P-elementary, i.e. they can be computed in closed form in the programming framework P.

These results have the major advantage that it is sufficient for the prior covariance function to be P-elementary covariance marginalizable, and we do not need properties for the posterior covariance functions. For a proof of Theorem 4.4 we refer to Appendix B, which also provides a very concrete formula for the computation of these criteria. We do not claim novelty to these proofs, which are known for the special case of polynomial covariance functions since [69] and additional special cases are spread over the subsequent literature, see Subsection 3.1.

IMSPE and T-IMSPE have the same computational complexity as computing the entropy.

Corollary 4.5. *IMSPE and T-IMSPE as computed in the proof of Theorem 4.4 need a one-time Cholesky decomposition (which is computed anyway during the GP training) of the data covariance matrix* k(x, x) *in* $O(n^3)$ *, independent of the new data point* x_* *, where* n *is the number of data points. Afterwards, these criteria can be evaluated in* $O(n^2)$ *as a function in* x_* .

For us, the most important special case of the above general theory is the following.

Corollary 4.6. *IMSPE and T-IMSPE can be computed in closed form in PyTorch for a prior GP with squared exponential covariance, provided the measure* μ *is Gaussian or continuous uniform.*

The proof of this corollary in Appendix C is very explicit and yields a direct formula for computations.

5 Experiments

We conduct three experiments for safe active learning in time varying systems. Thereby, we demonstrate the superiority of the modeling quality achieved by T-IMSPE over entropy, which is currently the state of the art (see Appendix D) in active learning, while keeping the same safety standard. For further results of our experiments resp. further details on the setup of our experiments see Appendix E resp. Appendix F and the attached code.

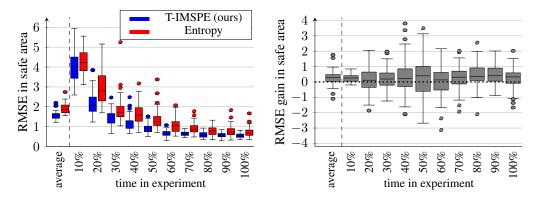


Figure 2: Box plots of RMSE value in the safe area from 50 repeated runs of the experiments from active learning with seasonal changes (left, Subsection 5.1) and under drift (right, Subsection 5.2). The x-axis shows these value on averaged over all time steps and at certain ascending time steps from 10% to 100%. The left diagram compares the results of 50 runs between T-IMSPE (blue) and entropy (red), where T-IMSPE is highly significantly (p < 0.001) superior to entropy in all eleven comparison. The right diagram shows the gain of RMSE values when choosing T-IMSPE over entropy, where in all 11 pair of box plots except at time 60%, the results are significantly better for T-IMSPE.

5.1 Experiment: seasonal change

We consider learning a system with strong seasonal changes. The system is given as by rotating the two-dimensional domain in the function from Equation (5) in Appendix F.1. We start with 8 initial measurements at times $0, \ldots, 7$ positioned at the initial points of a Sobol sequence in the safe area. Afterwards, 100 further measurements at times $8, \ldots, 107$ are conducted according to the two respective safe active learning criteria entropy and T-IMSPE.

For the upcoming experiment and the subsequent experiment, we utilize a grid as our test dataset, restricting to grid points where the behavior is currently safe. The rationale behind restricting our test data to this safe area is rooted assessing the model's quality there. The test data varies across different time steps, reflecting the changing state of the system. Consequently, our analysis is confined to the current time, deliberately excluding future time steps. This intentional exclusion prevents any unwarranted advantage of T-IMSPE over entropy in the evaluation criteria, as T-IMSPE optimizes over future time steps. This precaution ensures a fair and unbiased evaluation of model performance within the immediate temporal context. Comparisons are done between runs of equal random seeds, in particular the same noise is added to the initial measurement points.

Due to changing domains, we strive for a good RMSE not only at the final time step, but during all of the measurement time. Figure 2 summarizes the results in terms RMSE in 50 runs with different seeds by the above protocol after 10, 20, ..., 100 time steps, and the average over all time steps. In this experiment, T-IMSPE is vastly superior in reducing RMSE in comparison to the entropy. A paired Wilcox signed rank test shows that the superiority of T-IMSPE is highly significant (p < 0.001) for all time steps. Furthermore, T-IMSPE is superior for the average model quality, even highly significantly for a p-level of $p = 3.9 \cdot 10^{-10}$.

With both acquisition functions, over 99.5 % of all points were safe; this is satisfying.

5.2 Experiment: drift

We consider learning a system with strong temporal drift. The system is given as by the formula in Equation (6) in Appendix F.1. With the exception of the changed formula, our setup is the same as for the experiment with seasonal drift in the previous Subsection 5.1.

Figure 2 summarizes the results in terms RMSE in 50 runs with different seeds by the above protocol after 10, 20, ..., 100 time steps, and the average over all time steps. We see that at almost all time steps, and in particular on average (left), the RMSE of T-IMSPE is smaller than that of the entropy. In a paired Wilcox signed rank test T-IMSPE is highly significantly (p < 0.001) superior to entropy for

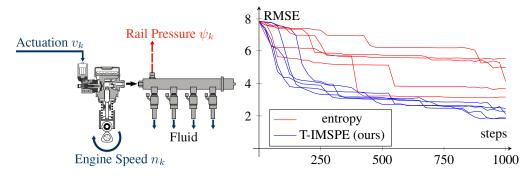


Figure 3: Left: Common rail pressure system (system for high-pressure fuel injection) with controllable inputs v_k , n_k and measured output ψ_k , taken from [95, 83] Right: This diagram show the decline in RMSE in the rail pressure model from Subsection 5.3. Entropy (red) show a slow decline over the 1000 steps, whereas our approach T-IMSPE declines more consistensly, faster, and ends in much smaller RMSE values.

the average and significantly better (p < 0.05) for nine out of ten time steps. The only *non*-significant timestep is at 60 % with a *p*-value of 0.1745.

We have 96.4 % safe points when using both T-IMSPE and entropy; this is still acceptable.

5.3 Dynamic real world system: rail pressure

This experiment considers the rail pressure example from [83]. The system consists of an actuation v_k and an engine (rotational) speed n_k , which yield the rail pressure ψ_k . There exists a formula, given in Appendix F.1 and in the code, such that $\psi_k =$ $\psi(n_k, n_{k-1}, n_{k-2}, n_{k-3}, v_k, v_{k-1}, v_{k-3})$ with v_{k-2} missing, and we will try to find a GP model gsuch that $\psi_k \approx g(n_k, n_{k-1}, n_{k-2}, n_{k-3}, v_k, v_{k-1}, v_{k-2}, v_{k-3})$. Here, the final RMSE values in the safe domain are most important in practice. To obtain test data in the safe area, we constructed a random safe trajectory of length 2024, where the next point is always a random point that turned out to be safe.

Previous papers considered this dynamic example using piecewise linear trajectories as in [95], where given a history of measurement position $(n_k, v_k), (n_{k-1}, v_{k-1}), \ldots$, a new point (n_{k+5}, v_{k+5}) was chosen and the measurement position between were linearly interpolated as $(n_{k+i}, v_{k+i}) = \frac{5-i}{5}(n_k, v_k) + \frac{i}{5}(n_{k+5}, v_{k+5})$. We consider fully dynamic learning, where given the above history, (n_{k+1}, v_{k+1}) is chosen. Hence, we are in the setting of NX models as in Subsection 4.2.

The results of the RMSE of comparing 5 runs of entropy to 5 runs of T-IMSPE over 1000 iterations are shown in Figure 3. We see that for most of the iterations, *all* of the runs of T-IMSPE have a lower RMSE than any of the runs of the entropy. The superiority in RMSE values shows the superiority of the T-IMSPE over entropy for dynamical systems.

Entropy had 97.5 % safe points and T-IMSPE had 99.0 % safe points in these experiments, see also Table 2 in Appendix E, which is satisfying for both acquisition functions.

6 Conclusion

This paper introduced an algorithm for safe active learning that is specifically suited for time varying systems. Our T-IMSPE acquisition function is able to capture the time dependence and does not only collect information for the current time step, but also for future time steps.

Our T-IMSPE acquisition function can be evaluated in closed-form at comparable complexity as the widely used entropy acquisition function. This holds for commonly used kernels and we theoretically show the boundary of computability for the IMSPE and T-IMSPE criteria and construct a cookbook of GP constructions for IMSPE and T-IMSPE.

The experimental results show a clear advantage for the model quality obtained by T-IMSPE over entropy in various settings of time changing systems, while keeping the safety at (or even above) that of entropy.

References

- [1] Naman Agarwal, Brian Bullins, Elad Hazan, Sham Kakade, and Karan Singh. Online control with adversarial disturbances. *International Conference on Machine Learning (ICML)*, 2019.
- [2] Ahmed Ramadhan Al-Obaidi. Characterization of internal thermohydraulic flow and heat transfer improvement in a three-dimensional circular corrugated tube surfaces based on numerical simulation and design of experiment. *Heat Transfer*, 51(5):4688–4713, 2022.
- [3] Bruce Ankenman, Barry L. Nelson, and Jeremy Staum. Stochastic kriging for simulation metamodeling. *Operations Research*, 58(2):371–382, 2010.
- [4] RB Bacastow, ChD Keeling, and TP Whorf. Seasonal amplitude increase in atmospheric CO2 concentration at Mauna Loa, Hawaii, 1959–1982. *Journal of Geophysical Research: Atmospheres*, 90(D6):10529–10540, 1985.
- [5] Jihad Badra, Jaeheon Sim, Yuanjiang Pei, Yoann Viollet, Pinaki Pal, Carsten Futterer, Mattia Brenner, Sibendu Som, Aamir Farooq, Junseok Chang, et al. Combustion system optimization of a light-duty GCI engine using CFD and machine learning. *SAE World Congress Experience*, 2020.
- [6] Dominik Baumann, Alonso Marco, Matteo Turchetta, and Sebastian Trimpe. Gosafe: Globally optimal safe robot learning. *International Conference on Robotics and Automation (ICRA)*, 2021.
- [7] Felix Berkenkamp, Andreas Krause, and Angela P Schoellig. Bayesian optimization with safety constraints: safe and automatic parameter tuning in robotics. *Machine Learning*, 112(10):3713– 3747, 2023.
- [8] Felix Berkenkamp, Angela P. Schoellig, and Andreas Krause. Safe controller optimization for quadrotors with Gaussian processes. *International Conference on Robotics and Automation* (ICRA), 2016.
- [9] Andreas Besginow and Markus Lange-Hegermann. Constraining Gaussian processes to systems of linear ordinary differential equations. *Advances in Neural Information Processing Systems* (*NeurIPS*), 2022.
- [10] Mickaël Binois, Jiangeng Huang, Robert B Gramacy, and Mike Ludkovski. Replication or exploration? Sequential design for stochastic simulation experiments. *Technometrics*, 61(1):7– 23, 2019.
- [11] Mickaël Binois and Robert B. Gramacy. hetGP: Heteroskedastic Gaussian process modeling and sequential design in R. *Journal of Statistical Software*, 98(13):1–44, 2021.
- [12] Matthias Bitzer, Mona Meister, and Christoph Zimmer. Structural kernel search via Bayesian optimization and symbolical optimal transport. *Advances in Neural Information Processing Systems (NeurIPS)*, 2022.
- [13] Matthias Bitzer, Mona Meister, and Christoph Zimmer. Amortized inference for Gaussian process hyperparameters of structured kernels. *Uncertainty in Artificial Intelligence (UAI)*, 2023.
- [14] Manuel Bronstein. Symbolic integration I: transcendental functions. Springer, 2005.
- [15] Mona Buisson-Fenet, Friedrich Solowjow, and Sebastian Trimpe. Actively learning Gaussian process dynamics. *Learning for Dynamics and Control*, 2020.
- [16] Evgeny Burnaev and Maxim Panov. Adaptive design of experiments based on Gaussian processes. *Statistical Learning and Data Sciences (SLDS)*, 2015.
- [17] Alexandre Capone, Armin Lederer, Jonas Umlauft, and Sandra Hirche. Data selection for multi-task learning under dynamic constraints. *Control Systems Letters*, 5(3):959–964, 2020.
- [18] Zhiyong Chen and Jie Huang. *Stabilization and regulation of nonlinear systems*. Springer, 2015.

- [19] Chun-Huo Chiu, Lou Jost, and Anne Chao. Phylogenetic beta diversity, similarity, and differentiation measures based on hill numbers. *Ecological Monographs*, 84(1):21–44, 2014.
- [20] David A Cohn, Zoubin Ghahramani, and Michael I Jordan. Active learning with statistical models. *Journal of artificial intelligence research*, 4:129–145, 1996.
- [21] Alexander I Cowen-Rivers, Daniel Palenicek, Vincent Moens, Mohammed Amin Abdullah, Aivar Sootla, Jun Wang, and Haitham Bou-Ammar. Samba: Safe model-based & active reinforcement learning. *Machine Learning*, 111(1):173–203, 2022.
- [22] Veronica Crespi. Dynamic safe active learning with NARX Gaussian processes. Master's thesis, Universität Stuttgart, 2019.
- [23] Frank E Curtis, Tim Mitchell, and Michael L Overton. A bfgs-sqp method for nonsmooth, nonconvex, constrained optimization and its evaluation using relative minimization profiles. *Optimization Methods and Software*, 32(1):148–181, 2017.
- [24] Stefanos Eleftheriadis, Tom Nicholson, Marc Deisenroth, and James Hensman. Identification of Gaussian process state space models. Advances in neural information processing systems (NeurIPS), 2017.
- [25] Zhide Fang. Robust extrapolation designs for biased polynomial models. *Journal of Statistical Planning and Inference*, 87(1):135–147, 2000.
- [26] Valerii V. Fedorov and Peter Hackl. Model-Oriented Design of Experiments. Lecture Notes in Statistics 125. Springer, 1997.
- [27] Marcello Fiducioso, Sebastian Curi, Benedikt Schumacher, Markus Gwerder, and Andreas Krause. Safe contextual bayesian optimization for sustainable room temperature pid control tuning. *International Joint Conference on Artificial Intelligence (IJCAI)*, 2019.
- [28] Jaime F Fisac, Anayo K Akametalu, Melanie N Zeilinger, Shahab Kaynama, Jeremy Gillula, and Claire J Tomlin. A general safety framework for learning-based control in uncertain robotic systems. *Transactions on Automatic Control*, 64(7):2737–2752, 2018.
- [29] Roger Frigola, Yutian Chen, and Carl Edward Rasmussen. Variational Gaussian process state-space models. *Advances in neural information processing systems (NeurIPS)*, 2014.
- [30] N. Galichet, M. Sebag, and O. Teytaud. Exploration vs exploitation vs safety: Risk-aware multi-armed bandits. *Asian Conference on Machine Learning*, 2013.
- [31] Jacob Gardner, Geoff Pleiss, Kilian Q Weinberger, David Bindel, and Andrew G Wilson. GPyTorch: Blackbox matrix-matrix Gaussian process inference with gpu acceleration. Advances in neural information processing systems (NeurIPS), 2018.
- [32] Alex Gorodetsky and Youssef Marzouk. Mercer kernels and integrated variance experimental design: connections between Gaussian process regression and polynomial approximation. *Journal on Uncertainty Quantification*, 4(1):796–828, 2016.
- [33] Robert B Gramacy. Surrogates: Gaussian process modeling, design, and optimization for the applied sciences. CRC press, 2020.
- [34] Meng Han, Zhiqiang Chen, Muhang Li, Hongxin Wu, and Xilong Zhang. A survey of active and passive concept drift handling methods. *Computational Intelligence*, 38(4):1492–1535, 2022.
- [35] Marc Harkonen, Markus Lange-Hegermann, and Bogdan Raita. Gaussian process priors for systems of linear partial differential equations with constant coefficients. *International Conference on Machine Learning (ICML)*, 2023.
- [36] Steve Heim, Alexander von Rohr, Sebastian Trimpe, and Alexander Badri-Spröwitz. A learnable safety measure. *Conference on Robot Learning*, 2020.
- [37] James Hensman, Nicolas Durrande, and Arno Solin. Variational fourier features for gaussian processes. *Journal of Machine Learning Research*, 18(151):1–52, 2018.
- [38] Tanja Hernández Rodríguez, Anton Sekulic, Markus Lange-Hegermann, and Björn Frahm. Designing robust biotechnological processes regarding variabilities using multi-objective optimization applied to a biopharmaceutical seed train design. *Processes*, 10(5):883, 2022.
- [39] Achin Jain, Truong Nghiem, Manfred Morari, and Rahul Mangharam. Learning and control using Gaussian processes. *International conference on cyber-physical systems (ICCPS)*, 2018.

- [40] Andreas Kirsch, Joost Van Amersfoort, and Yarin Gal. Batchbald: Efficient and diverse batch acquisition for deep Bayesian active learning. Advances in neural information processing systems (NeurIPS), 32, 2019.
- [41] Edgar D Klenske, Melanie N Zeilinger, Bernhard Schölkopf, and Philipp Hennig. Gaussian process-based predictive control for periodic error correction. *Transactions on Control Systems Technology*, 24(1):110–121, 2015.
- [42] Andreas Krause and Cheng Ong. Contextual gaussian process bandit optimization. Advances in neural information processing systems (NeurIPS), 24, 2011.
- [43] Andreas Krause, Ajit Singh, and Carlos Guestrin. Near-optimal sensor placements in Gaussian processes: Theory, efficient algorithms and empirical studies. *Journal of Machine Learning Research*, 9(2), 2008.
- [44] Erin R Leatherman, Angela M Dean, and Thomas J Santner. Designs for computer experiments that minimize the weighted integrated mean square prediction error. Technical report, Tech. Rep. 875, The Ohio State University, Columbus, Ohio, 2014.
- [45] Erin R Leatherman, Thomas J Santner, and Angela M Dean. Computer experiment designs for accurate prediction. *Statistics and Computing*, 28:739–751, 2018.
- [46] Cheolhei Lee, Kaiwen Wang, Jianguo Wu, Wenjun Cai, and Xiaowei Yue. Partitioned active learning for heterogeneous systems. *Journal of Computing and Information Science in Engineering*, 23(4):041009, 2023.
- [47] Cheolhei Lee, Xing Wang, Jianguo Wu, and Xiaowei Yue. Failure-averse active learning for physics-constrained systems. *Transactions on Automation Science and Engineering*, 2022.
- [48] Tom Leinster. *Entropy and diversity: the axiomatic approach*. Cambridge university press, 2021.
- [49] Cen-You Li, Barbara Rakitsch, and Christoph Zimmer. Safe active learning for multi-output Gaussian processes. International Conference on Artificial Intelligence and Statistics (AISTATS), 2022.
- [50] Shibo Li, Jeff M Phillips, Xin Yu, Robert Kirby, and Shandian Zhe. Batch multi-fidelity active learning with budget constraints. *Advances in Neural Information Processing Systems* (*NeurIPS*), 2022.
- [51] Buyun Liang, Tim Mitchell, and Ju Sun. NCVX: A general-purpose optimization solver for constrained machine and deep learning. *arXiv:2210.00973*, *NeurIPS workshow OPT 2022: Optimization for Machine Learning*, 2022.
- [52] Joseph Liouville. Premier mémoire sur la détermination des intégrales dont la valeur est algébrique. Impr. Royale, 1833.
- [53] Joseph Liouville. Rapport sur deux mémoires de mr. j. liouville, ayant pour titre: Mémoires sur la détermination des intégrales dont la valeur est algébrique., 1833.
- [54] Joseph Liouville. Second mémoire sur la détermination des intégrales dont la valeur est algébrique. Impr. Royale, 1833.
- [55] Sulin Liu, Xingyuan Sun, Peter J Ramadge, and Ryan P Adams. Task-agnostic amortized inference of Gaussian process hyperparameters. *Advances in Neural Information Processing Systems (NeurIPS)*, 2020.
- [56] Edwin Lughofer. On-line active learning: A new paradigm to improve practical useability of data stream modeling methods. *Information Sciences*, 415:356–376, 2017.
- [57] David JC MacKay. The evidence framework applied to classification networks. *Neural computation*, 4(5):720–736, 1992.
- [58] Garth P McCormick. Computability of global solutions to factorable nonconvex programs: Part i—convex underestimating problems. *Mathematical programming*, 10(1):147–175, 1976.
- [59] Rajitha Meka, Adel Alaeddini, Sakiko Oyama, and Kristina Langer. An active learning methodology for efficient estimation of expensive noisy black-box functions using Gaussian process regression. *IEEE Access*, 8:111460–111474, 2020.
- [60] T. M. Moldovan and P. Abbeel. Safe Exploration in Markov Decision Processes. *International Conference on Machine Learning (ICML)*, 2012.

- [61] Sindhu Padakandla. A survey of reinforcement learning algorithms for dynamically varying environments. ACM Computing Surveys (CSUR), 54(6):1–25, 2021.
- [62] Sindhu Padakandla, Prabuchandran KJ, and Shalabh Bhatnagar. Reinforcement learning algorithm for non-stationary environments. *Applied Intelligence*, 50:3590–3606, 2020.
- [63] Adam Paszke, Sam Gross, Soumith Chintala, Gregory Chanan, Edward Yang, Zachary DeVito, Zeming Lin, Alban Desmaison, Luca Antiga, and Adam Lerer. Automatic differentiation in pytorch. *Advances in neural information processing systems (NeurIPS)*, 2017.
- [64] Friedrich Pukelsheim. Optimal design of experiments. SIAM, 2006.
- [65] Carl Edward Rasmussen and Christopher K. I. Williams. *Gaussian processes for machine learning*. MIT Press, 2006.
- [66] TG Ritto, S Beregi, and DAW Barton. Reinforcement learning and approximate Bayesian computation for model selection and parameter calibration applied to a nonlinear dynamical system. *Mechanical Systems and Signal Processing*, 181:109485, 2022.
- [67] HoHo Rosenbrock. An automatic method for finding the greatest or least value of a function. *The computer journal*, 3(3):175–184, 1960.
- [68] J Sacks, WJ Welch, TJ Mitchell, and HP Wynn. Design and analysis of computer experiments (with discussion). *Statistical Science*, 4(4):409–435, 1989.
- [69] Jerome Sacks, Susannah B Schiller, and William J Welch. Designs for computer experiments. *Technometrics*, 31(1):41–47, 1989.
- [70] Thomas J Santner, Brian J Williams, William I Notz, and Brain J Williams. *The design and analysis of computer experiments*. Springer, 2003.
- [71] L Scherliess and Bela G Fejer. Radar and satellite global equatorial f region vertical drift model. *Journal of Geophysical Research: Space Physics*, 104(A4):6829–6842, 1999.
- [72] Mark Schillinger, Benjamin Hartmann, Patric Skalecki, Mona Meister, Duy Nguyen-Tuong, and Oliver Nelles. Safe active learning and safe Bayesian optimization for tuning a PI-controller. *IFAC-PapersOnLine*, 50(1):5967–5972, 2017.
- [73] Je Schneider. Active learning on non-stationary functions, 1995.
- [74] Jens Schreiter, Duy Nguyen-Tuong, Mona Eberts, Bastian Bischoff, Heiner Markert, and Marc Toussaint. Safe exploration for active learning with Gaussian processes. *Machine Learning and Knowledge Discovery in Databases: European Conference (ECML PKDD)*, 2015.
- [75] Sambu Seo, Marko Wallat, Thore Graepel, and Klaus Obermayer. Gaussian process regression: Active data selection and test point rejection. *Mustererkennung 2000: 22. DAGM-Symposium.*, pages 27–34, 2000.
- [76] Kirstine Smith. On the standard deviations of adjusted and interpolated values of an observed polynomial function and its constants and the guidance they give towards a proper choice of the distribution of observations. *Biometrika*, 12(1/2):1–85, 1918.
- [77] Yanan Sui, Vincent Zhuang, Joel Burdick, and Yisong Yue. Stagewise safe Bayesian optimization with Gaussian processes. *International conference on machine learning (ICML)*, 2018.
- [78] Yuriy Sverchkov and Mark Craven. A review of active learning approaches to experimental design for uncovering biological networks. *PLoS computational biology*, 13(6):e1005466, 2017.
- [79] KM Talluru, V Kulandaivelu, N Hutchins, and I Marusic. A calibration technique to correct sensor drift issues in hot-wire anemometry. *Measurement Science and Technology*, 25(10):105304, 2014.
- [80] Jörn Tebbe, Christoph Zimmer, Ansgar Steland, Markus Lange-Hegermann, and Fabian Mies. Efficiently computable safety bounds for gaussian processes in active learning. In *International Conference on Artificial Intelligence and Statistics (AISTATS)*, 2024.
- [81] Silja Thewes, Matthias Krause, Christoph Reuber, Markus Lange-Hegermann, Rafael Dziadek, and Martin Rebbert. Efficient in-vehicle calibration by the usage of automation and enhanced online DoE approaches. *Simulation and Testing for Vehicle Technology*, 2016.
- [82] Silja Thewes, Markus Lange-Hegermann, Christoph Reuber, and Ralf Beck. Advanced Gaussian process modeling techniques. *Design of Experiments (DoE) in Powertrain Development*, 2015.

- [83] Nils Tietze, U Konigorski, C Fleck, and D Nguyen-Tuong. Model-based calibration of engine controller using automated transient design of experiment. *Internationales Stuttgarter Symposium: Automobil-und Motorentechnik*, 2014.
- [84] Jonathan Torres, Matthew Cole, Allen Owji, Zachary DeMastry, and Ali P Gordon. An approach for mechanical property optimization of fused deposition modeling with polylactic acid via design of experiments. *Rapid Prototyping Journal*, 22(2):387–404, 2016.
- [85] Matteo Turchetta, Felix Berkenkamp, and Andreas Krause. Safe exploration for interactive machine learning. *Advances in Neural Information Processing Systems (NeurIPS)*, 2019.
- [86] Jonas Umlauft, Thomas Beckers, Alexandre Capone, Armin Lederer, and Sandra Hirche. Smart forgetting for safe online learning with Gaussian processes. *Learning for Dynamics and Control*, pages 160–169, 2020.
- [87] Alje van Dam. Diversity and its decomposition into variety, balance and disparity. *Royal Society open science*, 6(7):190452, 2019.
- [88] Deepak Vasisht, Andreas Damianou, Manik Varma, and Ashish Kapoor. Active learning for sparse Bayesian multilabel classification. *International conference on Knowledge discovery and data mining (KDD)*, 2014.
- [89] Ian Vernon, Samuel E Jackson, and Jonathan A Cumming. Known boundary emulation of complex computer models. *Journal on Uncertainty Quantification*, 7(3):838–876, 2019.
- [90] Ihsan Mohd Yassin, Mohd Nasir Taib, Norasmadi Abdul Rahim, Mohd Khairul Mohd Salleh, and Husna Zainol Abidin. Particle swarm optimization for narx structure selection—application on dc motor model. In *IEEE Symposium on Industrial Electronics and Applications (ISIEA* 2010), 2010.
- [91] Zhiliang Ying. Asymptotic properties of a maximum likelihood estimator with data from a Gaussian process. *Journal of Multivariate analysis*, 36(2):280–296, 1991.
- [92] Hon Sum Alec Yu, Dingling Yao, Christoph Zimmer, Marc Toussaint, and Duy Nguyen-Tuong. Active learning in Gaussian process state space model. *Machine Learning and Knowledge Discovery in Databases. Research Track: European Conference, (ECML PKDD)*, 2021.
- [93] Lijun Zhang. Online learning in changing environments. International Joint Conference on Artificial Intelligence (IJCAI), 2021.
- [94] Peng Zhao, Yu-Xiang Wang, and Zhi-Hua Zhou. Non-stationary online learning with memory and non-stochastic control. *International Conference on Artificial Intelligence and Statistics* (*AISTATS*), 2022.
- [95] Christoph Zimmer, Mona Meister, and Duy Nguyen-Tuong. Safe active learning for timeseries modeling with Gaussian processes. *Advances in neural information processing systems* (*NeurIPS*), 31, 2018.

A On *P*-elementary covariance marginalizable covariance functions

This section provides more information about P-elementary covariance marginalizable covariance functions. In particular, we provide a cookbook of which GP covariance constructions result in P-elementary covariance marginalizable covariance functions.

A.1 Motivating example

Recall Definition 4.3: a covariance function k is P-elementary covariance marginalizable w.r.t. a finite measure μ on \mathbb{R}^d if the integral $\int k(x_1, x_r)k(x_r, x_2) d\mu(x_r)$ exists as a P-elementary function in x_1 and x_2 . This condition was used in Theorem 4.4, and hence allowed for closed form computations of IMSPE and T-IMSPE.

Let us see this definition in action for the special case of the squared exponential covariance function with lengthscale of one and signal variance of one and a Gaussian measure. The rest of this appendix section vastly generalizes this example.

Example A.1. According to Formula (2), IMSPE selects the next measurement point $x_* \in \mathbb{R}^{1 \times d}$ such that the averaged posterior variance

$$\int_{\mathbb{R}^d} k(x_r | x_*, x) \,\mathrm{d}\mu(x_r),$$

is minimal for any chosen measure μ on $\mathbb{R}^{1 \times d}$. Consider specifically d = 1, the prior Gaussian process $g = \mathcal{GP}(0, k)$ with mean zero and covariance function

$$k(x_1, x_2) = \exp\left(-\frac{(x_1 - x_2)^2}{2}\right),$$

and μ the standard Gaussian distribution given by the (Lebesgue, denoted by λ) density

$$\frac{\mathrm{d}\mu}{\mathrm{d}\lambda} = \frac{1}{\sqrt{2\pi}} \exp\left(-\frac{x^2}{2}\right).$$

Assume furthermore one existing measurement point at x = 1.

Now let us consider which point $x_* \in \mathbb{R}$ to choose next, according to IMSPE.

$$\begin{split} &\int_{\mathbb{R}} k(x_r | x_*, 1) \, \mathrm{d}\mu(x_r) \\ &= \int_{\mathbb{R}} \left(k(x_r, x_r) - \begin{bmatrix} k(x_r, x_*) & k(x_r, 1) \end{bmatrix} \begin{bmatrix} k(x_*, x_*) & k(x_*, 1) \\ k(1, x_*) & k(1, 1) \end{bmatrix}^{-1} \begin{bmatrix} k(x_*, x_r) \\ k(1, x_r) \end{bmatrix} \right) \mathrm{d}\mu(x_r) \\ &= \int_{\mathbb{R}} \left(1 - \begin{bmatrix} k(x_r, x_*) & k(x_r, 1) \end{bmatrix} \begin{bmatrix} 1 & k(x_*, 1) \\ k(1, x_*) & 1 \end{bmatrix}^{-1} \begin{bmatrix} k(x_*, x_r) \\ k(1, x_r) \end{bmatrix} \right) \mathrm{d}\mu(x_r) \\ &= 1 - \int_{\mathbb{R}} \left(\frac{1}{1 - k(1, x_*)^2} \begin{bmatrix} k(x_r, x_*) & k(x_r, 1) \end{bmatrix} \begin{bmatrix} 1 & -k(1, x_*) \\ -k(1, x_*) & 1 \end{bmatrix} \begin{bmatrix} k(x_*, x_r) \\ k(1, x_r) \end{bmatrix} \right) \mathrm{d}\mu(x_r) \\ &= 1 - \frac{1}{1 - k(1, x_*)^2} \int_{\mathbb{R}} \begin{bmatrix} k(x_r, x_*) & k(x_r, 1) \end{bmatrix} \begin{bmatrix} 1 & -k(1, x_*) \\ -k(1, x_*) & 1 \end{bmatrix} \begin{bmatrix} k(x_*, x_r) \\ k(1, x_r) \end{bmatrix} \mathrm{d}\mu(x_r) \\ &= 1 - \frac{1}{1 - k(1, x_*)^2} \int_{\mathbb{R}} \left(k(x_r, x_*)^2 + k(x_r, 1)^2 - 2k(1, x_*)k(x_r, x_*)k(x_r, 1) \right) \mathrm{d}\mu(x_r) \end{split}$$

This integral is computable, if we can compute the above products (or squares) of covariance functions. Computing this is closed form is precisely the condition of k being P-elementary covariance marginalizable w.r.t. μ . Luckily, this is possible for Gaussians, see also Example A.4 for a more general statement of this fact.

$$\begin{split} &= 1 - \frac{1}{(1 - k(1, x_*)^2)} \\ &\left(\int_{\mathbb{R}} \exp\left(-\frac{(x_r - x_*)^2}{2} \right)^2 \mathrm{d}\mu(x_r) + \int_{\mathbb{R}} \exp\left(-\frac{(x_r - 1)^2}{2} \right)^2 \mathrm{d}\mu(x_r) \\ &- 2 \int_{\mathbb{R}} \exp\left(-\frac{(1 - x_*)^2}{2} \right) \exp\left(-\frac{(x_r - x_*)^2}{2} \right) \exp\left(-\frac{(x_r - 1)^2}{2} \right) \mathrm{d}\mu(x_r) \right) \\ &= 1 - \frac{1}{(1 - k(1, x_*)^2)\sqrt{2\pi}} \\ &\left(\int_{\mathbb{R}} \exp\left(-\frac{(x_r - x_*)^2}{2} \right)^2 \exp\left(-\frac{x_r^2}{2} \right) \mathrm{d}\lambda(x_r) + \int_{\mathbb{R}} \exp\left(-\frac{(x_r - 1)^2}{2} \right)^2 \exp\left(-\frac{x_r^2}{2} \right) \mathrm{d}\lambda(x_r) \right) \\ &- 2 \exp\left(-\frac{(1 - x_*)^2}{2} \right) \int_{\mathbb{R}} \exp\left(-\frac{(x_r - x_*)^2}{2} \right) \exp\left(-\frac{(x_r - 1)^2}{2} \right) \exp\left(-\frac{x_r^2}{2} \right) \mathrm{d}\lambda(x_r) \right) \\ &= 1 - \frac{1}{(1 - k(1, x_*)^2)\sqrt{2\pi}} \\ &\left(\int_{\mathbb{R}} \exp\left(-(x_r - x_*)^2 - \frac{x_r^2}{2} \right) \mathrm{d}\lambda(x_r) + \int_{\mathbb{R}} \exp\left(-(x_r - 1)^2 - \frac{x_r^2}{2} \right) \mathrm{d}\lambda(x_r) \right) \\ &- 2 \exp\left(-\frac{(1 - x_*)^2}{2} \right) \int_{\mathbb{R}} \exp\left(-\frac{(x_r - x_*)^2}{2} - \frac{(x_r - 1)^2}{2} - \frac{x_r^2}{2} \right) \mathrm{d}\lambda(x_r) \right) \end{split}$$

Again, we stress that these integrals are computable in closed form.

$$= 1 - \frac{1}{(1 - k(1, x_*)^2)\sqrt{2\pi}} \left(\frac{\sqrt{2\pi}}{\sqrt{3}} \exp\left(-\frac{x_*^2}{3}\right) + \frac{\sqrt{2\pi}}{\sqrt{3}} \exp\left(-\frac{1}{3}\right) - \frac{2\sqrt{2\pi}}{\sqrt{3}} \exp\left(-\frac{1}{6}(5x_*^2 - 8x_* + 5)\right) \right)$$
$$= 1 - \frac{1}{(1 - \exp(-(1 - x_*)^2)} \left(\frac{1}{\sqrt{3}} \exp\left(-\frac{x_*^2}{3}\right) + \frac{1}{\sqrt{3}} \exp\left(-\frac{1}{3}\right) - \frac{2}{\sqrt{3}} \exp\left(-\frac{1}{6}(5x_*^2 - 8x_* + 5)\right) \right)$$

The resulting function shows which values for x_* are most suitable to yield information concentrated around zero with variance 1 (as specified by the measure μ) for the given Gaussian process. We plot this function in Figure 4. The positive area is less suitable, since there already exists a measurement point x at x = 1. The optimal point can be determined by numerically minimizing the above closed formula, which leads to the optimal $x_* = -0.54792$.

This example has shown on the special case that we need to integrate certain products of covariance functions in closed form to compute IMSPE and T-IMSPE in closed form. This was the definition of P-elementary covariance marginalizable covariance functions, which will be formally used in the proof of Theorem 4.4 in Appendix B, similar to the example above.

A.2 Examples of *P*-elementary covariance marginalizable covariance functions

We now generalize this definition of a covariance function k being P-elementary covariance marginalizable, such that it takes two covariance functions info consideration. This generalization is necessary for taking sums of two covariance functions, see Proposition A.10. Our proofs below are given in this slightly more general framework.

Definition A.2. Let μ be a finite measure on \mathbb{R}^d . We call a pair (k_1, k_2) of two covariance functions *P*-elementary *cross*-covariance marginalizable w.r.t. μ if the integral $\int k_1(x_1, x_r)k_2(x_r, x_2) d\mu(x_r)$ exists as a *P*-elementary function in x_1 and x_2 .

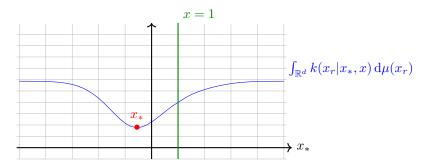


Figure 4: The IMSPE criterion in Example A.1. Without the (green) data at x = 1, the IMSPE criterion would be symmetric around zero. With the (green) data at x = 1, the optimal choice according to IMSPE for the (red) next measurement point x_* is the red position at $x_* = -0.5479204538$.

Obviously, a covariance function k is P-elementary covariance marginalizable w.r.t. μ if (k, k) is P-elementary cross-covariance marginalizable. Hence, we will show some of the following results for P-elementary cross-covariance marginalizability, which implies these results for P-elementary covariance marginalizability.

The definition of P-elementary cross-covariance marginalizability is non-trivial, as many relevant covariance functions are elementary (cross-)covariance marginalizable w.r.t. relevant measures. While we state the following examples with P being PyTorch, these results should obviously hold for any reasonable programming framework.

Example A.3. Constant covariance functions $k_i(x_1, x_2) = c_i$ are PyTorch-elementary crosscovariance marginalizable w.r.t. any finite measure μ . The integral

$$\int_D k_1(x_1, x_r) k_2(x_r, x_2) d\mu(x_r) = \int_D c_2 c_2 d\mu(x_r)$$
$$= c_1 c_2 \cdot \mu(D) \in \mathbb{R}$$

is a real number since μ is a finite measure. Hence, this real number can be represented by PyTorch.

Example A.4. Consider the automatic relevance detection squared exponential (SE) covariance function

$$k_{\mathrm{SE},\sigma,\ell}(x,y) = \sigma^2 \exp\left(-\frac{1}{2}\sum_{i=1}^d \frac{(x_i - y_i)^2}{\ell_i^2}\right).$$

Then, $k_{\text{SE},\sigma_1,\ell_1}$ and $k_{\text{SE},\sigma_2,\ell_2}$ are PyTorch-elementary cross-covariance marginalizable w.r.t. any continuous uniform distribution on a multidimensional interval or any Gaussian distribution. This holds, since any finite product of Gaussian functions is again Gaussian, leading to integrals involving the error function erf or more squared exponential functions. To prevent digging even deeper into gory details of indices, here we demonstrate this in the one-dimensional case for a uniform measure

$$\begin{split} & \mu = c \cdot \mathbf{1}_{[a,b]}: \\ & \int_{\mathbb{R}} k_{\text{SE},\sigma_{1},\ell_{1}}(x_{1},x_{r})k_{\text{SE},\sigma_{2},\ell_{2}}(x_{r},x_{2}) \, \mathrm{d}\mu(x_{r}) \\ & = \int_{a}^{b} c \cdot \sigma_{1}^{2} \exp\left(-\frac{1}{2}\frac{(x_{1}-x_{r})^{2}}{\ell_{1}^{2}}\right) \cdot \sigma_{2}^{2} \exp\left(-\frac{1}{2}\frac{(x_{2}-x_{r})^{2}}{\ell_{2}^{2}}\right) \, \mathrm{d}\lambda(x_{r}) \\ & = c\sigma_{1}^{2}\sigma_{2}^{2} \cdot \int_{a}^{b} \exp\left(-\frac{1}{2}\frac{(x_{1}-x_{r})^{2}}{\ell_{1}^{2}}\right) \cdot \exp\left(-\frac{1}{2}\frac{(x_{2}-x_{r})^{2}}{\ell_{2}^{2}}\right) \, \mathrm{d}\lambda(x_{r}) \\ & = c\sigma_{1}^{2}\sigma_{2}^{2} \cdot \int_{a}^{b} \exp\left(-\frac{\ell_{2}^{2}(x_{1}-x_{r})^{2}-\ell_{1}^{2}(x_{2}-x_{r})^{2}}{2\ell_{1}^{2}\ell_{2}^{2}}\right) \, \mathrm{d}\lambda(x_{r}) \\ & = c\sigma_{1}^{2}\sigma_{2}^{2} \cdot \int_{a}^{b} \exp\left(-(\ell_{1}^{2}+\ell_{2}^{2}) \cdot \left(x_{r}-\frac{2\ell_{1}^{2}x_{2}+2\ell_{2}^{2}x_{1}}{2(\ell_{1}^{2}+\ell_{2}^{2})}\right)^{2}-\frac{\ell_{1}^{2}\ell_{2}^{2}(x_{1}-x_{2})^{2}}{\ell_{1}^{2}+\ell_{2}^{2}}\right) \, \mathrm{d}\lambda(x_{r}) \\ & = c\sigma_{1}^{2}\sigma_{2}^{2} \cdot \frac{\sqrt{\pi}\ell_{1}\ell_{2} \cdot \exp\left(-\frac{(x_{1}-x_{2})^{2}}{2(\ell_{1}^{2}+\ell_{2}^{2})}\right) \cdot \left(\operatorname{erf}\left(\frac{\ell_{1}^{2}(b-x_{1})+\ell_{2}^{2}(b-x_{2})}{\ell_{1}\ell_{2}\sqrt{2\ell_{1}^{2}+2\ell_{2}^{2}}}\right) - \operatorname{erf}\left(\frac{\ell_{1}^{2}(a-x_{1})+\ell_{2}^{2}(a-x_{2})}{\ell_{1}\ell_{2}\sqrt{2\ell_{1}^{2}+2\ell_{2}^{2}}}\right)\right)}{\sqrt{2\ell_{1}^{2}+2\ell_{2}^{2}}} \end{split}$$

The same computation for a Gaussian measure μ follows from an additional completion to the square and the multidimensional case follows from the one-dimensional case and Fubini's theorem on the order of integration. We refer to Appendix C for more details on this covariance function for T-IMSPE and IMSPE.

Example A.5. Using the Risch-Algorithm as implemented in Maple, polynomial covariance functions, half-integer Matérn covariance functions, and Wiener process covariance are PyTorch-elementary covariance marginalizable w.r.t. both continuous uniform distribution on an interval or any Gaussian distribution. Additionally, these three covariance functions, together with constant and squared exponential covariance functions, are all pairwise PyTorch-elementary cross-covariance marginalizable.

The proof of this is easy to understand on a high level, although a detailed technical proof ends in a gory fight against indices, case distinctions, and factors³. First, using Fubini's theorem, everything reduces to the one-dimensional case. Second, case distinction in the minimum-function in the Wiener process covariance function is easily dealt with by splitting the one-dimensional integrals at its positions of non-differentiability; this results in integrals where only one case appears. Afterwards, the Wiener process is just a polynomial covariance. Now, the integrands are just products of polynomials and exponential functions with at most quadratic exponents. These integrals can be solved by—potentially ugly—combinations of partial integration, completion to squares in exponents, and usage of the Gaussian error function, similar to Example A.4.

Example A.6. Neither the rational quadratic (RQ) nor the periodic covariance function seem to be⁴ PyTorch-elementary covariance marginalizable w.r.t. non-degenerate continuous uniform distributions on a multidimensional interval or non-degenerate Gaussian distributions, let alone PyTorch-elementary cross-covariance marginalizable w.r.t. any of the standard covariance functions.

Example A.7. Consider the PyTorch-elementary (cross-)covariance marginalizability of the cosine covariance function w.r.t. a uniform distribution on an intervall. It is easily recognized as PyTorch-elementary covariance marginalizable, as the integral basically reduces to a square of cosines. Similarly, Riesch's algorithm in Maple is able to verify that the cosine covariance function is PyTorch-elementary cross-covariance marginalizable together with constant, linear, polynomial, and Wiener process covariance functions. More interestingly, it seems that the pair of squared exponential and cosine covariance function is not PyTorch-elementary cross-covariance marginalizable w.r.t. both continuous uniform distribution on an interval or any Gaussian distribution. While Maple can find an antiderivative for the defining integral in closed form, this antiderivative involves complex error

³We recommend implementations of the Risch-Algorithm as implemented in Maple, Maxima, or Mathematica to solve these integrals.

⁴At least neither the authors nor—and much more important—the implementation of the Riesch algorithm in Maple were able to compute these integrals in closed form.

Table 1: These tables shows pairs of standard covariance functions and whether they are PyTorchelementary cross-covariance marginalizable w.r.t. any continuous uniform distribution on a multidimensional interval (left table) or any Gaussian distribution (right table). The reasons for this summary are given in the examples A.4, A.5, A.6, and A.7. The negative results stemm from the fact, that Riesch's algorithm in Maple failed to compute the necessary integrals in Maple in closed form. A checkmark on the diagonal means that a covariance function is PyTorch-elementary covariance marginalizable. For the negative results in brackets for the cosine covariance function, see the comment in Example A.7. For the extension from cosine covariance functions to random Fourier features (RFF) see Example A.11.

uniform distribution	polynomial	SE	Wiener	cosine	RFF	Matérn	RQ	periodic	Gaussian distribution	polynomial	SE	Wiener	cosine	RFF	Matérn	RQ	periodic
polynomial	\checkmark	\checkmark	\checkmark	\checkmark	\checkmark	\checkmark	-	-	polynomial	\checkmark	\checkmark	\checkmark	\checkmark	\checkmark	\checkmark	-	-
SE	\checkmark	\checkmark	\checkmark	(-)	(-)	\checkmark	-	-	SE	\checkmark	\checkmark	\checkmark	\checkmark	\checkmark	\checkmark	-	-
Wiener process	\checkmark	\checkmark	\checkmark	\checkmark	\checkmark	\checkmark	-	-	Wiener process	\checkmark	\checkmark	\checkmark	(-)	(-)	\checkmark	-	-
cosine	\checkmark	(-)	\checkmark	\checkmark	\checkmark	\checkmark	-	-	cosine	\checkmark	\checkmark	(-)	\checkmark	\checkmark	(-)	-	-
RFF	\checkmark	(-)	\checkmark	\checkmark	\checkmark	\checkmark	-	-	RFF	\checkmark	\checkmark	(-)	\checkmark	\checkmark	(-)	-	-
Matérn	\checkmark	\checkmark	\checkmark	\checkmark	\checkmark	\checkmark	-	-	Matérn	\checkmark	\checkmark	\checkmark	(-)	(-)	\checkmark	-	-
RQ	-	-	-	-	-	-	-	-	RQ	-	-	-	-	-	-	-	-
Periodic	-	-	-	-	-	-	-	-	Periodic	-	-	-	-	-	-	-	-

functions⁵, which are not implemented in current versions of PyTorch. Perhaps, this pair will be PyTorch-elementary cross-covariance marginalizable in a future version of PyTorch.

Now consider the cosine covariance function and its PyTorch-elementary (cross-)covariance marginalizable w.r.t. a Gaussian distribution. Even showing that it is PyTorch-elementary covariance marginalizable needs some manual intervention to simplify the results of Riesch's algorithm in Maple⁶. As the squared exponential covariance function is a Gaussian, this trick works to show that the pair of cosine covarince function and squared exponential covariance function are PyTorch-elementary cross-covariance marginalizable. The pair of cosine covariance and polynomial covariance is easily seen as PyTorch-elementary cross-covariance marginalizable using repeated partial integration. Similar to above, we get complex error functions when trying to compute the integrals for the Pytorch-elementary cross-covariance marginalizability of the cosine covariance when paired with either half-integer Matérn covariance or Wieder process covariance, rendering these two pairs not Pytorch-elementary cross-covariance marginalizability in current version of PyTorch.

We summarize the results of the previous examples A.4, A.5, A.6, and A.7 in Table 1. We do not recommend to reproduce most of these integrals without the help of a computer algebra system.

File "<stdin>", line 1, in <module>
RuntimeError: "erf_vml_cpu" not implemented for 'ComplexFloat'

⁵The following Python code shows, that the error function in PyTorch does not support complex arguments in a recent version.

>> torch.__version__

^{&#}x27;2.0.1'

>> torch.erf(torch.tensor(complex(1,1)))

Traceback (most recent call last):

⁶For simplicity we consider a special case where parameters are set to 1. The following Maple code computes of the relevant integral for the PyTorch-elementary covariance marginalizability of the cosine covariance function, subtracts the intended results, and shows that this difference is zero. A direct computation seems impossible. > simplify(

int(cos(x-xr)*cos(y-xr)*exp(-xr^2),xr=-infinity..infinity) -sqrt(Pi)/2*cos(x-y)-cos(x+y)*sqrt(Pi)/2*exp(-1));

A.3 A cookbook of constructing *P*-elementary covariance marginalizable covariance functions

Knowing the base covariance functions, which are *P*-elementary (cross-)covariance marginalizable, we now consider the standard constructions of composite covariance functions. We construct a cookbook that states which of these constructions results in *P*-elementary (cross-)covariance marginalizable covariance functions. As a first example, scaling covariance functions does not change their *P*-elementary cross-covariance marginalizability.

Proposition A.8 (Scaling covariance functions). If a pair (k_1, k_2) of two covariance functions is *P*-elementary cross-covariance marginalizable w.r.t. some measure μ then so is $(\sigma_1^2 k_1, \sigma_2^2 k_2)$ for any $\sigma_1, \sigma_2 > 0$.

Proof. The proof is obvious from the linearity of integrals.

Multiplying covariance functions on independent inputs keeps *P*-elementary cross-covariance marginalizability.

Proposition A.9 (Covariance functions with independent inputs). Consider a direct sum decomposition $\mathbb{R}^d \cong \mathbb{R}^{d_1} \oplus \mathbb{R}^{d_2}$ with μ_1 a finite measure on \mathbb{R}^{d_1} and μ_2 a finite measure on \mathbb{R}^{d_2} . Assume that a covariance function k factors over this decomposition, i.e. there are two covariance functions $k_i : \mathbb{R}^{d_i} \oplus \mathbb{R}^{d_i} \to \mathbb{R}$, i = 1, 2, with $k(x, x') = k_1(x_1, x'_1) \cdot k_2(x_2, x'_2)$ for $x = (x_1, x_2) \in \mathbb{R}^{d_1} \oplus \mathbb{R}^{d_2}$ and $x' = (x'_1, x'_2) \in \mathbb{R}^{d_1} \oplus \mathbb{R}^{d_2}$. If k_1 resp. k_2 are P-elementary cross-covariance marginalizable w.r.t. μ_1 resp. μ_2 , then so is k w.r.t. $\mu_1 \otimes \mu_2$.

Proof. This follows directly from Fubini's theorem on the order of integration.

One special case of this previous result is that the measure μ might be chosen as a product measure of a bounded uniform measure in some coordinate directions and a Gaussian measure in different coordinate directions.

The class of *P*-elementary covariance marginalizable covariance functions is not closed under addition, for example the sum of a cosine covariance function and various other covariance functions is not Pytorch-elementary covariance marginalizable w.r.t. uniform or Gaussian measures. However, the addition of pairs of *P*-elementary covariance marginalizable covariance functions sometimes results in *P*-elementary covariance marginalizable covariance functions.

Proposition A.10 (Sums of covariance functions). Assume that a pair (k_1, k_2) of two covariance functions is *P*-elementary cross-covariance marginalizable and both k_1 and k_2 are *P*-elementary covariance marginalizable w.r.t. some measure μ . Then, $k_1 + k_2$ is *P*-elementary covariance marginalizable.

Proof. Consider

$$\begin{aligned} \int (k_1(x_1, x_r) + k_2(x_1, x_r))(k_1(x_2, x_r) + k_2(x_2, x_r)) \, d\mu(x_r) \\ &= \int k_1(x_1, x_r)k_1(x_2, x_r) + k_1(x_1, x_r)k_2(x_2, x_r) \\ &+ k_2(x_1, x_r)k_1(x_2, x_r) + k_2(x_1, x_r)k_2(x_2, x_r) \, d\mu(x_r) \\ &= \int k_1(x_1, x_r)k_1(x_2, x_r) \, d\mu(x_r) + \int k_1(x_1, x_r)k_2(x_2, x_r) \, d\mu(x_r) \\ &+ \int k_2(x_1, x_r)k_1(x_2, x_r) \, d\mu(x_r) + \int k_2(x_1, x_r)k_2(x_2, x_r) \, d\mu(x_r) \end{aligned}$$

All four integrals exist as P-elementary functions by assumption. Since the class of P-elementary functions is closed under addition, the proposition holds.

Example A.11. By this proposition, all said for the cosine covariance function in Example A.7 also holds for covariance functions from random Fourier features [37], as these are just specific linear combinations of cosine covariance functions.

As a direct corollary, if three or more covariance functions are all P-elementary covariance marginalizable and pairwise P-elementary cross-covariance marginalizable w.r.t. some finite measure μ , then so is their sum. Looking at Table 1 we hence see that e.g. the sum of a polynomial covariance function, a Wiener process, and a squared exponential covariance function is P-elementary covariance marginalizable.

Adding measures keeps P-elementary cross-covariance marginalizability.

Proposition A.12 (Linear combinations of measures). If a pair (k_1, k_2) of two covariance functions is *P*-elementary cross-covariance marginalizable w.r.t. both the measures μ_1 and μ_2 , then so is (k_1, k_2) w.r.t. $a_1\mu_1 + a_2\mu_2$ for $a_1, a_2 \in \mathbb{R}$.

Proof. The proof is obvious from the linearity of integrals.

This fact allows to use IMSPE and T-IMSPE in domains that are no hyperrectangles, as long as the domain can be reasonably approximated by hyperrectangles. We can even subtract measures this way, e.g. to cut out parts of an area. One could even use negative measures as obtained from this proposition to avoid getting information in certain areas.

B Proofs of closed form computability of IMSPE and T-IMSPE

We provide our proof of Theorem 4.4 about the computability of IMSPE and T-IMSPE for *P*-elementary covariance marginalizable covariance functions and its corollaries. We do not claim novelty to the idea of this proof, since similar proofs exist for the special case of polynomial covariance functions since [69]. The discussion of additional special cases are spread over the subsequent literature, see Subsection 3.1, e.g. Lemma 3.1 in [10]. In comparison to previous proofs, we provide a longer and more explicit proof.

Proof of Theorem 4.4. Consider the 1×1 -matrix $k(x_r|x_*, x)$ in the integral

$$\int k(x_r|x_*,x)\,\mathrm{d}\mu(x_r).$$

from the definition of IMSPE. We can make the integrand more explicit as

$$\begin{aligned} k(x_r|x,x_*) &= k(x_r,x_r) - k(x_r,(x,x_*))k((x,x_*),(x,x_*))^{-1}k((x,x_*),x_r) \\ &= k(x_r,x_r) - \begin{bmatrix} k(x_r,x) & k(x_r,x_*) \end{bmatrix} \begin{bmatrix} k(x,x) & k(x,x_*) \\ k(x_*,x) & k(x_*,x_*) \end{bmatrix}^{-1} \begin{bmatrix} k(x,x_r) \\ k(x_*,x_r) \end{bmatrix} \end{aligned}$$

The Schur complement

$$S_* = k(x_*, x_*) - k(x_*, x)k(x, x)^{-1}k(x, x_*),$$

the scalar $\sigma_*^2 = k(x_*, x_*)$, and the vector

$$L := k(x_*, x)k(x, x)^{-1} = (k(x, x)^{-1}k(x, x_*))^T.$$

allows to describe the above matrix inverse in closed form.

$$\begin{bmatrix} k(x,x) & k(x,x_*) \\ k(x_*,x) & k(x_*,x_*) \end{bmatrix}^{-1}$$

$$= \begin{bmatrix} k(x,x)^{-1} + k(x,x)^{-1}k(x,x_*)S_*^{-1}k(x_*,x)k(x,x)^{-1} & -k(x,x)^{-1}k(x,x_*)S_*^{-1} \\ -S_*^{-1}k(x_*,x)k(x,x)^{-1} & S_*^{-1} \end{bmatrix}$$

$$= \begin{bmatrix} k(x,x)^{-1} + S_*^{-1}L^TL & -S_*^{-1}L \\ -S_*^{-1}L & S_*^{-1} \end{bmatrix}$$

$$= S_*^{-1} \begin{bmatrix} S_*k(x,x)^{-1} + L^TL & -L^T \\ -L & 1 \end{bmatrix}$$

Having a closed form of the inverse, we can write

. .

$$\begin{split} k(x_{r}|x,x_{*}) \\ &= k(x_{r},x_{r}) - [k(x_{r},x) \quad k(x_{r},x_{*})] \begin{bmatrix} k(x,x) & k(x,x_{*}) \\ k(x_{*},x) & k(x_{*},x_{*}) \end{bmatrix}^{-1} \begin{bmatrix} k(x,x_{r}) \\ k(x_{*},x_{r}) \end{bmatrix} \\ &= k(x_{r},x_{r}) - [k(x_{r},x) \quad k(x_{r},x_{*})] S_{*}^{-1} \begin{bmatrix} S_{*}k(x,x)^{-1} + L^{T}L & -L^{T} \\ -L & 1 \end{bmatrix} \begin{bmatrix} k(x,x_{r}) \\ k(x_{*},x_{r}) \end{bmatrix} \\ &= \sigma_{*}^{2} - S_{*}^{-1} [k(x_{r},x) \quad k(x_{r},x_{*})] \begin{bmatrix} S_{*}k(x,x)^{-1} + L^{T}L & -L^{T} \\ -L & 1 \end{bmatrix} \begin{bmatrix} k(x,x_{r}) \\ k(x_{*},x_{r}) \end{bmatrix} \\ &= \sigma_{*}^{2} - S_{*}^{-1} [k(x_{r},x) \quad k(x_{r},x_{*})] \begin{bmatrix} S_{*}k(x,x)^{-1} + L^{T}L & -L^{T} \\ -L & 1 \end{bmatrix} \begin{bmatrix} k(x,x_{r}) \\ k(x_{*},x_{r}) \end{bmatrix} \\ &= \sigma_{*}^{2} - S_{*}^{-1} [k(x_{r},x) \quad k(x_{r},x_{*})] \begin{bmatrix} S_{*}k(x,x)^{-1}k(x,x_{r}) + L^{T}Lk(x,x_{r}) \\ -Lk(x,x_{r})k(x_{*},x_{r}) \end{bmatrix} \\ &= \sigma_{*}^{2} - S_{*}^{-1} (S_{*}k(x_{r},x)k(x,x)^{-1}k(x,x_{r}) + k(x_{r},x)L^{T}Lk(x,x_{r}) \\ &- k(x_{r},x)L^{T}k(x_{*},x_{r}) - k(x_{r},x_{*})Lk(x,x_{r}) + k(x_{r},x_{*})k(x_{*},x_{r})) \\ &= \sigma_{*}^{2} - S_{*}^{-1} (S_{*}k(x_{r},x)k(x,x)^{-1}k(x,x_{r}) \\ &+ k(x_{r},x)k(x,x)^{-1}k(x,x_{*})k(x_{*},x)k(x,x)^{-1}k(x,x_{r}) \\ &- k(x_{r},x)k(x,x)^{-1}k(x,x_{*})k(x_{*},x_{r}) \\ &- k(x_{r},x)k(x,x)^{-1}k(x,x_{*})k(x_{*},x_{r}) + k(x_{r},x_{*})k(x_{*},x_{r})) \end{split}$$

Writing $k(x, x) = C^T C$ as Cholesky decomposition, $C_v^T := k(x_r, x)/C^T$, $C_v := C \setminus k(x, x_r)$, $C_*^T := k(x_*, x)/C^T$, $C_* := C \setminus k(x, x_*)$, and the correlation $c = k(x_r, x_*) = k(x_*, x_r)$ this simplies to

$$\begin{aligned} k(x_r|x,x_*) &= \sigma_*^2 - S_*^{-1} \left(S_* k(x_r,x) / C^T C \setminus k(x,x_r) + k(x_r,x) / C^T C \setminus k(x,x_*) k(x_*,x) / C^T C \setminus k(x,x_r) \right. \\ &- k(x_r,x) / C^T C \setminus k(x,x_*) k(x_*,x_r) - k(x_r,x_*) k(x_*,x) / C^T C \setminus k(x,x_r) \\ &+ k(x_r,x_*) k(x_*,x_r) \right) \\ &= \sigma_*^2 - S_*^{-1} \left(S_* C_v^T C_v + C_v^T C_* C_*^T C_v - c C_v^T C_* - c C_*^T C_v + c^2 \right) \\ &= \sigma_*^2 - C_v^T C_v - S_*^{-1} C_v^T C_* C_*^T C_v + S_*^{-1} c C_v^T C_* + S_*^{-1} c C_*^T C_v - S_*^{-1} c^2 \end{aligned}$$

Now

$$\int k(x_r|x_*, x) d\mu(x_r)$$
(I)
= $\underbrace{\int \sigma_*^2 d\mu(x_r)}_{(I.1)} - \underbrace{\int C_v^T C_v d\mu(x_r)}_{(I.2)} - \underbrace{\int S_*^{-1} C_v^T C_* C_*^T C_v d\mu(x_r)}_{(I.3)}$
+ $\underbrace{\int S_*^{-1} c C_v^T C_* d\mu(x_r)}_{(I.4)} + \underbrace{\int S_*^{-1} c C_*^T C_v d\mu(x_r)}_{(I.5)} - \underbrace{\int S_*^{-1} c^2 d\mu(x_r)}_{(I.6)}$

Here, c^2 and S_*^{-1} are scalars, C_v is a vector of linear combinations of $k(x_r, x)$, C_* is a vector of linear combinations of $k(x_*, x)$. This means that all entries are either constant or a constant times a product of $k(x_r, z_1) \cdot k(x_r, z_2)$. All linear combinations and all constants can be computed via numerical linear algebra, mostly using the Cholesky decomposition. In particular, these integrals, considered as functions in x_* , are *P*-elementary, since *k* is *P*-elementary covariance marginalizable.

T-IMSPE is a way of applying IMSPE to specific GPs. Hence, the claim for T-IMSPE follows from that of IMSPE. $\hfill \Box$

Proof of Corollary 4.5. Initially, we compute a $O(n^3)$ Cholesky decomposition of the data covariance matrix k(x, x). For each x_* , We make $O(n^2)$ evaluations of closed form functions and a small finite number of forward and backward substitutions of Cholesky factors, each computable in $O(n^2)$. \Box

The statistics literature, see e.g. [33], is also concerned with avoiding the Cholesky decomposition in $O(n^3)$, which is possible by rank-one-update formulas of the covariance matrices. These computational improvements are only possible when hyperparameters are not retrained between iterations.

C Detailed explicit formulas of T-IMSPE and IMSPE for squared exponential covariance functions

We give very explicit formulas for T-IMSPE and IMPSE when using squared exponential covariance function. Therefore, consider the 6 integrals in (I) on page 22 independently. We assume a squared exponential covariance function

$$k: \mathbb{R}^d \times \mathbb{R}^d \to \mathbb{R}: (x_1, x_2) \mapsto \prod_{h=1}^d \sigma^2 \exp\left(-\frac{1}{2} \frac{((x_1)_h - (x_2)_h)^2}{\ell_h^2}\right)$$
$$= \sigma^2 \exp\left(-\frac{1}{2} \sum_{h=1}^d \frac{((x_1)_h - (x_2)_h)^2}{\ell_h^2}\right)$$

with automatic relevance determination. For simplicity, we assume μ to be a probability distribution, i.e. $\mu(\mathbb{R}^d) = 1$, and later we will also specifically concentrate on Gaussian measures and uniform measures.

C.1 Integral (I.1)

 $\int \sigma_*^2 d\mu(x_r) = \sigma_*^2 = k(x_*, x_*)$. This term is independent of x_* , as k is stationary.

C.2 Integral (I.2)

$$\begin{split} &\int -C_v^T C_v \, \mathrm{d}\mu(x_r) \\ &= -\int k(x_r, x)/C^T C \backslash k(x, x_r) \, \mathrm{d}\mu(x_r) \\ &= -\int k(x_r, x)k(x, x)^{-1}k(x, x_r) \, \mathrm{d}\mu(x_r) \\ &= -\sum_{i,j=1}^n \int k(x_r, x_i) \left(k(x, x)^{-1}\right)_{i,j} k(x_j, x_r) \, \mathrm{d}\mu(x_r) \\ &= -\sum_{i,j=1}^n \left(k(x, x)^{-1}\right)_{i,j} \int k(x_r, x_i)k(x_j, x_r) \, \mathrm{d}\mu(x_r) \\ &= -\sum_{i,j=1}^n \left(k(x, x)^{-1}\right)_{i,j} \cdot \sigma^4 \cdot \int \prod_{h=1}^d \exp\left(-\frac{1}{2} \frac{\left((x_r)_h - (x_i)_h\right)^2 + \left((x_j)_h - (x_r)_h\right)^2}{\ell_h^2}\right) \mathrm{d}\mu(x_r) \\ &= -\sum_{i,j=1}^n \left(k(x, x)^{-1}\right)_{i,j} \cdot \sigma^4 \cdot \prod_{h=1}^d \exp\left(-\frac{1}{2} \frac{\left((x_r)_h - (x_i)_h\right)^2 + \left((x_j)_h - (x_r)_h\right)^2}{\ell_h^2}\right) \mathrm{d}\mu(x_r) \end{split}$$

This should be integrable easily, e.g. for μ the continuous uniform distribution on $[a_1, b_1] \times \ldots \times [a_d, b_d]$ this integral evaluates to

$$-\sum_{i,j=1}^{n} \left(k(x,x)^{-1}\right)_{i,j} \cdot \sigma^{4} \cdot \sqrt{\pi}^{d} \\ \cdot \prod_{h=1}^{d} \ell_{h} \cdot \exp\left(-\frac{((x_{j})_{h} - (x_{i})_{h})^{2}}{4\ell_{h}^{2}}\right) \cdot \frac{\operatorname{erf}\left(\frac{2a_{h} - (x_{j})_{h} - (x_{i})_{h}}{2\ell_{h}}\right) - \operatorname{erf}\left(\frac{2b_{h} - (x_{j})_{h} - (x_{i})_{h}}{2\ell_{h}}\right)}{2a_{h} - 2b_{h}}$$

or for $\mu = \mathcal{N}(m, \mathrm{diag}(s))$ this integral evaluates to

$$-\sum_{i,j=1}^{n} \left(k(x,x)^{-1}\right)_{i,j} \cdot \sigma^{4} \cdot \prod_{h=1}^{d} \ell_{h} \cdot \frac{\exp\left(\frac{-\ell_{h}^{2}((x_{j})_{h}-m_{h})^{2} - \ell_{h}^{2}((x_{i})_{h}-m_{h})^{2} - s_{h}^{2}((x_{j})_{h}-(x_{i})_{h})^{2}}{2\ell_{h}^{2}(\ell_{h}^{2}+2s_{h}^{2})}\right)}{\sqrt{\ell_{h}^{2}+2s_{h}^{2}}}.$$

This term is independent of x_* .

C.3 Integral (I.3)

$$\begin{split} &\int -S_*^{-1} C_v^T C_* C_*^T C_v \, \mathrm{d}\mu(x_r) \\ &= -S_*^{-1} \int C_v^T C_* C_*^T C_v \, \mathrm{d}\mu(x_r) \\ &= -S_*^{-1} \int k(x_r, x) / C^T C \setminus k(x, x_*) k(x_*, x) / C^T C \setminus k(x, x_r) \mu(x_r) \\ &= -S_*^{-1} \int k(x_r, x) \cdot (C^T \setminus C \setminus k(x, x_*)) (k(x_*, x) / C^T / C) \cdot k(x, x_r) \mu(x_r) \\ &= -S_*^{-1} \int k(x_r, x) \cdot (\kappa \kappa^T) \cdot k(x, x_r) \mu(x_r) \\ &= -S_*^{-1} \sum_{i,j=1}^n \int k(x_r, x_i) \cdot \kappa_i \kappa_j \cdot k(x_j, x_r) \mu(x_r) \\ &= -S_*^{-1} \sigma^4 \sum_{i,j=1}^n \kappa_i \kappa_j \int \prod_{h=1}^d \exp\left(-\frac{1}{2} \frac{(x_r - x_i)^2 + (x_j - x_r)^2}{\ell^2}\right) \mu(x_r) \\ &= -S_*^{-1} \sigma^4 \sum_{i,j=1}^n \kappa_i \kappa_j \prod_{h=1}^d \int \exp\left(-\frac{1}{2} \frac{(x_r - x_i)^2 + (x_j - x_r)^2}{\ell^2}\right) \mu(x_r) \end{split}$$

for $\kappa = (C^T \setminus C \setminus k(x, x_*)) = k(x, x)^{-1} k(x, x_*)$. This should be integrable easily, e.g. for μ the continuous uniform distribution on $[a_1, b_1] \times \ldots \times [a_d, b_d]$ this integral evaluates to

$$-\sum_{i,j=1}^{n} S_{*}^{-1} \sigma^{4} \kappa_{i} \kappa_{j} \sqrt{\pi}^{d} \cdot \prod_{h=1}^{d} \ell_{h}$$
$$\cdot \prod_{h=1}^{d} \exp\left(-\frac{((x_{j})_{h} - (x_{i})_{h})^{2}}{4\ell_{h}^{2}}\right) \cdot \frac{\operatorname{erf}\left(\frac{2a_{h} - (x_{j})_{h} - (x_{i})_{h}}{2\ell_{h}}\right) - \operatorname{erf}\left(\frac{2b_{h} - (x_{j})_{h} - (x_{i})_{h}}{2\ell_{h}}\right)}{2a_{h} - 2b_{h}}$$

or for $\mu = \mathcal{N}(m, \mathrm{diag}(s))$ this integral evaluates to

$$-\sum_{i,j=1}^{n} S_{*}^{-1} \sigma^{4} \kappa_{i} \kappa_{j} \cdot \prod_{h=1}^{d} \ell_{h} \cdot \frac{\exp\left(\frac{-\ell_{h}^{2}((x_{j})_{h}-m_{h})^{2}-\ell_{h}^{2}((x_{i})_{h}-m_{h})^{2}-s_{h}^{2}((x_{j})_{h}-(x_{i})_{h})^{2}}{2\ell_{h}^{2}(\ell_{h}^{2}+2s_{h}^{2})}\right)}{\sqrt{\ell_{h}^{2}+2s_{h}^{2}}}.$$

This term depends on x_* (via κ).

C.4 Integral (I.4)

$$\begin{split} &\int S_*^{-1} c C_v^T C_* \mu(x_r) \\ &= \int S_*^{-1} k(x_*, x_r) k(x_r, x) / C^T C \setminus k(x, x_*) \mu(x_r) \\ &= S_*^{-1} \sigma^2 \int \prod_{h=1}^d \exp\left(-\frac{1}{2} \frac{((x_*)_h - (x_r)_h)^2}{\ell_h^2}\right) k(x_r, x) / C^T C \setminus k(x, x_*) \mu(x_r) \\ &= S_*^{-1} \sigma^2 \int \prod_{h=1}^d \exp\left(-\frac{1}{2} \frac{((x_*)_h - (x_r)_h)^2}{\ell_h^2}\right) k(x_r, x) \cdot C^T \setminus C \setminus k(x, x_*) \mu(x_r) \\ &= S_*^{-1} \sigma^2 \sum_{i=1}^n \kappa_i \cdot \int \prod_{h=1}^d \exp\left(-\frac{1}{2} \frac{((x_*)_h - (x_r)_h)^2}{\ell_h^2}\right) k(x_r, x_i) \mu(x_r) \\ &= \sum_{i=1}^n \kappa_i \cdot S_*^{-1} \sigma^4 \cdot \int \prod_{h=1}^d \exp\left(-\frac{1}{2} \frac{((x_*)_h - (x_r)_h)^2 + ((x_r)_h - (x_i)_h)^2}{\ell_h^2}\right) \mu(x_r) \\ &= \sum_{i=1}^n \kappa_i \cdot S_*^{-1} \sigma^4 \cdot \prod_{h=1}^d \int \exp\left(-\frac{1}{2} \frac{((x_*)_h - (x_r)_h)^2 + ((x_r)_h - (x_i)_h)^2}{\ell_h^2}\right) \mu(x_r) \end{split}$$

for $\kappa = (C^T \setminus C \setminus k(x, x_*)) = k(x, x)^{-1} k(x, x_*)$. This should be integrable easily, e.g. for μ the continuous uniform distribution on $[a_1, b_1] \times \ldots \times [a_d, b_d]$ this integral evaluates to

$$\sum_{i=1}^{n} \kappa_i \cdot S_*^{-1} \sigma^4 \cdot \sqrt{\pi}^d \cdot \prod_{h=1}^{d} \ell_h$$
$$\cdot \prod_{h=1}^{d} \exp\left(-\frac{((x_*)_h - (x_i)_h)^2}{4\ell_h^2}\right) \cdot \frac{\operatorname{erf}\left(\frac{2a_h - (x_*)_h - (x_i)_h}{2\ell_h}\right) - \operatorname{erf}\left(\frac{2b_h - (x_*)_h - (x_i)_h}{2\ell_h}\right)}{2a_h - 2b_h}$$

or for $\mu = \mathcal{N}(m, \mathrm{diag}(s))$ this integral evaluates to

$$\sum_{i=1}^{n} \kappa_i \cdot S_*^{-1} \sigma^4 \cdot \prod_{h=1}^{d} \ell_h \cdot \frac{\exp\left(\frac{-\ell_h^2((x_*)_h - m_h)^2 - \ell_h^2((x_i)_h - m_h)^2 - s_h^2((x_*)_h - (x_i)_h)^2}{2\ell_h^2(\ell_h^2 + 2s_h^2)}\right)}{\sqrt{\ell_h^2 + 2s_h^2}}$$

This term depends on x_* .

C.5 Integral (I.5)

 $\int S_*^{-1} c C_*^T C_v \mu(x_r)$. This is the same integral as the last one.

C.6 Integral (I.6)

$$\begin{aligned} \int -S_*^{-1} c^2 \, \mathrm{d}\mu(x_r) &= \int -S_*^{-1} k(x_r, x_*)^2 \, \mathrm{d}\mu(x_r) \\ &= \int -S_*^{-1} \sigma^4 \prod_{h=1}^d \exp\left(-\frac{1}{2} \frac{((x_r)_h - (x_*)_h)^2}{\ell_h^2}\right)^2 \mathrm{d}\mu(x_r) \\ &= -S_*^{-1} \sigma^4 \prod_{h=1}^d \int \exp\left(-\frac{((x_r)_h - (x_*)_h)^2}{\ell_h^2}\right)^2 \mathrm{d}\mu(x_r) \end{aligned}$$

This is easily integrable, e.g. for μ the continuous uniform distribution on $[a_1, b_1] \times \ldots \times [a_d, b_d]$ this integral evaluates to

$$-S_*^{-1}\sigma^4 \cdot \sqrt{\pi}^d \cdot \prod_{h=1}^d \ell_h \cdot \frac{\operatorname{erf}(\frac{a_h - (x_*)_h}{\ell_h}) - \operatorname{erf}(\frac{b_h - (x_*)_h}{\ell_h})}{2a_h - 2b_h}$$

or for $\mu = \mathcal{N}(m, \operatorname{diag}(s))$ this integral evaluates to

$$-S_*^{-1}\sigma^4 \cdot \prod_{h=1}^d \frac{\ell_h \cdot \exp(-\frac{(m_h - (x_*)_h)^2}{\ell_h^2 + 2s_h^2})}{\sqrt{\ell_h^2 + 2s_h^2}}.$$

This term depends on x_* .

C.7 All terms in (I) together

For μ the continuous uniform distribution on [a, b] we have:

$$\begin{split} &\int k(x_{r}|x_{*},x) \,\mathrm{d}\mu(x_{r}) \\ &= \sigma_{*}^{2} \\ &- \sum_{i,j=1}^{n} \left(k(x,x)^{-1}\right)_{i,j} \cdot \sigma^{4} \cdot \sqrt{\pi}^{d} \cdot \prod_{h=1}^{d} \ell_{h} \\ &\cdot \prod_{h=1}^{d} \exp\left(-\frac{\left((x_{j})_{h} - (x_{i})_{h}\right)^{2}}{4\ell_{h}^{2}}\right) \cdot \frac{\operatorname{erf}\left(\frac{2a_{h} - (x_{j})_{h} - (x_{i})_{h}}{2\ell_{h}}\right) - \operatorname{erf}\left(\frac{2b_{h} - (x_{j})_{h} - (x_{i})_{h}}{2\ell_{h}}\right)}{2a_{h} - 2b_{h}} \\ &- \sum_{i,j=1}^{n} S_{*}^{-1} \sigma^{4} \kappa_{i} \kappa_{j} \sqrt{\pi}^{d} \cdot \prod_{h=1}^{d} \ell_{h} \\ &\cdot \prod_{h=1}^{d} \exp\left(-\frac{\left((x_{j})_{h} - (x_{i})_{h}\right)^{2}}{4\ell_{h}^{2}}\right) \cdot \frac{\operatorname{erf}\left(\frac{2a_{h} - (x_{j})_{h} - (x_{i})_{h}}{2\ell_{h}}\right) - \operatorname{erf}\left(\frac{2b_{h} - (x_{j})_{h} - (x_{i})_{h}}{2\ell_{h}}\right)}{2a_{h} - 2b_{h}} \\ &+ 2\sum_{i=1}^{n} \kappa_{i} \cdot S_{*}^{-1} \sigma^{4} \cdot \sqrt{\pi}^{d} \cdot \prod_{h=1}^{d} \ell_{h} \\ &\cdot \prod_{h=1}^{d} \exp\left(-\frac{\left((x_{*})_{h} - (x_{i})_{h}\right)^{2}}{4\ell_{h}^{2}}\right) \cdot \frac{\operatorname{erf}\left(\frac{2a_{h} - (x_{*})_{h} - (x_{i})_{h}}{2\ell_{h}}\right)}{2a_{h} - 2b_{h}} \\ &- S_{*}^{-1} \sigma^{4} \cdot \sqrt{\pi}^{d} \cdot \prod_{h=1}^{d} \ell_{h} \cdot \frac{\operatorname{erf}\left(\frac{a_{h} - (x_{*})_{h}}{2\ell_{h}}\right) - \operatorname{erf}\left(\frac{b_{h} - (x_{*})_{h}}{2\ell_{h}}\right)}{2a_{h} - 2b_{h}} \\ &= \sigma_{*}^{2} \\ &- \sum_{i,j=1}^{n} \left(\left(k(x, x)^{-1}\right)_{i,j} + S_{*}^{-1} \kappa_{i} \kappa_{j}\right) \cdot \frac{\operatorname{erf}\left(\frac{2a_{h} - (x_{i})_{h} - (x_{i})_{h}}{2\ell_{h}}\right) - \operatorname{erf}\left(\frac{2b_{h} - (x_{j})_{h} - (x_{i})_{h}}{2a_{h} - 2b_{h}}\right)}{2a_{h} - 2b_{h}} \\ &+ 2\sum_{i=1}^{n} \kappa_{i} \cdot S_{*}^{-1} \sigma^{4} \cdot \sqrt{\pi}^{d} \cdot \prod_{h=1}^{d} \ell_{h} \\ &\cdot \prod_{h=1}^{d} \exp\left(-\frac{\left((x_{*})_{h} - (x_{i})_{h}\right)^{2}}{4\ell_{h}^{2}}\right) \cdot \frac{\operatorname{erf}\left(\frac{2a_{h} - (x_{*})_{h} - (x_{i})_{h}}{2\ell_{h}}\right) - \operatorname{erf}\left(\frac{2b_{h} - (x_{*})_{h} - (x_{i})_{h}}{2\ell_{h}}\right)}{2a_{h} - 2b_{h}} \\ \end{array}$$

$$-S_*^{-1}\sigma^4 \cdot \sqrt{\pi}^d \cdot \prod_{h=1}^d \ell_h \cdot \frac{\operatorname{erf}(\frac{a_h - (x_*)_h}{\ell_h}) - \operatorname{erf}(\frac{b_h - (x_*)_h}{\ell_h})}{2a_h - 2b_h}$$

For a multivariate normal $\mu = \mathcal{N}(m, s)$ where $s = \text{diag}(s_1, \dots, s_d) \in \mathbb{R}^{d \times d}$ we have:

$$\begin{split} &\int k(x_r|x_*,x) \,\mathrm{d}\mu(x_r) \\ &= \sigma_*^2 \\ &- \sum_{i,j=1}^n \left(k(x,x)^{-1} \right)_{i,j} \cdot \sigma^4 \cdot \prod_{h=1}^d \ell_h \cdot \frac{\exp\left(\frac{-\ell_h^2((x_j)_h - m_h)^2 - \ell_h^2((x_j)_h - m_h)^2 - s_h^2((x_j)_h - (x_i)_h)^2}{2\ell_h^2(\ell_h^2 + 2s_h^2)} \right)}{\sqrt{\ell_h^2 + 2s_h^2} \\ &- \sum_{i,j=1}^n S_*^{-1} \sigma^4 \kappa_i \kappa_j \cdot \prod_{h=1}^d \ell_h \cdot \frac{\exp\left(\frac{-\ell_h^2((x_j)_h - m_h)^2 - \ell_h^2((x_j)_h - m_h)^2 - s_h^2((x_j)_h - (x_i)_h)^2}{2\ell_h^2(\ell_h^2 + 2s_h^2)} \right)}{\sqrt{\ell_h^2 + 2s_h^2}} \\ &+ 2\sum_{i=1}^n \kappa_i \cdot S_*^{-1} \sigma^4 \cdot \prod_{h=1}^d \ell_h \cdot \frac{\exp\left(\frac{-\ell_h^2((x_*)_h - m_h)^2 - \ell_h^2((x_i)_h - m_h)^2 - s_h^2((x_*)_h - (x_i)_h)^2}{2\ell_h^2(\ell_h^2 + 2s_h^2)} \right)}{\sqrt{\ell_h^2 + 2s_h^2}} \\ &- S_*^{-1} \sigma^4 \cdot \prod_{h=1}^d \frac{\ell_h \cdot \exp(-\frac{(m_h - (x_*)_h)^2}{\ell_h^2 + 2s_h^2})}{\sqrt{\ell_h^2 + 2s_h^2}} \\ &= \sigma_*^2 \\ &- \sum_{i,j=1}^n \left(\left(k(x,x)^{-1} \right)_{i,j} + S_*^{-1} \kappa_i \kappa_j \right) \cdot \sigma^4 \cdot \prod_{h=1}^d \ell_h \\ &\prod_{h=1}^d \frac{\exp\left(\frac{-\ell_h^2((x_j)_h - m_h)^2 - \ell_h^2((x_j)_h - (x_i)_h)^2}{2\ell_h^2(\ell_h^2 + 2s_h^2)}\right)}{\sqrt{\ell_h^2 + 2s_h^2}} \\ &+ 2\sum_{i=1}^n \kappa_i \cdot S_*^{-1} \sigma^4 \cdot \prod_{h=1}^d \ell_h \cdot \frac{\exp\left(\frac{-\ell_h^2((x_*)_h - m_h)^2 - s_h^2((x_j)_h - (x_i)_h)^2}{2\ell_h^2(\ell_h^2 + 2s_h^2)}\right)}{\sqrt{\ell_h^2 + 2s_h^2}} \\ &+ 2\sum_{i=1}^n \kappa_i \cdot S_*^{-1} \sigma^4 \cdot \prod_{h=1}^d \ell_h \cdot \frac{\exp\left(\frac{-\ell_h^2((x_*)_h - m_h)^2 - \ell_h^2((x_i)_h - m_h)^2 - s_h^2((x_*)_h - (x_i)_h)^2}{2\ell_h^2(\ell_h^2 + 2s_h^2)}\right)}{\sqrt{\ell_h^2 + 2s_h^2}} \\ &- S_*^{-1} \sigma^4 \cdot \prod_{h=1}^d \ell_h \cdot \frac{\exp\left(-\frac{-\ell_h^2((x_*)_h - m_h)^2 - \ell_h^2((x_i)_h - m_h)^2 - s_h^2((x_*)_h - (x_i)_h)^2}{2\ell_h^2(\ell_h^2 + 2s_h^2)}\right)} \\ &- S_*^{-1} \sigma^4 \cdot \prod_{h=1}^d \frac{\ell_h \cdot \exp\left(-\frac{(m_h - (x_*, h))^2}{\ell_h^2 + 2s_h^2}\right)}{\sqrt{\ell_h^2 + 2s_h^2}} \end{aligned}$$

D On Baselines

Here, we comment on our choice for entropy as the only baselines in the experimental Section 5. We chose entropy as (only) baseline acquisition function, since it is the state of the art for active learning and safe active learning in machine learning. This is different to Bayesian optimization, where multiple acquisition functions are commonly used. In Appendix D.1 we give reasons why several classical methods are no suitable baselines. Marginalized β -diversity and marginalized mutual information are acquisition functions we developed during the paper and do not appear in the literature. They have no closed form, and their numerical approximations are very sub-par in our preliminary ablation experiments in Appendix D.3. Furthermore, we comment the superiority of entropy over IMSPE for GPs with trainable hyperparameters as remarked in Subsection D.2, which excludes IMSPE as baseline.

D.1 Classical baselines

ALM is just another name for the entropy, as described in Section 2.2. D-optimal designs are a non-active version of entropy, as described in Section 3.1. IMSE, ALC, IV, and IVAR are just

other names of IMSPE, as commented in Section 3.1. A-optimal designs and V-optimal designs are non-active versions of IMSPE in different interpretations, and hence not suitable for a comparison.

D.2 Comment on the state of the art, IMSPE, and entropy

We give a short discussion on IMSPE and entropy as aquisition functions for safe active learning without time awareness. In the realm of statistics, IMSPE stands out as the state of the art, where the superior theoretical properties of IMSPE are highly regarded. In contrast, in the field of machine learning, entropy takes precedence as state of the art. Our preliminary experiments have indicated that both communities make valid choices, and the divergence in state-of-the-art criteria arises from varied applications of GPs. In statistical communities, there is a tendency to maintain fixed GP hyperparameters in active learning methods, while in machine learning, hyperparameters are regularly optimized. The ablation experiment in Appendix E.1 supports this claim. Without seasonal change (a = 0), entropy outperforms T-IMSPE, which is identical to IMSPE for such time-constant systems. Further observations suggest that when hyperparameters are fixed, IMSPE tends to outperform, whereas entropy exhibits superiority when hyperparameters are optimized. We note that these findings are based on initial experiments and lack scientific rigor.

D.3 Comparison of IMSPE to marginalizing β -diversity and marginalizing mutual information

Maximizing the mutual information $I(x_*; x_r | x)$ [43] between a new datapoint x_* w.r.t. some points of interest x_r conditioned on previously existing data x is a classic choice to place sensors or to conduct measurements in active learning settings. It is originally restricted to discrete sensor positions, where it leads to an NP hard decision problem. Despite this restriction, applicability of mutual information has increased as discussed in Subsection 3.1.

For active learning purposes we can replace the mutual information by the squared β -diversity⁷ $D_{\beta}^{2}(x_{*};x_{r} \mid x) := \exp(I(x_{*};x_{r}))$ [48, 87, 19], as is is just a composition with a monotonous and injective map. Instead of maximizing the (squared) β -diversity, we can also minimize the inverse squared⁸ β -diversity $D_{\beta}^{-2}(x_{*};x_{r}\mid x)$. Consider $x_{*}, x_{r} \in \mathbb{R}^{1 \times d}$ and $x \in \mathbb{R}^{n \times d}$.

$$\begin{split} D_{\beta}^{-2}(x_{*};x_{r} \mid x) &= \exp(\mathrm{I}(x_{*};x_{r} \mid x))^{-2} \\ &= \exp(\mathrm{H}(x_{r} \mid x) - \mathrm{H}(x_{r} \mid x_{*}, x))^{-2} \\ &= \frac{\exp\left(\frac{d}{2}(1 + \log(2\pi)) + \frac{1}{2}\log\left(\det\left(k(x_{r} \mid x_{*}, x)\right)\right)\right)^{2}}{\exp\left(\left(\frac{d}{2}(1 + \log(2\pi)) + \frac{1}{2}\log\left(\det\left(k(x_{r} \mid x)\right)\right)\right)\right)^{2}} \\ &= \frac{\exp\left(\log\left(\det\left(k(x_{r} \mid x_{*}, x)\right)\right))}{\exp\left(\log\left(\det\left(k(x_{r} \mid x_{*}, x)\right)\right)\right)} \\ &= \frac{\det\left(k(x_{r} \mid x_{*}, x)\right)}{\det\left(k(x_{r} \mid x)\right)} \\ &= \frac{k(x_{r} \mid x_{*}, x)}{k(x_{r} \mid x)} \end{split}$$
 determinant of 1x1-matrix

The denominator is a constant w.r.t. x_* and can be disregarded when minimizing $D_{\beta}^{-2}(x_*;x_r|x)$ w.r.t. x_* . We can write the numerator in terms of prior covariances:

$$k(x_r|x_*, x) = k(x_r, x_r) - k(x_r, (x_*, x))k((x_*, x), (x_*, x))^{-1}k((x_*, x), x_r)$$

Minimizing this acquisition function obviously leads to choosing $x_* \approx x_r$, which is obviously a usually bad choice, since any real form ob optimization is ignored in favor of just choosing the

⁷The interpretation of β -diversity is that of the diversity between two groups. In our case, this we aim to minimize the diversity between x_* and x_r , when conditioned on x.

⁸We were unable to find anything close to resembling a closed formula for any other power of the β -diversity.

reference point. Similar phenomena appear for multiple reference points x_r , where each reference point leads to a local minima in the loss landscape of $x_* \mapsto k(x_r | x_*, x)$. To prevent these attracting local minima in the loss landscape, one can minimize the above criteria when averaged over x_r :

$$\begin{split} \int D_{\beta}^{-2}(x_{*};x_{r} \mid x) \,\mathrm{d}\mu(x_{r}) &= \int \frac{k(x_{r} \mid x_{*}, x)}{k(x_{r} \mid x)} \,\mathrm{d}\mu(x_{r}) & \text{ average inverse squared } \beta \text{-diversity} \\ \int k(x_{r} \mid x_{*}, x) \,\mathrm{d}\mu(x_{r}) & \text{IMSPE} \\ \int -\mathrm{I}(x_{*};x_{r} \mid x) \,\mathrm{d}\mu(x_{r}) & \text{ average negative mutual information} \end{split}$$

Here, we assume some (finite or probability) measure μ .

The average negative mutual information and the IMSPE are connected via a Jensen gap.

$$\begin{split} &\int -\mathrm{I}(x_{*};x_{r} \mid x) \,\mathrm{d}\mu(x_{r}) \\ &= -\int \left(\frac{1}{2}\log\left(\det\left(k(x_{r}|x)\right)\right) - \frac{1}{2}\log\left(\det\left(k(x_{r}|x_{*},x)\right)\right)\right) \,\mathrm{d}\mu(x_{r}) \\ &= -\int \left(\frac{1}{2}\log\left(k(x_{r}|x)\right) - \frac{1}{2}\log\left(k(x_{r}|x_{*},x)\right)\right) \,\mathrm{d}\mu(x_{r}) \\ &= \frac{1}{2}\int \log\left(k(x_{r}|x_{*},x)\right) \,\mathrm{d}\mu(x_{r}) - \frac{1}{2}\int \log\left(k(x_{r}|x)\right) \,\mathrm{d}\mu(x_{r}) \\ &\stackrel{\mathrm{Jensen}}{\leq} \frac{1}{2}\log\left(\int k(x_{r}|x_{*},x) \,\mathrm{d}\mu(x_{r})\right) - \underbrace{\frac{1}{2}\int \log\left(k(x_{r}|x)\right) \,\mathrm{d}\mu(x_{r}) \\ &\stackrel{\mathrm{Jensen}}{\underset{\mathrm{constant in } x_{*}}{\underset{\mathrm{constant in }$$

Here, the latter line is just one half the log of the acquisition function IMSPE. Hence, the mutual information and IMSPE are closely connected. IMSPE has the advantage for continuous domains, as one can marginalize the reference points in closed form.

The comparison to the inverse squared β -divergence $D_{\beta}^{-2}(x_*; x_r \mid x)$ is more complicated. While $D_{\beta}^{-2}(x_*; x_r \mid x) = \frac{k(x_r \mid x_*, x)}{k(x_r \mid x)}$ and $k(x_r \mid x_*, x)$ are equal up to a factor that is constant in x_* . Sadly, this factor is not constant in x_r , over which we marginalize. Hence, $\int k(x_r \mid x_*, x) d\mu(x_r)$ and $\int D_{\beta}^{-2}(x_*; x_r \mid x) d\mu(x_r) = \int \frac{k(x_r \mid x_*, x)}{k(x_r \mid x)} d\mu(x_r)$ are differently weighed integrals. In the latter case, one weighs reference points x_r higher if $k(x_r \mid x) \approx 0$, i.e. reference points near the data points. We do not think that this is suitable in practice. In addition to no closed form integrals and very suboptimal initial experiments, we did not pursue the β -diversity any further.

We elaborate on a preliminary empirical comparison between the marginalizations suggested above, and not only between (T-)IMSPE and entropy. First, we were neither able to compute $\int -I(x_*; x_r \mid x) d\mu(x_r)$ nor $\int D_{\beta}^{-2}(x_*; x_r \mid x) d\mu(x_r)$ in closed form for any choice of covariance function we tried. Furthermore, numerical or MC approximations to these integrals suffer from a problem: the appearance of local optima at all points where the integral is numerically or stochastically evaluated. In preliminary experiments, this led to the same suboptimal behavior as for finitely many reference points x_r . More precisely, for the minimization of both $-I(x_*; x_r \mid x)$ and $D_{\beta}^{-2}(x_*; x_r \mid x)$, one chooses x_* is a local optimum close to one of the x_r . In fact, any data point in x will repel x_* and any point in x_r will attract x_* . This leads to many local optima, that are not optimal for active learning. The many local optima are a problem for the optimization in safe active learning, as many more starts of the optimization are necessary, leading to drastically increased computation time. Further increasing the number of reference points x_r leads to more, but less pronounced, local extrema; this did not improve the situation. In Figure 5 we see how optimal the acquisition functions entropy, IMSPE, and a numerical approximation of IMSPE are for placing a single data points in one to twelve dimension.

We cannot change the x_r during a single optimization run, as this leads to unstable optimization. Even choosing the x_r different in every active learning step resulted in suboptimal exploration, as

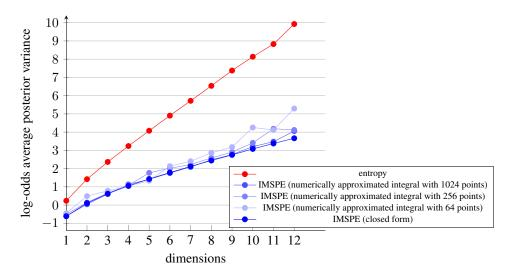


Figure 5: For various dimensions $1 \le d \le 12$, we consider the average posterior variance over the interval $[-1,1]^d$ of a GP after adding a two datapoints. The first datapoints is at the origin, and the second datapoint it optimized with 5 different acquisition functions. For a better visual representation, we print the average variance σ_{avg}^2 , which is bounded between 0 and 1, in logodds, i.e. as $\log\left(\frac{\sigma_{avg}^2}{1-\sigma_{avg}^2}\right)$, where smaller is still better. The prior GP is has a squared exponential covariance functions with all hyperparameters set to one. The entropy acquisition functions (red) is very suboptimal, since the second point is always placed at a position with maximal variance after adding the origin, which is the boundary of the domain. While the numerical approximations to the intergral in the definition of IMSPE (shades of light blue) come close to the symbolically computed IMSPE (dark blue), they rarely find the same optimum. For example in one dimension, the optimally places points are at -1 (entropy), -0.633 (IMSPE approximated with 64 points), -0.598 (IMSPE approximated with 256 points), -0.536 (IMSPE).

measurements are not prioritized by being near the safety boundary, but by being close to one of the x_r .

E Further results of the experiments

E.1 Further results for the seasonal change experiment

For the example about seasonal change from Subsection 5.1 the average amount of safe area that is recognized as safe area is also similar for entropy (0.401 ± 0.048) and T-IMSPE (0.394 ± 0.039) .

For the example about seasonal change from Subsection 5.1 we conducted an ablation study about the effect on dwindling superiority of T-IMSPE over entropy, once the seasonal effect weakens. We consider learning a system with seasonal changes of various changes, again by rotating the domain in the function

McCormick :
$$(x_1, x_2) \mapsto$$

 $\sin(x_1 + x_2) + (x_1 - x_2)^2 - 1.5x_1 + 2.5x_2 + 1,$

by the formula

$$\operatorname{ssnl}_{a} : (t, x_{1}, x_{2}) \mapsto -1 + \frac{1}{10} \operatorname{McCormick} \left(\frac{1}{2} \cos\left(\frac{1}{2} \sin\left(\frac{at}{10}\right)\right) x_{1} - \frac{1}{2} \sin\left(\frac{1}{2} \sin\left(\frac{at}{10}\right)\right) x_{2}, \\ \frac{1}{2} \sin\left(\frac{1}{2} \sin\left(\frac{at}{10}\right)\right) x_{1} + \frac{1}{2} \cos\left(\frac{1}{2} \sin\left(\frac{at}{10}\right)\right) x_{2} \right),$$

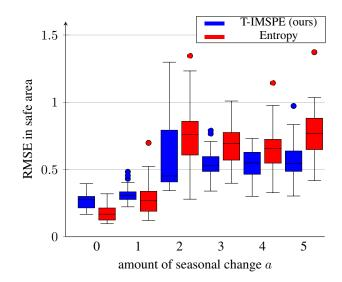


Figure 6: Box plots of the RMSE values in the safe area of the experiments from active learning with seasonal changes in Appendix E.1. We compare the results of 25 runs between T-IMSPE (blue) and entropy (red) on for various values of the strength of the seasonal change a. We see that T-IMSPE is superior to entropy for larger values of a, whereas for smaller values of a we see the superiority of the entropy.

where $a \in \{0, 1, 2, 3, 4, 5\}$ determines the strength (or speed) of the seasonal change. Note that in Subsection 5.1 we used a = 5. The value a = 0 corresponds to no seasonal change. We keep all other parameters as in the main experiments.

In Figure 6 we see the results of this experiment. Entropy is superior for $a \in \{0, 1\}$, whereas for $a \ge 2$ we have that T-IMSPE results in lower RMSE values. This is in accord with both the literature as discussed in Subsection D.2 and the results in this paper: entropy is the superior acquisition function when temporal changes are non-existant or weak, whereas T-IMSPE is the superior acquisition function for applications with temporal changes.

E.2 Further results for the drift experiment

Consider the experiment about drift in examples as discussed in Subsection 5.2. Due to the drift, any active learning scheme won't bring down the RMSE significantly. Instead, the goal is to hold the RMSE on an acceptable level despite the drift. In the main paper, we shave shown the RMSE gain of T-IMSPE over entropy in Figure 2. Figure 7 also shows the raw RMSE values. The average amount of safe area that is recognized as safe area is also similar for entropy (0.273 ± 0.035) and T-IMSPE (0.270 ± 0.035).

E.3 Further results for the rail pressure experiment

Subsection 5.3 considered the rail pressure experiment for dynamic systems. Here, we show additional results. Also, the amount of safe area that is recognized as safe area is drastically larger for T-IMSPE, see Figure 8. Table 2 shows some additional numerical results. In addition, this tables serves as an ablation for the maximal distance in an elipsiodal norm, allowed by the safe active learning algorithm in this experiment. This axis-parallel ellipse with semi-axes 80.3 and 2.17 is actually a circle in scaled space (see Appendix F.1 for the formula for scaling) of radius 0.1. Increasing the radius to 0.15 or 0.2, i.e. allowing more dynamic behaviour, massively decreases the quality of the results in safe active learning.

F Technical Details on experiments

Our implementation is done in the PyTorch environment [63].

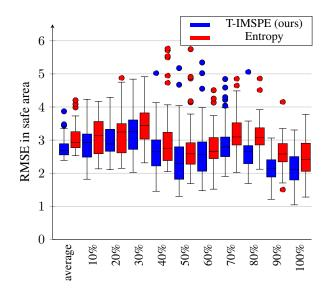


Figure 7: Box plots of the RMSE values in the safe area of the experiments from active learning under drift in Subsection 5.2. We compare the results of 50 runs between T-IMSPE (blue) and entropy (red) on average during the runs (left) and then ascending at specific time steps. In all 11 pair of box plots except at time 60%, the results are significantly better for T-IMSPE. In contrast to the other use cases, the drift prevents a major decrease of the RMSE over time. These are the raw values of Figure 2 from the main paper, where the difference of experiments with the same seed were considered.

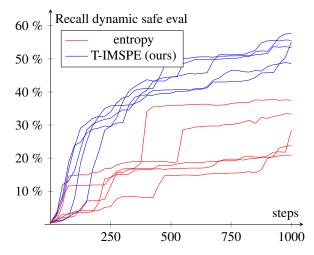


Figure 8: This diagram show the increase in recall for classifying the safe validation data correctly into as safe in the rail pressure model from Subsection 5.3. Entropy (red) show a slow incline, whereas our approach T-IMSPE rises faster, resulting in much higher recalls.

All our GPs use the squared exponential covariance function with a separate length scale ℓ_i as hyperparameter for each input (automatic relevance determinantion). Additionally, we use the signal variance σ_f^2 and noise variance σ_n^2 as as additional hyperparameters, as in [65]. The GP has a constant mean function m as hyperparameter. For the initial training of the GP hyperparameters, we use the SQP⁹ implementation from PyGranso [51, 23]. After each new measurement, we retrain all hyperparameters with 30 steps of ADAM. When training hyperparameters, instead of minimizing the negative log likelihood, we minimizing the negative log a-posteriori. This is the same GP for both acquisition functions entropy and T-IMSPE.

⁹Without constraints, this is basically a Newton optimization.

Table 2: We show various additional results on dynamic railpressure experiment from Subsection 5.3. We compare entropy (first three rows) to T-IMSPE (seconod three rows) with three different maximal distances (0.1, 0.15, and 0.2) for each step inscaled space. The experiment in the paper used the clear superior distance of 0.1. The first row shows the computation time in seconds on an NVIDIA RTX3080 GPU of all 1000 safe active learning steps. Here, entropy clearly takes longer, even though in theory it should have a fast evaluation time by a small constant factor. Debug outputs indicates that entropy leads to significantly more failed optimization runs, where the safety and other constraints could not be kept. Both approaches choose over 90 % of points as being safe, with T-IMSPE achieving 99 % safety. Our safety criterion of two standard deviations of the GP model prediction stay below the safety bound would predict that—ignoring model error—independently chosen points are about 97.7 % safe. The last row shows the recall of our safety criterion on safe trajectories, i.e. the percentage of safe trajectories in the test data, which are recognized as being safe. In these recall values, T-IMSPE is more than twice as good as entropy. See also Figure 8, where the recall values are plotted over time, instead of the average as here. Results are the mean of all five seeds, with standard deviation in brackets.

strategy	max. distance	comp. time (s)	safe points (%)	static recall (%)
	0.1	13093(±334)	97.5(±0.4)	18.3(±6.4)
Entropy	0.15	14022(±653)	94.0(±0.3)	$16.5(\pm 2.6)$
	0.2	15604(±1129)	90.3(±0.2)	9.2(±2.3)
	0.1	3792 (±212)	99.0 (±0.4)	38.5 (±3.4)
T-IMSPE (ours)	0.15	3915(±179	97.1(±0.7)	32.8(±3.6)
	0.2	4305(±271)	93.3(±1.2)	25.6(±7.2)

The choice of a GP with squared exponential covariance function for all experiments might be unintiutive. Specific covariance functions might have improved the results of the examples, e.g. periodic or cosine covariance functions for the experiment with seasonal chance in Section 5.1. However, there are several reasons for experiments with a standard covariance function such as the squared exponential covariance.

- 1. We did not want to assume any specific time-varying structure (other than dynamic structure in the third experiment) in our covariance function.
- 2. We prefer a consistent approach over several experiments.
- 3. The GP used in the seasonal change experiment in Section 5.1 does not directly model periodic behavior. Despite this, T-IMSPE still steers the data acquisition such that even a GP with a uninformative covariance functions learns the periodic behavior, see Figure 2. We see it as an advantage to T-IMSPE that periodic structures are automatically captured with a standard Gaussian process.
- 4. We conducted preliminary experiments with a periodic covariance function in the seasonal change experiment in Section 5.1. These experiments used the numerical approximations to T-IMSPE, since there is no closed form version for the periodic covariance in T-IMSPE, see Table 1. The results were as follows: Safe active learning behaved very suboptimal with *all acquisition functions* when we trained the hyperparameter for the period length of the periodic covariance function, since the hyperparameter for the period length was hard to learn in a Gaussian process with multiple inputs and few measurement points. This lead to many local optima, most of which showed very suboptimal behavior, and very overfit models. When we manually set the period to the correct value (something that seems to be unreasonable in many practical examples) and used a numerical approximation to T-IMSPE, entropy was superior to the numerically approximated T-IMPSE. This is consistent (and one of many reasons) for our observation in Appendix D that numerically evaluated integrals perform suboptimally.

We choose the following priors for the experiments. For the seasonal change experiment from Subsection 5.1 and for the drift experiments from Subsection 5.2 the priors are

softplus⁻¹(
$$\ell_t$$
) ~ $\mathcal{N}(5, 1^2)$
softplus⁻¹(ℓ_x) ~ $\mathcal{N}(0, 1^2)$
softplus⁻¹(σ_f) ~ $\mathcal{N}(1, 1^2)$
softplus⁻¹(σ_n) ~ $\mathcal{N}(-3, 1^2)$
 $m \sim \mathcal{N}(10, 0.01^2)$

for $\operatorname{softplus}(x) = \log(1 + \exp(x))$, temporal length scale ℓ_t and spatial length scale ℓ_x . For the rail pressure experiments from Subsection 5.3 the priors are

softplus⁻¹(
$$\ell$$
) ~ $\mathcal{N}(0.5, 0.1^2)$
softplus⁻¹(σ_f) ~ $\mathcal{N}(0.5, 0.1^2)$
softplus⁻¹(σ_n) ~ $\mathcal{N}(-3, 0.1^2)$
 $m \sim \mathcal{N}(11.77, 0.01^2).$

For the rail pressure example, it is particularly important to have conservative priors, since otherwise safety constraints are kept much less often. The priors for the mean are particularly strict. This prevents small mean functions and hence exploration into unsafe area which are deemed safe due to unsuitable extrapolation. Taking the mean as trainable hyperparameter with prior instead of fixing it allows for flexible models once enough data is collected. While using GPyTorch [31], we reimplemented the priors to avoid inconsistencies in GPyTorch.

The optimization for safe active learning is done again using the SQP implementation from PyGranso with 3 random restarts. In case of the first or second unsuccessful optimization, where no point keeping the constraints could be found, we start an additional optimizations with new starting points, such that at most 5 restarts are performed. In the optimizer, all tolerances are set to 10^{-4} and maximal 200 iterations are allowed. The most important constraints, the safety constraint, is taken $m_{\text{safe}}(x_*|x, y) + 2\sqrt{k_{\text{safe}}(x_*|x)} < c$, where c is the constraint and $m_{\text{safe}}(x_*|x, y)$ resp. $\sqrt{k_{\text{safe}}(x_*|x|)}$ are the mean resp. standard deviation of the posterior GP at x_* . This corresponds to $\alpha = 0.977$.

We adapted entropy (mildly) to the time-variant case: we maximize the variance by only allowing the current time step, similar to the usage of the acquisition function in [27]. However, to the best of the authors' knowledge, IMSPE is the only acquisition function that allows to specify that knowledge should be collected to add information for future time steps.

The finite measure for T-IMSPE in the experiment with seasonal changes and for the drift experiments are chosen as $\mathbf{1}_{D \times [t_0, t_0+10]}$, where t_0 is the current time point, D is the allowed spatial domain, and $\mathbf{1}$ is the indicator function. In other words, we want to reduce the variance equally over D and up to 10 time steps into the future. For the rail pressure experiment, we chose $\mathbf{1}_{D^4}$ as measure for T-IMSPE, to search for trajectories that reduce the variance over the space of all trajectories. The exponent 4 in D^4 is due to having 4 time steps in our NX model.

In the rail pressure example, we also model real world safety procedure, mirroring a similar procedure in [95, 80]. Once a measurement is not safe, we jump back to the area that was initially declared as safe. Note that the jump back itself is not necessarily safe itself, due to potentially being a long trajectory. However, once inside the area that was initially declared as safe, the behavior will quickly stabilize, which is not necessarily the case outside of the initially safe domain. The NX structure was chosen similar to [95, 80], i.e. based on expert knowledge. If, in a different application, this expert knowledge is not available, one can use techniques for NX structure optimization to find a suitable value, e.g. from [90]. The domain is $D = [1000, 4000] \times [0, 60]$, the safety constraint is to keep the rail pressure below 18, and the initially known safe domain for steady state behavior is $[2093, 2414] \times [14.36, 23.0]$. Bigger jumps result in uncontrollable dynamic behavior, hence we restrict (n_{k+1}, v_{k+1}) to an ellipse around (n_k, v_k) with axis-parallel semi-axes 80.3 and 2.17. We choose 256 initial measurements in the known safe domain, while keeping distances between points short enough that the initial measurements are all safe. After an unsafe measurements with rail pressure above 18, we will return to the safe domain to stabilize the dynamic behavior.

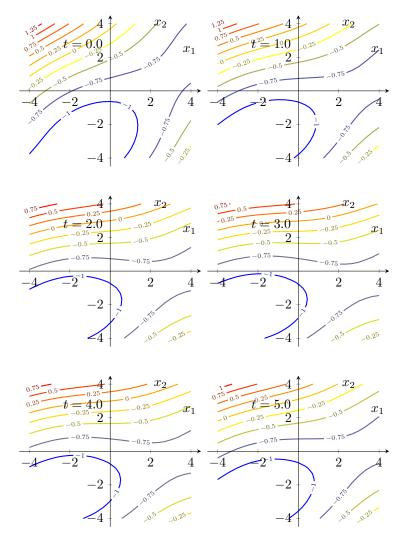


Figure 9: Plots of the function from (5) for the seasonal change experiment for various values of t.

F.1 Formulas for the experiments

The formula of the seasonal change experiment in Subsection 5.1 uses the classical McCormick function [58]

McCormick :
$$(x_1, x_2) \mapsto$$

 $\sin(x_1 + x_2) + (x_1 - x_2)^2 - 1.5x_1 + 2.5x_2 + 1,$

in the formula

$$\operatorname{ssnl}: (t, x_1, x_2) \mapsto -1 + \frac{1}{10} \operatorname{McCormick} \left(\frac{1}{2} \cos\left(\frac{1}{2} \sin\left(\frac{t}{2}\right)\right) x_1 - \frac{1}{2} \sin\left(\frac{1}{2} \sin\left(\frac{t}{2}\right)\right) x_2,$$

$$\frac{1}{2} \sin\left(\frac{1}{2} \sin\left(\frac{t}{2}\right)\right) x_1 + \frac{1}{2} \cos\left(\frac{1}{2} \sin\left(\frac{t}{2}\right)\right) x_2.$$
(5)

See Figure 9 for a visual representation of this function. We consider this function in the spatial domain $[-4, 4]^2$, where the area $[-0.5, 0.5] \times [-1, 1]$ is deemed save initially. Measurements at (t, x_1, x_2) are deemed safe if $\operatorname{ssnl}(t, x_1, x_2) < 0$.

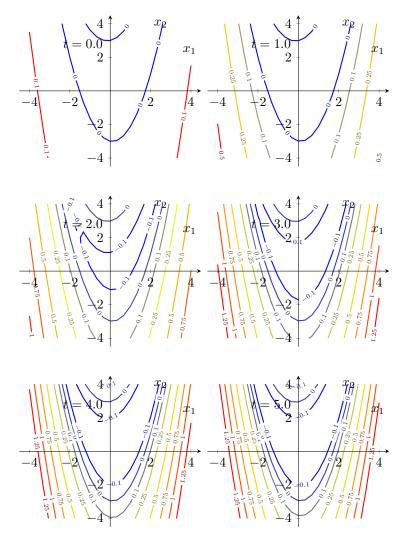


Figure 10: Plots of the function from (6) for the drift experiment for various values of t.

The formula of the drift experiment in Subsection 5.2 is given by

$$drft: (t, x_1, x_2) \mapsto \frac{1}{1000} \left(\left(2 + \sin\left(\frac{t}{2}\right) \right) t + 1 \right) \\ \cdot \left(\text{Rosenbrock}(x_1, x_2) - 25 + \frac{t}{10} \right)$$
(6)

for the classical Rosenbrock function [67]

Rosenbrock :
$$(x_1, x_2) \mapsto (8 \cdot |x_1^2 - x_2| + (1 - x_1)^2).$$

This function is visualized in Figure 10 and Figure 11. We consider this function in the spatial domain $[-4, 4]^2$, where the area $[-0.5, 0.5] \times [-1, 1]$ is deemed save initially. Measurements at (t, x_1, x_2) are deemed safe if $drft(t, x_1, x_2) < 0$. Note that the safe area is decreasing as t increases.

For easier and long term reproducibility¹⁰, we provide the full formula of the rail pressure model form Subsection 5.3. The formula contains the injection time t_k , which is set to a constant for these experiments, as in [95].

Scaling

¹⁰E.g. since code attached to papers might vanish after a few years or is no longer compatible with newer library versions.

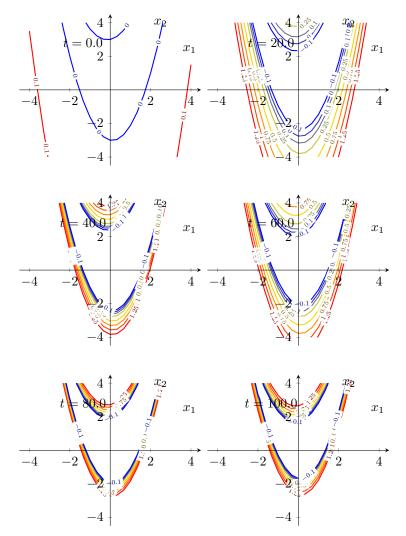


Figure 11: Plots of the function from (6) for the drift experiment for various values of t.

 $\overline{v_k} = (v_k - 2253.3056464309)/803.10036183397$ $\overline{v_{k-1}} = (v_{k-1} - 2253.3096911602)/803.0960165043$ $\overline{v_{k-2}} = (v_{k-2} - 2253.3137973002)/803.09162233565$ $\overline{v_{k-3}} = (v_{k-3} - 2253.3179648508)/803.08718748759$ $\overline{n_k} = (n_k - 38.215389287748)/21.683961765866$ $\overline{n_{k-1}} = (n_{k-1} - 38.215412400486)/21.68392095213$ $\overline{n_{k-3}} = (n_{k-3} - 38.215460803251)/21.683841783813$ $\overline{t_k} = (0.7 - 0.70942737910475) / 0.53560619117677$ $\overline{t_{k-2}} = (0.7 - 0.70941240606961) / 0.53561824817519$ $\overline{t_{k-3}} = (0.7 - 0.70940475206843) / 0.5356235081677$ Initialization y = 0 $+ \overline{n_k} \cdot (-3.7029124975669) + \overline{n_{k-1}} \cdot (-0.046790795114252) + \overline{n_{k-3}} \cdot 2.2697846410235$ $+ \overline{t_k} \cdot 0.25841712144651 + \overline{t_{k-2}} \cdot (-0.28806898337401) + \overline{t_{k-3}} \cdot 0.3373995160564$

 $y = y + 0.031692908952064 \cdot \cos(s) + 0.068402277004024 \cdot \sin(s)$

 $s = \overline{v_k} \cdot 0.33752150846961 + \overline{v_{k-1}} \cdot 0.22665058943887 + \overline{v_{k-2}} \cdot 0.0036308221642449 + \overline{v_{k-3}} \cdot 1.0767220185346$

```
+ \overline{n_k} \cdot 3.2393608709891 + \overline{n_{k-1}} \cdot 0.19726557402639 + \overline{n_{k-3}} \cdot (-4.0903224279171)
    +\overline{t_k} \cdot 0.33875023498879 + \overline{t_{k-2}} \cdot (-0.027486115217298) + \overline{t_{k-3}} \cdot 1.7015867079337
y = y + 0.0024380870537466 \cdot \cos(s) + 0.026928849707532 \cdot \sin(s)
s = \overline{v_k} \cdot 0.095036088014746 + \overline{v_{k-1}} \cdot 0.22714724983666 + \overline{v_{k-2}} \cdot (-0.252352037575) + \overline{v_{k-3}} \cdot (-0.18437125084529)
    + \overline{n_k} \cdot (-0.96603866774145) + \overline{n_{k-1}} \cdot (-0.025618018257457) + \overline{n_{k-3}} \cdot (-3.2018494389618)
    +\overline{t_k} \cdot 0.33880919065233 + \overline{t_{k-2}} \cdot 0.15883552468638 + \overline{t_{k-3}} \cdot 1.7038404546954
y = y + 0.03593989016575 \cdot \cos(s) - 0.061165600194329 \cdot \sin(s)
+\overline{n_k} \cdot (-5.0299200351586) + \overline{n_{k-1}} \cdot 0.20496686667996 + \overline{n_{k-3}} \cdot 1.0113286004103
    +\overline{t_k} \cdot (-0.89964906559001) + \overline{t_{k-2}} \cdot (-1.6251295055196) + \overline{t_{k-3}} \cdot -1.1594042648733
y = y + 0.016985328578553 \cdot \cos(s) - 0.062906411043536 \cdot \sin(s)
s = \overline{v_k} \cdot 0.54473897047707 + \overline{v_{k-1}} \cdot 0.19648071480935 + \overline{v_{k-2}} \cdot (-0.80191433634961) + \overline{v_{k-3}} \cdot (-0.31176920243484)
    + \overline{n_k} \cdot 0.48317144030955 + \overline{n_{k-1}} \cdot 0.34539198746364 + \overline{n_{k-3}} \cdot 6.3642693877505
    +\overline{t_k} \cdot 1.6686848402237 + \overline{t_{k-2}} \cdot 0.50810563186527 + \overline{t_{k-3}} \cdot 1.6627586231958
y = y - 0.010472575984009 \cdot \cos(s) - 0.034856454748811 \cdot \sin(s)
s = \overline{v_k} \cdot (-0.90932965603186) + \overline{v_{k-1}} \cdot 0.0040861403775149 + \overline{v_{k-2}} \cdot (-0.18367251852817) + \overline{v_{k-3}} \cdot (-0.8384362134349)
    + \overline{n_k} \cdot 1.1095932478839 + \overline{n_{k-1}} \cdot 0.33627852300982 + \overline{n_{k-3}} \cdot 0.80578324978802
    +\overline{t_k} \cdot (-0.11488487559319) + \overline{t_{k-2}} \cdot (-0.70000840599637) + \overline{t_{k-3}} \cdot 0.50949820156166
y = y + 0.08771158424235 \cdot \cos(s) - 0.056379754715369 \cdot \sin(s)
s = \overline{v_k} \cdot (-0.34681438881798) + \overline{v_{k-1}} \cdot 0.043514921077717 + \overline{v_{k-2}} \cdot 0.12046630595345 + \overline{v_{k-3}} \cdot (-0.11064217792073)) + \overline{v_{k-1}} \cdot 0.043514921077717 + \overline{v_{k-2}} \cdot 0.12046630595345 + \overline{v_{k-3}} \cdot (-0.11064217792073)) + \overline{v_{k-3}} \cdot (-0.11064217792073) + \overline{v_{k-3}} \cdot (-0.11064
    + \overline{n_k} \cdot 12.409726448748 + \overline{n_{k-1}} \cdot 0.12883850899569 + \overline{n_{k-3}} \cdot - 13.632000414936
    +\overline{t_k} \cdot (-0.19971464610846) + \overline{t_{k-2}} \cdot 0.046228428472665 + \overline{t_{k-3}} \cdot 0.12515304947418
y = y - 0.055589202591183 \cdot \cos(s) - 0.17750376299084 \cdot \sin(s)
s = \overline{v_k} \cdot 0.5126466445729 + \overline{v_{k-1}} \cdot 0.12860832423111 + \overline{v_{k-2}} \cdot (-0.21064805610633) + \overline{v_{k-3}} \cdot (-0.50620018378431)
    +\overline{n_k} \cdot 5.236695403519 + \overline{n_{k-1}} \cdot (-0.24441406130094) + \overline{n_{k-3}} \cdot (-4.3045949100653)
    + \overline{t_k} \cdot 0.61624905468049 + \overline{t_{k-2}} \cdot 2.1138749574221 + \overline{t_{k-3}} \cdot - 0.32086813690263
y = y - 0.018944359148021 \cdot \cos(s) - 0.024568581080264 \cdot \sin(s)
+\overline{n_k} \cdot 1.5666089210993 + \overline{n_{k-1}} \cdot (-0.24489915142453) + \overline{n_{k-3}} \cdot (-3.8189488996167)
    +\overline{t_k} \cdot 0.54909352731943 + \overline{t_{k-2}} \cdot 0.9272179256372 + \overline{t_{k-3}} \cdot 1.8009119972273
y = y + 0.018516761200688 \cdot \cos(s) + 0.031299127609342 \cdot \sin(s)
s = \overline{v_k} \cdot 0.84723127607948 + \overline{v_{k-1}} \cdot 0.050280388584138 + \overline{v_{k-2}} \cdot 0.16693223406574 + \overline{v_{k-3}} \cdot (-0.60517770461978)
    + \overline{n_k} \cdot (-0.79132263098257) + \overline{n_{k-1}} \cdot 0.084043948902495 + \overline{n_{k-3}} \cdot 0.55685759728236
    +\overline{t_k} \cdot 0.34486591580833 + \overline{t_{k-2}} \cdot 1.4416809309088 + \overline{t_{k-3}} \cdot -0.53320421692272
y = y - 3.4990059374596 \cdot \cos(s) + 0.68253876032375 \cdot \sin(s)
s = \overline{v_k} \cdot (-0.19681773285744) + \overline{v_{k-1}} \cdot 0.058254908022228 + \overline{v_{k-2}} \cdot (-0.42707928242563) + \overline{v_{k-3}} \cdot 0.10819564756371 + 0.058254908022228 + \overline{v_{k-2}} \cdot (-0.42707928242563) + \overline{v_{k-3}} \cdot 0.10819564756371 + 0.058254908022228 + \overline{v_{k-2}} \cdot (-0.42707928242563) + \overline{v_{k-3}} \cdot 0.10819564756371 + 0.058254908022228 + \overline{v_{k-2}} \cdot (-0.42707928242563) + \overline{v_{k-3}} \cdot 0.10819564756371 + 0.058254908022228 + \overline{v_{k-2}} \cdot (-0.42707928242563) + \overline{v_{k-3}} \cdot 0.10819564756371 + 0.058254908022228 + \overline{v_{k-2}} \cdot (-0.42707928242563) + \overline{v_{k-3}} \cdot 0.10819564756371 + 0.05825490802228 + \overline{v_{k-2}} \cdot (-0.42707928242563) + \overline{v_{k-3}} \cdot 0.10819564756371 + 0.05825490802228 + \overline{v_{k-2}} \cdot (-0.42707928242563) + \overline{v_{k-3}} \cdot 0.10819564756371 + 0.05825490802228 + \overline{v_{k-3}} \cdot 0.058254908 + \overline{v_{k-3}} \cdot 0.0582549 + \overline{v_{k-3}} \cdot 0.0582549 + \overline{v_{k-3}} \cdot 0.058254908 + \overline{v_{k-3}} \cdot 0.0582549 + \overline{v_{k-3}} \cdot 0.058254908 + \overline{v_{k-3}} \cdot 0.0582549 + \overline{v_{k-3}} \cdot 
    +\overline{n_k} \cdot 0.04704308876312 + \overline{n_{k-1}} \cdot 0.086127140665846 + \overline{n_{k-3}} \cdot (-0.024740149959336)
    +\overline{t_k} \cdot 0.93632616781613 + \overline{t_{k-2}} \cdot (-0.035165710684237) + \overline{t_{k-3}} \cdot 0.6569247940928
y = y - 0.17115042174198 \cdot \cos(s) - 0.28252973516886 \cdot \sin(s)
s = \overline{v_k} \cdot (-0.0019037079266071) + \overline{v_{k-1}} \cdot 0.18580405652159 + \overline{v_{k-2}} \cdot 0.25080372029813 + \overline{v_{k-3}} \cdot (-0.38404653550615))
    +\overline{n_k} \cdot (-2.6288831462221) + \overline{n_{k-1}} \cdot (-0.2747417045966) + \overline{n_{k-3}} \cdot 2.1320451793595
    +\overline{t_k} \cdot (-1.045444967573) + \overline{t_{k-2}} \cdot (-0.79282650529856) + \overline{t_{k-3}} \cdot 0.031010778657905
y = y + 0.059811477926127 \cdot \cos(s) + 0.15289618520218 \cdot \sin(s)
s = \overline{v_k} \cdot 0.19814051576479 + \overline{v_{k-1}} \cdot 0.12473129275844 + \overline{v_{k-2}} \cdot 0.18289812163033 + \overline{v_{k-3}} \cdot (-0.040240761962992)
    +\overline{n_{k}} \cdot (-3.3405395082573) + \overline{n_{k-1}} \cdot 0.11291153891139 + \overline{n_{k-3}} \cdot (-2.1744195857812)
    +\overline{t_k} \cdot 0.16544111454727 + \overline{t_{k-2}} \cdot 1.0327303718767 + \overline{t_{k-3}} \cdot 1.5923228862532
y = y - 0.010118619494568 \cdot \cos(s) - 0.0074420349679962 \cdot \sin(s)
s = \overline{v_k} \cdot (-0.11678811433869) + \overline{v_{k-1}} \cdot 0.40545196498035 + \overline{v_{k-2}} \cdot (-0.32209724522756) + \overline{v_{k-3}} \cdot (-1.2191020365812)
```

```
38
```

```
+\overline{n_{k}} \cdot (-7.0124770086352) + \overline{n_{k-1}} \cdot 0.03675927486414 + \overline{n_{k-3}} \cdot 5.5603653868838
       + \overline{t_k} \cdot 0.37164881797739 + \overline{t_{k-2}} \cdot (-1.5113345858393) + \overline{t_{k-3}} \cdot 0.66274581255803
y = y + 0.086117006049066 \cdot \cos(s) - 0.04913820310423 \cdot \sin(s)
+ \overline{n_k} \cdot (-0.37666675860489) + \overline{n_{k-1}} \cdot 0.20938689455095 + \overline{n_{k-3}} \cdot 9.1755464525272
       +\overline{t_k} \cdot 2.2122935682262 + \overline{t_{k-2}} \cdot 0.16197494065924 + \overline{t_{k-3}} \cdot -0.018643916230819
y = y + 0.0022606327417702 \cdot \cos(s) + 0.023805375609675 \cdot \sin(s)
s = \overline{v_k} \cdot 0.84460551424592 + \overline{v_{k-1}} \cdot (-0.33094975587693) + \overline{v_{k-2}} \cdot (-0.010826144353245) + \overline{v_{k-3}} \cdot 0.27948211496192 + \overline{v_{k-3}} \cdot 0.279482149 + \overline{v_{k-3}} \cdot 0.279482149 + \overline{v_{k-3}} \cdot 0.279482 + \overline{v_{k-3}} \cdot 0.
       +\overline{n_k} \cdot 0.17197033871996 + \overline{n_{k-1}} \cdot (-0.097541935974101) + \overline{n_{k-3}} \cdot (-0.30621259089848)
       +\overline{t_k} \cdot (-0.35493284958512) + \overline{t_{k-2}} \cdot (-0.1698519033907) + \overline{t_{k-3}} \cdot 0.70620227752212
y = y - 0.053636933766471 \cdot \cos(s) + 0.40565361766112 \cdot \sin(s)
+\overline{n_k} \cdot 6.3748083838038 + \overline{n_{k-1}} \cdot 0.11207349357088 + \overline{n_{k-3}} \cdot (-4.1269050756988)
       +\overline{t_k} \cdot 0.63174216577317 + \overline{t_{k-2}} \cdot (-0.10275316910193) + \overline{t_{k-3}} \cdot -0.1838974495232
y = y + 0.0091583716548813 \cdot \cos(s) + 0.064570155156537 \cdot \sin(s)
s = \overline{v_k} \cdot 0.13173338939796 + \overline{v_{k-1}} \cdot (-0.28009532216854) + \overline{v_{k-2}} \cdot 0.092772965987904 + \overline{v_{k-3}} \cdot (-1.5059798078413) + \overline{v_{k-3}} \cdot (-1.5059788078413) + \overline{v_{k-3}} \cdot (-1.5059788078413) + \overline{v_{k-3}} \cdot (-1.5059788413) + \overline
       + \overline{n_k} \cdot (-2.1352598181993) + \overline{n_{k-1}} \cdot 0.10509416454745 + \overline{n_{k-3}} \cdot (-0.53606803801543)
       +\overline{t_k} \cdot (-0.18990485591095) + \overline{t_{k-2}} \cdot 0.77387432217994 + \overline{t_{k-3}} \cdot -0.23630436139784
y = y + 0.024383694318798 \cdot \cos(s) - 0.073684695482718 \cdot \sin(s)
s = \overline{v_k} \cdot 0.8804356524727 + \overline{v_{k-1}} \cdot (-0.14927153177112) + \overline{v_{k-2}} \cdot (-0.057756555652038) + \overline{v_{k-3}} \cdot 1.0075676397375
       + \overline{n_k} \cdot (-2.4857722942484) + \overline{n_{k-1}} \cdot 0.15649829748824 + \overline{n_{k-3}} \cdot 2.5030070853474
       +\overline{t_k} \cdot 1.3304923152072 + \overline{t_{k-2}} \cdot (-0.12114833963005) + \overline{t_{k-3}} \cdot -0.31746502804656
y = y + 0.084057404036463 \cdot \cos(s) + 0.080342220979079 \cdot \sin(s)
+\overline{n_k} \cdot (-1.6627204298282) + \overline{n_{k-1}} \cdot (-0.10621951132626) + \overline{n_{k-3}} \cdot (-0.19502828709312)
       + \overline{t_k} \cdot (-0.088310579759066) + \overline{t_{k-2}} \cdot (-1.2096077751772) + \overline{t_{k-3}} \cdot 1.2425887574684
y = y - 0.10632114607956 \cdot \cos(s) + 0.028028588569602 \cdot \sin(s)
s = \overline{v_k} \cdot 0.31768351305308 + \overline{v_{k-1}} \cdot 0.060754198486302 + \overline{v_{k-2}} \cdot 0.013545521015915 + \overline{v_{k-3}} \cdot (-0.7766269370097) + 0.013545521015915 + 0.013545521015915 + 0.013545521015915 + 0.013545521015915 + 0.013545521015915 + 0.013545521015915 + 0.013545521015915 + 0.013545521015915 + 0.013545521015915 + 0.013545521015915 + 0.013545521015915 + 0.013545521015915 + 0.013545521015915 + 0.013545521015915 + 0.013545521015915 + 0.013545521015915 + 0.013545521015915 + 0.013545521015915 + 0.013545521015915 + 0.013545521015915 + 0.013545521015915 + 0.013545521015915 + 0.013545521015915 + 0.013545521015915 + 0.013545521015915 + 0.013545521015915 + 0.013545521015915 + 0.013545521015915 + 0.013545521005910 + 0.00175452930097)
       +\overline{n_k} \cdot (-0.61787733817351) + \overline{n_{k-1}} \cdot 0.10467080505564 + \overline{n_{k-3}} \cdot 1.2082028035424
       +\overline{t_k} \cdot (-0.37850368236208) + \overline{t_{k-2}} \cdot 0.4094129670629 + \overline{t_{k-3}} \cdot -0.53695066829666
y = y + 0.43252746651226 \cdot \cos(s) + 0.016552122636672 \cdot \sin(s)
s = \overline{v_k} \cdot 0.25758237719377 + \overline{v_{k-1}} \cdot (-0.25356195272768) + \overline{v_{k-2}} \cdot (-0.6786377277186) + \overline{v_{k-3}} \cdot (-1.0718851905902)
       + \overline{n_k} \cdot 0.83322277658286 + \overline{n_{k-1}} \cdot (-0.30758875879175) + \overline{n_{k-3}} \cdot (-0.63470396094589)
       +\overline{t_k} \cdot 1.2643960155815 + \overline{t_{k-2}} \cdot (-1.0684094036204) + \overline{t_{k-3}} \cdot 0.45116263179746
y = y - 0.0074853421942671 \cdot \cos(s) - 0.068405137339272 \cdot \sin(s)
s = \overline{v_k} \cdot (-0.26216784296152) + \overline{v_{k-1}} \cdot (-0.41730575070274) + \overline{v_{k-2}} \cdot (0.015155508164056 + \overline{v_{k-3}} \cdot (-0.24359833967796)) + \overline{v_{k-3}} \cdot (-0.24359833967796) + \overline{v_{k-3}} \cdot (-0.2435983967796) + \overline{v_{k-3}} \cdot (-0.243598766) + \overline{v_{k-3}} \cdot (-0.24359766) + \overline{v_{k-3}} \cdot (-0.243598766) + \overline
       +\overline{n_k} \cdot (-0.12071617316971) + \overline{n_{k-1}} \cdot (-0.16570655132297) + \overline{n_{k-3}} \cdot (-1.7909030170594)
       +\overline{t_k} \cdot (-0.40755201770749) + \overline{t_{k-2}} \cdot (-1.0229730332706) + \overline{t_{k-3}} \cdot -0.68446950944111
y = y - 0.049061333210103 \cdot \cos(s) - 0.18136933353012 \cdot \sin(s)
s = \overline{v_k} \cdot (-0.17677316792512) + \overline{v_{k-1}} \cdot (-0.025469605233643) + \overline{v_{k-2}} \cdot (-0.1910114792626) + \overline{v_{k-3}} \cdot 0.929438872482222 + \overline{v_{k-3}} \cdot 0.92943887248222 + \overline{v_{k-3}} \cdot 0.9294388724822 + \overline{v_{k-3}} \cdot 0.929438872482 + \overline{v_{k-3}} \cdot 0.92943887248 + \overline{v_{k-3}} \cdot 0.92943887248 + \overline{v_{k-3}} \cdot 0.92943887248 + \overline{v_{k-3}} \cdot 0.9294388724 + \overline{v_{k-3}} \cdot 0.92943887248 + \overline{v_{k-3}} \cdot 0.9294388724 + \overline{v_{k-3}} \cdot 0.92943872 + \overline{v_{k-3}} \cdot 0.92943872 + \overline{v_{k-3}} \cdot 0.929484 + \overline{v_{k-3}} \cdot 0.92948 + \overline{v_{k-3}} \cdot 0.92948 + \overline{v_{k-3}
       +\overline{n_k} \cdot 0.35620276653333 + \overline{n_{k-1}} \cdot (-0.23245634977757) + \overline{n_{k-3}} \cdot (-1.8916035502678)
       +\overline{t_k} \cdot 0.74548920174067 + \overline{t_{k-2}} \cdot (-0.40759478019872) + \overline{t_{k-3}} \cdot -1.1381431030634
y = y - 0.016909584800276 \cdot \cos(s) + 0.10722899471275 \cdot \sin(s)
+\overline{n_k} \cdot 0.66032866159992 + \overline{n_{k-1}} \cdot (-0.29121017753958) + \overline{n_{k-3}} \cdot (-2.2201938034659)
       +\overline{t_k} \cdot 0.22837161242404 + \overline{t_{k-2}} \cdot 1.0452005681998 + \overline{t_{k-3}} \cdot 2.7703274410098
y = y + 0.047939907064817 \cdot \cos(s) + 0.058542345464866 \cdot \sin(s)
s = \overline{v_k} \cdot 0.80878100421884 + \overline{v_{k-1}} \cdot (-0.1832152414184) + \overline{v_{k-2}} \cdot 0.79808714115796 + \overline{v_{k-3}} \cdot 0.32102197337873 + 0.32102197337873 + 0.32102197337873 + 0.32102197337873 + 0.32102197337873 + 0.32102197337873 + 0.32102197337873 + 0.32102197337873 + 0.32102197337873 + 0.32102197337873 + 0.32102197337873 + 0.32102197337873 + 0.32102197337873 + 0.32102197337873 + 0.32102197337873 + 0.32102197337873 + 0.32102197337873 + 0.32102197337873 + 0.32102197337873 + 0.32102197337873 + 0.32102197337873 + 0.32102197337873 + 0.32102197337873 + 0.32102197337873 + 0.32102197337873 + 0.32102197337873 + 0.32102197337873 + 0.32102197337873 + 0.32102197337873 + 0.32102197337873 + 0.32102197337873 + 0.32102197337873 + 0.32102197337873 + 0.32102197337873 + 0.32102197337873 + 0.32102197337873 + 0.32102197337873 + 0.32102197337873 + 0.3210219737873 + 0.3210219737873 + 0.3210219737873 + 0.3210219737874 + 0.3210219737874 + 0.321021974 + 0.321021974 + 0.321021974 + 0.321021974 + 0.321021974 + 0.321021974 + 0.321021974 + 0.321021974 + 0.321021974 + 0.321021974 + 0.321021974 + 0.321021974 + 0.321021974 + 0.321021974 + 0.321021974 + 0.321021974 + 0.321021974 + 0.321021974 + 0.321021974 + 0.321021974 + 0.321021974 + 0.321021974 + 0.321021974 + 0.321021974 + 0.321021974 + 0.321021974 + 0.321021974 + 0.321021974 + 0.321021974 + 0.321021974 + 0.321021974 + 0.321021974 + 0.321021974 + 0.321021974 + 0.321021974 + 0.321021974 + 0.321021974 + 0.321021974 + 0.321021974 + 0.321021974 + 0.321021974 + 0.321021974 + 0.321021974 + 0.321021974 + 0.321021974 + 0.321021974 + 0.321021974 + 0.321021974 + 0.321021974 + 0.321021974 + 0.321021974 + 0.321021974 + 0.321021974 + 0.321021974 + 0.321021974 + 0.321021974 + 0.321021974 + 0.321021974 + 0.321021974 + 0.321021974 + 0.321021974 + 0.321021974 + 0.321021974 + 0.321021974 + 0.321021974 + 0.321021974 + 0.321021974 + 0.321021974 + 0.321021974 + 0.321021974 + 0.321021974 + 0.321021974 + 0.321021974 + 0.321021974 + 0.321021974 + 0.321021974 + 0.32102194 + 0.32102974 + 0.32102974 + 0.32102974 + 0.321
```

```
39
```

```
+\overline{n_k} \cdot 0.30887569585679 + \overline{n_{k-1}} \cdot (-0.019982765911454) + \overline{n_{k-3}} \cdot (-0.048597787228745)
        y = y - 0.027583794700889 \cdot \cos(s) - 0.015807980686177 \cdot \sin(s)
s = \overline{v_k} \cdot 0.75135425825118 + \overline{v_{k-1}} \cdot 0.32907884453582 + \overline{v_{k-2}} \cdot 0.083193143066692 + \overline{v_{k-3}} \cdot 0.63183684850071 + \overline{v_{k-1}} \cdot 0.32907884453582 + \overline{v_{k-2}} \cdot 0.083193143066692 + \overline{v_{k-3}} \cdot 0.63183684850071 + \overline{v_{k-1}} \cdot 0.32907884453582 + \overline{v_{k-2}} \cdot 0.083193143066692 + \overline{v_{k-3}} \cdot 0.63183684850071 + \overline{v_{k-3}} \cdot 0.6318368485
        + \overline{n_k} \cdot 1.453284313977 + \overline{n_{k-1}} \cdot (-0.043615950135482) + \overline{n_{k-3}} \cdot (-0.91140517823509)
        +\overline{t_k} \cdot 0.38237529105443 + \overline{t_{k-2}} \cdot 0.32872090921479 + \overline{t_{k-3}} \cdot -0.12651777143292
y = y - 0.051786986817071 \cdot \cos(s) - 0.082560931826909 \cdot \sin(s)
s = \overline{v_k} \cdot 0.011668877891523 + \overline{v_{k-1}} \cdot (-0.041078264870397) + \overline{v_{k-2}} \cdot 0.62851420706784 + \overline{v_{k-3}} \cdot (-0.6894866112561)
        +\overline{n_k} \cdot 4.157527054699 + \overline{n_{k-1}} \cdot (-0.16842535817262) + \overline{n_{k-3}} \cdot (-4.8078863734826)
        +\overline{t_k} \cdot (-0.34741726477873) + \overline{t_{k-2}} \cdot (-0.65921610281342) + \overline{t_{k-3}} \cdot 0.86790778494934
y = y - 0.084121464323058 \cdot \cos(s) - 0.11677906289896 \cdot \sin(s)
s = \overline{v_k} \cdot (-0.46558466749701) + \overline{v_{k-1}} \cdot (-0.18491041977008) + \overline{v_{k-2}} \cdot (-0.17118747295036) + \overline{v_{k-3}} \cdot 0.49679229476403 + \overline{v_{k-3}} \cdot 0.4967924 + \overline{v_{k-3}} + \overline{v_{k-3
        +\overline{n_k} \cdot 2.5697896940838 + \overline{n_{k-1}} \cdot (-0.066126179601844) + \overline{n_{k-3}} \cdot (-0.82627814981748)
        +\overline{t_k} \cdot 0.31777498840923 + \overline{t_{k-2}} \cdot 0.84316776324651 + \overline{t_{k-3}} \cdot 0.95729808447415
y = y - 0.11881647098682 \cdot \cos(s) - 0.0028600422974877 \cdot \sin(s)
s = \overline{v_k} \cdot 1.6037567163433 + \overline{v_{k-1}} \cdot 0.00053758943283798 + \overline{v_{k-2}} \cdot (-0.32091470765556) + \overline{v_{k-3}} \cdot 0.97084640098594 + \overline{v_{k-1}} \cdot 0.00053758943283798 + \overline{v_{k-2}} \cdot (-0.32091470765556) + \overline{v_{k-3}} \cdot 0.97084640098594 + \overline{v_{k-1}} \cdot 0.00053758943283798 + \overline{v_{k-2}} \cdot (-0.32091470765556) + \overline{v_{k-3}} \cdot 0.97084640098594 + \overline{v_{k-1}} \cdot 0.00053758943283798 + \overline{v_{k-2}} \cdot (-0.32091470765556) + \overline{v_{k-3}} \cdot 0.97084640098594 + \overline{v_{k-1}} \cdot 0.00053758943283798 + \overline{v_{k-2}} \cdot (-0.32091470765556) + \overline{v_{k-3}} \cdot 0.97084640098594 + \overline{v_{k-1}} \cdot 0.00053758943283798 + \overline{v_{k-2}} \cdot (-0.32091470765556) + \overline{v_{k-3}} \cdot 0.97084640098594 + \overline{v_{k-2}} \cdot (-0.32091470765556) + \overline{v_{k-3}} \cdot 0.97084640098594 + \overline{v_{k-3}} \cdot 0.970840 + \overline{v_{k-3}} + \overline{v_{k-3}} \cdot 0.970840 + \overline{v_{k-3}} + \overline{v_{k-3}} \cdot
        + \overline{n_k} \cdot (-2.9941574018056) + \overline{n_{k-1}} \cdot (-0.46712568401221) + \overline{n_{k-3}} \cdot (-1.8116137105656)
        +\overline{t_k} \cdot 0.054856490528935 + \overline{t_{k-2}} \cdot 0.48579759317903 + \overline{t_{k-3}} \cdot -0.24774637606093
y = y + 0.015369878517688 \cdot \cos(s) - 0.0014170875474372 \cdot \sin(s)
s = \overline{v_k} \cdot (-0.23987681510562) + \overline{v_{k-1}} \cdot (-0.25593431278915) + \overline{v_{k-2}} \cdot 0.0019787299505214 + \overline{v_{k-3}} \cdot (-0.32541985863337) + \overline{v_{k-2}} \cdot 0.0019787299505214 + \overline{v_{k-3}} \cdot (-0.32541985863337) + \overline{v_{k-2}} \cdot 0.0019787299505214 + \overline{v_{k-3}} \cdot (-0.32541985863337) + \overline{v_{k-3}} \cdot (-0.32541985863337) + \overline{v_{k-3}} \cdot (-0.32541985863337) + \overline{v_{k-3}} \cdot (-0.32541985863337) + \overline{v_{k-3}} \cdot (-0.3254198586337) + \overline{v_{k-3}} \cdot (-0.32541985863337) + \overline{v_{k-3}} \cdot (-0.3254198586337) + \overline{v_{k-3}} \cdot (-0.325419858637) + \overline{v_{k-3}} \cdot (-0.325419858637) + \overline{v_{k-3}} \cdot (-0.325419858637) + \overline{v_{k-3}} \cdot (-0.325419858637) + \overline{v_{k-3}} \cdot (-0.32541985867) + \overline{v_{k-3}} \cdot (-0.32541985867) + \overline{v_{k-3}} \cdot (-0.32541985867) + \overline{v_{k-3}} \cdot (-0.3256867) + \overline{v_{k-3}} \cdot (-0.3256867) + \overline{v_{k-3}} \cdot (-0.
        +\overline{n_k} \cdot (-2.9560371696221) + \overline{n_{k-1}} \cdot (-0.34906715633717) + \overline{n_{k-3}} \cdot (-3.7363276022986)
        +\overline{t_k} \cdot 0.042673616217396 + \overline{t_{k-2}} \cdot (-0.58697902541369) + \overline{t_{k-3}} \cdot -0.7759755094146
y = y - 0.015786717443258 \cdot \cos(s) + 0.024975094967218 \cdot \sin(s)
+\overline{n_k} \cdot 0.96817936231753 + \overline{n_{k-1}} \cdot 0.016511460088508 + \overline{n_{k-3}} \cdot (-0.80685627363305)
        + \overline{t_k} \cdot (-1.4141167726755) + \overline{t_{k-2}} \cdot (-0.14414186371363) + \overline{t_{k-3}} \cdot -1.1413811739829
y = y + 0.03439862320363 \cdot \cos(s) - 0.046598080481382 \cdot \sin(s)
s = \overline{v_k} \cdot 0.36159338585778 + \overline{v_{k-1}} \cdot 0.024673785898007 + \overline{v_{k-2}} \cdot (-0.49530279421355) + \overline{v_{k-3}} \cdot (-0.53200062724239)
        +\overline{n_k} \cdot 4.7428418297513 + \overline{n_{k-1}} \cdot (-0.13520534322518) + \overline{n_{k-3}} \cdot 2.7194971849481
        +\overline{t_k} \cdot (-0.34157058625228) + \overline{t_{k-2}} \cdot (-0.14560613302904) + \overline{t_{k-3}} \cdot -1.3550265164725
y = y - 0.011518035023694 \cdot \cos(s) - 0.053273940541563 \cdot \sin(s)
+\overline{n_k} \cdot 1.8435442636642 + \overline{n_{k-1}} \cdot 0.13764671627122 + \overline{n_{k-3}} \cdot (-1.7369880310385)
        +\overline{t_k} \cdot (-0.67718098088346) + \overline{t_{k-2}} \cdot 0.96181819307071 + \overline{t_{k-3}} \cdot 0.90188716127572
y = y + 0.23288826713576 \cdot \cos(s) - 0.15672951801364 \cdot \sin(s)
s = \overline{v_k} \cdot 0.064598397316458 + \overline{v_{k-1}} \cdot (-0.096604519115184) + \overline{v_{k-2}} \cdot (-0.39600241189883) + \overline{v_{k-3}} \cdot 0.8208154068549136456 + \overline{v_{k-1}} \cdot (-0.096604519115184) + \overline{v_{k-2}} \cdot (-0.39600241189883) + \overline{v_{k-3}} \cdot 0.82081540685491364 + \overline{v_{k-3}} \cdot 0.820815406854914 + \overline{v_{k-3}} + \overline{v_{k-3}} \cdot 0.820815406854914 + \overline{v_{k-3}} \cdot 0.82081540684 + \overline{v_{k-3}} + \overline{v_{k-3}} \cdot 0.82081540684 + \overline{v_{k-3}} + \overline{v_{k-3}} \cdot 0.82081540684 + \overline{v_{k-3}} + \overline{v_{k-3}
        +\overline{n_k} \cdot 3.7967918536811 + \overline{n_{k-1}} \cdot (-0.32479462323413) + \overline{n_{k-3}} \cdot (-6.8163120661345)
        +\overline{t_k} \cdot (-0.66256830456833) + \overline{t_{k-2}} \cdot (-0.72268349097057) + \overline{t_{k-3}} \cdot -0.60484037951159
y = y - 0.0046388898142893 \cdot \cos(s) - 0.079687036388495 \cdot \sin(s)
s = \overline{v_k} \cdot 0.37445329094819 + \overline{v_{k-1}} \cdot (-0.363050810254) + \overline{v_{k-2}} \cdot (-0.85538049193332) + \overline{v_{k-3}} \cdot 0.52346497545624 + \overline{v_{k-3}} \cdot 0.5234649754562 + \overline{v_{k-3}} \cdot 0.52346647562 + \overline{v_{k-3}} + \overline{v_{k-3}} \cdot 0.52346647562 + \overline{v_{k-3}} + \overline{v_{
        +\overline{n_k} \cdot 4.1858898231664 + \overline{n_{k-1}} \cdot (-0.15817295606714) + \overline{n_{k-3}} \cdot (-6.0893988831619)
        +\overline{t_k} \cdot 0.45630187667385 + \overline{t_{k-2}} \cdot (-0.074689397657911) + \overline{t_{k-3}} \cdot -0.44773066097934
y = y + 0.044154822592607 \cdot \cos(s) - 0.13794930346985 \cdot \sin(s)
s = \overline{v_k} \cdot (-0.059317512967557) + \overline{v_{k-1}} \cdot (-0.11022537799313) + \overline{v_{k-2}} \cdot 0.31400317452795 + \overline{v_{k-3}} \cdot (-0.75274374233922)
        +\overline{n_k} \cdot 1.0373155190017 + \overline{n_{k-1}} \cdot 0.30714349808628 + \overline{n_{k-3}} \cdot (-3.5554839662073)
        + \overline{t_k} \cdot (-1.2221273756119) + \overline{t_{k-2}} \cdot 0.50864317961329 + \overline{t_{k-3}} \cdot -0.84515229970508
y = y - 0.060686607415732 \cdot \cos(s) - 0.088015554200766 \cdot \sin(s)
s = \overline{v_k} \cdot (-0.29244085118027) + \overline{v_{k-1}} \cdot (-0.019183333270204) + \overline{v_{k-2}} \cdot (-0.077483622043874) + \overline{v_{k-3}} \cdot (-1.0736630167229) + \overline{v_{k-1}} \cdot (-1.073663016729) + \overline{v_{k-1}} \cdot (-1.0736630167229) + \overline{v_{k-1}} \cdot (-1.0736630167229) + \overline{v_{k-1}} \cdot (-1.073663016729) + \overline{v_{k-1}} \cdot (-1.073663019)
```

```
40
```

```
+\overline{n_{k}} \cdot 3.04419549621 + \overline{n_{k-1}} \cdot (-0.11645011564443) + \overline{n_{k-3}} \cdot (-3.7448151043279)
        + \overline{t_k} \cdot (-1.0090715552592) + \overline{t_{k-2}} \cdot (-2.0064460721785) + \overline{t_{k-3}} \cdot -1.0847868318571
y = y + 0.064300654108802 \cdot \cos(s) + 0.025756630419533 \cdot \sin(s)
s = \overline{v_k} \cdot 0.20500545105685 + \overline{v_{k-1}} \cdot 0.042721643850222 + \overline{v_{k-2}} \cdot (-0.28239556672529) + \overline{v_{k-3}} \cdot 0.029533614880545556572529 + \overline{v_{k-3}} \cdot 0.02953361488054555672529 + \overline{v_{k-3}} \cdot 0.029533614880545555672529 + \overline{v_{k-3}} \cdot 0.029533614880545555672529 + \overline{v_{k-3}} \cdot 0.029533614880545555672529 + \overline{v_{k-3}} \cdot 0.02953361488054555672529 + \overline{v_{k-3}} \cdot 0.02953361488054555672529 + \overline{v_{k-3}} \cdot 0.029533614880545555672529 + \overline{v_{k-3}} \cdot 0.029533614880545555672529 + \overline{v_{k-3}} \cdot 0.02953361488055555672529 + \overline{v_{k-3}} \cdot 0.029536172529 + \overline{v_{k-3}} \cdot 0.02955672529 + \overline{v_{k-3}} \cdot 0.02955672529 + \overline{v_{k-3}} \cdot 0.02955672529 + \overline{v_{k-3}} \cdot 0.0295725729 + \overline{v_{k-3}} \cdot 0.0295729 + \overline{v_{k-3}} + \overline{v_{k-3}} \cdot 0.0295729 + \overline{v_{k-3}} + 
        + \overline{n_k} \cdot (-0.50155646564908) + \overline{n_{k-1}} \cdot (-0.17524499316815) + \overline{n_{k-3}} \cdot 5.6667285838448
        + \overline{t_k} \cdot 0.24892316862687 + \overline{t_{k-2}} \cdot (-0.57378696284797) + \overline{t_{k-3}} \cdot 1.6207438609699
y = y + 0.053651372132957 \cdot \cos(s) - 0.019255348978032 \cdot \sin(s)
s = \overline{v_k} \cdot 0.80835434001989 + \overline{v_{k-1}} \cdot 0.033730865058327 + \overline{v_{k-2}} \cdot (-0.36192000465059) + \overline{v_{k-3}} \cdot 0.068972098703966 + \overline{v_{k-1}} \cdot 0.033730865058327 + \overline{v_{k-2}} \cdot (-0.36192000465059) + \overline{v_{k-3}} \cdot 0.068972098703966 + \overline{v_{k-3}} \cdot 0.06897209870986 + \overline{v_{k-3}} \cdot 0.0689720987086 + \overline{v_{k-3}} \cdot 0.0689720886 + \overline{v_{k-3}} \cdot 0.06897208987086 + \overline{v_{k-3}} +
        + \overline{n_k} \cdot 0.39392332382431 + \overline{n_{k-1}} \cdot 0.02545045216391 + \overline{n_{k-3}} \cdot 1.8776375750048
        +\overline{t_k} \cdot 0.84579939266458 + \overline{t_{k-2}} \cdot (-0.83045785788514) + \overline{t_{k-3}} \cdot -0.48607999231105
y = y - 0.11951754174837 \cdot \cos(s) - 0.015213137309564 \cdot \sin(s)
s = \overline{v_k} \cdot 0.61621830446052 + \overline{v_{k-1}} \cdot (-0.20213981234134) + \overline{v_{k-2}} \cdot (-0.68587765032013) + \overline{v_{k-3}} \cdot (-0.16699261687744) + \overline{v_{k-1}} \cdot (-0.166992676744) + \overline{v_{k-1}} \cdot (-0.166992676744) + \overline{v_{k-1}} \cdot (-0.1669
        +\overline{n_k} \cdot 0.57880370456389 + \overline{n_{k-1}} \cdot (-0.097281575761222) + \overline{n_{k-3}} \cdot (-0.10123488308088)
        +\overline{t_k} \cdot (-0.65262972664406) + \overline{t_{k-2}} \cdot (-0.77807867134149) + \overline{t_{k-3}} \cdot 0.43874433329463
y = y + 0.67897256508403 \cdot \cos(s) + 0.45842360791261 \cdot \sin(s)
+\overline{n_k} \cdot 9.004546581274 + \overline{n_{k-1}} \cdot (-0.023021945093869) + \overline{n_{k-3}} \cdot (-8.0358050609837)
        +\overline{t_k} \cdot 0.070269407451441 + \overline{t_{k-2}} \cdot (-0.17145826222352) + \overline{t_{k-3}} \cdot 0.23371762786191
y = y - 0.11558159654724 \cdot \cos(s) + 0.1280981152627 \cdot \sin(s)
s = \overline{v_k} \cdot 0.061123532802879 + \overline{v_{k-1}} \cdot 0.31117935807833 + \overline{v_{k-2}} \cdot (-0.042175847334849) + \overline{v_{k-3}} \cdot 1.0643277928174
        +\overline{n_k} \cdot 3.571742118105 + \overline{n_{k-1}} \cdot 0.060501661631117 + \overline{n_{k-3}} \cdot (-3.1048698462113)
        +\overline{t_k} \cdot 0.40682378280127 + \overline{t_{k-2}} \cdot 0.83377672510518 + \overline{t_{k-3}} \cdot -1.0219143195115
y = y + 0.12748200297507 \cdot \cos(s) + 0.049135256473724 \cdot \sin(s)
s = \overline{v_k} \cdot (-0.44209301626502) + \overline{v_{k-1}} \cdot 0.054516649430299 + \overline{v_{k-2}} \cdot (-0.71758192434574) + \overline{v_{k-3}} \cdot 0.69285987658271 + \overline{v_{k-1}} \cdot 0.054516649430299 + \overline{v_{k-2}} \cdot (-0.71758192434574) + \overline{v_{k-3}} \cdot 0.69285987658271 + \overline{v_{k-3}} \cdot 0.6928598765877 + \overline{v_{k-3}} \cdot 0.6928598765877 + \overline{v_{k-3}} \cdot 0.6928768787 + \overline{v_{k-3}} \cdot 0.692876878 + \overline{v_{k-3}} \cdot 0.6928787 + \overline{v_{k-3}} \cdot 0.69287878 + \overline{v_{k-3}} \cdot 0.6928787 + \overline{v_{k-3}} \cdot 0.69287878 + \overline{v_{k-3}} \cdot 0.6928787 + \overline{v_{k-3}} \cdot 0.69287
        +\overline{n_k} \cdot (-1.9573420448319) + \overline{n_{k-1}} \cdot 0.37990622043178 + \overline{n_{k-3}} \cdot (-2.4086154903417)
        + \overline{t_k} \cdot (-0.31509319788408) + \overline{t_{k-2}} \cdot 0.91215670154238 + \overline{t_{k-3}} \cdot -0.40144522153246
y = y - 0.034712965813719 \cdot \cos(s) + 0.046483858820691 \cdot \sin(s)
s = \overline{v_k} \cdot (-0.8115922537416) + \overline{v_{k-1}} \cdot 0.015683113181554 + \overline{v_{k-2}} \cdot 0.041448036256392 + \overline{v_{k-3}} \cdot (-0.58974637492163) + \overline{v_{k-1}} \cdot (-0.58974637492637492) + \overline{v_{k-1}} \cdot (-0.589746374927492) + \overline{v_{k-1}} \cdot (-0.5897463749274929749749297497492) + \overline{v_{k-1}} \cdot (-0.589746749749749749749749749749749749
        +\overline{n_k} \cdot 1.0023351224226 + \overline{n_{k-1}} \cdot (-0.10293406857145) + \overline{n_{k-3}} \cdot (-0.81923159078529)
        +\overline{t_k} \cdot (-1.0525319967428) + \overline{t_{k-2}} \cdot (-0.4659667165728) + \overline{t_{k-3}} \cdot -1.2676270486531
y = y - 0.068291348633799 \cdot \cos(s) + 0.077118109718707 \cdot \sin(s)
s = \overline{v_k} \cdot (-0.6870714685788) + \overline{v_{k-1}} \cdot (-0.16954182644662) + \overline{v_{k-2}} \cdot (-0.15518803300695) + \overline{v_{k-3}} \cdot (-0.10882766625271)
        + \overline{n_k} \cdot 0.95457462902051 + \overline{n_{k-1}} \cdot (-0.23744205001861) + \overline{n_{k-3}} \cdot (-0.36616055202298)
        +\overline{t_k} \cdot 0.3541862497669 + \overline{t_{k-2}} \cdot 0.057071813041939 + \overline{t_{k-3}} \cdot -0.18828258229724
y = y - 0.12766999274979 \cdot \cos(s) + 0.37594579379313 \cdot \sin(s)
s = \overline{v_k} \cdot (-1.2233133350886) + \overline{v_{k-1}} \cdot 0.2818169111056 + \overline{v_{k-2}} \cdot 0.68768773694539 + \overline{v_{k-3}} \cdot 0.302284491299922 + \overline{v_{k-1}} \cdot 0.2818169111056 + \overline{v_{k-2}} \cdot 0.68768773694539 + \overline{v_{k-3}} \cdot 0.30228449129992 + \overline{v_{k-3}} \cdot 0.302849 + \overline{v_{k-3}} \cdot 0.3028
        +\overline{n_k} \cdot 2.9491625036004 + \overline{n_{k-1}} \cdot 0.021740132213148 + \overline{n_{k-3}} \cdot (-0.78981562725561)
        +\overline{t_{k}} \cdot (-1.1797429142248) + \overline{t_{k-2}} \cdot (-1.3043266779761) + \overline{t_{k-3}} \cdot 0.27035547879731
y = y - 0.0043180756877553 \cdot \cos(s) - 0.039611362195905 \cdot \sin(s)
s = \overline{v_k} \cdot 0.40396480218111 + \overline{v_{k-1}} \cdot 0.036748442602898 + \overline{v_{k-2}} \cdot (-0.61937693804835) + \overline{v_{k-3}} \cdot 0.27402193978315
        +\overline{n_k} \cdot (-1.7842147913316) + \overline{n_{k-1}} \cdot 0.18969225643528 + \overline{n_{k-3}} \cdot 2.5576465009336
        +\overline{t_k} \cdot (-0.15063584259683) + \overline{t_{k-2}} \cdot (-2.0517360876039) + \overline{t_{k-3}} \cdot 1.775081107002
y = y + 0.020784074404751 \cdot \cos(s) - 0.10852650573083 \cdot \sin(s)
s = \overline{v_k} \cdot 0.4028289598915 + \overline{v_{k-1}} \cdot (-0.073175411728252) + \overline{v_{k-2}} \cdot (-0.53458882076387) + \overline{v_{k-3}} \cdot 0.29728563312547
        +\overline{n_k} \cdot 0.62698706643598 + \overline{n_{k-1}} \cdot (-0.1625781539619) + \overline{n_{k-3}} \cdot (-0.17510801055693)
        +\overline{t_k} \cdot 0.51199125506705 + \overline{t_{k-2}} \cdot 0.54716019643085 + \overline{t_{k-3}} \cdot -1.3632242063645
y = y + 0.3427433447271 \cdot \cos(s) + 0.29556700908644 \cdot \sin(s)
s = \overline{v_k} \cdot 0.24719249279029 + \overline{v_{k-1}} \cdot 0.53888175734965 + \overline{v_{k-2}} \cdot 0.82640950274578 + \overline{v_{k-3}} \cdot 0.77593890535894
```

```
41
```

```
+\overline{n_k} \cdot (-1.4871335430835) + \overline{n_{k-1}} \cdot (0.063923384775276 + \overline{n_{k-3}} \cdot (-1.4823186298831))
        + \overline{t_k} \cdot 0.45828293578681 + \overline{t_{k-2}} \cdot 0.61353634209822 + \overline{t_{k-3}} \cdot -0.030632200465192
y = y - 0.079967881764442 \cdot \cos(s) - 0.039971495234953 \cdot \sin(s)
s = \overline{v_k} \cdot 0.012422692796249 + \overline{v_{k-1}} \cdot 0.28588048766519 + \overline{v_{k-2}} \cdot (-0.14705908711552) + \overline{v_{k-3}} \cdot 1.034797328362553 + \overline{v_{k-3}} \cdot 1.03479732836253 + \overline{v_{k-3}} \cdot 1.03479732836253 + \overline{v_{k-3}} \cdot 1.034797328362553 + \overline{v_{k-3}} \cdot 1.03479732836253 + \overline{v_{k-3}} \cdot 1.0347973283625 + \overline{v_{k-3}} \cdot 1.0347973283625 + \overline{v_{k-3}} \cdot 1.0347973283625 + \overline{v_{k-3}} \cdot 1.0347973283 + \overline{v_{k-3}} \cdot 1.03479783 + \overline{v_{k-3}}
        +\overline{n_k} \cdot (-3.0289662397224) + \overline{n_{k-1}} \cdot (-0.21657919993359) + \overline{n_{k-3}} \cdot (-3.0576659047943)
        +\overline{t_k} \cdot (-0.52152583763585) + \overline{t_{k-2}} \cdot 0.60779451482956 + \overline{t_{k-3}} \cdot 1.5724457442509
y = y + 0.016197643889979 \cdot \cos(s) - 0.02311509558311 \cdot \sin(s)
s = \overline{v_k} \cdot (-0.61141511700201) + \overline{v_{k-1}} \cdot 0.13290626223625 + \overline{v_{k-2}} \cdot 0.095219977256908 + \overline{v_{k-3}} \cdot (-0.14657309929045) + \overline{v_{k-3}} \cdot (-0.1465730929045) + \overline{v_{k-3}} \cdot (-0.14657309045) + \overline{v_{k-
        +\overline{n_k} \cdot (-4.1277646553299) + \overline{n_{k-1}} \cdot 0.11068453286229 + \overline{n_{k-3}} \cdot 2.8747029628855
        +\overline{t_k} \cdot (-0.54215387567982) + \overline{t_{k-2}} \cdot (-0.45116706073738) + \overline{t_{k-3}} \cdot 1.7741546185254
y = y - 0.040138849880116 \cdot \cos(s) + 0.074962524125227 \cdot \sin(s)
s = \overline{v_k} \cdot (-0.39107551291792) + \overline{v_{k-1}} \cdot 0.12274660608723 + \overline{v_{k-2}} \cdot (-0.60178277343316) + \overline{v_{k-3}} \cdot 0.660265914727223 + \overline{v_{k-3}} \cdot 0.66026591472723 + \overline{v_{k-3}} \cdot 0.66026591472723 + \overline{v_{k-3}} \cdot 0.660265914727223 + \overline{v_{k-3}} \cdot 0.66026591472723 + \overline{v_{k-3}} \cdot 0.660265914723 + \overline{v_{k-3}} \cdot 0.660265914 + \overline{v_{k-3}} \cdot 0.660265914 + \overline{v_{k-3}} \cdot 0.660265914723 + \overline{v_{k-3}} \cdot 0.660265914 + \overline{v_{k-3}} + \overline{v_{k-3}} \cdot 0.660265914 + \overline{v_{
        +\overline{n_k} \cdot 1.5156204231173 + \overline{n_{k-1}} \cdot (-0.010184729966952) + \overline{n_{k-3}} \cdot (-1.8673434534205)
        +\overline{t_k} \cdot 0.28893976397337 + \overline{t_{k-2}} \cdot (-0.77075294468846) + \overline{t_{k-3}} \cdot -0.19924946508226
y = y - 0.20336766861947 \cdot \cos(s) + 0.33595325035672 \cdot \sin(s)
s = \overline{v_k} \cdot 0.013413509884823 + \overline{v_{k-1}} \cdot 0.040304867605146 + \overline{v_{k-2}} \cdot 0.79704844922216 + \overline{v_{k-3}} \cdot 0.83154542377705
        + \overline{n_k} \cdot 0.14268370176646 + \overline{n_{k-1}} \cdot 0.11559116505276 + \overline{n_{k-3}} \cdot 1.9640395532104
        +\overline{t_k} \cdot 1.38891577714 + \overline{t_{k-2}} \cdot 0.34927172570989 + \overline{t_{k-3}} \cdot 0.46568732037223
y = y + 0.069177423378979 \cdot \cos(s) - 0.061434451343931 \cdot \sin(s)
s = \overline{v_k} \cdot 0.23627975818342 + \overline{v_{k-1}} \cdot 0.026179118145544 + \overline{v_{k-2}} \cdot (-0.43496460935533) + \overline{v_{k-3}} \cdot (-0.2957285364787)
        +\overline{n_k} \cdot 0.8359053206001 + \overline{n_{k-1}} \cdot (-0.13529122795089) + \overline{n_{k-3}} \cdot (-0.59076809851459)
        +\overline{t_k} \cdot (-0.31742811991633) + \overline{t_{k-2}} \cdot (-1.5477420509238) + \overline{t_{k-3}} \cdot 0.5490837993564
y = y + 3.0717135720378 \cdot \cos(s) + 0.42595342511833 \cdot \sin(s)
+ \overline{n_k} \cdot 2.6503599150371 + \overline{n_{k-1}} \cdot (-0.18131623386889) + \overline{n_{k-3}} \cdot 3.0719027772353
        + \overline{t_k} \cdot 0.24558608715437 + \overline{t_{k-2}} \cdot 0.90474113435491 + \overline{t_{k-3}} \cdot -1.4636261033049
y = y + 0.025265155820038 \cdot \cos(s) + 0.0082123072262535 \cdot \sin(s)
s = \overline{v_k} \cdot 0.25459319593585 + \overline{v_{k-1}} \cdot (-0.388183457583) + \overline{v_{k-2}} \cdot (-0.57560753449426) + \overline{v_{k-3}} \cdot 0.076838701081425 + \overline{v_{k-3}} \cdot 0.0768870 + \overline{v_{k-3}} \cdot 0.076870 + \overline{v_{k-3}} + \overline{v_{k-3}} \cdot 0.076870 + \overline{v_{k-3}} + \overline{v_{k-3}
        +\overline{n_k} \cdot 2.100720398664 + \overline{n_{k-1}} \cdot (-0.099082438310629) + \overline{n_{k-3}} \cdot 0.58133229208003
        +\overline{t_k} \cdot (-0.016242740362897) + \overline{t_{k-2}} \cdot 1.1969145539546 + \overline{t_{k-3}} \cdot -2.6154766617621
y = y - 0.055206719748503 \cdot \cos(s) - 0.037797398860482 \cdot \sin(s)
s = \overline{v_k} \cdot (-0.25188182923633) + \overline{v_{k-1}} \cdot (-0.18007007905242) + \overline{v_{k-2}} \cdot (-0.36475152983176) + \overline{v_{k-3}} \cdot (-0.087203328561246) + \overline{v_{k-3}} \cdot (-0.0872036) + \overline{v_{k-3}} \cdot (-0.087206) + \overline{v_{k-3}} \cdot (-
        +\overline{n_k} \cdot 0.48076813999135 + \overline{n_{k-1}} \cdot (-0.17766311279376) + \overline{n_{k-3}} \cdot 1.688345899356
        +\overline{t_k} \cdot (-0.096706131852119) + \overline{t_{k-2}} \cdot (-0.14158435712413) + \overline{t_{k-3}} \cdot -0.29487491948705
y = y - 0.03430882993683 \cdot \cos(s) + 0.15894107821953 \cdot \sin(s)
+\overline{n_k} \cdot 2.2325772254501 + \overline{n_{k-1}} \cdot (-0.13769785324422) + \overline{n_{k-3}} \cdot (-3.8766768620419)
        +\overline{t_k} \cdot (-0.041222843424161) + \overline{t_{k-2}} \cdot (-0.27890131495352) + \overline{t_{k-3}} \cdot 0.19552807997064
y = y + 0.040853423247748 \cdot \cos(s) + 0.026081877370598 \cdot \sin(s)
s = \overline{v_k} \cdot 1.0486970586256 + \overline{v_{k-1}} \cdot 0.58480202365134 + \overline{v_{k-2}} \cdot 0.19761511597858 + \overline{v_{k-3}} \cdot (-0.48318636514403)
        + \overline{n_k} \cdot 2.1692622059488 + \overline{n_{k-1}} \cdot 0.104324832837 + \overline{n_{k-3}} \cdot 3.0013041490242
        +\overline{t_k} \cdot (-0.0013034081387521) + \overline{t_{k-2}} \cdot (-0.2755002819141) + \overline{t_{k-3}} \cdot -1.5566669526027
y = y - 0.0013882997029764 \cdot \cos(s) - 0.015511807781405 \cdot \sin(s)
s = \overline{v_k} \cdot (-0.31386081002059) + \overline{v_{k-1}} \cdot 0.1293020499412 + \overline{v_{k-2}} \cdot 0.11529795460325 + \overline{v_{k-3}} \cdot (-0.24822392526695)
        +\overline{n_k} \cdot (-3.3160561798488) + \overline{n_{k-1}} \cdot 0.44706491421305 + \overline{n_{k-3}} \cdot (-1.8294190352312)
        +\overline{t_k} \cdot (-0.053453033705414) + \overline{t_{k-2}} \cdot (-0.49280245287429) + \overline{t_{k-3}} \cdot 0.19694055980245
y = y - 0.060980637003501 \cdot \cos(s) + 0.14055568329736 \cdot \sin(s)
s = \overline{v_k} \cdot 0.25994500139995 + \overline{v_{k-1}} \cdot (-0.078939580699695) + \overline{v_{k-2}} \cdot (-0.01494390554366) + \overline{v_{k-3}} \cdot 0.47595755604079 + 0.01494390554366) + 0.01494390554366) + 0.01494390554366) + 0.01494390554366) + 0.01494390554366) + 0.01494390554366) + 0.01494390554366) + 0.01494390554366) + 0.01494390554366) + 0.01494390554366) + 0.01494390554366) + 0.01494390554366) + 0.01494390554366) + 0.01494390554366) + 0.01494390554366) + 0.01494390554366) + 0.01494390554366) + 0.01494390554366) + 0.01494390554366) + 0.01494390554366) + 0.01494390554366) + 0.01494390554366) + 0.01494390554366) + 0.01494390554366) + 0.01494390554366) + 0.01494390554366) + 0.01494390554366) + 0.01494390554366) + 0.01494390554366) + 0.01494390554366) + 0.01494390554366) + 0.01494390554366) + 0.01494390554366) + 0.01494390554366) + 0.01494390554366) + 0.001494390554366) + 0.001494390554366) + 0.001494390554366) + 0.001494390554366) + 0.001494390554366) + 0.001494390554366) + 0.00149439055466 + 0.001494566 + 0.00149466 + 0.00149466 + 0.0014966 + 0.0014966 + 0.0014966 + 0.0014966 + 0.0014966 + 0.0014966 + 0.0014966 + 0.001496 + 0.001496 + 0.001496 + 0.001496 + 0.001496 + 0.001496 + 0.001496 + 0.001496 + 0.001496 + 0.001496 + 0.001496 + 0.001496 + 0.001496 + 0.001496 + 0.001496 + 0.001496 + 0.001496 + 0.001496 + 0.001496 + 0.001496 + 0.001496 + 0.001496 + 0.001496 + 0.001496 + 0.001496 + 0.001496 + 0.001496 + 0.001496 + 0.001496 + 0.001496 + 0.001496 + 0.001496 + 0.001496 + 0.001496 + 0.001496 + 0.001496 + 0.001496 + 0.001496 + 0.001496 + 0.001496 + 0.001496 + 0.001496 + 0.001496 + 0.001496 + 0.001496 + 0.001496 + 0.001496 + 0.001496 + 0.001496 + 0.001496 + 0.001496 + 0.001496 + 0.001496 + 0.001496 + 0.001496 + 0.001496 + 0.001496 + 0.001496 + 0.001496 + 0.001496 + 0.001496 + 0.001496 + 0.001496 + 0.001496 + 0.001496 + 0.001496 + 0.001496 + 0.001496 + 0.001496 + 0.001496 + 0.001496 + 0.001496 + 0.001496 + 0.001496 + 0.001496 + 0.001496 + 0.001496 + 0.001496 + 0.001496 + 0.001496 + 0.001496 + 0.001496 + 0.001496 + 0.001496 + 0.001496 + 0.001
```

```
42
```

```
+\overline{n_k} \cdot 0.81351882927992 + \overline{n_{k-1}} \cdot 0.071500271326471 + \overline{n_{k-3}} \cdot (-0.55798198062438)
        + \overline{t_k} \cdot (-1.1381046703675) + \overline{t_{k-2}} \cdot (-1.0426145502673) + \overline{t_{k-3}} \cdot -0.593399190027875 + \overline{t_{k-3}} \cdot -0.5933915 + \overline{t_{k-3}} + \overline{t_{k-3}} \cdot -0.593395 + \overline{t_{k-3}} + \overline{t_{k-3}} + \overline{t_{k-3}} + \overline{t_{
y = y - 0.089029068082855 \cdot \cos(s) + 0.004576124468916 \cdot \sin(s)
s = \overline{v_k} \cdot (-0.73157058341543) + \overline{v_{k-1}} \cdot 0.3700308214291 + \overline{v_{k-2}} \cdot 0.33500770801749 + \overline{v_{k-3}} \cdot 0.0180241879314522 + 0.0180241879314522 + 0.0180241879314522 + 0.0180241879314522 + 0.0180241879314522 + 0.0180241879314522 + 0.0180241879314522 + 0.0180241879314522 + 0.0180241879314522 + 0.0180241879314522 + 0.0180241879314522 + 0.0180241879314522 + 0.0180241879314522 + 0.0180241879314522 + 0.0180241879314522 + 0.0180241879314522 + 0.0180241879314522 + 0.0180241879314522 + 0.0180241879314522 + 0.0180241879314522 + 0.0180241879314522 + 0.0180241879314522 + 0.0180241879314522 + 0.0180241879314522 + 0.0180241879314522 + 0.0180241879314522 + 0.0180241879314522 + 0.0180241879314522 + 0.0180241879314522 + 0.0180241879314522 + 0.0180241879314522 + 0.0180241879314522 + 0.0180241879314522 + 0.0180241879314522 + 0.018024187931452 + 0.018024187931452 + 0.018024187931452 + 0.018024187931452 + 0.018024187931452 + 0.01802418793 + 0.018024187931452 + 0.01802418793 + 0.01802418793 + 0.01802418793 + 0.01802418793 + 0.01802418793 + 0.01802418793 + 0.01802418793 + 0.01802418793 + 0.01802418793 + 0.01802418793 + 0.0180248 + 0.018024 + 0.0180248 + 0.0180248 + 0.0180248 + 0.0180248 + 0.0180248 + 0.0180248 + 0.0180248 + 0.0180248 + 0.0180248 + 0.0180248 + 0.0180248 + 0.0180248 + 0.0180248 + 0.0180248 + 0.0180248 + 0.0180248 + 0.0180248 + 0.0180248 + 0.0180248 + 0.0180248 + 0.0180248 + 0.0180248 + 0.0180248 + 0.0180248 + 0.0180248 + 0.0180248 + 0.0180248 + 0.0180248 + 0.0180248 + 0.0180248 + 0.0180248 + 0.0180248 + 0.0180248 + 0.018028 + 0.018028 + 0.018028 + 0.018028 + 0.018028 + 0.018028 + 0.018028 + 0.018028 + 0.018028 + 0.018028 + 0.018028 + 0.018028 + 0.018028 + 0.018028 + 0.018028 + 0.018028 + 0.018028 + 0.018028 + 0.018028 + 0.018028 + 0.018028 + 0.018028 + 0.018028 + 0.018028 + 0.018028 + 0.018028 + 0.018028 + 0.018028 + 0.018028 + 0.018028 + 0.018028 + 0.018028 + 0.018028 + 0.018028 + 0.018028 + 0.018028 + 0.018028 + 0.018028 + 0.018028 + 0.018028 + 0.018028 + 0.018028 + 0.018028 + 0.018028 + 0.018028 + 0.018028 
        + \overline{n_k} \cdot 1.2205331546415 + \overline{n_{k-1}} \cdot (-0.18169028160815) + \overline{n_{k-3}} \cdot (-4.4857174787933)
        +\overline{t_k} \cdot (-0.75684286937228) + \overline{t_{k-2}} \cdot 0.34485953827102 + \overline{t_{k-3}} \cdot 0.085304783163633
y = y + 0.085377058203667 \cdot \cos(s) + 0.031528621633092 \cdot \sin(s)
s = \overline{v_k} \cdot (-0.15242786643233) + \overline{v_{k-1}} \cdot 0.0025867522449353 + \overline{v_{k-2}} \cdot 0.44500713480761 + \overline{v_{k-3}} \cdot (-0.79318481758384)) + \overline{v_{k-1}} \cdot 0.0025867522449353 + \overline{v_{k-2}} \cdot 0.44500713480761 + \overline{v_{k-3}} \cdot (-0.79318481758384)) + \overline{v_{k-3}} \cdot (-0.79318481758384) + \overline{v_{k-3}} \cdot (-0.7931848175884) + \overline{v_{k-3}} \cdot (-0.79318481758884) + \overline{v_{k-3}} \cdot (-0.793184817588886) + \overline{v_{k-3
        +\overline{n_k} \cdot (-1.7823408419956) + \overline{n_{k-1}} \cdot 0.20269196179305 + \overline{n_{k-3}} \cdot (-4.8894343557039)
        +\overline{t_k} \cdot 0.65510375537264 + \overline{t_{k-2}} \cdot 0.80417195998693 + \overline{t_{k-3}} \cdot 0.8577866112518
y = y + 0.014358954022024 \cdot \cos(s) + 0.029772391811455 \cdot \sin(s)
s = \overline{v_k} \cdot (-0.063928130376962) + \overline{v_{k-1}} \cdot (-0.0046039198715692) + \overline{v_{k-2}} \cdot 0.67747500772939 + \overline{v_{k-3}} \cdot 0.43190885676114 + 0.00146039198715692) + \overline{v_{k-2}} \cdot 0.67747500772939 + \overline{v_{k-3}} \cdot 0.43190885676114 + 0.00146039198715692) + 0.00146039198715692) + 0.00146039198715692) + 0.00146039198715692) + 0.00146039198715692) + 0.00146039198715692) + 0.00146039198715692) + 0.00146039198715692) + 0.00146039198715692) + 0.00146039198715692) + 0.00146039198715692) + 0.00146039198715692) + 0.00146039198715692) + 0.00146039198715692) + 0.00146039198715692) + 0.00146039198715692) + 0.00146039198715692) + 0.00146039198715692) + 0.00146039198715692) + 0.00146039198715692) + 0.00146039198715692) + 0.00146039198715692) + 0.00146039198715692) + 0.00146039198715692) + 0.00146039198715692) + 0.00146039198715692) + 0.00146039198715692) + 0.00146039198715692) + 0.00146039198715692) + 0.00146039198715692) + 0.00146039198715692) + 0.00146039198715692) + 0.00146039198715692) + 0.00146039198715692) + 0.00146039198715692) + 0.00146039198715692) + 0.00146039198715692) + 0.00146039198715692
        +\overline{n_k} \cdot 0.91902505388909 + \overline{n_{k-1}} \cdot 0.20261839326194 + \overline{n_{k-3}} \cdot (-2.7174511895402)
        +\overline{t_k} \cdot 0.62376436068261 + \overline{t_{k-2}} \cdot (-1.5480884497021) + \overline{t_{k-3}} \cdot -1.9334713339308
y = y + 0.00092096943883582 \cdot \cos(s) + 0.051218065835908 \cdot \sin(s)
+ \overline{n_k} \cdot 1.6460486822933 + \overline{n_{k-1}} \cdot 0.11904629785382 + \overline{n_{k-3}} \cdot 4.4526474812372
        +\overline{t_k} \cdot (-1.2874473677698) + \overline{t_{k-2}} \cdot (-0.53353562411878) + \overline{t_{k-3}} \cdot -0.94954520859861
y = y + 0.0041032472616334 \cdot \cos(s) + 0.026064196886314 \cdot \sin(s)
s = \overline{v_k} \cdot (-0.11381273673559) + \overline{v_{k-1}} \cdot (-0.11309789711385) + \overline{v_{k-2}} \cdot 0.40577937398995 + \overline{v_{k-3}} \cdot (-0.60012174166095)
        +\overline{n_k} \cdot (-3.0754731732655) + \overline{n_{k-1}} \cdot 0.00059941618785972 + \overline{n_{k-3}} \cdot (-2.255890362792)
        +\overline{t_k} \cdot (-0.22475924599207) + \overline{t_{k-2}} \cdot (-0.37080176484437) + \overline{t_{k-3}} \cdot 0.24450911270488
y = y - 0.037312990607426 \cdot \cos(s) - 0.13923789452907 \cdot \sin(s)
s = \overline{v_k} \cdot 0.73311134921818 + \overline{v_{k-1}} \cdot 0.30884254753799 + \overline{v_{k-2}} \cdot 0.19912824792272 + \overline{v_{k-3}} \cdot 0.47867765355674
        +\overline{n_k} \cdot (-9.9376866939528) + \overline{n_{k-1}} \cdot (-0.26458859522512) + \overline{n_{k-3}} \cdot (-3.4585407939256)
        + \overline{t_k} \cdot (-0.64018780183579) + \overline{t_{k-2}} \cdot 0.87941998857369 + \overline{t_{k-3}} \cdot -1.1364026640412
y = y - 0.0080843906837836 \cdot \cos(s) + 0.0085226826746696 \cdot \sin(s)
+\overline{n_k} \cdot (-4.6126095589984) + \overline{n_{k-1}} \cdot 0.12580729209152 + \overline{n_{k-3}} \cdot 0.61363369687333
        +\overline{t_k} \cdot (-0.24884677386098) + \overline{t_{k-2}} \cdot (-0.65843414165576) + \overline{t_{k-3}} \cdot -2.2102908294502
y = y + 0.015989293279952 \cdot \cos(s) - 0.012531332785732 \cdot \sin(s)
s = \overline{v_k} \cdot (-0.32634568173872) + \overline{v_{k-1}} \cdot 0.041571313604241 + \overline{v_{k-2}} \cdot (-0.76226551693684) + \overline{v_{k-3}} \cdot (-0.059375361674349)
        + \overline{n_k} \cdot 3.5742752522233 + \overline{n_{k-1}} \cdot (-0.14970045182107) + \overline{n_{k-3}} \cdot 0.97835294350369
        +\overline{t_k} \cdot 0.10905628141524 + \overline{t_{k-2}} \cdot 0.23364474393908 + \overline{t_{k-3}} \cdot 0.94102444425663
y = y - 0.0064939405986199 \cdot \cos(s) - 0.046195210898848 \cdot \sin(s)
s = \overline{v_k} \cdot (-0.89739581078345) + \overline{v_{k-1}} \cdot 0.14111364565511 + \overline{v_{k-2}} \cdot (-0.29049561000264) + \overline{v_{k-3}} \cdot (-0.23732677579395)
        + \overline{n_k} \cdot 0.73573877375747 + \overline{n_{k-1}} \cdot 0.20717826702202 + \overline{n_{k-3}} \cdot 1.0510327826059
        +\overline{t_k} \cdot (-1.89027936533) + \overline{t_{k-2}} \cdot 0.98497827877588 + \overline{t_{k-3}} \cdot -1.361749264021
y = y + 0.040109282095949 \cdot \cos(s) + 0.034693150867751 \cdot \sin(s)
s = \overline{v_k} \cdot (-0.5826919870097) + \overline{v_{k-1}} \cdot 0.021842676690041 + \overline{v_{k-2}} \cdot (-0.48892035358605) + \overline{v_{k-3}} \cdot 0.63536266921571 + \overline{v_{k-3}} \cdot 0.6353626921571 + \overline{v_{k-3}} \cdot 0.6353626921 + \overline{v_{k-3}} + \overline{v_{k-3}} \cdot 0.6353626921 + \overline{v_{k-3}} + \overline{v_{k-3}} \cdot 0.6353626921 + \overline{v_{k-3}} +
        +\overline{n_k} \cdot 4.1600250518594 + \overline{n_{k-1}} \cdot 0.25507730526919 + \overline{n_{k-3}} \cdot (-2.2829257029429)
        +\overline{t_k} \cdot (-1.1224303280368) + \overline{t_{k-2}} \cdot (-0.39902675894711) + \overline{t_{k-3}} \cdot -1.0826638376451
y = y - 0.039981510039405 \cdot \cos(s) - 0.017204146455158 \cdot \sin(s)
s = \overline{v_k} \cdot 0.030230176956927 + \overline{v_{k-1}} \cdot (-0.296730661779) + \overline{v_{k-2}} \cdot 0.011517022440393 + \overline{v_{k-3}} \cdot 0.05518750880541779 + \overline{v_{k-1}} \cdot (-0.296730661779) + \overline{v_{k-2}} \cdot 0.011517022440393 + \overline{v_{k-3}} \cdot 0.05518750880541779 + \overline{v_{k-3}} \cdot 0.0551875088054179 + \overline{v_{k-3}} \cdot 0.0551875089 + \overline{v_{k-3}} \cdot 0.0551875088054179 + \overline{v_{k-3}} + \overline{v_{k-3}} \cdot 0.0551875088054179 + \overline{v_{k-3}} + \overline{v_{k-3}} + \overline{v_{k-3}} + \overline{v_{k-3}} + \overline{v_{k-3}} + \overline{v_{k-3}} + \overline{v_{k-3}
        +\overline{n_k} \cdot (-1.9566404265983) + \overline{n_{k-1}} \cdot 0.077188842592816 + \overline{n_{k-3}} \cdot 2.068856413021
        +\overline{t_k} \cdot 1.1795985503023 + \overline{t_{k-2}} \cdot 0.68331050991756 + \overline{t_{k-3}} \cdot 2.7860010644792
y = y - 0.058584871580974 \cdot \cos(s) - 0.017393943656854 \cdot \sin(s)
s = \overline{v_k} \cdot 0.31822709333089 + \overline{v_{k-1}} \cdot (-0.014271464298613) + \overline{v_{k-2}} \cdot 0.70535523626635 + \overline{v_{k-3}} \cdot 0.2742032039563) + \overline{v_{k-1}} \cdot (-0.014271464298613) + \overline{v_{k-2}} \cdot 0.70535523626635 + \overline{v_{k-3}} \cdot 0.2742032039563) + \overline{v_{k-1}} \cdot (-0.014271464298613) + \overline{v_{k-2}} \cdot 0.70535523626635 + \overline{v_{k-3}} \cdot 0.2742032039563) + \overline{v_{k-1}} \cdot (-0.014271464298613) + \overline{v_{k-2}} \cdot 0.70535523626635 + \overline{v_{k-3}} \cdot 0.2742032039563) + \overline{v_{k-1}} \cdot (-0.014271464298613) + \overline{v_{k-2}} \cdot 0.70535523626635 + \overline{v_{k-3}} \cdot 0.2742032039563) + \overline{v_{k-1}} \cdot (-0.014271464298613) + \overline{v_{k-2}} \cdot 0.70535523626635 + \overline{v_{k-3}} \cdot 0.2742032039563) + \overline{v_{k-1}} \cdot (-0.014271464298613) + \overline{v_{k-2}} \cdot 0.70535523626635 + \overline{v_{k-3}} \cdot 0.2742032039563) + \overline{v_{k-1}} \cdot (-0.014271464298613) + \overline{v_{k-2}} \cdot 0.70535523626635 + \overline{v_{k-3}} \cdot 0.2742032039563) + \overline{v_{k-1}} \cdot (-0.014271464298613) + \overline{v_{k-2}} \cdot 0.70535523626635 + \overline{v_{k-3}} \cdot 0.2742032039563) + \overline{v_{k-1}} \cdot (-0.014271464298613) + \overline{v_{k-2}} \cdot 0.70535523626635 + \overline{v_{k-3}} \cdot 0.2742032039563) + \overline{v_{k-1}} \cdot (-0.014271464298613) + \overline{v_{k-2}} \cdot 0.70535523626635 + \overline{v_{k-3}} \cdot 0.2742032039563) + \overline{v_{k-1}} \cdot (-0.014271464298613) + \overline{v_{k-1}} \cdot (-0.014271464298613) + \overline{v_{k-2}} \cdot 0.70535523626635 + \overline{v_{k-3}} \cdot 0.2742032039563) + \overline{v_{k-1}} \cdot (-0.014271464298613) + \overline{v_{k-2}} \cdot 0.70535523626635 + \overline{v_{k-3}} \cdot 0.2742032039563) + \overline{v_{k-2}} \cdot 0.70535523626635 + \overline{v_{k-3}} \cdot 0.2742032039563) + \overline{v_{k-2}} \cdot 0.2742032039563 + \overline{v_{k-2}} \cdot 0.2742032039563) + \overline{v_{k-2}} \cdot 0.2742032039563 + \overline{v_{k-2}} \cdot 0.2742032039563) + \overline{v_{k-2}} \cdot 0.2742032039563 + \overline{v_{k-2}} + \overline{v_{k-2}} \cdot 0.2742032039563 + \overline{v_{k-2}} \cdot 0.2742032039563 + \overline{v_{k-2}} \cdot 0.2742032039563 + \overline{v_{k-2}} + \overline{v_{k-2}} \cdot 0.2742032039563 + \overline{v_{k-2}} + \overline{v_{k-2}} \cdot 0.2742032039563 + \overline{v_{k-2}} + \overline{v_{k-2}} + \overline{v_{k-2}} + \overline{v_{
```

```
43
```

```
+ \overline{n_k} \cdot 1.4570613279171 + \overline{n_{k-1}} \cdot 0.11385902494481 + \overline{n_{k-3}} \cdot (-0.99207722105192)
         +\overline{t_k} \cdot (-0.65912129020136) + \overline{t_{k-2}} \cdot 1.3836058945175 + \overline{t_{k-3}} \cdot 1.7607664501676
 y = y + 0.091013521410747 \cdot \cos(s) - 0.016028891176556 \cdot \sin(s)
 s = \overline{v_k} \cdot (-0.86802514838381) + \overline{v_{k-1}} \cdot (-0.3354593208007) + \overline{v_{k-2}} \cdot (-0.41552143253572) + \overline{v_{k-3}} \cdot 0.20824900545061
         + \overline{n_k} \cdot (-3.8462053401617) + \overline{n_{k-1}} \cdot 0.026213222748612 + \overline{n_{k-3}} \cdot (-0.17350927185547)
         +\overline{t_k} \cdot 1.409010967085 + \overline{t_{k-2}} \cdot 0.89354106903164 + \overline{t_{k-3}} \cdot 1.2971490987342
 y = y - 0.019081474586905 \cdot \cos(s) - 0.022425834954556 \cdot \sin(s)
 s = \overline{v_k} \cdot (-0.25793449504941) + \overline{v_{k-1}} \cdot 0.71037864534253 + \overline{v_{k-2}} \cdot 0.7267138173557 + \overline{v_{k-3}} \cdot 1.1998813791212 + \overline{v_{k-1}} \cdot 0.71037864534253 + \overline{v_{k-2}} \cdot 0.7267138173557 + \overline{v_{k-3}} \cdot 0.71037864534253 + \overline{v_{k-3}} \cdot 0.71037864534534253 + \overline
         +\overline{n_k} \cdot 3.5053884111367 + \overline{n_{k-1}} \cdot 0.14584112687278 + \overline{n_{k-3}} \cdot (-2.9387848525964)
         +\overline{t_k} \cdot (-0.23244674942071) + \overline{t_{k-2}} \cdot (-1.4816666350978) + \overline{t_{k-3}} \cdot -0.16874633991965
 y = y + 0.0095682147175978 \cdot \cos(s) + 0.011403276459972 \cdot \sin(s)
 s = \overline{v_k} \cdot 0.74100143992648 + \overline{v_{k-1}} \cdot 0.19894178799665 + \overline{v_{k-2}} \cdot 0.018332770745976 + \overline{v_{k-3}} \cdot (-0.63276674310163) + 0.53276674310163) + 0.53276674310163) + 0.53276674310163 + 0.53276674310163) + 0.53276674310163 + 0.53276674310163) + 0.53276674310163 + 0.53276674310163 + 0.53276674310163 + 0.53276674310163 + 0.53276674310163 + 0.53276674310163 + 0.53276674310163 + 0.53276674310163 + 0.53276674310163 + 0.53276674310163 + 0.53276674310163 + 0.53276674310163 + 0.53276674310163 + 0.53276674310163 + 0.53276674310163 + 0.53276674310163 + 0.53276674310163 + 0.53276674310163 + 0.53276674310163 + 0.53276674310163 + 0.53276674310163 + 0.53276674310163 + 0.53276674310163 + 0.53276674310163 + 0.53276674310163 + 0.53276674310163 + 0.53276674310163 + 0.53276674310163 + 0.53276674310163 + 0.53276674310163 + 0.53276674310163 + 0.53276674310163 + 0.53276674310163 + 0.53276674310163 + 0.53276674310163 + 0.532766743104 + 0.53276674310 + 0.532766745 + 0.532766745 + 0.532766745 + 0.532766745 + 0.532766745 + 0.532766745 + 0.532766745 + 0.532766745 + 0.532766745 + 0.532766745 + 0.532766745 + 0.532766745 + 0.532766745 + 0.532766745 + 0.532766745 + 0.532766745 + 0.532766745 + 0.532766745 + 0.532766745 + 0.532766745 + 0.532766745 + 0.532766745 + 0.532766745 + 0.532766745 + 0.532766745 + 0.532766745 + 0.532766745 + 0.532766745 + 0.532766745 + 0.532766745 + 0.532766745 + 0.532766745 + 0.532766745 + 0.532766745 + 0.532766745 + 0.532766745 + 0.532766745 + 0.532766745 + 0.532766745 + 0.532766745 + 0.532766745 + 0.5327665 + 0.5327665 + 0.5327665 + 0.5327665 + 0.5327665 + 0.5327665 + 0.5327665 + 0.5327665 + 0.5327665 + 0.5327665 + 0.53276655 + 0.53276655 + 0.5327655 + 0.5327655 + 0.5327655 + 0.5327655 + 0.5327655 + 0.5327655 + 0.5327655 + 0.5327655 + 0.5327655 + 0.5327655 + 0.5327655 + 0.5327655 + 0.5327655 + 0.5327655 + 0.5327655 + 0.5327655 + 0.5327655 + 0.5327655 + 0.53276555 + 0.53276555 + 0.53276555 + 0.53276555 + 0.53276555 + 0.53276555 + 0.532765555 + 0.532765555 + 0.5327655555555 + 0.5327655555 + 0.53276555555555 + 0.
         +\overline{n_k} \cdot 2.3105586916758 + \overline{n_{k-1}} \cdot (-0.26716792155061) + \overline{n_{k-3}} \cdot (-2.0023305883282)
         +\overline{t_k} \cdot (-0.044046540936418) + \overline{t_{k-2}} \cdot (-0.61801259397661) + \overline{t_{k-3}} \cdot 0.019247008483582
 y = y + 0.38594893233202 \cdot \cos(s) + 0.13289299422207 \cdot \sin(s)
 + \overline{n_k} \cdot (-0.098498100939365) + \overline{n_{k-1}} \cdot (-0.06472187290408) + \overline{n_{k-3}} \cdot (-3.7431422682593)
         +\overline{t_k} \cdot (-1.4681947230847) + \overline{t_{k-2}} \cdot 1.5739407894498 + \overline{t_{k-3}} \cdot -1.3693647285006
y = y - 0.0057533003864996 \cdot \cos(s) - 0.053911558965515 \cdot \sin(s)
 s = \overline{v_k} \cdot (-0.3294642883148) + \overline{v_{k-1}} \cdot (-0.08221291323503) + \overline{v_{k-2}} \cdot 0.21569623682358 + \overline{v_{k-3}} \cdot (-0.74270301815544) + \overline{v_{k-1}} \cdot (-0.7427030181554) + \overline{v_{k-1}} \cdot (-0.7427030181554) + \overline{v_{k-1}} \cdot (-0.7427030181554) + \overline{v_{k-1}} \cdot (-0.7470
         +\overline{n_k} \cdot 0.19744550085899 + \overline{n_{k-1}} \cdot (-0.26914920486125) + \overline{n_{k-3}} \cdot 1.3797277456814
         + \overline{t_k} \cdot (-0.35061993574076) + \overline{t_{k-2}} \cdot 0.65226836204528 + \overline{t_{k-3}} \cdot 0.9871671568106
 y = y + 0.063113280244711 \cdot \cos(s) + 0.094482739846245 \cdot \sin(s)
 s = \overline{v_k} \cdot (-0.0024102825865738) + \overline{v_{k-1}} \cdot (-0.31836713541293) + \overline{v_{k-2}} \cdot (-0.034270346647274) + \overline{v_{k-3}} \cdot 0.52430545902216 + \overline{v_{k-3}} \cdot 0.5243054590220 + \overline{v_{k-3}} \cdot 0.5243054590220 + \overline{v_{k-3}} \cdot 0.524
         +\overline{n_k} \cdot (-1.6725636427132) + \overline{n_{k-1}} \cdot 0.05855420600357 + \overline{n_{k-3}} \cdot (-0.33719717795816)
         + \overline{t_k} \cdot 0.53398251160395 + \overline{t_{k-2}} \cdot 0.96179910045751 + \overline{t_{k-3}} \cdot 0.762603622521
 y = y + 0.15792444770157 \cdot \cos(s) - 0.022371143214056 \cdot \sin(s)
 s = \overline{v_k} \cdot 0.75413364712181 + \overline{v_{k-1}} \cdot (-0.45647784695528) + \overline{v_{k-2}} \cdot 1.0265422834213 + \overline{v_{k-3}} \cdot (-0.68153086045924) + \overline{v_{k-3}} \cdot (-0.6815
         +\overline{n_k} \cdot (-1.2594124711685) + \overline{n_{k-1}} \cdot (-0.13599007237109) + \overline{n_{k-3}} \cdot (-1.7556455791042)
         +\overline{t_k} \cdot (-0.19956850595755) + \overline{t_{k-2}} \cdot (-0.95035708496566) + \overline{t_{k-3}} \cdot -0.73805599735145
y = y - 0.081925089440202 \cdot \cos(s) + 0.017141090759093 \cdot \sin(s)
 s = \overline{v_k} \cdot (-0.45156317334975) + \overline{v_{k-1}} \cdot (-0.32357922653324) + \overline{v_{k-2}} \cdot 0.7760892474274 + \overline{v_{k-3}} \cdot 0.438326349967475 + \overline{v_{k-1}} \cdot (-0.32357922653324) + \overline{v_{k-2}} \cdot 0.7760892474274 + \overline{v_{k-3}} \cdot 0.438326349967475 + \overline{v_{k-1}} \cdot (-0.32357922653324) + \overline{v_{k-2}} \cdot 0.7760892474274 + \overline{v_{k-3}} \cdot 0.438326349967475 + \overline{v_{k-3}} \cdot 0.4383263499675 + \overline{v_{k-3}} \cdot 0.438326349675 + \overline{v_{k-3}} \cdot 0.4383263495 + \overline{v_{k-3}} \cdot 0.4383263495 + \overline{v_{k-3}} \cdot 0.4383263495 + \overline{v_{k-3}} \cdot 0.4383263495 + \overline{v_{k-3}} + \overline{v_{k-3}} \cdot 0.4383263495 + \overline{v_{k-3}} + \overline{v_{k-3}} \cdot 0.4383263495 + \overline{v_{k-3}} \cdot 0.4383263495 + \overline{v_{k-3}} \cdot 0.4383263495 + \overline{v_{k-3}} \cdot 0.4383263495 + \overline{v_{k-3}} + \overline{v_{k-3}} \cdot 0.4383263495 + \overline{v_{k-3}} + \overline{v_{k-3}} \cdot 0.4383263495 + \overline{v_{k-3}} + \overline{v_{k-3}} + \overline{v_{k-3}} + \overline{v_{k-3}} + \overline{v_{k-3}} + \overline{v_{k-3}} + \overline{v_{k-3}}
         +\overline{n_k} \cdot 3.9279769394259 + \overline{n_{k-1}} \cdot (-0.11136671902838) + \overline{n_{k-3}} \cdot (-0.7575971715878)
         +\overline{t_k} \cdot 0.37561305045973 + \overline{t_{k-2}} \cdot 0.17832902806532 + \overline{t_{k-3}} \cdot 0.24555793334044
 y = y + 0.13738424777592 \cdot \cos(s) + 0.053265857701089 \cdot \sin(s)
 s = \overline{v_k} \cdot (-0.6906030480701) + \overline{v_{k-1}} \cdot 0.41163068958208 + \overline{v_{k-2}} \cdot (-0.4027333293875) + \overline{v_{k-3}} \cdot 0.31605385389028 + \overline{v_{k-1}} \cdot 0.41163068958208 + \overline{v_{k-2}} \cdot (-0.4027333293875) + \overline{v_{k-3}} \cdot 0.31605385389028 + \overline{v_{k-1}} \cdot 0.41163068958208 + \overline{v_{k-2}} \cdot (-0.4027333293875) + \overline{v_{k-3}} \cdot 0.31605385389028 + \overline{v_{k-1}} \cdot 0.41163068958208 + \overline{v_{k-2}} \cdot (-0.4027333293875) + \overline{v_{k-3}} \cdot 0.31605385389028 + \overline{v_{k-1}} \cdot 0.41163068958208 + \overline{v_{k-2}} \cdot (-0.4027333293875) + \overline{v_{k-3}} \cdot 0.31605385389028 + \overline{v_{k-1}} \cdot 0.41163068958208 + \overline{v_{k-2}} \cdot (-0.4027333293875) + \overline{v_{k-3}} \cdot 0.31605385389028 + \overline{v_{k-1}} \cdot 0.41163068958208 + \overline{v_{k-2}} \cdot (-0.4027333293875) + \overline{v_{k-3}} \cdot 0.31605385389028 + \overline{v_{k-3}} \cdot 0.41163068958208 + \overline{v_{k-2}} \cdot (-0.4027333293875) + \overline{v_{k-3}} \cdot 0.31605385389028 + \overline{v_{k-3}} \cdot 0.41163068958208 + \overline{v_{k-2}} \cdot (-0.4027333293875) + \overline{v_{k-3}} \cdot 0.31605385389028 + \overline{v_{k-3}} \cdot 0.41163068958208 + \overline{v_{k-2}} \cdot (-0.4027333293875) + \overline{v_{k-3}} \cdot 0.31605385389028 + \overline{v_{k-3}} \cdot 0.41163068958208 + \overline{v_{k-3}} \cdot 0.41163068958820 + \overline{v_{k
         +\overline{n_k} \cdot 0.076494241743703 + \overline{n_{k-1}} \cdot (-0.19652125245129) + \overline{n_{k-3}} \cdot 6.2120166079051
         +\overline{t_k} \cdot (-0.14757603720768) + \overline{t_{k-2}} \cdot (-1.756674274605) + \overline{t_{k-3}} \cdot -1.9280803867154
 y = y - 0.03549032657104 \cdot \cos(s) + 0.017672908686963 \cdot \sin(s)
 +\overline{n_k} \cdot (-1.7818085457027) + \overline{n_{k-1}} \cdot (-0.077077512049044) + \overline{n_{k-3}} \cdot (-3.1546989700182)
         +\overline{t_k} \cdot 0.28593200288056 + \overline{t_{k-2}} \cdot (-1.7965952265115) + \overline{t_{k-3}} \cdot 0.68987570372033
 y = y - 0.033383596761382 \cdot \cos(s) + 0.01708951694821 \cdot \sin(s)
 s = \overline{v_k} \cdot (-0.43372466387743) + \overline{v_{k-1}} \cdot 0.0070073398159157 + \overline{v_{k-2}} \cdot 0.28432167179528 + \overline{v_{k-3}} \cdot 0.34117314551252
         +\overline{n_k} \cdot (-0.91625966586057) + \overline{n_{k-1}} \cdot 0.19353827335367 + \overline{n_{k-3}} \cdot (-0.24508433580305)
         +\overline{t_k} \cdot (-0.70501247944371) + \overline{t_{k-2}} \cdot (-1.1859299029664) + \overline{t_{k-3}} \cdot 0.86604144279862
 y = y - 0.11207783813209 \cdot \cos(s) - 0.066353923098077 \cdot \sin(s)
 s = \overline{v_k} \cdot 1.0530682027985 + \overline{v_{k-1}} \cdot 0.28636638293607 + \overline{v_{k-2}} \cdot 0.57150450833751 + \overline{v_{k-3}} \cdot (-0.11144645862663)
```

```
44
```

```
+\overline{n_{k}} \cdot (-3.0725638863648) + \overline{n_{k-1}} \cdot (-0.17342818569404) + \overline{n_{k-3}} \cdot 1.0228359792419
     +\overline{t_k} \cdot (-0.92256310608875) + \overline{t_{k-2}} \cdot 2.2013540385711 + \overline{t_{k-3}} \cdot 1.2926329931788
y = y - 0.030808166862244 \cdot \cos(s) + 0.038739528019412 \cdot \sin(s)
s = \overline{v_k} \cdot 0.21742569239359 + \overline{v_{k-1}} \cdot (-0.30008192867895) + \overline{v_{k-2}} \cdot 0.0090961284191189 + \overline{v_{k-3}} \cdot 0.59998484535416 + 0.59998484535416 + 0.59998484535416 + 0.59998484535416 + 0.59998484535416 + 0.59998484535416 + 0.59998484535416 + 0.59998484535416 + 0.59998484535416 + 0.59998484535416 + 0.59998484535416 + 0.59998484535416 + 0.59998484535416 + 0.59998484535416 + 0.59998484535416 + 0.59998484535416 + 0.59998484535416 + 0.59998484535416 + 0.59998484535416 + 0.59998484535416 + 0.59998484535416 + 0.59998484535416 + 0.59998484535416 + 0.59998484535416 + 0.59998484535416 + 0.59998484535416 + 0.59998484535416 + 0.59998484535416 + 0.59998484535416 + 0.59998484535416 + 0.59998484535416 + 0.59998484535416 + 0.59998484535416 + 0.59998484535416 + 0.59998484535416 + 0.59998484535416 + 0.59998484535416 + 0.59998484535416 + 0.59998484535416 + 0.59998484535416 + 0.59998484535416 + 0.59998484535416 + 0.59998484535416 + 0.5998484535416 + 0.59998484535416 + 0.5998846 + 0.5998846 + 0.5998866 + 0.5998866 + 0.5998866 + 0.5998866 + 0.5998866 + 0.5998866 + 0.5998866 + 0.5998866 + 0.5998866 + 0.5998866 + 0.5998866 + 0.5998866 + 0.5998866 + 0.5998866 + 0.5998866 + 0.5998866 + 0.5998866 + 0.5998866 + 0.5998866 + 0.5998866 + 0.5998866 + 0.5998866 + 0.5998866 + 0.5998866 + 0.5998866 + 0.5998866 + 0.5998866 + 0.5998866 + 0.5998866 + 0.5998866 + 0.5998866 + 0.5998866 + 0.5998866 + 0.5998866 + 0.5998866 + 0.5998866 + 0.5998866 + 0.5998866 + 0.5998866 + 0.5998866 + 0.5998866 + 0.5998866 + 0.5998866 + 0.5998866 + 0.5998866 + 0.5998866 + 0.5998866 + 0.5998866 + 0.5998866 + 0.5998866 + 0.5998866 + 0.5998866 + 0.5998866 + 0.5998866 + 0.5998866 + 0.5998866 + 0.5998866 + 0.599866 + 0.599866 + 0.599866 + 0.599866 + 0.599866 + 0.599866 + 0.5998866 + 0.5998866 + 0.5998866 + 0.5998866 + 0.5998866 + 0.5998866 + 0.5998866 + 0.5998866 + 0.5998866 + 0.5998866 + 0.5998866 + 0.5998866 + 0.5998866 + 0.5998866 + 0.5998866 + 0.5998866 + 0.5998866 + 0.5998866 + 0.5998866 + 0.5998866 + 0.599866 + 0.599866 + 0.5998866 + 0.599866 + 0.59988666 + 0.59
     + \overline{n_k} \cdot (-6.836350335213) + \overline{n_{k-1}} \cdot (-0.24115220856752) + \overline{n_{k-3}} \cdot (-4.492997778579)
     +\overline{t_k} \cdot (-0.095675525034475) + \overline{t_{k-2}} \cdot 0.76763340402437 + \overline{t_{k-3}} \cdot -0.39440568040737
y = y - 0.0060646128345046 \cdot \cos(s) + 0.0020001498578622 \cdot \sin(s)
s = \overline{v_k} \cdot 0.33592101311812 + \overline{v_{k-1}} \cdot 0.29300517495018 + \overline{v_{k-2}} \cdot (-0.081008193206153) + \overline{v_{k-3}} \cdot 0.65788763344974 + 0.29300517495018 + \overline{v_{k-2}} \cdot (-0.081008193206153) + \overline{v_{k-3}} \cdot 0.65788763344974 + 0.29300517495018 + \overline{v_{k-2}} \cdot (-0.081008193206153) + \overline{v_{k-3}} \cdot 0.65788763344974 + 0.29300517495018 + \overline{v_{k-2}} \cdot (-0.081008193206153) + \overline{v_{k-3}} \cdot 0.65788763344974 + 0.29300517495018 + \overline{v_{k-2}} \cdot (-0.081008193206153) + \overline{v_{k-3}} \cdot 0.65788763344974 + 0.29300517495018 + \overline{v_{k-2}} \cdot (-0.081008193206153) + \overline{v_{k-3}} \cdot 0.65788763344974 + 0.29300517495018 + \overline{v_{k-2}} \cdot (-0.081008193206153) + \overline{v_{k-3}} \cdot 0.65788763344974 + 0.29300517495018 + \overline{v_{k-3}} \cdot 0.65788763344974 + 0.29300517495018 + \overline{v_{k-3}} \cdot 0.65788763344974 + 0.29300517495018 + 0.29300517495018 + 0.2930051749508 + 0.2930051749508 + 0.2930051749508 + 0.2930051749508 + 0.2930051749508 + 0.2930051749508 + 0.2930051749508 + 0.2930051749508 + 0.2930051749508 + 0.2930051749508 + 0.2930051749508 + 0.2930051749508 + 0.2930051749508 + 0.2930051749508 + 0.2930051749508 + 0.2930051749508 + 0.2930051749508 + 0.2930051749508 + 0.2930051749508 + 0.2930051749508 + 0.2930051749508 + 0.2930051749508 + 0.2930051749508 + 0.2930051749508 + 0.2930051749508 + 0.2930051749508 + 0.2930051749508 + 0.2930051749508 + 0.2930051749508 + 0.2930051749508 + 0.2930051749508 + 0.2930051749508 + 0.2930051749508 + 0.2930051749508 + 0.2930051749508 + 0.2930051749508 + 0.2930051749508 + 0.2930051749508 + 0.2930051749508 + 0.2930051749508 + 0.29300508 + 0.2930058 + 0.2930058 + 0.2930058 + 0.2930058 + 0.2930058 + 0.2930058 + 0.2930058 + 0.2930058 + 0.2930058 + 0.2930058 + 0.2930058 + 0.2930058 + 0.2930058 + 0.2930058 + 0.2930058 + 0.2930058 + 0.2930058 + 0.2930058 + 0.2930058 + 0.2930058 + 0.2930058 + 0.2930058 + 0.2930058 + 0.2930058 + 0.2930058 + 0.2930058 + 0.2930058 + 0.2930058 + 0.2930058 + 0.2930058 + 0.2930058 + 0.2930058 + 0.2930058 + 0.2930058 + 0.2930058 + 0.2930058 + 0.2930058 + 0.2930058 + 0.2930058 + 0.2930058 + 0.2930058 + 0.2930058 + 0.2930058 + 0
     +\overline{n_k} \cdot 0.49443884363231 + \overline{n_{k-1}} \cdot (-0.14546781842356) + \overline{n_{k-3}} \cdot 2.6823414085615
     +\overline{t_k} \cdot 0.1016495953276 + \overline{t_{k-2}} \cdot 0.71731959720856 + \overline{t_{k-3}} \cdot 0.49214444361749
y = y + 0.049365601607823 \cdot \cos(s) - 0.11114151241192 \cdot \sin(s)
+\overline{n_k} \cdot (-6.5319333906529) + \overline{n_{k-1}} \cdot 0.10456259009935 + \overline{n_{k-3}} \cdot 6.4734343584366
     +\overline{t_k} \cdot (-0.26451209770456) + \overline{t_{k-2}} \cdot (-0.032280273582581) + \overline{t_{k-3}} \cdot 0.10726501135496
y = y - 0.18747373692342 \cdot \cos(s) + 0.13584975865301 \cdot \sin(s)
s = \overline{v_k} \cdot 0.4006160658585 + \overline{v_{k-1}} \cdot (-0.21283083202285) + \overline{v_{k-2}} \cdot (-0.068312192457003) + \overline{v_{k-3}} \cdot 0.20618038289807 + 0.20618038289807 + 0.20618038289807 + 0.20618038289807 + 0.20618038289807 + 0.20618038289807 + 0.20618038289807 + 0.20618038289807 + 0.20618038289807 + 0.20618038289807 + 0.20618038289807 + 0.20618038289807 + 0.20618038289807 + 0.20618038289807 + 0.20618038289807 + 0.20618038289807 + 0.20618038289807 + 0.20618038289807 + 0.20618038289807 + 0.20618038289807 + 0.20618038289807 + 0.20618038289807 + 0.20618038289807 + 0.20618038289807 + 0.20618038289807 + 0.20618038289807 + 0.20618038289807 + 0.20618038289807 + 0.20618038289807 + 0.20618038289807 + 0.20618038289807 + 0.20618038289807 + 0.20618038289807 + 0.20618038289807 + 0.20618038289807 + 0.20618038289807 + 0.20618038289807 + 0.20618038289807 + 0.20618038289807 + 0.20618038289807 + 0.20618038289807 + 0.20618038289807 + 0.20618038289807 + 0.20618038289807 + 0.20618038289807 + 0.2061807 + 0.2061807 + 0.2061807 + 0.2061807 + 0.2061807 + 0.2061807 + 0.2061807 + 0.2061807 + 0.2061807 + 0.2061807 + 0.2061807 + 0.2061807 + 0.2061807 + 0.2061807 + 0.2061807 + 0.2061807 + 0.2061807 + 0.2061807 + 0.2061807 + 0.2061807 + 0.2061807 + 0.2061807 + 0.2061807 + 0.2061807 + 0.2061807 + 0.2061807 + 0.2061807 + 0.2061807 + 0.2061807 + 0.2061807 + 0.2061807 + 0.2061807 + 0.2061807 + 0.2061807 + 0.2061807 + 0.2061807 + 0.2061807 + 0.2061807 + 0.2061807 + 0.2061807 + 0.2061807 + 0.2061807 + 0.2061807 + 0.2061807 + 0.2061807 + 0.2061807 + 0.2061807 + 0.2061807 + 0.2061807 + 0.2061807 + 0.2061807 + 0.2061807 + 0.2061807 + 0.2061807 + 0.2061807 + 0.2061807 + 0.2061807 + 0.2061807 + 0.2061807 + 0.2061807 + 0.2061807 + 0.2061807 + 0.2061807 + 0.2061807 + 0.2061807 + 0.2061807 + 0.2061807 + 0.2061807 + 0.2061807 + 0.2061807 + 0.2061807 + 0.2061807 + 0.2061807 + 0.2061807 + 0.2061807 + 0.2061807 + 0.2061807 + 0.2061807 + 0.2061807 + 0.2061807 + 0.2061807 + 0.2061807 + 0.2061807 + 0.2061807 + 0.2061807 + 0.2061807 + 0.2067 + 0.2067 + 0.2067 + 0.2067 + 0.2067
     + \overline{n_k} \cdot (-2.4511429858129) + \overline{n_{k-1}} \cdot (-0.052334463687479) + \overline{n_{k-3}} \cdot 2.1087287187327
     +\overline{t_k} \cdot (-0.29875820186742) + \overline{t_{k-2}} \cdot (-0.80743257379728) + \overline{t_{k-3}} \cdot -0.66277883318956
y = y + 0.10927821611682 \cdot \cos(s) - 0.16980173269916 \cdot \sin(s)
s = \overline{v_k} \cdot 0.27701655987021 + \overline{v_{k-1}} \cdot (-0.18859547586744) + \overline{v_{k-2}} \cdot 0.58822055078665 + \overline{v_{k-3}} \cdot (-0.169705037502)
     + \overline{n_k} \cdot (-5.2430251385084) + \overline{n_{k-1}} \cdot (-0.014934294393431) + \overline{n_{k-3}} \cdot 4.9214388242382
     +\overline{t_k} \cdot (-1.0679270513252) + \overline{t_{k-2}} \cdot (-0.82405027514928) + \overline{t_{k-3}} \cdot 0.48310683714814
y = y + 0.036114118023937 \cdot \cos(s) + 0.02177097381349 \cdot \sin(s)
+\overline{n_k} \cdot (-4.3821816595169) + \overline{n_{k-1}} \cdot (-0.28204286471956) + \overline{n_{k-3}} \cdot 0.95775292601595
     + \overline{t_k} \cdot 0.27313504970283 + \overline{t_{k-2}} \cdot (-0.60848484526538) + \overline{t_{k-3}} \cdot -1.019094971232
y = y + 0.022156600266183 \cdot \cos(s) - 0.071298248083971 \cdot \sin(s)
+\overline{n_k} \cdot (-0.47354412535569) + \overline{n_{k-1}} \cdot 0.24127484360951 + \overline{n_{k-3}} \cdot 0.7659084120113
     +\overline{t_k} \cdot 0.83200048015893 + \overline{t_{k-2}} \cdot (-0.26268813906648) + \overline{t_{k-3}} \cdot -1.2054529288702
y = y - 0.064087023224232 \cdot \cos(s) + 0.079679907842945 \cdot \sin(s)
s = \overline{v_k} \cdot 0.8916980909554 + \overline{v_{k-1}} \cdot 0.076720953877967 + \overline{v_{k-2}} \cdot (-0.45019093325921) + \overline{v_{k-3}} \cdot 0.365489656803325921 + \overline{v_{k-3}} \cdot 0.3654896568033225921 + \overline{v_{k-3}} \cdot 0.36554896568033225921 + \overline{v_{k-3}} \cdot 0.36554896568033225921 + \overline{v_{k-3}} \cdot 0.36554896568033225921 + \overline{v_{k-3}} \cdot 0.3655489568033225921 + \overline{v_{k-3}} \cdot 0.365548956803225 + \overline{v_{k-3}} \cdot 0.36554895680322 + \overline{v_{k-3}} \cdot 0.36554895680322 + \overline{v_{k-3}} \cdot 0.3655489568 + \overline{v_{k-3}} \cdot 0.36554895688 + \overline{v_{k-3}} \cdot 0.3656888 + \overline{v_{k-3}} \cdot 0.3655888 + \overline{v_{k-3}} \cdot 0.3655888 + \overline{v_{k-3}} \cdot 0.365888 + \overline{v_{k-3}} \cdot 0.3655888 + \overline{v_{k-3}} \cdot 0.3655888 + \overline{v_{k-3}} \cdot 0.365888 + \overline{v_{k-3}} \cdot 0.36588 + \overline{v_{k-3}} \cdot 0.365888 +
     + \overline{n_k} \cdot 0.21068731421127 + \overline{n_{k-1}} \cdot 0.44490303586371 + \overline{n_{k-3}} \cdot 0.56120813986296
     +\overline{t_k} \cdot (-0.011496002719082) + \overline{t_{k-2}} \cdot (-1.0078130376216) + \overline{t_{k-3}} \cdot 0.44490598310089
y = y - 0.15284350315258 \cdot \cos(s) - 0.070732848135661 \cdot \sin(s)
+\overline{n_k} \cdot (-2.8754419446166) + \overline{n_{k-1}} \cdot (-0.086683256116449) + \overline{n_{k-3}} \cdot 1.6454379877669
     +\overline{t_k} \cdot 0.25938854556758 + \overline{t_{k-2}} \cdot (-0.97475354208878) + \overline{t_{k-3}} \cdot 0.10806979810943
y = y - 0.24232239333697 \cdot \cos(s) - 0.081581950149644 \cdot \sin(s)
s = \overline{v_k} \cdot 0.17893792251594 + \overline{v_{k-1}} \cdot 0.16954010216603 + \overline{v_{k-2}} \cdot 0.51201140789787 + \overline{v_{k-3}} \cdot (-1.0523064897854)
     +\overline{n_k} \cdot (-1.167040024119) + \overline{n_{k-1}} \cdot (-0.10698900931449) + \overline{n_{k-3}} \cdot 1.626316962915
     + \overline{t_k} \cdot (-0.0072453457587813) + \overline{t_{k-2}} \cdot (-0.0092316317016417) + \overline{t_{k-3}} \cdot -0.011162384381199
y = y - 0.29386565010948 \cdot \cos(s) + 0.65135209764835 \cdot \sin(s)
s = \overline{v_k} \cdot 0.0063606034904218 + \overline{v_{k-1}} \cdot 0.071501324376628 + \overline{v_{k-2}} \cdot (-0.48863571434896) + \overline{v_{k-3}} \cdot 0.14135732422574
     +\overline{n_k} \cdot (-3.4840052050416) + \overline{n_{k-1}} \cdot 0.24675318111587 + \overline{n_{k-3}} \cdot (-1.6449484288109)
     +\overline{t_k} \cdot (-0.56672822756487) + \overline{t_{k-2}} \cdot (-1.1501495313197) + \overline{t_{k-3}} \cdot -0.86455150613677
y = y + 0.055390731056039 \cdot \cos(s) + 0.04739767721103 \cdot \sin(s)
```

 $+ \overline{n_k} \cdot 0.27806038339095 + \overline{n_{k-1}} \cdot (-0.11855285965653) + \overline{n_{k-3}} \cdot (-0.80495473348493)$

 $+ \overline{t_k} \cdot 1.1492815648505 + \overline{t_{k-2}} \cdot 0.15774188423831 + \overline{t_{k-3}} \cdot -0.28823932935373$

 $y = y - 0.42557167422989 \cdot \cos(s) + 0.13885157000596 \cdot \sin(s)$

 $+ \overline{n_k} \cdot 2.4997475602785 + \overline{n_{k-1}} \cdot 0.25828347457931 + \overline{n_{k-3}} \cdot 5.392425989108$

 $+\overline{t_k} \cdot 0.3779202358358 + \overline{t_{k-2}} \cdot (-1.3746223919269) + \overline{t_{k-3}} \cdot 1.2911730603403$

 $y = y + 0.025005799753262 \cdot \cos(s) + 0.02534531537369 \cdot \sin(s)$

 $s = \overline{v_k} \cdot 0.75270340663039 + \overline{v_{k-1}} \cdot 0.2712441950529 + \overline{v_{k-2}} \cdot (-0.051316020031209) + \overline{v_{k-3}} \cdot 0.81218286537538 + 0.81218286537538 + 0.81218286537538 + 0.81218286537538 + 0.81218286537538 + 0.81218286537538 + 0.81218286537538 + 0.81218286537538 + 0.81218286537538 + 0.81218286537538 + 0.81218286537538 + 0.81218286537538 + 0.81218286537538 + 0.81218286537538 + 0.81218286537538 + 0.81218286537538 + 0.81218286537538 + 0.81218286537538 + 0.81218286537538 + 0.81218286537538 + 0.81218286537538 + 0.81218286537538 + 0.81218286537538 + 0.81218286537538 + 0.81218286537538 + 0.81218286537538 + 0.81218286537538 + 0.81218286537538 + 0.81218286537538 + 0.81218286537538 + 0.81218286537538 + 0.81218286537538 + 0.81218286537538 + 0.81218286537538 + 0.81218286537538 + 0.81218286537538 + 0.81218286537538 + 0.81218286537538 + 0.81218286537538 + 0.81218286537538 + 0.81218286537538 + 0.81218286537538 + 0.8121828 + 0.812188 + 0.812188 + 0.812188 + 0.812188 + 0.812188 + 0.812188 + 0.812188 + 0.812188 + 0.812188 + 0.812188 + 0.812188 + 0.812188 + 0.812188 + 0.812188 + 0.812188 + 0.812188 + 0.812188 + 0.812188 + 0.812188 + 0.812188 + 0.812188 + 0.812188 + 0.812188 + 0.812188 + 0.812188 + 0.812188 + 0.812188 + 0.812188 + 0.812188 + 0.812188 + 0.812188 + 0.812188 + 0.812188 + 0.812188 + 0.812188 + 0.812188 + 0.812188 + 0.812188 + 0.812188 + 0.812188 + 0.812188 + 0.812188 + 0.812188 + 0.812188 + 0.812188 + 0.812188 + 0.812188 + 0.812188 + 0.812188 + 0.812188 + 0.812188 + 0.812188 + 0.812188 + 0.812188 + 0.812188 + 0.812188 + 0.812188 + 0.812188 + 0.812188 + 0.812188 + 0.812188 + 0.812188 + 0.81288 + 0.812188 + 0.812188 + 0.81288 + 0.81288 + 0.81288 + 0.81288 + 0.81288 + 0.81288 + 0.81288 + 0.81288 + 0.81288 + 0.81288 + 0.81288 + 0.81288 + 0.81288 + 0.81288 + 0.81288 + 0.81288 + 0.81288 + 0.81288 + 0.81288 + 0.81288 + 0.81288 + 0.81288 + 0.81288 + 0.81288 + 0.81288 + 0.81288 + 0.81288 + 0.81288 + 0.81288 + 0.81288 + 0.81288 + 0.81288 + 0.81288 + 0.81288 + 0.812888 + 0.81288 + 0.81288 + 0.81288 + 0.81288 + 0.81288 + 0.81288$

 $+ \overline{n_k} \cdot 0.33584399773702 + \overline{n_{k-1}} \cdot (-0.073024756911837) + \overline{n_{k-3}} \cdot (-0.078118634689732)$

 $+ \overline{t_k} \cdot (-1.044296955018) + \overline{t_{k-2}} \cdot (-0.78289236871129) + \overline{t_{k-3}} \cdot 1.2210752978127$

 $y = y + 0.0032374278105146 \cdot \cos(s) + 0.068392460514006 \cdot \sin(s)$

Unscaling and return

return $y \cdot 5.1489801806121 + 14.886169231027$