## FinTextQA: A Dataset for Long-form Financial Question Answering

Jian Chen<sup>1 2</sup> Peilin Zhou<sup>2</sup> Yining Hua<sup>3</sup> Yingxin Loh<sup>1</sup> Kehui Chen<sup>1</sup> Ziyuan Li<sup>1</sup> Bing Zhu<sup>1\*</sup> Junwei Liang<sup>2\*</sup>

<sup>1</sup>HSBC Lab <sup>2</sup>Hong Kong University of Science and Technology (Guangzhou) <sup>3</sup>Harvard University {alex.j.chen, bing1.zhu}@hsbc.com, jchen524@connect.hkust-gz.edu.cn, junweiliang@hkust-gz.edu.cn

#### **Abstract**

Accurate evaluation of financial questionanswering (QA) systems necessitates a comprehensive dataset encompassing diverse question types and contexts. However, current financial OA datasets lack scope diversity and question complexity. This work introduces FinTextQA, a novel dataset for long-form question answering (LFQA) in finance. FinTextQA comprises 1,262 high-quality, source-attributed QA pairs extracted and selected from finance textbooks and government agency websites. Moreover, we developed a Retrieval-Augmented Generation (RAG)-based LFQA system, comprising an embedder, retriever, reranker, and generator. A multi-faceted evaluation approach, including human ranking, automatic metrics, and GPT-4 scoring, was employed to benchmark the performance of different LFQA system configurations under heightened noisy conditions. The results indicate that: (1) Among all compared generators, Baichuan2-7B competes closely with GPT-3.5-turbo in accuracy score; (2) The most effective system configuration on our dataset involved setting the embedder, retriever, reranker, and generator as Ada2, Automated Merged Retrieval, Bge-Reranker-Base, and Baichuan2-7B, respectively; (3) models are less susceptible to noise after the length of contexts reaching a specific threshold.

#### 1 Introduction

The growing demand for financial data analysis and management has led to the expansion of artificial intelligence (AI)-driven question-answering (QA) systems. These systems not only enhance customer service but also assist in risk management and personalized stock recommendations (Wu et al., 2023). The intricate nature of financial data, with its domain-specific terminologies, concepts, and the inherent uncertainty of the market and decision-making processes, demands a deep understanding

Document These Fed actions were a movement along the MP curve. In contrast, the Fed began an autonomous easing of monetary policy in September 2007 and in March 2020, bringing down the federal ... (15425 words remaining)

Question Why does the value of a share of stock depend on dividends?

Answer The value of any investment depends on the present value of... (65 words remaining)

Figure 1: An LFQA sample in *FinTextQA*. Models are expected to generate paragraph-length answers when given questions and documents.

of the financial domain to generate accurate and informative responses (Confalonieri et al., 2021). In this context, long-form question answering (LFQA) scenarios become particularly relevant as they require models to demonstrate a broad spectrum of sophisticated skills, including information retrieval, summarization, data analysis, comprehension, and reasoning (Fan et al., 2019).

In the general domain, there are several LFQA datasets available, including ELI5 (Fan et al., 2019), WikiHowQA (Bolotova-Baranova et al., 2023) and WebCPM (Qin et al., 2023). However, it is important to note that there is currently no LFQA dataset specifically tailored for the finance domain. Existing financial QA benchmarks often fall short in addressing question complexity and variety by primarily on sentiment analysis and numerical calculation, as comprehensive paragraph-length responses and relevant document retrievals are often required to answer intricate, open-domain questions (Han et al., 2023). To address these challenges, we introduce a new dataset, FinTextQA, which comprises LFOAs from finance-related textbooks and government agency websites to assess QA models on general finance and regulation or policy-related ques-

<sup>\*</sup>Corresponding author

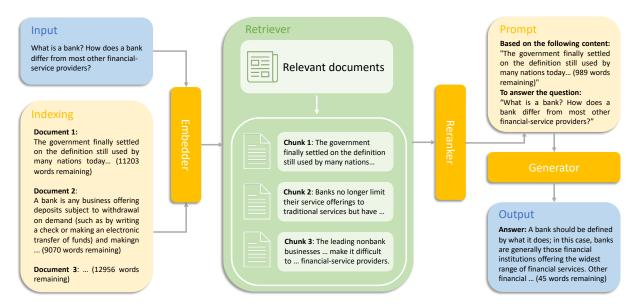


Figure 2: The workflow of our proposed RAG-based LFQA system. Embedder aims to encode documents and user's question into semantic vectors. Retriever retrieves relevant document chunks based on the encoded question. Reranker removes less-similar chunks. With a prompt which combines question and chunks, the generator finally output desired answer.

tions. FinTextQA consists of 1,262 high-quality, source-attributed question-answer pairs and associated document contexts. It contains six question types with an average text length of 19.7k words, curated from five rounds of human screening. This dataset is pioneering work in integrating financial regulations and policies into LFQA, challenging models with more demanding content.

In addition to introducing the dataset, we conduct comprehensive benchmarking of state-of-theart (sota) models on FinTextQA to provide baselines for future research. Current LFQA systems frequently solely rely on fine-tuning pre-trained language models such as GPT-3.5-turbo, LLaMA2 (Touvron et al., 2023), Baichuan2 (Yang et al., 2023), etc., which often fail to provide detailed explanations or effectively handling complicated finance questions (Yuan et al., 2023). In response, we opt for the Retrieval-augmented generation (RAG) framework, as illustrated in Figure 2. By processing documents in multiple steps, RAG systems can pre-process and provide the most relevant information to LLMs, enhancing their performance and explanation capabilities (Guu et al., 2020).

We believe this work, by introducing the first LFQA financial dataset and conducting comprehensive benchmark experiments on the dataset, marks a milestone in advancing the comprehension of financial concepts and enhancing assistance in this field: *FinTextQA* offers a rich and rigorous frame-

work for building and assessing the capabilities of general finance LFQA systems. Our experimental analysis not only highlights the efficacy of various model configurations but also underscores the critical need for enhancing current methodologies to improve both the precision and explicability of financial question-answering systems.

#### 2 Related Work

#### 2.1 Long-Form Question Answering (LFQA)

The goal of LFQA is to generate comprehensive, paragraph-length responses by retrieving and assimilating relevant information from various sources (Fan et al., 2019). This poses a significant test for current Natural Language Processing (NLP) and Artificial Intelligence (AI) models, given their limited understanding and learning capacities (Thompson et al., 2020).

Several LFQA datasets are available in general domain, including ELI5 (Fan et al., 2019), Wiki-HowQA (Bolotova-Baranova et al., 2023), and WebCPM (Qin et al., 2023). In the financial domain, some QA datasets have been developed. However, none of them addresses LFQA. While these datasets like FinQA (Chen et al., 2021) and TATQA (Zhu et al., 2021) address specific scopes such as numerical reasoning, they do not touch upon general LFQA tasks. In addition, FIQA (Maia et al., 2018) only provides short-context documents, which may not adequately represent real-life sce-

narios and have limited industry applicability. Although FinanceBench (Islam et al., 2023) does cover a wider scope, it only offers 150 open-source question-answer pairs, while the question complexity and answer do not satisfy real-life LFQA scenarios.

## 2.2 Retrieval-Augmented Generation (RAG)

RAG frameworks represent a significant advancement in LFQA, incorporating external knowledge sources and In-Context Learning (ICL) for efficient information retrieval and application. By combining diverse documents into comprehensive prompts, RAG enables language models to generate contextually informed responses without task-specific retraining (Lewis et al., 2020).

The evolution of RAG involves three principal stages: Naive RAG, Advanced RAG, and Modular RAG. Naive RAG offers improvements over traditional language models by providing costefficient indexing, retrieval, and generation, albeit with certain constraints. Advanced RAG addresses these limitations by integrating refined indexing and retrieval techniques, optimizing data handling, and introducing strategic Retrieval and post-retrieval processes. Its capabilities include fine-tuning domain-specific embedders, employing dynamic ones for improved context comprehension, and applying reranker and prompt compression during post-retrieval processes (Ilin, 2023). Modular RAG represents a further advancement from traditional NLP frameworks by introducing specialized modules for similarity-based retrieval, fine-tuning, and problem-solving. It also incorporates innovative modules like Search and Memory (Cheng et al., 2023), Fusion (Rackauckas, 2024), and Routing to customize RAG for specific applications and improve search and retrieval operation (Gao et al., 2023). The ongoing evolution of RAG demonstrates its potential to revolutionize information retrieval and adaptability in language model systems within the fast-evolving field of computational linguistics. In this study, we choose to assess the effectiveness of Modular RAG with the rewrite, retrieve, re-rank, and read modules following previous work (Gao et al., 2023).

## 3 The FinTextQA Dataset

#### 3.1 Data Sources

The data in FinTextQA are sourced from well-established financial literature and government

agencies, such as expert-authored question-answer pairs from recognized finance textbooks: *Bank Management and Financial Services* (BMFS), *Fundamentals of Corporate Finance* (FCF), and *The Economics of Money, Banking, and Financial Markets* (EMBFM). Additionally, crucial information regarding financial regulations and policies is incorporated from esteemed websites such as the Hong Kong Monetary Authority (HKMA) <sup>1</sup>, European Union (EU)<sup>2</sup>, and the Federal Reserve (FR)<sup>3</sup>. Question types encompass various domains, spanning concept explanation and numerical calculation to comparative analysis and open-ended opinion-based queries.

## 3.2 Selection of Policy and Regulation Data

In textbooks, questions are typically straightforward, and evidence (i.e., citations) can be easily found within each chapter. However, in policies and regulations, some of the questions draw from multiple sources and may not directly align with the documents in our dataset. This poses a challenge for the model to provide accurate answers. Additionally, policy and regulation data often require deeper analytical thinking and interpretation, demanding a robust reasoning ability from the QA system. Given the complexity and importance of financial regulations and policies, we have implemented a thorough two-step verification process to ensure the relevance and accuracy of the QA pairs and the associated regulation and policy documents:

- 1. Evidence identification: Initially, annotators are tasked with locating relevant evidence (aka citations and references) for each question-answer pair within the dataset. Any questions that cannot be feasibly linked to a valid citation or reference were promptly excluded from consideration;
- 2. **Relevance evaluation**: Another distinct group of annotators evaluates the coherence and connectedness between the question, context, and answer for each entry. Using a grading scale from 1 to 5, they ensure high standards of relevancy. Only entries with a score exceeding 2 across all three variables are included in the final dataset.

https://www.hkma.gov.hk/eng

<sup>&</sup>lt;sup>2</sup>https://european-union.europa.eu/index\_en

<sup>3</sup>https://www.federalreserve.gov

Source	# of	# of		
Source	<b>Document</b>	Question		
EU	1	12		
FR	8	190		
HKMA	6	38		
BMFS	19	319		
<b>EMBFM</b>	26	472		
FCF	20	231		

Table 1: Disribution of numbers of documents and questions from different sources.

Initially, we collected 300 regulation and policy question-answer pairs with related document contexts. After careful data quality control, 240 pairs were retained. The data selection process resulted in a dataset demonstrating strong relevance among answer-context (3.91), question-answer (4.88), and question-context (4.54), indicating its high quality and dependability. Further details of human evaluation can be found in Appendix A.1.

#### 3.3 Dataset Statistics

FinTextQA contains 1,262 QA pairs, with 1,022 pairs from finance textbooks, accounting for 80.98% of the dataset, and 240 pairs from policies and regulations, accounting for 19.02% of the dataset. We randomly split the dataset into training, validation, and test sets following a 7:1:2 ratio for model fine-tuning and evaluation. Table 1 presents data distribution across different sources.

Table 1 illustrates the distribution of these questions, representing various aspects of financial regulations and policies. The European Commission subset comprises 12 questions focused on transaction regulation and its interpretations. The Federal Reserve subset, containing over 190 questions, addresses topics such as banking regulations, monetary policy strategies, and international banking operations. The Hong Kong Monetary Authority subset contains 38 questions covering anti-money laundering, counter-terrorist financing ordinance, and credit card business regulations, etc.

FinTextQA consists mainly of compound questions, where each primary question includes 2-3 related sub-questions. This hierarchical format introduces more complexity for question understanding and reasoning. These sub-questions come in different forms, leading to a variety of interrogative words as illustrated in Figure 3. Our analysis shows that 36.98% of the questions start with "what", mak-

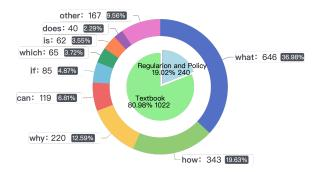


Figure 3: Distribution of data sources and interrogative words in *FinTextQA*.

ing it the most common starting word, followed by "how" at 19.63%, "why" at 12.59%, and "can" at 6.81%. The diversity in the types of interrogative words enriches the dataset, providing a more thorough test of large language models' ability to read and understand text.

#### 3.4 Comparison to Existing Datasets

Table 2 shows a comparison of LFQA datasets, not limited to finance. *FinTextQA* stands out with an average question length of 28.5 words, answers of 75 words, and notably extended document contexts, averaging 19,779.5 words. These extensive contexts, segmented into chapters or sessions, are designed to enhance retrieval tasks. Furthermore, *FinTextQA* covers a broad scope, including multiturn, numerical, finance domain, and open-ended questions. It contains the most complex questions and longest answers alongside the widest scope, as compared with other finance QA datasets. Further details of question types can be found in Appendix A.4.

## 4 Benchmarks on FinTextQA

## 4.1 RAG-based LFQA system

We employ the modular RAG as discussed in (Gao et al., 2023) and follow the guidelines outlined in LlamaIndex<sup>4</sup> to construct the RAG-based LFQA system. As shown in Figure 2, this LFQA system consists of four modules: embedder, retriever, reranker, and generator. The first three modules together serve to find relevant information (aka *evidence* or *citations*) from contexts. The last module synthesizes responses using the retrieved information. Each module can be implemented by different models, and the combinations of models for all modules constitutes the system's configurations.

<sup>&</sup>lt;sup>4</sup>https://www.llamaindex.ai

Dataset	Average # of Words				Scope					
Dataset	Question	Document	Answer	Multi-turn	Comparative	Numerical	Domain	Open-minded	Cause and Effect	
FIQA (Maia et al., 2018)	12.8	136.4	-				✓	✓		
TAT-QA (Zhu et al., 2021)	12.4	42.6	4.3			✓	✓			
FinQA (Chen et al., 2021)	16.6	628.1	1.1	✓	✓	✓	✓			
FinanceBench (Islam et al., 2023)	27.0	65,615.6	12.66			✓	✓	✓		
FinTextQA (ours)	28.5	19,779.5	75	✓	✓	✓	✓	✓	✓	

Table 2: Comparison of various financial QA datasets. *FinTextQA* offers substantially longer questions and answers. Meanwhile, has a wider scope compared with other finance QA datasets.

Generator	Retriever	Embedder	Reranker	Answer Accuracy	ROUGE-1	ROUGE-2	ROUGE-L	BLEU
	AMR	Ada2	LLMRerank	4.411	0.346	0.134	0.224	0.062
GPT-3.5-turbo	AMR	Ember-v1	LLMRerank	4.365	0.341	0.130	0.221	0.060
	AMR	Ember-v1	Bge-Reranker-Base	4.439	0.339	0.131	0.221	0.062
	AMR	Ada2	LLMRerank	4.578	0.340	0.124	0.219	0.057
Baichuan2-7B	AMR	Ada2	Bge-Reranker-Base	4.612	0.338	0.123	0.217	0.054
AMR	AMR	Ember-v1	Bge-Reranker-Base	4.513	0.333	0.120	0.215	0.053
	AMR	Ember-v1	Bge-Reranker-Base	4.348	0.329	0.119	0.205	0.052
Solar-10.7B AM	AMR	Bge-Small-en-v1.5	Bge-Reranker-Base	4.310	0.329	0.118	0.205	0.051
	AMR	Ada2	Bge-Reranker-Base	4.378	0.327	0.119	0.204	0.051
	AMR	Bge-Small-en-v1.5	LLMRerank	4.414	0.341	0.125	0.217	0.059
Qwen-7B	AMR	Ada2	Bge-Reranker-Base	4.405	0.337	0.120	0.216	0.056
	AMR	Ember-v1	LLMRerank	4.432	0.339	0.121	0.215	0.056
	SWR	Ada2	All-Mpnet-Base-v2	4.184	0.233	0.078	0.152	0.030
LLaMA2-7B	AMR	Bge-Small-en-v1.5	Bge-Reranker-Base	4.268	0.239	0.078	0.151	0.031
	AMR	Bge-Small-en-v1.5	LLMRerank	4.287	0.233	0.076	0.149	0.031
	AMR	Ember-v1	Bge-Reranker-Base	3.970	0.304	0.118	0.211	0.048
Gemini-Pro	AMR	Ember-v1	LLMRerank	3.990	0.306	0.119	0.211	0.052
	AMR	Bge-Small-en-v1.5	LLMRerank	3.989	0.303	0.119	0.210	0.051

Table 3: Systematic performance comparison of RAG-based LFQA system with different configurations.

Module	Model	Average Score
	Ada2	4.586
Embedder	Ember-v1	4.486
Embedder	Bge-Small-en-v1.5	4.455
	Gte-Large	4.261
	AMR	4.492
Retriever	SWR	4.466
	Vector Retrieval	4.358
	Bge-Reranker-Base	4.489
Reranker	LLMRerank	4.469
	All-Mpnet-Base-v2	4.383
D	AMR+Ada2+LLMRerank	4.622
Best-performing	SWR+Ada2+Bge-Reranker-Base	4.620
Configurations	SWR+Ada2+All-Mpnet-Base-v2	4.620

Table 4: Performance comparison of embedders, retrievers, rerankers, and best-performing configuration. GPT-4 scores are generated regarding question-evidence relevance.

The selection of the models for each module is summarzied as follows:

The Embedder Module The role of the embedder module is to convert human language into a vector representation that can be understood and processed by computers. In our experiments, we adopt four popular embedding models that have achieved high rankings on the Hugging Face leader-board, including (1) BAAI's Bge-small-en-v1.5 (Xiao and Liu, 2023), (2) NLPer's Gte-large (Li

et al., 2023), (3) LLMRails' Ember-v1<sup>5</sup>, and (4) OpenAI's Ada2<sup>6</sup>.

The Retriever Module The retriever module forms the backbone of our experiment by searching and retrieving relevant context related to a given question. We explore three retriever methods, including Auto Merging Retriever (AMR) (Liu, 2023), (2) Sentence Window Retriever (SWR) (llamaindex, 2023), and a simple vector-based retriever approach. AMR organizes documents into a hierarchical tree system with parent nodes' contents distributed among child nodes. This enables users to determine the relevance of the parent node based on its child nodes' relevance to the query. SWR fetches context from a custom knowledge base by considering a broader context and retrieving sentences around the most relevant sentence. This leads to the generation of higher-quality context. Finally, the vector-based retriever approach simply searches for related context through a vector index. The Reranker Module The primary objective of rerankers is to refine the retrieved information by repositioning the most pertinent content towards

the prompt edges. To accomplish this, we examine

<sup>5</sup>https://huggingface.co/llmrails/ember-v1
6https://platform.openai.com/docs/guides/
embeddings

Model	# of Unanswered Questions		Accuracy(%)		Answer&Evidence Relevance		ROUGE-L		BLEU	
	Base	Fine-tuned	Base	Fine-tuned	Base	Fine-tuned	Base	Fine-tuned	Base	Fine-tuned
GPT-3.5-turbo	21	0	4.30	4.08	4.34	4.39	0.21	0.19	0.05	0.03
Baichuan2-7B	0	0	4.50	4.51	4.73	4.73	0.20	0.20	0.05	0.04
Qwen-7B	13	10	4.43	4.43	4.59	4.35	0.19	0.19	0.04	0.04
Solar-10.7B	13	12	4.38	4.38	4.50	4.50	0.19	0.18	0.04	0.04
LLaMA2-7B	0	0	4.14	4.27	4.22	4.28	0.10	0.10	0.02	0.02
Gemini-Pro	61	-	2.46	-	1.85	-	0.15	-	0.02	-

Table 5: Performance comparison of generators. # of Unanswered Questions is the number of "can not provide answer based on the content" generated by different generators. We use the same embedder, retriever, and reranker in this experiment. An example of unanswered questions is shown in Appendix Table 23.

the influence of three rerankers on the overall system performance: (1) LLMRerank (Fajardo, 2023), (2) Bge-Ranker-Base<sup>7</sup>, and (3) All-Mpnet-Basev2(Song et al., 2020).

The Generator Module The generator module first consolidates the query and relevant document context prepared by the former modules into a well-structured and coherent prompt. These prompts are then fed to a LLM to generate final responses. To evaluate the performance of various LLMs, we include six *sota* models, including (1) Qwen-7B (Bai et al., 2023), (2) Baichuan2-7B (Yang et al., 2023), (3)LLaMA2-7B (Touvron et al., 2023), (4) GPT-3.5-turbo, (5) Solar-10.7B (Kim et al., 2023), and (6) Gemini-Pro (Team et al., 2023).

#### 4.2 Experimental Settings

To ensure a thorough understanding of each model within every module in a controlled manner, we systematically tested all configurations of models in each module in the RAG-based LFQA system to determine the optimal one. All configurations are evaluated on two sets of experiments - one where the generators were fine-tuned using the training set of *FinTextQA*, and another without such fine-tuning. Note that Gemini-Pro remains a private model and is thus excluded from the fine-tuning process.

To understand the robustness of the best systems, we select the three highest-ranking configurations based on their performance with generators in their base form. This criterion ensures a fair comparison with Gemini-Pro. We then evaluate the performance of these systems under conditions of increased noise by incrementally adding numbers of documents from one to three.

Hyperparameter settings involved in the experi-

ments are set as follows:

**Retrievers** For AMR, we define three levels of chunk sizes: 2048 for the first level, 512 for the second, and 128 for the third. For the SWR method, we set the window size to 3. For all retrievers, the similarity top k value was set to 6.

**Rerankers** We set the LLMRerank batch size to 5, and the top *n* values of LLMRerank, Bge-Reranker-Base, and All-Mpnet-Base-v2 to 4.

**Generator** We use AzureOpenai's API <sup>8</sup> to access GPT-3.5-turbo and GPT-4-0314 for GPT series models. Google VertexAI API<sup>9</sup> is used to access Gemini-Pro. The LLaMA2, Baichuan2, and Qwen models are all used in their 7B versions, while the Solar model is accessed in the 10.7B version. Finetuning of open-source models is carried out on the training set of *FinTextQA*. For GPT-3.5-turbo, we adopt the fine-tuning methods in Azure AI Studio<sup>10</sup>, setting the batch size to 2, learning rate multiplier to 1, and epochs to 5.

GPTQConfig (Frantar et al., 2022) is used to load the Qwen-7B model in 4-bit, the GenerationConfig (Joao Gante, 2022) for Baichuan2-7B in 4-bit, and the BitsAndBytesConfig (Belkada, 2023) for LLaMA2-7B and Solar-10.7B in 4-bit. We employ LoRA for LLaMA2-7B, Baichuan2-7B, Qwen-7B, and Solar-10.7B, with the rank set to 1, alpha set to 32, and dropout at 0.1. Prefix token lengths are set to 2048, learning rate to 1.0e-3, batch size to 2, and maximum input and target length to 2048. All fine-tuning efforts are performed using 12 NVIDIA RTX3090 GPUs for 10 epochs.

<sup>&</sup>lt;sup>7</sup>https://huggingface.co/BAAI/bge-reranker-base

<sup>8</sup>https://azure.microsoft.com/en-us/products/ ai-services/openai-service

<sup>9</sup>https://cloud.google.com/vertex-ai/docs/ reference/rest

<sup>10</sup>https://oai.azure.com

#### 4.3 Evaluation Methods

#### 4.3.1 Evaluation of Individual Modules

Embedders, Retrievers, and Rerankers. To evaluate the performance of these modules and their combined performance in evidence generation, we use GPT-4 to analyze the relevance between questions and retrieved citations (aka. evidence). In detail, GPT-4 is asked to grade the question-evidence relevance on a five-point Likert scale. The average score, referred to as the 'GPT-4 score', is calculated for overall performance evaluation. The prompt used for GPT-4-aided evaluation is shown in Appendix A.2.

Generators. To evaluate the performance of generators, we employ automatic metrics comprising matching-based measures such as ROUGE-1, ROUGE-2, and ROUGE-L (Lin, 2004), as well as the BLEU score (Papineni et al., 2002). However, since prior research (Zheng et al., 2023) shows that matching-based metrics may overestimate performance in long sequences, we also use the GPT-4 evaluation method mentioned above to assess evidence-answer relevance. In addition, we report the ratio of unanswered questions in the responses (e.g., cases when models return "can not provide answer based on the content).

# 4.3.2 Overall Evaluation of the RAG-based LFQA System

ROUGE (Lin, 2004) and BLEU (Papineni et al., 2002)) are used to automatically measure the overall system performance. The GPT-4 scoring method is used to evaluate the answers from helpfulness, relevance, accuracy, depth, and creativity. Additionally, we invite three annotators to rank top-performing answers from all tested models and compare them with the ground truth answers, capturing human perception and assessing subjective response quality. Further details of human evaluation can be found in Appendix A.1.

## 4.4 Results

Embedders, Retrievers, and Rerankers Table 4 shows the GPT-4 score of different embedders, retrievers, and rerankers, which constitute the evidence generation pipeline. It also shows at the end the best-performing evidence-generation module combinations. We observe that the highest-performing embedding model is Ada2, achieving a score of 4.586, followed by Ember-v1 (4.486) and Bge-Small-en-v1.5 (4.455) with similar scores.

	Answer	Answer	Answer	Answer
	One	Two	Three	Four
Average Ranking	2.19	2.11	3.10	2.60

Table 6: Comparison of the average rankings of four answers generated by top RAG systems.

Gte-Large lagged with a noticeable gap with a score of 4.261. Among the retrievers we assess, AMR outperforms the rest with an impressive score of 4.492. SWR ranks second at 4.466, while the simple vector-based approach has the lowest performance with a score of 4.358.

Among the rerankers, Bge-Reranker-Base performs the best, achieving a competitive score of 4.489. LLMRerank ranks second with a score of 4.469, followed by All-Mpnet-Base-v2 with a score of 4.383.

The evidence generation modules together, we observe that the combination of AMR, Ada2, and Bge-Reranker-Base yields the highest score of 4.622, followed by the combination of SWR, Ada2, and Bge-Reranker-Base/All-Mpnet-Base-v2, with a score of 4.620. The marginal differences in performance among these leading combinations indicate that a variety of configurations are capable of yielding satisfactory outcomes for evidence generation.

Generators Table 5 shows the comparison of different generators, contrasted by their base form and fine-tuned form. Although the fine-tuned models have a decreasing loss (from 2.5 to 0.1), they do not have significant improvement. They demonstrate slightly lower performance in terms of GPT-4 score, ROUGE-L, and BLEU scores. However, fine-tuned models have less unanswered questions, showing better understanding capabilities than their base forms.

We also observe that while Gemini-Pro shows high numeric scores, it struggles the most in generating contextually relevant responses. Conversely, Baichuan2-7B demonstrates the best prompt comprehension ability. GPT-3.5-turbo experiences more difficulty with contextual understanding, affecting its overall performance, while LLaMA2 has minimal context-related problems. However, LLaMA2 generates instances of simply rephrasing prompts, resulting in reduced accuracy scores.

**RAG-based LFQA System** Table 3 shows the performance comparison of RAG-based LFQA system with generators in their base forms. We observe that system with the top-3 performing config-

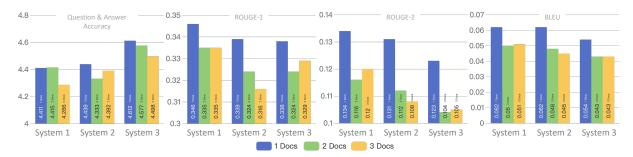


Figure 4: Evaluation of Three Best-performing system configurations with Different Numbers of Input Documents

urations incorporate GPT-3.5-turbo and Baichuan2-7B as generators. In contrast, system configurations using the Gemini-Pro generator yield suboptimal performance in terms of accuracy. Meanwhile, we observe that system employing LLaMA2-7B as generators show the lowest ROUGE and BLEU scores among all the configurations tested. More results on the performances of different generators in the RAG systems are provided in Appendix A.3.

The top-scoring system configurations comprise (1) GPT-3.5-turbo, AMR, Ada2, and LLM-RERanker (noted as system 1); GPT-3.5-turbo, AMR, Ember-v1, and Bge-Reranker-Base (system 2); (3) Baichuan2-7B, AMR, Ada2, and Bge-Reranker-Base (system 3).

Table 6 shows the annotator-ranked preference of these top system configurations. We notice that some model-generated answers obtain higher average rankings than corresponding ground truths. For instance, Answer 2, produced by system 3, attains an average ranking of 2.11, outperforming the ground truth (2.19). Further investigation into annotator feedback reveals that annotators favor Answer 2 because it gives accurate responses while providing additional details. Answer 3, generated by system 1 performs the worst with the highest average ranking (3.10). Answer 4, generated by system 2, achieves an average ranking of 2.60.

# **Best system configuration in Multi-Document Settings** Figure 4 shows the performance of the

three best-performing system configurations when given different numbers (n = 1 to 3) of documents. We observe a consistent pattern from the results: as the number of input documents increases, all system performance tend to decline. However, exceptions are also noted. For instance, the scores for certain instances with three documents marginally surpasses those with two documents in system 2 when compared to the accuracy score. Further investigation shows that the performance is depen-

dent on the total context words of the input. When the number of context words reaches about 34k words, adding more input documents exerts a less marginal effect on system performance.

#### 5 Conclusion

This study presents *FinTextQA*, an LFQA dataset specifically designed for the financial domain. The dataset is comprehensive, covering complex financial question systems and including queries on financial regulations and policies. This makes it a valuable resource for further research and evaluation of RAG modules and large language models. We also introduce a robust evaluation system that leverages human ranking, automatic metrics, and GPT-4 scoring to assess various facets of model performance. Our results suggest that the most effective combination of models and modules for finance-related LFQA tasks includes Ada2, AMR, Bge-Reranker-Base, and Baichuan2-7B.

#### Limitations

Despite its expert curation and high quality, *Fin-TextQA* contains a relatively smaller number of QA pairs compared to larger AI-generated datasets. This limitation could potentially affect the generalizability of models trained on it when applied to broader real-world applications. High-quality data are challenging to acquire, and copyright restrictions often prevent sharing. Therefore, future research should concentrate on data augmentation and the development of innovative methods to address data scarcity. Expanding the dataset by incorporating more diverse sources and exploring advanced RAG capabilities and retrieval frameworks could also be beneficial.

#### **Ethical Statement**

In this study, we uphold rigorous ethical standards and endeavor to mitigate any potential risks.

- While constructing our dataset, we meticulously ensure that all data are acquired through lawful and ethical means. Adhering to the Fair Use principle, the dataset is exclusively utilized for academic research purposes and is strictly prohibited from commercial exploitation.
- We bear the responsibility of openly sharing the interface, dataset, codes, and trained models with the public. Nonetheless, there exists a possibility of malicious misuse of these resources. For instance, our models could be employed to generate responses without appropriately crediting the information source. We are committed to ensuring their ethical use and guarding against any malicious or harmful intent.
- We are dedicated to mitigating bias, discrimination, or stereotypes during annotation by systematically excluding any questionable examples. To achieve this, we provide thorough training to annotators using 20 samples until they achieve an average accuracy score of 3.8 out of 5. We continually assess their performance throughout the annotation process. Additionally, we provide compensation of \$114 per day to annotators until the completion of the annotation task.

#### References

Jinze Bai, Shuai Bai, Yunfei Chu, Zeyu Cui, Kai Dang, Xiaodong Deng, Yang Fan, Wenbin Ge, Yu Han, Fei Huang, et al. 2023. Qwen technical report. *arXiv* preprint arXiv:2309.16609.

Younes Belkada. 2023. Bitsandbytes.

- Valeriia Bolotova-Baranova, Vladislav Blinov, Sofya Filippova, Falk Scholer, and Mark Sanderson. 2023. Wikihowqa: A comprehensive benchmark for multidocument non-factoid question answering. In *Proceedings of the 61st Annual Meeting of the Association for Computational Linguistics (Volume 1: Long Papers)*, pages 5291–5314.
- Zhiyu Chen, Wenhu Chen, Charese Smiley, Sameena Shah, Iana Borova, Dylan Langdon, Reema Moussa, Matt Beane, Ting-Hao Huang, Bryan Routledge, et al. 2021. Finqa: A dataset of numerical reasoning over financial data. *arXiv preprint arXiv:2109.00122*.
- Xin Cheng, Di Luo, Xiuying Chen, Lemao Liu, Dongyan Zhao, and Rui Yan. 2023. Lift yourself up: Retrieval-augmented text generation with self memory. *arXiv preprint arXiv:2305.02437*.

- Roberto Confalonieri, Ludovik Coba, Benedikt Wagner, and Tarek R Besold. 2021. A historical perspective of explainable artificial intelligence. *Wiley Interdisciplinary Reviews: Data Mining and Knowledge Discovery*, 11(1):e1391.
- Andrei Fajardo. 2023. Llm reranker demonstration (great gatsby).
- Angela Fan, Yacine Jernite, Ethan Perez, David Grangier, Jason Weston, and Michael Auli. 2019. Eli5: Long form question answering. *arXiv preprint arXiv:1907.09190*.
- Elias Frantar, Saleh Ashkboos, Torsten Hoefler, and Dan Alistarh. 2022. Gptq: Accurate post-training quantization for generative pre-trained transformers. *arXiv preprint arXiv:2210.17323*.
- Yunfan Gao, Yun Xiong, Xinyu Gao, Kangxiang Jia, Jinliu Pan, Yuxi Bi, Yi Dai, Jiawei Sun, and Haofen Wang. 2023. Retrieval-augmented generation for large language models: A survey. *arXiv preprint arXiv:2312.10997*.
- Kelvin Guu, Kenton Lee, Zora Tung, Panupong Pasupat, and Mingwei Chang. 2020. Retrieval augmented language model pre-training. In *International conference on machine learning*, pages 3929–3938. PMLR.
- Wookje Han, Jinsol Park, and Kyungjae Lee. 2023. Prewome: Exploiting presuppositions as working memory for long form question answering. In *Proceedings of the 2023 Conference on Empirical Methods in Natural Language Processing*, pages 8312–8322.
- Ivan Ilin. 2023. Advanced rag techniques: an illustrated overview.
- Pranab Islam, Anand Kannappan, Douwe Kiela, Rebecca Qian, Nino Scherrer, and Bertie Vidgen. 2023. Financebench: A new benchmark for financial question answering. *arXiv preprint arXiv:2311.11944*.
- Sylvain Gugger Joao Gante. 2022. [link].
- Dahyun Kim, Chanjun Park, Sanghoon Kim, Wonsung Lee, Wonho Song, Yunsu Kim, Hyeonwoo Kim, Yungi Kim, Hyeonju Lee, Jihoo Kim, et al. 2023. Solar 10.7 b: Scaling large language models with simple yet effective depth up-scaling. *arXiv* preprint *arXiv*:2312.15166.
- Patrick Lewis, Ethan Perez, Aleksandra Piktus, Fabio Petroni, Vladimir Karpukhin, Naman Goyal, Heinrich Küttler, Mike Lewis, Wen-tau Yih, Tim Rocktäschel, et al. 2020. Retrieval-augmented generation for knowledge-intensive nlp tasks. *Advances in Neural Information Processing Systems*, 33:9459–9474.
- Zehan Li, Xin Zhang, Yanzhao Zhang, Dingkun Long, Pengjun Xie, and Meishan Zhang. 2023. Towards general text embeddings with multi-stage contrastive learning. *arXiv preprint arXiv:2308.03281*.

- Chin-Yew Lin. 2004. Rouge: A package for automatic evaluation of summaries. In *Text summarization branches out*, pages 74–81.
- Jerry Liu. 2023. Auto merging retriever.
- llamaindex. 2023. Sentence window retriever.
- Macedo Maia, Siegfried Handschuh, André Freitas, Brian Davis, Ross McDermott, Manel Zarrouk, and Alexandra Balahur. 2018. Www'18 open challenge: financial opinion mining and question answering. In *Companion proceedings of the the web conference* 2018, pages 1941–1942.
- Kishore Papineni, Salim Roukos, Todd Ward, and Wei-Jing Zhu. 2002. Bleu: a method for automatic evaluation of machine translation. In *Proceedings of the* 40th annual meeting of the Association for Computational Linguistics, pages 311–318.
- Yujia Qin, Zihan Cai, Dian Jin, Lan Yan, Shihao Liang, Kunlun Zhu, Yankai Lin, Xu Han, Ning Ding, Huadong Wang, et al. 2023. Webcpm: Interactive web search for chinese long-form question answering. arXiv preprint arXiv:2305.06849.
- Zackary Rackauckas. 2024. Rag-fusion: a new take on retrieval-augmented generation. *arXiv* preprint *arXiv*:2402.03367.
- Kaitao Song, Xu Tan, Tao Qin, Jianfeng Lu, and Tie-Yan Liu. 2020. Mpnet: Masked and permuted pretraining for language understanding. Advances in Neural Information Processing Systems, 33:16857–16867.
- Gemini Team, Rohan Anil, Sebastian Borgeaud, Yonghui Wu, Jean-Baptiste Alayrac, Jiahui Yu, Radu Soricut, Johan Schalkwyk, Andrew M Dai, Anja Hauth, et al. 2023. Gemini: a family of highly capable multimodal models. *arXiv preprint arXiv:2312.11805*.
- Neil C Thompson, Kristjan Greenewald, Keeheon Lee, and Gabriel F Manso. 2020. The computational limits of deep learning. *arXiv preprint arXiv:2007.05558*.
- Hugo Touvron, Louis Martin, Kevin Stone, Peter Albert, Amjad Almahairi, Yasmine Babaei, Nikolay Bashlykov, Soumya Batra, Prajjwal Bhargava, Shruti Bhosale, et al. 2023. Llama 2: Open foundation and fine-tuned chat models. *arXiv preprint arXiv:2307.09288*.
- Jiayang Wu, Wensheng Gan, Zefeng Chen, Shicheng Wan, and Hong Lin. 2023. Ai-generated content (aigc): A survey. *arXiv preprint arXiv:2304.06632*.
- Shitao Xiao and Zheng Liu. 2023. [link].
- Aiyuan Yang, Bin Xiao, Bingning Wang, Borong Zhang, Ce Bian, Chao Yin, Chenxu Lv, Da Pan, Dian Wang, Dong Yan, et al. 2023. Baichuan 2: Open large-scale language models. *arXiv preprint arXiv:2309.10305*.

- Zhiqiang Yuan, Junwei Liu, Qiancheng Zi, Mingwei Liu, Xin Peng, and Yiling Lou. 2023. Evaluating instruction-tuned large language models on code comprehension and generation. *arXiv preprint arXiv:2308.01240*.
- Lianmin Zheng, Wei-Lin Chiang, Ying Sheng, Siyuan Zhuang, Zhanghao Wu, Yonghao Zhuang, Zi Lin, Zhuohan Li, Dacheng Li, Eric Xing, et al. 2023. Judging llm-as-a-judge with mt-bench and chatbot arena. *arXiv preprint arXiv:2306.05685*.
- Fengbin Zhu, Wenqiang Lei, Youcheng Huang, Chao Wang, Shuo Zhang, Jiancheng Lv, Fuli Feng, and Tat-Seng Chua. 2021. Tat-qa: A question answering benchmark on a hybrid of tabular and textual content in finance. *arXiv preprint arXiv:2105.07624*.

#### A Appendix

#### A.1 Evaluate Human Performance

In our study, we've made it a priority to closely consider the human aspect of performance, covering everything from how we gather data to how we evaluate the answers produced. Our team of annotators, all of whom hold master's degrees with their education conducted in English, play a crucial role in this process.

To accurately identify citations and references, we've laid out a detailed five-step annotation process. At the outset, we provide our team of three annotators with a benchmark example of what a correct citation looks like (shown in Table 9). This serves to clarify several critical criteria: how well the answer fits with the context (Groundedness), how relevant the answer is to the question asked (Answer Relevance), and how the question relates to the context provided (Context Relevance).

After this initial step, the annotators first conduct a practice round involving 20 data samples. Here, they compare their citation identifications against gold standard annotations. We then score their findings and give them feedback to help refine their skills. Once they've shown they've got a good handle on the process, they move on to four more rounds, each with an increasing number of data samples to work through. By the end of this process, after completing 300 tasks, our annotators are well-versed in our annotation standards, ensuring a high level of accuracy in our data collection and analysis.

In each round, we randomly select 10% of the samples for evaluating annotator performance (Table 8). To minimize potential biases, we engage another three annotators to rate relevance and accuracy using a 5-point Likert Scale. Table 7 presents the performance of annotators, revealing that the average scores are above 4 after the first round's training. Context Relevance and Answer Relevance scores are above 3.

The relevance scores in the 5th round are comparatively lower due to the difficulty in finding citations in many pairs. Ultimately, we remove 60 pairs with relevance scores lower than 2 or those lacking citations in the document, retaining 240 pairs for further analysis. This rigorous evaluation and annotation process ensures the quality of *FinTextOA*.

During the answer evaluation phase, annotator competence is measured through their performance

Round	Average Score	Context Relevance	Answer Relevance
1st - 20 pairs	3.83	4.05	3.44
2nd - 40 pairs	4.08	4.32	3.75
3rd - 60pairs	4.17	4.13	3.65
4th - 80 pairs	4.04	4.08	3.50
5th - 100pairs	4.13	3.51	3.13

Table 7: Performance of human annotation

**Ground Truth Citation** 1. Below the notification thresholds, the Commission should be able to require the notification of potentially subsidised concentrations that were not yet implemented or the notification of potentially subsidised bids prior to the award of a contract, if it considers that the concentration or the bid would merit ex ante review given its impact in the Union. 2. The Commission may request the prior notification of any concentration which is not a notifiable concentration within the meaning of Article 20 at any time prior to its implementation where the Commission suspects that foreign subsidies may have been granted to the undertakings concerned in the three years prior to the concentration. Such concentration shall be deemed to be a notifiable concentration for the purposes of this Regulation. 3. By way of derogation from paragraph 2 of this Article, Articles 21 and 29 shall apply from 12 October 2023.

Annotator Citation "1. This Regulation shall enter into force on the twentieth day following that of its publication in the Official Journal of the European Union. 2. It shall apply from 12 July 2023. 3. By way of derogation from paragraph 2 of this Article, Articles 47 and 48 shall apply from 11 January 2023 and Article 14(5), (6) and (7) shall apply from 12 January 2024. 4. By way of derogation from paragraph 2 of this Article, Articles 21 and 29 shall apply from 12 October 2023."

Score: 3/5

Feedback: Only select part of the citations, which can not fully answer the question.

Table 8: An example of scoring evidence found by annotators

in three TOEFL reading tests, ensuring strong reading comprehension skills. Proceeding to the ranking of generated answers, several responses — including ground truth answers — are presented without revealing their origin. If ground truth answers rank too low, the evaluation is considered unsuitable; if ranked within the top two among four responses, the evaluation is considered appropriate.

## A.2 Prompt of GPT-4-aided Evaluation

Figure 5 shows the prompt we use to ask GPT-4 to evaluate the relevance and accuracy of model-generated answers in our experiments.

## A.3 Experiment Results of Different Generators in RAG Systems

Table 10 - 15 shows a systematic performance comparison of RAG systems with different models in each module.

## A.4 Example of Question Types

Table 16 - 21 shows the samples of QA pairs in each question type.

```
USER: f'''
the user instruction {question_prompt} includes the question and content. the response {generated_answer} is generated by GPT model.

Please act as an impartial judge and evaluate the quality of the response provided by AI assistant to the content and question displayed upper!

You should give three scores to the response. the highest score is 5 and the lowest score is 1. the scores include:

Score 1: the total score considering factors helpfulness, relevance, accuracy, depth, creativity, and level of detail of the response.

Score 2: the relevancy of question and content.

Score 3: the relevancy of content and response.

Avoid any position biases and ensure that the order in which the responses were presented does not influence your decision. Do not allow the length of the responses to influence your evaluation,

Do not favor certain names of the assistants.

Be as objective as possible.

Directly output the score and strictly follow the format:

### Score 1: number ### Score 2: number ### Score 3: number
```

Figure 5: Prompt of the GPT-4 Scoring Evaluation Method.

Institute	European Union
Document	REGULATION (EU) 2022/2560 OF THE EUROPEAN PARLIAMENT AND OF THE COUNCIL
Question	Are transactions signed between 12 July 2023 and 12 October 2023 (and implemented on 12 October 2023 or later) subject to mandatory notification under Regulation EU 2022/2560?
Answer	Notifiable concentrations under Article 20 of Regulation EU 2022/2560 for which the agreement was concluded on 12 July 2023 or later but which have not yet been implemented on 12 October 2023, will need to be notified pursuant to Article 21 of Regulation EU 2022/2560 and are subject to the standstill obligation under Article 24 of Regulation EU 2022/2560. By contrast, the notification obligation does not apply to concentrations for which the agreement was concluded on 12 July 2023 or later but which are implemented before 12 October 2023. Notifying Parties are encouraged to engage in pre-notification contacts, in principle as of September 2023, in advance to facilitate the submission of notifications as from 12 October 2023.
Citation	Notifiable concentrations under Article 20 of Regulation EU 2022/2560 for which the agreement was concluded on 12 July 2023 or later but which have not yet been implemented on 12 October 2023, will need to be notified pursuant to Article 21 of Regulation EU 2022/2560 and are subject to the standstill obligation under Article 24 of Regulation EU 2022/2560. By contrast, the notification obligation does not apply to concentrations for which the agreement was concluded on 12 July 2023 or later but which are implemented before 12 October 2023. Notifying Parties are encouraged to engage in pre-notification contacts, in principle as of September 2023, in advance to facilitate the submission of notifications as from 12 October 2023.
Groundedness	5
Answer Relevance	5

Table 9: A Sample of Ground Truth Annotations

Retriever	Embedder	Reranker	Question & Answer Accuracy	ROUGE-1	ROUGE-2	ROUGE-L	BLEU
		Bge-Reranker-Base	4.420	0.340	0.130	0.218	0.062
	Bge-Small-en-v1.5	LLMRerank	4.399	0.335	0.126	0.214	0.058
		All-Mpnet-Base-v2	4.261	0.320	0.116	0.205	0.048
		Bge-Reranker-Base	4.359	0.338	0.129	0.218	0.060
	Ada2	LLMRerank	4.411	0.346	0.134	0.224	0.062
AMR		All-Mpnet-Base-v2	4.291	0.327	0.121	0.209	0.053
AMK		Bge-Reranker-Base	4.439	0.339	0.131	0.221	0.062
	Ember-v1	LLMRerank	4.365	0.341	0.130	0.221	0.060
		All-Mpnet-Base-v2	4.278	0.328	0.120	0.211	0.052
		Bge-Reranker-Base	4.319	0.332	0.125	0.213	0.056
	Gte-Large	LLMRerank	4.312	0.325	0.121	0.207	0.052
		All-Mpnet-Base-v2	4.252	0.312	0.108	0.197	0.045
		Bge-Reranker-Base	4.426	0.322	0.114	0.208	0.050
	Bge-Small-en-v1.5	LLMRerank	4.378	0.325	0.114	0.209	0.050
		All-Mpnet-Base-v2	4.367	0.327	0.116	0.211	0.051
		Bge-Reranker-Base	4.464	0.320	0.113	0.208	0.048
	Ada2	LLMRerank	4.462	0.321	0.116	0.209	0.052
SWR		All-Mpnet-Base-v2	4.361	0.320	0.116	0.206	0.052
SWK		Bge-Reranker-Base	4.405	0.331	0.120	0.216	0.053
	Ember-v1	LLMRerank	4.384	0.328	0.118	0.214	0.053
		All-Mpnet-Base-v2	4.394	0.323	0.113	0.210	0.049
		Bge-Reranker-Base	4.183	0.312	0.108	0.200	0.046
	Gte-Large	LLMRerank	4.268	0.309	0.109	0.201	0.047
		All-Mpnet-Base-v2	4.255	0.311	0.108	0.201	0.046
		Bge-Reranker-Base	4.255	0.325	0.121	0.209	0.053
	Bge-Small-en-v1.5	LLMRerank	4.255	0.330	0.126	0.212	0.057
	-	All-Mpnet-Base-v2	4.215	0.339	0.125	0.216	0.058
		Bge-Reranker-Base	4.218	0.331	0.125	0.213	0.057
	Ada2	LLMRerank	4.289	0.326	0.124	0.210	0.057
X7 . D		All-Mpnet-Base-v2	4.249	0.332	0.124	0.213	0.058
Vector Retriever		Bge-Reranker-Base	4.243	0.330	0.124	0.212	0.056
	Ember-v1	LLMRerank	4.253	0.327	0.119	0.208	0.053
		All-Mpnet-Base-v2	4.278	0.327	0.124	0.210	0.057
		Bge-Reranker-Base	4.065	0.316	0.110	0.200	0.048
	Gte-Large	LLMRerank	4.034	0.320	0.115	0.204	0.051
		All-Mpnet-Base-v2	4.099	0.314	0.112	0.199	0.049

Table 10: Detailed Experiment Results of GPT-3.5-turbo in RAG Systems.

Retriever	Embedder	Reranker	Question & Answer Accuracy	ROUGE-1	ROUGE-2	ROUGE-L	BLEU
		Bge-Reranker-Base	4.536	0.331	0.119	0.213	0.052
	Bge-Small-en-v1.5	LLMRerank	4.544	0.336	0.120	0.213	0.052
	-	All-Mpnet-Base-v2	4.527	0.320	0.110	0.201	0.047
		Bge-Reranker-Base	4.612	0.338	0.123	0.217	0.054
	Ada2	LLMRerank	4.578	0.340	0.124	0.219	0.057
AMR		All-Mpnet-Base-v2	4.521	0.320	0.112	0.201	0.049
AMK		Bge-Reranker-Base	4.513	0.333	0.120	0.215	0.053
	Ember-v1	LLMRerank	4.618	0.334	0.124	0.215	0.058
		All-Mpnet-Base-v2	4.549	0.331	0.116	0.209	0.050
		Bge-Reranker-Base	4.540	0.323	0.112	0.208	0.050
	Gte-Large	LLMRerank	4.532	0.328	0.119	0.210	0.053
		All-Mpnet-Base-v2	4.536	0.314	0.102	0.198	0.044
		Bge-Reranker-Base	4.605	0.294	0.090	0.183	0.034
	Bge-Small-en-v1.5	LLMRerank	4.593	0.304	0.097	0.192	0.038
	-	All-Mpnet-Base-v2	4.616	0.302	0.097	0.189	0.038
		Bge-Reranker-Base	4.606	0.305	0.101	0.195	0.041
	Ada2	LLMRerank	4.586	0.309	0.099	0.191	0.039
SWR		All-Mpnet-Base-v2	4.540	0.307	0.100	0.193	0.039
SWK		Bge-Reranker-Base	4.584	0.311	0.105	0.197	0.043
	Ember-v1	LLMRerank	4.568	0.311	0.104	0.194	0.044
		All-Mpnet-Base-v2	4.571	0.308	0.104	0.195	0.042
		Bge-Reranker-Base	4.589	0.307	0.101	0.193	0.041
	Gte-Large	LLMRerank	4.553	0.305	0.101	0.193	0.042
		All-Mpnet-Base-v2	4.576	0.300	0.098	0.188	0.039
		Bge-Reranker-Base	4.458	0.316	0.109	0.203	0.045
	Bge-Small-en-v1.5	LLMRerank	4.481	0.314	0.106	0.201	0.045
		All-Mpnet-Base-v2	4.422	0.317	0.108	0.202	0.044
		Bge-Reranker-Base	4.477	0.319	0.113	0.206	0.050
	Ada2	LLMRerank	4.481	0.318	0.113	0.204	0.050
ector Retriever		All-Mpnet-Base-v2	4.470	0.317	0.112	0.202	0.049
rector Ketriever		Bge-Reranker-Base	4.513	0.324	0.113	0.207	0.049
	Ember-v1	LLMRerank	4.464	0.329	0.115	0.210	0.051
		All-Mpnet-Base-v2	4.501	0.319	0.109	0.204	0.047
		Bge-Reranker-Base	4.416	0.317	0.106	0.201	0.048
	Gte-Large	LLMRerank	4.454	0.321	0.110	0.205	0.050
	-	All-Mpnet-Base-v2	4.409	0.312	0.108	0.202	0.045

Table 11: Detailed Experiment Results of Baichuan2-7B in RAG Systems.

			Accuracy	ROUGE-1	ROUGE-2	ROUGE-L	BLEU
		Bge-Reranker-Base	4.310	0.329	0.118	0.205	0.051
	Bge-Small-en-v1.5	LLMRerank	4.418	0.323	0.115	0.200	0.050
		All-Mpnet-Base-v2	4.331	0.312	0.106	0.193	0.045
-		Bge-Reranker-Base	4.378	0.327	0.119	0.204	0.051
	Ada2	LLMRerank	4.350	0.322	0.116	0.200	0.050
AMR -		All-Mpnet-Base-v2	4.357	0.323	0.111	0.197	0.045
AMK -		Bge-Reranker-Base	4.348	0.329	0.119	0.205	0.052
	Ember-v1	LLMRerank	4.388	0.330	0.117	0.204	0.052
		All-Mpnet-Base-v2	4.317	0.319	0.110	0.196	0.046
-		Bge-Reranker-Base	4.328	0.318	0.113	0.198	0.048
	Gte-Large	LLMRerank	4.338	0.318	0.110	0.197	0.045
		All-Mpnet-Base-v2	4.262	0.302	0.098	0.185	0.039
		Bge-Reranker-Base	4.431	0.296	0.094	0.184	0.037
	Bge-Small-en-v1.5	LLMRerank	4.462	0.298	0.095	0.184	0.037
		All-Mpnet-Base-v2	4.458	0.300	0.094	0.185	0.037
-		Bge-Reranker-Base	4.424	0.296	0.095	0.183	0.037
	Ada2	LLMRerank	4.460	0.297	0.096	0.182	0.037
SWR -		All-Mpnet-Base-v2	4.431	0.293	0.093	0.180	0.037
SWK -		Bge-Reranker-Base	4.456	0.305	0.097	0.190	0.039
	Ember-v1	LLMRerank	4.376	0.305	0.099	0.190	0.039
		All-Mpnet-Base-v2	4.394	0.307	0.100	0.190	0.041
-		Bge-Reranker-Base	4.344	0.297	0.094	0.184	0.037
	Gte-Large	LLMRerank	4.354	0.296	0.094	0.184	0.037
		All-Mpnet-Base-v2	4.361	0.297	0.095	0.184	0.038
		Bge-Reranker-Base	4.375	0.300	0.105	0.183	0.043
	Bge-Small-en-v1.5	LLMRerank	4.384	0.300	0.105	0.184	0.042
	•	All-Mpnet-Base-v2	4.414	0.301	0.106	0.184	0.043
-		Bge-Reranker-Base	4.422	0.298	0.106	0.183	0.044
	Ada2	LLMRerank	4.409	0.297	0.105	0.183	0.044
W . D . '		All-Mpnet-Base-v2	4.359	0.299	0.107	0.184	0.045
Vector Retriever -		Bge-Reranker-Base	4.441	0.299	0.106	0.185	0.045
	Ember-v1	LLMRerank	4.384	0.301	0.106	0.186	0.045
		All-Mpnet-Base-v2	4.420	0.297	0.106	0.184	0.045
-		Bge-Reranker-Base	4.253	0.285	0.096	0.172	0.040
	Gte-Large	LLMRerank	4.298	0.287	0.097	0.174	0.040
	-	All-Mpnet-Base-v2	4.304	0.290	0.096	0.174	0.040

Table 12: Detailed Experiment Results of Solar-10.7B in RAG Systems.

Retriever	Embedder	Reranker	Question & Answer Accuracy	ROUGE-1	ROUGE-2	ROUGE-L	BLEU
		Bge-Reranker-Base	4.445	0.331	0.118	0.211	0.055
	Bge-Small-en-v1.5	LLMRerank	4.414	0.341	0.125	0.217	0.059
	-	All-Mpnet-Base-v2	4.414	0.320	0.107	0.198	0.047
		Bge-Reranker-Base	4.405	0.337	0.120	0.216	0.056
	Ada2	LLMRerank	4.538	0.335	0.119	0.211	0.055
AMR		All-Mpnet-Base-v2	4.420	0.333	0.115	0.209	0.052
AMK		Bge-Reranker-Base	4.456	0.341	0.120	0.215	0.056
	Ember-v1	LLMRerank	4.432	0.339	0.121	0.215	0.056
		All-Mpnet-Base-v2	4.361	0.328	0.110	0.204	0.050
		Bge-Reranker-Base	4.399	0.336	0.118	0.210	0.051
	Gte-Large	LLMRerank	4.424	0.331	0.117	0.210	0.052
		All-Mpnet-Base-v2	4.368	0.315	0.103	0.195	0.044
		Bge-Reranker-Base	4.529	0.314	0.101	0.194	0.044
Bg	Bge-Small-en-v1.5	LLMRerank	4.517	0.320	0.104	0.198	0.043
		All-Mpnet-Base-v2	4.490	0.322	0.105	0.198	0.047
		Bge-Reranker-Base	4.540	0.326	0.110	0.206	0.050
	Ada2	LLMRerank	4.548	0.322	0.104	0.199	0.049
CHUD		All-Mpnet-Base-v2	4.525	0.323	0.110	0.204	0.051
SWR		Bge-Reranker-Base	4.473	0.324	0.106	0.202	0.046
	Ember-v1	LLMRerank	4.511	0.326	0.109	0.203	0.048
		All-Mpnet-Base-v2	4.508	0.321	0.106	0.198	0.045
		Bge-Reranker-Base	4.483	0.314	0.102	0.193	0.045
	Gte-Large	LLMRerank	4.424	0.316	0.104	0.196	0.046
		All-Mpnet-Base-v2	4.430	0.310	0.099	0.190	0.042
		Bge-Reranker-Base	4.424	0.310	0.101	0.194	0.046
	Bge-Small-en-v1.5	LLMRerank	4.416	0.302	0.098	0.190	0.040
	-	All-Mpnet-Base-v2	4.388	0.290	0.093	0.180	0.038
		Bge-Reranker-Base	4.430	0.299	0.102	0.190	0.044
	Ada2	LLMRerank	4.382	0.298	0.100	0.190	0.042
Variation Districtions		All-Mpnet-Base-v2	4.378	0.298	0.096	0.184	0.042
Vector Retriever		Bge-Reranker-Base	4.405	0.311	0.102	0.194	0.045
	Ember-v1	LLMRerank	4.468	0.312	0.099	0.194	0.041
		All-Mpnet-Base-v2	4.489	0.294	0.095	0.182	0.039
		Bge-Reranker-Base	4.302	0.288	0.086	0.175	0.037
	Gte-Large	LLMRerank	4.357	0.289	0.088	0.179	0.037
		All-Mpnet-Base-v2	4.369	0.294	0.094	0.183	0.039

Table 13: Detailed Experiment Results of Qwen-7B in RAG Systems.

Retriever	Embedder	Reranker	Question & Answer Accuracy	ROUGE-1	ROUGE-2	ROUGE-L	BLEU
		Bge-Reranker-Base	4.268	0.239	0.078	0.151	0.031
	Bge-Small-en-v1.5	LLMRerank	4.287	0.233	0.076	0.149	0.031
		All-Mpnet-Base-v2	4.240	0.199	0.058	0.127	0.021
		Bge-Reranker-Base	4.220	0.218	0.073	0.138	0.029
	Ada2	LLMRerank	4.250	0.219	0.074	0.141	0.030
AMR		All-Mpnet-Base-v2	4.203	0.206	0.062	0.131	0.022
AMK		Bge-Reranker-Base	4.215	0.230	0.076	0.146	0.031
	Ember-v1	LLMRerank	4.287	0.223	0.075	0.142	0.029
		All-Mpnet-Base-v2	4.272	0.215	0.063	0.134	0.021
		Bge-Reranker-Base	4.279	0.221	0.074	0.142	0.029
	Gte-Large	LLMRerank	4.272	0.212	0.068	0.135	0.025
	•	All-Mpnet-Base-v2	4.181	0.213	0.059	0.133	0.019
		Bge-Reranker-Base	4.141	0.214	0.067	0.137	0.025
	Bge-Small-en-v1.5	LLMRerank	4.202	0.225	0.072	0.145	0.027
	C	All-Mpnet-Base-v2	4.216	0.215	0.066	0.136	0.025
		Bge-Reranker-Base	4.222	0.220	0.070	0.141	0.026
	Ada2	LLMRerank	4.230	0.224	0.071	0.144	0.028
avv in		All-Mpnet-Base-v2	4.184	0.233	0.078	0.152	0.030
SWR		Bge-Reranker-Base	4.215	0.218	0.070	0.139	0.025
	Ember-v1	LLMRerank	4.196	0.203	0.065	0.131	0.023
		All-Mpnet-Base-v2	4.295	0.214	0.067	0.138	0.026
		Bge-Reranker-Base	4.181	0.206	0.064	0.135	0.022
	Gte-Large	LLMRerank	4.181	0.198	0.058	0.127	0.021
		All-Mpnet-Base-v2	4.259	0.206	0.062	0.131	0.022
		Bge-Reranker-Base	4.193	0.175	0.049	0.110	0.016
	Bge-Small-en-v1.5	LLMRerank	4.243	0.168	0.049	0.108	0.016
		All-Mpnet-Base-v2	4.193	0.162	0.043	0.102	0.013
		Bge-Reranker-Base	4.246	0.178	0.054	0.111	0.019
	Ada2	LLMRerank	4.179	0.176	0.055	0.110	0.022
		All-Mpnet-Base-v2	4.247	0.164	0.047	0.104	0.014
Vector Retriever		Bge-Reranker-Base	4.151	0.180	0.054	0.113	0.016
	Ember-v1	LLMRerank	4.256	0.177	0.052	0.111	0.017
		All-Mpnet-Base-v2	4.193	0.176	0.048	0.109	0.015
		Bge-Reranker-Base	4.229	0.155	0.042	0.098	0.013
	Gte-Large	LLMRerank	4.215	0.172	0.049	0.106	0.019

Table 14: Detailed Experiment Results of LLaMA2-7B in RAG Systems.

Retriever	Embedder	Reranker	Question & Answer Accuracy	ROUGE-1	ROUGE-2	ROUGE-L	BLEU
		Bge-Reranker-Base	3.887	0.298	0.115	0.206	0.045
	Bge-Small-en-v1.5	LLMRerank	3.989	0.303	0.119	0.210	0.051
	-	All-Mpnet-Base-v2 2	3.567	0.272	0.099	0.187	0.206         0.045           0.210         0.051           0.187         0.036           0.208         0.049           0.208         0.048           0.190         0.037           0.211         0.048           0.191         0.039           0.199         0.042           0.195         0.042           0.178         0.030           0.179         0.033           0.177         0.030           0.179         0.033           0.170         0.028           0.183         0.032           0.184         0.030           0.185         0.036           0.184         0.030           0.174         0.026           0.177         0.033           0.174         0.030           0.177         0.034           0.177         0.034           0.177         0.034           0.177         0.034           0.180         0.040           0.183         0.041           0.173         0.033           0.184         0.033
	-	Bge-Reranker-Base	4.063	0.302	0.118	0.208	0.049
	Ada2	LLMRerank	3.983	0.300	0.119	0.208	0.048
AMR		All-Mpnet-Base-v2	3.698	0.278	0.102	0.190	0.037
AMK		Bge-Reranker-Base	3.970	0.304	0.118	0.211	0.048
	Ember-v1	LLMRerank	3.990	0.306	0.119	0.211	0.052
		All-Mpnet-Base-v2	3.667	0.279	0.102	0.191	0.039
		Bge-Reranker-Base	3.840	0.294	0.111	0.199	0.042
	Gte-Large	LLMRerank	3.793	0.284	0.104	0.195	0.042
		All-Mpnet-Base-v2	3.344	0.255	0.093	0.178	0.030
		Bge-Reranker-Base	3.894	0.257	0.091	0.178	0.028
	Bge-Small-en-v1.5	LLMRerank	3.922	0.257	0.094	0.177	0.030
		All-Mpnet-Base-v2	3.894	0.259	0.092	0.179	0.033
		Bge-Reranker-Base	3.996	0.254	0.088	0.177	0.028
	Ada2	LLMRerank	3.975	0.253	0.089	0.176	0.030
CIVID		All-Mpnet-Base-v2	4.023	0.261	0.095	0.183	0.032
SWR	-	Bge-Reranker-Base	3.938	0.272	0.102	0.189	0.036
	Ember-v1	LLMRerank	4.037	0.268	0.101	0.188	0.036
		All-Mpnet-Base-v2	4.035	0.269	0.094	0.184	0.030
		Bge-Reranker-Base	3.743	0.246	0.086	0.174	0.026
	Gte-Large	LLMRerank	3.731	0.249	0.093	0.176	0.033
		All-Mpnet-Base-v2 2	3.772	0.246	0.091	0.174	0.030
		Bge-Reranker-Base	3.914	0.262	0.091	0.177	0.032
	Bge-Small-en-v1.5	LLMRerank	3.948	0.256	0.091	0.177	0.036
		All-Mpnet-Base-v2	3.819	0.257	0.094	0.177	0.034
		Bge-Reranker-Base	3.930	0.262	0.097	0.180	0.040
	Ada2	LLMRerank	3.863	0.266	0.100	0.183	0.041
Vector Retriever		All-Mpnet-Base-v2	3.981	0.254	0.089	0.173	0.033
vector Ketriever		Bge-Reranker-Base	3.946	0.265	0.094	0.184	0.038
	Ember-v1	LLMRerank	3.873	0.258	0.090	0.176	0.033
		All-Mpnet-Base-v2	4.044	0.262	0.091	0.179	0.036
	-	Bge-Reranker-Base	3.521	0.227	0.076	0.157	0.027
	Gte-Large	LLMRerank	3.544	0.237	0.078	0.163	0.027
	· ·	All-Mpnet-Base-v2	3.542	0.229	0.078	0.158	0.027

Table 15: Detailed Experiment Results of Gemini-Pro in RAG Systems.

<b>Question Type</b>	Numerical Reasoning
Amount	336
Question	Critics have charged that compensation to top managers in the United States is simply too high and should be cut back. For example, focusing on large corporations, Mark Parker, CEO of Nike, earned about \$47.6 million in 2016. Are such amounts excessive? In answering, it might be help-ful to recognize that superstar athletes such as LeBron James, top entertainers such as Taylor Swift and Dwayne Johnson, and many others at the top of their respective fields earn at least as much, if not a great deal more.
Answer	"How much is too much? Who is worth more, Mark Parker or LeBron James? The simplest answer is that there is a market for executives just as there is for all types of labor. Executive compensation is the price that clears the market. The same is true for athletes and performers. Having said that, one aspect of executive compensation deserves comment. A primary reason executive compensation has grown so dramatically is that companies have increasingly moved to stock-based compensation. Such movement is obviously consistent with the attempt to better align stockholder and management interests. In recent years, stock prices have soared, so management has cleaned up. It is sometimes argued that much of this reward is due to rising stock prices in general, not managerial performance. Perhaps in the future, executive compensation will be designed to reward only differential performance, that is, stock price increases in excess of general market increases.

Table 16: An Example of Numerical Reasoning QA Pairs

<b>Question Type</b>	Multi-turn
Amount	985
Question	Who owns a corporation? Describe the process whereby the own-
	ers control the firm's management. What is the main reason that an
	agency relationship exists in the corporate form of organization?
	In this context, what kinds of problems can arise?
Answer	In the corporate form of ownership, the shareholders are the own-
	ers of the firm. The shareholders elect the directors of the corpora-
	tion, who in turn appoint the firm's management. This separation
	of ownership from control in the corporate form of organization
	is what causes agency problems to exist. Management may act in
	its own or someone else's. best interests, rather than those of the
	shareholders. If such events occur, they may contradict the goal of
	maximizing the share price of the equity of the firm.

Table 17: An Example of Multi-turn QA Pairs

<b>Question Type</b>	Finance Domain Knowledge
Amount	1205
Question	What is a pro forma statement of cash flows and what is its pur-
	pose?
Answer	A pro forma statement of cash flows estimates the borrower's
	future cash flows. It is supposed to provide insight into the future
	cash flows of the borrower and its ability to repay the loan.

Table 18: An Example of Finance Domain Knowledge QA Pairs

<b>Question Type</b>	Comparative Analysis
Amount	71
Question	Suppose a company has a preferred stock issue and a common stock issue. Both have just paid a \$2 dividend. Which do you think will have a higher price, a share of the preferred or a share of the common?
Answer	The common stock probably has a higher price because the dividend can grow, whereas it is fixed on the preferred. However, the preferred is less risky because of the dividend and liquidation preference, so it is possible the preferred could be worth more, depending on the circumstances.

Table 19: Example of Comparative Analysis QA Pair

Open-minded
436
Suppose you were the financial manager of a not-for-profit busi-
ness (a not-for-profit hospital, perhaps). What kinds of goals do
you think would be appropriate?
Such organizations frequently pursue social or political missions,
so many different goals are conceivable. One goal that is often
cited is revenue minimization; that is, provide whatever goods and
services are offered at the lowest possible cost to society. A better
approach might be to observe that even a not-for-profit business
has equity. Thus, one answer is that the appropriate goal is to
maximize the value of the equity.

Table 20: Example of Open-minded QA Pair

<b>Question Type</b>	Cause and Effect Analysis
Amount	37
Question	Last month, Central Virginia Power Company, which had been
	having trouble with cost overruns on a nuclear power plant that it
	had been building, announced that it was temporarily suspending
	payments due to the cash flow crunch associated with its invest-
	ment program. The company stock price dropped from \$28.50 to
	\$25 when this announcement was made. How would you interpret
	this change in the stock price (that is, what would you say caused
	it)?
Answer	The stock price dropped because of an expected drop in future
	dividends. Since the stock price is the present value of all future
	dividend payments, if the expected future dividend payments de-
	crease, then the stock price will decline.

Table 21: Example of Cause and Effect Analysis QA Pair

<b>Question Type</b>	Open-minded
Amount	436
Question	Suppose you were the financial manager of a not-for-profit busi-
	ness (a not-for-profit hospital, perhaps). What kinds of goals do
	you think would be appropriate?
Answer	Such organizations frequently pursue social or political missions,
	so many different goals are conceivable. One goal that is often
	cited is revenue minimization; that is, provide whatever goods and
	services are offered at the lowest possible cost to society. A better
	approach might be to observe that even a not-for-profit business
	has equity. Thus, one answer is that the appropriate goal is to
	maximize the value of the equity.

Table 22: Example of Open-minded QA Pair

Question	Refer to the previous exercise. Which type of foreign market
	intervention must the central bank of Colombia conduct to keep
	the exchange rate at a level where the currency is not under- or
	overvalued in terms of PPP?
Baichuan2-7B	To answer the above question, we need to know the current exchange rate of the Colombian peso relative to the U.S. dollar. Assuming the current exchange rate is not under- or overvalued
	in terms of PPP, the central bank of Colombia should conduct sterilized intervention to maintain this exchange rate. Sterilized
	intervention involves selling foreign assets (e.g., dollars) and purchasing domestic assets (e.g., pesos) to offset the effect of the
	intervention on the money supply. If the central bank sells dollars and buys pesos, the money supply in pesos will increase while the
	money supply in dollars will decrease. This will cause the value
	of the peso to appreciate relative to the dollar, maintaining the
~~~	current exchange rate.
GPT-3.5-turbo	Based on the content provided, the information necessary to answer the question is not present. The content does not mention the
	central bank of Colombia or provide any information about the
	exchange rate of the Colombian currency. Therefore, we cannot
	determine which type of foreign market intervention the central
	bank of Colombia must conduct to keep the exchange rate at a
	level where the currency is not under- or overvalued in terms of PPP.
<b>Ground Truth</b>	To eliminate the overvaluation in terms of PPP, the exchange rate
	for the Columbian peso needs to decline. The central bank of
	Colombia should undertake an unsterilized foreign market inter-
	vention in which it will sell the domestic currency (COP) and
	buy foreign reserves, in order to increase reserves of its banking
	system, decrease the domestic interest rate, and shift the expected
	return on domestic currency denominated assets curve to the left.

Table 23: An Example of Unanswered Questions. We compare answers generated by GPT-3.5-turbo and Baichuan2-7B with the same embedder, retriever, and Reranker.