Semantic Contextualization of Face Forgery: A New Definition, Dataset, and Detection Method

Mian Zou, Baosheng Yu, Yibing Zhan, Member, IEEE, Siwei Lyu, Fellow, IEEE, and Kede Ma, Senior Member, IEEE

Abstract—In recent years, deep learning has greatly streamlined the process of generating realistic fake face images. Aware of the dangers, researchers have developed various tools to spot these counterfeits. Yet none asked the fundamental question: What digital manipulations make a real photographic face image fake, while others do not? In this paper, we put face forgery in a semantic context and define that computational methods that alter semantic face attributes to exceed human discrimination thresholds are sources of face forgery. Guided by our new definition, we construct a large face forgery image dataset, where each image is associated with a set of labels organized in a hierarchical graph. Our dataset enables two new testing protocols to probe the generalization of face forgery detectors. Moreover, we propose a semantics-oriented face forgery detection method that captures label relations and prioritizes the primary task (i.e., real or fake face detection). We show that the proposed dataset successfully exposes the weaknesses of current detectors as the test set and consistently improves their generalizability as the training set. Additionally, we demonstrate the superiority of our semantics-oriented method over traditional binary and multi-class classification-based detectors.

Index Terms-Face forgery detection, face semantics, datasets.

I. INTRODUCTION

THE recent strides in deep learning [1]–[3] have significantly facilitated face forgery [4]. Alongside its entertaining applications, face forgery sparks widespread public anxieties due to reported misuses. Instances include the generation of nonconsensual pornography, biometric fraud, service disruption, and political manipulation.

While several face forgery detection tools have been created, their generalizability to novel face manipulations remains limited. Early detectors rely primarily on three types of knowledge. The first is knowledge about statistical regularities of real face images [5], [6]. The second is knowledge about the digital photography pipeline, in which various visual artifacts may arise and can be characterized to expose forgeries [7]–[11]. The third is knowledge about the 3D world we are living in, particularly the physical laws that govern the interactions of

Corresponding author: Kede Ma.

light, optics, and objects [12]–[15]. However, designing computational structures manually that exploit domain knowledge is a highly challenging task. Consequently, existing knowledgedriven methods are often tailored to specific forgery scenarios, resulting in limited generalizability. With the advent of deep learning, data-driven detectors [16]–[23] have come to the forefront, whose effectiveness is attributed to the quality of training data and the formulation of face forgery detection.

Typically, face forgery detection is formulated as a standard binary classification problem. A natural extension is multi-class (*i.e.*, C-way) classification [24], [25], in which C - 1 classes are designated for C - 1 different types of fake manipulations, while the remaining class is dedicated to encompassing all real manipulations. Despite the demonstrated success, a fundamental question in this field has been treated superficially:

What digital manipulations make a real photographic face image fake, while others do not?

If we are unable to draw a boundary between real and fake manipulations, it is not possible to discuss the generalizability of face forgery detectors. Previous generation tests involve training detectors on some "deemed fake" manipulations (*e.g.*, Deepfakes [1]) and measuring the performance on another set of "deemed fake" manipulations (*e.g.*, Face2Face [26]). Clearly, this setting does not accurately reflect the complexities of real-world scenarios, which are far less constrained.

In this paper, we rethink face forgery from conceptual and computational perspectives. We first define face forgery in a semantic context:

Computational methods that alter semantic face attributes to exceed human discrimination thresholds are sources of face forgery.

Here, the description "to exceed human discrimination thresholds" means that the alteration of semantic face attributes relative to the initial real photographic image is discernable to the human eye. Fig. 1 presents an example of diffusion autoencoders [27] on age manipulation. By moving the image latent along the age direction¹, *i.e.*, tuning the age parameter d_{age} , we can generate a sequence of manipulated images, of which some are easily distinguishable from the original image² (*e.g.*, $d_{\text{age}} \leq -0.20$). In contrast, images with an age parameter greater than -0.10 are innocuous in real-world applications because they retain nearly all semantic face attributes.

Mian Zou and Kede Ma are with the Department of Computer Science, City University of Hong Kong, Kowloon, Hong Kong (e-mail: mianzou2c@my.cityu.edu.hk; kede.ma@cityu.edu.hk).

Baosheng Yu is with the School of Computer Science, The University of Sydney, Darlington, NSW, Australia (e-mail: baosheng.yu@sydney.edu.au).

Yibing Zhan is with the JD Explore Academy, Beijing, China (e-mail: zhanyibing@jd.com).

Siwei Lyu is with the Department of Computer Science and Engineering, University at Buffalo, State University of New York, Buffalo, NY USA (e-mail: siweilyu@buffalo.edu).

¹Such a direction can be identified as the weight vector of a linear classifier trained on latent codes of positive and negative images of the age attribute [27].

²The original real photographic face image is chosen from the FaceForensics++ dataset [28] for illustration purposes only.




Fig. 1. Illustrating of diffusion autoencoders [27] on age manipulation. By varying the age parameter d_{age} , which controls the movement of the image latent along the age direction, we create a set of age-manipulated images, only a subset of which are considered fake according to our definition (*e.g.*, those with $d_{age} \leq -0.20$). A more negative number indicates an older age.

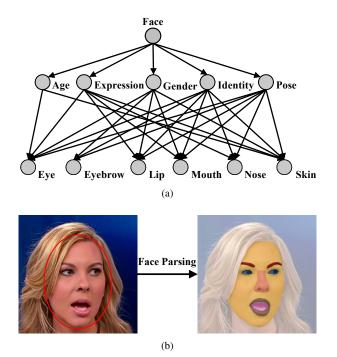


Fig. 2. (a) Hierarchical graph for label relation encoding in FFSC. We partition the root node, denoted as face, into five global face attribute nodes, age, expression, gender, identity, and pose, each of which is further connected to a set of leaf nodes, representing local face regions. (b) Parsing of the face in Fig. 1 (a) into non-overlapping local face regions.

Guided by our definition, we create a new Face Forgery in the Semantic Context (FFSC) dataset, where each image in FFSC is associated with a set of semantic labels organized in a hierarchical acyclic graph, as shown in Fig. 2. We contextualize twelve popular face manipulations [20], [27], [29]-[38] into five global face attributes (i.e., age, expression, gender, identity, and pose). Notably, a single manipulation method can modify multiple attributes, while multiple different methods can modify the same face attribute. In FFSC, the manipulation degree that exceeds human discrimination thresholds and the connectivity to the local face regions (*i.e.*, eye, eyebrow, lip, mouth, nose, and skin) are determined using formal psychophysical testing. FFSC supports two fine-grained semantics-oriented testing protocols: 1) generalization to novel manipulation methods for the same face attribute, and 2) generalization to novel face attributes.

Moreover, we introduce a new semantics-oriented (SO) face forgery detection method. We first compute the joint probability distribution over the label hierarchy as a way of encoding label relations. Next, we derive marginal probabilities for all labels, each corresponding to a standard binary classification task. This leads to a multi-task learning setting, in which we prioritize the primary task—detecting whether a face image is real or fake—through bi-level optimization [39]. Our SOdetection method offers two significant advantages. First, it encourages learning transferable features across manipulations that alter the same face attribute, rather than relying solely on manipulation-specific cues. Second, it enables integration of features at the semantic level (by detecting manipulations of global face attributes) with those at the signal level (by detecting manipulations in specific face regions) through endto-end optimization.

Extensive experiments show that the proposed FFSC dataset poses a challenge to current face forgery detectors as a test set and is more effective in inducing more generalizable SO-detectors as a training set, surpassing those trained on FF++ [28], DFDC [40], and ForgeryNet [24]. Additionally, we demonstrate the superiority of the proposed SO-detection method over the binary and multi-class classification-based counterparts. In summary, our contributions include

- a new definition of face forgery that emphasizes the importance of face semantics,
- a new dataset of face forgery that includes a semantic label hierarchy for each image, and
- a new face forgery detection method that is oriented to rely on face semantics.

II. RELATED WORK

In this section, we provide a concise review of representative face forgery datasets and detection methods.

A. Face Forgery Datasets

Four major face manipulation techniques are adopted in the construction of existing face forgery datasets. The first is face editing supplied by Adobe[®] Photoshop[®] (*e.g.*, Face-Aware Liquify), which provides high-level semantic abstractions for face manipulations [41]. The second is face swapping based on autoencoders [1], which replaces the face from a target image/video with that from the source. The third is the application of conditional generative models [2], [42], based on generative adversarial networks (GANs) [43] and denoising diffusion models [2], for controllable face editing.

TABLE I SUMMARY OF FACE FORGERY DATASETS

Dataset	#Real Samples	#Fake Samples	# Manipulations	Formulation
UADFV [45]	49	49	1	Binary
FF++ [28]	1,000	4,000	4	Binary
Google-DFD [47]	363	3,068	5	Binary
Celeb-DF [46]	590	5,639	1	Binary
DF-1.0 [48]	50,000	10,000	1	Binary
DFDC [40]	23,564	104,500	8	Binary
FFIW [49]	10,000	10,000	3	Binary
ForgeryNet [24]	99,630	121,617	15	Binary/C-way
OW-DFA [25]	25,000	34,000	20	C-way
FFSC (Ours)	63,344	83,840	12	Semantics-oriented

The fourth is image-based face rendering [26], which estimates (morphable) 3D face models from input images/videos [44], followed by alignment and re-rendering. Representative face forgery datasets include UADFV [45], FaceForensics++ (FF++) [28], Celeb-DF [46], DeepFakeDetection (Google-DFD) [47], DeeperForensics-1.0 (DF-1.0) [48], DeepFake Detection Challenge (DFDC) [40], FFIW [49], ForgeryNet [24], and OW-DFA [25] with consistent improvements in dataset size, sample complexity, identity diversity, visual quality, task complexity, and ethical approval. Table I presents a detailed summary of these datasets, following the binary and *C*-way classification formulations. In stark contrast, the proposed FFSC dataset contextualizes face manipulations from the perspective of face semantics.

B. Face Forgery Detectors

Traditional forensics tools are designed to detect image forgeries by spotting statistical irregularities [5], [6], visual artifacts (such as demosaicking [7], chromatic aberration [8], vignetting [9], and noise [11]), and physical and geometric inconsistencies [12]–[15] in the image. Face forgery detection has been significantly influenced by these methods as a subfield of forensic science. Generally, these knowledge-driven methods are limited by the expressiveness of handcrafted (and manipulation-specific) features.

With the advancements of deep learning, many methods learn to expose face forgeries from physiological signals, including eye blinking [16], head pose [45], pupil shape [50], corneal specularity [51], and behavioral patterns [52]. Pure data-driven approaches in the spatial [17], [20], [28], [53]–[57] and frequency [58]–[60] domain have also been proposed, coupling with advanced learning strategies, such as attention learning [21], [61], [62], adversarial learning [63], meta-learning [64], graph learning [65], [66], contrastive learning [67], [68], and multi-task learning [19], [25], [69], [70]. Empirically, data-driven methods tend to overfit training manipulations and struggle to generalize to novel manipulations.

Researchers have recently begun detecting fake faces by examining face semantics [22], [71]. Haliassos *et al.* [71] leveraged lipreading features, while Dong *et al.* [22] exploited face identity features. In this paper, we further explore this direction, and conduct a systematic reexamination of face forgery at the semantic level. The resulting SO-detectors can be loosely seen as a generalization of the above two methods, with significantly improved detection performance.

III. FFSC DATASET

In this section, we summarize our efforts to create the FFSC dataset, including data collection, face manipulation, and data annotation.

A. Data Collection

We start by collecting real photographic videos from two popular datasets, AVSpeech [72] and Celeb-DF [46] YouTubereal, which contain a diverse set of video clips of different ages, expressions, genders, identities, poses, ethnicities, and shooting conditions. We randomly select 700 and 300 high-resolution videos from the AVSpeech test set and Celeb-DF YouTube-real, respectively. As most face manipulation methods are imagebased, we first uniformly sample 128 frames from each video and detect the face regions in each frame by RetinaFace [73]. We only retain the largest face and extend it to 1.3^2 times the area of the tight crop produced by the face detector, as suggested in [28]. We adjust each face image to a fixed size of 317×317 . Importantly, we exclude face images with low visual quality, closed eyes, extreme poses, and occlusions, which takes roughly a week by the first author and a research assistant at City University of Hong Kong. In total, we collect 63, 344 real face images, corresponding to 1,000 face identities.

B. Face Manipulation

We construct the FFSC dataset by instantiating five global face attribute nodes: age, expression, gender, identity, and pose, through twelve face manipulation methods. We leverage eight face manipulation methods [20], [27], [29]–[34] to build the main FFSC dataset, including the well-split training, validation, and test sets with the ratio of 7.8: 1.1: 1.1. The independence of face identity is ensured during splitting. To create an additional test set, we reserve four face manipulation algorithms [35]–[38]. This is designed to assess the generalizability of face forgery detectors when exposed to new manipulations that alter the same face attributes seen in the training set. To keep a data balance between real and fake face images in the main FFSC dataset, we randomly select one-eighth of real images for face manipulation, totaling 75,176 fake images. As for the additional FFSC test set, we manipulate the real images from the validation and test sets of the main FFSC dataset to obtain 8,664 fake images.

Age Manipulation. To alter the age attribute, we use two distinct methods, diffusion autoencoders [27] and StyleRes [29], which are based on denoising diffusion models [74] and GANs for style transfer [3], respectively. These techniques are capable of adjusting the perceived age, either to appear more youthful (see Fig. 3 (a)) or more aged (see Fig. 3 (b)).

Expression Manipulation. To alter the expression attribute, we consider two target expressions - smile and surprise (from the neutral face), and adopt two different methods: the first-order motion model [30] and StyleRes [29]. Unlike StyleRes, which takes a single face image as input, the first-order motion model requires an additional driving video to transform the source face image into a video clip that imitates the face expression in the driving video.



(a) Age by diffusion autoencoders

(b) Age by StyleRes


(c) Expression by first-order motion

(d) Expression by StyleRes



Fig. 3. Face manipulations adopted in the FFSC dataset. Each subfigure displays the original and manipulated face images on the left and right, respectively.

(e) Expression by first-order motion (f) Gender by StyleGAN2 distillation (g) Gender by diffusion autoencoders



(i) Identity by FSGAN

(j) Identity by BlendFace

(k) Pose by first-order motion

(1) Pose by thin-plate spline motion

Gender Manipulation. To flip the gender attribute, we adopt diffusion autoencoders [27] and StyleGAN2 distillation [31], *i.e.*, converting males to females (see Fig. 3 (f)) and vice versa (see Fig. 3 (g)). Note that StyleGAN2 distillation is an imageto-image translation method that does not offer adjustable parameters to control the degree of manipulation.

Identity Manipulation. To alter the identity attribute, we follow the practice in existing face forgery datasets [24], [28], [40], [46], which swap two faces with different identities by SimSwap [32], FSGAN [33], and BlendFace [20]. The former two are data-driven methods based on deep learning, while the latter is a knowledge-driven algorithm. For each target face, we first search for the best source face by minimizing the Euclidean distance between detected face landmarks [20], while excluding faces with the same identity and different gender. Figs. 3 (h)-(j) show the visual examples, which involve no manipulation degree tuning.

Pose Manipulation. To alter the pose attribute, particularly the head posture in the horizontal plane, we adopt two methods: the first-order motion model [30] and the thin-plate spline motion model [34]. Similar to the former, the thin-plate spline motion model also requires a driving video as input to supply the horizontal head rotation movement, and allows more complex nonlinear motion transfer. The visual examples are shown in Figs. 3 (k) and (l).

As for the additional test set in FFSC, we employ four different face manipulation algorithms: HFGI [38] (for both age and expression attributes), StyleCLIP [35] (for the gender attribute), InfoSwap [36] (for the identity attribute), and FNeVR [37] (for the pose attribute). HFGI, StyleCLIP, and InfoSwap are GAN-based and only need a single face image as input, whereas FNeVR is based on motion transfer, which needs an additional driving video as input.

C. Data Annotation

1) Specification of Manipulation Degree Parameters: For the face manipulation under consideration, we tune its manipulation degree parameter (if any) to generate a series of manipulated images. We then estimate human discrimination thresholds using a yes-no task. On each trial, three subjects are shown a real face image and a corresponding manipulated image (for one second and in randomized spatial order), and then asked to indicate whether the two images are perceptually different. This procedure is repeated for 300 trials for each manipulation degree value and over 50 image pairs, with ordering determined by a standard psychophysical staircase procedure [75]. The distribution of human responses, as a function of the manipulation degree parameter, is fitted using a Gaussian cumulative distribution function, and the human discrimination threshold is set to the parameter value such that the subjects can clearly perceive the visual differences between the two images 75% of the time. Finally, we transfer the fitted degree parameter of each manipulation method (on the 50 real images) to all remaining real images for fake face image generation.

2) Specification of Label Hierarchy: To link each fake image to a label hierarchy (refer to Fig. 2 (a)), it is essential to determine 1) whether altering one global face attribute impacts other non-targeted attributes and 2) which specific changes in local face regions result in the modification of the global face attribute (i.e., the connectivity between the global face attribute to the local face regions). Towards this goal, we invite a group of 12 human subjects to participate in another formal psychophysical experiment. Similarly, a pair of real and manipulated images are shown to at least three subjects (for unlimited time and in randomized spatial order), who are asked to indicate whether the modification of non-

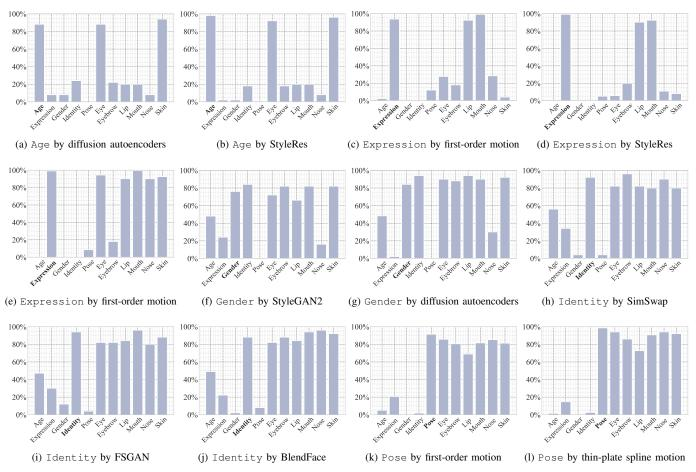


Fig. 4. Human discrimination distributions of face attributes/regions. Zoom in for improved visibility.

targeted face attributes/regions is visually discriminable, each corresponding to a yes-no task. This process is repeated over 200 image pairs for each face manipulation method, with human discrimination distributions shown in Fig. 4. We find that subjects are generally confident in perceiving non-targeted face attributes/regions as clearly discriminable (or indiscriminable) with a probability higher than 70% (or lower than 30%), which is associated with a binary label of one (or zero). As for the non-targeted attributes where the probabilities of discrimination fall within the range of 30% to 70%—for instance, the age attribute when adjusting for gender and identity-we refrain from assigning definitive binary labels. In such cases, we consider the underlying label of the non-targeted attribute to be unobserved. Additionally, the clear discrimination of targeted face attributes, each with a probability over 75%, verifies the specification of manipulation degree parameters in the preceding psychophysical experiment.

The results of the psychophysical experiment suggest a hierarchical acyclic graph instantiation to encode the semantic labels as shown in Fig. 2 (a). Starting from the root node face, we split it into five global face attribute nodes: age, expression, gender, identity, and pose, and connect them to a set of leaf nodes representing non-overlapping local face regions: eye, eyebrow, lip, mouth, nose, and skin. We share the label hierarchy, $\boldsymbol{y} \in \{0,1\}^N$, for images with

the targeted face attribute manipulated by the same method. $y_0 = 1$ indicates that the test face image is fake, while $y_0 = 0$ signifies that it is real. Likewise, $y_i = 1$, for i > 1, indicates the *i*-th face attribute/region is fake, and $y_i = 0$ otherwise.

IV. SEMANTICS-ORIENTED FACE FORGERY DETECTION

In this section, we describe a new SO-detection method, drawing inspiration from the proposed definition of face forgery.

A. Probabilistic Formulation

Conditioning on an input face image $x \in \mathbb{R}^{H \times W \times 3}$, we specify an unnormalized probability distribution over the label hierarchy [76]:

$$\tilde{p}(\boldsymbol{y}|\boldsymbol{x}) = \prod_{i} e^{f_{i}(\boldsymbol{x})\mathbb{I}[y_{i}=1]} \prod_{j,i\in\mathcal{P}_{j}} \mathbb{I}\left[\left(\sum_{i} y_{i}, y_{j}\right) \neq (0,1)\right]$$
$$\prod_{i,j\in\mathcal{C}_{i}} \mathbb{I}\left[\left(y_{i}, \sum_{j} y_{j}\right) \neq (1,0)\right],$$
(1)

where $f_i(\boldsymbol{x})$ can be regarded as the raw score (*i.e.*, confidence) of the detector \boldsymbol{f} on the *i*-th label. $\mathbb{I}[\cdot]$ is an indication function that excludes two illegal label relations. If the *j*-th node is manipulated (*i.e.*, $y_j = 1$), it necessitates that at least one of

its parents, with indices in \mathcal{P}_j , is also manipulated, ensuring that $\sum_i y_i \neq 0$. Conversely, if the *i*-th node is manipulated, at least one of its children, with indices in C_i , should also be manipulated, leading to $\sum_i y_j \neq 0$.

We then normalize Eq. (1) to obtain the joint probability

$$p(\boldsymbol{y}|\boldsymbol{x}) = \frac{\tilde{p}(\boldsymbol{y}|\boldsymbol{x})}{Z(\boldsymbol{x})}, \text{ where } Z(\boldsymbol{x}) = \sum_{\boldsymbol{y}'} \tilde{p}(\boldsymbol{y}'|\boldsymbol{x}).$$
 (2)

Given that our label hierarchy is small, Z(x) can be computed exhaustively via matrix multiplication.

B. Bi-level Optimization

Assume a training minibatch $\mathcal{B}_{tr} = \{x^{(k)}, y^{(k)}, \mathcal{I}^{(k)}\}_{k=1}^{K}$, where $y^{(k)} = \{0, 1\}^{N}$ is the complete ground truth vector and $\mathcal{I}^{(k)} \subseteq \{0, 1, ..., N\}$ is the index set of observed labels. Our goal is to optimize a differentiable function $f(x; \theta)$, parameterized by a vector θ , that outputs the raw scores of all N labels, based on which the joint probability $p(y|x; \theta)$ in Eq. (2) can be computed. A straightforward optimization objective is to minimize the negative log joint likelihood of the observed labels:

$$\ell_{\rm JL}(\mathcal{B}_{\rm tr};\boldsymbol{\theta}) = -\frac{1}{K} \sum_{k=1}^{K} \log p(\boldsymbol{y}_{\mathcal{I}^{(k)}}^{(k)} | \boldsymbol{x}^{(k)}; \boldsymbol{\theta})$$
$$= -\frac{1}{K} \sum_{k=1}^{K} \log \sum_{\boldsymbol{y}: \boldsymbol{y}_{\mathcal{I}^{(k)}} = \boldsymbol{y}_{\mathcal{I}^{(k)}}^{(k)}} p(\boldsymbol{y} | \boldsymbol{x}^{(k)}; \boldsymbol{\theta}), \quad (3)$$

where we marginalize the unobserved labels (*i.e.*, the second summation in the second equation) in computing the joint likelihood [76]. Despite mathematical elegance, Eq. (3) does not facilitate prioritization of the primary task, namely detecting whether a face image is real or fake, resulting in suboptimal performance (as will be clear in Sec. V-C). Thus, we opt for the multi-task learning setting, and minimize an alternative loss function that represents a linear weighted sum of the negative log marginal likelihoods of the observed labels:

$$\ell_{\mathrm{ML}}(\mathcal{B}_{\mathrm{tr}};\boldsymbol{\theta}) = -\frac{1}{K} \sum_{k=1}^{K} \sum_{i \in \mathcal{I}^{(k)}} \lambda_i \log p(y_i^{(k)} | \boldsymbol{x}^{(k)}; \boldsymbol{\theta})$$
$$= -\frac{1}{K} \sum_{k=1}^{K} \sum_{i \in \mathcal{I}^{(k)}} \lambda_i \log \sum_{\boldsymbol{y}: y_i = y_i^{(k)}} p(\boldsymbol{y} | \boldsymbol{x}^{(k)}; \boldsymbol{\theta}),$$
(4)

where $\lambda = [\lambda_0, \lambda_1, \dots, \lambda_{N-1}]^{\mathsf{T}}$ is the loss weight vector, trading off the *N* tasks. To prioritize the primary task and to automate the loss weight adjustment, we resort to bi-level optimization [39], in particular the Auto- λ algorithm [77]. At the upper level, we only minimize the loss of the primary task with respect to λ on the validation minibatch \mathcal{B}_{val} . At the lower level, we minimize the overall loss defined in Eq. (4) with respect to the model parameters θ on the training minibatch \mathcal{B}_{tr} . This leads to the following bi-level optimization problem:

$$\min_{\boldsymbol{\lambda}} -\frac{1}{|\mathcal{B}_{\text{val}}|} \sum_{\boldsymbol{x} \in \mathcal{B}_{\text{val}}} \log p(y_0 | \boldsymbol{x}; \boldsymbol{\theta}^{\star})$$
s.t. $\boldsymbol{\theta}^{\star} = \arg\min_{\boldsymbol{\theta}} \ell_{\text{ML}}(\mathcal{B}_{\text{tr}}; \boldsymbol{\theta}),$ (5)

where $|\cdot|$ denotes the cardinality of a set. During optimization, we sample training and validation data to be different minibatches in the same training dataset. Solving Problem (5) necessitates second-order derivatives, which can be heavy on computing and memory usage. As suggested in [77], we employ the finite difference method as the efficient approximator.

V. EXPERIMENTS

In this section, we first employ the proposed FFSC dataset as the test set for evaluating current face forgery detectors predicated on various "intended" features. We next compare FFSC with current face forgery datasets [24], [28], [40] in fostering generalization when utilized as training sets. Last, we highlight the superiority of our SO-detection method over the traditional binary and multi-class classification-based methods.

A. FFSC as the Test Set

We introduce two new testing protocols with the goal of facilitating a fine-grained assessment of face forgery detectors, yielding valuable insights into their relative strengths and weaknesses.

- **Protocol-1**: Generalization to novel manipulation methods for the same face attribute.
- Protocol-2: Generalization to novel face attributes.

We examine thirteen face forgery detectors, including Rossler19 [28], CNND [78], F3-Net [58], FFD [79], Patch-Forensics [55], Face X-ray [20], MADD [21], FRDM [60], Lip-Forensics [71], RECCE [69], SBI [56], ICT [22], and CADDM [23]. Rossler19, CNND, and Patch-Forensics are commonly compared baseline models. F3-Net and FRDM expose face forgeries by high-frequency analysis. Face X-ray and SBI learn to detect blending boundaries. FFD and MADD employ attention mechanisms to extract and focus on the most relevant features. RECCE and CADDM, respectively, adopt face reconstruction and manipulation localization as auxiliary tasks. Notably, Lip-Forensics and ICT rely primarily on highlevel lipreading and face identity features, respectively, rather than signal-level analysis.

We adopt the prediction accuracy (*i.e.*, Acc (%)) and the area under the receiver operating characteristic curve (i.e., AUC (%)) as the evaluation metrics. The results are shown in Table II. Despite the superior intra-dataset performance achieved by nearly all detectors, they struggle to generalize to novel manipulations that alter the same face attribute. This provides a strong indication that existing detectors rely heavily on manipulation-specific features that are less generalizable. Two exceptions are Face X-ray [20] and SBI [56] that deliver satisfactory results under Protocol-1, largely due to their ability to detect blending boundaries commonly found in expression and identity manipulations. However, their effectiveness diminishes under Protocol-2, especially for the gender and pose attributes, where blending techniques are not involved during alteration. Engineered to identify local visual artifacts, CADDM [23] performs remarkably under Protocol-2, suggesting that current techniques for manipulating age, gender, and pose still have room for improvement in terms of visual fidelity. Correspondingly, CADDM achieves

TABLE II

Results of thirteen face forgery detectors under the testing Protocol-1 and Protocol-2 on the combined main and additional test sets of FFSC. All methods are trained on the training set of FF++ (or its respective augmented versions). "X" indicates that no such evaluations can be properly done. The top two results are highlighted in bold

Method	Intra d	Protocol-1 Protocol-2				col-2						
	mua-u	Intra-dataset		Expression Identity		A	Age		Gender		Pose	
	Acc	AUC	Acc	AUC	Acc	AUC	Acc	AUC	Acc	AUC	Acc	AUC
Rossler19 [28]	98.61	99.73	52.02	64.01	68.13	72.65	67.95	78.54	73.21	73.99	61.65	74.50
CNND [78]	98.13	99.56	52.36	60.12	68.52	74.41	64.77	75.46	68.75	80.65	58.04	72.03
F3-Net [58]	97.87	99.70	57.78	71.94	66.99	75.12	60.65	76.31	69.66	82.48	71.99	85.66
FFD [79]	97.54	98.58	52.16	66.92	60.00	67.83	62.39	74.10	72.90	76.55	70.71	90.49
Patch-Forensics [55]	98.14	99.95	57.07	77.31	60.80	81.36	54.23	68.03	60.85	67.81	53.07	70.96
Face X-ray [20]	93.48	98.37	62.90	92.86	70.38	93.11	81.99	97.96	65.17	81.52	66.99	82.03
MADD [21]	97.68	99.51	74.94	82.22	84.20	91.63	67.05	75.04	83.13	91.48	71.59	79.72
FRDM [60]	98.32	99.41	50.68	60.15	72.16	87.71	60.77	68.31	64.74	71.04	61.53	71.45
Lip-Forensics [71]	97.81	98.83	×	X	60.00	76.76	52.16	60.75	55.96	74.26	X	X
RECCE [69]	97.06	99.32	57.78	75.33	61.08	80.77	55.11	67.46	60.26	81.76	55.74	73.61
SBI [56]	97.33	99.64	73.52	79.81	85.52	96.37	85.94	92.64	70.82	75.80	61.56	68.82
ICT [22]	88.20	94.39	X	X	76.89	84.20	66.23	72.18	51.65	52.83	70.08	76.12
CADDM [23]	98.77	99.70	65.85	73.61	78.24	87.14	78.98	85.31	78.86	87.14	78.66	88.17

 TABLE III

 AUC results of various base models retrained on different

 datasets. Intra-dataset results are omitted, as denoted by "-"

Base Model	Training	FF++	DFDC	DF-1.0	Celeb-DF
	FF++	-	62.19	85.41	73.70
Rossler19 [28]	DFDC	71.34	-	79.60	71.19
	ForgeryNet	85.06	71.08	90.09	73.06
	FFSC (Ours)	92.99	77.29	89.94	82.23
	FF++	-	72.10	74.40	75.60
CNND [78]	DFDC	73.34	-	69.32	64.79
	ForgeryNet	66.81	75.55	76.49	69.82
	FFSC (Ours)	88.01	72.37	92.26	83.30
	FF++	-	67.94	66.58	77.44
MADD [21]	DFDC	74.22	-	74.32	65.53
	ForgeryNet	82.74	74.53	82.10	73.53
	FFSC (Ours)	92.70	78.90	88.67	88.61
	FF++	-	79.70	73.80	79.40
FRDM [60]	DFDC	67.33	-	74.11	63.80
FKDM [00]	ForgeryNet	71.88	74.97	78.07	74.38
	FFSC (Ours)	93.54	76.64	86.48	83.88
	FF++	_	69.06	63.05	68.71
RECCE [69]	DFDC	61.63	-	69.86	63.42
KEULE [09]	ForgeryNet	68.47	75.68	72.82	74.98
	FFSC (Ours)	97.11	71.78	81.36	80.12
	FF++	_	59.22	64.27	68.28
CADDM [23]	DFDC	61.69	-	73.48	63.63
	ForgeryNet	72.98	75.16	73.75	67.44
	FFSC (Ours)	87.10	71.81	88.08	83.63

subpar performance for the expression attribute, which focuses on local semantic changes with fewer noticeable artifacts across the entire face.

The performance of the semantics-based detectors Lip-Forensics [71] and ICT [22] is not exceptional under either Protocol-1 or Protocol-2. This could be attributed to the fact that these detectors only exploit a single semantic face attribute, and do not capture the intrinsic interactions of multiple face semantics and their relationship with local face regions.

In summary, the assessment results on the proposed FFSC dataset underscore the ongoing challenge in constructing generalizable face forgery detectors across different manipulation methods and face attributes. Presently, detectors are predominantly dependent on cues specific to training manipulations, particularly those accompanied by visual distortions. Furthermore, our new testing protocols have revealed certain deficiencies in current semantics-based detectors, inspiring us to re-examine the role of face semantics in developing face forgery detectors.

B. FFSC as the Training Set

1) Training Dataset Comparison: We compare the proposed FFSC dataset with three established face forgery datasets: FF++ [28], DFDC [40], and ForgeryNet [24] for retraining various face forgery detectors as base models. It is important to note that each dataset may admit a different training strategy. Specifically, FF++ and DFDC treat face forgery detection as a standard binary classification task, while ForgeryNet approaches it as a multi-class classification task. The FFSC dataset is used to train SO-detectors. To assess the cross-dataset generalization, we include two more datasets: DF-1.0 [48] and Celeb-DF [46] as suggested in [23], [60], [63], [70], [71].

Six representative face forgery detectors are selected as base models: Rossler19 [28], CNND [78], MADD [21], FRDM [60], RECCE [69], and CADDM [23]. It is important to highlight that some detectors were initially trained with auxiliary tasks, such as image reconstruction [69] and manipulation localization [23]. To adhere to the original implementation of each detector when retraining on FFSC, we incorporate the auxiliary loss (if any) into the objective of the bi-level optimization problem, as denoted by Eq. (5). Other training procedures and hyperparameter settings strictly follow the original publication. One exception is CADDM, where we

 TABLE IV

 PROTOCOL-1 TEST RESULTS. ALL DETECTORS ARE TRAINED ON THE TRAINING SET OF FFSC AND TESTED ON THE ADDITIONAL TEST SET OF FFSC

		Protocol-1								
Base Model	Aq	ge	Expre	ssion	Gender		Identity		Pose	
	Acc	AUC	Acc	AUC	Acc	AUC	Acc	AUC	Acc	AUC
Rossler19	86.60	98.34	88.04	99.13	88.24	98.70	83.48	95.49	80.31	89.14
SO-Rossler19	95.73	98.87	85.01	98.81	95.63	98.90	94.78	97.77	84.24	92.11
CNND	81.29	97.17	81.25	98.59	80.86	98.22	77.65	92.15	70.91	80.58
SO-CNND	91.61	97.24	91.70	97.62	93.21	98.90	80.51	86.87	79.18	84.42
MADD	94.06	99.20	95.64	99.71	95.45	99.58	89.94	96.52	88.44	94.93
SO-MADD	93.70	99.30	92.89	98.93	94.18	99.59	93.09	98.14	87.80	95.20
FRDM	83.99	93.59	84.94	93.82	85.27	95.53	71.52	80.72	77.79	85.61
SO-FRDM	86.60	96.41	86.78	96.99	87.07	98.07	80.35	88.22	78.30	87.95
RECCE	94.06	99.34	97.48	99.76	97.16	99.75	91.98	97.94	86.87	93.99
SO-RECCE	95.94	99.21	98.08	99.20	99.27	99.92	97.45	99.09	90.12	96.87
CADDM	80.44	96.67	79.72	97.67	81.53	97.72	74.56	89.11	74.35	85.77
SO-CADDM	86.65	96.09	89.25	97.46	86.98	98.06	85.43	90.99	79.43	88.20

 TABLE V

 Protocol-2 test results. All detectors are trained on four out of five face attributes in the training set of FFSC and tested on the remaining face attribute in the main test set of FFSC

	Protocol-2									
Base Model	Aq	ge	Expre	ession	Gen	Gender		ntity	Pose	
	Acc	AUC	Acc	AUC	Acc	AUC	Acc	AUC	Acc	AUC
Rossler19	77.90	88.77	74.43	82.80	79.23	90.42	56.87	77.33	77.36	90.30
SO-Rossler19	83.92	92.66	78.66	88.74	84.29	93.30	64.66	81.26	83.30	92.09
CNND	70.37	78.04	68.15	77.78	70.48	81.41	57.95	63.12	70.39	79.15
SO-CNND	73.86	82.31	76.48	85.44	78.23	89.39	60.34	70.45	73.21	82.36
MADD	66.36	80.53	63.61	74.78	77.95	89.99	53.30	75.55	73.66	88.48
SO-MADD	77.65	87.84	78.67	88.69	79.48	86.89	57.68	78.60	76.78	88.08
FRDM	75.11	81.59	74.63	84.28	74.20	84.38	55.57	76.57	74.20	86.21
SO-FRDM	83.92	92.37	77.59	85.71	93.04	89.73	66.31	82.83	78.52	88.09
RECCE	79.66	89.33	77.87	87.94	79.55	91.65	53.92	70.63	67.24	83.85
SO-RECCE	81.52	94.77	85.12	91.83	85.85	95.10	70.92	78.41	83.58	92.32
CADDM	74.83	84.50	73.89	80.84	72.98	83.22	56.93	74.59	70.57	80.01
SO-CADDM	78.49	87.96	74.60	81.71	78.18	86.41	60.57	78.25	75.88	84.09

omit the multi-scale face swap module because it depends on a reference image that is not accessible during retraining.

The AUC results are shown in Table III, from which we find that SO-detectors retrained on FFSC significantly surpass those retrained on the other three datasets. We believe such superior cross-dataset generalization arises because of the label hierarchy of FFSC, which facilitates SO-detection of face forgeries. This approach encourages the detectors to disregard features specific to manipulation methods and instead focus on more transferable features related to face attributes. Nevertheless, the detectors retrained using FFSC marginally fall short of those using ForgeryNet [24] on the DFDC dataset. This discrepancy may stem from the domain shift attributable to divergent data augmentation techniques and varying photography conditions between FFSC and DFDC. ForgeryNet addresses this gap by employing a broader spectrum of data augmentations, including several that coincide with those used in DFDC. Nonetheless, some augmentations (*e.g.*, highly random brightness adjustment, excessive blurring, and extreme compression) tend to damage major face semantics and are thus not label-preserving.

2) Training Method Comparison: To single out the role of our SO-detection method, we compare it against the corresponding base model with the original training strategy by fixing the training set to FFSC.

Table IV shows the Protocol-1 results on the additional test set of FFSC (see the descriptions in Sec. III-B), which examines the generalization to novel manipulations that alter the same attributes in the training set. The primary observation is that our SO-detection method significantly improves the efficacy of all base models for almost every face attribute. RECCE [69] performs satisfactorily on its own, without leveraging the label hierarchy in FFSC. This can likely be credited to the integration

TABLE VI AUC RESULTS OF DIFFERENT FACE FORGERY DETECTION METHODS, IN WHICH BASE MODELS ARE TRAINED ON THE TRAINING SET OF FFSC AND TESTED ON THE OTHER FOUR DATASETS. THE PREFIXES "B-" AND "M-" DENOTE THE BINARY AND MULTI-CLASS CLASSIFICATION, RESPECTIVELY

Base Model	FF++	DFDC	DF-1.0	Celeb-DF
B-Rossler19	87.06	74.78	90.39	69.12
M-Rossler19	85.10	72.18	86.56	75.91
SO-Rossler19	92.99	77.29	89.94	82.23
B-CNND	80.57	72.99	85.98	83.93
M-CNND	78.14	69.84	79.31	81.32
SO-CNND	88.01	72.37	92.26	83.30
B-MADD	87.63	77.02	83.96	87.46
M-MADD	86.35	76.79	83.29	84.72
SO-MADD	92.70	78.90	88.67	88.61
B-FRDM	89.07	73.58	86.46	80.39
M-FRDM	87.65	74.18	83.96	80.87
SO-FRDM	93.54	76.64	86.48	83.88
B-RECCE	95.56	67.20	69.73	78.51
M-RECCE	94.55	69.23	54.81	75.94
SO-RECCE	97.11	71.78	81.36	80.12
B-CADDM	83.29	65.23	87.04	81.10
M-CADDM	85.96	69.65	84.17	79.61
SO-CADDM	87.10	71.81	88.08	83.63

of a face reconstruction auxiliary task within RECCE, which promotes extracting semantic face features, thus enhancing generalizability across the same face attributes. Frequency-based FRDM [60] and distortion-based CADDM [23] both experience noticeable boosts in Acc and AUC, suggesting that the features derived from the SO-detection are either superior to or at least provide a beneficial complement to the signal-level features used in these methods.

Table V presents the Protocol-2 results, where we train all base models on four out of five face attributes in the training set of FFSC and test them on the remaining face attribute in the test set of FFSC. Similarly, we see consistent improvements in performance under the more challenging Protocol-2. Even though the test face attribute is unobserved, our SO-detection method successfully captures the relationship between face attributes by modeling the joint probability distribution in Eq. (1), therefore enabling the SO-detectors to generalize across different face attributes.

Moreover, we demonstrate the advantages of our SOdetection method by comparing it to the standard binary and multi-class classification counterparts in Table VI, where we train all base models on the training set of FFSC and test them on FF++ [28], DFDC [40], DF-1.0 [48], and Celeb-DF [46]. It is evident that our proposed SO-detection method is consistently better across nearly all base models and test datasets. This indicates that exploiting label hierarchy can steer SO-detectors towards learning more generalizable and semantically rich features, enhancing their generalization capabilities. Interestingly, multi-class classification tends to hinder the generalizability of the detectors, compared to the binary classification baseline. This suggests that multi9

TABLE VII AUC RESULTS OF DIFFERENT LABELING FORMULATIONS. "GLOBAL" DENOTES THE FIVE GLOBAL FACE ATTRIBUTES, WHILE "LOCAL" STANDS FOR THE SIX LOCAL FACE REGIONS. "INDEPENDENT" INDICATES THE EQUALLY WEIGHTED INDEPENDENT LOGISTIC REGRESSIONS

Global	Local	Formulation	FF++	DFDC	DF-1.0	Celeb-DF	Avg
1		Independent	89.90	75.78	91.97	75.74	83.35
1		Hierarchical	91.66	77.02	87.52	80.86	84.27
1	1	Independent	89.31	71.00	91.29	71.50	80.77
1	1	Hierarchical	92.99	77.29	89.94	82.23	85.61

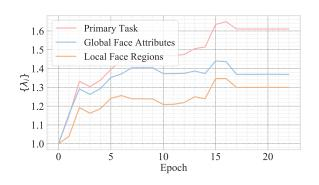


Fig. 5. Weight dynamics during bi-level optimization.

class classification appears to promote dependence on specific manipulation cues, which act as "shortcuts" for detecting face forgeries and lead to potential overfitting.

C. Ablation Studies

We carry out a series of ablation experiments to validate the effectiveness of our SO-detection method using the base model Rossler19 [28] trained on FFSC. We first compare it with the independent logistic regression formulation, where we discard all label relations and weight each task equally. Table VII shows the results, where we find that the proposed label hierarchy significantly enhances detection capabilities. Remarkably, even when we remove the leaf nodes for local face regions, our method still demonstrates substantial efficacy by leveraging the interplay among the five global face attributes.

We next contrast different optimization strategies for leveraging the label hierarchy: 1) minimizing the negative log joint likelihood in Eq. (3), 2) training with the fixed equal weights in Eq. (4), 3) training with the fixed and learned optimal weights (produced by the bi-level optimization), and 4) training with dynamic weighting average [80] without prioritizing the primary task. As presented in Table VIII, direct optimization of the joint likelihood of all observed labels results in a performance comparable to fixed equal weighting, with neither method giving prominence to the primary task. The application of dynamic weighting average appears ineffective in learning to emphasize the primary task, yielding only a marginal improvement over fixed equal weighting. Furthermore, our findings indicate that employing fixed optimal weights determined through bi-level optimization falls short of matching the performance of the default bi-level optimization procedure. This underscores the significance of

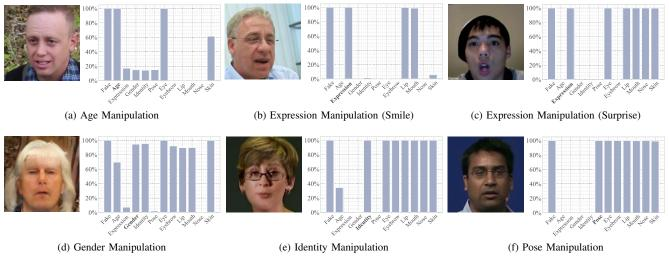


Fig. 6. Illustration of the SO-detector (Rossler19 [28] as the base model) in making predictions at the face attribute and region levels.

TABLE VIII AUC RESULTS OF DIFFERENT OPTIMIZATION STRATEGIES

Optimization strategy	FF++	DFDC	DF-1.0	Celeb-DF	Avg
Joint likelihood	88.86	75.28	87.48	81.67	83.32
Fixed equal weights	86.35	76.40	88.32	81.27	83.09
Fixed learned weights	91.86	76.94	89.73	81.01	84.88
Dynamic weighting average	90.20	75.70	90.31	79.11	83.83
Bi-level optimization (Ours)	92.99	77.29	89.94	82.23	85.61

dynamic weighting adjustment in promoting the primary task during optimization (refer to Fig. 5).

Benefiting from the proposed SO-detection method, we can compute the marginal probability of each face attribute/region being manipulated, which endows the SO-detectors with some degree of interpretability. For example, in Fig. 6 (b), the SOdetector discerns the face as fake, and meanwhile indicates a likely alteration of expression, pinpointing the mouth and lips as manipulated regions.

VI. CONCLUSION AND DISCUSSION

In this work, we have given face forgery a new definition from the perspective of face semantics. Working with this definition, we constructed a new face forgery image dataset, FFSC, and proposed an SO-detection method. Extensive experiments have validated the value of the proposed FFSC dataset as training and test sets, and the superiority of our method in improving the generalizability of face forgery detectors.

It is important to note that the current definition of face forgery is imperfect. An excellent example is that reducing the frame rate in a speech video of House Speaker Nancy Pelosi makes her sound sluggish and slurred. Despite the obvious falseness of the video, it would still be classified as real under our definition as it does not involve any modifications of semantic face attributes. To address this issue, a possible solution could be adding a psychological_response node at the global face attribute level, connected to a behavior node at




Fig. 7. Face rendering results by the method in [84]. Within each subfigure, the real and rendered faces are displayed on the left and right, respectively.

the local face region level. Additionally, it is natural to expand the label hierarchy in Fig. 2 by adding other attribute nodes (*e.g.*, race and attractiveness).

Moreover, our current definition of face forgery is limited to face manipulation methods. It would be beneficial to expand this definition to include face creation methods, such as those utilizing GANs [3], diffusion models [2], [81] and computer graphics [82]. However, this expansion presents significant challenges. First, technology has advanced to the point where we can render an existing face presented in a real physical scene with such realism that it is indistinguishable from one captured by a digital camera (see Fig. 7). Second, there is evidence that generative models can memorize training data [83], and techniques exist to retrieve these memorized images (see Fig. 8). In both cases, determining the authenticity of a face image requires heightened awareness or insight to perceive its true nature. Taking a step back, a more pragmatic extension of our definition is to include digital manipulation methods for face images to images of natural scenes that do not necessarily contain faces.

ACKNOWLEDGEMENT

The authors would like to thank Mr. Weiran Zhao for his kind help in data collection.



Fig. 8. Memorization results of a diffusion model trained on a small-sized CelebA dataset [85], as presented in [83]. The top row depicts training face images downsampled to 80×80 , and the bottom row displays face images generated by the diffusion model, which closely resemble those from the training set.

REFERENCES

- [1] "Deepfakes," https://github.com/deepfakes/faceswap, accessed: May 9, 2024.
- [2] Y. Song and S. Ermon, "Generative modeling by estimating gradients of the data distribution," in *Conference on Neural Information Processing Systems*, 2019, pp. 11918–11930.
- [3] T. Karras, S. Laine, M. Aittala, J. Hellsten, J. Lehtinen, and T. Aila, "Analyzing and improving the image quality of StyleGAN," in *IEEE Conference on Computer Vision and Pattern Recognition*, 2020, pp. 8110–8119.
- [4] H. Farid, Photo Forensics. MIT Press, 2016.
- [5] A. C. Popescu and H. Farid, "Exposing digital forgeries by detecting traces of resampling," *IEEE Transactions on Signal Processing*, vol. 53, no. 2, pp. 758–767, 2005.
- [6] A. C. Popescu and H. Farid, "Statistical tools for digital forensics," in International Workshop on Information Hiding, 2004, pp. 128–147.
- [7] A. C. Popescu and H. Farid, "Exposing digital forgeries in color filter array interpolated images," *IEEE Transactions on Signal Processing*, vol. 53, no. 10, pp. 3948–3959, 2005.
- [8] M. K. Johnson and H. Farid, "Exposing digital forgeries through chromatic aberration," in ACM Workshop on Multimedia and Security, 2006, pp. 48–55.
- [9] S. Lyu, "Estimating vignetting function from a single image for image authentication," in ACM Workshop on Multimedia and Security, 2010, pp. 3–12.
- [10] Z. Lin, R. Wang, X. Tang, and H.-Y. Shum, "Detecting doctored images using camera response normality and consistency," in *IEEE Conference* on Computer Vision and Pattern Recognition, 2005, pp. 1087–1092.
- [11] S. Lyu, X. Pan, and X. Zhang, "Exposing region splicing forgeries with blind local noise estimation," *International Journal of Computer Vision*, vol. 110, no. 2, pp. 202–221, 2014.
- [12] M. K. Johnson and H. Farid, "Exposing digital forgeries in complex lighting environments," *IEEE Transactions on Information Forensics and Security*, vol. 2, no. 3, pp. 450–461, 2007.
- [13] E. Kee, J. F. O'brien, and H. Farid, "Exposing photo manipulation from shading and shadows." ACM Transactions on Graphics, vol. 33, no. 5, pp. 165:1–165:21, 2014.
- [14] J. F. O'brien and H. Farid, "Exposing photo manipulation with inconsistent reflections." ACM Transactions on Graphics, vol. 31, no. 1, pp. 4:1–4:11, 2012.
- [15] V. Conotter, J. F. O'Brien, and H. Farid, "Exposing digital forgeries in ballistic motion," *IEEE Transactions on Information Forensics and Security*, vol. 7, no. 1, pp. 283–296, 2011.
- [16] Y. Li, M.-C. Chang, and S. Lyu, "In Ictu Oculi: Exposing AI created fake videos by detecting eye blinking," in *IEEE International Workshop* on Information Forensics and Security, 2018, pp. 1–7.
- [17] D. Afchar, V. Nozick, J. Yamagishi, and I. Echizen, "MesoNet: A compact facial video forgery detection network," in *IEEE International Workshop* on Information Forensics and Security, 2018, pp. 1–7.
- [18] P. Zhou, X. Han, V. I. Morariu, and L. S. Davis, "Two-stream neural networks for tampered face detection," in *IEEE Conference on Computer Vision and Pattern Recognition Workshops*, 2017, pp. 1831–1839.

- [19] H. H. Nguyen, F. Fang, J. Yamagishi, and I. Echizen, "Multi-task learning for detecting and segmenting manipulated facial images and videos," in *IEEE International Conference on Biometrics: Theory, Applications and Systems*, 2019, pp. 1–8.
- [20] L. Li, J. Bao, T. Zhang, H. Yang, D. Chen, F. Wen, and B. Guo, "Face X-ray for more general face forgery detection," in *IEEE Conference on Computer Vision and Pattern Recognition*, 2020, pp. 5001–5010.
- [21] H. Zhao, W. Zhou, D. Chen, T. Wei, W. Zhang, and N. Yu, "Multiattentional deepfake detection," in *IEEE Conference on Computer Vision* and Pattern Recognition, 2021, pp. 2185–2194.
- [22] X. Dong, J. Bao, D. Chen, T. Zhang, W. Zhang, N. Yu, D. Chen, F. Wen, and B. Guo, "Protecting celebrities from DeepFake with identity consistency transformer," in *IEEE Conference on Computer Vision and Pattern Recognition*, 2022, pp. 9468–9478.
- [23] S. Dong, J. Wang, R. Ji, J. Liang, H. Fan, and Z. Ge, "Implicit identity leakage: The stumbling block to improving deepfake detection generalization," in *IEEE Conference on Computer Vision and Pattern Recognition*, 2023, pp. 3994–4004.
- [24] Y. He, B. Gan, S. Chen, Y. Zhou, G. Yin, L. Song, L. Sheng, J. Shao, and Z. Liu, "ForgeryNet: A versatile benchmark for comprehensive forgery analysis," in *IEEE Conference on Computer Vision and Pattern Recognition*, 2021, pp. 4360–4369.
- [25] Z. Sun, S. Chen, T. Yao, B. Yin, R. Yi, S. Ding, and L. Ma, "Contrastive pseudo learning for open-world DeepFake attribution," in *International Conference on Computer Vision*, 2023, pp. 20882–20892.
- [26] J. Thies, M. Zollhöfer, M. Stamminger, C. Theobalt, and M. Nießner, "Face2Face: Real-time face capture and reenactment of RGB videos," in *IEEE Conference on Computer Vision and Pattern Recognition*, 2016, pp. 2387–2395.
- [27] K. Preechakul, N. Chatthee, S. Wizadwongsa, and S. Suwajanakorn, "Diffusion autoencoders: Toward a meaningful and decodable representation," in *IEEE Conference on Computer Vision and Pattern Recognition*, 2022, pp. 10619–10629.
- [28] A. Rossler, D. Cozzolino, L. Verdoliva, C. Riess, J. Thies, and M. Nießner, "FaceForensics++: Learning to detect manipulated facial images," in *International Conference on Computer Vision*, 2019, pp. 1–11.
- [29] H. Pehlivan, Y. Dalva, and A. Dundar, "StyleRes: Transforming the residuals for real image editing with StyleGAN," in *IEEE Conference* on Computer Vision and Pattern Recognition, 2023, pp. 1828–1837.
- [30] A. Siarohin, S. Lathuilière, S. Tulyakov, E. Ricci, and N. Sebe, "First order motion model for image animation," in *Conference on Neural Information Processing Systems*, 2019, pp. 1–11.
- [31] Y. Viazovetskyi, V. Ivashkin, and E. Kashin, "StyleGAN2 distillation for feed-forward image manipulation," in *European Conference on Computer Vision*, 2020, pp. 170–186.
- [32] R. Chen, X. Chen, B. Ni, and Y. Ge, "SimSwap: An efficient framework for high fidelity face swapping," in ACM International Conference on Multimedia, 2020, pp. 2003–2011.
- [33] Y. Nirkin, Y. Keller, and T. Hassner, "FSGAN: Subject agnostic face swapping and reenactment," in *International Conference on Computer Vision*, 2019, pp. 7184–7193.
- [34] J. Zhao and H. Zhang, "Thin-plate spline motion model for image animation," in *IEEE Conference on Computer Vision and Pattern Recognition*, 2022, pp. 3657–3666.
- [35] O. Patashnik, Z. Wu, E. Shechtman, D. Cohen-Or, and D. Lischinski, "StyleCLIP: Text-driven manipulation of stylegan imagery," in *International Conference on Computer Vision*, 2021, pp. 2085–2094.
- [36] G. Gao, H. Huang, C. Fu, Z. Li, and R. He, "Information bottleneck disentanglement for identity swapping," in *IEEE Conference on Computer Vision and Pattern Recognition*, 2021, pp. 3404–3413.
- [37] B. Zeng, B. Liu, H. Li, X. Liu, J. Liu, D. Chen, W. Peng, and B. Zhang, "FNeVR: Neural volume rendering for face animation," in *Conference* on Neural Information Processing Systems, 2022, pp. 22451–22462.
- [38] T. Wang, Y. Zhang, Y. Fan, J. Wang, and Q. Chen, "High-fidelity GAN inversion for image attribute editing," arXiv preprint arXiv:2109.06590, 2021.
- [39] S. Dempe, Foundations of Bilevel Programming. Springer Science & Business Media, 2002.
- [40] B. Dolhansky, J. Bitton, B. Pflaum, J. Lu, R. Howes, M. Wang, and C. C. Ferrer, "The DeepFake detection challenge (DFDC) dataset," arXiv preprint arXiv:2006.07397, 2020.
- [41] S.-Y. Wang, O. Wang, A. Owens, R. Zhang, and A. A. Efros, "Detecting Photoshopped faces by scripting Photoshop," in *International Conference* on Computer Vision, 2019, pp. 10072–10081.
- [42] E. Richardson and Y. Weiss, "On GANs and GMMs," in Conference on Neural Information Processing Systems, 2018, pp. 5852–5863.

- [43] I. Goodfellow, J. Pouget-Abadie, M. Mirza, B. Xu, D. Warde-Farley, S. Ozair, A. Courville, and Y. Bengio, "Generative adversarial nets," in *Conference on Neural Information Processing Systems*, 2014, pp. 2672–2680.
- [44] D. Vlasic, M. Brand, H. Pfister, and J. Popović, "Face transfer with multilinear models," ACM Transactions on Graphics, vol. 24, no. 3, pp. 426–433, 2005.
- [45] X. Yang, Y. Li, and S. Lyu, "Exposing Deep Fakes using inconsistent head poses," in *IEEE International Conference on Acoustics, Speech and Signal Processing*, 2019, pp. 8261–8265.
- [46] Y. Li, X. Yang, P. Sun, H. Qi, and S. Lyu, "Celeb-DF: A large-scale challenging dataset for DeepFake forensics," in *IEEE Conference on Computer Vision and Pattern Recognition*, 2020, pp. 3207–3216.
- [47] N. Dufour and A. Gully, "Contributing data to deepfake detection research," https://research.google/blog/ contributing-data-to-deepfake-detection-research/, 2019, accessed: May 9, 2024.
- [48] L. Jiang, R. Li, W. Wu, C. Qian, and C. C. Loy, "DeeperForensics-1.0: A large-scale dataset for real-world face forgery detection," in *IEEE Conference on Computer Vision and Pattern Recognition*, 2020, pp. 2889–2898.
- [49] T. Zhou, W. Wang, Z. Liang, and J. Shen, "Face forensics in the wild," in *IEEE Conference on Computer Vision and Pattern Recognition*, 2021, pp. 5778–5788.
- [50] H. Guo, S. Hu, X. Wang, M.-C. Chang, and S. Lyu, "Eyes tell all: Irregular pupil shapes reveal GAN-generated faces," in *IEEE International Conference on Acoustics, Speech and Signal Processing*, 2022, pp. 2904– 2908.
- [51] S. Hu, Y. Li, and S. Lyu, "Exposing GAN-generated faces using inconsistent corneal specular highlights," in *IEEE International Conference* on Acoustics, Speech and Signal Processing, 2021, pp. 2500–2504.
- [52] S. Agarwal, H. Farid, Y. Gu, M. He, K. Nagano, and H. Li, "Protecting world leaders against deep fakes." in *IEEE Conference on Computer Vision and Pattern Recognition Workshops*, 2019, pp. 38–45.
- [53] Y. Li and S. Lyu, "Exposing DeepFake videos by detecting face warping artifacts," in *IEEE Conference on Computer Vision and Pattern Recognition Workshops*, 2019, pp. 46–52.
- [54] H. H. Nguyen, J. Yamagishi, and I. Echizen, "Capsule-Forensics: Using capsule networks to detect forged images and videos," in *IEEE International Conference on Acoustics, Speech and Signal Processing*, 2019, pp. 2307–2311.
- [55] L. Chai, D. Bau, S.-N. Lim, and P. Isola, "What makes fake images detectable? Understanding properties that generalize," in *European Conference on Computer Vision*, 2020, pp. 103–120.
- [56] K. Shiohara and T. Yamasaki, "Detecting deepfakes with self-blended images," in *IEEE Conference on Computer Vision and Pattern Recognition*, 2022, pp. 18720–18729.
- [57] Y. Xu, J. Liang, G. Jia, Z. Yang, Y. Zhang, and R. He, "TALL: Thumbnail layout for deepfake video detection," in *International Conference on Computer Vision*, 2023, pp. 22658–22668.
- [58] Y. Qian, G. Yin, L. Sheng, Z. Chen, and J. Shao, "Thinking in frequency: Face forgery detection by mining frequency-aware clues," in *European Conference on Computer Vision*, 2020, pp. 86–103.
- [59] H. Liu, X. Li, W. Zhou, Y. Chen, Y. He, H. Xue, W. Zhang, and N. Yu, "Spatial-phase shallow learning: Rethinking face forgery detection in frequency domain," in *IEEE Conference on Computer Vision and Pattern Recognition*, 2021, pp. 772–781.
- [60] Y. Luo, Y. Zhang, J. Yan, and W. Liu, "Generalizing face forgery detection with high-frequency features," in *IEEE Conference on Computer Vision* and Pattern Recognition, 2021, pp. 16317–16326.
- [61] W. Lu, L. Liu, B. Zhang, J. Luo, X. Zhao, Y. Zhou, and J. Huang, "Detection of deepfake videos using long-distance attention," *IEEE Transactions on Neural Networks and Learning Systems*, to appear, 2023.
- [62] Q. Yin, W. Lu, B. Li, and J. Huang, "Dynamic difference learning with spatio-temporal correlation for deepfake video detection," *IEEE Transactions on Information Forensics and Security*, vol. 18, pp. 4046–4058, 2023.
- [63] L. Chen, Y. Zhang, Y. Song, L. Liu, and J. Wang, "Self-supervised learning of adversarial example: Towards good generalizations for DeepFake detection," in *IEEE Conference on Computer Vision and Pattern Recognition*, 2022, pp. 18710–18719.
- [64] L. Chen, Y. Zhang, Y. Song, J. Wang, and L. Liu, "OST: Improving generalization of DeepFake detection via one-shot test-time training," in *Conference on Neural Information Processing Systems*, 2022, pp. 1–14.
- [65] Y. Wang, K. Yu, C. Chen, X. Hu, and S. Peng, "Dynamic graph learning with content-guided spatial-frequency relation reasoning for

deepfake detection," in *IEEE Conference on Computer Vision and Pattern Recognition*, 2023, pp. 7278–7287.

- [66] Z. Yang, J. Liang, Y. Xu, X.-Y. Zhang, and R. He, "Masked relation learning for DeepFake detection," *IEEE Transactions on Information Forensics and Security*, vol. 18, pp. 1696–1708, 2023.
- [67] K. Sun, T. Yao, S. Chen, S. Ding, J. Li, and R. Ji, "Dual contrastive learning for general face forgery detection," in AAAI Conference on Artificial Intelligence, 2022, pp. 2316–2324.
- [68] A. Luo, C. Kong, J. Huang, Y. Hu, X. Kang, and A. C. Kot, "Beyond the prior forgery knowledge: Mining critical clues for general face forgery detection," *IEEE Transactions on Information Forensics and Security*, vol. 19, pp. 1168–1182, 2024.
- [69] J. Cao, C. Ma, T. Yao, S. Chen, S. Ding, and X. Yang, "End-to-end reconstruction-classification learning for face forgery detection," in *IEEE Conference on Computer Vision and Pattern Recognition*, 2022, pp. 4113–4122.
- [70] Z. Yan, Y. Zhang, Y. Fan, and B. Wu, "UCF: Uncovering common features for generalizable deepfake detection," in *International Conference on Computer Vision*, 2023, pp. 22412–22423.
- [71] A. Haliassos, K. Vougioukas, S. Petridis, and M. Pantic, "Lips don't lie: A generalisable and robust approach to face forgery detection," in *IEEE Conference on Computer Vision and Pattern Recognition*, 2021, pp. 5039–5049.
- [72] A. Ephrat, I. Mosseri, O. Lang, T. Dekel, K. Wilson, A. Hassidim, W. T. Freeman, and M. Rubinstein, "Looking to listen at the cocktail party: A speaker-independent audio-visual model for speech separation," *arXiv preprint arXiv:1804.03619*, 2018.
- [73] J. Deng, J. Guo, E. Ververas, I. Kotsia, and S. Zafeiriou, "RetinaFace: Single-shot multi-level face localisation in the wild," in *IEEE Conference* on Computer Vision and Pattern Recognition, 2020, pp. 5203–5212.
- [74] J. Song, C. Meng, and S. Ermon, "Denoising diffusion implicit models," arXiv preprint arXiv:2010.02502, 2020.
- [75] T. N. Cornsweet, "The staircase-method in psychophysics," *The American Journal of Psychology*, vol. 75, no. 3, pp. 485–491, 1962.
- [76] J. Deng, N. Ding, Y. Jia, A. Frome, K. Murphy, S. Bengio, Y. Li, H. Neven, and H. Adam, "Large-scale object classification using label relation graphs," in *European Conference on Computer Vision*, 2014, pp. 48–64.
- [77] S. Liu, S. James, A. J. Davison, and E. Johns, "Auto-Lambda: Disentangling dynamic task relationships," *arXiv preprint arXiv:2202.03091*, 2022.
- [78] S.-Y. Wang, O. Wang, R. Zhang, A. Owens, and A. A. Efros, "CNNgenerated images are surprisingly easy to spot...for now," in *IEEE Conference on Computer Vision and Pattern Recognition*, 2020, pp. 8695–8704.
- [79] H. Dang, F. Liu, J. Stehouwer, X. Liu, and A. Jain, "On the detection of digital face manipulation," in *IEEE Conference on Computer Vision* and Pattern Recognition, 2020, pp. 5781–5790.
- [80] S. Liu, E. Johns, and A. J. Davison, "End-to-end multi-task learning with attention," in *IEEE Conference on Computer Vision and Pattern Recognition*, 2019, pp. 1871–1880.
- [81] R. Rombach, A. Blattmann, D. Lorenz, P. Esser, and B. Ommer, "Highresolution image synthesis with latent diffusion models," in *IEEE Conference on Computer Vision and Pattern Recognition*, 2022, pp. 10684–10695.
- [82] P. Chandran, S. Winberg, G. Zoss, J. Riviere, M. Gross, P. Gotardo, and D. Bradley, "Rendering with style: Combining traditional and neural approaches for high-quality face rendering," ACM Transactions on Graphics, vol. 40, no. 6, pp. 1–14, 2021.
- [83] Z. Kadkhodaie, F. Guth, E. P. Simoncelli, and S. Mallat, "Generalization in diffusion models arises from geometry-adaptive harmonic representation," in *International Conference on Learning Representations*, 2024, pp. 1–25.
- [84] L. Chen, C. Cao, F. De la Torre, J. Saragih, C. Xu, and Y. Sheikh, "High-fidelity face tracking for AR/VR via deep lighting adaptation," in *IEEE Conference on Computer Vision and Pattern Recognition*, 2021, pp. 13059–13069.
- [85] Z. Liu, P. Luo, X. Wang, and X. Tang, "Deep learning face attributes in the wild," in *International Conference on Computer Vision*, 2015, pp. 3730–3738.