CTRL: Continuous-Time Representation Learning on Temporal Heterogeneous Information Network

Chenglin Li^1 , Yuanzhen Xie^2 , Chenyun Yu^3 , Lei Cheng², Bo Hu^2 , Zang Li^2 , Di Niu¹

¹University of Alberta, Edmonton, AB, Canada ²Tencent, Shenzhen, Guangdong, China ³Sun Yat-Sen University, Shenzhen, Guangdong, China ch11@ualberta.ca, xieyzh3@gmail.com

Abstract

Inductive representation learning on temporal heterogeneous graphs is crucial for scalable deep learning on heterogeneous information networks (HINs) which are time-varying, such as citation networks. However, most existing approaches are not inductive and thus cannot handle new nodes or edges. Moreover, previous temporal graph embedding methods are often trained with the temporal link prediction task to simulate the link formation process of temporal graphs, while ignoring the evolution of high-order topological structures on temporal graphs. To fill these gaps, we propose a Continuous-Time Representation Learning (CTRL) model on temporal HINs. To preserve heterogeneous node features and temporal structures, CTRL integrates three parts in a single layer, they are 1) a heterogeneous attention unit that measures the semantic correlation between nodes, 2) a edge-based Hawkes process to capture temporal influence between heterogeneous nodes, and 3) dynamic centrality that indicates the dynamic importance of a node. We train the CTRL model with a future event (a subgraph) prediction task to capture the evolution of the high-order network structure. Extensive experiments have been conducted on three benchmark datasets. The results demonstrate that our model significantly boosts performance and outperforms various state-of-theart approaches. Ablation studies are conducted to demonstrate the effectiveness of the model design.

1 Introduction

Representation learning on graphs is gaining popularity due to the widespread presence of graph-structured data in realworld scenarios, e.g., citation networks and social networks. Most of these real-world graphs exhibit heterogeneity and complex dynamics that evolve continuously in time. For example, a citation network may have the "Author" and "Paper" nodes, while an author can write multiple papers at different points in time. Although an increasing amount of efforts have been made to study heterogeneous information networks (HINs) and temporal networks, most recent studies focus on either static HINs [Wang *et al.*, 2021a; Wang *et al.*, 2019] or temporal monographs [Xu *et al.*, 2020; Wang *et al.*, 2021c].

A few recent studies attempt to handle the dynamics and heterogeneity of temporal HINs simultaneously. THINE [Huang *et al.*, 2021] and HPGE [Ji *et al.*, 2021] leverage the attention mechanism and Hawkes process to handle the heterogeneity and dynamics in temporal HINs. However, they produce the all-time general node embeddings, i.e., each node is assigned with a single embedding for all timestamps [Barros *et al.*, 2021], and thus can not generate dynamic node embeddings at any given time. In addition, they are all transductive models that are not inductive and scalable to new nodes. Therefore, there still exists a gap in the literature to develop deep inductive models for temporal HINs that can generate time-varying node embeddings in continuous time.

There are two significant challenges to obtaining inductive temporal HIN embeddings. The first challenge lies in better modelling the dynamic impact between heterogeneous nodes. TREND [Wen and Fang, 2022] integrates a single Hawkes process to model the temporal influence between nodes. However, it can not handle the node heterogeneity in HINs. THINE [2021] and HPGE [2021] create a per-node Hawkes process to model the exciting effects between heterogeneous nodes. However, they are not inductive to new nodes and also fail to incorporate the heterogeneity of edges between heterogeneous nodes.

The other challenge is how to effectively capture the evolution of network structures of temporal HINs. Capturing the network structure evolution is crucial to a better understanding of temporal HINs. Most existing works model the evolution of temporal networks as a link formation process where each temporal link/edge is treated as the basic evolution unit in the graph. Thus, they often adopt the temporal link prediction task to train the model, e.g., TGAT [2020], CAW [2021c], and TREND [2022]. However, the evolution of real-world temporal HINs often involves the formation of events with complicated high-order subgraph structures. For example, the basic evolution unit in a citation network should be a publication of a paper, which is a subgraph event including the authors of the paper, the venue the paper is published in, and the cited papers, where all the edges within the event are formed at the same time. Capturing the formation process of such subgraph events with high-order local structures is critical to understanding the evolution of temporal HINs.

To address the aforementioned challenges, in this paper, we propose CTRL, a novel Continue-Time Representation Learning model to capture the temporal influence between heterogeneous nodes and high-order structural evolution of temporal HINs. The CTRL model incorporates temporal and dynamic structural information of temporal HINs into the Transformer framework [Vaswani *et al.*, 2017]. Specifically, temporal information which is modelled by an edge-based Hawkes process and dynamic structural information which is reflected by the dynamic centrality of graphs are incorporated into the aggregation stage of a CTRL layer. We train the model by predicting the event formation in temporal HINs. In proposing CTRL, we make the following contributions:

First, apart from the *semantic correlation* between nodes which are measured by attention scores, we further consider two other key factors in the aggregation process of a CTRL layer. They are 1) *temporal influence* between the target and neighbouring nodes and 2) *dynamic centrality*, which measures the importance of a node over time. To be specific, we propose an edge-based Hawkes process where a neural network is used to extract edge-specific decay rates to capture temporal influence between heterogeneous nodes. We further use the dynamic degrees of neighbours to weigh the importance of each neighbour to incorporate the dynamic centrality in the aggregation procedure. In addition, the messages from heterogeneous temporal neighbours are transformed through node-type- and edge-type-dependent modules before the aggregation to handle graph heterogeneity.

Secondly, we propose to train CTRL through the prediction of temporal events to capture the evolution of high-order structures in temporal HINs. Specifically, two MLP submodules are built to predict the event occurrence probability and the probabilities of occurrence of all the edges within the event to preserve the dynamics of both the high-order and first-order local structure. By minimizing the prediction loss events and edges, the CTRL captures the evolution of the high-order local structure of temporal HINs.

We conducted extensive experiments on three public datasets to demonstrate the superiority of CTRL over a range of state-of-the-art approaches and baselines on the inductive temporal link prediction task. Moreover, we demonstrate the effectiveness of the model design choices through ablation studies.

2 Related Work

Graph embedding tries to represent nodes in a lowdimensional space while preserving node features and the topological structures of the graph [Cai *et al.*, 2018; Wu *et al.*, 2020]. Traditional methods mainly focus on the representation learning on static homogeneous networks, e.g., Deepwalk [2014], LINE [Tang *et al.*, 2015], GCN [Kipf and Welling, 2017], GAT [Veličković *et al.*, 2018], and do not consider the evolution of graphs.

Recent graph embedding studies focus on two more practical scenarios, i.e., the heterogeneous information network (HIN) and temporal networks. For HIN, traditional shallow methods model semantics and structures based on metapath [Sun and Han, 2012], e.g., Meta-path2vec [Dong et al., 2017] and HAN [Wang et al., 2019], while deep models incorporate heterogeneous node/edge information into the graph neural network through different techniques such as attention mechanism HetGNN [Zhang et al., 2019] and HGT [Hu et al., 2020]. For temporal networks, most of the existing works resort to taking snapshots of the continuous-time temporal networks, and model the dynamics of node embeddings from a sequence of snapshots, e.g., DySAT [Sankar et al., 2020], MTSN [Liu et al., 2021], and EvolveGCN [Pareja et al., 2020]. Recent work focus more on modelling the evolution of networks in a continuous-time manner, e.g., TGAT [Xu et al., 2020], TREND [Wen and Fang, 2022], CAW [Wang et al., 2021c], and HVGNN [Sun et al., 2021]. Besides, some work focuses on exploring the evolution patterns of temporal graphs such as the triadic closure process [Zhou et al., 2018] in social networks. There are also some works that aim at providing real-time node embedding services from temporal networks, e.g., APAN [Wang et al., 2021b], TGL [Zhou et al., 2022] and TGN [Rossi et al., 2020].

There is an increasing trend that focuses on temporal HIN embedding. Most existing works use meta-path to capture semantics and structures in HIN and take snapshots of the temporal network to model the dynamics of node embeddings, like DHNE [Yin et al., 2019], Change2vec [Bian et al., 2019], and DyHNE [Wang et al., 2020]. Other than taking snapshots, HDGAN [Li et al., 2020] leverages time-level attention to model network evolution. Besides, some work takes advantage of the Hawkes process [Hawkes, 1971] to simulate the evolution of the temporal network, e.g., THINE [Huang et al., 2021] and HPGE [Ji et al., 2021] for HIN, and HTNE [Zuo et al., 2018], MMDNE [Lu et al., 2019], and TREND [Wen and Fang, 2022] for monograph. However, these methods are not inductive to new nodes, thus, there is still a lack of deep methods for temporal HINs. TGSRec [Fan et al., 2021] applied the TGAT model to the sequential recommendation problem but does not explicitly consider the influence of node heterogeneity. To fill this gap, in this paper, we propose a deep graph neural network for continuous-time representation learning on temporal HINs.

3 Preliminaries

In this section, we recap the preliminaries in temporal HINs, graph neural network and Hawkes process.

Temporal HIN. Temporal HIN is defined as a graph $\mathcal{G} = (\mathcal{V}, \mathcal{E}, \mathcal{T}; \phi, \varphi)$ where \mathcal{V} is the set of nodes, \mathcal{E} indicates the set of edges and \mathcal{T} represents the set of timestamps. $\phi : \mathcal{V} \mapsto \mathcal{A}$ and $\varphi : \mathcal{E} \mapsto \mathcal{R}$ are two mapping functions that map nodes and edges to their corresponding types. \mathcal{A}, \mathcal{R} are the sets of types for nodes and edges, respectively. For HINs, $|\mathcal{A}| + |\mathcal{R}| > 2$.

Continuous-time Temporal HIN Embedding. Given a temporal HIN \mathcal{G} , the goal of continuous-time representation learning on temporal HIN is to learn an embedding function $f : \mathcal{V} \times \mathcal{T} \mapsto \mathbb{R}^d \times \mathbb{T}$ where *d* is the dimensionality of node embedding. Thus, we can get the low-dimensional represen-

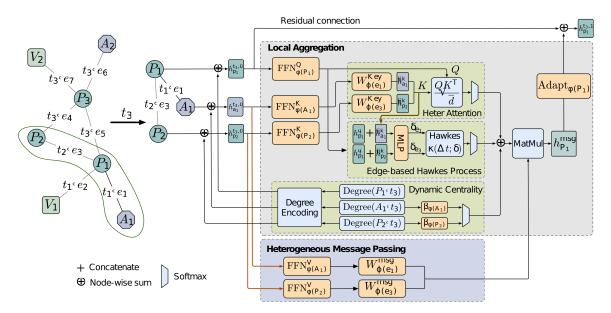


Figure 1: The architecture of a layer of the CTRL model.

tation of a node at any given time $t \in \mathbb{T}$.

Graph Neural Network. The general architecture of a graph neural network (GNN) layer consists of two parts. They are *Message passing*, which extracts messages from source nodes and passes them to the target node; and *Aggregation*, which aggregates the messages from source nodes to update the representation of the target node.

In this work, we handle the network heterogeneity through node type- and edge-type-dependent modules in the messagepassing stage and capture the node feature and temporal topological of a network in the aggregation stage.

Hawkes Process. Hawkes process [Hawkes, 1971] is a point process that assumes the arrival of an event is influenced by historical events. It models the occurrence of an event e at time t by a conditional intensity function

$$\lambda(e,t) = \mu(e,t) + \sum_{e_h, t_h; t_h < t} \kappa(t - t_h; \delta), \qquad (1)$$

where $\mu(e, t)$ is the base intensity of event e at time t, $\kappa(t - t_h, \delta) = exp(-\delta(t - t_h))$ denotes the time decay effect of historical event e_h and δ is the decay rate.

In this work, we apply the time decay effect to determine the temporal importance of neighbour nodes in the aggregation process of a GNN layer which is equivalent to the conditional intensity in (1), as demonstrated in TREND [2022].

4 Methodology

In this section, we present the proposed CTRL for temporal HINs. First, we elaborate on the key designs on how we capture the temporal evolution of node features and network structure. Then, we introduce the future event prediction task for the optimization of the proposed GNN model.

4.1 Model Overview

Figure 1 shows the overall structure of a single layer of the CTRL model. An example is given on how a CTRL layer ex-

tracts the temporal representation of node P_1 at time t_3 . To be specific, we first sample its historical neighbors (A_1, P_2) which are connected with P_1 through edges t_1, e_1 and t_2, e_3 , respectively. Then, the encoded dynamic centrality, indicating the dynamic importance of a node, is added to the node features which are the input of the first CTRL layer, i.e., $h_{P_1}^{t,0}$, $h_{A_1}^{t,0}$, and $h_{P_2}^{t,0}$. In message passing, the representations of neighbours are passed to the target node through node type-and edge-type dependent modules, i.e., $\text{FFN}_{\phi(\cdot)}^V$ and $W_{\varphi(\cdot)}^{\text{msg}}$. In addition, we consider three key factors to weigh the importance of neighbour nodes during the local aggregation process. They are 1) semantic correlation which is calculated via the heterogeneous attention module, 2) temporal influ*ence* which is measured by the proposed edge-based Hawkes process, 3) and *dynamic centrality* measured by the dynamic degree centrality, which is defined as the number of links incident upon a node before a given timestamp. A node typedependent adapt module, i.e., $Adapt_{\phi(P_1)}$, is built to transform the aggregated message, h_m , into the feature distribution of the target node. Finally, the adapted message is added to the representation of the target node from the last layer to get its embedding in the current layer, i.e., residual connection.

4.2 Heterogeneous Message Passing

To handle the graph heterogeneity caused by different types of nodes and connections/edges, we adopt a heterogeneous message-passing mechanism where node type-dependent modules are used to map feature distributions of different types of nodes into the same latent. Then edge typedependent modules are used to handle the edge heterogeneity. Specifically, the messages of passed from neighbors $\{v_i\}_{i=1}^N$ to the target node v in the l-th layer is formulated as

$$\boldsymbol{h}_{v,v_i}^{\text{msg}} = \text{FFN}_{\phi(v_i)}^{V}(\boldsymbol{h}_{v_i}^{t_i,l-1}) W_{\varphi(e_i)}^{\text{msg}}, i \in [1,N],$$
(2)

where h_{v,v_i}^{msg} represents the transformed message passed from v_i to v, N is the number of neighbours, $\text{FFN}_{\phi(\cdot)}^V$ and $W_{\varphi(\cdot)}^{\text{msg}}$ are the node type- and edge type-independent transformation modules. $h_{v_i}^{t_i,l-1}$ denotes the representation of v_i from the l-1-th layer $(l \ge 1)$ at time t_i . Moreover, e_i denotes the edge between node v and v_i , $\phi(v)$ and $\varphi(e)$ denote the types of node v and edge e, respectively. Note that we use bold font to denote vector variables.

4.3 Local Aggregation on Temporal HIN

As mentioned in Sec. 4.1, we incorporate three key factors in the aggregation process of a CTRL layer which are handled by the following sub-modules.

Heterogeneous Attention The attention scores, calculated as the normalized scaled-dot product values between the representations of the target node and its neighbours, measure the semantic correlation between nodes and are widely used in the aggregation process of GNN, e.g., GAT and SAGE. However, in HINs the target node and its neighbours may have different feature distributions. Moreover, there may exist different types of edges between a pair of node types. Therefore, edge information between two nodes should be considered when calculating their semantic correlation.

Specifically, for an edge, we first map the representations of heterogeneous nodes into the same latent space via node type-dependent mapping functions to handle the node heterogeneity. Then, the mapped representations of the source nodes are further transformed through an edge typedependent matrix to further incorporate the edge heterogeneity. Finally, the attention score is computed by the scaledot product between the transformed representations of the source and target nodes. Therefore, given a target node vat timestamp t with its neighbor set $\{(v_i)\}_{i=1}^N$, the attention score is calculated by

$$Q = \text{FFN}_{\phi(v)}^{Q}(\boldsymbol{h}_{v}^{t,l-1}),$$

$$K = \{\text{FFN}_{\phi(v_{i})}^{K}(\boldsymbol{h}_{v_{i}}^{t_{i},l-1})W_{\varphi(e_{i})}^{Key}\}_{i=1}^{N},$$

$$\text{Attn}^{t,v} = \{\text{attn}_{v_{i}}^{t,v}\}_{i=1}^{N} = \text{softmax}(\frac{QK^{T}}{\sqrt{d}}),$$

$$(3)$$

where d is the dimension of the hidden representations, $FFN_{\phi(.)}^Q$ and $FFN_{\phi(.)}^K$ are the node type-dependent feedforward network for the *Query* and *Key* terms, respectively. $W_{\varphi(.)}^{Key}$ is the edge type-dependent matrix which further transfers the representations of neighbour nodes based on their connection types between the target node.

Edge-based Hawkes Process. Intuitively, the impact of historical nodes decays over time. Previous methods often leverage the Hawkes process to model this temporal impact between nodes. However, in a temporal HIN, different types of historical nodes may have different dynamics, i.e. different decay rates. Furthermore, the temporal decay of impact may vary even for the same type of node. For example, in a social network, the impacts of different celebrities may decay differently for different followers depending on their connection(edge) types, e.g., mutual follow or unilateral follow.

To this end, we propose an edge-based Hawkes process to measure the influence of neighbour nodes according to their connection information with the target node. To be specific, all the available information of an edge, including types and representations of the target and source nodes and also the type and feature (if available) of the edge, are taken into account to generate the edge-specific decay rate for the corresponding edge-based Hawkes process. Formally, the influence intensities for a set of historical neighbour nodes $\{v_i\}_{i=1}^N$ of a target node v at time t are calculated by

$$\begin{aligned} \boldsymbol{h}_{v}^{q} &= \text{FFN}_{\phi(v)}^{Q}(\boldsymbol{h}_{v}^{t,l-1}), \\ \bar{\boldsymbol{h}}_{v_{i}}^{k} &= \text{FFN}_{\phi(v_{i})}^{K}(\boldsymbol{h}_{v_{i}}^{t_{i},l-1})W_{\varphi(e_{i})}^{Key}, \\ \delta_{e_{i}} &= \sigma(\text{MLP}(\boldsymbol{h}_{v}^{q}||\bar{\boldsymbol{h}}_{v_{i}}^{k})), \\ \lambda^{v,t} &= \{\lambda_{v_{i}}^{v,t}\}_{i=1}^{N} = \text{softmax}(\{\kappa(t-t_{i},\delta_{e_{i}})\}_{i=1}^{N}), \end{aligned}$$

$$(4)$$

where e_i represents the edge between the target node v and neighbor v_i , $t_i (< t)$ denotes the time when the edge e_i between node v and v_i is established, and || denotes the concatenation operation between two vectors. Moreover, introduced in (3), $FFN_{\phi(\cdot)}^Q$ and $FFN_{\phi(\cdot)}^K$ are node type-dependent modules to handle the node heterogeneity and $W^{Key}_{\varphi(\cdot)}$ is edge type-dependent matrix to deal with the heterogeneous connections. Furthermore, the MLP module takes the transformed latent representations of the target and source nodes, i.e., h_v^q and $\bar{h}_{v_i}^k$, as input and outputs the decay rate, δ_{e_i} , of the Hawkes process that models the dynamic impact of neighbour v_i to v. Introduced in (1), $\kappa(\Delta t, \delta) = exp(-\delta \Delta t)$ calculates the dynamic influence intensity. Note that, $\sigma(\cdot)$ is the ReLU [Agarap, 2018] activation function. Finally, the relative temporal influence of all historical neighbour nodes is captured with the softmax function.

Dynamic Centrality As shown in Figure 1, we first get the dynamic degree centrality of a node at a given timestamp, e.g., the dynamic degree of node P_1 at t_3 is denoted as Degree(P_1, t_3). The dynamic degree measures the node importance at the current time which can is incorporated into the aggregation procedure of the CTRL layer. However, the degrees of different types of nodes are often not comparable. For example, in a citation network, the dynamic degree of a venue (or conference) is much larger than the degree of an author. Therefore, we adopt trainable node-type dependent variables, i.e., $\beta_{\phi(.)}$, to scale the degrees of different types of nodes $\{v_i\}_{i=1}^N$ at time t, we have

$$\omega^{v,t} = \{\omega_{v_i}^{v,t}\}_{i=1}^N = \operatorname{softmax}(\{\beta_{\phi(v_i)} * D_{v_i}^t\}_{i=1}^N), \quad (5)$$

where $D_{v_i}^t$ denotes the dynamic degree centrality of node v_i at t.

Finally, the hidden representation of node v at time t in the l-the CTRL layer is formulated as

$$\boldsymbol{h}_{v}^{\text{msg}} = \sum_{i=1}^{N} (\alpha_{1} \operatorname{attn}_{v_{i}}^{v,t} + \alpha_{2} \lambda_{v_{i}}^{v,t} + \alpha_{3} \omega_{v_{i}}^{v,t}) \boldsymbol{h}_{v,v_{i}}^{\text{msg}},$$

$$\boldsymbol{h}_{v}^{t,l} = \boldsymbol{h}_{v}^{t,l-1} + \operatorname{Adapt}_{\phi(v)}(\boldsymbol{h}_{v}^{\text{msg}}),$$
(6)

where h_{v,v_i}^{msg} , defined in (2), is the transformed message passed from v_i to v, h_v^{msg} is the aggregated message received

by node v from all its neighbor nodes. $\alpha_1 + \alpha_2 + \alpha_3 = 1$ are trainable weights for the semantic importance, temporal influence, and the dynamic degree centrality of each neighbour. Adapt_{$\phi(v)$} is the node type-dependent adapt module, which consists of a single linear layer, that maps the received message vector, h_v^{msg} , to the latent feature space of the target node v. Note that we only consider undirected graphs here, however, the degree of centrality can be easily extended to directed graphs.

Furthermore, the dynamic degree is also an important dynamic feature of nodes. Thus, we develop a degree encoding module which assigns real-valued vectors to the dynamic degree of each node. The degree embedding is further added to the node feature as the input of the first CTRL layer. That is,

$$\boldsymbol{h}_{v_i}^{t,0} = \boldsymbol{x}_{v_i} + \boldsymbol{z}_{v_i,t},\tag{7}$$

where \boldsymbol{x}_{v_i} is the node feature of node v_i , $\boldsymbol{z}_{v_i,t}$ is the embedding of the dynamic node degree of node v_i at time t. For a directed graph, $\boldsymbol{z}_{v_i,t}$ can be divided into $\boldsymbol{z}_{v_i,t}^+$ and $\boldsymbol{z}_{v_i,t}^-$ which stand for the embeddings of the dynamic indegree and outdegree.

4.4 Event-based Training

Previous temporal network methods are often trained by modelling the temporal link formation process which ignores the evolution of high-order network structures. Therefore, we propose to train the CTRL by modelling the evolution of the events in a given temporal HIN.

Different networks have different basic events, for example, the event of a citation network should be the *publication* of a paper which is a subgraph including the authors, venue, and the cited papers. Therefore, we first identify the basic event for a given temporal HIN and model the evolution of the predefined basic even from two perspectives.

First, we predict the probability of an event, as a whole, occurring. To be specific, for an event, which is subgraph, $\mathcal{G}_s^t = \{\mathcal{V}_s^t, \mathcal{E}_s^t\}$ at time t. We get the event embedding by taking averages of the node representations in the event, that is,

$$\boldsymbol{h}_{g_s^t} = \frac{1}{|\mathcal{V}_s^t|} \sum_{v \in \mathcal{V}_s^t} \boldsymbol{h}_v^{t,L},\tag{8}$$

where $h_v^{t,L}$ is the latent node representation from the last CTRL layer. Then, we build an MLP module, MLP_{event}, which takes the event representation as input and predicts the probability of an event occurring.

$$p_{g_s^t} = \mathrm{MLP}_{\mathrm{event}}(\boldsymbol{h}_{g_s^t}). \tag{9}$$

Secondly, to preserve the topological information within each event, we further predict the occurrence probability of each edge in an event. Specifically, we further build another MLP module, MLP_{edge}, that takes the representations of the source and target node of an edge as input and outputs the probability of the edge occurs. Formally, for an given $e_j^t =$ $\{v_i, v_j, t\} \in \mathcal{E}_s^t$, the edge probability is calculated as:

$$p_{e_k^t} = \mathrm{MLP}_{\mathrm{edge}}(\boldsymbol{h}_{v_i}^{t,L} || \boldsymbol{h}_{v_j}^{t,L}).$$
(10)

To explore the evolution of the whole network, for each event \mathcal{G}_s^t , we apply negative sampling on the temporal HIN to

Datasets	#N/E-Types	#Nodes	#Edges	Time Range
ACM	3; 3	87,926	204,436	2000-2016
DBLP	4; 4	147,138	612,673	2010-2020
IMDB	2;6	96,175	217,358	2000-2020

Table 1: Data statistics. #N/E-Types denotes the number of node and edge types.

create a negative event $\mathcal{G}_n^t = \{\mathcal{V}_n^t, \mathcal{E}_s^t\}$ by randomly sample a set of negative nodes \mathcal{V}_n^t . Note that, there are still overlapping between the node sets of the \mathcal{G}_s^t and \mathcal{G}_n^t , i.e., $\mathcal{V}_s^t \cap \mathcal{V}_n^t \neq \emptyset$. Then, the event occurrence loss of \mathcal{G}_s^t is calculated as:

$$\mathcal{L}_{\text{occur}}^{g_s^t} = -log(p_{g_s^t}) - log(1 - p_{g_n^t}), \tag{11}$$

where $p_{g_n^t}$ is the occurrence probability of the negative event \mathcal{G}_n^t defined in (9). Furthermore, for each edge $e_k^t = \{v_i, v_j, t\} \in \mathcal{E}_s^t$, we create a negative edge $\hat{e}_k^t = \{v_i, v_j', t\}$ by randomly sample a negative target node v_j' . Then the structural loss of event \mathcal{G}_s^t is computed by:

$$\mathcal{L}_{\text{topo}}^{g_s^t} = -\frac{1}{|\mathcal{E}_s^t|} \sum_{e_k^t \in \mathcal{E}_s^t} (\log(p_{e_k^t}) + \log(1 - p_{\hat{e}_k^t})), \quad (12)$$

where $p_{\hat{e}_k^t}$ is the probability of negative edge \hat{e}_k^t defined in (10) and \mathcal{E}_s^t is the edge set of event \mathcal{G}_s^t .

Finally, we optimize model parameters θ through the following objective function

$$\arg\min_{\theta} \sum_{\mathcal{G}_{s}^{t} \in \mathcal{G}} \mathcal{L}_{\text{occur}}^{g_{s}^{t}} + \mathcal{L}_{\text{topo}}^{g_{s}^{t}},$$
(13)

where G is a temporal HIN. We optimize the objective with gradient descent on a batch of predefined events.

5 Experiments

We conduct extensive experiments and compare our approach with state-of-the-art methods to demonstrate the effectiveness of the proposed model.

5.1 Experimental Setup

Datasets. We evaluate the proposed approach and all the baseline methods on three real-world datasets, i.e., ACM¹, DBLP, and IMDB². The ACM and DBLP are two paper citation networks where the ACM dataset contains three types of nodes ("paper", "author", and "venue") and the DBLP dataset involves four types of nodes ("paper", "author", "venue", and "field"). The IMDB dataset is a network with two types of nodes ("movie" and "people") and six types of edges ("editor", "actress", "actor", "director", "writer", and "producer"). ³The statistics of these datasets are shown in Table 1.

For citation networks, i.e., ACM and DBLP datasets, we use Doc2vec [Le and Mikolov, 2014] model to convert the title and abstract of each paper into a real-valued vector with a

¹https://www.aminer.cn/citation#b541

²https://www.imdb.com/interfaces/

³Dataset details can be found in supplementary

Methods	ACM		DBLP			IMDB			
Methous	Accuracy(%)	AP(%)	F1(%)	Accuracy(%)	AP(%)	F1(%)	Accuracy(%)	AP(%)	F1(%)
GCN	58.79±0.3	67.29±1.02	65.72±0.16	66.59±0.18	72.62±0.24	67.81±0.16	59.26±0.22	62.38±0.41	59.62±0.73
SAGE	60.7±1.21	63.9±1.18	66.21±0.95	67.47±0.16	73.57±0.14	73.54±0.13	61.35±0.56	67.59±1	61.86±1.86
GAT	61.35±0.74	63.96±1.42	63.3±1.08	68.84±0.47	75.91±0.65	67.69±0.65	61.28±0.12	65.6±0.4	62.05±1.48
RGCN	63.37±0.35	65.35±0.42	63.94±0.62	68.8±0.32	73.98±0.43	68.31±0.48	67.33±0.46	71.64±0.7	67.12±1.21
TGAT	72.77±1.47	79.95±1.13	71.43±1.5	75.09±2.11	82.81±2.35	72.93±2.95	82.33±0.3	88.63±0.45	83.14±0.25
HGT	68.01±0.36	71.78±1.24	68.46±0.43	69.65±0.42	77.49±0.19	67.84±0.93	67.35±0.23	72.77±0.23	68.48±0.27
TGSRec	75.02±1.29	73.93±3.95	78.08±1.07	79.76±0.28	86.5±0.08	80.33±0.63	75±0.73	83.47±1.67	77.66±0.91
CAW	73.87±0.09	84.64±0.14	76.64±0.09	74.95±0.16	86.68±0.11	70.21±0.56	74.66±0.03	85.24±0.02	73.45±0.17
TREND	55.72±1.53	53.15 ± 0.94	59.54±3.16	54.69±2.44	52.49 ± 8.84	64.11±9.1	52±0.24	51.04 ± 2.23	55.09±2.43
CTRL	84.51±0.12	91.86±0.57	85.52±0.06	86.46±0.08	94.15±0.03	86.22±0.08	90.91±0.25	95.69±0.39	91.19±0.12
Imp.(%)	12.65%	8.53%	9.53%	8.4%	8.62%	7.33%	10.42%	7.97%	9.68%

Table 2: Results of the inductive temporal link prediction task on the three public datasets. Imp.% indicates the relative performance improvement of our methods compared to the best results given by all the baselines. All improvements are significant with a t-test p-value less than 0.05.

Models	HIN	Temporal	Centrality
GCN [Kipf and Welling, 2017]	×	Sample	×
SAGE [2017]	×	Sample	×
GAT [Veličković et al., 2018]	×	Sample	×
RGCN [Schlichtkrull et al., 2018]	×	Sample	×
TGAT [Xu et al., 2020]	×	Encode	×
HGT [Hu et al., 2020]	~	Encode	×
TGSRec [Fan et al., 2021]	~	Encode	×
CAW [Wang et al., 2021c]	×	Encode	~
TREND [Wen and Fang, 2022]	×	Hawkes	✓

Table 3: Details of baseline methods. The "Temporal" column indicates how each baseline utilizes time information where "Sample" for temporal sampling, "Embed" for time encoding, and "Hawkes" for Hawkes process.

dimension size of 128, which is treated as the raw features of the paper node. Moreover, in the DBLP dataset, we leverage the word2vec method to convert each "field" into a vector of length 128. Then, we use all-zero vectors as the raw features of other node types, i.e., "author" and "venue" nodes. For the IMDB dataset, we encode the raw features of a movie, including its title, genre, and release region, into a vector of size 246 and also use all-zero vectors as the raw features of "people" nodes.

In addition, the basic event for a citation network is defined as *the publication of a paper* which includes the authors of the paper, the venue where the paper is published, the cited papers, and the field of study (available for the DBLP dataset). For the IMDB dataset, the basic event is defined as *the release of a movie* consisting of the movie node and its corresponding crews including director, producer, actor, editor, etc.

Experimental setup. We split a temporal HIN into three parts for training, validation, and testing, according to the timestamps to make sure that all methods are trained and evaluated under the same conditions. Specifically, we split up a temporal network according to the occurrence time of the predefined basic event. Therefore, all the events in the validation and testing sets are not involved in the training process and all the edges in the validation and testing sets are new edges where at least one node of an edge is not involved in model

training. So that we can evaluate all methods with the inductive link prediction task. We evaluate all methods with four metrics including Accuracy, Averaged Precision (AP), F1 score, and AUC. We repeat all experiments at least three times and give out the average and standard deviation of all metrics.

Baselines. We compare the proposed method with a range of state-of-the-art network embedding methods. Specifically, we have compared with the baseline methods in Table 3. For static methods, i.e., GAT, SAGE, GCN, and RGCN, we use temporal neighbourhood sampling to adapt to the temporal graph embedding setting.

5.2 Implementation Details

We evaluate the proposed method and baselines on a server with AMD EPYC 7K62 48-Core Processor and NVIDIA Tesla P40 GPUs. The experimental environment is Linux 3.10 with CUDA 10.1. To have fair comparisons, the dimension of node embedding is set to 128 for all methods. We use the Adam optimizer with a learning rate of 0.001 and adopt a batch size of 1024. Moreover, we set the number of neighbours N = 10 and randomly select one negative sample for a positive edge in both training and evaluation. We apply two GNN layers for both the CTRL model and all baseline methods. The number of heads of the scaled-dot product module is set to 2. In the training stage of the CTRL, we sampled (with repeat) 5 authors, 10 cited papers, and 10 fields of study for each paper to form the "publication of a paper" event in the ACM (without the "field" node) and DBLP datasets. Similarly, 10 "people" nodes with different roles, e.g, director, actor, etc., are sampled for each movie to form the "movie release" event in the IMDB dataset. Furthermore, we use the default settings for other parameters of the baselines.

5.3 Main Results

Table 2 summarizes the experimental results of all baselines and the proposed method on the three real-world temporal HINs. The proposed model significantly outperforms all other baselines with a relative performance improvement on accuracy, average precision (AP), and F1 scores of 12.65%, 8.53%, and 9.53% on the ACM dataset. Similarly, on the

Variants		ACM			DBLP			IMDB	
variants	Accuracy(%)	AP(%)	F1(%)	Accuracy(%)	AP(%)	F1(%)	Accuracy(%)	AP(%)	F1(%)
CTRL	84.51±0.12	91.86±0.57	85.52±0.06	86.46±0.08	94.15±0.03	86.22±0.08	90.91±0.25	95.69±0.39	91.19±0.12
-Event_loss	83.56±0.88	90.91±0.76	84.79±0.7	86.07±0.31	93.74±0.24	85.87±0.32	89.3±0.14	93.91±0.05	89.81±0.08
-Centrality	82.47±0.29	89.64±0.25	83.95±0.26	84.63±0.13	91.81±0.16	84.79±0.32	88.4±0.02	94.05±0.26	88.54±0.04
Hawkes- δ	81.01±0.37	88.97±0.16	81.56±0.37	83.49±0.27	91.41±0.21	83.37±0.31	88.19±0.18	94.03±0.1	88.37±0.14

Table 4: Results of ablation studies on the three public datasets.

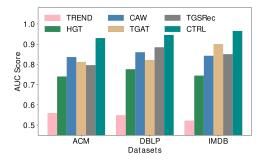


Figure 2: AUC of the proposed method and temporal network embedding baselines on the three datasets.

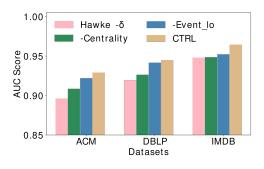


Figure 3: AUC scores of ablation studies.

DBLP and IMDB datasets, we achieved a relative improvement of 8.4%, 8.62%, 7.33% and 10.42%, 7.97%, 9.68%. In addition, Figure 2 shows the AUC scores of our model and other temporal graph embedding baseline. We observe that the proposed model achieved AUC scores over 0.9 in all datasets, which significantly outperforms the baselines.

Generally, the temporal methods are able to outperform all the static methods except for the TREND model. In the training stage, TREND tries to predict the dynamic node degree which is problematic in some networks, e.g., in citation networks, the dynamic degree of the "venue" node is on the order of thousands, while the dynamic degree of "author" node is less than 10 for most authors. Moreover, in the movie network, the dynamic degree of a movie is also 0. These may cause the network to focus more on the node degree and fail to preserve the network structure. In our work, the dynamic degree is encoded into node features and is scaled with trainable type-dependent variables. Therefore, the proposed model can capture dynamic centrality without such a problem.

5.4 Ablation Study

We further conduct ablation studies where variants of the proposed method are evaluated to demonstrate the effectiveness of each proposed module and feature. We gradually remove different sub-modules or features from the CTRL model and show the impact of each module. Specifically, apart from the proposed method, i.e., **CTRL**, the following variants are evaluated:

- **-Event_loss.** We remove the event loss and train the model with edge loss, the same as previous works, TGAT, CAW, etc.
- -Centrality. We further remove the dynamic centrality submodule.
- Hawkes-δ. We further replace the edge-based Hawkes process with the original Hawkes process where a single trainable decay rate, i.e., δ, is used like TREND.

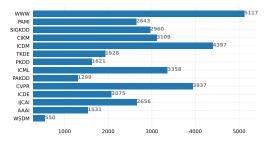
Table 4 summarizes the results of the accuracy, average precision, and F1 score of ablation studies. The AUC score is plotted in Figure 3. We observe performance degradation each time a sub-module or feature is removed from the previous model. Specifically, the comparison between the **CTRL** and the **-Event_loss** model demonstrates the effectiveness of event-based training for capturing the high-order evolution of temporal HINs. Moreover, the better performance achieved by the **-Event_loss** compared to the **-Centrality** indicates the necessity of integrating the dynamic centrality in the temporal graph. Finally, comparison results between the **-Centrality** and the **Hawkes**- δ model show the advancement of the proposed edge-based Hawkes process over the original Hawkes process on the temporal HINs.

6 Conclusion

In this paper, we propose the CTRL model for continuoustime representation learning on temporal HINs. In the message passing stage of a CTRL layer, node type- and edgetype-dependent parameters are used to handle the graph heterogeneity. Moreover, in the aggregation steps, we consider the semantic correlation, temporal influence, and dynamic node centrality to determine the importance of neighbour nodes. Finally, we train CTRL with a future event prediction task to capture the evolution of high-order network structure. Extensive experiments on three real-world datasets demonstrate the superiority of CTRL and the effectiveness of the model design.

Datasets	Node Types	#Nodes	Edges Types	#Edges
ACM	Paper	37181	Author-Paper	114649
	Author	50731	Paper-Paper	52610
	Venue	14	Paper-Venue	37181
DBLP	Paper	53682	Author-Paper	194389
	Author	91051	Paper-Paper	136918
	Venue	14	Paper-Venue	53682
	Field	2391	Paper-Field	227684
	Movie	44555	Editor, Actress	11209, 41940
IMDB	People	51620	Actor, Director	75115, 31318
	-		Writer, Producer	25121, 32655

Table 5: Data statistics.



(a) Papers published in each venue.

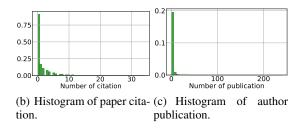
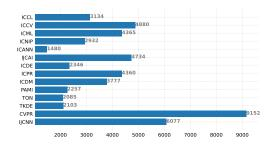


Figure 4: Dataset details of the ACM dataset.

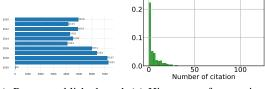
7 Appendix

7.1 Dataset Details

On the ACM dataset, we select papers published in 14 venues, that is, "WWW", "PAMI", "SIGKDD", "CIKM", "ICDM", "TKDE", "PKDD", "ICML", "PAKDD", "CVPR", "ICDE", "IJCAI", "AAAI", "WSDM" from 2000 to 2016. Similarly, on the DBLP citation network, we select papers published in between 2010 to 2020 from 14 venues including "ICCL", "ICCV", "ICML", "ICNIP", "ICANN", "IJCAI", "ICDE", "ICPR", "ICDM", "PAMI", "TON", "TKDE", "CVPR", and "IJCNN". The details citation information on the two citation networks are shown in Figure 4 and 5. Table 5 shows the detailed information of the three public temporal HINs. We observe from the figures and table that there may be thousands of papers published in a venue. However, most of the papers have just a few citation connections with other papers, and most of the authors have published only several papers. Thus, the degree centrality of different types of nodes is not comparable. In our work, we adopt trainable variables to scale



(a) Papers published in each venue.



(b) Papers published each (c) Histogram of paper citayeas tion.

Figure 5: Dataset details of the DBLP dataset.

the dynamic node degrees of different types of nodes so that their impact is well adjusted in the local aggregation process. Furthermore, the TREND model trains the node embeddings with the node degree prediction task, which is not suitable for a heterogeneous network with uncomparable node degrees.

Node feature As mentioned in the paper, for citation networks, i.e., ACM and DBLP datasets, we use the Doc2vec model to convert the title and abstract of each paper into a real-valued vector with dimension size of 128. Moreover, we leverage the word2vec method to convert each "Field" into a vector of length 128 as the feature of the "Field" node. For the IMDB dataset, four kinds of movie features, i.e., release region, movie genre, and movie title, are encoded into a vector of 246 as the movie feature. To be specific, we encode the release region into a multi-hot vector of size 188, and also encode the movie genre into a multi-hot vector of 26. The movie tile is also encoded into a real-valued dense embedding of 32 with the word2vec model. Finally, the three features are concatenated into a single feature vector of size 246. Finally, all-zero vectors are assigned to the other node types, i.e., the "author" and "venue" nodes in citation networks, and the "people" node in the IMDB dataset.

References

- [Agarap, 2018] Abien Fred Agarap. Deep learning using rectified linear units (relu). arXiv preprint arXiv:1803.08375, 2018.
- [Barros et al., 2021] Claudio DT Barros, Matheus RF Mendonça, Alex B Vieira, and Artur Ziviani. A survey on embedding dynamic graphs. ACM Computing Surveys (CSUR), 55(1):1–37, 2021.

- [Bian et al., 2019] Ranran Bian, Yun Sing Koh, Gillian Dobbie, and Anna Divoli. Network embedding and change modeling in dynamic heterogeneous networks. In Proceedings of the 42nd International ACM SIGIR Conference on Research and Development in Information Retrieval, pages 861–864, 2019.
- [Cai et al., 2018] Hongyun Cai, Vincent W Zheng, and Kevin Chen-Chuan Chang. A comprehensive survey of graph embedding: Problems, techniques, and applications. *IEEE Transactions on Knowledge and Data Engineering*, 30(9):1616–1637, 2018.
- [Dong et al., 2017] Yuxiao Dong, Nitesh V Chawla, and Ananthram Swami. metapath2vec: Scalable representation learning for heterogeneous networks. In Proceedings of the 23rd ACM SIGKDD international conference on knowledge discovery and data mining, pages 135–144, 2017.
- [Fan et al., 2021] Ziwei Fan, Zhiwei Liu, Jiawei Zhang, Yun Xiong, Lei Zheng, and Philip S. Yu. Continuous-time sequential recommendation with temporal graph collaborative transformer. In Proceedings of the 30th ACM International Conference on Information and Knowledge Management. ACM, 2021.
- [Hamilton *et al.*, 2017] William L. Hamilton, Rex Ying, and Jure Leskovec. Inductive representation learning on large graphs. In *NIPS*, 2017.
- [Hawkes, 1971] Alan G Hawkes. Spectra of some self-exciting and mutually exciting point processes. *Biometrika*, 58(1):83–90, 1971.
- [Hu et al., 2020] Ziniu Hu, Yuxiao Dong, Kuansan Wang, and Yizhou Sun. Heterogeneous graph transformer. In WWW '20: The Web Conference 2020, Taipei, Taiwan, April 20-24, 2020, pages 2704–2710. ACM / IW3C2, 2020.
- [Huang *et al.*, 2021] Hong Huang, Ruize Shi, Wei Zhou, Xiao Wang, Hai Jin, and Xiaoming Fu. Temporal heterogeneous information network embedding. In *IJCAI*, pages 1470–1476, 2021.
- [Ji et al., 2021] Yugang Ji, Tianrui Jia, Yuan Fang, and Chuan Shi. Dynamic heterogeneous graph embedding via heterogeneous hawkes process. In *Joint European Confer*ence on Machine Learning and Knowledge Discovery in Databases, pages 388–403. Springer, 2021.
- [Kipf and Welling, 2017] Thomas N. Kipf and Max Welling. Semi-supervised classification with graph convolutional networks. In *International Conference on Learning Representations (ICLR)*, 2017.
- [Le and Mikolov, 2014] Quoc Le and Tomas Mikolov. Distributed representations of sentences and documents. In *International conference on machine learning*, pages 1188– 1196. PMLR, 2014.
- [Li et al., 2020] Qiuyan Li, Yanlei Shang, Xiuquan Qiao, and Wei Dai. Heterogeneous dynamic graph attention network. In 2020 IEEE International Conference on Knowledge Graph (ICKG), pages 404–411. IEEE, 2020.

- [Liu et al., 2021] Zhijun Liu, Chao Huang, Yanwei Yu, and Junyu Dong. Motif-preserving dynamic attributed network embedding. In *Proceedings of the Web Conference 2021*, pages 1629–1638, 2021.
- [Lu *et al.*, 2019] Yuanfu Lu, Xiao Wang, Chuan Shi, Philip S Yu, and Yanfang Ye. Temporal network embedding with micro-and macro-dynamics. In *Proceedings of the 28th ACM international conference on information and knowledge management*, pages 469–478, 2019.
- [Pareja et al., 2020] Aldo Pareja, Giacomo Domeniconi, Jie Chen, Tengfei Ma, Toyotaro Suzumura, Hiroki Kanezashi, Tim Kaler, Tao Schardl, and Charles Leiserson. Evolvegcn: Evolving graph convolutional networks for dynamic graphs. In Proceedings of the AAAI Conference on Artificial Intelligence, volume 34, pages 5363–5370, 2020.
- [Perozzi *et al.*, 2014] Bryan Perozzi, Rami Al-Rfou, and Steven Skiena. Deepwalk: Online learning of social representations. In *Proceedings of the 20th ACM SIGKDD international conference on Knowledge discovery and data mining*, pages 701–710, 2014.
- [Rossi et al., 2020] Emanuele Rossi, Ben Chamberlain, Fabrizio Frasca, Davide Eynard, Federico Monti, and Michael Bronstein. Temporal graph networks for deep learning on dynamic graphs. arXiv preprint arXiv:2006.10637, 2020.
- [Sankar *et al.*, 2020] Aravind Sankar, Yanhong Wu, Liang Gou, Wei Zhang, and Hao Yang. Dysat: Deep neural representation learning on dynamic graphs via self-attention networks. In *Proceedings of the 13th international conference on web search and data mining*, pages 519–527, 2020.
- [Schlichtkrull et al., 2018] Michael Schlichtkrull, Thomas N Kipf, Peter Bloem, Rianne van den Berg, Ivan Titov, and Max Welling. Modeling relational data with graph convolutional networks. In *European semantic web conference*, pages 593–607. Springer, 2018.
- [Sun and Han, 2012] Yizhou Sun and Jiawei Han. Mining heterogeneous information networks: principles and methodologies. *Synthesis Lectures on Data Mining and Knowledge Discovery*, 3(2):1–159, 2012.
- [Sun *et al.*, 2021] Li Sun, Zhongbao Zhang, Jiawei Zhang, Feiyang Wang, Hao Peng, Sen Su, and S Yu Philip. Hyperbolic variational graph neural network for modeling dynamic graphs. In *Proceedings of the AAAI Conference on Artificial Intelligence*, volume 35, pages 4375–4383, 2021.
- [Tang et al., 2015] Jian Tang, Meng Qu, Mingzhe Wang, Ming Zhang, Jun Yan, and Qiaozhu Mei. Line: Largescale information network embedding. In Proceedings of the 24th international conference on world wide web, pages 1067–1077, 2015.
- [Vaswani et al., 2017] Ashish Vaswani, Noam Shazeer, Niki Parmar, Jakob Uszkoreit, Llion Jones, Aidan N Gomez, Łukasz Kaiser, and Illia Polosukhin. Attention is all you need. Advances in neural information processing systems, 30, 2017.

- [Veličković *et al.*, 2018] Petar Veličković, Guillem Cucurull, Arantxa Casanova, Adriana Romero, Pietro Liò, and Yoshua Bengio. Graph Attention Networks. *International Conference on Learning Representations*, 2018. accepted as poster.
- [Wang *et al.*, 2019] Xiao Wang, Houye Ji, Chuan Shi, Bai Wang, Yanfang Ye, Peng Cui, and Philip S Yu. Heterogeneous graph attention network. In *The world wide web conference*, pages 2022–2032, 2019.
- [Wang et al., 2020] Xiao Wang, Yuanfu Lu, Chuan Shi, Ruijia Wang, Peng Cui, and Shuai Mou. Dynamic heterogeneous information network embedding with meta-path based proximity. *IEEE Transactions on Knowledge and Data Engineering*, 2020.
- [Wang et al., 2021a] Xiao Wang, Nian Liu, Hui Han, and Chuan Shi. Self-supervised heterogeneous graph neural network with co-contrastive learning. In Proceedings of the 27th ACM SIGKDD Conference on Knowledge Discovery & Data Mining, pages 1726–1736, 2021.
- [Wang et al., 2021b] Xuhong Wang, Ding Lyu, Mengjian Li, Yang Xia, Qi Yang, Xinwen Wang, Xinguang Wang, Ping Cui, Yupu Yang, Bowen Sun, et al. Apan: Asynchronous propagation attention network for real-time temporal graph embedding. In *Proceedings of the 2021 International Conference on Management of Data*, pages 2628–2638, 2021.
- [Wang *et al.*, 2021c] Yanbang Wang, Yen-Yu Chang, Yunyu Liu, Jure Leskovec, and Pan Li. Inductive representation learning in temporal networks via causal anonymous walks. In *International Conference on Learning Representations*, 2021.
- [Wen and Fang, 2022] Zhihao Wen and Yuan Fang. Trend: Temporal event and node dynamics for graph representation learning. In *Proceedings of the Web Conference 2022*, 2022.
- [Wu et al., 2020] Zonghan Wu, Shirui Pan, Fengwen Chen, Guodong Long, Chengqi Zhang, and S Yu Philip. A comprehensive survey on graph neural networks. *IEEE transactions on neural networks and learning systems*, 32(1):4– 24, 2020.
- [Xu et al., 2020] Da Xu, chuanwei ruan, evren korpeoglu, sushant kumar, and kannan achan. Inductive representation learning on temporal graphs. In *International Confer*ence on Learning Representations (ICLR), 2020.
- [Yin et al., 2019] Ying Yin, Li-Xin Ji, Jian-Peng Zhang, and Yu-Long Pei. Dhne: Network representation learning method for dynamic heterogeneous networks. *IEEE Ac*cess, 7:134782–134792, 2019.
- [Zhang et al., 2019] Chuxu Zhang, Dongjin Song, Chao Huang, Ananthram Swami, and Nitesh V Chawla. Heterogeneous graph neural network. In Proceedings of the 25th ACM SIGKDD international conference on knowledge discovery & data mining, pages 793–803, 2019.
- [Zhou *et al.*, 2018] Lekui Zhou, Yang Yang, Xiang Ren, Fei Wu, and Yueting Zhuang. Dynamic network embedding

by modeling triadic closure process. In *Proceedings of the AAAI conference on artificial intelligence*, volume 32, 2018.

- [Zhou et al., 2022] Hongkuan Zhou, Da Zheng, Israt Nisa, Vasileios Ioannidis, Xiang Song, and George Karypis. Tgl: A general framework for temporal gnn training on billionscale graphs. arXiv preprint arXiv:2203.14883, 2022.
- [Zuo et al., 2018] Yuan Zuo, Guannan Liu, Hao Lin, Jia Guo, Xiaoqian Hu, and Junjie Wu. Embedding temporal network via neighborhood formation. In *Proceedings* of the 24th ACM SIGKDD international conference on knowledge discovery & data mining, pages 2857–2866, 2018.