# arXiv:2405.07606v1 [cs.HC] 13 May 2024

# AIris: An AI-powered Wearable Assistive Device for the Visually Impaired

Dionysia Danai Brilli <sup>1,\*</sup>, Evangelos Georgaras<sup>1</sup>, Stefania Tsilivaki<sup>1</sup>, Nikos Melanitis <sup>1</sup>, Konstantina Nikita <sup>1</sup>

Abstract-Assistive technologies for the visually impaired have evolved to facilitate interaction with a complex and dynamic world. In this paper, we introduce AIris, an AIpowered wearable device that provides environmental awareness and interaction capabilities to visually impaired users. AIris combines a sophisticated camera mounted on evewear with a natural language processing interface, enabling users to receive real-time auditory descriptions of their surroundings. We have created a functional prototype system that operates effectively in real-world conditions. AIris demonstrates the ability to accurately identify objects and interpret scenes, providing users with a sense of spatial awareness previously unattainable with traditional assistive devices. The system is designed to be cost-effective and user-friendly, supporting general and specialized tasks: face recognition, scene description, text reading, object recognition, money counting, note-taking, and barcode scanning. AIris marks a transformative step, bringing AI enhancements to assistive technology, enabling rich interactions with a human-like feel.

*Index Terms*—Assistive Technology, Visually Impaired, Computer Vision, Deep Learning, Wearable Device, Wearable Robotics, Human Performance Augmentation, Virtual Reality and Interfaces

### I. INTRODUCTION

Artificial Intelligence has become a huge part of our everyday lives, finding its way into many different aspects and industries. AI has changed the way we communicate, shop, entertain ourselves, to even the way healthcare works. Advancements in medical imaging and AI have revolutionized medical practice, from early disease detection and diagnosis to personalized medicine. AI has made our world a lot more accessible by enabling smart environments and offering a better quality of life to people with disabilities[18].

According to the World Health Organization, there are 253 million people estimated to be visually impaired and 36 million people totally blind in the world [4]. Blind people face difficulties navigating the outdoors, engaging in social activities, browsing the internet, or even everyday activities, like currency denomination or house chores. So, visual impairment poses a significant challenge to the perception and interpretation of environmental stimuli, showcasing the need for auxiliary technological aids. Assistive technology for the visually impaired has seen great advancements in recent years, including electronic travel aids, like Smart Cane [1], Bbeep [11] or Shoe [15], Orientation Aids like Smart Walker [8] and even Position Locator Devices [14]. However, current assistive devices offer limited functionality, failing to

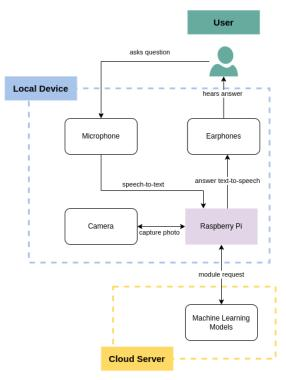


Fig. 1: AIris architecture overview: User is wearing the device including earphones, camera and Raspberry Pi. The user asks a question, which Raspberry Pi converts to text and using NLP it selects which module should be evoked. The camera input is transmitted to the server, where the ML model inference happens. The results are sent back to the Raspberry Pi and the final answer is formatted converted from speech to text and communicated through the earphones.

provide comprehensive spatial awareness and independence [14].

In this study, we develop AIris, an assistive system for the visually impaired with AI-enhanced functionalities. AIris uses state-of-the-art machine learning models to facilitate environmental understanding through auditory feedback. We design and build a prototype of this assistive device, using a pair of 3D-printed glasses equipped with a camera slot, earphones, and a microcomputer. We develop a fully operational prototype system that can be used in varying reallife scenarios and daily activities. Using computer vision techniques and advanced pre-trained neural networks, it analyzes camera data to provide comprehensive feedback about face detection, text reading, object recognition, money counting, and many more. AIris functionalities aim to makes

 $<sup>^{1}</sup>$  Electrical & Computer Engineering, National Technical University of Athens

<sup>\*</sup> Danai Brilli: danaibrilli@gmail.com







User: What am I looking at? AIris: You are looking at a group of people sitting around a table with laptops User: What objects are in front of me? AIris: There are 2 cups, 1 chair and 3 laptops

User: Who is in front of me? AIris: There 2 people, Maria, and one unknown.

Fig. 2: An example of how the Scene Description, Object Recognition and Face Recognition Modules interact with the user and the captured data. Photo by Brooke Cagle on Unsplash [25]

the environment more accessible and give visually impaired people greater independence in their everyday activities.

# II. METHODS

# A. System Overview

The hardware infrastructure of AIris is designed to fulfil the needs of visually impaired users. We use a distributed architecture, capturing local information and transmitting to a central server for computationally-intensive processing (Fig. 1). The device's primary sensory interface is a camera, centrally positioned on the eyewear, capturing highresolution visual data from the user's perspective. This visual information is initially processed by a Raspberry Pi microcomputer, serving as a local computational node.

The microcomputer then securely transmits the data to a centralized server, where intensive image processing and analysis are conducted. The server, leveraging superior computational resources, applies advanced machine learning models for tasks such as object detection, facial recognition, and text extraction. Upon completing the analysis, the server dispatches the processed results back to the Raspberry Pi.

On receipt of the server's data, the Raspberry Pi undertakes the final assembly of the response, using a natural language processing (NLP) engine. The NLP engine is responsible for translating analytical data into intelligible auditory feedback, which is then communicated to the user via the earphones. This processing approach —local data acquisition and remote analysis— ensures that AIris provides rapid and accurate environmental descriptions, enhancing the user's spatial awareness with minimal latency.

### B. System Capabilities

The AIris system is built from several key modules, each performing a distinct task.

1) Face Recognition Module: This module detects and recognizes human faces within the camera's visual field (Fig. 2)[9]. It checks recognized faces against a user-defined dynamic database and tells the user who the person is if known, otherwise, the users can choose to add the new faces to the system. This is essential for personalizing the

user experience, as it provides the ability to remember and identify acquaintances, family members, and friends.

2) Scene Description Module: The scene description module provides users with a detailed verbal representation of their immediate surroundings (Fig. 2) [2]. It essentially acts as the eyes for the visually impaired, translating visual cues into auditory information that can be used to understand complex environments. This module employs advanced image segmentation alongside object detection algorithms to dissect the visual scene into identifiable components, such as obstacles, pathways, furniture, and other individuals and combine that information to describe the scene[2].

3) Text Reading Module: The text reading module is a critical component of the AIris system, serving as a bridge between the visually impaired and the vast world of written communication. Utilizing state-of-the-art optical character recognition (OCR) technology, this module scans the visual field for textual content, interprets it, and converts it into spoken words[23]. This module enables the visually impaired to access the vast textual information in labels, instructions, signs and documents.

4) Object Recognition Module: The object recognition module harnesses sophisticated machine learning algorithms to identify and classify objects within the camera's field of view (Fig. 2) [22]. The module is particularly significant as it allows users to interact with their environment in a more meaningful way, recognizing items that are used in daily life, from personal belongings to potential hazards.

5) Counting Money: This module is designed to specifically address the challenges visually impaired individuals face when handling currency (Fig. 3). This module employs a combination of image processing and pattern recognition algorithms to differentiate and count banknotes and coins. Its importance is underscored by the critical need for financial independence and the confidence to conduct transactions without assistance.

6) Note Taking Module: This module utilizes advanced speech recognition technology to convert spoken words into digital text, which can then be saved and accessed later as needed Fig. 3). The significance of this module emerges

User: I want to take a note. AIris: Sure, what should the note say? User: Dentist appointment for January 20th at 11 a.m. at Sotiros Dios 45 AIris: Note saved.



User: How much money am I holding? AIris: You are holding 85 euros.



User: What does my document say? AIris: Your document says: Employment Agreement. This contract is an agreement beween ..



User: What product am I holding? AIris: You are holding KINDER CHOCOLATES X16 200g.

Fig. 3: An example of how the Note Taking, Counting Money, Text Reading and Barcode Scanning Modules interact with the user and the captured data. Photo in the middle by kstudio on Freepik [7]

from its facilitation of personal organization and memory assistance, which are essential for maintaining independence.

7) *Barcode Scanning Module:* The barcode scanning module swiftly interprets barcode data and informs the user about the product name, price, and generally any information available in public databases (Fig. 3).

# C. User Interaction

1) Initial Setup & Activation: The user interaction with AIris is initiated by a simple voice command, like most virtual assistants nowadays. When first activated, the system runs a quick device status check, including battery level, network connectivity etc.

2) Voice Commands Interface: Upon system activation, the user is invited to communicate with AIris using natural language. This interaction is facilitated by an advanced natural language processing (NLP) engine [3]. Users issue commands or queries in natural language, such as requesting a description of their environment, identifying an object, or asking for the time. The NLP engine analyzes the speech for intent and relevant information, so it finally maps the spoken phrases to predefined operations that the AIris system can execute.

3) Custom Eye Wear Design: The eyewear is designed meticulously in order to avoid obstructing the field of view of low-vision individuals. The objective was to develop a lightweight, comfortable frame capable of supporting a camera mount without compromising the user's experience. The camera mount was engineered to position the camera at the center of the glasses, mirroring the natural human line of sight. This positioning is critical for accurate data capture corresponding to the wearer's perspective. Various prototypes were printed to test the balance, fit, and comfort of the eyewear, with adjustments made to the CAD models in response to user feedback. The design process is illustrated through the iterations in Fig. 4.

4) Hardware Integration: In the prototypical stage of AIris, the thoughtful integration of hardware components has been a critical focus to ensure functionality while maintaining user comfort. The camera, a compact yet powerful device, is strategically mounted at the front center of the eyewear. It is connected via a flexible, lightweight cable to the Raspberry Pi microcomputer, which is conveniently housed within the user's pocket. This arrangement keeps the

eyewear as light as possible, reducing the strain on the user's nose and ears during prolonged use.

The Raspberry Pi microcomputer, selected for its compact design and powerful processing capabilities, processes visual data at high speeds with minimal power consumption.

The Bluetooth earphones, chosen for their lightweight and wireless nature, are paired seamlessly with the system, whereas the integration process involved optimizing the Bluetooth connectivity to ensure a stable and consistent link between the earphones and the Raspberry Pi.

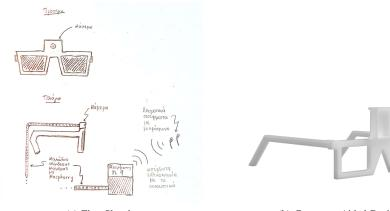
5) Local Software & Raspberry Pi: The local software running on the Raspberry Pi within the AIris system is chosen with respect to efficacy and performance [16]. The first step of the user interaction is the speech-to-text conversion, facilitated by Google's Speech Recognition Engine [3]. This service translates spoken language into textual commands with very high accuracy, even in noisy environments, while also maintaining minimal latency.

The processed commands are analyzed by a decisionmaking algorithm, which determines the appropriate module to invoke based on the context of the user's request. The decision-making algorithm is currently relying on a predetermined set of keywords and word embeddings similarity.

For facial recognition, the system employs face\_recognition, an advanced library known for its precision in detecting and identifying human faces, using dlib's version of the ResNet-34 [9]. A frame is isolated from the camera and the regions containing a face are identified. The locations of a face's landmarks are then recorded, fed into a neural network and encoded into a latent space of 128 encodings. These encodings are then compared to a pre-existing database of known individuals, all while maintaining real-time processing speeds.


When textual content needs to be deciphered from the environment, the system leverages pytesseract, a Python wrapper for Google's Tesseract-OCR Engine [23]. Pytesseract is adept at recognizing text within a wide variety of lighting conditions and font styles, converting visual text into machine-encoded text.

The counting money module combines computer vision filters with optical character recognition (OCR), drawing inspiration from [5] to facilitate the identification and counting of currency. Upon receiving visual data of money, the server first applies specialized filters to enhance the features of



(a) First Sketches

(b) Computer Aided Design



(c) Fully-functional prorotype

Fig. 4: AIris Design Process: This figure shows from left to right the evolution of the hardware for AIris. At first, we sketched out the basic idea and how everything would interact. Then we moved on to designing the eyewear in a Computer Aided Design (CAD) Program, focusing on keeping it light-weight, simple and user-friendly. Finally, we 3D printed our eyewear and assembled the whole prototype.

the banknotes or coins, making them more distinguishable. Following this enhancement, the pytesseract OCR engine is employed to read the denominations. The module is adept at handling various currencies, orientations, and lighting conditions, providing users with an accurate count and denomination of their money.

The note-taking module is a significant feature that enhances the user's ability to record and organize information. This module operates by converting spoken words into text using Google's Speech Recognition engine [3]. Once the speech is transcribed, the system categorizes the text based on user-defined categories such as reminders, notes, or lists. The categorized notes are then saved into files which can be easily retrieved and reviewed by the user.

To achieve efficient and accurate barcode scanning, this module leverages Pyzbar, a python library known for its proficiency in decoding barcodes and QR codes[20]. When the user points the AIris camera at a barcode, Pyzbar processes the image to detect and decode the barcode. Given the varying qualities of barcodes and the diverse conditions under which they might be scanned, the server employs advanced image processing techniques to enhance the barcode's features. These preprocessing steps include adjusting brightness and contrast, sharpening, and scaling to ensure that Pyzbar can accurately decode the information even in less-than-ideal circumstances.

Finally, the Raspberry Pi utilizes a text-to-speech library, pyttsx3, and the espeak engine to convert the textual information back into speech [19], [6]. This final step is crucial as it provides the user with a natural-sounding voice that conveys the results of the various AI modules.

6) Server Software: The server-side software of AIris runs on DeepDetect, an Open-Source Deep Learning platform, running pre-trained state-of-the-art machine learning models, each dedicated to a specific module. The server side, thus, performs intricate analyses and computations that exceed the processing capabilities of the Raspberry Pi. For the scene description module, we deploy MAX (Model Asset eXchange), an Image Caption Generator [2]. This model generates captions from a fixed vocabulary that describe the contents of images in the COCO Dataset [13]. The model consists of an encoder model - a deep convolutional net using the Inception-v3 architecture trained on ImageNet-2012 data - and a decoder model - a network that is trained on the encoding from the encoder model [24], [12]. The input to the model is an image, and the output is a sentence describing the image content.

For Object Recognition, we use YOLO [22]. When the user requests object identification, the server processes the visual input to pinpoint and identify objects, count each class occurrence, and relay this information back to the Raspberry Pi for the final answer formation.

# **III. RESULTS & DISCUSSION**

AIris is a fully-fledged solution that captures data, processes it, and provides users with cues. AIris modules include face recognition, scene description, text reading, object recognition, money counting, note-taking and barcode scanning. AIris uses deep learning models and machine learning algorithms for efficient processing of visual data.

AIris users may:

- rapidly identify familiar faces and save new ones
- get detailed description of their surroundings, to better navigate through environments
- 'read' all digital & printed text through audio output, making every menu, sign or document accessible to them
- identify and locate objects around them
- get auditory description of the currency they hold
- verbally record notes, aiding in personal organization
- identify products through barcode scanning

Each of those features transforms visual data into auditory information, helping visually impaired users interact with their environment. AIris' feedback is immediate and can improve the users' independence, helping with many daily tasks. Examples of the user-system interaction can be seen in Figure 2 and Figure 3, as a demonstration of the fully integrated system in use.

To measure AIris performance, we can note the machine learning models' accuracy in popular datasets, like:

Model/Library	Performance
FaceRecognitionface_recognition(ResNet-34)	99.38% accuracy on LFW dataset [10]
<b>Object Detection</b> - YOLO (You Only Look Once)	63.4% mean Average Precision on COCO dataset [13]
<b>Speech to Text</b> - Google's Speech Recognition	95% accuracy for English
Scene Description - MAX Image Caption Generator	27% BLEU [17] score on Flickr8k dataset [21]

TABLE I: Summary of Machine Learning Models used in AIris

AIris, in its current prototype form, has demonstrated significant potential in aiding visually impaired users. AIris modules have been tested in an unofficial trial. This trial was instrumental in evaluating the practical applicability and user experience of AIris in real-world scenarios.

The trial involved three visually impaired individuals, using AIris in a controlled environment. The participants were asked to engage in various tasks such as paying for something, identifying objects, reading text, and recognizing faces. Their feedback was collected to measure the effectiveness of AIris and identify areas for improvement.

The device's functionalities have been positively received in the trial as useful tools assisting in daily activities. These features offer practical support, enhancing the users' ability to interact with their environment more effectively. The presence of AIris itself has been found to provide a sense of reassurance to its users, while the real-time auditory feedback contributes to a sense of security and independence.

Through this informal trial, certain areas for improvement have been identified, which are crucial for enhancing the overall user experience and effectiveness of the device. One of the primary concerns noted is the latency in response times. This delay between user-command and system-feedback can be a significant setback, especially in scenarios where timely information is essential. Reducing this latency is critical for ensuring that AIris can be reliably used in dynamic and potentially fast-paced environments, like everyday activities. Additionally, the ergonomic design of the wearable device has been highlighted as an area needing attention. Prolonged use of the device has been reported to cause discomfort for some users, indicating a need for a more user-friendly design that can be comfortably worn for extended periods. This includes considerations for weight distribution, fit, and the overall comfort of the eyewear. The customization of user experience is another aspect that requires improvement. Users have expressed a desire for more personalized settings, such as adjustable speech output and tailored information delivery. Meeting these needs would significantly enhance user interaction, allowing for a more individualized and satisfying experience with AIris. Furthermore, while the accuracy of the machine learning models is generally high, there is always room for enhancement, especially in terms of adapting to varying environmental conditions and diverse user requirements.

The current embodiment of AIris, while functional, remains in a prototypical phase. The technical implementation detailed herein reflects a preliminary but promising integration of sophisticated components and innovative software architectures designed to aid visually impaired individuals.

Alris doesn't require a lot of resources since heavy machine learning models are running on the cloud. The system is flexible, updateable, and upgradeable since each compartment (module) is easily replaced with a new one. By situating the microcomputer in the user's pocket, we effectively distribute the system's weight, making the eyewear feel as close to ordinary glasses as possible. Alris is designed to be module-based, so it can incorporate new features and functionalities. We can add new state-of-the-art machine learning models and expand Alris functionalities with new modules. Finally, both hardware and software can be personalized, from using different cameras and designing different styles of glasses to creating custom personalized features according to each user's needs.

The technical overview of AIris's implementation emphasizes that while the current prototype can showcase significant potential, there is a clear roadmap for advancement to realize a fully refined assistive device.

Incorporating advanced AI technologies like Large Language Models (LLMs), Large Vision-Language Models, and Generative AI is set to significantly enhance assistive devices like AIris. These technologies offer an improved understanding of text and images, leading to more accurate and contextaware user interactions. They also enable more personalized responses, which can greatly improve the user experience. Our next step is to integrate these AI advancements into AIris, aiming to improve its current capabilities and introduce new features. This will help us better serve the needs of visually impaired individuals, offering them more independence and a richer interaction with their surroundings.

# **IV. CONCLUSIONS**

In conclusion, AIris represents a transformative step in assistive technology for the visually impaired. This AIpowered wearable device, through its integration of advanced computer vision algorithms and natural language processing, offers great spatial awareness and interaction capabilities while maintaining an easy-to-upgrade user-friendly concept. Its innovative design, combining camera-equipped eyewear with auditory feedback, provides users with real-time environmental descriptions and object recognition, significantly enhancing their independence and interaction with the world.

This technology can be used as a standalone solution or integrated with existing assistive technologies for the visually impaired. Potential next steps involve conducting more thorough studies to evaluate AIris's performance on daily tasks, both qualitatively and quantitatively. Further enhancements to AIris functionalities, as well as refinements to existing features, may be pursued through a participatory design approach. In this process, collaboration with the visually impaired community is encouraged to actively cocreate future projects.

## REFERENCES

- [1] Mohd Helmy Abd Wahab, Amirul Talib, Herdawatie Abdul Kadir, Ayob Johari, Noraziah Ahmad, Roslina Sidek, and Ariffin Abdul Mutalib. "Smart Cane: Assistive Cane for Visually-impaired People". In: *CoRR* abs/1110.5156 (2011).
- [2] Alex Bozarth et al. "Model Asset eXchange: Path to Ubiquitous Deep Learning Deployment". In: *CoRR* abs/1909.01606 (2019).
- [3] Chung-Cheng Chiu et al. "State-of-the-art Speech Recognition With Sequence-to-Sequence Models". In: *CoRR* abs/1712.01769 (2017).
- [4] Rupert R A Bourne et al. "Magnitude, temporal trends, and projections of the global prevalence of blindness and distance and near vision impairment: a systematic review and meta-analysis". In: *The Lancet Global Health* (2017).
- [5] Larisa Dunai Dunai, Mónica Chillarón Pérez, Guillermo Peris-Fajarnés, and Ismael Lengua Lengua.
  "Euro Banknote Recognition System for Blind People". In: Sensors 17.1 (2017).
- [6] espeak. eSpeak NG Text-to-Speech. https://github.com/espeak-ng/espeak-ng. Accessed January 2024.
- [7] Freepik. Free Photo Hand holding euros currency — freepik.com. https://www.freepik. com/free-photo/hand-holding-euroscurrency\_914888.htm. Accessed January 2024.
- [8] Gaby Haidar and Roger Achkar. "Smart Walker". In: *FiCloud*. 2014.
- [9] Kaiming He, Xiangyu Zhang, Shaoqing Ren, and Jian Sun. "Deep Residual Learning for Image Recognition". In: *CoRR* abs/1512.03385 (2015).
- [10] Gary B. Huang, Manu Ramesh, Tamara Berg, and Erik Learned-Miller. Labeled Faces in the Wild: A Database for Studying Face Recognition in Unconstrained Environments. Tech. rep. University of Massachusetts, Amherst, 2007.
- [11] Seita Kayukawa, Keita Higuchi, João Guerreiro, Shigeo Morishima, Yoichi Sato, Kris Kitani, and Chieko Asakawa. "BBeep: A Sonic Collision Avoidance System for Blind Travellers and Nearby Pedestrians". In: *CHI*. 2019.
- [12] Alex Krizhevsky, Ilya Sutskever, and Geoffrey E Hinton. "ImageNet Classification with Deep Convolutional Neural Networks". In: Advances in Neural Information Processing Systems. Vol. 25. 2012.

- [13] Tsung-Yi Lin, Michael Maire, Serge J. Belongie, Lubomir D. Bourdev, Ross B. Girshick, James Hays, Pietro Perona, Deva Ramanan, Piotr Dollár, and C. Lawrence Zitnick. "Microsoft COCO: Common Objects in Context". In: *CoRR* abs/1405.0312 (2014).
- [14] Kanak Manjari, Madhushi Verma, and Gaurav Singal."A survey on Assistive Technology for visually impaired". In: *Internet of Things* (2020).
- [15] B. Mustapha, A. Zayegh, and R.K. Begg. "Wireless obstacle detection system for the elderly and visually impaired people". In: *ICSIMA*. 2013.
- [16] Anand Nayyar and Vikram Puri. "Raspberry Pi-A Small, Powerful, Cost Effective and Efficient Form Factor Computer: A Review". In: International Journal of Advanced Research in Computer Science and Software Engineering (IJARCSSE) 5 (2015).
- [17] Kishore Papineni, Salim Roukos, Todd Ward, and Wei-Jing Zhu. "BLEU: a method for automatic evaluation of machine translation". In: *Proceedings of the* 40th Annual Meeting on Association for Computational Linguistics. ACL '02. Association for Computational Linguistics, 2002.
- [18] Luís Pinto-Coelho. "How Artificial Intelligence Is Shaping Medical Imaging Technology: A Survey of Innovations and Applications". In: *Bioengineering* (2023).
- [19] pyttsx3. Offline Text To Speech (TTS) converter for Python. https://github.com/ nateshmbhat/pyttsx3. Accessed January 2024.
- [20] pyzbar. Read one-dimensional barcodes and QR codes from Python 2 and 3 using the zbar library. https: //github.com/NaturalHistoryMuseum/ pyzbar/. Accessed January 2024.
- [21] Cyrus Rashtchian, Peter Young, Micah Hodosh, and Julia Hockenmaier. "Collecting Image Annotations Using Amazon's Mechanical Turk". In: Proceedings of the NAACL HLT 2010 Workshop on Creating Speech and Language Data with Amazon's Mechanical Turk. Ed. by Chris Callison-Burch and Mark Dredze. 2010.
- [22] Joseph Redmon, Santosh Kumar Divvala, Ross B. Girshick, and Ali Farhadi. "You Only Look Once: Unified, Real-Time Object Detection". In: *CoRR* abs/1506.02640 (2015).
- [23] R. Smith. "An Overview of the Tesseract OCR Engine". In: Ninth International Conference on Document Analysis and Recognition (ICDAR 2007). 2007.
- [24] Christian Szegedy, Vincent Vanhoucke, Sergey Ioffe, Jonathon Shlens, and Zbigniew Wojna. *Rethinking the Inception Architecture for Computer Vision*. 2015.
- [25] Unsplash. Photo by Brooke Cagle on Unsplash unsplash.com. https://unsplash.com/photos/ three-people-sitting-in-front-oftable-laughing-together-glKr40zfoac. Accessed January 2024.