# **Retrieval Enhanced Zero-Shot Video Captioning**

Yunchuan Ma<sup>1</sup> Laiyun Qing<sup>1,\*</sup> Guorong Li<sup>1</sup> Yuankai Qi<sup>2</sup> Quan Z. Sheng<sup>2</sup> Qingming Huang<sup>1</sup> <sup>1</sup>University of Chinese Academy of Science, Beijing, China

<sup>2</sup>Macquarie University mayunchuan23@mails.ucas.ac.cn {lyqing,liguorong,qmhuang}@ucas.ac.cn {yuankai.qi,michael.sheng}@mq.edu.au

#### ABSTRACT

Despite the significant progress of fully-supervised video captioning, zero-shot methods remain much less explored. In this paper, we propose to take advantage of existing pre-trained large-scale vision and language models to directly generate captions with testtime adaptation. Specifically, we bridge video and text using three key models: a general video understanding model XCLIP, a general image understanding model CLIP, and a text generation model GPT-2, due to their source-code availability. The main challenge is how to enable the text generation model to be sufficiently aware of the content in a given video so as to generate corresponding captions.To address this problem, we propose using learnable tokens as a communication medium between frozen GPT-2 and frozen XCLIP as well as frozen CLIP. Differing from the conventional way to train these tokens with training data, we update these tokens with pseudo-targets of the inference data under several carefully crafted loss functions which enable the tokens to absorb video information catered for GPT-2. This procedure can be done in just a few iterations (we use 16 iterations in the experiments) and does not require ground truth data. Extensive experimental results on three widely used datasets, MSR-VTT, MSVD, and VATEX, show 4%~20% improvements in terms of the main metric CIDEr compared to the existing state-of-the-art methods.

# **1 INTRODUCTION**

Video captioning, aiming to automatically describe the video content in one sentence, is one of the traditional vision-language tasks. It plays a crucial role in numerous applications, such as video title generation [38], blind assistance [8], and video search [22]. Although current video captioning research makes remarkable progress on full-supervision algorithms, exploration in the area of zero-shot learning still remains limited.

Recently, with the development of pre-trained foundation models in vision and language areas, their combination has shown outstanding zero-shot learning capabilities. For example, for the text-based question-answering task, pre-trained retrieval models have been integrated with pre-trained large language models (PLMs) to improve the quality of generated answers. An example is shown in Fig. 1 (a), where the retriever takes the question "The 2024 Olympics will be held" as a query to retrieve relevant knowledge "The 2024 Summer Olympics, known as Paris 2024, will be hosted in Paris, France, from 26 July to 11 August.". By concatenating it with the question as a prompt for the model, we get the output "Paris, France, from 26 July to 11 August 2024". However, a simple application of this paradigm

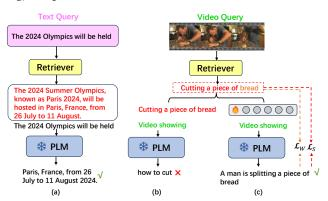


Figure 1: Traditional retrieval-augmented-generation paradigm performs well on pure natural language tasks, such as text-based question answering. However, its performance sucks when directly apply to multi-modality tasks, such as video captioning.

does not work well for multi-modal visual description tasks (e.g., video captioning). For example, as shown in Fig. 1 (b), the video query retrieves the related sentence "Cutting a piece of bread"; then together with the hard prompt "Video showing" serving as the input of PLM, the PLM outputs "how to cut", which does not meet the expectation of video captioning. The main reasons lie in two aspects: (1) Weak semantic connection: The semantic connection between the retrieved text information and the prompt "video showing" is not as strong as that between questions and answers in QA tasks. This hampers PLMs to generate expected outputs. (2) Improper prompts: Prompt engineering itself is a challenging task, letting alone to additionally take diverse retrieval results into consideration.

To address the above-mentioned problems, we propose to leverage learnable tokens as a connection medium among different foundation models. These tokens should indicate to PLMs what type of output is expected and convey video information to PLMs. Moreover, we expect the combination of these models is able to quickly adapt to the task, preferably without the need of training. To meet the quick adaptation requirement, we propose to update these tokens during inference but with pseudo-targets, which gets rid of the conventional training of soft prompts. Our experiments show that the whole framework can well adapt to the video captioning task after just a few of iterations (we use 16 iterations). To meet the former output type and content awareness requirements, we design several loss functions aligning the generated text and pseudo-target as well as retrieved sentences. An example is shown in Fig. 1(c),

<sup>\*</sup>Laiyun Qing is the corresponding author.

where our method leads to better video captions.

In summary, the main contributions of this paper are as follows:

- To the best of our knowledge, we propose the first fast adaptation framework that combines a pre-trained video-text retrieval model, an image-text matching model, and a large language generation model for video captioning.
- We design two loss functions that effectively convey retrieved information to PLMs to generate captions closely related to video content.
- The extensive experimental results on three widely-used datasets show that our method outperforms several state-of-the-art zero-shot video captioning approaches with 4%~20% improvement in terms of the main metric CIDEr.

## 2 RELATED WORK

Video Captioning Recently, a series of full-supervision video captioning research have made significant progress. However, fewer efforts have been made on the video captioning task under the zero-shot setting [9, 28-30]. ZeroCap [30] uses a visual-language model to guide a language model to describe the given image via the designed CLIP-loss. EPT [29] further extends it to video captioning using the proposed CLIP-loss to optimize the pseudo-tokens. To improve inference speed, MAGIC [28] optimizes the decoding strategy of language models and employs CLIP scores to adjust PLM logits for better alignment with image correspondence. De-Cap [14] and MultiCapCLIP [35] also leverage the visual-language alignment ability of CLIP for zero-shot video captioning. They first utilize text-only data to train a decoder from scratch and then input video to generate captions at the inference stage. Although the above-mentioned methods improve zero-shot caption quality, they still face the challenge of understanding video content. To tackle this problem, we propose a retrieval-augmented video captioning framework that retrieves video-related knowledge to deepen the understanding of the video.

Video-Text Retrieval Video-text retrieval (VTR) aims to find the most relevant text based on a video query. To retrieve the correct video candidates given a text query, recent works [6, 17, 19-21, 41] focus on the cross-modal alignment between the related videos and text samples. Most of them can be classified into coarse-grained alignment or fine-grained alignment. The coarse-grained alignment methods mainly leverage the frame-level or video-level visual features to perform alignment between the video and query features. Clip4clip [19] transfers the image-text knowledge of the CLIP model to the VTR task in a coarse manner. X-Pool [6] designs a crossmodal attention model that performs coarse-grained alignment between a text and the frames of a video. TS2-Net [17] introduces the token shift and selection transformer to better model video representation in both temporal and spatial dimensions. However, the coarse-grained alignment is not suitable for capturing detailed correspondence between texts and videos. To overcome this challenge, TokenFlow [41] presents a fine-grained alignment for token-wise similarity calculation. X-CLIP [20] adopts multi-grained contrastive learning to boost video-text retrieval performance, covering finegrained, coarse-grained, and cross-grained contrast. Another X-CLIP [21] extends CLIP for general video-language understanding using the Kinetics-600 [13] dataset. In this work, we adopt [21] as

our retriever as its training data has no overlap with video captioning datasets.

Retrieval-Augmented Generation Retrieval-Augmented Generation (RAG) augments the generation ability of language models with retrieved knowledge. Generally, the knowledge retrieved is used as a prefix input to the pre-trained language model (PLM), prompting PLM to generate more accurate answers. REALM [7] employs a latent knowledge retriever to boost language model pretraining, which allows capturing more real-world knowledge in an interpretable manner. ORQA [12] pre-trains the retriever with an unsupervised inverse cloze task and learns to retrieve evidence from an open corpus. DPR [10] implements a dense embedding retriever to better select candidate contexts using only pairs of questions and answers, without additional pretraining. RCG [39] plugs a cross-modal retriever to provide useful hints and employs a dynamic copy-mechanism generator for better generation. Recently, with the development of large language models (LLMs), a series of RAG-related LLM approaches are proposed. RECOMP [33] uses a summarization model to compress retrieved documents into a textual summary before prompting the LLM to generate the output. Chen et al. establish the first benchmark to evaluate robustnessrelated capabilities for retrieval augmented generation of LLMs. Asai et al. further introduce a new framework SELF-RAG, which trains an arbitrary LM to generate text with reflection tokens by integrating them as the next token prediction from the expanded model vocabulary.

Although RAG has been applied to fully-supervised video captioning, there is no related work on zero-shot video captioning tasks, to the best of our knowledge. It faces the challenge of how retrieved sentences can guide the LLMs in generating appropriate video descriptions. To solve this problem, we design two loss functions to optimize learnable tokens via aligning LLMs' output and retrieval results.

## 3 METHOD

As shown in Fig. 2, our framework contains several pre-trained frozen models: XCLIP [21] and CLIP [25] provide video-level and frame-level video understanding; GPT-2 [26] provide the text generation capability; AnglE [15] is used to calculate text-text similarity. In a big view, according to their functions for the video captioning task, these pre-trained models can be grouped into a video-text retrieval module and an augmented caption generation module. Specifically, XCLIP serves as the video-text retrieval module, providing a basic understanding of the video. It retrieves video contentrelated sentences, and we highlight its high-frequency words, as detailed in Section 3.1. The rest pre-trained models compose the augment caption generation module, which utilizes several learnable tokens to connect all these pre-trained models, absorb video information, and serve as proper prompts for text generation as detailed in Section 3.2. In Section 3.3, we provide more details of the inference process.

#### 3.1 Video-text Retrieval

The video-text retrieval module adopts a multi-modal retriever XCLIP to retrieve video-related descriptions from a text corpus. XCLIP is pre-trained on the Kinetics-600 [13] dataset and has the

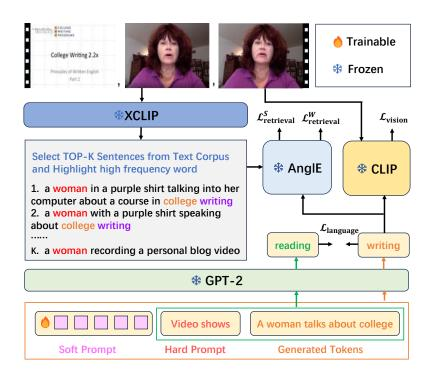


Figure 2: The workflow of the proposed framework, which consists of frozen pre-trained foundation vision and language models as well as trainable tokens. Unlike conventional soft prompt training, we update these tokens directly during inference with pseudo-target. In this way, the frozen foundation models can quickly adapt to the video captioning task for zero-shot application.  $\mathcal{L}_{language}$  is computed for word probability distributions when using (*i.e.* writing) and not using (*i.e.* reading) soft prompt.  $\mathcal{L}_{vision}$  calculates a matching score between the current generated text and visual information leveraging CLIP based on keyframes.  $\mathcal{L}_{retrieval}^{S}$  measures a matching score between the current generated text and retrieved sentences using AnglE, and  $\mathcal{L}_{retrieval}^{W}$  focuses on the high-frequency words of them. The above optimizations take place at each step of the autoregressive process.

zero-shot ability for video classification and video-text retrieval tasks. Traditional retrievers consistently fetch the top-k ranked sentences. However, this retrieval strategy faces two challenges for video captioning. First, choosing the hyper-parameter k is challenging since the optimal k varies across different videos. Second, retrieving a fixed number of k sentences may introduce noise, as not all of these sentences are closely related to the video.

To mitigate the aforementioned issues, we additionally sample top-*L* high-frequency words (limited to nouns and verbs) from the retrieved sentences. In the next section, we detail how retrieved sentences and sampled high-frequency words are utilized to guide caption generation.

## 3.2 Augmented Caption Generation

With the help of the video-text retrieval module, the augmented caption generation module uses the retrieved sentences and high-frequency words to improve the quality of the generated captions. This module contains three main components: the large language model GPT-2, the image-text matching model CLIP, and the sentence-alignment model. GPT-2 is trained on the large dataset WebText collected from a wide range of text data online. It is composed of several Transformer layers, which can cache the previous key and value tokens to infer the next token autoregressively. Therefore, GPT-2 is capable of generating text based on preceding

content. The CLIP model is pre-trained on 400 million image-text pairs, which plays the vision-language alignment role to map the image and sentence into a unified semantic space. AnglE is a stateof-the-art model for calculating semantic textual similarity, which is able to be aware of differences among texts.

As shown in Fig. 2, all model parameters are fixed, and only the learnable soft prompts are optimized during the inference process to guide GPT-2 to generate text in line with the content of the given video. Take the  $i_{th}$  step as an example, the text generation can be described as:

$$w_{i+1} = PLM(w_{soft}, w_{hard}, s_i) \tag{1}$$

where  $w_{i+1}$  denotes the next to be generated word and  $s_i$  denotes all the existing words generated in previous steps.  $w_{soft}$  is the set of learnable tokens that can be updated by the guidance during the generation process.  $w_{hard}$  is the hard prompt, which is randomly sampled from a predefined prompt set such as "Video showing", "Video describes". To utilize the retrieved sentence, we propose retrieval-based loss  $\mathcal{L}_{retrieval}$  to transfer the retrieved video content into the the above auto-regression process. It consists of two granularities: the sentence-granularity and the word-granularity. Specifically, the  $\mathcal{L}_{retrieval}$  is formulated as

$$\mathcal{L}_{retrieval}^{S} = -\sum_{k=1}^{N} p(\mathbf{w}_{k}) \log (q(\mathbf{w}_{k}))$$
(2)

where q  $(w_k)$  is the probability of the *k*-th word in the vocabulary, and p(·) denotes the pseudo-target probability. Specifically, p  $(w_k)$ can be computed as

$$p(\mathbf{w}_k) = \frac{1}{K} \sum_{R \in \mathcal{R}} \text{AnglE}(R, s_k)$$
(3)

where *K* denotes the number of retrieved sentences,  $p(w_k)$  is the average of AnglE's alignment scores between  $s_k$  and all the retrieved sentence in  $\mathcal{R}$ . This loss adjusts learnable tokens so as to prompt GPT-2 to generate texts better aligned with the retrieved description of the given video. For efficiency, we only calculate the scores for the top 100 candidate words based on the original probability distribution obtained by GPT-2. On the other hand, considering that the retrieved sentences might contain noise, we propose a word-granularity loss, which focuses on the high-frequency information in the retrieved sentences. The word-granularity retrieval loss is formulated as

$$\mathcal{L}_{retrieval}^{W} = -\sum_{k=1}^{N} \hat{p}(w_k) \log(q(w_k))$$
(4)

$$p(\mathbf{w}_{k}) = \frac{1}{L} \sum_{W \in \mathcal{W}} \text{AnglE}(W, s_{k})$$
(5)

where W denotes all the high-frequency words in the retrieved sentence. p (w<sub>k</sub>) is the average of AnglE's alignment scores between  $s_k$  and all the sampled high-frequency words in W.

Inspired by [9, 29, 30], we also employ two losses to optimize the augment caption generation module. The first loss aims to reduce the gap between the generated caption and the corresponding video. It can be described as:

$$\mathcal{L}_{vision} = -\sum_{k=1}^{N} \left(\frac{1}{T} \sum_{F \in \mathcal{F}} \text{CLIP}\left(F, s_{k}\right)\right) \log\left(q\left(w_{k}\right)\right)$$
(6)

where *T* is the total number of sampled video frames and we use these video frames to represent a video. CLIP calculates the average matching score between each sampled frame *F* in  $\mathcal{F}$  and  $s_k$ .

The second loss maintains the natural language fluency of the generated caption while aligning it with the video content:

$$\mathcal{L}_{\text{language}} = \text{CE}\left(q(w_{i+1}), q(\hat{w}_{i+1})\right) \tag{7}$$

$$\hat{w}_{i+1} = PLM(w_{hard}, s_i) \tag{8}$$

where CE is the cross-entropy loss function,  $\hat{w}_{i+1}$  is the distribution of generated token without soft prompt.

## 3.3 Inference

In our zero-shot setting, we directly perform testing on the test set, without any videos from the training set for training. The learnable tokens are optimized by the total loss:

$$\mathcal{L}_{total} = \lambda_l \mathcal{L}_{language} + \lambda_s \mathcal{L}_{retrieval}^S + \lambda_w \mathcal{L}_{retrieval}^W + \lambda_v \mathcal{L}_{vision}$$
(9)  
where  $\lambda_l, \lambda_s, \lambda_w$  and  $\lambda_v$  are the corresponding loss weights.

Optimization occurs throughout the sentence generation, enhancing the correspondence between the generated sentence and video through the iterative application. More specifically, the optimization is conducted at each step in the auto-regression process. When generating the dot token or reaching the maximum sentence generation length, we stop the process and initiate the generation of a new sentence while retaining the optimized soft prompt.

After all iterations are complete, we obtain M generated captions. We calculate the similarity between these M generated captions and the video as described in Eq. (6). The caption with the highest similarity is selected as the final caption.

#### 4 EXPERIMENTS

#### 4.1 Datasets and Metrics

**MSR-VTT** [34] is a large-scale video captioning dataset collected from a commercial video website. It contains 10,000 video clips covering 20 categories. Each clip has 20 English annotations. In the standard split, it includes 6,513 training videos, 497 validation videos, and 2,990 test videos.

**MSVD** [2] is a widely-use video captioning dataset, which is collected from Youtube. It consists of 1,970 video clips. Each clip has roughly 40 ground-truth captions. In the standard split, it includes 1,200 training videos, 100 validation videos, and 670 test videos.

**VATEX** [32] is a large-scale dataset that contains 34,991 videos with 10 English annotations. The standard split includes 25,910 training videos, 3,000 validation videos, and 6,000 test videos.

**Metrics**. In our experiments, we adopt four commonly used metrics to evaluate caption quality, including BLEU@4 (B@4) [23], METEOR (M) [1], ROUGE-L (R) [16], and CIDEr (C) [31]. Among these metrics, CIDEr is the main metric.

## 4.2 Implementation Details

We use the pre-trained XCLIP<sup>1</sup> as our video retriever. We uniformly sample 16 frames per video for video retrieval. The visual feature extraction and text-image similarity calculation are performed using the pre-trained CLIP ViT-L/14<sup>2</sup> model. We first sample three frames every second for the given video. To avoid using duplicate frames, we further use the CLIP-based strategy to subsample the keyframes. We start with the first frame as an anchor. The next frame is included in the set  ${\mathcal F}$  if its dot product with the anchor, calculated by the CLIP image encoder, exceeds a specific threshold  $\lambda_{CLIP}$ . The newly sampled frame becomes the new anchor and the sampling process repeats in the same manner. The  $\lambda_{CLIP}$  is set to 0.9 in all experiments. We use the pre-trained GPT-2 medium<sup>3</sup> as our caption generator, and the pre-trained AngLE<sup>4</sup> to calculate the similarity between the generated caption and retrieval sentences. The aforementioned pre-trained models are publicly and readily available.

Empirically,  $\lambda_l$ ,  $\lambda_v$ ,  $\lambda_s$  and  $\lambda_w$  are set to 1.6, 1.0, 0.8, and 0.3 respectively. In our method, we set the number of learnable tokens to 5. We set the number of retrieval sentences to 15 and the frequency size to 5. We adopt the AdamW [18] optimizer with a learning rate of 1e-4 and a weight decay weight of 0.3 to optimize our model.

 $<sup>^1</sup>https://huggingface.co/microsoft/xclip-base-patch16-kinetics-600-16-frames <math display="inline">^2https://github.com/openai/CLIP$ 

<sup>&</sup>lt;sup>3</sup>https://huggingface.co/openai-community/gpt2-medium

<sup>&</sup>lt;sup>4</sup>https://github.com/SeanLee97/AnglE

Methods	Satting	Metrics					
Methods	Setting	B@4	М	R	С		
Results	on MSR-V	ΓT test s	set				
VNS-GRU [3]	ч	45.3	29.9	63.4	53.0		
SemSynAN [24]	Supervised	46.4	30.4	64.7	51.9		
HMN [36]	erv	43.5	29.0	62.7	51.5		
SGN [27]	dne	40.8	28.3	60.8	49.5		
SAAT [40]	0,	40.5	28.2	60.9	49.1		
ZeroCap [30] <sup>†</sup>		2.9	16.3	35.4	9.6		
MAGIC [28] <sup>†</sup>	ot	5.5	13.3	35.4	7.4		
EPT[29] <sup>†</sup>		3.0	14.6	27.7	11.3		
Video-LLaMA[37]		4.9	16.8	25.3	2.3		
ZS-CapCLIP[25]	Zero-shot	4.0	15.0	31.0	5.0		
MultiCapCLIP[35]	ero	13.3	19.5	43.3	15.5		
DeCap-BookCorpus [14]	N	6.0	12.7	-	12.3		
DeCap-CC3M [14]		6.2	14.9	-	15.0		
DeCap-COCO [14]		14.7	<b>20.4</b>	-	18.6		
Ours		3.5	17.3	28.7	22.1		

Table 1: Results on MSRVTT across various models and supervision levels.

Table 2: Results on MSVD across various models and supervision levels.

Methods	C. III	Metrics				
Methods	Setting	B@4	М	R	С	
I						
VNS-GRU [3]		66.5	42.1	79.7	121.5	
SemSynAN [24]	Supervised	64.4	41.9	79.5	111.5	
HMN [36]		59.2	37.7	75.1	104.0	
ZeroCap [30]		2.3	12.9	35.4	9.6	
MAGIC [28]		6.6	16.1	40.1	14.0	
EPT[29]	Zero-shot	3.0	17.8	31.4	17.4	
Video-LLaMA[37]		4.0	15.1	21.6	1.3	
Ours		5.0	24.0	36.9	38.1	

Throughout the experiments, we employ 16 generation iterations per video. To prevent sentences from being overly long and repetitive, we limit the number of tokens generated per sentence to 15. We implement our framework with PyTorch and all experiments are conducted on  $4 \times \text{RTX-A6000 GPU}$ .

#### 4.3 Performance Comparison

We compare our method with several state-of-the-art models under different settings on three public benchmark datasets. The results are shown in Table 1, 2 and 3. We note that the performance of supervised algorithms is significantly higher than zero-shot methods, but they require expensive annotation costs. Compared to the other zero-shot methods, our method achieves the best performance in terms of the main metric CIDEr on all the three datasets. As shown in Table 2, our method achieves a CIDEr score of 38.1 on the MSVD benchmark, leading by about an absolute 20.7 over the previous best result. On the more challenging benchmark MSR-VTT, our

#### Table 3: Results on VATEX across various models and supervision levels.

Methods	0	Metrics				
Methods	Setting	B@4	М	R	С	
Results	on VATEX puł	olic test	set			
VaTeX [32]	Supervised	28.4	21.7	-	45.1	
HMN [36]		33.2	22.7	49.3	51.6	
DeCap-BookCorpus [14]		4.1	9.9	-	11.8	
DeCap-CC3M [14]	Zero-shot	7.3	12.6	-	18.4	
DeCap-COCO [14]		13.1	15.3	-	18.7	
Video-LLaMA[37]		4.3	16.3	21.8	3.8	
Ours		2.8	14.1	23.5	23.9	

Table 4: Results under different numbers of retrieved sentences.

Dataset	#	Κ	B@4	М	R	С
-	1	5	3.4	16.9	28.1	20.9
MSR-VTT	2	10	3.3	17.0	28.2	21.7
MSR-V 1 1	3	15	3.5	17.3	28.7	22.1
	4	20	3.0	17.1	28.4	21.5
	5	5	5.2	23.4	36.3	36.0
MSVD	6	10	4.7	23.8	36.2	37.3
MSVD	7	15	5.0	24.0	36.9	38.1
	8	20	4.9	23.9	36.1	37.5
VATEX	9	5	2.7	13.4	22.5	23.1
	10	10	3.0	13.8	22.9	23.5
	11	15	2.8	14.1	23.5	23.9
	12	20	2.7	13.9	23.4	23.3

method also boosts the CIDEr score by about 18.8%. On the VATEX dataset, our method achieves a 23.9 CIDEr Score, gaining 18.1% improvement in terms of the main metric CIDEr on VATEX.

#### 4.4 Ablation Study

**Effect of the number of retrieved sentences.** We study the effect of using different numbers of retrieved sentences. Table 4 shows the difference in video captioning performance as *K* varies from 5 to 20. We find that retrieving 15 sentences offers better CIDEr scores across three datasets compared to other numbers. It can be concluded that too many or too few retrieval sentences can degrade the performance. This is because too many retrieved sentences may introduce too much noise while too few retrieved sentences cannot provide sufficient information.

**Effect of different retrieval corpora.** In Table 5, we compare the performance of our method under different retrieval corpora. On the MSR-VTT benchmark, the CIDEr score increases around 17.5% by leveraging the TestSet as the retrieval corpus instead of the TrainSet (Row 1 *v.s.* Row 2). On MSVD and VATEX datasets, employing TestSet improves around 18.0% (Row 3 *v.s.* Row 4) and 11.2% (Row 5 *v.s.* Row 6) compared to TrainSet. This demonstrates that different knowledge corpora can significantly impact performance. In this paper, unless otherwise specified, we use TestSet as our default text corpus.

Dataset # Retrieval Corpus B@4 R С М TrainSet 2.5 16.6 27.0 18.8 1 MSR-VTT 2 TestSet 3.5 17.3 28.7 22.13 TrainSet 4.3 21.9 33.7 30.5 **MSVD** TestSet 4 5.0 24.0 36.9 38.1

Table 5: Effect of retrieval corpora. The experiments are conducted on test split of MSVD, MSR-VTT and VATEX datasets.

Table 6: Performance with different configuration XCLIP.
The experiments are conducted on the MSVD dataset.

2.6

2.8

TrainSet

TestSet

5

6

VATEX

13.0 21.9 21.5

14.1 23.5 23.9

#	Backone	Ν	Pre-train	B@4	М	R	С
1	VIT-B/32	8	Kinetics-400	4.5	23.2	36.2	35.9
2	VIT-B/16	8	Kinetics-400	4.5	23.4	36.3	36.4
3	VIT-B/16	8	Kinetics-600	4.7	23.8	36.7	37.6
4	VIT-B/16	16	Kinetics-600	5.0	24.0	36.9	38.1

**Effect of video retriever.** In order to study the impact of video retrievers on our method, we use different configurations of XCLIP as our retriever. The results are present in Table 6. We observe that when XCLIP utilizes a ViT [5] with a size of B/16 as the backbone, it achieves an approximate improvement of 1.4% in the CIDEr score compared to using B/32 (Row 2 v.s. Row 1). The Kinetics-600 [13] dataset is the extended version of Kinetics-400 [11], containing more training data. Therefore, XCLIP pre-trained on Kinetics-600 brings a further improvement of 3.2% compared to XCLIP pre-trained on Kinetics-400 (Row 3 v.s. Row 2). Row 4 achieves the best performance on all metrics. It is trained with 16 frames per video and outperforms Row 3 using 8 frames. Therefore, in the other experiments conducted in this paper, we use the XCLIP in Row 4 as our default retriever.

**Effect of the number of learnable tokens.** We study the effect of the number of learnable tokens, and Figure 3 shows that 5 is the better choice than other numbers. In Figure 3a, the CIDEr score initially decreases as the number increases from 1 to 3, then rises to its highest point from 3 to 5, followed by another decrease from 5 to 7. In Figure 3b, the Bleu@4 score first increases as the number goes from 1 to 5, then decreases from 5 to 7. Therefore, we use 5 as our default number of soft tokens.

**Effect of our proposed retrieval loss.** To fully analyze the effect of our proposed two granularities of retrieval loss, we conduct experiments on MSR-VTT, MSVD and VATEX. As shown in Table 7, we observe that each loss assists the baseline to get better performance across the three datasets. Taking the results on MSR-VTT as an example, Row 2 shows that using only sentence-level retrieval loss leads to a CIDEr score increase of 100% compared to the baseline in Row 1. In contrast, employing word-level retrieval loss results in a CIDEr enhancement of 66.3% and a BELU@4 score improvement of 29.1% (Row 3 *v.s.* Row 1). The best performance is achieved when both types of losses are used together (Row 4 *v.s.* Row 1). In Row 5, we also show the performance using the retrieved sentences as prefixes, which drops significantly. On the

Table 7: Performance with different granularity of retrieval
loss. Experiments are conducted on test split.

Dataset	#	Prefix	$\mathcal{L}^{S}_{retrieval}$	$\mathcal{L}^W_{retrieval}$	B@4	М	R	С
	1				2.4	14.3	26.0	10.7
	2		$\checkmark$		2.4	16.9	27.0	21.4
MSR-VTT	3			$\checkmark$	3.1	16.6	27.9	17.8
	4		$\checkmark$	$\checkmark$	3.5	17.3	28.7	22.1
	5	$\checkmark$			1.4	11.2	20.5	7.1
	6				2.8	17.3	30.0	16.8
	7		$\checkmark$		4.3	22.9	34.7	37.2
MSVD	8			$\checkmark$	4.8	22.5	34.6	30.6
	9		$\checkmark$	$\checkmark$	5.0	24.0	36.9	38.1
	10	$\checkmark$			2.0	13.8	23.4	10.4
	11				1.4	9.8	19.4	8.9
	12		$\checkmark$		1.7	13.5	21.4	23.0
VATEX	13			$\checkmark$	2.7	12.7	22.4	18.9
	14		$\checkmark$	$\checkmark$	2.8	14.1	23.5	23.9
	15	$\checkmark$			1.3	7.6	13.3	7.3

other datasets, our designed loss also achieves excellent performance. For MSVD, using sentence-level retrieval loss in Row 7 and word-level retrieval loss in Row 8 individually resulted in approximately 121.4% and 82.1% improvements in CIDEr score, respectively, compared to Row 6. When combining the two granularity losses, the CIDEr score increases by about 126.7% (Row 9 v.s. Row 6). Row 10 shows that using the retrieved sentences as prefixes on MSVD also results in a significant performance decline. On the VATEX benchmark, sentence-level retrieval loss contributes more than word-level retrieval loss (Row 12 v.s. Row 11, Row 13 v.s. Row 11). In the comparison, the full model reaches the biggest improvement of 168.5% in the term of CIDEr (Row14 v.s. Row11). In Row 15, using the retrieved text as a prefix leads to the worst performance on VATEX.

**Effect of the frequency size of the word-granularity loss.** In Fig. 4, we conduct experiments on MSVD to explore the impact of the frequency size *L* of word-granularity loss. From the figure, we observe that the CIDEr score first rises before reaching the moderate number (*i.e.*, L = 5), and then starts to decrease slightly. The main reason is that when *L* is large, some noisy words are introduced. On the contrary, if *L* is small, some essential words may be neglected. In Fig. 4b, a similar trend is observed in the BLEU metric as well. Therefore, we select an appropriate number (*i.e.*, L = 5) as the frequency size.

**Zero-shot image captioning.** Our method can be adapted for zeroshot image captioning by swapping XCLIP with CLIP. In Table 8, we compare the performance among several zero-shot image captions methods on the MS-COCO [4] dataset. We achieve the secondbest results on all metrics, only falling behind MAGIC [28]. This is because MAGIC fine-tuned the language model on the text corpus of MS-COCO captions. Compared to ZeroCap [30] and EPT [29], our CIDEr score improves 164.1% and 101.1%.

## 4.5 Qualitative Results

Several video captioning qualitative results are shown in Fig. 5. We can see that the caption produced by our method is more specific

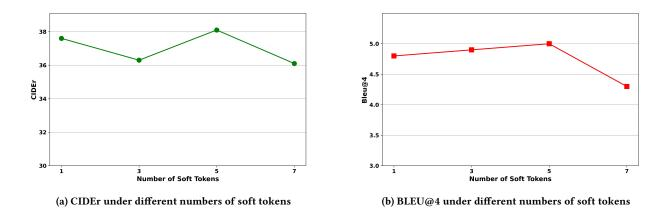


Figure 3: Performance (CIDEr and BLEU@4 score) comparison under different numbers of soft tokens on the MSVD dataset.

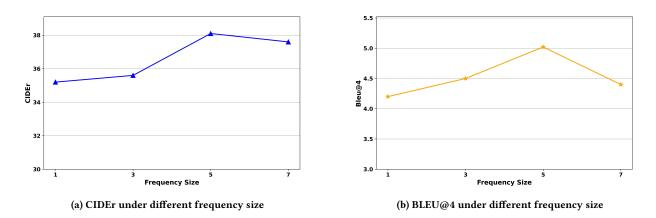


Figure 4: Performance (CIDEr and BLEU@4 score) comparison under different frequency sizes on the MSVD dataset.

Table 8: Image captioning results on MS-COCO.

		Metrics					
Methods	Setting	B@4	М	R	С		
Results on MS-COCO test set							
ZeroCap [30]		2.9	12.0	-	13.1		
MAGIC [28]	Zero-shot	12.9	17.4	-	49.3		
EPT[29]	Zero-snot	2.2	12.7	-	17.2		
Ours		3.3	17.4	25.8	34.6		

than other methods. For example, the video in Fig. 5 (a) shows two men playing ping pong. Our method accurately describes "The two boys playing ping pong in a table tennis court". In Fig. 5 (b), although the fully supervised method HMN describes "A man is riding a motorcycle", our method more accurately identifies the "ocean wave". In Fig. 5 (c), our method effectively describes "The tutorial instructions for downloading songs", whereas the compared zero-shot method EPT merely mentions "download" but does not capture "songs". In Fig. 5 (d), only our method correctly describes the video content "Cooking shrimp in oil". In contrast, the generated caption "A person is preparing a recipe" by HMN is too general. These results further show the zero-shot ability of our proposed method.

Fig. 6 also shows several zero-shot image captioning qualitative results. In Fig. 6 (a), our method identifies "laptop computer" and correctly describes the image "A baby typing on laptop computer". In Fig. 6 (b), while three methods all recognize "pizza", our method additionally captures "plate". In Fig. 6 (d), our method vividly generates "Elephant slide in the park".

## 5 CONCLUSION

In this paper, we make the first attempt to explore the combination of a video-text retrieval model, an image-text matching model, and a large language model under the zero-shot and fast adaptation setting for video captioning. Specifically, we use learnable tokens as an information medium connecting these frozen models. With the help of our carefully designed loss functions, these tokens are able to convey video information to the LLM in a way that serves as suitable soft prompts. The pseudo-target-based inference-time token update






EPT: Sports video featuring footage from the episode on this site

Ours: The two boys playing ping pong in a table tennis court

GT: Two boys are playing ping pong

(a)



- **HMN:** A man is talking about a computer program
- EPT: Screenshot of video download link for the downloaded file
- Ours: The tutorial instructions for downloading songs

GT: A tutorial showing how to download a song from a website

(c)



- HMN: A man is riding a motorcycle
- **EPT:** Video posted by rider on motorcycle riding website https
- Ours: Man riding motorcycle through ocean waves
- GT: A man is riding his motorcycle in the ocean





HMN: A person is preparing a recipe

- **EPT:** A video showing water pouring out in the kitchen **Ours:** Cooking shrimp in oil
- **GT:** Fried shrimp sit on a paper towel on plate in a kitchen



## Figure 5: Several video captioning qualitative examples using different methods.



ZeroCap: Person typing a blog about babyblogging EPT: Baby typing in a blog on the internet Ours: A baby typing on a laptop computer GT: A baby sitting on a

bed using a laptop

(a)

computer



ZeroCap: Slice of pizza EPT: Pizza at home with a side of cheese on left Ours: White pizza served on a plate GT: A slice of pizza on a white plate

(b)



ZeroCap: Match played on a July 4 BBC broadcast EPT: A tennis match between former world number one player, who is playing against her Ours: Tennis female player standing at a white dress GT: A tennis player holding a racket on a tennis court



ZeroCap: Giant in Hiroshima Zoo Park showing the shape of the giant spoon-billed EPT: Playground with 'playhouse elephant', which was removed from the streets Ours: Elephant slide in the park GT: This unique slide is made to look like an elephant

(d)

Figure 6: Several image captioning qualitative examples using different methods.

ensures fast adaptation. Our proposed framework is conceptually simple and easy to implement. The extensive experiments on three benchmarks demonstrate its favorable zero-shot ability. We will make the code publicly available and hope our work can inspire future research in other areas.

## REFERENCES

(c)

- Satanjeev Banerjee and Alon Lavie. 2005. METEOR: An Automatic Metric for MT Evaluation with Improved Correlation with Human Judgments. In ACL Workshop, Jade Goldstein, Alon Lavie, Chin-Yew Lin, and Clare R. Voss (Eds.). 65–72.
- [2] David L. Chen and William B. Dolan. 2011. Collecting Highly Parallel Data for Paraphrase Evaluation. In ACL. 190–200.

- [3] Haoran Chen, Jianmin Li, and Xiaolin Hu. 2020. Delving Deeper into the Decoder for Video Captioning. In ECAI (Frontiers in Artificial Intelligence and Applications, Vol. 325), Giuseppe De Giacomo, Alejandro Catalá, Bistra Dilkina, Michela Milano, Senén Barro, Alberto Bugarín, and Jérôme Lang (Eds.). IOS Press, 1079–1086.
- [4] Xinlei Chen, Hao Fang, Tsung-Yi Lin, Ramakrishna Vedantam, Saurabh Gupta, Piotr Dollár, and C. Lawrence Zitnick. 2015. Microsoft COCO Captions: Data Collection and Evaluation Server. *CoRR* abs/1504.00325 (2015).
- [5] Alexey Dosovitskiy, Lucas Beyer, Alexander Kolesnikov, Dirk Weissenborn, Xiaohua Zhai, Thomas Unterthiner, Mostafa Dehghani, Matthias Minderer, Georg Heigold, Sylvain Gelly, Jakob Uszkoreit, and Neil Houlsby. 2021. An Image is Worth 16x16 Words: Transformers for Image Recognition at Scale. In *ICLR*. OpenReview.net.
- [6] Satya Krishna Gorti, Noël Vouitsis, Junwei Ma, Keyvan Golestan, Maksims Volkovs, Animesh Garg, and Guangwei Yu. 2022. X-Pool: Cross-Modal Language-Video Attention for Text-Video Retrieval. In CVPR. IEEE, 4996–5005.
- [7] Kelvin Guu, Kenton Lee, Zora Tung, Panupong Pasupat, and Ming-Wei Chang. 2020. REALM: Retrieval-Augmented Language Model Pre-Training. CoRR abs/2002.08909 (2020).
- [8] Yuqi Huo, Manli Zhang, Guangzhen Liu, Haoyu Lu, Yizhao Gao, Guoxing Yang, Jingyuan Wen, Heng Zhang, Baogui Xu, Weihao Zheng, Zongzheng Xi, Yueqian Yang, Anwen Hu, Jimming Zhao, Ruichen Li, Yida Zhao, Liang Zhang, Yuqing Song, Xin Hong, Wanqing Cui, Dan Yang Hou, Yingyan Li, Junyi Li, Peiyu Liu, Zheng Gong, Chuhao Jin, Yuchong Sun, Shizhe Chen, Zhiwu Lu, Zhicheng Dou, Qin Jin, Yanyan Lan, Wayne Xin Zhao, Ruihua Song, and Ji-Rong Wen. 2021. WenLan: Bridging Vision and Language by Large-Scale Multi-Modal Pre-Training. *CoRR* abs/2103.06561 (2021).
- [9] Yongrae Jo, Seongyun Lee, Aiden SJ Lee, Hyunji Lee, Hanseok Oh, and Minjoon Seo. 2023. Zero-Shot Dense Video Captioning by Jointly Optimizing Text and Moment. *CoRR* abs/2307.02682 (2023).
- [10] Vladimir Karpukhin, Barlas Oguz, Sewon Min, Patrick S. H. Lewis, Ledell Wu, Sergey Edunov, Danqi Chen, and Wen-tau Yih. 2020. Dense Passage Retrieval for Open-Domain Question Answering. In *EMNLP*. 6769–6781.
- [11] Will Kay, João Carreira, Karen Simonyan, Brian Zhang, Chloe Hillier, Sudheendra Vijayanarasimhan, Fabio Viola, Tim Green, Trevor Back, Paul Natsev, Mustafa Suleyman, and Andrew Zisserman. 2017. The Kinetics Human Action Video Dataset. CoRR abs/1705.06950 (2017).
- [12] Kenton Lee, Ming-Wei Chang, and Kristina Toutanova. 2019. Latent Retrieval for Weakly Supervised Open Domain Question Answering. In ACL, Anna Korhonen, David R. Traum, and Lluís Màrquez (Eds.). Association for Computational Linguistics, 6086–6096.
- [13] Ang Li, Meghana Thotakuri, David A. Ross, João Carreira, Alexander Vostrikov, and Andrew Zisserman. 2020. The AVA-Kinetics Localized Human Actions Video Dataset. CoRR abs/2005.00214 (2020).
- [14] Wei Li, Linchao Zhu, Longyin Wen, and Yi Yang. 2023. DeCap: Decoding CLIP Latents for Zero-Shot Captioning via Text-Only Training. In *ICLR*. OpenReview.net.
- [15] Xianming Li and Jing Li. 2023. AnglE-optimized Text Embeddings. CoRR abs/2309.12871 (2023).
- [16] Chin-Yew Lin and Franz Josef Och. 2004. Automatic Evaluation of Machine Translation Quality Using Longest Common Subsequence and Skip-Bigram Statistics. In ACL, Donia Scott, Walter Daelemans, and Marilyn A. Walker (Eds.). 605–612.
- [17] Yuqi Liu, Pengfei Xiong, Luhui Xu, Shengming Cao, and Qin Jin. 2022. TS2-Net: Token Shift and Selection Transformer for Text-Video Retrieval. In ECCV (Lecture Notes in Computer Science, Vol. 13674), Shai Avidan, Gabriel J. Brostow, Moustapha Cissé, Giovanni Maria Farinella, and Tal Hassner (Eds.). Springer, 319–335.
- [18] Ilya Loshchilov and Frank Hutter. 2019. Decoupled Weight Decay Regularization. In *ICLR*. OpenReview.net.
- [19] Huaishao Luo, Lei Ji, Ming Zhong, Yang Chen, Wen Lei, Nan Duan, and Tianrui Li. 2022. CLIP4Clip: An empirical study of CLIP for end to end video clip retrieval and captioning. *Neurocomputing* 508 (2022), 293–304.
- [20] Yiwei Ma, Guohai Xu, Xiaoshuai Sun, Ming Yan, Ji Zhang, and Rongrong Ji. 2022. X-CLIP: End-to-End Multi-grained Contrastive Learning for Video-Text Retrieval. In ACM MM, João Magalhães, Alberto Del Bimbo, Shin'ichi Satoh, Nicu Sebe, Xavier Alameda-Pineda, Qin Jin, Vincent Oria, and Laura Toni (Eds.). ACM, 638–647.
- [21] Bolin Ni, Houwen Peng, Minghao Chen, Songyang Zhang, Gaofeng Meng, Jianlong Fu, Shiming Xiang, and Haibin Ling. 2022. Expanding Language-Image Pretrained Models for General Video Recognition. In ECCV (Lecture Notes in Computer Science, Vol. 13664), Shai Avidan, Gabriel J. Brostow, Moustapha Cissé, Giovanni Maria Farinella, and Tal Hassner (Eds.). Springer, 1–18.
- [22] Liqiang Nie, Leigang Qu, Dai Meng, Min Zhang, Qi Tian, and Alberto Del Bimbo. 2022. Search-oriented Micro-video Captioning. In ACM MM. 3234–3243.
- [23] Kishore Papineni, Salim Roukos, Todd Ward, and Wei-Jing Zhu. 2002. Bleu: a Method for Automatic Evaluation of Machine Translation. In ACL. 311–318.
- [24] Jesus Perez-Martin, Benjamin Bustos, and Jorge Pérez. 2021. Improving Video Captioning with Temporal Composition of a Visual-Syntactic Embedding<sup>\*</sup>. In WACV. IEEE, 3038–3048.

- [25] Alec Radford, Jong Wook Kim, Chris Hallacy, Aditya Ramesh, Gabriel Goh, Sandhini Agarwal, Girish Sastry, Amanda Askell, Pamela Mishkin, Jack Clark, Gretchen Krueger, and Ilya Sutskever. 2021. Learning Transferable Visual Models From Natural Language Supervision. In *ICML*. 8748–8763.
- [26] Alec Radford, Jeffrey Wu, Rewon Child, David Luan, Dario Amodei, Ilya Sutskever, et al. 2019. Language models are unsupervised multitask learners. *OpenAI blog* 1, 8 (2019), 9.
- [27] Hobin Ryu, Sunghun Kang, Haeyong Kang, and Chang D. Yoo. 2021. Semantic Grouping Network for Video Captioning. In AAAI. AAAI Press, 2514–2522.
- [28] Yixuan Su, Tian Lan, Yahui Liu, Fangyu Liu, Dani Yogatama, Yan Wang, Lingpeng Kong, and Nigel Collier. 2022. Language Models Can See: Plugging Visual Controls in Text Generation. CoRR abs/2205.02655 (2022).
- [29] Yoad Tewel, Yoav Shalev, Roy Nadler, Idan Schwartz, and Lior Wolf. 2022. Zero-Shot Video Captioning with Evolving Pseudo-Tokens. CoRR abs/2207.11100 (2022).
- [30] Yoad Tewel, Yoav Shalev, Idan Schwartz, and Lior Wolf. 2022. ZeroCap: Zero-Shot Image-to-Text Generation for Visual-Semantic Arithmetic. In IEEE/CVF Conference on Computer Vision and Pattern Recognition, CVPR 2022, New Orleans, LA, USA, June 18-24, 2022. IEEE, 17897–17907.
- [31] Ramakrishna Vedantam, C. Lawrence Zitnick, and Devi Parikh. 2015. CIDEr: Consensus-based image description evaluation. In CVPR. 4566–4575.
- [32] Xin Wang, Jiawei Wu, Junkun Chen, Lei Li, Yuan-Fang Wang, and William Yang Wang. 2019. Vatex: A large-scale, high-quality multilingual dataset for videoand-language research. In CVPR. 4581–4591.
- [33] Fangyuan Xu, Weijia Shi, and Eunsol Choi. 2023. RECOMP: Improving Retrieval-Augmented LMs with Compression and Selective Augmentation. CoRR abs/2310.04408 (2023).
- [34] Jun Xu, Tao Mei, Ting Yao, and Yong Rui. 2016. MSR-VTT: A Large Video Description Dataset for Bridging Video and Language. In CVPR 5288–5296.
- [35] Bang Yang, Fenglin Liu, Xian Wu, Yaowei Wang, Xu Sun, and Yuexian Zou. 2023. MultiCapCLIP: Auto-Encoding Prompts for Zero-Shot Multilingual Visual Captioning. In ACL, Anna Rogers, Jordan L. Boyd-Graber, and Naoaki Okazaki (Eds.). Association for Computational Linguistics, 11908–11922.
- [36] Hanhua Ye, Guorong Li, Yuankai Qi, Shuhui Wang, Qingming Huang, and Ming-Hsuan Yang. 2022. Hierarchical Modular Network for Video Captioning. In CVPR. 17918-17927.
- [37] Hang Zhang, Xin Li, and Lidong Bing. 2023. Video-LLaMA: An Instruction-tuned Audio-Visual Language Model for Video Understanding. In *EMNLP*, Yansong Feng and Els Lefever (Eds.). Association for Computational Linguistics, 543–553.
- [38] Shengyu Zhang, Ziqi Tan, Zhou Zhao, Jin Yu, Kun Kuang, Tan Jiang, Jingren Zhou, Hongxia Yang, and Fei Wu. 2020. Comprehensive Information Integration Modeling Framework for Video Titling. In KDD. ACM, 2744–2754.
- [39] Ziqi Zhang, Zhongang Qi, Chunfeng Yuan, Ying Shan, Bing Li, Ying Deng, and Weiming Hu. 2021. Open-Book Video Captioning With Retrieve-Copy-Generate Network. In CVPR. Computer Vision Foundation / IEEE, 9837–9846.
- [40] Qi Zheng, Chaoyue Wang, and Dacheng Tao. 2020. Syntax-Aware Action Targeting for Video Captioning. In CVPR. 13093–13102.
- [41] Xiaohan Zou, Changqiao Wu, Lele Cheng, and Zhongyuan Wang. 2022. TokenFlow: Rethinking Fine-grained Cross-modal Alignment in Vision-Language Retrieval. CoRR abs/2209.13822 (2022).