# Multi-level Personalized Federated Learning on Heterogeneous and Long-Tailed Data

Rongyu Zhang, Yun Chen, Chenrui Wu, Fangxin Wang, and Bo Li

**Abstract**—Federated learning (FL) offers a privacy-centric distributed learning framework, enabling model training on individual clients and central aggregation without necessitating data exchange. Nonetheless, FL implementations often suffer from non-i.i.d. and long-tailed class distributions across mobile applications, e.g., autonomous vehicles, which leads models to overfitting as local training may converge to sub-optimal. In our study, we explore the impact of data heterogeneity on model bias and introduce an innovative personalized FL framework, Multi-level Personalized Federated Learning (MuPFL), which leverages the hierarchical architecture of FL to fully harness computational resources at various levels. This framework integrates three pivotal modules: Biased Activation Value Dropout (BAVD) to mitigate overfitting and accelerate training; Adaptive Cluster-based Model Update (ACMU) to refine local models ensuring coherent global aggregation; and Prior Knowledge-assisted Classifier Fine-tuning (PKCF) to bolster classification and personalize models in accord with skewed local data with shared knowledge. Extensive experiments on diverse real-world datasets for image classification and semantic segmentation validate that MuPFL consistently outperforms state-of-the-art baselines, even under extreme non-i.i.d. and long-tail conditions, which enhances accuracy by as much as 7.39% and accelerates training by up to 80% at most, marking significant advancements in both efficiency and effectiveness.

Index Terms—Federated learning, Long-tailed learning, Dropout, Clustering, Personalization, Autonomous driving

# **1** INTRODUCTION

T HE merge of 5G and mobile edge computing [2]–[5] (MEC) has sparked a transformative shift in the Internet of Things [6]–[8] (IoT) ecosystem, paving the way for an era of distributed collective intelligence across multimedia platforms. This shift is marked by the widespread deployment of IoT devices—from smart home gadgets to sophisticated autonomous driving systems—each producing voluminous data that enriches the network's intelligence, significantly impacting everyday life with enhanced connectivity and smarter solutions.

Conventionally, distributed machine learning has anchored by the paradigm of *data aggregation*, which involves the consolidation of local datasets at a centralized cloud server for subsequent model training [9]. Yet, this method is fraught with privacy risks and the potential for data leakage, a critical issue in domains like finance and healthcare where confidentiality is crucial. The challenge is exacerbated in the context of autonomous vehicles, where transmitting vast quantities of image and video data from on-board cameras to a central server can consume extensive network bandwidth and introduce latency incompatible with the real-

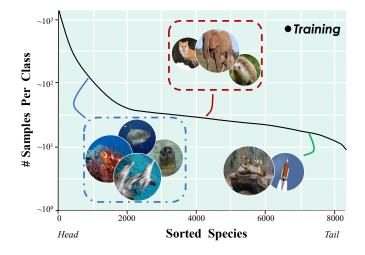


Fig. 1. Exhibition of a long-tailed training set data distribution in the iNaturalist 2018 dataset [19] with over 8,000 species, making it a challenging dataset for classification. Some species like sharks and iNaturalist 2018 dataset have many images, while others have very few.

time decision-making demands of autonomous navigation. Federated learning (FL), as delineated in seminal works [10]–[14], offers a compelling alternative through *model aggregation*. This technique [15]–[18] facilitates collaborative training across clients while preserving data confidentiality.

Existing works [20]–[23] have endeavored to further enhance the model performance within FL. However, these efforts often assumed an independent and identically class distribution (i.i.d)—a condition rarely met in practical situations, particularly in autonomous driving applications where data distribution is highly heterogeneous across different locations. In the case of autonomous vehicles, on-

*This paper is an extended version of [1], in proceedings of IEEE ICME 2023.* (*Corresponding author: Fangxin Wang.*)

Rongyu Zhang, Yun Chen(equal contribution), Chenrui Wu(equal contribution) are with the Future Network of Intelligence Institute (FNii) and the School of Science and Engineering (SSE), The Chinese University of Hong Kong, Shenzhen (e-mail: {rongyuzhang, yunchen1, chenruiwu }@link.cuhk.edu.cn).

Fangxin Wang is with the School of Science and Engineering (SSE) and the Future Network of Intelligence Institute (FNii), The Chinese University of Hong Kong, Shenzhen, with the Guangdong Provincial Key Laboratory of Future Networks of Intelligence (e-mail: wangfangxin@cuhk.edu.cn).

Bo Li is the Chair Professor in the Department of Computer Science and Engineering at Hong Kong University of Science and Technology (email: bli@ust.hk).

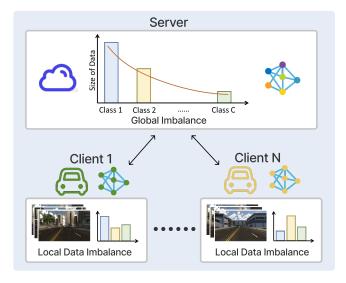


Fig. 2. The illustration of long-tailed data in personalized federated learning scenarios for autonomous driving.

board sensors capture a plethora of instances, ranging from traffic signs to public transit with varying frequency and distribution. This results in a more challenging long-tailed distribution than conventional non-i.i.d scenarios as shown in fig. 1 and fig. 2. Such class imbalance is prone to biased global model aggregation, adversely affecting performance for FL system on tail classes. In this work, we identify three principal challenges for long-tailed federated learning, Challenge ①, the mitigation of overfitting within tail classes and enhancement of training efficiency; Challenge ②, the avoidance of biased model global aggregation due to non-i.i.d. and long-tail distributions; and Challenge ③, the improvement of classification and segmentation performance for tail classes within local models, which is a requisite for mobile applications.

In response to the outlined challenges, Personalized Federated Learning (PFL) has been prevailing [24]–[28] to customize the local model for each local client. These approaches range from the creation of task similarity graphs to the adoption of personalized regularization components, all are meticulously crafted to boost the precision of FL models. Despite their effectiveness, these solutions generally neglect the exploration in the local training stage to extract the data distribution in the most direct manner. Moreover, they often incur substantial computational burdens on the client side, which pose significant misalignment with the operational realities of mobile computing environments where computational resources are inherently limited.

In this context, we present an innovative and computationally efficient framework termed *Multi-level Personalized Federated Learning* (MuPFL) that capitalizes on the intrinsic benefits of a hierarchical federated learning architecture, anchored by a central server with unlimited resources. MuPFL is ingeniously crafted to utilize the robust processing capabilities of the server, thereby alleviating the computational strain on client devices and facilitating a more sustainable and personalized federated learning paradigm. It encompasses three innovative components corresponding to three different levels. Module **0** in local clients: Biased

Method $\setminus \#$ of clusters	1	2	4	6
FedAvg w/o clustering	40.41	-	-	-
FedAvg with clustering		40.97	45.16	43.28
MuPFL		72.14	74.55	73.39

Activation Value Dropout (BAVD) to counteract overfitting and accelerate training by updating activation maps personalized to each local model's epoch; Module **2** in middle interface: Adaptive Cluster-based Model Update (ACMU) an intermediate step between server and client, employing cosine similarity to guide cluster formation for personalized model updates; Module **3** in central server: Prior Knowledge-assisted Classifier Fine-tuning (PKCF) that leverages aggregated global knowledge to enhance local classifiers' ability to discern tail classes in the server side. MuPFL synergizes these modules to capture key features, align local models, and refine classifiers—resulting in personalized local models adept at handling non-IID and longtailed data challenges.

Comprehensive experimental evaluations, including image classification and Cityscapes semantic segmentation, attest to MuPFL's efficacy in accelerating training and significantly boosting accuracy within mobile computing environments, particularly in autonomous driving scenarios, thereby outperforming state-of-the-art baselines. The contributions can be summarized as follows:

- In this work, we address the dual challenges of noni.i.d. and long-tailed data distributions by introducing a multi-level personalized federated learning framework MuPFL to enhance on-device learning in resourceconstrained mobile computing systems.
- At the local client level, we introduce the Biased Activation Value Dropout (BAVD) that selectively retains critical features according to real-time, client-specific activation maps, strategically mitigating overfitting and significantly accelerating training.
- At the interface level, we propose Adaptive Clusterbased Model Update (ACMU) deployed to dynamically cluster models based on their weight similarity in each communication round, facilitating model pre-updates among clients with analogous data traits, and forging a path toward a more comprehensive global model.
- At the global level, we propose Prior Knowledgeassisted Classifier Fine-tuning (PKCF) to leverage collective intelligence and refine the model classifier. This strategy ensures unbiased outputs from local models, proficiently addressing the intricacies associated with non-i.i.d. and long-tailed data distributions.

## 2 RELATED WORKS

#### 2.1 Federated learning

The difference between FL and distributed machine learning is that data preserved on clients are non-i.i.d., and the clients' contributions are severely imbalanced, with much

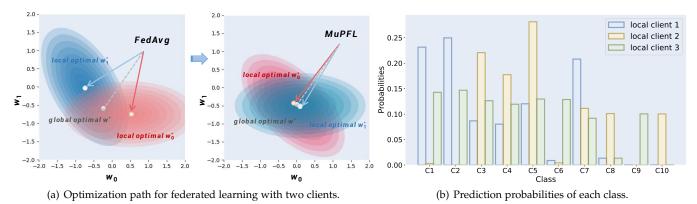


Fig. 3. In sub-figure (a), it shows the optimization path for federated learning with two clients (color in cyan and red) in the case where clients' update weights diverge (left) and similar (right). For FedAvg, two clients' update weights are diverged, which intuitively indicates that forcing model aggregation can easily trap the model in a local optimum. As for MuPFL, there is a region (marked in gray in the graph) where both client's risk functions are minimized (e.g.,  $w^*$ ) thus leading to a global optimal. Sub-figure (b) is the motivation experiments conducted on CIFAR-10.

work being done to overcome these problems. Sattler et al. [29] introduced a clustered FL framework to generate a particular model for each cluster by using a hierarchy bi-partition algorithm. Briggs et al. [30] set up experiments with different distance metrics and linkage mechanisms to divide clients into different clusters. Yao et al. [31] proposed FedFusion combining two model features to achieve better performance while sacrificing part of the computation power to determine the optimal fusion strategy. Wang et al. [32] proposed a mechanism based on deep Q-learning learning to determine which clients can participate in FL in each round to decrease the communication rounds needed for reaching the target accuracy. Deng et al. [33] proposed a novel system to encourage clients with better local training quality to participate in federated learning and a new global aggregation algorithm. FedDyn [17] adds a regularization term in local training based on the global model and the model from previous rounds of communication to overcome device heterogeneity. FedNH [18] employs a prototypical classifier and applies a smoothing aggregation approach for refining the classifier using clients' local prototypes.

However, such existing works leverage a step-by-step clustering strategy where each step determines a fixed cluster without flexibility during the entire training process. Our proposed ACMU is able to dynamically assign clients to different clusters.

#### 2.2 Long-tailed learning

A plethora of research endeavors within the domain of deep learning has been dedicated to addressing the long-tailed distribution problem. Typically, these works can be categorized into the following distinct streams [34]:

Augmentation. Kim *et al.* [35] used transfer learning, so that the samples of the head class are modified into samples of the tail class, and then added to the original data set to achieve the purpose of balancing the data set. Chu *et al.* [36] divided image features into two categories using CAM, one is class-related features, and the other is class-independent features and finally migrates class-independent features to the tail category for data augmentation. The FEDIC proposed by Shang *et al.* [37] used knowledge distillation technology to transfer knowledge from the integrated model to the global model without prior knowledge of the global class distribution, and uses logit adjustment to eliminate the deviation of the integrated model.

**Decoupling.** It has been found that decoupling feature learning and classifier learning, dividing unbalanced learning into two stages, normal sampling in the feature learning stage, and balanced sampling in the classifier learning stage can bring better long-tail learning results. Kang *et al.* [38] initially decoupled the classification network into two parts: representation learning and classification, and systematically studied the impact of these two parts on the Long-tailed problem. It was found that using the simplest random sampling to learn representations and only adjusting the learning of the classifier can achieve a good performance.

**Re-weighting.** To address the class imbalance, re-weighting adjusts the training loss values for different classes. Lin *et al.* [39] proposed a modified focal loss based on the standard cross-entropy loss, which can reduce the weight of easy-to-classify samples so that the model can focus more on difficult-to-classify samples during training. Cao *et al.* [40] proposed Label Distribution-Aware Marginal Loss (LDAM), which defers re-weighting until after the initial stage while avoiding some of the complexities associated with re-weighting or re-sampling. Park *et al.* [41] proposed an influence balance loss based on sample-aware influences to solve the overfitting of the head class in the class imbalance problem.

**Ensemble Learning.** Ensemble learning [14], [42]–[44] is to combine multiple weakly supervised models in order to obtain a better and more comprehensive strongly supervised model. The underlying idea of ensemble learning is that even if one weak classifier gets an incorrect prediction, other weak classifiers can correct the error. BBN [45] proposed a Bilateral-Branch Network to achieve both the characterization and classification capabilities of the network, and a training strategy called cumulative learning strategy is proposed to help the network first learn the common patterns in the dataset, and then gradually focus on the tail data. Later, LTML [46] used logit statistics to correct logit, since the mean of the head logit is generally larger when uniform sampling. The bilateral-branch network scheme was also adopted to solve the long-tail problem based on BBN.

The previous work can rarely be applied to realistic noni.i.d. and long-tailed FL scenarios. At the same time, some of these works have excessive computational overhead for local clients with inefficient training processes. In this work, we take advantage of personalized FL and incorporate novel methods to non-i.i.d. and long-tailed problems into our lightweight framework named MuPFL to achieve a PFL that is efficient and applicable for real-world scenarios.

# 3 METHODOLOGY: MUPFL

In this section, we illustrate our motivation to propose MuPFL in section 3.1 and delineate the foundational notations and the optimization objectives tailored for personalized federated learning in non-i.i.d. and long-tailed data distributions. Moreover, we provide the in-depth description for each component in section 3.3, section 3.4, and section 3.5 as delineated in fig. 5. Last but not least, we present the computational complex analysis in section 3.7.

#### 3.1 Motivations

We aim to elucidate the impetus for our clustered knowledge-sharing strategy for personalized federated learning. The intrinsic drive for FL participation is to construct a global model that outperforms isolated local training efforts [10], [47]. Diverging from this, evidence suggests that personalized models trained on non-i.i.d. distributions often outdo their global counterparts, a trend magnified amidst long-tailed data and pronounced client variability [28], [37]. This necessitates a nuanced, cluster-based knowledge exchange.

Our research scrutinizes the performance of a clustered federated learning approach on the long-tailed CIFAR-10 dataset [48], in comparison to the FedAvg baseline [10]. We concentrate on optimizing the configuration of model clusters over a network of 50 clients, as detailed in table 1. By employing cosine distances for model clustering, we observe a performance improvement ranging from 3% to 5%. This enhancement underscores the critical influence of the number of clusters on accuracy, while also acknowledging the added complexity this parameter introduces to the model optimization process.

Visualization of cluster-based updates are illustrated in fig. 3 (a), where we delineate the optimization trajectories of the FedAvg algorithm in juxtaposition with our MuPFL variant under conditions of both convergent and divergent client updates. Notably, fig. 3 (a-left) elucidates the shortcomings of simple averaging techniques in the context of data with a skewed distribution, often leading to convergence toward local minima. In contrast, fig. 3 (aright) exhibits the efficacy of MuPFL's strategy of preemptive clustering in counteracting such distortions by guiding the algorithm towards a convergence zone (depicted as the gray area in the graph) that minimizes risk functions and steers the model toward an optimal solution.

We further employ the Class Attention Map (CAM) to visualize focus areas for both the baseline FedAvg and the modified FedAvg, which retains only high activation values on ImageNet-C, as shown in fig. 4. Remarkably, even in

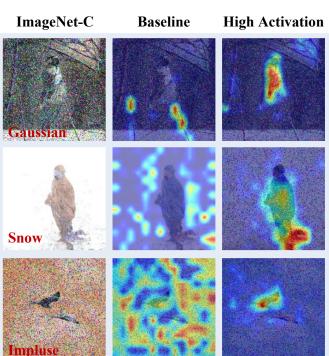


Fig. 4. The visualization analysis of the Class Activation Map (CAM). We adopt CAM to compare the attention of the baseline and our proposed MuPFL with BAVD focus on the main objects in the images.

environments heavily corrupted by Gaussian noise, adverse weather conditions, and impulse noise, the latter model consistently directs its attention toward the most critical regions of the image. This precise targeting significantly boosts the model's effectiveness for downstream tasks, inspiring us to explore strategic approaches for biased activation dropout.

Last but not least, the classifier outputs as visualized in fig. 3 (b), reveal significant uncertainty within the model predictions, which reflects the classifiers' difficulties in handling long-tailed data distributions. Such uncertainty can be attributed to the limitations of the FedAvg algorithm, which does not adequately correct for biases induced during the training process, thereby increasing the entropy of the model's predictions. This observation substantiates the rationale behind our adoption of cluster-based updates, which are designed to mitigate bias and augment the robustness of local Deep Neural Network (DNN) classifiers. Our ultimate goal is to refine performance for practical deployments, particularly in complex real-world scenarios such as autonomous vehicular navigation.

## 3.2 Preliminary

In the realm of federated learning, each participant denoted as client *i*, possesses a unique local dataset  $D_i$ , encapsulating a distribution  $\mathcal{P}_i(\mathcal{X}, \mathcal{Y}), \mathcal{Y} \in |\mathcal{K}|$ , where  $\mathcal{X}$  and  $\mathcal{Y}$  denote the input samples and corresponding class labels. The distributions  $\mathcal{P}_i$  inherently differ amongst clients, reflecting the statistical heterogeneity characteristic of real-world FL environments, a phenomenon commonly referred to as the non-i.i.d. issue. In this paper, we address scenarios wherein  $\mathcal{P}_i$  manifests as a long-tailed distribution. The classification paradigm, as embodied by model  $\mathcal{F}$  with parameter set w, establishes a function that maps input vectors to the label space, formalized as  $y = \mathcal{F}(x; w)$ , where y resides within the cardinality of the label set  $|\mathcal{K}|$ . More specifically, the DNN bifurcates into two principle modules: 1) the **feature extractor**  $f_i(x; u_i)$ , which transmutes each input instance x into a latent feature representation  $h \in \mathbb{R}^{B \times C \times H \times W}$ ; 2) the **classifier**  $g_i(h; v_i)$ , which translates the extracted features into a logits vector, reflective of the confidence scores across the class spectrum. Thus, the operational mechanism of the classification model can be succinctly encapsulated as follows:

$$\hat{\mathbf{y}} = \mathcal{F}(\mathbf{x}; \boldsymbol{w}_{\mathbf{i}}) = \mathbf{g}_{\mathbf{i}}(\mathbf{h}; \boldsymbol{v}_{\mathbf{i}}) \circ \mathbf{f}_{\mathbf{i}}(\mathbf{x}; \boldsymbol{u}_{\mathbf{i}}), \quad (1)$$

where the notations  $u_i$  and  $v_i$  correspond to the parameters of the feature extractor and classifier, respectively, for the  $i^{th}$  local model. Denote  $\ell_i : \mathcal{Y} \times \mathcal{Y} \to \mathbb{R}$  as the cross-entropy function, pertinent to client *i*. Consequently, we express the loss function as:

$$\mathcal{L}_{i}(\boldsymbol{w}_{i}; D_{i}) = \frac{1}{|D_{i}|} \sum_{j=1}^{|D_{i}|} \ell_{i}(\mathcal{F}(x_{j}; \boldsymbol{w}_{i}); y_{j})$$
(2)

In round t, for every participating client i, the stochastic gradient descent (SGD) algorithm is employed as delineated in Eq. 2, aiming to minimize the loss function :

$$\boldsymbol{w}_{i}^{t+1} \leftarrow \boldsymbol{w}_{i}^{t} - \eta \nabla_{\boldsymbol{w}} \mathcal{L}_{i}(\boldsymbol{w}_{i}; D_{i})$$
 (3)

and converge to a local optimal  $w_i^*$ . Personalized federated learning encapsulates the process of jointly training a bespoke model for each client utilizing their unique dataset. Consequently, the objective within our framework is to optimize:

$$\underset{\mathcal{W}}{\operatorname{arg\,min}} \frac{1}{n} \sum_{i=1}^{n} \mathbb{E}_{D_{i} \sim \mathcal{P}_{i}} \left[ \ell_{i} (\mathcal{F} (\mathcal{X}_{i}; \boldsymbol{w}_{i}); \mathcal{Y}_{i}] \right]$$
(4)

where  $\mathcal{W} \triangleq \{w_i\}_{i=1}^N$ . Upon receiving the locally updated models from the clients, the central server conducts a global aggregation of the model parameters by:

$$\boldsymbol{w}_{glo}^{t+1} = \frac{|D_i|}{\sum_{j=1}^N |D_j|} \sum_{i=1}^{|N|} \boldsymbol{w}_i$$
 (5)

where N represents the number of local clients.

## 3.3 Biased Activation Value Dropout

On resource-constrained clients, mitigating overfitting to boost model performance and maintain training efficiency is crucial. As dropout have often been applied to reduce overfitting in deep neural networks, its capacity to sift through and retain important information is frequently overlooked. For example, Poernomo et al. [49] introduced Biased and Crossmap Dropout to categorize hidden units by size and modulate pixel correlations across feature maps with a uniform dropout pattern. In graph-based recommendation systems, Wang et al. [50] unveiled Message and Node Dropout to enhance representations by selectively blocking Laplacian matrix nodes with preset probabilities. However, such blanket feature omission strategies risk considerable information loss due to manual hyperparameter adjustments. To address the challenge described, we introduce an adaptive Biased Activation Value Dropout (BAVD) that selectively preserves features with the highest values based on a client-specific activation map that tracks cumulative historical feature propagation.

Within the BAVD framework, we let each client maintain an activation map which is a zero-initialized tensor  $\mathcal{M}_i \in \mathbb{R}^{H \times W}$ , which captures the historical significance of each hidden feature  $h_i \in \mathbb{R}^{B \times C \times H \times W}$  in each training iteration. This significance is quantified by the product of the feature's accumulated value during training and a dynamic coefficient  $\psi^{(\lambda)} = \ell_i^{(\lambda)} - \ell_i^{(\lambda-1)}$ , with  $\lambda$  representing the specific training iteration for each batch within a given local epoch. For a discrete activation neuron  $h_{ibcd} \in \mathbb{R}^{1 \times 1}$ , corresponding to the  $d^{\text{th}}$  element of the tensor  $h_{ibc} \in \mathbb{R}^{H \times W}$ within the  $c^{\text{th}}$  channel of the  $b^{\text{th}}$  batch, the composition of the activation map is formulated as follows:

$$\mathcal{M}_{ibcd}^{(\lambda)} = \begin{cases} h_{ibcd}^{(\lambda)}, \ \lambda = 0\\ \mathcal{M}_{ibcd}^{(\lambda-1)} + \psi^{(\lambda)} \cdot h_{ibcd}^{(\lambda)}, \ \lambda \ge 1 \end{cases}$$
(6)

Normalization is applied to each activation map  $\mathcal{M}_i \in \mathbb{R}^{H \times W}$  to preclude deviation, with its mean  $\mu_i = \text{mean}(\mathcal{M}_i^{norm})$  utilized as a threshold. Activation values  $h_{icbd}$  below this threshold  $\mu_i$  are zeroed  $(h_{icbd} \rightarrow 0)$  within the forward pass feature map  $\mathcal{M}_i^{norm}$ . A negative coefficient  $\psi^{(\lambda)}$  indicates detrimental prediction outcomes, while a positive coefficient  $\psi^{(\lambda)}$  signifies contribution to model training. The activation map thus serves as a navigational guidance during feature propagation. During implementation, we substitute the standard dropout layer with our BAVD layer after the activation function in different layers.

BAVD not only accelerates the overall training speed but also significantly enhances model efficacy, offering a tailored approach over random or handcrafted selections. Additionally, the activation maps capture local data biases that lead to model biases, informing a more rational model clustering strategy within further proposed method.

#### 3.4 Adaptive Cluster-based Model Update

In our preliminary research stage in section 3.1, we discover that clustering models with similar weights for updates can steer gradients towards a superior solution. Therefore, we propose Adaptive Cluster-based Model Update (ACMU) to discern local model biases by assessing the similarity between client weights and activation maps (which reveal the data distributions) and divide them into distinct clusters for preliminary updates prior to global aggregation at the FL interface stage, like edge servers.

Therefore, the pivotal challenge becomes how to measure the similarity and how to do the clustering. We first define the updated weights as follows:

$$\Delta w_i^{(t)} := w_i^{(t)} - w_i^{(t-1)}. \tag{7}$$

Then we calculate the cosine similarity between two local models *i* and *j* and their activation maps  $(i \neq j)$  with

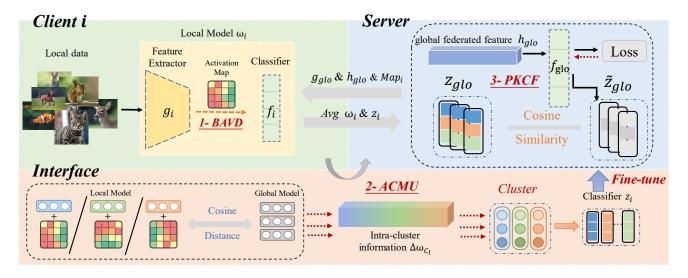


Fig. 5. We propose a personalized federated learning framework MuPFL for non-i.i.d. and Long-tailed data. It forms a training pipeline with three stages: 1) *BAVD*: local models use biased activation value dropout to tackle the overfitting problem; 2) *PKCF*: clients use global federated feature  $h_{glo}$  to pre-train local classifiers; 3) *BAVD*: fine-tuning clients' feature extractor  $g_i$ .

a hyperparameter  $\alpha$  for a more comprehensive similarity evaluation:

$$Dist^{(t)}(i,j) := \alpha cos(\Delta \boldsymbol{w}_i^{(t)}, \Delta \boldsymbol{w}_j^{(t)}) + (1-\alpha) cos(\mathcal{M}_i^{(t)}, \mathcal{M}_j^{(t)})$$
$$= \alpha \frac{\left\langle \Delta \boldsymbol{w}_i^{(t)}, \Delta \boldsymbol{w}_j^{(t)} \right\rangle}{\left\| \Delta \boldsymbol{w}_i^{(t)} \right\| \left\| \Delta \boldsymbol{w}_j^{(t)} \right\|} + (1-\alpha) \frac{\left\langle \mathcal{M}_i^{(t)}, \mathcal{M}_j^{(t)} \right\rangle}{\left\| \mathcal{M}_i^{(t)} \right\| \left\| \mathcal{M}_j^{(t)} \right\|}.$$
(8)

With cosine similarity among clients, we can further compute the Silhouette Coefficient [51] to find the ideal cluster number  $\kappa^{(t)}$  for client clustering. We assume that clients have been divided into  $\kappa^{(t)}$  ( $\kappa_{min} \leq \kappa^{(t)} \leq \kappa_{max}$ ) clusters using k-means algorithm. Moreover, for every client  $i \in C_l$ , we want to quantify how well client i is assigned into cluster  $C_l$ . First, we denote intra-cluster dissimilarity a(i) as:

$$a(i) = \frac{1}{|C_l| - 1} \sum_{j \in C_l, i \neq j} Dist(i, j)^{(t)},$$
(9)

where a(i) is the mean distance between client *i* and all other clients in the same cluster  $C_l$ ,  $|C_l|$  is the number of clients in the cluster *i*. Next, we define inter-cluster dissimilarity, which is the smallest mean distance of client *i* to all other clients in any other cluster as:

$$b(i) = \min_{k \neq l} \frac{1}{|C_k|} \sum_{j \in C_k} Dist(i, j)^{(t)}.$$
 (10)

Now, we can calculate a silhouette value of client i as follows:

$$S(i) = \frac{b(i) - a(i)}{max\{a(i), b(i)\}}, if |C_i| > 1$$

$$(if |C_i| = 1, S(i) = 0).$$
(11)

Then, the silhouette value of cluster number  $\kappa^{(t)}$  is given by:

$$S_{\kappa^{(t)}} = \frac{1}{n} \sum_{i=0}^{n} S(Dist(i,j)^{(t)}).$$
(12)

The larger the silhouette value is, the more reasonable the number of clusters to be divided, thus our goal is:

$$argmax_{2 < \kappa^{(t)} < \kappa} S_{\kappa^{(t)}}.$$
(13)

Through Eq. 12, we can derive a ideal  $\kappa^{(t)}$  and divide clients into  $\kappa^{(t)}$  clusters. As illustrated in fig. 3, clients with similar updated weights  $\Delta \boldsymbol{w}_i^{(t)}$  can converge to a more ideal solution  $\boldsymbol{w}^*$ . Therefore, we will gather similar  $\Delta \boldsymbol{w}_i^{(t)}$  to update the model weights of each client within the cluster. For every client *i*, we do cluster aggregation within each cluster as follows:  $C_l$ :

$$\tilde{\boldsymbol{w}}_{i}^{(t)} = \boldsymbol{w}_{i}^{(t-1)} + \frac{1}{|C_{l}|} \sum_{\kappa=1}^{|C_{l}|} \Delta \boldsymbol{w}_{\kappa}^{(t)}.$$
(14)

By averaging the  $\Delta \boldsymbol{w}_i^{(t)}$  inside the cluster, we can obtain a more ideal updated local model  $\tilde{\boldsymbol{w}}_i^{(t)}$  for global aggregation. Therefore, the final global model in communication round t can be obtained by:

$$\boldsymbol{w}_{global}^{(t)} = \sum_{i=0}^{N} \frac{n_i}{n} \tilde{\boldsymbol{w}}_i^{(t)}.$$
(15)

Pre-sharing model parameters can mitigate the excessive model bias stemming from non-i.i.d. data issues. ACMU thus facilitates implicit information sharing among incluster models with closely aligned parameter distributions, promoting a more equitable and generalized global model through aggregation.

#### 3.5 Prior Knowledge-assisted Classifier Fine-tuning

We further leverage the Prior Knowledge-assisted Classifier Fine-tuning (PKCF) to strategically utilize global prior knowledge to enhance local model training in MuPFL. By aggregating heterogeneous knowledge from global users at the feature level, PKCF adeptly counteracts the imbalance caused by long-tail data distributions, a significant departure from traditional parameter-level model aggregation.

#### Algorithm 1 The framework of MuPFL

Initialization :  $w_0, D, N, \mathcal{M}_0$ 

for communication round  $t \in [1, T]$  do

1: procedure MUPFL

2:

3:

36:

⊳ On server

Select a set of participated clients

Local selected clients training with BAVD algorithm Local selected client compute updated weights Local clients update within clusters > Global model update using Average algorithm

 $\triangleright$  On client *i* Split local dataset in mini-batch for training > Sample a subset of local dataset for compute feature gradients

> ▷ Local clients compute the activation map Local clients update using SGD algorithm

 $\triangleright$  Compute the real feature gradient  $z_i^k$  of each class k

▷ On interface > Calculate the cosine similarity between the pair clients

Divide clients into cluster using cosine similarity

Choose the optimized cluster

⊳ On server Aggregate feature gradients of the same class  $\triangleright$  Compute the global feature gradient  $\hat{z}_{glo}$  for each class k $\triangleright$  Minimize the cosine distance between  $z_{glo}^k$  and  $\hat{z}_{glo}^k$  to obtain  $h_{glo}^{t+1}$  $\triangleright$  On client Each client using  $h_{alo}^{t+1}$  to pre-train local classifier

At each round t, each client i samples the local dataset  $D_i$  of each class and use local feature extractor  $f_i(u_i)$ formulated in section 3.2 to produce the real feature  $h^{k} = \{f_{i}(x_{j}; \boldsymbol{u}_{i})\}|_{j=1}^{|D_{i}|}, h^{k} \in \mathbb{R}^{B \times C \times H \times W}$  for each class k. Thus, the real feature gradient  $z_i^k$  of each class k can be computed as follow:

$$z_{i}^{k} = \frac{1}{\left|D_{i}^{k}\right|} \sum_{j=1}^{\left|D_{i}^{k}\right|} \nabla_{\boldsymbol{v}_{i}} \ell\left(g_{i}\left(h_{i};\boldsymbol{v}_{i}\right), y_{j}\right), \qquad (16)$$

and we denote  $z_i^{t+1} = \{z_i^k \mid k \in |\kappa|\}$ . Due to the imbalance in the number of each class, we have  $\kappa \subseteq |\mathcal{K}|$ . Each selected client *i* then transfers  $z_i^{t+1}$  to the server. Such transmission of feature gradients brings benefits in terms of privacy preservation since they are averaged by each class, which is an irreversible process.

When received  $z_i^{t+1}$ , the server starts to generate the global federated feature for the succeeding local classifier tuning. We first aggregate feature gradients of the same class from different client *i*:

$$z_{glo}^{k} = \frac{1}{|\mathcal{S}^{k}|} \sum_{i=1}^{|\mathcal{S}|} z_{i}^{k}.$$
 (17)

Since the classification model  $\mathcal{F}$  is concatenate by two modules (Eq. 1), then we have:

$$\mathcal{F}_{glo}\left(w_{glo}\right) = g_{glo}\left(\boldsymbol{v}_{glo}\right) \circ f_{glo}\left(\boldsymbol{u}_{glo}\right) \tag{18}$$

Therefore, we can initiate the global federated feature  $h_{glo} =$  $f_{glo}(oldsymbol{u}_{glo})$  and compute the global feature gradient  $\hat{z}_{glo}$  for each class k iteratively:

$$\hat{z}_{glo}^{k} = \frac{1}{m} \sum_{j=1}^{m} \nabla_{\boldsymbol{v}_{glo}} \ell \left( g_{glo} \left( h_{glo}, \boldsymbol{v}_{glo} \right); y_{j} \right) , \qquad (19)$$

 $S_t \leftarrow$  random select subset of m clients 4: for  $clienti \in S_t$  do 5:  $w_i^{(t)} \leftarrow CLIENTUPDATE(k, D_i, \mathcal{M}_{i_0}, \boldsymbol{w}_i^{(t-1)}) \\ \triangle \boldsymbol{w}_i^{(t)} \leftarrow \boldsymbol{w}_i^{(t)} - \boldsymbol{w}_i^{(t-1)}$ 6: 7: 
$$\begin{split} & \{ \tilde{\boldsymbol{w}}_{i}^{(t)} \}_{i \in S_{t}} \leftarrow \mathbf{ACMU}(\{ \triangle \boldsymbol{w}_{I}^{(t)}, \boldsymbol{w}_{i}^{(t)}, \mathcal{M}_{i}^{(t)} \}_{i \in S_{t}}) \\ & \boldsymbol{w}_{global}^{(t)} \leftarrow \sum_{i=0}^{N} \frac{n_{i}}{n} \tilde{\boldsymbol{w}}_{i}^{(t)} \\ & \mathsf{PKCF}(z_{i}) \end{split}$$
8: 9. 10: 11: **procedure** CLIENTUPDATE( $k, \delta_i, \mathcal{M}_{i_0}, w_i^{(t-1)}$ ) 12:  $\mathcal{B}_i \leftarrow (Split \ D_i \ into \ batches \ of \ size \ B)$ 13:  $C_i \leftarrow Sample \text{ subset of } D_i$ 14: for local epoch e from 1 to E do 15: for batch  $b \in \mathcal{B}$  do 16:  $\begin{aligned} \mathcal{M}_i &\leftarrow \mathbf{BAVD}(CNN(b_i)) \\ \boldsymbol{w}_i^{(t)} &\leftarrow \boldsymbol{w}_i^{(t-1)} - \varphi \nabla \ell(\boldsymbol{w}_i^{(t-1)}) \end{aligned}$ 17: 18: for each class sample in  $C_i$  do 19:  $z_{i}^{k} = \frac{1}{\left|D_{i}^{k}\right|} \sum_{j=1}^{\left|\hat{D}_{i}^{k}\right|} \nabla_{v_{i}} \ell\left(g_{i}\left(h_{i}; v_{i}\right), y_{j}\right)$ 20: return  $w_i^{(t)}, \mathcal{M}_i, z_i^k$  to interface 21: 22: procedure ACMU( $\{ \bigtriangleup \boldsymbol{w}_{I}^{(t)}, w_{i}^{(t)} \}_{i \in S_{t}}$ ) 23:  $\delta \leftarrow \text{cosine similarity between two different client i, j}$ 24: for  $\kappa \in [\kappa_{min}, \kappa_{max}]$  do 25:  $cluster_{\kappa} \leftarrow$  use  $\delta$  and divide clients into k cluster 26:  $S_{\kappa^{(t)}} \leftarrow \text{calculate silhouette value}$ 27:  $\begin{array}{l} \kappa \leftarrow \kappa \text{ clusters with maximum } S_{\kappa^{(t)}} \\ \tilde{\pmb{w}}_i^{(t)} = \pmb{w}_i^{(t-1)} + \frac{1}{|C_l|} \sum_{\kappa=1}^{|C_l|} \bigtriangleup \pmb{w}_{\kappa}^{(t)} \end{array}$ 28: 29: return  $\{\tilde{w}_i^{(t)}\}_{i\in S_t}$ 30: 31: 32: **procedure PKCF**( $z_i$ ) 33:  $z_{glo}^k = \frac{1}{|S^k|} \sum_{i=1}^{|S|} z_i^k$ 34:  $\hat{z}_{glo}^k = \frac{1}{m} \sum_{j=1}^{m} \nabla_{v_{glo}} \ell\left(g_{glo}\left(h_{glo}, v_{glo}\right); y_j\right)$  $\arg\min\cos\left(z_{glo}, \hat{z}_{glo}\right) = \frac{1}{|\mathcal{K}|} \sum_{j=1}^{\mathcal{K}} \frac{\langle z_{glo}^k, \hat{z}_{glo}^k \rangle}{\|z_{glo}^k\| \|\hat{z}_{glo}^k\|}$ 35: **return**  $h_{alo}^{t+1}$  to selected clients

where *m* is the number of features. The optimization goal of feature generation on the server is to minimize the cosine distance between  $z_{qlo}^k$  and  $\hat{z}_{qlo}^k$  for every class:

$$\arg\min\cos\left(z_{glo}, \hat{z}_{glo}\right) = \frac{1}{|\mathcal{K}|} \sum_{j=1}^{\mathcal{K}} \frac{\left\langle z_{glo}^k, \hat{z}_{glo}^k \right\rangle}{\left\| z_{glo}^k \right\| \left\| \hat{z}_{glo}^k \right\|}, \quad (20)$$

and the dimension of  $h_{glo}^{t+1}$  is  $|\mathcal{K}| \times m$ . Later, the server distributes  $h_{glo}^{t+1}$  to selected clients for local classifier tuning in the next round t + 1. Since the  $h_{glo}^{t+1}$  generated by the server has global prior knowledge, using  $h_{glo}^{t+1}$  to pre-train the client's local classifier can enhance the local classifier's ability to classify small-scale samples. The new classifier of client *i* is trained after  $\tau$  epochs as follows:

$$\boldsymbol{u}_{i}^{t+1} \leftarrow \boldsymbol{u}_{i}^{t} - \eta \nabla_{\boldsymbol{u}_{i}} \ell \left( g_{i} \left( h_{glo}^{j}; \boldsymbol{u}_{i}^{t} \right); y_{j} \right).$$
(21)

A further discussion of the hyperparameter m and  $\tau$  will be presented in Experiments. After classifier tuning, client iwill use the new parameters  $\boldsymbol{w}_i^{t+1} = (\boldsymbol{u}_i^{t+1}, \boldsymbol{v}_{glo}^{t+1})$  for local model training and feature gradients computation.

#### 3.6 Computational complexity analysis

In federated learning systems, computational tasks are distributed between local mobile devices and a central server. The BAVD module utilizes torch topk for processing feature embeddings  $h_i \in \mathbb{R}^{B \times C \times H \times W}$ , with its time complexity for spatial dimensions driven by the algorithm's sorting efficiency. Specifically, topK algorithm conducts a partial sort to locate the top K values in each  $H \times W$  area of the batch and channel dimensions, resulting in a complexity of  $\mathcal{O}(H \times Wlog(K))$  per slice. Consequently, across all  $B \times C$  slices, the cumulative time complexity of BAVD stands at  $\mathcal{O}(B \times C \times H \times Wlog(K))$ ., and the computational effort required to determine the mean can be considered negligible. This is relatively minor when juxtaposed with the typical computational demands of forward and backward propagation in neural network training.

Given that both ACMU and PKCF primarily rely on cosine computations, we analyze them in conjunction. For local model weights  $w_a, w_b \in \mathbb{R}^{D \times H \times W}$ , computing a single cosine distance has a complexity of  $\mathcal{O}(D \times H \times W)$ . The complexity for all  $\frac{N(N-1)}{2}$  weight pairs is  $\mathcal{O}(\frac{N(N-1)}{2} \times D \times H \times W)$ , given the quadratic nature of pairwise comparisons. For silhouette assessment with Q clusters among N models, the per-model complexity for intra- and inter-cluster distances, a(i) and b(i) is  $\mathcal{O}(N \times Q \times D \times H \times W)$ . Hence, silhouette computation for all models is  $\mathcal{O}(N^2 \times Q \times D \times H \times W)$ . The joint complexity for pairwise cosine distances and silhouette scores is then equal to  $\mathcal{O}(N^2 \times D \times H \times W) + \mathcal{O}(N^2 \times Q \times D \times H \times W)$ . Given  $Q \ll N$ , the overarching complexity is dominated by  $\mathcal{O}(N^2 \times D \times H \times W)$ .

Consequently, the aggregate computational complexity of MuPFL, incorporating the aforementioned time complexities, is rendered as  $\mathcal{O}(B \times C \times H \times Wlog(K)) + \mathcal{O}(N^2 \times D \times H \times W)$ . Utilizing the formidable computational provess of the central server, the MuPFL framework adeptly manages the resource-heavy ACMU and PKCF modules, while offloading the BAVD module to less-capable terminal mobile

units. This judicious distribution of computational labor ensures that MuPFL, with its efficient architecture, is suitably equipped for deployment in autonomous driving systems.

#### 3.7 Convergence analysis

In this section, we analyze the convergence bound of MuPFL in a view of federated learning framework [47], [52].

**Assumption 1** (Lipschitz Smooth and Continuity). Each local optimization function exhibits  $L_1$ -Lipschitz smoothness, indicating that the gradient of each objective function maintains  $L_1$ -Lipschitz continuous.

$$\|\nabla \ell(\boldsymbol{w}^{(t_1)}) - \nabla \ell(\boldsymbol{w}^{(t_2)})\|_2 \le L_1 \|\boldsymbol{w}^{(t_1)} - \boldsymbol{w}^{(t_2)}\|_2, \forall t_1, t_2 > 0.$$
(22)

This equation also implies the quadratic bound:

$$\ell(\boldsymbol{w}^{(t_1)}) - \ell(\boldsymbol{w}^{(t_2)}) \leq \langle \ell(\boldsymbol{w}^{(t_2)}), \boldsymbol{w}^{(t_1)} - \boldsymbol{w}^{(t_2)} \rangle \qquad (23)$$
  
+  $\frac{L_1}{2} \| \boldsymbol{w}^{(t_1)} - \boldsymbol{w}^{(t_2)} \|_2^2, \forall t_1, t_2 > 0.$ 

**Assumption 2** (Unbiased Gradient and Bounded Variance). Let  $g_i^{(t)} = \nabla \ell(\boldsymbol{w}_i^{(t)}, \xi_i^{(t)})$  be the stochastic gradient, which denotes as an unbiased estimator of the local gradient for each client. Assuming its expectation value as :

$$\mathbb{E}_{\boldsymbol{\xi}_{i}^{(t)} \sim D_{i}}[\boldsymbol{g}_{i}^{(t)}] = \nabla \ell(\boldsymbol{w}_{i}^{(t)}), \forall i \in \{0, 1, \cdots, N\}.$$
(24)

where the variance of Gradient is bounded by  $\sigma^2$ :

$$\mathbb{E}[\|\boldsymbol{g}_{i}^{(t)} - \ell(\boldsymbol{w}_{i}^{(t)})\|_{2}^{2}] \leq \sigma^{2}, \forall i \in \{0, 1, \cdots, N\}, \ \sigma > 0.$$
(25)

**Assumption 3** (Bounded Expectation of Euclidean norm of Stochastic Gradients). *The expectation of the stochastic gradient is bounded by G:* 

$$\mathbb{E}[\|\boldsymbol{g}_{i}^{t}\|_{2}^{2}] \leq G, \ \forall i \in \{0, 1, \cdots, N\}.$$
(26)

**Theorem 1.** Combining the above assumption, we can derive the convergence bound of the proposed MuPFL for a client *i* after local training epochs E at global communication round t + 1 as:

$$\mathbb{E}[\ell_E^{t+1}] \le \ell_{\frac{1}{2}}^{t+1} - (\eta - \frac{L_1 \eta^2}{2}) \sum_{e=\frac{1}{2}}^{E-1} \|\nabla \ell_e^{t+1}\|_2^2 + \frac{\eta^2 L_1 E \sigma^2}{2}.$$
 (27)

The above inequality holds the theorem that the loss function converges.

## 4 EXPERIMENTS

In this section, we investigate the efficacy of MuPFL in addressing the long-tail distribution challenge inherent in mobile computing by conducting comprehensive evaluations on established image classification and semantic segmentation benchmarks. Targeted ablation studies on the BAVD, ACMU, and PKCF modules quantify their respective impacts. The experimental results demonstrate that MuPFL notably outperforms contemporary state-of-the-art methods by a large extent. 
 TABLE 2

 Top-1 average client test accuracy (%) with other state-of-the-art federated learning baselines and MuPFL on three datasets including Fashion-MINST, CIFAR-10 and CIFAR-100 under non-i.i.d. and Long-tailed setting

		Fashion	n-MNIST		CIFAR-10				CIFAR-100			
Method	IF=	=10	IF=	100	IF=	=10	IF=	100	IF=	=10	IF=	100
	<i>α</i> =0.5	<i>α</i> =1.0	<i>α</i> =0.5	<i>α</i> =1.0	<i>α</i> =0.5	<i>α</i> =1.0	$\alpha$ =0.5	<i>α</i> =1.0	$\alpha$ =0.5	<i>α</i> =1.0	$\alpha$ =0.5	<i>α</i> =1.0
FEDAVG	78.26	83.34	81.76	84.22	40.41	45.63	52.19	55.97	20.39	24.01	26.09	26.84
FedProx	86.92	89.57	90.72	91.56	58.29	63.43	67.33	71.88	31.98	33.47	35.97	38.19
FedNova	86.30	88.03	88.62	90.21	45.56	53.76	56.96	67.26	23.28	24.86	25.48	26.91
Ditto	89.45	90.75	91.06	92.45	63.22	67.10	69.89	70.16	33.59	36.85	37.67	39.19
Fed <b>R</b> ep	89.78	91.09	91.55	92.77	64.09	67.86	70.01	70.48	34.47	37.01	38.78	39.86
CREFF	89.98	91.57	91.73	92.98	63.51	67.37	70.33	73.71	37.43	39.33	42.53	45.41
MuPFL	<b>91.90</b>	<b>93.89</b>	<b>94.11</b>	<b>94.39</b>	<b>70.02</b>	<b>74.76</b>	<b>75.88</b>	<b>77.09</b>	<b>40.55</b>	<b>43.91</b>	<b>48.97</b>	<b>51.26</b>

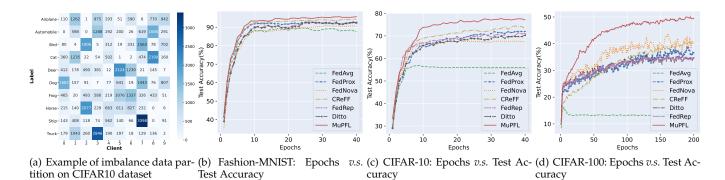


Fig. 6. (a) An example of a distribution-based label imbalance partition the CIFAR10 dataset ( $\alpha$ ,IF)=(1.0,10) with 10 clients. (b-d) The performance of different baselines over the experiments setting ( $\alpha$ ,IF)=(1.0,10) on three datasets.

#### 4.1 Experimental setup

**Datasets and models.** We conducted our experiments on a high-performance computing platform equipped with an Intel(R) Core(TM) i9-10900X CPU, utilizing 4 NVIDIA GeForce RTX 3090 GPUs, and supported by 128GB of RAM. The experimental framework was rigorously applied to two principal tasks in mobile computing:

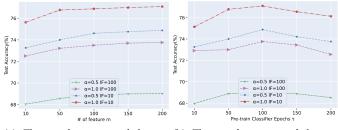
- Image classification. We employed three widely recognized datasets and two DNN models. It is imperative to highlight that, in alignment with mobile computing contexts, we have opted for relatively compact models. Specifically, for the FashionMNIST dataset [53], we utilize a CNN composed of two convolutional layers with 5×5 kernels followed by a single linear layer. For the CIFAR-10 and CIFAR-100 datasets [48], we implement a streamlined version of the ResNet architecture, ResNet-8 [54], chosen for its balance between model complexity and performance suited to the computational constraints of mobile platforms.
- Semantic segmentation. utilize the Cityscapes dataset [55], an extensive collection of urban street scene imagery designed for comprehensive semantic analysis. This dataset is equipped with semantic, instance-level, and pixel-precise annotations across 30 categories, incorporating 5,000 images with fine annotations and an additional 20,000 images with coarse annotations. For the task of

semantic segmentation, we employ the MobileNet-V3small [56] due to its optimal balance of efficiency and accuracy, making it particularly suitable for real-time applications in computer vision such as those required in autonomous driving systems.

As for data partition, we use Dirichlet distribution  $Dir(\alpha)$ to generate a different distribution of each class corresponding to each client  $\alpha = \{0.5, 1.0\}$ . Second, we follow the setting in [40] to simulate long-tailed distributions where IF indicates the ratio of major and minor categories and set IF=[10,100]. Specifically for segmentation, Cityscapes is a semantic segmentation dataset of street view with 19 semantic classes, respectively. Unlike classification, an image from semantic segmentation datasets contains objects of many classes that are hard to split. To generate the class-heterogeneous data partition among clients, we split Cityscapes into 19 subsets. Each subset maintains  $\beta$  semantic classes and sets other classes as background. In this setting, a problem arises due to the inconsistent foreground-background settings across different clients, which display various degrees of non-i.i.d. data.

**Baselines.** To rigorously evaluate the efficacy of our proposed method, MuPFL, we have selected a diverse array of baseline models that specifically address challenges associated with non-i.i.d. data distributions and penalization concerns in federated learning environments.

• FedAvg [10] is the most famous and maybe most



(a) The performance of hyper- (b) The performance of hyper-parameter m parameter  $\tau$ 

Fig. 7. Influence of hyper-parameter on CIFAR-10 with different non-i.i.d scenario  $\alpha$  and IF.

widely-used FL system in the world. FedAvg averages the uploaded clients' model parameters and then randomly chooses the participating clients in the next communication round.

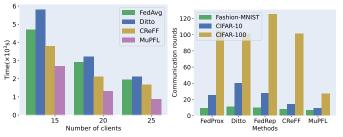
- FedProx [57] can be viewed as a generalization and reparametrization of FedAvg, with an additional penalty loss item to handle the data non-i.i.d. scenarios.
- FedNova [58] provides a normalized averaging method to deal with data non-i.i.d. and eliminates objective inconsistency caused by naïve weight parameter aggregation.
- **Ditto** [59] can be viewed as a lightweight personalization add-on for standard global FL to achieve personalized FL.
- FedRep [27] learns a shared data representation across clients and unique local heads for each client for FL personalization.
- **CReFF** [60] only re-trains the classifier on federated features and can achieve comparable model performance as the one re-trained on real data under a long-tailed data scenario.

To substantiate the robustness of MuPFL, we have executed a series of detailed ablation studies. These evaluations have been designed to dissect and examine the individual contributions of MuPFL's components, elucidating the method's strengths from multiple dimensions.

**Implementation details.** For other algorithmic parameters, we set as follows: local and global learning rate  $\eta = 1e^{-2}$  and learning rate decay rate of 0.005 every 3 epochs., local batch size equal to 64, local epoch equal to 10, global epoch equal to 40 for FashionMNIST and CIFAR-10, 200 for CIFAR-100, and 10000 for Cityscapes. We design a total of 50 (for FashionMNIST and CIFAR-10) and 19 (for CIFAR-100 and Cityscapes) clients and the fraction selected for each epoch is 20%. As for the hyper-parameters 1) the number of feature *m*, we set to [10,50,100,150,200], 2) Fine-tuning classifier epochs, we set to [10,50,100]. All the other setting follows the same as [56] for MobileNet-V3-small. It should be noted that our proposed PKCF can also be applied to the segmentation head in MobileNet-V3-small.

## 4.2 Quantitative analysis

**Image Classification.** In all our experiments, we report the average testing accuracy of overall clients, as shown in table 2. To show the convergence rate, we illustrate how MuPFL and several baselines behave under the data



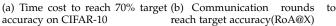


Fig. 8. Comparison of training efficiency between MuPFL and other baseline methods in terms of time cost and communication rounds.

partition ( $\alpha$ , IF)=(1.0, 10), as shown in fig. 6. We intuitively see that on the three different datasets, MuPFL has a large degree of accuracy improvement compared to all baselines.

Baselines such as FedProx and FedNova, tailored for non-i.i.d. settings, falter in long-tailed distributions, incurring substantial accuracy declines. In contrast, MuPFL not only resists this drop but also secures an accuracy boost between 2.83% and 24.46%. Personalized federated learning approaches like Ditto and FedRep, while generally effective, still struggle with tail class recognition due to sample scarcity. Incorporating PKCF, MuPFL harnesses global knowledge for pre-training local classifiers, enhancing tail class accuracy. Additionally, ablation studies (refer to table 6) demonstrate that both PKCF and BAVD improve the local model's fit to its dataset. MuPFL excels by facilitating higher accuracy through personalized training and mitigates local tail class paucity with global knowledge infusion. Semantic Segmentation. Semantic segmentation is one of the most common tasks in autonomous driving scenarios. To further demonstrate the superiority of our proposed MuPFL in dealing with real-time open-world applications, we provide the qualitative comparison on Cityscapes for semantic segmentation tasks based on mIoU(%) and mAcc(%), which is shown in table 3. We can find that other federated learning baselines fail to make satisfying predictions with only 44.46% mIoU and 87.42% mAcc for FedAvg. On the other hand, our proposed MuPFL that focuses on tackling the non-i.i.d. and long-tailed challenges provides satisfactory performance on this task by outperforming 2.58% mIoU and 1.24% mAcc compared with other long-tailed targeted federated learning methods. We further provide the visualization results in fig. 9.

## 4.3 Improving training efficiency

Addressing the quintessential challenge of model personalization in long-tailed data scenarios, where local models often struggle to perform adequately on minority classes, is a key focus of our research. In this vein, we have conducted experiments to demonstrate the strengths of our MuPFL framework in not only personalizing models but also in enhancing training efficiency. We report the time taken for a subset of local clients 15, 20, 25 to reach a benchmark accuracy of 70% on CIFAR-10, with the findings depicted in fig. 8(a). Our results indicate that MuPFL achieves a speedup ranging from  $1.35 \times$  to  $2.11 \times$  relative to alternative non-i.i.d. and long-tailed approaches, such as Ditto and

TABLE 3 Semantic segmentation results on Cityscapes validation set with different categories ratio IF based on mIoU and mAcc with  $\beta = 1$ .

Method	mIo	U(%)	mAcc(%)		
	IF=10	IF=100	IF=10	IF=100	
FEDAVG	44.46	45.02	87.42	87.63	
FedProx	43.24	44.12	85.67	86.41	
FedNova	44.84	44.97	87.62	88.11	
DITTO	45.04	45.21	85.26	87.84	
FEDREP	44.37	45.74	87.36	88.73	
CREFF	45.72	46.30	87.52	88.11	
MuPFL	47.04	48.50	88.66	89.26	

TABLE 4

Analysis of the different number of local epoch  $\phi$  and diifferent semantic classes  $\beta$  on Cityscapes validation set based on mIoU and mAcc with IF=10.

local epoch	r	nIoU(%	)	mAcc(%)		
-1	$\beta=1$	β=2	β=3	$\beta=1$	β=2	β=3
$\phi = 1$	28.84	30.05	32.44	71.77	73.74	74.93
$\phi = 5$	43.45	44.11	45.87	86.56	87.41	88.27
$\phi = 10$	47.04	48.98	50.22	88.66	89.31	90.12
$\phi = 20$	50.42	51.01	53.56	90.24	90.79	91.48

CReFF, thereby enabling a greater number of clients to attain personalization with satisfactory accuracy.

To provide a more thorough examination of MuPFL's acceleration capabilities, we have conducted experiments comparing the number of communication rounds required for each baseline to attain target accuracy across different classification datasets. The findings, illustrated in fig. 6(b), indicate that MuPFL necessitates significantly fewer communication rounds for benchmarks with **RoA@90**(i.e., 90% accuracy) for Fashion MNIST, RoA@70 for CIFAR-10, and RoA@35 for CIFAR-100. Despite a higher computational demand per local training epoch compared to baseline methods, MuPFL benefits from BAVD's retention of meaningful local image features and AMCU and PKCF's enhanced model performance, which collectively expedite training. This results in a remarkable reduction of up to 90 communication rounds for CIFAR-100, translating to an acceleration exceeding  $5.5\times$ . The efficiency of MuPFL is more pronounced with the increasing complexity of datasets. However, the advantage is less marked with Fashion-MNIST, where it leads by a single round over CReFF. Fundamentally, the total time to reach target accuracy in federated learning is the product of training time, local epoch  $\phi$ , and communication rounds. With the local epoch  $\phi$  set as a constant hyperparameter, MuPFL ensures a substantial decrease in overall training time with much fewer communication rounds required.

#### 4.4 Ablation study

Our ablation studies for MuPFL meticulously evaluate the individual and combined effects of BAVD, ACMU, and PKCF on classification tasks. As shown in table 6, each

TABLE 5 Different  $\kappa$  trained with over the experiments setting IF = 100 in terms of accuracy on three datasets.

Method	Fashio	nMNIST	CIFA	R-10	CIFA	R-100
	<i>α</i> =0.5	<i>α</i> =1.0	<i>α</i> =0.5	<i>α</i> =1.0	<i>α</i> =0.5	<i>α</i> =1.0
$\kappa = 2$	89.94	91.65	69.82	72.14	39.57	43.21
$\kappa = 3$	90.21	92.56	69.37	73.26	40.11	43.66
$\kappa = 4$	90.46	91.22	68.48	74.55	40.10	42.15
$\kappa = 5$	90.24	92.55	69.65	72.35	40.26	43.65
$\kappa = 6$	89.41	93.11	68.78	73.39	38.84	42.89
Adaptive	91.90	93.89	70.02	74.76	40.55	43.91

TABLE 6 Ablation study on three classification datasets Fasion-MNIST, CIFAR-10, and CIFAR-100 with  $IF = 10, \alpha = 0.5$ .

Method BAVD ACMU PKCF F-MNIST CIFAR-10 CIFAR-100								
$Ex_0$	<ul> <li>✓</li> </ul>	-	-	88.46	64.87	35.67		
$Ex_1$	-	$\checkmark$	-	90.23	69.98	38.33		
$Ex_2$	-	-	$\checkmark$	91.45	71.41	43.56		
$Ex_3$	<ul> <li>✓</li> </ul>	$\checkmark$	-	92.58	72.34	42.22		
$Ex_4$	-	$\checkmark$	$\checkmark$	93.24	74.88	48.02		
$Ex_5$	$\checkmark$	-	$\checkmark$	93.12	75.01	47.98		
$Ex_6$	/ /	$\checkmark$	$\checkmark$	94.11	75.88	48.97		

module independently improves CIFAR-10 accuracy by upwards of 10%. The combined use of ACMU and BAVD contributes to an additional 4% increase in CIFAR-100 accuracy by leveraging activation maps to discern crucial feature patterns. The integration of PKCF builds on this foundation, further elevating CIFAR-100 accuracy by more than 6%, highlighting the compound efficacy of these components in our framework.

The advantages of adaptive clustering over predetermined cluster counts are underscored in table 5. Training with a static number of clusters leads to subpar results across various models with 90.46% on FashionMNIST when  $\kappa = 4$  and  $\alpha = 0.5$ , whereas adaptive clustering surpasses these by margins reaching 2.67%, validating the approach of customizing cluster sizes to the nuances of local model features for enhanced performance and underscoring the efficacy of ACMU across various classification datasets and different non-i.i.d scenarios.

#### 4.5 Hyper-parameter studies

We examine the impact of hyper-parameters m (number of features) and  $\tau$  (training rounds) in PKCF through a case study on CIFAR-10 using MuPFL with a ResNet-8 architecture across various settings of class distribution skew  $\alpha$  and imbalance factor IF. Initially, with  $\tau$  fixed at 30, we alter m to ascertain its effect as depicted in fig. 7(b). At m = 0, MuPFL defaults to FedAvg, whereas increasing m proportionally enhances test accuracy, plateauing beyond a certain threshold. Subsequently, we scrutinize the second pivotal hyper-parameter  $\tau$ , with m set to 20, shown in fig. 7(c). The accuracy trend exhibits an inverted "U"-shape, suggesting




Fig. 9. Example of image input(left) ground truth(right), and qualitative results on Cityscapes with base model MobileNet-V3-small on different non-i.i.d. and long-tailed targeted federated learning baselines.

that while increasing  $\tau$  initially ingrains more global knowledge into the local classifier, surpassing approximately 100 training rounds overgeneralizes the classifier, diminishing its local dataset recognition capability.

Our detailed evaluation of MuPFL on the Cityscapes benchmark, summarized in table 4, demonstrates that increasing the number of local epochs ( $\phi$ ) substantially improves the model's validation performance. Specifically, enhancing  $\phi$  from 1 to 20 leads to a significant rise in mIoU and mACC, as evidenced by the validation metrics for different non-i.i.d. data distributions characterized by  $\beta = 1, 2, 3$ . For instance, when  $\phi$  is set to 20, the mIoU exhibits a marked increase from 28.84% to 50.42% for  $\beta = 1$ , and a similar upward trend from 32.44% to 53.56% for  $\beta = 3$ . Additionally, mAcc follows an analogous trajectory, advancing from 71.77% to 90.24% for  $\beta = 1$ , and from 74.93% to 91.48% for  $\beta = 3$ . These results underscore the efficacy of BAVD during the local training phase in federated learning environments. Moreover, they emphasize the advantage of the ACMU in handling the challenges posed by non-i.i.d. data distributions.

#### 4.6 Visualization and qualitative analysis

The PCA visualizations in fig. 10 illustrate how client parameter distributions are divided into five clusters. The analysis shows that K-Means clustering leads to less effective grouping of clients, whereas ACMU provides more distinct separation. Adaptive clustering further sharpens these divisions, creating clearer boundaries. This effect is particularly pronounced when ACMU is integrated with BAVD and PKCF, leading to the most effective performance.

The visual comparisons presented in fig. 9 illustrate the qualitative superiority of our MuPFL approach over existing methods. As evidenced in fig. 9, MuPFL delivers enhanced detail and contextual fidelity in its outputs, emphasizing its robust performance in real-time semantic segmentation tasks. We can observe that the images inferred by MuPFL exhibit enhanced segmentation capabilities, effectively distinguishing larger foreground objects like taxis and sidewalks, as well as smaller background samples such as pedestrians and street lamps.

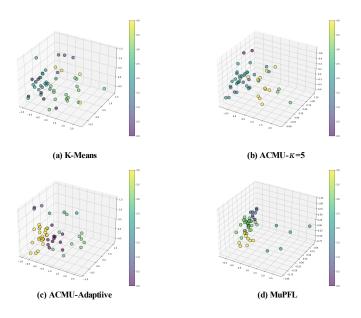


Fig. 10. Client parameters visualization with five clusters on FashionM-NIST with PCA dimensional reduction. K-Means suggests we use the K-Means algorithm to perform model clustering with five central points. ACMU- $\kappa$ =5 and ACMU-Adaptive indicate that we only conduct ACMU in MuPFL with fixed five clustering and adaptively choose the cluster number. MuPFL-Adaptive suggests the complete version of MuPFL.

# 5 CONCLUSION

In this study, we unveil MuPFL, an advanced framework designed to address the non-i.i.d. and long-tailed distributions in Federated Learning, pivotal for autonomous driving applications. MuPFL sets itself apart by facilitating clientspecific localization, thus markedly improving accuracy together with BAVD, ACMU, and PKCF. Our empirical analysis confirms MuPFL's superiority over traditional CNN models in non-i.i.d. contexts, with up to a 7.39% boost in accuracy. Ablation and hyperparameter studies underscore its efficacy. Prospectively, MuPFL's adaptation to a wider range of non-i.i.d. distributions is anticipated, advancing its integration into the sophisticated milieu of autonomous driving technologies.

## REFERENCES

- R. Zhang, Y. Chen, C. Wu, and F. Wang, "Cluster-driven gnn-based federated recommendation with biased message dropout," in 2023 *IEEE International Conference on Multimedia and Expo (ICME)*. IEEE, 2023, pp. 594–599.
- [2] M. Li, F. R. Yu, P. Si, and Y. Zhang, "Energy-efficient machine-to-machine (m2m) communications in virtualized cellular networks with mobile edge computing (mec)," *IEEE Transactions on Mobile Computing*, vol. 18, no. 7, pp. 1541–1555, 2018.
  [3] R. Zhang, L. Du, J. Liu, C. Song, F. Wang, X. Li, M. Lu, Y. Guo, and
- [3] R. Zhang, L. Du, J. Liu, C. Song, F. Wang, X. Li, M. Lu, Y. Guo, and S. Zhang, "Repcam: Re-parameterization content-aware modulation for neural video delivery," in *Proceedings of the 33rd Workshop* on Network and Operating System Support for Digital Audio and Video, 2023, pp. 1–7.
- [4] X. Zhou, Y. Tian, and X. Wang, "Mec-da: Memory-efficient collaborative domain adaptation for mobile edge devices," *IEEE Transactions on Mobile Computing*, 2023.
- [5] Y. Zhang, M. Kishk, and S. Alouini, "Computation offloading and service caching in heterogeneous mec wireless networks," *IEEE Transactions on Mobile Computing*, 2021.
- [6] H. Jiang, Z. Xiao, Z. Li, J. Xu, F. Zeng, and D. Wang, "An energyefficient framework for internet of things underlaying heterogeneous small cell networks," *IEEE Transactions on Mobile Computing*, vol. 21, no. 1, pp. 31–43, 2020.
- [7] H. Ding, Y. Guo, X. Li, and Y. Fang, "Beef up the edge: Spectrumaware placement of edge computing services for the internet of things," *IEEE Transactions on Mobile Computing*, vol. 18, no. 12, pp. 2783–2795, 2018.
- [8] S. Kumar and S. K. Das, "Target detection and localization methods using compartmental model for internet of things," *IEEE Transactions on Mobile Computing*, vol. 19, no. 9, pp. 2234–2249, 2019.
- [9] M. Pan, R. Zhang, Z. Ling, Y. Gan, L. Zhao, J. Liu, and S. Zhang, "Cloud-device collaborative adaptation to continual changing environments in the real-world," in *Proceedings of the IEEE/CVF Conference on Computer Vision and Pattern Recognition*, 2023, pp. 12157–12166.
- [10] B. McMahan, E. Moore, D. Ramage, S. Hampson, and B. A. y Arcas, "Communication-efficient learning of deep networks from decentralized data." PMLR, 2017, pp. 1273–1282.
- [11] A. K. Sahu, T. Li, M. S., M. Zaheer, A. Talwalkar, and V. S., "On the convergence of federated optimization in heterogeneous networks," arXiv preprint arXiv:1812.06127, vol. 3, p. 3, 2018.
- [12] J. Wang, Q. Liu, H. Liang, G. Joshi, and H. V. Poor, "Tackling the objective inconsistency problem in heterogeneous federated optimization," *NIPS*, vol. 33, pp. 7611–7623, 2020.
- [13] S. P. Karimireddy, S. Kale, M. Mohri, S. Reddi, S. Stich, and A. T. Suresh, "Scaffold: Stochastic controlled averaging for federated learning," in *International Conference on Machine Learning*. PMLR, 2020, pp. 5132–5143.
- [14] R. Zhang, X. Chi, G. Liu, W. Zhang, Y. Du, and F. Wang, "Unimodal training-multimodal prediction: Cross-modal federated learning with hierarchical aggregation," arXiv preprint arXiv:2303.15486, 2023.
- [15] Q. Yang, Y. Liu, T. Chen, and Y. Tong, "Federated machine learning: Concept and applications," ACM TIST, vol. 10, no. 2, pp. 1–19, 2019.
- [16] T. Li, A. K. Sahu, A. T., and V. Smith, "Federated learning: Challenges, methods, and future directions," *IEEE SPM*, vol. 37, pp. 50–60, 2020.
- [17] D. A. E. Acar, Y. Zhao, R. Matas, M. Mattina, P. Whatmough, and V. Saligrama, "Federated learning based on dynamic regularization," in *Proceedings of ICLR*, 2021.
- [18] Y. Dai, Z. Chen, J. Li, S. Heinecke, L. Sun, and R. Xu, "Tackling data heterogeneity in federated learning with class prototypes," in *Proceedings of AAAI Conference on Artificial Intelligence (AAAI)*, 2023.
- [19] G. V. Horn, O. M. Aodha, S. Yang, Y. Cui, and S. Belongie, "The inaturalist species classification and detection dataset," in 2018 IEEE/CVF Conference on Computer Vision and Pattern Recognition (CVPR), 2018.
- [20] Y. Zhao, M. Li, L. Lai, N. Suda, D. Civin, and V. Chandra, "Federated learning with non-iid data," 2018.
- [21] K. Hsieh, A. Phanishayee, O. Mutlu, and P. Gibbons, "The noniid data quagmire of decentralized machine learning," in *ICML*. PMLR, 2020, pp. 4387–4398.

- [22] C. Wu, Y. Zhu, R. Zhang, Y. Chen, F. Wang, and S. Cui, "Fedab: Truthful federated learning with auction-based combinatorial multi-armed bandit," *IEEE Internet of Things Journal*, 2023.
- [23] C. Wu, Z. Li, F. Wang, and C. Wu, "Learning cautiously in federated learning with noisy and heterogeneous clients," in 2023 IEEE International Conference on Multimedia and Expo (ICME). IEEE, 2023, pp. 660–665.
- [24] V. Smith, C.-K. Chiang, M. Sanjabi, and A. Talwalkar, "Federated multi-task learning," arXiv preprint arXiv:1705.10467, 2017.
- [25] V. Z., A. Bellet, and M. T., "Fully decentralized joint learning of personalized models and collaboration graphs," in *AISTATS*. PMLR, 2020.
- [26] R. Zhang, Y. Chen, C. Wu, F. Wang, and J. Liu, "Optimizing efficient personalized federated learning with hypernetworks at edge," *IEEE Network*, vol. 37, no. 4, pp. 120–126, 2023.
- [27] L. Collins, H. Hassani, A. Mokhtari, and S. Shakkottai, "Exploiting shared representations for personalized federated learning," in *Proceedings of the 38th International Conference on Machine Learning*, vol. 139. PMLR, 2021, pp. 2089–2099.
- [28] H.-Y. Chen and W.-L. Chao, "On bridging generic and personalized federated learning for image classification," in *Proceedings of International Conference on Learning Representations (ICLR)*, 2021.
- [29] Sattler, K. M., and W. S., "Clustered federated learning: Modelagnostic distributed multitask optimization under privacy constraints," TNNLS, 2020.
- [30] C. Briggs, Z. Fan, and P. Andras, "Federated learning with hierarchical clustering of local updates to improve training on noniid data," in 2020 International Joint Conference on Neural Networks (IJCNN). IEEE, 2020, pp. 1–9.
- [31] X. Yao, T. Huang, C. Wu, R. Zhang, and L. Sun, "Towards faster and better federated learning: A feature fusion approach," in 2019 IEEE International Conference on Image Processing (ICIP). IEEE, 2019, pp. 175–179.
- [32] H. Wang, Z. Kaplan, D. Niu, and B. Li, "Optimizing federated learning on non-iid data with reinforcement learning," in *IEEE IN-FOCOM 2020-IEEE Conference on Computer Communications*. IEEE, 2020, pp. 1698–1707.
- [33] Y. Deng, F. Lyu, J. Ren, Y.-C. Chen, P. Yang, Y. Zhou, and Y. Zhang, "Fair: Quality-aware federated learning with precise user incentive and model aggregation," in *IEEE INFOCOM 2021-IEEE Conference on Computer Communications*. IEEE, 2021, pp. 1–10.
- [34] Y. Zhang, B. Kang, B. Hooi, S. Yan, and J. Feng, "Deep longtailed learning: A survey," *IEEE Transactions on Pattern Analysis* and Machine Intelligence, 2023.
- [35] J. Kim, J. Jeong, and J. Shin, "M2m: Imbalanced classification via major-to-minor translation," in *Proceedings of the IEEE/CVF conference on computer vision and pattern recognition*, 2020, pp. 13896– 13905.
- [36] P. Chu, X. Bian, S. Liu, and H. Ling, "Feature space augmentation for long-tailed data," in *Computer Vision–ECCV 2020: 16th European Conference, Glasgow, UK, August 23–28, 2020, Proceedings, Part XXIX* 16. Springer, 2020, pp. 694–710.
- [37] X. Shang, Y. Lu, Y.-m. Cheung, and H. Wang, "Fedic: Federated learning on non-iid and long-tailed data via calibrated distillation," in 2022 IEEE International Conference on Multimedia and Expo (ICME). IEEE, 2022, pp. 1–6.
- [38] B. Kang, S. Xie, M. Rohrbach, Z. Yan, A. Gordo, J. Feng, and Y. Kalantidis, "Decoupling representation and classifier for longtailed recognition," arXiv preprint arXiv:1910.09217, 2019.
- [39] T.-Y. Lin, P. Goyal, R. Girshick, K. He, and P. Dollár, "Focal loss for dense object detection," in *Proceedings of the IEEE international conference on computer vision*, 2017, pp. 2980–2988.
- [40] K. Cao, C. Wei, A. Gaidon, N. Arechiga, and T. Ma, "Learning imbalanced datasets with label-distribution-aware margin loss," *Advances in neural information processing systems*, vol. 32, 2019.
- [41] S. Park, J. Lim, Y. Jeon, and J. Y. Choi, "Influence-balanced loss for imbalanced visual classification," in *Proceedings of the IEEE/CVF International Conference on Computer Vision*, 2021, pp. 735–744.
- [42] X. Dong, Z. Yu, W. Cao, Y. Shi, and Q. Ma, "A survey on ensemble learning," Frontiers of Computer Science, vol. 14, pp. 241–258, 2020.
- [43] B. Krawczyk, L. L. Minku, J. Gama, J. Stefanowski, and M. Woźniak, "Ensemble learning for data stream analysis: A survey," *Information Fusion*, vol. 37, pp. 132–156, 2017.
- [44] R. Zhang, Z. Cai, H. Yang, Z. Liu, D. Gudovskiy, T. Okuno, Y. Nakata, K. Keutzer, B. Chang, Y. Du et al., "Vecaf: Vlm-

empowered collaborative active finetuning with training objective awareness," *arXiv preprint arXiv:2401.07853*, 2024.

- [45] B. Zhou, Q. Cui, X.-S. Wei, and Z.-M. Chen, "Bbn: Bilateralbranch network with cumulative learning for long-tailed visual recognition," in *Proceedings of the IEEE/CVF Conference on Computer Vision and Pattern Recognition*, 2020, pp. 9719–9728.
- [46] H. Guo and S. Wang, "Long-tailed multi-label visual recognition by collaborative training on uniform and re-balanced samplings," in *Proceedings of the IEEE/CVF Conference on Computer Vision and Pattern Recognition*, 2021, pp. 15089–15098.
- [47] T. Li, A. K. Sahu, M. Zaheer, M. Sanjabi, A. Talwalkar, and V. Smith, "Federated optimization in heterogeneous networks," *Proceedings* of Machine Learning and Systems, vol. 2, pp. 429–450, 2020.
- [48] A. Krizhevsky, G. Hinton *et al.*, "Learning multiple layers of features from tiny images," 2009.
- [49] A. Poernomo and D.-K. Kang, "Biased dropout and crossmap dropout: learning towards effective dropout regularization in convolutional neural network," *Neural networks*, vol. 104, pp. 60–67, 2018.
- [50] X. Wang, X. He, M. Wang, F. Feng, and T.-S. Chua, "Neural graph collaborative filtering," in ACM SIGIR, 2019, pp. 165–174.
- [51] P. J. Rousseeuw, "Silhouettes: a graphical aid to the interpretation and validation of cluster analysis," *Journal of computational and applied mathematics*, vol. 20, pp. 53–65, 1987.
- [52] X. Li, K. Huang, W. Yang, S. Wang, and Z. Zhang, "On the convergence of fedavg on non-iid data," in *Proceedings of International Conference on Learning Representations (ICLR)*, 2020.
- [53] H. Xiao, K. Rasul, and R. Vollgraf, "Fashion-mnist: a novel image dataset for benchmarking machine learning algorithms," arXiv:1708.07747, 2017.
- [54] K. He, X. Zhang, S. Ren, and J. Sun, "Deep residual learning for image recognition," in *Proceedings of the IEEE conference on computer* vision and pattern recognition, 2016, pp. 770–778.
- [55] M. Cordts, M. Omran, S. Ramos, T. Rehfeld, M. Enzweiler, R. Benenson, U. Franke, S. Roth, and B. Schiele, "The cityscapes dataset for semantic urban scene understanding," in *Proceedings of the IEEE conference on computer vision and pattern recognition*, 2016, pp. 3213–3223.
- [56] A. Howard, M. Sandler, G. Chu, L.-C. Chen, B. Chen, M. Tan, W. Wang, Y. Zhu, R. Pang, V. Vasudevan *et al.*, "Searching for mobilenetv3," in *Proceedings of the IEEE/CVF international conference on computer vision*, 2019, pp. 1314–1324.
- [57] T. Li, A. K. Sahu, M. Zaheer, M. Sanjabi, A. Talwalkar, and V. Smith, "Federated optimization in heterogeneous networks."
- [58] J. Wang, Q. Liu, H. Liang, G. Joshi, and H. V. Poor, "Tackling the objective inconsistency problem in heterogeneous federated optimization," in *Advances in Neural Information Processing Systems*, vol. 33, 2020, pp. 7611–7623.
- [59] T. Li, S. Hu, A. B., and V. Smith, "Ditto: Fair and robust federated learning through personalization," in *ICML*. PMLR, 2021.
- [60] X. Shang, Y. Lu, G. Huang, and H. Wang, "Federated learning on heterogeneous and long-tailed data via classifier re-training with federated features," in *Proceedings of the Thirty-First International Joint Conference on Artificial Intelligence (IJCAI-22)*, 2022.