Efficient LLM Comparative Assessment: a Product of Experts Framework for Pairwise Comparisons

Adian Liusie ALTA Institute, Engineering Department University of Cambridge al826@cam.ac.uk

Yassir Fathullah ALTA Institute, Engineering Department University of Cambridge yf286@eng.cam.ac.uk Vatsal Raina ALTA Institute, Engineering Department University of Cambridge vr311@cam.ac.uk

Mark J. F. Gales ALTA Institute, Engineering Department University of Cambridge mjfg@eng.cam.ac.uk

Abstract

LLM-as-a-judge approaches are a practical and effective way of assessing a range of text tasks, aligning with human judgements especially when applied in a comparative assessment fashion. However, when using pairwise comparisons to rank a set of candidates the computational costs scale quadratically with the number of candidates, which can have practical limitations. This paper introduces a Product of Expert (PoE) framework for efficient LLM Comparative Assessment. Here individual comparisons are considered experts that provide information on a pair's score difference. The PoE framework combines the information from these experts to yield an expression that can be maximized with respect to the underlying set of candidates, and is highly flexible where any form of expert can be assumed. When Gaussian experts are used one can derive simple closed-form solutions for the optimal candidate ranking, as well as expressions for selecting which comparisons should be made to maximize the probability of this ranking. Our approach enables efficient comparative assessment, where by using only a small subset of the possible comparisons, one can generate score predictions that correlate as well to human judgements as the predictions when all comparisons are used. We evaluate the approach on multiple NLG tasks and demonstrate that our framework can yield considerable computational savings when performing pairwise comparative assessment. When N is large, with as few as 2% of comparisons the PoE solution can achieve similar performance to when all comparisons are used.

1 Introduction

The advent of instruction-following [50, 42] Large Language Models (LLMs) [6, 46] has enabled systems to exhibit impressive zero-shot capabilities on a range of Natural Language Processing (NLP) tasks. One such practical application is in Natural Language Generation (NLG) evaluation [17], where LLMs can be prompted to assess the quality of texts for particular attributes [49, 29, 59]. A popular and effective methodology is LLM comparative assessment, where pairwise comparisons are used to determine which of two texts is better [59, 45, 32]. Although using pairwise comparisons has shown to better align with human preferences [31] than LLM scoring approaches [49, 29], the set of all comparisons scales quadratically with the number of input texts, which can be impractical for many real-world use cases. Therefore, one may instead consider methods that only use a subset of comparisons to determine the scores/ranks, which with the benefits of computational efficiency, should not incur any significant performance degradation.

Due to its applicability to sports, gaming, search and many other domains, the task of going from a partial set of comparisons between N candidates to a final ranking/scoring has been well-studied and extensively explored [14, 13, 34, 8]. However, in the majority of set-ups, the comparative decisions are binary (win/loss, although occasionally also win/loss/tie). LLMs, however, not only provide the outcome of the comparison but also additional information, such as the associated probability that A is better than B. Despite this available information, current LLM comparative works often leverage naive metrics such as win-ratio [45, 32] and average probability [44, 39], with little theoretical justification and analysis on how to maximally extract the information from the comparisons.

This paper introduces a theoretical framework for viewing comparative assessment that enables practical scoring in cases when the full set of comparisons is not used. We conceptualize the process as a Product of Experts (PoE) [21, 51], where each comparative decision is assumed to provide information on the quality difference between the two competing texts. By considering two forms of experts, namely 1) the Gaussian distribution with linear assumptions and 2) an extension of the Bradley-Terry model that deals with soft probabilities, we demonstrate that the PoE framework for comparative assessment can achieve efficient and effective NLG assessment. With the Gaussian expert, the framework conveniently yields a closed-form solution for the scores, where using the full set of comparisons conveniently yields standard metrics. We demonstrate that our Product of Expert framework leads to considerable performance boosts across models, datasets, and assessment attributes and, when using a fraction of the possible comparisons, can achieve performance with minimal performance degradation.

This paper makes several contributions. 1) We introduce a theoretical framework for probabilistic pairwise comparative assessment, the PoE perspective. To the best of our knowledge, we are the first to extend existing approaches that only deal with discrete outcomes to those where confidence is also available (such as with LLMs). 2) We provide theoretical analysis of the PoE framework, exploitig the closed-form solutions of Gaussian experts for comparative assessment, as well as approximations for selecting the most informative comparisons. 3) We demonstrate practically that the PoE solution yields significant computational savings and empirically show that convergence is reached much faster than when using other baseline approaches.

2 Background and Related Work

Traditional/Tailored NLG Evaluation: Initially, the outputs of NLG systems were evaluated by comparing them to ground-truth human-annotated references using N-gram overlap metrics such as BLEU [43], ROUGE [27] and METEOR [2], or similarity-based metrics such as BERTScore [58]. To conduct more fine-grained NLG evaluation, later studies developed bespoke evaluators for particular task dimensions such as consistency in summarization [48, 35, 25] or coherence in dialogue generation [16, 54]. Further extensions considered unified evaluators, which evaluate the response quality on multiple different independent attributes [37, 55, 60], often through multiple independent systems. A drawback with these traditional NLG evaluation approaches is that they are typically bespoke towards particular tasks and attributes and therefore not easily extendible to new domains.

LLM-Based NLG Evaluation: Given the current impressive instruction-following [42, 11] and emergent capabilities of LLMs such as GPT-4 [1] and open-sourced variants [11, 46], recent works have studied methods of leveraging these LLMs for general zero-shot NLG evaluation. Methods include GPTScore [18], which computes the LLM likelihood of generating the response, and LLM-as-a-judge approaches [59], which either prompt models to provide independent scores on the quality of responses [49, 24, 29] or use pairwise comparisons to determine which of two responses are better [45, 32]. These methods have shown to not only work effectively for a range of tasks and datasets, but also yield performance that is competitive, if not better, than traditional bespoke solutions [32].

LLM Comparative Assessment: Various recent papers have used pairwise LLM comparative assessment for ranking texts: [32] demonstrated that for moderate-sized LLMs, LLM comparative assessment outperforms LLM scoring and various bespoke baselines. They compute the win-ratio using all N(N-1) comparisons and further consider using a subset of comparisons, albeit with significant performance degradation. Further, [45] leveraged pairwise comparisons for retrieving relevant sources for a query with methods using all comparisons, as well as sorting-based algorithms (though assuming transitivity). [44] applied comparative assessment for dialogue evaluation, computing the average probability over a randomly sampled set of comparisons as the score quality. They also

adapted the model through supervised training on labelled pairwise preferences. [30] demonstrated limitations of calibration in aligning LLM scoring approaches with human judgements, though considered pairwise comparisons as a promising solution. They introduced PAirwise-preference Search (PAIRS), which is a variant of the merge sort algorithm, although using LLM comparisons.

Comparisons to Scores: Although LLMs have only recently been used as pairwise evaluators, the problem of ranking a set of candidates from a set of pairwise comparisons arises in many different contexts, such as sports and games [3, 12], information retrieval [7, 28] and social studies [36, 33]. Arguably, the most widely used parametric model is the Bradley-Terry model [5], which uses the outcomes of events and defines the win probabilities in terms of the difference between the latent scores of the compared items. The latent scores are deduced by maximizing the likelihood of the observed pairwise comparison data, with various works discussing algorithms that converge to the solution [14, 13, 8]. Additionally, [10] investigated predicting the full ranking under the Bradley-Terry-Luce model [34], while TrueSkill [20, 38], extended the Bradley-Terry model to incorporate uncertainties in player skills (in a sports context) under a Bayesian framework.

Product of Experts: Products of Experts (PoE) [21, 51] combines a number of individual models (the experts) by taking their product and normalizing the result. They are typically used to model complex high-dimensional distributions, done by breaking them down as a product of simpler distributions that each model a different subset of dimensions [56, 53, 47, 26, 22]. In [56], several different probabilistic acoustic models are multiplied with each other and trained jointly under a PoE framework to generate a stronger overall system. Meanwhile, the works of [53, 47, 26, 22] approximate a high-dimensional joint distribution into a product of univariate or lower-dimensional 'experts'. Furthermore, while any choice can be made for the individual expert, the works of [52, 19] show that using the Gaussian expert leads to closed-form expressions for the joint distribution, simplifying the modeling process.

3 A Product of Experts Perspective of Comparative Assessment

3.1 Task Definition

Let $x_{1:N} \in \mathcal{X}$ be a set of N candidate texts and $s_{1:N} \in \mathbb{R}$ the scores of the texts for a particular assessed attribute. Given a set of K pairwise comparisons, $C_{1:K}$, the objective is to determine a predicted set of scores, $\hat{s}_{1:N}$, that are close to the true scores, $s_{1:N}^*$.

3.2 The Bradley–Terry Model

For traditional comparative assessment set-ups, outcomes are usually discrete and either binary (win/loss) or ternary (win/draw/loss). One standard approach of going from a set of discrete comparisons $C_{1:K}$ to predicted scores $\hat{s}_{1:N}$ is the Bradley–Terry model [5, 57]. Assuming each comparison C_k is of the form (i, j, y_{ij}) , where $y_{ij} \in \{0, 1\}$ represents the binary outcome of whether x_i is better than x_j , one can adopt a probabilistic binomial model where the probability of victory depends solely on the difference of scores, $P(y_{ij}|s_i-s_j) = \sigma(s_i-s_j)$. The most popular form is the sigmoid function, $\sigma(x) = 1/(1 + e^{-x})$. The Bradley-Terry model treats the scores as parameters of the model, and aims to maximize the likelihood of the observations,

$$\hat{s}_{1:N} = \operatorname*{arg\,max}_{s_{1:N}} \mathsf{P}(\mathcal{C}_{1:K}|s_{1:N}) = \operatorname*{arg\,max}_{s_{1:N}} \prod_{i,j \in \mathcal{C}_{1:K}} \sigma(s_i - s_j)^{y_{ij}} (1 - \sigma(s_i - s_j))^{1 - y_{ij}}$$
(1)

Although no closed-form solution exists, Zermello's algorithm [57] can be used to iterate the solution until convergence is reached. Furthermore, while Zermello's algorithm is known to be slow to converge [15, 23], later improvements have demonstrated faster convergence rates [41].

3.3 A Product of Expert Perspective

A Product of Experts (PoE) [21, 51] combines the information gained from many individual models (the experts) by taking their product and normalizing the result. In this work, we explore reformulating the scores as a PoE. One may consider the information gained from each comparison as independent experts, which enables the probability of a set of scores to be written in the form of a PoE:

$$\mathbf{p}(s_{1:N}|\mathcal{C}_{1:K}) = \frac{1}{Z} \prod_{i,j \in \mathcal{C}_{1:K}} \mathbf{p}(s_i - s_j|C_k)$$
(2)

Each expert therefore models the distribution of the score difference given the observations and provides flexibility in the choice of the experts. For LLM comparative assessment, as opposed to traditional binary comparative decisions, one has access to richer information including the associated probability of the decision. Each comparison can therefore be extended to be of the form (i, j, p_{ij}) , where $p_{ij} = P_{lm}(y_i > y_j | x_i, x_j)$ is the associated LLM probability of the comparative decision. Each expert can be conditioned on the observed LLM probability such that $p(s_i - s_j | C_k) = p(s_i - s_j | p_{ij})$. Inspired by the form of the Bradley-Terry Model, we propose to extend Equation 1 to a soft form and consider this as the conditional distribution of the scores,

$$\mathbf{p}(s_i - s_j | p_{ij}) = \frac{1}{Z_{ij}} \sigma(s_i - s_j)^{p_{ij}} (1 - \sigma(s_i - s_j))^{1 - p_{ij}}$$
(3)

Defined within the range $0 < p_{ij} < 1$, where $Z_{ij} = \pi/\sin(p_{ij}\pi)$ is a normalization constant to ensure a valid probability density function. However, the form is not restricted to sigmoid-based modeling. One can alternatively select any other family of probability distributions and run gradient-based optimization approaches to find the maximum-likelihood solution. One option for the probability densities of the experts is the Gaussian distribution, which has favorable properties such as a closedform solution.

3.4 Properties of Gaussian Experts

Having Gaussian experts yields convenient properties in the PoE framework, such as a closed-form expression for the solution [56]. If the underlying distribution is assumed to be Gaussian with the mean $f_{\mu}(p_{ij})$ and variance $f_{\sigma}(p_{ij})$ only dependent on the probability such that $p(s_i - s_j | p_{ij}) = \mathcal{N}(s_i - s_j; f_{\mu}(p_{ij}), f_{\sigma}(p_{ij}))$, then by representing the scores in vector form, $\mathbf{s} = [s_{1:N}]$, one can express the distribution as,

$$p(\mathbf{Ws}|\mathcal{C}_{1:K}) = \mathcal{N}\left(\mathbf{Ws}; \boldsymbol{\mu}, \operatorname{diag}(\boldsymbol{\sigma}^2)\right)$$
(4)

Where $\mathbf{W} \in \mathbb{R}^{K \times N}$ is a matrix representing the set of comparisons, such that for the k^{th} comparison between *i* and *j* $\mathbf{W}_{ki} = 1$, $\mathbf{W}_{kj} = -1$, and $\mathbf{W}_{km} = 0 \quad \forall m \neq i, j, s$ is the N-dimensional column vector of $s_{1:N}$, $\boldsymbol{\mu} \in \mathbb{R}^{K}$ is a vector of the means and $\boldsymbol{\sigma}^2 \in \mathbb{R}^{K}$ equivalently represents the variances,

$$\boldsymbol{\mu} = [f_{\mu}(p_{ij}^{(1)}), f_{\mu}(p_{ij}^{(2)}), \dots f_{\mu}(p_{ij}^{(K)})]^{\mathsf{T}} \qquad \boldsymbol{\sigma}^{2} = [f_{\sigma}(p_{ij}^{(1)}), f_{\sigma}(p_{ij}^{(2)}), \dots f_{\sigma}(p_{ij}^{(K)})]^{\mathsf{T}}$$
(5)

The matrix \mathbf{W} is not full rank since any shift of the scores s will yield an equivalent output. To address this, an additional expert on the first element can be added such that,

$$\mathbf{p}(s_1|\mathcal{C}_0) = \mathcal{N}(0, \sigma_0^2) \tag{6}$$

Prepending an extra row to all of \mathbf{W} , $\boldsymbol{\mu}$ and $\boldsymbol{\sigma}^2$, yielding $\mathbf{\tilde{W}}$, $\boldsymbol{\tilde{\mu}}$ and $\boldsymbol{\tilde{\sigma}}^2$ respectively (as shown in Appendix A.1). The distribution takes a similar form, $p(\mathbf{\tilde{W}s}|\mathcal{C}_{1:K}) = \mathcal{N}(\mathbf{\tilde{W}s}; \boldsymbol{\tilde{\mu}}, \text{diag}(\boldsymbol{\tilde{\sigma}}^2))$, which can be rearranged (shown in Appendix A.4) to provide the probability for a given set of scores,

$$\mathbf{p}(s_{1:N}|C_{1:K}) = \mathcal{N}\left(\mathbf{s}; (\tilde{\mathbf{W}}^{\mathsf{T}} \tilde{\mathbf{\Sigma}}^{-1} \tilde{\mathbf{W}})^{-1} \tilde{\mathbf{W}} \tilde{\mathbf{\Sigma}}^{-1} \tilde{\boldsymbol{\mu}}, (\tilde{\mathbf{W}}^{\mathsf{T}} \tilde{\mathbf{\Sigma}}^{-1} \tilde{\mathbf{W}})^{-1}\right)$$
(7)

where $\tilde{\Sigma} = \text{diag}(\tilde{\sigma}^2)$, yielding the expression of the maximum probability solution, $\hat{s}_{1:N}$,

$$\hat{\mathbf{s}} = \operatorname*{arg\,max}_{s_{1:N}} \mathbf{p}(s_{1:N} | \mathcal{C}_{1:K}) = (\tilde{\mathbf{W}}^{\mathsf{T}} \tilde{\boldsymbol{\Sigma}}^{-1} \tilde{\mathbf{W}})^{-1} \tilde{\mathbf{W}} \tilde{\boldsymbol{\Sigma}}^{-1} \tilde{\boldsymbol{\mu}}$$
(8)

However, a drawback with the Gaussian Expert is that knowing $\tilde{\mu}$ and $\tilde{\sigma}^2$ requires knowledge of both $f_{\mu}(p)$ and $f_{\sigma}(p)$ for all 0 . This is not available without a large quantity of human-annotated NLG assessment data for the task and model at hand, making the approach impractical for zero-shot applications.

3.5 Further Gaussian Assumptions

To enable a practical solution applicable in zero-shot settings, one can make two assumptions on the Gaussian experts, assumption 1) that the variance is constant regardless of the predicted probability $f_{\sigma}(p) = \sigma^2$, and assumption 2) that the mean scales linearly with the probability $f_{\mu}(p) = \alpha \cdot (p - \beta)$. This simplifies the solution,

$$\hat{\mathbf{s}} = \alpha \cdot (\tilde{\mathbf{W}}^{\mathsf{T}} \tilde{\mathbf{W}})^{-1} \tilde{\mathbf{W}} \tilde{\boldsymbol{\mu}}$$
(9)

where $\tilde{\mu}^{\mathsf{T}} = [0, p_{ij}^{(1)} - \beta, ..., p_{ij}^{(K)} - \beta]$. Note that one can set $\beta = 0.5$, since when inputting texts of equal quality into an unbiased system, one would expect an average output probability of 0.5. Further, the value of α is insignificant as it only determines the relative spacing and only influences the subjective scale used to score the texts.

3.6 Optimal Set of Comparisons

The previous theory detailed how to determine the predicted scores $\hat{s}_{1:N}$ given a set of observed comparisons $C_{1:K}$. As an extension, one may also consider how one can select the optimal set of comparisons to gain as much information from a fixed number of comparisons. Under the Gaussian model, the probability of the most likely set of scores is given as,

$$\mathbf{p}(\hat{s}_{1:N}|\mathcal{C}_{1:K}) = \frac{\sqrt{\det(\tilde{\mathbf{W}}^{\mathsf{T}}\tilde{\mathbf{W}})}}{(2\pi\sigma^2)^{N/2}}$$
(10)

Therefore for a fixed number of comparisons K, one may aim to find the comparison matrix $\tilde{\mathbf{W}}^*$ that minimizes the uncertainty,

$$\widetilde{\mathbf{W}}^* = \arg\max_{\widetilde{\mathbf{W}}} p(\hat{s}_{1:N} | \mathcal{C}_{1:K}) \equiv \arg\max_{\widetilde{\mathbf{W}}} \det(\widetilde{\mathbf{W}}^\mathsf{T} \widetilde{\mathbf{W}}) \tag{11}$$

This can be approximated through an iterative greedy search. Assume that $\tilde{\mathbf{W}}^{(k)*}$ is the optimal comparison matrix using k comparisons. Considering an additional comparison (i, j) is equivalent to adding an extra row $\mathbf{r} \in \mathbb{R}^N$ where $\mathbf{r}_i = 1$, $\mathbf{r}_j = -1$ and $\mathbf{r}_l = 0 \quad \forall l \neq i, j$. By noting that,

$$\det\left([\tilde{\mathbf{W}};\mathbf{r}]^{\mathsf{T}}[\tilde{\mathbf{W}};\mathbf{r}]\right) = \det(\tilde{\mathbf{W}}^{\mathsf{T}}\tilde{\mathbf{W}} + \mathbf{r}^{\mathsf{T}}\mathbf{r}) = \det(\tilde{\mathbf{W}}^{\mathsf{T}}\tilde{\mathbf{W}})(1 + \mathbf{r}^{\mathsf{T}}(\tilde{\mathbf{W}}^{\mathsf{T}}\tilde{\mathbf{W}})^{-1}\mathbf{r})$$
(12)

Given $\tilde{\mathbf{W}}^{(k)*}$ and $\mathbf{A}^{(k)*} = (\tilde{\mathbf{W}}^{(k)*} \tilde{\mathbf{W}}^{(k)*})^{-1}$, the next optimal comparison (\hat{i}, \hat{j}) can be calculated,

$$\hat{i}, \hat{j} = \operatorname*{arg\,max}_{i,j} \mathbf{A}_{ii}^{(k)*} + \mathbf{A}_{jj}^{(k)*} - 2 \cdot \mathbf{A}_{ij}^{(k)*}$$
(13)

Note the inverse matrix $\mathbf{A}^{(k+1)*}$ can be updated from $\mathbf{A}^{(k)*}$ in O(N) as shown in Appendix A.5.

4 Experimental Setup

4.1 Datasets

To determine whether the product of expert approach works for real-world tasks, we consider a range of NLG evaluation datasets which have available ground-truth scores. For summary evaluation we use **SummEval** [17], a dataset of 100 articles each with 16 machine-generated summaries evaluated on coherency (COH), consistency (CON), fluency (FLU), and relevancy (REL). For dialogue response generation we use **TopicalChat** [37], a dataset of 60 dialogue contexts with six responses per context assessed on coherency (COH), continuity (CNT), engagingness (ENG), and naturalness (NAT). We further consider question difficulty ranking and use **CMCQRD** [40], a dataset with 658 multiple choice reading comprehension questions, each annotated with perceived question difficulty. For CMCQRD, we compare question difficulty across all 658 questions.

4.2 Methodology

Base Large Language Models Two different model families are used as judge LLMs for Summeval and TopicalChat: FlanT5 (3B, 11B) [11] and Llama2-chat (7B, 13B) [46]. For CMCQRD, ChatGPT is used as the base judge-LLM. Although ChatGPT is accessible only by API access, it returns the logits for the top 20 tokens and therefore can be used to get implicit confidence in its decisions.

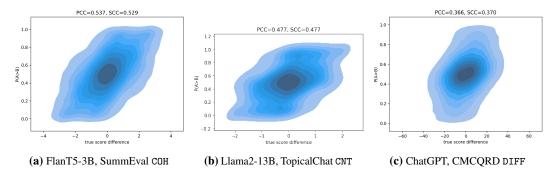
LLM Pairwise Probability Calculation To get the model probability associated with a pairwise comparison, we follow [32] and take the ratio of the label word LLM probability, e.g. P(A)/(P(A) + P(B)). Since LLMs have inconsistencies and are prone to exhibiting positional bias [59, 9, 31], for each comparison, we consider both orderings and then take the average probability. This means that each comparison takes two LLM calls to ensure that $p_{ij} = 1 - p_{ji}$, eliminating positional bias.

Comparison Selection When considering comparative assessment with a subset of comparisons, the default setting takes a randomly drawn set of comparisons where each comparison is equally likely to be drawn. Let K denote the total number of comparisons made for a particular set of candidates. For a set of inputs $x_{1:N}$ and randomly select K unique pairs (x_i, x_j) to be judged by the LLM, ensuring that each text x_i is involved in at least one comparison. Experiments begin with K = N comparisons and is incremented to the full set of comparisons, $K = N \cdot (N-1)/2$.

Scoring Methods Several different methods of mapping a set of pairwise comparisons to scores are considered in this paper, which can be categorized into binary decision-based or probability-based. For the methods where only binary outcomes of the comparisons are used, our first baseline is the **win-ratio** which calculates the number of comparisons won as the quality score, as used in [45, 32]. The second baseline is the Bradley-Terry model, **BT**, [5], where the solution is found by Zermelo [57] with a convergence threshold of e^{-4} . Since any candidate that wins/loses all games will have an infinite score, a prior of 1/(N-1) wins is added to each selected comparison. For the methods that leverage the LLM probabilities, the baseline is the average probability **avg-prob** of a text in all its comparisons, as used in [44, 39]. To better leverage the probabilistic information, our paper proposes to decompose the probability into a product of experts. We propose two variants; 1) **PoE-BT** which uses a variant of the Bradley-Terry model extended to soft probabilities (Equation 3), optimized using gradient descent and 2) **PoE-g** which uses the Gaussian expert (Equation 35) with the linear mean and constant variance assumptions described in Section 3. Lastly, the final method is **PoE-g-hard**, which applies the POE-gaussian framework, however, using hard binary decisions and not the soft probabilities.

Evaluation For SummEval and TopicalChat, the summary-level Spearman score is used as the assessment metric. For each context, we do pairwise comparisons using the LLM on the full set of N(N-1)/2 comparisons. We then simulate using a subset of comparisons by randomly selecting K of these outcomes. This process is repeated 100 times for a particular number of total comparisons, K, and we calculate both the mean and standard deviation of performance over the entire dataset. Equivalent results for Pearson are provided in Appendix C.

5 Results



5.1 Data Analysis

Figure 1: Joint distribution of the LLM probabilities and true scores.

In the POE framework, each expert models the distribution $p(s_i - s_j | p_{ij})$. To determine a suitable form of the expert, and whether the Gaussian and/or the extended Bradley-Terry experts are sensible assumptions, Figure 1 displays the joint bivariate distribution between the true score difference $s_i - s_j$ and the observed probability p_{ij} . For a particular LLM, all comparisons over all the contexts of the dataset are assessed. The frequency count of the LLM probability and true score difference (calculated using the gold-standard annotator labels) is then plotted. The plots illustrate a clear correlation between the probabilities and score difference, implying that considerable scoring information can be gained from leveraging probabilities and decisions. However, the mapping is not deterministic, and there is considerable noise present. Empirically, The distributions appear to be well approximated by Gaussian distributions, implying that the conditional distributions will also be well-modeled by Gaussian distributions (with further plots shown in the Appendix).

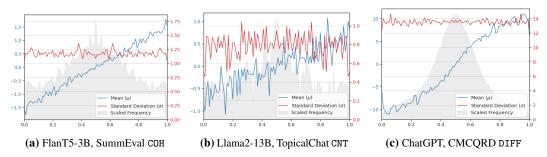


Figure 2: Expected score difference and variance given the LLM probability.

We further analyze the relationship between the LLM probability p and the expected score difference, $\delta(p) = E_{p_{ij}}[s_i - s_j \mid |p_{ij} - p| < \epsilon]$. Figure 2 demonstrates that 1) the probability is quite linearly correlated with the expected score difference; and 2) the variance across all score distributions given the probability is quite constant. Therefore the Gaussian assumptions discussed in Section 3.5 appear to be reasonable. Note that TopicalChat is a smaller dataset (with 1800 total comparisons) and hence has more observed noise.

system	$K \mid$ win-ratio	ВT	PoF-g-bar

Efficient Comparative Assessment

5.2

system	$K \mid$ win-ratio	BT	PoE-g-hard	avg-prob	PoE-BT	PoE-g
Flant5-3B	$\begin{array}{c ccccccccccccccccccccccccccccccccccc$	$\begin{array}{c} 36.6{\pm}0.6 \\ 43.6{\pm}0.0 \end{array}$	$\begin{array}{c} 34.9{\pm}0.7\\ 43.4{\pm}0.0\end{array}$	$\begin{array}{ c c c c c c c c c c c c c c c c c c c$	$\begin{array}{c} 42.7{\pm}0.4 \\ 44.2{\pm}0.0 \end{array}$	${}^{42.4\pm0.4}_{44.3\pm0.0}$
Flant5-11B	$\begin{array}{c c c} 24 & 31.2 \pm 0.8 \\ 120 & 40.0 \pm 0.0 \end{array}$	$\begin{array}{c} 33.4{\pm}0.7 \\ 40.0{\pm}0.0 \end{array}$	32.0 ± 0.7 39.7 ± 0.0	$\begin{array}{ c c c c c c c c c c c c c c c c c c c$	${}^{38.4\pm0.4}_{40.5\pm0.0}$	${}^{38.4\pm0.4}_{40.5\pm0.0}$
Llama2-7B	$\begin{array}{c c c} 24 & 21.6 \pm 0.8 \\ 120 & 27.8 \pm 0.0 \end{array}$	$23.4{\pm}0.7 \\ 27.9{\pm}0.0$	22.5 ± 0.7 27.6 ± 0.0	$\begin{array}{ c c c c c c c c c c c c c c c c c c c$	$26.8{\pm}0.5 \\ 28.4{\pm}0.0$	$26.6{\pm}0.5 \\ 28.4{\pm}0.0$
Llama2-13B	$\begin{array}{c ccccccccccccccccccccccccccccccccccc$	$\begin{array}{c} 33.1{\pm}0.7\\ 39.3{\pm}0.0\end{array}$	31.6 ± 0.7 39.2 ± 0.0	$\begin{array}{ c c c c c c c c c c c c c c c c c c c$	$\begin{array}{c} 37.7{\pm}0.4\\ 39.3{\pm}0.0\end{array}$	$37.3 \pm 0.4 \\ 39.3 \pm 0.0$

Table 1: Spearman correlations for SummEval, averaged over all attributes (COH, CON, FLU, REL). K is the number of balanced comparisons made, where K = 120 is the full set of comparisons.

In this Section, we investigate whether using our Product of Experts framework enables the effective use of the soft-LLM probability information for better performance in efficient settings when using fewer LLM calls. Table 1 presents the Spearman rank correlation coefficient averaged over all contexts of SummEval and scoring attributes, when considering various base LLMs. The following observations can be made:

Average probability is superior to win-ratio in efficient settings When considering the full set of comparisons (K = 120) the performance of average probability is observed to only be marginally better than using win-ratio (within 1 SCC). However, when using 20% of the comparisons (K = 24) the average probability yields significant gains of 3-4 SCC. This highlights that especially in scenarios when only a subset of comparisons are being made, leveraging the soft probabilistic information can be very useful to minimize the performance degradation.

The PoE solution yields larger gains in efficient settings Even when considering the hard-decisions, for K = 24 both the Bradley-Terry model (BT) and the PoE Gaussian with hard decisions (PoE-g-hard) have mild performance gains over the win-ratio. However, the real benefits come when considering the PoE perspective with the soft-probabilities, with both POE-BT and PoE-g significantly outperforming the average probability. With these methods, when using only 20% of the comparisons, one can achieve performance very close to when using the full comparison set (within 1-2 SCC) which would otherwise have had large degradations when using the naive win-ratio (up to 10 SCC). The findings are general and hold across the different SummEval attributes and models (equivalent tables for TopicalChat are provided in Appendix C.2 where similar trends are seen).

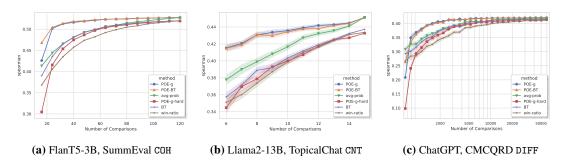


Figure 3: Efficiency curves when sweeping K, the number of comparisons per context, with 95% confidence intervals over 100 samples per K.

Both Gaussian PoE and BT PoE result in similar performing solutions Note that when using full-comparisons, the Gaussian PoE solution can be shown to be equivalent to the average win-ratio (with the proof in Appendix A.3) however the optimized BT PoE approach will lead to a different solution. Nonetheless, the performance for both PoE-BT and PoE-g are very comparable for most models/datasets, in both the hard and soft set-ups. The Gaussian solution has the benefit of having a convenient closed form solution, while the PoE-BT has to be solved with gradient based optimization (with Zermelo no longer applicable). PoE-BT does achieve marginally better in several set-ups, although within the standard deviation ranges.

Convergence rates The results in Table 1 showed performance for the arbitrary chosen operating point of K = 24. Figure 3 shows the performance for a few selected models and attributes while sweeping K from K = N to the full set of comparisons, K = N(N-1)/2. The curves show that the performance improves smoothly with increasing number of comparisons, with the convergence rates considerably better with the PoE methods. Further plots for other models/tasks are provided in Appendix C.3.

Performance gains are most significant for large N CMCQRD is a dataset with 658 sample texts, which therefore requires over 200,000 comparisons when considering all of them. Figure 5f, which uses a log x-axis, shows that PoE-gaussian reaches the solution with as few as 2000 comparisons, significantly faster than the other baseline methods which require orders of magnitude more comparisons.

system	method	win-ratio	avg-prob	PoE-BT	PoE-g
Flant5-3B	random optimal	$\begin{vmatrix} 34.1 \pm 0.8 \\ 36.0 \pm 0.6 \end{vmatrix}$	$38.4{\pm}0.6$ $39.3{\pm}0.6$	$^{42.7\pm0.4}_{43.2\pm0.4}$	$42.4 \pm 0.4 \\ 42.9 \pm 0.3$
Flant5-11B	random optimal	$\begin{vmatrix} 31.2 \pm 0.8 \\ 33.1 \pm 0.6 \end{vmatrix}$	34.7 ± 0.7 35.7 ± 0.7	38.4 ± 0.4 39.2 ± 0.4	$38.4{\pm}0.4$ $39.0{\pm}0.4$
Llama2-7B	random optimal	$\begin{array}{c c} 21.6 \pm 0.8 \\ 23.0 \pm 0.8 \end{array}$	24.0 ± 0.7 24.5 ± 0.6	26.8 ± 0.5 27.3 ± 0.4	26.6 ± 0.5 27.2 ± 0.4
Llama2-13B	random optimal	$\begin{vmatrix} 30.8 \pm 0.7 \\ 32.4 \pm 0.7 \end{vmatrix}$	33.7 ± 0.6 34.6 ± 0.6	37.7 ± 0.4 38.2 ± 0.3	37.3±0.4 38.0±0.4



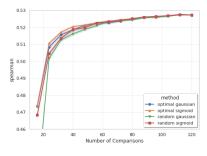


Table 2: SummEval Spearman correlations when using the greedy optimal set of comparisons, for K = 24.

Figure 4: FlanT5-3B, SummEval COH

The previous Section considered the set-up where the comparisons were randomly selected from all possible comparisons. An alternative would be to select a set of comparisons that maximizes the information gained from a fixed number of comparisons. Section 3.6 discusses how under the Gaussian-POE, this can be achieved with a practical greedy approximation. Table 2 shows that at the operating point of K = 24, one can gain further performance boosts by selecting the comparisons, with the average performance of the probabilistic PoE approaches consistently increasing by 0.5 - 0.7 for all approaches, at no extra LLM cost. Further, although the theory was derived using the Gaussian assumptions, the performance boosts are observed across all the different methods, and are more significant when considering the win-ratio. Lastly, Figure 4 shows that the performance gains are

significant when few comparisons are made, but as the number of comparison grows, the performance difference between random and optimal selection is negligible.

6 Conclusions

Comparative assessment using LLMs has been demonstrated to be effective for text assessment. This paper investigates framing the scoring process within a Product of Experts framework, where the comparison information (including model confidence) can be easily combined to determine a set of scores that effectively capture text quality. This enables comparative assessment to not suffer from the $O(N^2)$ complexity, as now only a subset of the possible comparisons can be used to predict scores that are similarly as accurate as those from the full set of comparisons. Further, using Gaussian experts yields a closed-form solution and provides a basis for deriving a greedy-optimal set of comparisons. The paper demonstrated the effectiveness of the approach on multiple different standard NLG evaluation datasets, such as SummEval and TopicalChat, as well as for question difficulty ranking with N > 500, which led to substantial computational savings against standard methods.

Acknowledgements

The research in this paper was supported by Cambridge University Press & Assessment (CUP&A), a department of The Chancellor, Masters, and Scholars of the University of Cambridge. This work was also supported by the Gates Cambridge Trust (grant OPP1144 from the Bill & Melinda Gates Foundation) and EPSRC (The Engineering and Physical Sciences Research Council) Doctoral Training Partnership (DTP) PhD studentship.

References

- Josh Achiam, Steven Adler, Sandhini Agarwal, Lama Ahmad, Ilge Akkaya, Florencia Leoni Aleman, Diogo Almeida, Janko Altenschmidt, Sam Altman, Shyamal Anadkat, et al. "Gpt-4 technical report". In: arXiv preprint arXiv:2303.08774 (2023).
- [2] Satanjeev Banerjee and Alon Lavie. "METEOR: An automatic metric for MT evaluation with improved correlation with human judgments". In: *Proceedings of the acl workshop on intrinsic and extrinsic evaluation measures for machine translation and/or summarization*. 2005, pp. 65–72.
- [3] David Beaudoin and Tim Swartz. "A computationally intensive ranking system for paired comparison data". In: *Operations Research Perspectives* 5 (2018), pp. 105–112.
- [4] Stephen P Boyd and Lieven Vandenberghe. Convex optimization. Cambridge university press, 2004.
- [5] Ralph Allan Bradley and Milton E Terry. "Rank analysis of incomplete block designs: I. The method of paired comparisons". In: *Biometrika* 39.3/4 (1952), pp. 324–345.
- [6] Tom Brown, Benjamin Mann, Nick Ryder, Melanie Subbiah, Jared D Kaplan, Prafulla Dhariwal, Arvind Neelakantan, Pranav Shyam, Girish Sastry, Amanda Askell, et al. "Language models are few-shot learners". In: Advances in neural information processing systems 33 (2020), pp. 1877–1901.
- [7] Zhe Cao, Tao Qin, Tie-Yan Liu, Ming-Feng Tsai, and Hang Li. "Learning to rank: from pairwise approach to listwise approach". In: *Proceedings of the 24th international conference on Machine learning*. 2007, pp. 129–136.
- [8] Manuela Cattelan. "Models for paired comparison data: A review with emphasis on dependent data". In: (2012).
- [9] Guiming Hardy Chen, Shunian Chen, Ziche Liu, Feng Jiang, and Benyou Wang. Humans or LLMs as the Judge? A Study on Judgement Biases. 2024. arXiv: 2402.10669 [cs.CL].
- [10] Pinhan Chen, Chao Gao, and Anderson Y Zhang. "Optimal full ranking from pairwise comparisons". In: *The Annals of Statistics* 50.3 (2022), pp. 1775–1805.
- [11] Hyung Won Chung, Le Hou, Shayne Longpre, Barret Zoph, Yi Tay, William Fedus, Yunxuan Li, Xuezhi Wang, Mostafa Dehghani, Siddhartha Brahma, et al. "Scaling instruction-finetuned language models". In: arXiv preprint arXiv:2210.11416 (2022).
- [12] László Csató. "Ranking by pairwise comparisons for Swiss-system tournaments". In: Central European Journal of Operations Research 21 (2013), pp. 783–803.
- [13] Herbert Aron David. The method of paired comparisons. Vol. 12. London, 1963.
- [14] Roger R Davidson and Peter H Farquhar. "A bibliography on the method of paired comparisons". In: *Biometrics* (1976), pp. 241–252.

- [15] Otto Dykstra. "A Note on the Rank Analysis of Incomplete Block Designs–Applications Beyond the Scope of Existing Tables". In: *Biometrics* 12.3 (1956), pp. 301–306.
- [16] Nouha Dziri, Ehsan Kamalloo, Kory Mathewson, and Osmar R Zaiane. "Evaluating Coherence in Dialogue Systems using Entailment". In: Proceedings of the 2019 Conference of the North American Chapter of the Association for Computational Linguistics: Human Language Technologies, Volume 1 (Long and Short Papers). 2019, pp. 3806–3812.
- [17] Alexander R Fabbri, Wojciech Kryściński, Bryan McCann, Caiming Xiong, Richard Socher, and Dragomir Radev. "Summeval: Re-evaluating summarization evaluation". In: *Transactions of the Association for Computational Linguistics* 9 (2021), pp. 391–409.
- [18] Jinlan Fu, See-Kiong Ng, Zhengbao Jiang, and Pengfei Liu. "Gptscore: Evaluate as you desire". In: arXiv preprint arXiv:2302.04166 (2023).
- [19] M.J.F. Gales and S.S. Airey. "Product of Gaussians for speech recognition". In: Computer Speech & Language 20.1 (2006), pp. 22–40. ISSN: 0885-2308. DOI: https://doi.org/10.1016/j.csl.2004. 12.002. URL: https://www.sciencedirect.com/science/article/pii/S0885230804000786.
- [20] Ralf Herbrich, Tom Minka, and Thore Graepel. "TrueSkill™: a Bayesian skill rating system". In: *Advances in neural information processing systems* 19 (2006).
- [21] Geoffrey E. Hinton. "Products of experts". In: Artificial Neural Networks, 1999. ICANN 99. Ninth International Conference on (Conf. Publ. No. 470). Vol. 1. IET. 1999, pp. 1–6.
- [22] Xun Huang, Arun Mallya, Ting-Chun Wang, and Ming-Yu Liu. "Multimodal Conditional Image Synthesis with Product-of-Experts GANs". In: *Computer Vision – ECCV 2022: 17th European Conference, Tel Aviv, Israel, October 23–27, 2022, Proceedings, Part XVI.* <conf-loc content-type="InPerson">Tel Aviv, Israel</conf-loc>: Springer-Verlag, 2022, pp. 91–109. ISBN: 978-3-031-19786-4. DOI: 10.1007/978-3-031-19787-1_6. URL: https://doi.org/10.1007/978-3-031-19787-1_6.
- [23] David R Hunter. "MM algorithms for generalized Bradley-Terry models". In: *The annals of statistics* 32.1 (2004), pp. 384–406.
- [24] Tom Kocmi and Christian Federmann. "Large language models are state-of-the-art evaluators of translation quality". In: *arXiv preprint arXiv:2302.14520* (2023).
- [25] Wojciech Kryściński, Bryan McCann, Caiming Xiong, and Richard Socher. "Evaluating the Factual Consistency of Abstractive Text Summarization". In: *Proceedings of the 2020 Conference on Empirical Methods in Natural Language Processing (EMNLP)*. 2020, pp. 9332–9346.
- [26] Svetlana Kutuzova, Oswin Krause, Douglas McCloskey, Mads Nielsen, and Christian Igel. "Multimodal variational autoencoders for semi-supervised learning: In defense of product-of-experts". In: arXiv preprint arXiv:2101.07240 (2021).
- [27] Chin-Yew Lin. "Rouge: A package for automatic evaluation of summaries". In: *Text summarization branches out*. 2004, pp. 74–81.
- [28] Tie-Yan Liu et al. "Learning to rank for information retrieval". In: Foundations and Trends® in Information Retrieval 3.3 (2009), pp. 225–331.
- [29] Yang Liu, Dan Iter, Yichong Xu, Shuohang Wang, Ruochen Xu, and Chenguang Zhu. "G-Eval: NLG Evaluation using Gpt-4 with Better Human Alignment". In: *Proceedings of the 2023 Conference on Empirical Methods in Natural Language Processing*. Ed. by Houda Bouamor, Juan Pino, and Kalika Bali. Singapore: Association for Computational Linguistics, Dec. 2023, pp. 2511–2522. DOI: 10.18653/v1/ 2023.emnlp-main.153. URL: https://aclanthology.org/2023.emnlp-main.153.
- [30] Yinhong Liu, Han Zhou, Zhijiang Guo, Ehsan Shareghi, Ivan Vulić, Anna Korhonen, and Nigel Collier. Aligning with Human Judgement: The Role of Pairwise Preference in Large Language Model Evaluators. 2024. arXiv: 2403.16950 [cs.CL].
- [31] Adian Liusie, Yassir Fathullah, and Mark JF Gales. "Teacher-Student Training for Debiasing: General Permutation Debiasing for Large Language Models". In: *arXiv preprint arXiv:2403.13590* (2024).
- [32] Adian Liusie, Potsawee Manakul, and Mark Gales. "LLM Comparative Assessment: Zero-shot NLG Evaluation through Pairwise Comparisons using Large Language Models". In: Proceedings of the 18th Conference of the European Chapter of the Association for Computational Linguistics (Volume 1: Long Papers). Ed. by Yvette Graham and Matthew Purver. St. Julian's, Malta: Association for Computational Linguistics, Mar. 2024, pp. 139–151. URL: https://aclanthology.org/2024.eacl-long.8.
- [33] Jordan J Louviere, David A Hensher, and Joffre D Swait. *Stated choice methods: analysis and applications*. Cambridge university press, 2000.
- [34] R Duncan Luce. Individual choice behavior: A theoretical analysis. Courier Corporation, 2005.
- [35] Potsawee Manakul, Adian Liusie, and Mark JF Gales. "Mqag: Multiple-choice question answering and generation for assessing information consistency in summarization". In: arXiv preprint arXiv:2301.12307 (2023).
- [36] Charles F Manski. "The structure of random utility models". In: Theory and decision 8.3 (1977), p. 229.

- [37] Shikib Mehri and Maxine Eskenazi. "USR: An Unsupervised and Reference Free Evaluation Metric for Dialog Generation". In: *Proceedings of the 58th Annual Meeting of the Association for Computational Linguistics*. 2020, pp. 681–707.
- [38] Tom Minka, Ryan Cleven, and Yordan Zaykov. "Trueskill 2: An improved bayesian skill rating system". In: *Technical Report* (2018).
- [39] Piotr Molenda, Adian Liusie, and Mark J. F. Gales. *WaterJudge: Quality-Detection Trade-off when Watermarking Large Language Models*. 2024. arXiv: 2403.19548 [cs.CL].
- [40] Andrew Mullooly, Øistein Andersen, Luca Benedetto, Paula Buttery, Andrew Caines, Mark JF Gales, Yasin Karatay, Kate Knill, Adian Liusie, Vatsal Raina, et al. "The Cambridge Multiple-Choice Questions Reading Dataset". In: (2023).
- [41] MEJ Newman. "Efficient computation of rankings from pairwise comparisons". In: *Journal of Machine Learning Research* 24.238 (2023), pp. 1–25.
- [42] Long Ouyang, Jeffrey Wu, Xu Jiang, Diogo Almeida, Carroll Wainwright, Pamela Mishkin, Chong Zhang, Sandhini Agarwal, Katarina Slama, Alex Ray, et al. "Training language models to follow instructions with human feedback". In: Advances in Neural Information Processing Systems 35 (2022), pp. 27730–27744.
- [43] Kishore Papineni, Salim Roukos, Todd Ward, and Wei-Jing Zhu. "Bleu: a method for automatic evaluation of machine translation". In: *Proceedings of the 40th annual meeting of the Association for Computational Linguistics*. 2002, pp. 311–318.
- [44] ChaeHun Park, Minseok Choi, Dohyun Lee, and Jaegul Choo. "PairEval: Open-domain Dialogue Evaluation with Pairwise Comparison". In: *arXiv preprint arXiv:2404.01015* (2024).
- [45] Zhen Qin, Rolf Jagerman, Kai Hui, Honglei Zhuang, Junru Wu, Jiaming Shen, Tianqi Liu, Jialu Liu, Donald Metzler, Xuanhui Wang, et al. "Large Language Models are Effective Text Rankers with Pairwise Ranking Prompting". In: arXiv preprint arXiv:2306.17563 (2023).
- [46] Hugo Touvron, Louis Martin, Kevin Stone, Peter Albert, Amjad Almahairi, Yasmine Babaei, Nikolay Bashlykov, Soumya Batra, Prajjwal Bhargava, Shruti Bhosale, et al. "Llama 2: Open foundation and fine-tuned chat models". In: arXiv preprint arXiv:2307.09288 (2023).
- [47] Ramakrishna Vedantam, Ian Fischer, Jonathan Huang, and Kevin Murphy. "Generative Models of Visually Grounded Imagination". In: International Conference on Learning Representations. 2018. URL: https://openreview.net/forum?id=HkCsm61Rb.
- [48] Alex Wang, Kyunghyun Cho, and Mike Lewis. "Asking and Answering Questions to Evaluate the Factual Consistency of Summaries". In: *Proceedings of the 58th Annual Meeting of the Association for Computational Linguistics*. 2020, pp. 5008–5020.
- [49] Jiaan Wang, Yunlong Liang, Fandong Meng, Haoxiang Shi, Zhixu Li, Jinan Xu, Jianfeng Qu, and Jie Zhou. "Is chatgpt a good nlg evaluator? a preliminary study". In: *arXiv preprint arXiv:2303.04048* (2023).
- [50] Jason Wei, Maarten Bosma, Vincent Zhao, Kelvin Guu, Adams Wei Yu, Brian Lester, Nan Du, Andrew M Dai, and Quoc V Le. "Finetuned Language Models are Zero-Shot Learners". In: *International Conference* on Learning Representations. 2021.
- [51] M. Welling. "Product of experts". In: Scholarpedia 2.10 (2007). revision #137078, p. 3879. DOI: 10. 4249/scholarpedia.3879.
- [52] Christopher Williams, Felix Agakov, and Stephen Felderhof. "Products of Gaussians". In: Advances in Neural Information Processing Systems. Ed. by T. Dietterich, S. Becker, and Z. Ghahramani. Vol. 14. MIT Press, 2001. URL: https://proceedings.neurips.cc/paper_files/paper/2001/file/ 8232e119d8f59aa83050a741631803a6-Paper.pdf.
- [53] Mike Wu and Noah Goodman. "Multimodal Generative Models for Scalable Weakly-Supervised Learning". In: Advances in Neural Information Processing Systems. Ed. by S. Bengio, H. Wallach, H. Larochelle, K. Grauman, N. Cesa-Bianchi, and R. Garnett. Vol. 31. Curran Associates, Inc., 2018. URL: https://proceedings.neurips.cc/paper_files/paper/2018/file/ 1102a326d5f7c9e04fc3c89d0ede88c9-Paper.pdf.
- [54] Zheng Ye, Liucun Lu, Lishan Huang, Liang Lin, and Xiaodan Liang. "Towards Quantifiable Dialogue Coherence Evaluation". In: Proceedings of the 59th Annual Meeting of the Association for Computational Linguistics and the 11th International Joint Conference on Natural Language Processing (Volume 1: Long Papers). 2021, pp. 2718–2729.
- [55] Weizhe Yuan, Graham Neubig, and Pengfei Liu. "Bartscore: Evaluating generated text as text generation". In: Advances in Neural Information Processing Systems 34 (2021), pp. 27263–27277.
- [56] Heiga Zen, Mark JF Gales, Yoshihiko Nankaku, and Keiichi Tokuda. "Product of experts for statistical parametric speech synthesis". In: *IEEE Transactions on Audio, Speech, and Language Processing* 20.3 (2011), pp. 794–805.
- [57] Ernst Zermelo. "Die berechnung der turnier-ergebnisse als ein maximumproblem der wahrscheinlichkeitsrechnung". In: *Mathematische Zeitschrift* 29.1 (1929), pp. 436–460.

- [58] Tianyi Zhang, Varsha Kishore, Felix Wu, Kilian Q Weinberger, and Yoav Artzi. "Bertscore: Evaluating text generation with bert". In: *arXiv preprint arXiv:1904.09675* (2019).
- [59] Lianmin Zheng, Wei-Lin Chiang, Ying Sheng, Siyuan Zhuang, Zhanghao Wu, Yonghao Zhuang, Zi Lin, Zhuohan Li, Dacheng Li, Eric Xing, et al. "Judging LLM-as-a-judge with MT-Bench and Chatbot Arena". In: arXiv preprint arXiv:2306.05685 (2023).
- [60] Ming Zhong, Yang Liu, Da Yin, Yuning Mao, Yizhu Jiao, Pengfei Liu, Chenguang Zhu, Heng Ji, and Jiawei Han. "Towards a Unified Multi-Dimensional Evaluator for Text Generation". In: Proceedings of the 2022 Conference on Empirical Methods in Natural Language Processing. Ed. by Yoav Goldberg, Zornitsa Kozareva, and Yue Zhang. Abu Dhabi, United Arab Emirates: Association for Computational Linguistics, Dec. 2022, pp. 2023–2038. DOI: 10.18653/v1/2022.emnlp-main.131. URL: https://aclanthology.org/2022.emnlp-main.131.

A PoE Perspective of LLM Comparative Assessment: Efficient Scoring from Pairwise Comparisons (Supplementary Material)

Adian Liusie, Vatsal Raina, Yassir Fathullah, Mark J. F. Gales Engineering Department, University of Cambridge {al826, vr311, yf286, mjfg100}@cam.ac.uk

A Additional Product of Expert Theory

A.1 Structure of W Matrix

The paper discussed the comparison matrix $\tilde{\mathbf{W}} \in \mathbb{R}^{K+1 \times N}$, where each row represents the particular comparison being considered. It was discussed how for the k^{th} comparison between i and j, $\mathbf{W}_{ki} = 1$, $\mathbf{W}_{kj} = -1$, and $\mathbf{W}_{km} = 0 \quad \forall m \neq i, j$. Further, an extra row was prepended to \mathbf{W} adding constraints on the first score, forming $\tilde{\mathbf{W}}$ and ensuring the corresponding matrix is not defective. To illustrate the structure of $\tilde{\mathbf{W}}$, consider the case where one has 4 elements $x_{1:4}$ and all possible comparisons are considered,

$$\tilde{\mathbf{W}} = \begin{bmatrix} 1 & 0 & 0 & 0 \\ 1 & -1 & 0 & 0 \\ 1 & 0 & -1 & 0 \\ 1 & 0 & 0 & -1 \\ 0 & 1 & -1 & 0 \\ 0 & 1 & 0 & -1 \\ 0 & 0 & 1 & -1 \end{bmatrix}$$
(14)

A.2 Structure of W^TW Matrix

In the Gaussian-Products of Experts, the variance was shown to be directly related to the matrix $\tilde{\mathbf{W}}^{\mathsf{T}}\tilde{\mathbf{W}}$. For the full comparison case previously considered, this would yield a matrix of the form,

$$\tilde{\mathbf{W}}^{\mathsf{T}}\tilde{\mathbf{W}} = \begin{bmatrix} 4 & -1 & -1 & -1 \\ -1 & 3 & -1 & -1 \\ -1 & -1 & 3 & -1 \\ -1 & -1 & -1 & 3 \end{bmatrix}$$
(15)

Let $\tilde{\mathbf{A}} = \tilde{\mathbf{W}}^{\mathsf{T}} \tilde{\mathbf{W}}$. For any set of selected comparisons, $\tilde{\mathbf{A}}_{ij} = \tilde{\mathbf{w}}_i \cdot \tilde{\mathbf{w}}_j$. Therefore by taking into account the structure of \tilde{W} , it's easily shown that the diagonal elements represent the number of comparisons the element has been involved in, while the off-diagonal elements are -1 if the comparison is made,

$$\tilde{\mathbf{A}}_{kk} = \sum_{i} 1(x_k \in \mathcal{C}_i) \qquad \tilde{\mathbf{A}}_{ij} = \begin{cases} -1 & \text{if } (x_i, x_j) \in \mathcal{C}_K, \\ 0 & \text{otherwise.} \end{cases}$$
(16)

This means that for the full comparison matrix, irrespective of N, the matrix $\tilde{\mathbf{W}}^{\mathsf{T}}\tilde{\mathbf{W}}$ will have the form,

$$\tilde{\mathbf{W}}^{\mathsf{T}}\tilde{\mathbf{W}} = \begin{bmatrix} N & -1 & -1 & \dots & -1 \\ -1 & N-1 & -1 & \dots & -1 \\ -1 & -1 & N-1 & \dots & -1 \\ \vdots & \vdots & \vdots & \ddots & \vdots \\ -1 & -1 & -1 & \dots & N-1 \end{bmatrix}$$
(17)

A.3 Equivalence of Gaussian PoE Solution with Average Probability

Given the structure of $\tilde{\mathbf{W}}^{\mathsf{T}}\tilde{\mathbf{W}}$, when considering the full-comparison set-up, the inverse is given by,

$$\left(\tilde{\mathbf{W}}^{\mathsf{T}} \tilde{\mathbf{W}} \right)^{-1} = \begin{bmatrix} 1 & 1 & 1 & 1 & \dots & 1 \\ 1 & 1 + \frac{2}{N} & 1 + \frac{1}{N} & \dots & 1 + \frac{1}{N} \\ 1 & 1 + \frac{1}{N} & 1 + \frac{2}{N} & \dots & 1 + \frac{1}{N} \\ \vdots & \vdots & \vdots & \ddots & \vdots \\ 1 & 1 + \frac{1}{N} & 1 + \frac{1}{N} & \dots & 1 + \frac{2}{N} \end{bmatrix}$$

$$= \frac{N+1}{N} \begin{bmatrix} 1 & 1 & 1 & \dots & 1 \\ 1 & 1 & 1 & \dots & 1 \\ 1 & 1 & 1 & \dots & 1 \\ \vdots & \vdots & \vdots & \ddots & \vdots \\ 1 & 1 & 1 & \dots & 1 \end{bmatrix} + \frac{1}{2N} \begin{bmatrix} -1 & -1 & -1 & \dots & -1 \\ -1 & 1 & 0 & \dots & 0 \\ -1 & 0 & 1 & \dots & 0 \\ \vdots & \vdots & \vdots & \ddots & \vdots \\ -1 & 0 & 0 & \dots & 1 \end{bmatrix}$$
(19)

For the Gaussian PoE with linear mean and constant Gaussian assumptions, the solution was shown to be of form $\hat{\mathbf{s}} = \alpha \cdot (\tilde{\mathbf{W}}^{\mathsf{T}} \tilde{\mathbf{W}})^{-1} \tilde{\mathbf{W}} \tilde{\boldsymbol{\mu}}$. By noting that $\tilde{\boldsymbol{\mu}}$ represents the LLM probabilities for each comparative decision, we observe that $\tilde{\mathbf{W}} \tilde{\boldsymbol{\mu}}$ simply represents the sum of probabilities for all comparisons that each element has been a part of. Therefore, Equation 19 shows that the solution will be a constant shift of the average probability for any particular sample.

A.4 Form of the PoE Score Distribution

To determine $p(\mathbf{s}|\mathcal{C}_{1:K})$ given $\mathbb{P}(\mathbf{Ws}|\mathcal{C}_{1:K}) = \mathcal{N}(\mathbf{Ws}; \tilde{\boldsymbol{\mu}}, \tilde{\boldsymbol{\Sigma}})$, one can expand the expression and isolate all terms that have an s, yielding,

$$p(\mathbf{Ws}|\mathcal{C}_{1:K}) = \mathcal{N}\left(\mathbf{Ws}; \tilde{\boldsymbol{\mu}}, \tilde{\boldsymbol{\Sigma}}\right)$$
(20)

$$\propto \exp\left(-\frac{1}{2}\left(\mathbf{Ws}-\tilde{\boldsymbol{\mu}}\right)^{\mathsf{T}}\tilde{\boldsymbol{\Sigma}}^{-1}(\mathbf{Ws}-\tilde{\boldsymbol{\mu}})\right)$$
 (21)

$$\propto \exp\left(-\frac{1}{2}\left(\mathbf{s}^{\mathsf{T}}\mathbf{W}^{\mathsf{T}}\tilde{\boldsymbol{\Sigma}}^{-1}\mathbf{W}\mathbf{s}+2\mathbf{s}^{\mathsf{T}}\tilde{\boldsymbol{\Sigma}}^{-1}\mathbf{W}\tilde{\boldsymbol{\mu}}\right)\right)$$
(22)

As the distribution over scores will be Gaussian, $p(\mathbf{s}|C_{1:K}) \sim \mathcal{N}(\mathbf{s}; \boldsymbol{\mu}^*, \boldsymbol{\Sigma}^*)$, one can equate coefficients to derive the form used in the paper,

$$\mathbf{p}(\mathbf{s}|C_{1:K}) = \mathcal{N}\left(\mathbf{s}; (\tilde{\mathbf{W}}^{\mathsf{T}} \tilde{\boldsymbol{\Sigma}}^{-1} \tilde{\mathbf{W}})^{-1} \tilde{\mathbf{W}} \tilde{\boldsymbol{\Sigma}}^{-1} \tilde{\boldsymbol{\mu}} , \ (\tilde{\mathbf{W}}^{\mathsf{T}} \tilde{\boldsymbol{\Sigma}}^{-1} \tilde{\mathbf{W}})^{-1}\right)$$
(23)

A.5 Efficient GreedyOptimal Selection

It was shown that given $\tilde{\mathbf{W}}^{(k)*}$ and $\mathbf{A}^{(k)*} = (\tilde{\mathbf{W}}^{(k)*}^{\mathsf{T}} \tilde{\mathbf{W}}^{(k)*})^{-1}$, the next optimal comparison (\hat{i}, \hat{j}) can be calculated as,

$$\hat{i}, \hat{j} = \operatorname*{arg\,max}_{i,j} \mathbf{A}_{ii}^{(k)*} + \mathbf{A}_{jj}^{(k)*} - 2 \cdot \mathbf{A}_{ij}^{(k)*}$$
(24)

Updating $\tilde{\mathbf{W}}^{(k)*}$ is trivial, since considering an additional comparison (i, j) is equivalent to adding an extra row $\mathbf{r} \in \mathbb{R}^N$ to $\tilde{\mathbf{W}}^{(k)*}$, where $\mathbf{r}_i = 1$, $\mathbf{r}_j = -1$ and $\mathbf{r}_l = 0 \quad \forall l \neq i, j$. Therefore

$$\tilde{\mathbf{W}}^{(k+1)*} = [\tilde{\mathbf{W}}^{(k)*}; \mathbf{r}]$$
(25)

However one can also efficiently update the inverse using the Sherman-Morrison inversion lemma,

$$\mathbf{A}^{(k+1)*} = \left([\tilde{\mathbf{W}}^{(k)*}; \mathbf{r}]^{\mathsf{T}} [\tilde{\mathbf{W}}^{(k)*}; \mathbf{r}] \right)^{-1}$$
(26)

$$= \left(\tilde{\mathbf{W}}^{(k)*}^{\mathsf{T}} \tilde{\mathbf{W}}^{(k)*} + \mathbf{r}^{\mathsf{T}} \mathbf{r} \right)^{-1}$$
(27)

$$= \mathbf{A}^{(k)*} + \frac{\mathbf{A}^{(k)*}\mathbf{r}\mathbf{r}^{\mathsf{T}}\mathbf{A}^{(k)*}}{1 + \mathbf{r}^{\mathsf{T}}\mathbf{A}^{(k)*}\mathbf{r}}$$
(28)

Note that to initialize $\tilde{\mathbf{W}}$, the simplest option would be to use N - 1 comparisons and follow a stripped diagonal matrix, e.g.

$$\tilde{\mathbf{W}} = \begin{bmatrix} 1 & 0 & 0 & 0\\ 1 & -1 & 0 & 0\\ 0 & 1 & -1 & 0\\ 0 & 0 & 1 & -1 \end{bmatrix}$$
(29)

A.6 Gaussian Assumptions under a Biased System

In Section 3.5, it was discussed how one could set the mean of the Gaussian Product-of-Expert model to $f_{\mu}(p) = \alpha \cdot (p - \beta)$, where $\beta = 0.50$ for an unbiased comparative assessment system. However, in a single comparative assessment call where we task the underlying LLM with predicting which candidate is better, the predicted probabilities suffer from positional bias. To accommodate this, one can either permute the options and call the LLM again to eliminate positional bias, or change the modelling structure. The latter can be done by shifting the bias term β according to:

$$\beta = \frac{1}{K} \sum_{i,j \in C_{1:K}} p_{ij} \tag{30}$$

Using this β will allow the Gaussian expert to accommodate for the bias that exists in the outputs of the underlying LLM, without resorting to calling the LLM for both permutations.

B Product of Laplacians

The Product of Experts framework is a simple approach to modelling a high-dimensional distribution by breaking it down into simpler and smaller models, the so-called experts. As observed in Section 3, choosing a Gaussian expert is highly convenient due to the closed-form solution one can obtain. This is particularly desirable for cases with large numbers of candidates and comparisons.

Another valid choice is using the Laplace distribution as an expert:

$$\mathbf{p}(s_i - s_j | p_{ij}) = \mathcal{L}\left(s_i - s_j; f_{\mu}(p_{ij}), f_{\sigma}(p_{ij})\right) = \frac{1}{2f_{\sigma}(p_{ij})} \exp\left(-\frac{|s_i - s_j - f_{\mu}(p_{ij})|}{f_{\sigma}(p_{ij})}\right)$$
(31)

The longer tails of the Laplacian could help it be more robust to outlier or very noisy comparisons that could affect the predicted scores \hat{s} . However unlike the Gaussian, the optimal solution for the Product of Laplacians does not have a closed form.

B.1 Product of Laplacians

The aim is to find the solution to the following problem:

$$\hat{s}_{1:N} = \underset{s_{1:N}}{\operatorname{arg\,max}} p(s_{1:N} | \mathcal{C}_{1:K})$$
(32)

$$= \underset{s_{1:N}}{\arg\max} \prod_{i,j \in \mathcal{C}_{1:K}} \mathsf{p}(s_i - s_j | p_{ij})$$
(33)

$$= \underset{s_{1:N}}{\arg\max} \prod_{i,j \in \mathcal{C}_{1:K}} \frac{1}{2f_{\sigma}(p_{ij})} \exp\left(-\frac{|s_i - s_j - f_{\mu}(p_{ij})|}{f_{\sigma}(p_{ij})}\right)$$
(34)

$$= \underset{s_{1:N}}{\operatorname{arg\,min}} \sum_{i,j \in \mathcal{C}_{1:K}} \frac{|s_i - s_j - f_{\mu}(p_{ij})|}{f_{\sigma}(p_{ij})}$$
(35)

While Equation 35 is a non-linear optimization problem, we can introduce a new set of parameters $\eta \ge 0$ to recast this as a Linear Program [4]. Let:

$$\frac{|s_i - s_j - f_\mu(p_{ij})|}{f_\sigma(p_{ij})} \le \eta_{ij} \tag{36}$$

Then, the optimization can be recast as minimising the sum of η_{ij} :

$$s_{1:N}^*, \{\eta_{ij}^*\}_{i,j \in \mathcal{C}_{1:K}} = \arg\min_{s_{1:N}, \{\eta_{ij}\}} \sum_{i,j} \eta_{ij}$$
(37)

subject to
$$\frac{s_i - s_j - f_\mu(p_{ij})}{f_\sigma(p_{ij})} \le \eta_{ij}$$
(38)

$$\frac{s_i - s_j - f_\mu(p_{ij})}{f_\sigma(p_{ij})} \ge -\eta_{ij} \tag{39}$$

This follows the form of a Linear Program, and can be solved efficiently using a wide range of approaches applicable to this class of convex optimization problems. Instead of minimizing a non-linear problem with N variables, we have extended it to N + K unknowns in a linear format.

C Extra Results

C.1 Summeval Pearson Performance Tables

The main paper illustrated the context-level Spearman correlations for SummEval. For certain applications, one may not only care about the rank ordering of the points, but also the relative spacing between them as this provides information of the predicted quality difference between any two texts. Table 3 therefore presents the Pearson correlations for SummEval, where very trends to the Spearman table are observed.

system	$R \mid$ win-ratio	BT	PoE-g-hard	avg-prob	PoE-BT	PoE-g
Flant5-3B	$\begin{array}{c ccccccccccccccccccccccccccccccccccc$	$\begin{array}{c} 37.2{\pm}0.7 \\ 45.0{\pm}0.0 \end{array}$	35.0 ± 0.7 44.1 ± 0.0	$\substack{42.3 \pm 0.5 \\ 49.4 \pm 0.0}$	$\substack{48.3 \pm 0.3 \\ 50.0 \pm 0.0}$	$\begin{array}{c} 47.1 {\pm} 0.3 \\ 49.4 {\pm} 0.0 \end{array}$
Flant5-11B	$\begin{array}{c ccccccccccccccccccccccccccccccccccc$	$\begin{array}{c} 34.2{\pm}0.7 \\ 41.4{\pm}0.0 \end{array}$	32.3 ± 0.7 40.8 ± 0.0	$37.3 \pm 0.6 \\ 43.7 \pm 0.0$	${}^{41.7\pm0.4}_{44.0\pm0.0}$	
Llama2-7B	$\begin{array}{c c c} 24 & 21.7 \pm 0.7 \\ 120 & 27.8 \pm 0.0 \end{array}$	$23.5{\pm}0.6 \\ 27.8{\pm}0.0$	22.3 ± 0.7 27.8 ± 0.0		$26.9{\pm}0.4 \\ 28.4{\pm}0.0$	
Llama2-13B	$\begin{array}{c ccccccccccccccccccccccccccccccccccc$	$\begin{array}{c} 33.8{\pm}0.6 \\ 40.4{\pm}0.0 \end{array}$	32.0 ± 0.7 39.9 ± 0.0	$\begin{array}{c} 36.0{\pm}0.5 \\ 42.1{\pm}0.0 \end{array}$	$\substack{40.6 \pm 0.4 \\ 42.5 \pm 0.0}$	$\begin{array}{c} 39.9{\pm}0.4 \\ 42.1{\pm}0.0 \end{array}$

Table 3: Pearson correlations for SummEval, averaged over all attributes (COH, CON, FLU, REL). K is the number of balanced comparisons made, where K = 120 is the full set of comparisons.

C.2 TopicalChat Performance Tables

Table 4 and 5 demonstrate performance for comparative assessment when applied to dialogue evaluation. The PoE approaches continue to provide considerable performance improvements at the operating point K = 9, albeit since N is no longer that large (N = 6), the full set of comparisons is no longer as infeasible to compute, and savings are less significant.

system	$R \mid$ win-ratio	BT	PoE-g-hard	avg-prob	PoE-BT	POE-g
FlanT5-3B	$\begin{array}{c c c}9 & 41.3 \pm 1.3 \\ 15 & 45.3 \pm 0.0 \end{array}$	${}^{41.8\pm1.2}_{44.8\pm0.0}$	$41.6{\pm}1.3$ $45.3{\pm}0.0$		$\begin{array}{c} 45.5{\pm}0.9 \\ 44.7{\pm}0.0 \end{array}$	$\begin{array}{c} 45.2{\pm}0.8\\ 44.7{\pm}0.0\end{array}$
FlanT5-11B	9 51.2±1.2 15 57.0±0.0	$52.4{\scriptstyle\pm1.1}\atop{\scriptstyle56.6{\scriptstyle\pm0.0}}$	$51.9{\pm}1.1$ $56.0{\pm}0.0$	$\begin{array}{c c} 53.8{\pm}1.1 \\ 58.1{\pm}0.0 \end{array}$	$56.1{\scriptstyle\pm 0.8}\atop{\scriptstyle58.1{\scriptstyle\pm 0.0}}$	$56.1{\scriptstyle\pm 0.8}\atop{\scriptstyle58.0{\scriptstyle\pm 0.0}}$
Llama-7B	$\begin{array}{c c c}9 & 28.4{\pm}1.2 \\ 15 & 31.5{\pm}0.0\end{array}$	$28.9{\pm}1.0\\31.6{\pm}0.0$	$28.7{\pm}1.1$ $31.6{\pm}0.0$	$\begin{array}{c c} 27.7{\pm}1.4 \\ 31.5{\pm}0.0 \end{array}$	$29.8{\scriptstyle\pm1.0}\atop{\scriptstyle31.5{\scriptstyle\pm0.0}}$	$29.5{\scriptstyle\pm1.0}\atop{\scriptstyle31.5{\scriptstyle\pm0.0}}$
Llama-13B	$\begin{array}{c c c}9 & 37.4{\pm}1.1 \\ 15 & 41.6{\pm}0.0\end{array}$	$\begin{array}{c} 38.1{\pm}1.1 \\ 41.7{\pm}0.0 \end{array}$	37.9 ± 1.0 41.8 ± 0.0	$\begin{array}{ c c c c c c c c c c c c c c c c c c c$	$\begin{array}{c} 40.6{\pm}0.7\\ 41.6{\pm}0.0\end{array}$	$\begin{array}{c} 40.5{\pm}0.9\\ 41.6{\pm}0.0\end{array}$

Table 4: Spearman correlations for TopicalChat, averaged over all attributes (COH, CNT, ENG, NAT). K is the number of balanced comparisons made, where K = 15 is the full set of comparisons.

system	$R \mid$ win-ratio	BT	PoE-g-hard	avg-prob	PoE-BT	PoE-g
FlanT5-3B	$\begin{array}{c c c}9 & 42.1 \pm 1.2 \\ 15 & 46.5 \pm 0.0 \end{array}$	$\substack{43.1 \pm 1.1 \\ 46.5 \pm 0.0}$	$\substack{42.8 \pm 1.1 \\ 46.5 \pm 0.0}$	$\begin{array}{ c c c c c c c c c c c c c c c c c c c$	$\substack{48.1 \pm 0.6 \\ 48.6 \pm 0.0}$	$\begin{array}{c} 47.9{\pm}0.7\\ 48.7{\pm}0.0\end{array}$
FlanT5-11B	$\begin{array}{c c c}9 & 51.5 \pm 1.2 \\ 15 & 57.5 \pm 0.0\end{array}$	$53.3{\pm}1.0 \\ 57.4{\pm}0.0$	$52.9{\pm}1.0$ $57.4{\pm}0.0$	$\begin{array}{ c c c c c c c c c c c c c c c c c c c$	$58.0{\pm}0.7 \\ 59.7{\pm}0.0$	58.3 ± 0.6 59.8 ± 0.0
Llama2-7B	$\begin{array}{c c c}9 & 28.5 \pm 1.1 \\ 15 & 31.6 \pm 0.0 \end{array}$	$29.4{\pm}0.8\\31.6{\pm}0.0$	$29.1{\pm}1.0$ $31.6{\pm}0.0$	$\begin{array}{ c c c c c c c c c c c c c c c c c c c$	$29.4{\pm}0.8\\30.7{\pm}0.0$	$\begin{array}{c} 30.2{\pm}0.7\\ 31.5{\pm}0.0\end{array}$
Llama2-13B	$\begin{array}{c c c}9 & 37.5 \pm 1.1 \\ 15 & 41.4 \pm 0.0 \end{array}$	$\begin{array}{c} 38.7{\pm}1.0 \\ 41.5{\pm}0.0 \end{array}$	$\begin{array}{c} 38.4{\pm}1.0\\ 41.4{\pm}0.0\end{array}$	$\begin{array}{ c c c c c c c c c c c c c c c c c c c$	$\substack{41.9 \pm 0.5 \\ 42.6 \pm 0.0}$	$\substack{41.8 \pm 0.6 \\ 42.5 \pm 0.0}$

Table 5: Pearson correlations for TopicalChat.

C.3 Extra Efficiency Plots from other Models and Datasets

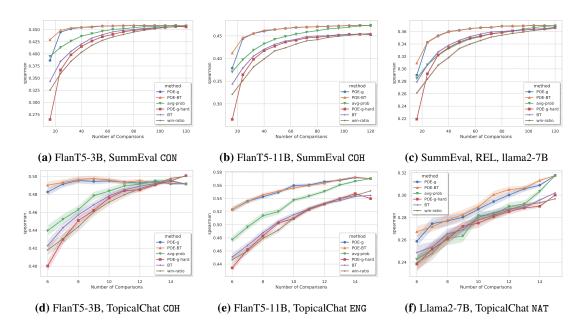


Figure 5: Efficiency Curves when sweeping R, the number of comparisons per context, with 95% confidence intervals over 100 samples per R.