EUROPEAN ORGANISATION FOR NUCLEAR RESEARCH (CERN)







9th May 2024

ATLAS searches for additional scalars and exotic Higgs boson decays with the LHC Run 2 dataset

The ATLAS Collaboration

This report reviews the published results of searches for possible additional scalar particles and exotic decays of the Higgs boson performed by the ATLAS Collaboration using up to 140 fb⁻¹ of 13 TeV proton-proton collision data collected during Run 2 of the Large Hadron Collider. Key results are examined, and observed excesses, while never statistically compelling, are noted. Constraints are placed on parameters of several models which extend the Standard Model, for example by adding one or more singlet or doublet fields, or offering exotic Higgs boson decay channels. Summaries of new searches as well as extensions of previous searches are discussed. These new results have a wider reach or attain stronger exclusion limits. New experimental techniques that were developed for these searches are highlighted. Search channels which have not yet been examined are also listed, as these provide insight into possible future areas of exploration.

Contents

1 Introduction			on Committee of the Com	3	
2	The	Theoretical overview and motivation			
3	Experimental signatures			7	
	3.1	Searches for neutral heavy Higgs bosons		8	
		3.1.1	Heavy Higgs bosons decaying into fermions	8	
		3.1.2	Heavy Higgs bosons decaying into bosons	11	
		3.1.3	Higgs-to-Higgs decays	13	
	3.2	Search	nes for charged Higgs bosons	15	
		3.2.1	Charged Higgs bosons decaying into fermions	15	
		3.2.2	Charged Higgs bosons decaying into bosons	17	
		3.2.3	Doubly charged Higgs bosons	18	
	3.3	Search	nes for additional scalars decaying into Higgs boson pairs	19	
		3.3.1	Resonant HH	20	
		3.3.2	Resonant $HH/SH/SS$ decaying into W bosons	22	
	3.4	Search	nes for additional scalars and exotic decays of the Higgs boson	24	
		3.4.1	Exotic decays of the Higgs boson to invisible final states	24	
		3.4.2	Exotic decays of the Higgs boson or a heavy scalar into (pseudo)scalars or vector		
			bosons	25	
		3.4.3	Rare, exclusive Higgs boson decays	29	
4	Resi	Results		30	
	4.1 Neutral heavy Higgs bosons			31	
		4.1.1	Heavy Higgs bosons decaying into fermions	31	
		4.1.2	Heavy Higgs bosons decaying into bosons	35	
		4.1.3	Higgs-to-Higgs decays	37	
	4.2 Charged Higgs bosons		ed Higgs bosons	41	
		4.2.1	Charged Higgs bosons decaying into fermions	41	
		4.2.2	Charged Higgs bosons decaying to bosons	44	
		4.2.3	Doubly charged Higgs bosons	45	
	4.3	4.3 Additional scalars decaying into Higgs boson pairs		48	
		4.3.1	Resonant HH	48	
		4.3.2	Resonant $HH/SH/SS$ decaying to W bosons	51	
	4.4	, , , , , , , , , , , , , , , , , , , ,		55	
	4.5	Additional scalars and exotic decays of the Higgs boson		56	
		4.5.1	Exotic decays of the Higgs boson to invisible final states	56	
		4.5.2	Exotic decays of the Higgs boson or a heavy scalar to (pseudo)scalars or vector	5 0	
		152	bosons Pero quello institución de considerans	58	
		4.5.3	Rare exclusive Higgs boson decays	64	
5	Discussion and outlook			70 71	
	5.1 Summary of excesses				
	5.2		rered signatures	71	
		5.2.1	High mass searches	71	

	5.2.2	Low mass searches	72
	5.3 Limi	tations of current searches, and interesting new techniques	73
	5.3.1	Data sample size and trigger	73
	5.3.2	Monte Carlo sample size as a leading systematic uncertainty	74
	5.3.3	Constraining systematic uncertainties using data	74
	5.3.4	Machine learning to estimate or reject the background and improve the analy sensitivity	ysis 75
	5.3.5	Merged objects in boosted topologies	75
	5.3.6	Improved flavour-tagging with advanced machine-learning techniques	76
6	Conclusio	ns	76

1 Introduction

The discovery of a new particle in 2012 at a mass of about 125 GeV by ATLAS [1] and CMS [2] marked a fundamental milestone in high energy physics. Since then, a multitude of measurements have confirmed that the properties of this new particle are consistent with the Higgs boson as predicted by the Standard Model (SM) [3, 4]. A huge number of searches for additional Higgs bosons or other phenomena indicating new physics beyond the SM (BSM physics) have all yielded null results, thereby constraining the phase space of possible models considerably. However, the parameter space to which these searches are sensitive is limited by the available data and the analysis tools used. Extending the coverage, and the presence of small excesses in a number of searches, call for more data and continued effort.

This report reviews the landscape and results of searches for new BSM Higgs bosons or exotic Higgs boson decays conducted by ATLAS [5] during the Run 2 of the Large Hadron Collider (LHC) at CERN, using up to 140 fb⁻¹ of 13 TeV proton–proton (*pp*) collision data. First, a brief overview of potential models and their motivation is given. Next, the experimental signatures are listed, including those used in searches for additional neutral or charged Higgs bosons, for decays of heavy Higgs bosons to final states with multiple scalars (at least one of which can be the SM Higgs boson), or for non-standard, exotic decays of the 125 GeV Higgs boson. Then, upper limits set on cross-sections are presented, constraints placed on model parameters are discussed, and small excesses – if present – are highlighted. Finally, a summary of the small excesses, a list of uncovered signatures, and a discussion of current limitations and promising techniques for future BSM Higgs boson searches are provided.

With regard to the notation used for Higgs particles in this report: usually h denotes a light Higgs boson ($m_h < 125 \text{ GeV}$), the SM Higgs boson is called h_{125} , and H is a heavy Higgs boson. However, if the paper under discussion has a different convention, that one is used.

2 Theoretical overview and motivation

A complete description of particle physics theory is beyond the scope of this experimental review. This section introduces only the main concepts that are needed to understand the experimental searches and the motivation behind them.

In the Standard Model (SM) of particle physics [6–10], the fundamental forces (the weak force, strong force and electromagnetic force) are mediated by gauge bosons (*W* and *Z* bosons, gluons and photons), while matter is built from fermions (the leptons and quarks). After spontaneous electroweak symmetry breaking (EWSB), i.e. the Higgs mechanism [11–13], the *W* and *Z* gauge bosons acquire their masses by absorbing the Goldstone bosons while the photon remains massless. The Higgs mechanism postulates that a scalar field permeates the universe and also predicts one observable scalar, the Higgs boson. The fermions also acquire their masses by interacting with this scalar field. The Higgs boson interacts more strongly with massive particles. Gluon–gluon fusion production, mediated by a top-quark loop, dominates the Higgs boson production cross-section at the LHC. The cross-sections, branching fractions and total width of the Higgs boson are all determined in the SM. Only the Higgs boson mass was an unknown parameter until its discovery at about 125 GeV (the most precise mass measurement from ATLAS is reported in Ref. [14]).

Despite its tremendous success and confirmation in experiments, the SM cannot be the final, complete theory. One of the deficiencies of the SM is the lack of a candidate that could constitute dark matter. The observation of neutrino oscillations established that neutrinos have mass, which is inconsistent with the SM. Gravity is a fundamental force that is not described by the SM. The asymmetry between baryons and anti-baryons in the universe is not explained by the SM. Hence, searches for new physics are extremely well motivated and any significant observation which is inconsistent with the SM would fundamentally advance our understanding of the universe.

Additional Higgs bosons are predicted by many BSM theories. One Higgs boson has already been found at the LHC, and this strongly motivates continuing searches for other scalars. The BSM Higgs programme complements precision measurements of the SM Higgs boson and other SM particles, as well as searches for new physics such as *exotic* particles and supersymmetry (SUSY). Many of the BSM scenarios presume the existence of SUSY [15], which is a theory that postulates a symmetry between bosons (which have integer spin) and fermions (which have half-integer spin). This symmetry then predicts a partner particle (a *superpartner*) for each SM particle, with the same coupling but with the other spin type (for example, the superpartner of an electron would be called a selectron and it would be a boson). However, since no superpartners to the SM particles have been observed, it is assumed that supersymmetric particles are much heavier than their SM counterparts. The details of the breaking of SUSY, which leads to this mass difference, are described by a large number of theoretical parameters that also influence the production and decay of the superpartners. The important point here, however, is that SUSY requires an extended Higgs sector. It is therefore natural to consider models that postulate both, i.e. supersymmetry and additional Higgs bosons. Some SUSY particles are also suitable candidates for dark matter.

The observation of the SM Higgs boson constrains possible BSM theories considerably. Any relevant BSM scenario must predict a scalar at a mass of about 125 GeV, and this scalar should have 'SM-like' couplings, about the same as the observed Higgs boson's couplings to SM particles, which is also called *alignment*. Precision studies of the spin, production, and decay rates of the 125 GeV scalar [3] showed agreement with the SM prediction and further constrained BSM parameters. However, given the small (4.1 MeV) width of the SM Higgs boson, even very small contributions from new physics (e.g. through a small coupling of the Higgs boson to a dark sector [16] or hidden sectors [17]) could lead to sizeable decay rates into BSM particles [18]. This makes searches for exotic decays of the 125 GeV boson particularly relevant.

Additional experimental constraints on BSM theories come from the searches for SUSY that resulted in lower limits on gluino and squark masses [19]. Flavour-changing processes such as $b \to s\gamma$ and $B \to \mu^+\mu^-$ decays also constrain BSM hypotheses; for example, they lead to a lower limit on the H^+ mass in some types of two-Higgs-doublet models (2HDM, see below) [20]. LEP and SLD precision measurements of Z-boson decay also lead to constraints on the 2HDM [21]. Electroweak precision measurements, such

as those measuring the top-quark and *W*-boson masses, further constrain the 2HDM [22]. Limits on the Higgs boson self-coupling obtained from ATLAS and CMS searches for Higgs boson pair production can also restrict the allowed parameter space in the 2HDM [23].

In the SM description, the scalar fields are arranged in a single complex $SU(2)_L$ doublet, which is the minimal representation that establishes mass terms for the W and Z bosons, as well as massive fermions, after EWSB and leads to exactly one Higgs boson, which has been discovered. The following list briefly describes the field content and Higgs boson spectrum of some of the most-used BSM theories:

- The simplest extension of the SM is achieved by adding a new singlet to the SM. The singlet may be real or complex. The singlet fields are allowed to mix with the SM fields and this leads to the presence of two CP-even (in the case of a real singlet) or three CP-even (in the case of a complex singlet) neutral Higgs bosons. Depending on the model parameters, one of the scalars may be a dark matter candidate which does not interact with SM particles, and one of the CP-even scalars can have a mass and other properties similar to those of the observed scalar. Benchmarks have been proposed, for example in Ref. [24].
- A similar model relevant for BSM Higgs boson searches is the two-real-singlet model (TRSM) [25], which extends the SM by adding two real singlets, leading to three observable neutral CP-even Higgs bosons (h_1 , h_2 , h_3), which couple to each other and to the SM particles, and one of them can have a mass of 125 GeV and properties similar to those of the observed scalar. The Higgs bosons are allowed to decay into each other, depending on the mass hierarchy.
- A popular and widely investigated extension of the SM features the addition of a second Higgs doublet, leading to the two-Higgs-doublet model (2HDM). The 2HDM in its general form has a very rich phenomenology; this is reviewed, for example, in Ref. [26]. Benchmarks for various realizations of the 2HDM are discussed in Ref. [27]. Parameters are often chosen to avoid flavour-changing neutral currents (FCNC) at tree level, which can be achieved by imposing a \mathbb{Z}_2 symmetry. CP-violation is possible but is not considered here. The CP-conserving 2HDM predicts five observable Higgs bosons: a CP-even and often light Higgs boson h, a (typically) heavier CP-even scalar H, a CP-odd scalar A and two charged Higgs bosons H^{\pm} . This model has seven free parameters: the masses of h, H, A and H^{\pm} , an angle α that describes the mixing between the CP-even states, the ratio of the vacuum expectation values (vev) of the two doublets $(\tan \beta = \text{vev}_1/\text{vev}_2)$, and a parameter m_{12} which controls the soft breaking term of the \mathcal{Z}_2 symmetry in the potential. Many of the ATLAS results discussed in later sections consider a SUSY-inspired scenario in which several simplifications are made: $m_H = m_A = m_{H^{\pm}}$, $m_{12}^2 = m_A^2 \sin \beta \cos \beta$, and the h is identified as the 125 GeV Higgs boson (which is then denoted by h_{125}). Once the Higgs boson masses are set, the properties of the Higgs sector can be described as a function of three remaining parameters, which are typically chosen to be m_A , $\tan \beta$ and $\sin (\alpha - \beta)$. The CP-conserving 2HDM is categorized into four types (type-I, type-II, lepton-specific, and flipped) that are used for interpretations in ATLAS searches. They differ in the way the Higgs fields couple to the SM particles, listed in Table 1.

The general 2HDM (g2HDM) without \mathbb{Z}_2 symmetry features FCNC but can lead to a SM-like 125 GeV Higgs boson when all heavy Higgs boson quartic couplings are O(1) [28]. Therefore, this model is also relevant, and is considered for ATLAS searches.

A special case of the type-II 2HDM is the minimal supersymmetric extension of the SM, or MSSM.
 The more than 100 SUSY parameters are fixed in benchmark scenarios [29] that explore various phenomenological aspects, such as different SUSY mass scales or the couplings of the additional

Higgs bosons. The SUSY corrections directly impact the mass of the Higgs bosons. Once the SUSY parameters are chosen, the Higgs sector in the MSSM depends only on two free parameters: m_A and $\tan \beta$. The A boson, one of the CP-even bosons and the charged Higgs bosons are almost mass-degenerate; small remaining mass differences depend on the value of $\tan \beta$. Among the proposed MSSM scenarios, the hMSSM [30] is an even more simplified model that approximates the MSSM sufficiently well for low values of $\tan \beta$. Here the idea is that the SUSY corrections are fully determined and thus fixed by the observation of h at 125 GeV. The h is therefore identified as the h_{125} , and its fixed mass value can be understood as an input to the scenario rather than an output.

- Another possible class of models explored at the LHC are those that postulate a 2HDM that is extended by another singlet. In the case of supersymmetry and a complex singlet, this model is referred to as the next-to-minimal supersymmetric extension of the SM (NMSSM) [31]. The NMSSM predicts seven Higgs bosons: three CP-even and two CP-odd scalars, and two charged Higgs bosons. The model parameters can be tuned such that one of the CP-even Higgs bosons has a mass of approximately 125 GeV and properties similar to those of the observed scalar. The generalized version of the NMSSM (without the SUSY condition) is referred to as 2HDM+S [32], where *S* is a complex singlet. One of the scalars in the 2HDM+S can be a dark-matter candidate that does not couple to SM particles [33]. If *S* is a real singlet, the model is called N2HDM and is discussed, for example, in Ref. [34]. It is also possible that the additional scalar is CP-odd, and such models are referred to as 2HDM+*a* [35].
- The three-Higgs-doublet model (3HDM) [36] extends the SM by adding two more doublets. It leads to five neutral Higgs bosons and two pairs of charged Higgs bosons H_1^{\pm} and H_2^{\pm} . In particular, it allows the possibility that one of these charged Higgs bosons is light, without violating experimental constraints from low-energy processes such as $b \to s\gamma$ [37]. Five different types of this model are used to explore its phenomenology, and the charged Higgs boson couplings depend on three parameters (X_1, Y_1, Z_1) .
- Another very well-motivated model is the Georgi–Machacek (GM) model [38, 39], which extends the SM by adding two triplets or even higher multiplets in its most general form. In the GM model that is explored in ATLAS searches, there are ten observable Higgs bosons (h, H, H_3 , H_3^{\pm} , H_5 , H_5^{\pm}), among which is a doubly charged Higgs boson candidate, and h can have a mass and properties similar to those of the observed scalar. Benchmarks for the five-plet of scalars were proposed in Ref. [40], and results are typically presented as a function of the coupling parameter $\sin \theta_H$, which quantifies how much of the W- and Z-boson masses are generated by the non-SM Higgs fields.
- Besides the GM, other models also predict the existence of doubly charged Higgs bosons: the type-II seesaw mechanism [41, 42] is an attractive model since it can predict massive neutrinos. This model also has an extended Higgs sector, leading to seven scalars: h, H, A, H^{\pm} and $H^{\pm\pm}$. Specific choices of model parameters allow the h to have a mass and properties similar to those of the observed scalar. Also relevant for $H^{\pm\pm}$ searches are the left-right symmetric model (LRSM) [43], which extends the SM with two triplets, and the Zee–Babu neutrino mass model [44, 45], which introduces two complex singlets.

Providing predictions for these models is one of the tasks of the LHC Higgs Working Group (LHCHWG). This group connects theoreticians with experimentalists from the LHC experiments – mostly but not exclusively from ATLAS and CMS. The state-of-the art calculations provided by the theoreticians allow the data to be compared with BSM expectations, and upper limits to be set on model parameters. By using the same model predictions, results from different collaborations can be compared directly.

Table 1: The four types of the CP-conserving 2HDM and the couplings of quarks and charged leptons to the scalar doublets Φ_1 and Φ_2 (with vacuum expectation values vev₁ and vev₂, respectively).

2HDM Type	Up-type quarks couple to	Down-type quarks couple to	Charged leptons couple to
Type-I	Φ_2	Φ_2	Φ_2
Type-II	Φ_2	Φ_1	Φ_1
Lepton-specific	Φ_2	Φ_2	Φ_1
Flipped	Φ_2	Φ_1	Φ_2

3 Experimental signatures

When examining searches for BSM Higgs bosons, a useful way to group the experimental signatures is by the mass of the new scalar resonance. If the mass of the additional Higgs boson is above 125 GeV, the search is called *high mass*, and the final-state particles are often highly energetic and have high transverse momentum (p_T) , whereas if the mass of the new scalar is below that value, the search is called *low mass* and the decay products often have lower momentum. Low mass searches are usually limited by the trigger, while high mass searches often have less background and low, model-dependent cross-sections. Not every search can be easily categorized in this way, but it is often useful guidance. Figure 1 illustrates this classification scheme.

High mass searches include those for heavy neutral or charged scalars that decay either into fermions or into vector bosons. Neutral scalars can also be CP-odd, in which case they are called pseudoscalars. However, no distinction is made between the two CP hypotheses in most BSM searches. Charged Higgs bosons can also be light, but their signatures are discussed alongside the heavy charged scalars since they have some commonalities. A special class of heavy scalar searches are those where a heavy neutral scalar decays into a pair of other scalars. This pair can be two SM-like Higgs bosons ($h_{125}h_{125}$), two new scalars with the same mass (SS), or two different kinds of scalars from an asymmetric decay (for example Sh_{125}). The common element here is the heavy scalar resonance that decays; these searches are therefore also classified as high mass ones. Low mass searches comprise those for new light scalars (or pseudoscalars), a. These new light Higgs bosons are produced either directly in pp collisions or via the decay of the SM-like Higgs boson, which results in either aa or Za final states. Another type of search is when the 125 GeV Higgs boson decays in ways that are suppressed or not allowed in the SM. An observation or enhancement of such a branching fraction could therefore indicate new physics. These searches are referred to as h_{125} rare decays (when the decay is allowed but very improbable in the SM) or h_{125} exotic decays (if the decay is not allowed in the SM). A special class of Higgs boson decays are those with invisible final states, which can be inferred from measurements of missing transverse momentum in the detector.

The searches are designed to enrich one or several signal regions in events from the hypothesized BSM process consistent with the expected signal signature. The aim is not only to quantify a potential excess of signal events over background, but also to constrain the cross-section for the hypothesized process as well as the parameters of relevant models that influence the production or decay of the BSM particles. The model-independent and model-dependent results are reported in Section 4.

A complex aspect of high mass searches concerns assumptions about the decay width of the new scalar. In many searches a narrow decay width, of the order of a few MeV, is assumed in the signal model used by the event generator, although such narrow high-mass (order of TeV) resonances lack theoretical motivation. However, detector resolution effects, which are taken into account via simulation, will lead to a much

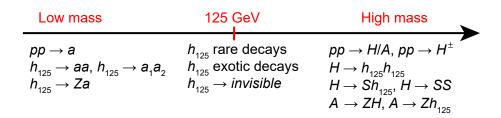


Figure 1: An illustration of the landscape of BSM Higgs boson searches, for which the 125 GeV Higgs boson (h_{125}) marks the border between low mass and high mass searches. Low-mass scalars are denoted by a, heavy Higgs bosons are labelled with an H (or A if they are CP-odd), and other scalars are denoted by an S. New scalars can be produced either directly in pp collisions, or through the decay of other Higgs bosons (or, in general, through the decay of other particles).

wider mass distribution being reconstructed in the analysis. This resolution is typically about a few percent of the scalar's mass, and is therefore much larger than the decay width generated from the signal model. In many cases, the mass of the scalar particle cannot be fully reconstructed because the final state has undetectable particles such as neutrinos, which degrades the signal resolution. Also, in some analyses the final discriminant, which is used to separate a potential signal from the background, is not the mass but the output score of a multivariate algorithm, which leads to even worse signal resolution. Therefore, analyses that simulate a narrow-width signal are still able to constrain models that predict signal widths of the order of GeV to tens of GeV.

Most searches presented in this report use the full Run 2 dataset, which has an integrated luminosity of 139 or 140 fb⁻¹, the exact value depending on the luminosity calibration at the time of publication [46], and also on the triggers [47] used. Some analyses were performed with a partial Run 2 dataset.

3.1 Searches for neutral heavy Higgs bosons

3.1.1 Heavy Higgs bosons decaying into fermions

ATLAS has conducted searches for heavy Higgs bosons decaying into fermions in the following final states: $\tau^+\tau^-$ [48], $\mu^+\mu^-$ [49], $b\bar{b}$ [50] and $t\bar{t}$ [51, 52]. These decays are predicted in models such as the 2HDM and MSSM. Due to the mass degeneracy of the H and A bosons, the production cross-sections of the two particles are summed (unless the mass difference becomes sizeable compared to the mass resolution). The Higgs boson couplings to these fermions increase with their mass, as in the case of the SM-like Higgs boson. Therefore, the largest branching fractions are predicted for decays into a top-quark pair, provided that the mass of the heavy Higgs boson exceeds twice the top-quark mass (m_t), about 350 GeV. If the Higgs boson is lighter than that, then its most likely fermionic decay is the one into $b\bar{b}$, followed by $\tau^+\tau^-$. The decay into $\mu^+\mu^-$ has an even lower probability; however, this channel has excellent mass resolution. The exact branching fraction values are model-dependent. If the SUSY mass scale is low, Higgs bosons may decay into SUSY particles, which would decrease the probabilities of decays into fermion pairs. ATLAS also explored the decay of a heavy neutral Higgs boson into $t\bar{q}$ [53] in the context of the g2HDM, which introduces additional Yukawa couplings.

The most common production modes considered are gluon–gluon fusion (ggF) and b-associated production. The $t\bar{t}H$ production mode was also explored in the case of heavy Higgs boson decay into $t\bar{t}$. For the SM Higgs boson, ggF production has the largest cross-section. In BSM theories, this cross-section depends on

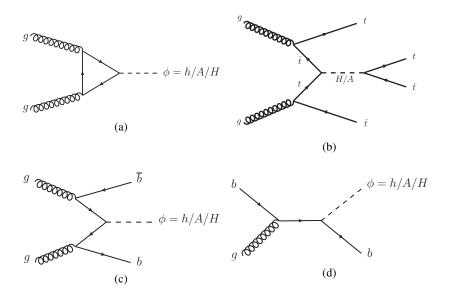


Figure 2: Illustrative Feynman diagrams for the production modes explored in ATLAS searches for heavy Higgs bosons decaying into fermions: (a) gluon–gluon fusion, (b) $t\bar{t}H$, and (c–d) b-associated production.

the model's parameters. In a type-II 2HDM, the coupling of the BSM Higgs boson to top quarks is larger at low values of $\tan \beta$, while *b*-associated production becomes significant at high values of $\tan \beta$. This is due to the enhanced coupling to quarks with charge -1/3 which occurs for type-II (or flipped) models. In the SM, *b*-associated production has only a very small cross-section and is not exploited. In searches motivated by type-II models, *b*-tagging can be used to enrich the signal regions in *b*-associated production. In the SM, $t\bar{t}H$ production has a small cross-section, but in BSM scenarios this process can be enhanced at low $\tan \beta$ values. Figure 2 displays some example Feynman diagrams for these production modes.

$H \rightarrow \tau^+ \tau^-$

ATLAS considers two τ -lepton decay channels for this search [48]: either both τ -leptons decay hadronically ($\tau_{\text{had}}\tau_{\text{had}}$ channel), or one of the τ -leptons decays to an electron or muon ($\tau_{\text{lep}}\tau_{\text{had}}$ channel). The hadronically decaying τ -leptons are identified with a boosted decision tree (BDT) using both calorimetric shower shape and tracking information [54], and their p_{T} is required to exceed 25 (65) GeV in the $\tau_{\text{lep}}\tau_{\text{had}}$ ($\tau_{\text{had}}\tau_{\text{had}}$) channel. Jets¹ that originate from b-quarks are identified using a multivariate algorithm called mv2c10 [60]. Events are selected with either a single-lepton trigger [61, 62] or a single- τ trigger [63]. Events in both the $\tau_{\text{lep}}\tau_{\text{had}}$ and $\tau_{\text{had}}\tau_{\text{had}}$ channels are separated into b-tag or b-veto categories, giving a total of four signal-enriched categories. This is useful because the signal and background compositions depend on whether or not a b-tag is required: the ggF (b-associated) signal is enriched in the b-veto (b-tag) categories, and the $t\bar{t}$ background accumulates in the b-tagged categories. The $\tau^+\tau^-$ mass reconstruction is challenging because of the presence of neutrinos that escape detection and leave a momentum imbalance called the missing transverse momentum [64], with magnitude $E_{\rm T}^{\rm miss}$. Therefore, the transverse mass $m_{\rm T}$ is used instead of the invariant mass as the final discriminant. The mass range from 200 to 2500 GeV is explored for a heavy Higgs boson in this search; no distinction is made between a scalar or a pseudoscalar hypothesis.

¹ Standard jets are reconstructed either from topological clusters [55] in the calorimeter or from particle flow objects [56] using the anti- k_t algorithm [57, 58] with a radius parameter R=0.4. They are calibrated to the particle level using a combination of simulation and in-situ measurements in data [59].

$H \rightarrow \mu^{+}\mu^{-}$

In the search for $H \to \mu^+ \mu^-$ [49], events are selected using muon triggers. They must contain two muon candidates with $p_{\rm T}$ greater than 30 GeV that are reconstructed using both tracking and muon spectrometer information [65]. The signal is produced through either ggF or b-associated production, so events are grouped into b-veto and b-tag categories. The resonance mass is reconstructed from the two muons, and the mass resolution varies from 5% to 14% of the Higgs boson mass. The search is carried out for Higgs boson mass hypotheses between 200 and 1000 GeV. The search is sensitive to scalars and pseudoscalars, and the analysis does not distinguish between them.

$H \rightarrow b\bar{b}$

The search for b-associated production of $H \to b\bar{b}$ [50] selects events with a combination of various b-jet triggers, requires one or more b-jets to exceed different minimum p_T values, and uses a b-tagging working point with 60%-72% efficiency depending on the trigger type and data-taking period [66]. The mv2c20 tagger is used to identify b-jets both online and offline [60]. Events in the signal region must contain at least three b-jets with a p_T of at least 20 GeV, with the p_T requirements for the leading and sub-leading b-jets raised to 160 and 60 GeV, respectively. Events are then assigned to regions with three, four or five b-jets. The final discriminant is the $b\bar{b}$ invariant mass, whose calculation includes a transformation to achieve better mass resolution, which then amounts to 10%-15%. This transformation is done with a principal component analysis (PCA) in three dimensions, using the invariant mass and the p_T of each of the two leading b-jets. The $m_{b\bar{b}}$ resolution deteriorates for higher p_T values, due to the presence of final-state radiation. This dependence is reduced by the PCA rotation. Higgs boson masses between 450 and 1400 GeV are explored; scalar and pseudoscalar hypotheses are not distinguished.

$H \rightarrow t\bar{t}$

If the BSM Higgs boson is heavier than twice the top-quark mass, i.e. more than about 350 GeV, then the decay into $t\bar{t}$ is dominant in many models, especially if the Higgs boson is produced via ggF, which implies that the coupling to top quarks (via loop contributions) exists. Since the signal process and the largest background process, i.e. non-resonant SM $t\bar{t}$ production, lead to the same final state, a large destructive interference effect occurs. This distorts the signal-plus-background mass distribution shape from a peak to a broad excess below the true Higgs boson mass followed by a dip structure around the heavy Higgs boson's mass. The details of this interference are model-dependent, and this large effect needs to be taken into account when analysing this channel.

ATLAS searched for this signature in 13 TeV data in final states with one or two electrons or muons in the H mass range of 400–1400 GeV, with the scalar and pseudoscalar hypotheses considered separately [51]. The events are selected using single-lepton triggers. Four signal-enriched categories are constructed: a two-lepton category and three categories with one lepton (here lepton means electron [67] or muon). The hadronic top-quark decay in the one-lepton channel is reconstructed either by using a reclustered jet with a variable radius parameter of R = 0.4-1.5 [68, 69] if the top quark's p_T is large enough to collimate its decay products into one such jet (the 'merged' case), or by using three standard jets in the 'resolved' case. Standard jets are also used to identify b-quarks; at least one b-tagged jet is required. Leptons must have $p_T > 28$ GeV, and the event must have $E_T^{miss} > 20$ GeV. The final discriminant is the reconstructed $t\bar{t}$ mass. Angular variables sensitive to $t\bar{t}$ spin correlations are used in both the one- and two-lepton channels to increase the sensitivity of the analysis.

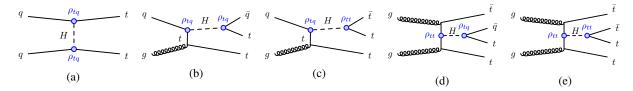


Figure 3: Illustrative Feynman diagrams for the signal processes in the search for $H \to t\bar{t}/t\bar{q}$. The couplings ρ_{tq} are introduced in the specific BSM scenario that is considered here, the g2HDM.

$t\bar{t}H \rightarrow 4t$

This search considers $t\bar{t}H$ production of a heavy Higgs boson that then decays into a pair of top quarks, leading to a four-top-quark final state [52]. Events are selected using single-lepton or dilepton triggers. Events with two leptons (electrons or muons) with $p_T > 28$ GeV and the same charge, or three leptons without any charge requirements, are retained in the analysis. The selection requires the presence of six jets (reconstructed from tracks in the inner detector and energy deposits in the calorimeters using a particle-flow algorithm [56]), and two of these jets must be b-tagged. The DL1r b-tagging algorithm [70] is used; it is based on a deep neural network and outperforms the previously mentioned mv2 taggers. The final discriminant in the signal region is the output score of a parameterized BDT. The Higgs boson mass range considered is 400–1000 GeV. Scalar and pseudoscalar hypotheses are treated in the same way.

$H \rightarrow t\bar{t}/t\bar{q}$

This search [53] targets the g2HDM that predicts new Yukawa couplings of the Higgs boson to up-type quarks (ρ_{tt} , ρ_{tc} and ρ_{tu}). The dominant signal diagrams are displayed in Figure 3. The search selects a variety of channels where the heavy Higgs boson is produced in association with top quarks and then decays into a top quark and another up-type quark, leading to final states with multiple leptons and b-jets, which are grouped into 17 signal-enriched categories. Events are selected using single-lepton or dilepton triggers. The final discriminant in each signal region is the output score of a deep neural network. The mass range between 200 and 1500 GeV is explored for a heavy Higgs boson.

3.1.2 Heavy Higgs bosons decaying into bosons

Heavy Higgs bosons decaying into gauge bosons have been investigated in the W^+W^- [71], ZZ [72], $\gamma\gamma$ [73, 74] and $Z\gamma$ [75, 76] final states. These decay modes are disfavoured for pseudoscalar Higgs bosons because CP conservation forbids the decay of a pseudoscalar (CP-odd) to boson pairs (CP-even). In models where the heavy Higgs boson couples to bosons, production through vector-boson fusion (VBF) will occur, as depicted in Figure 4. Therefore, these decay channels are typically explored for ggF and VBF production modes. Since these production processes also occur in the SM, the BSM searches for bosonic decays share many similarities with the SM Higgs boson analyses.

$H \rightarrow W^+W^-$

The search for $H \to W^+W^-$ [71] considers only leptonic W-boson decays into an electron or muon and a neutrino, and the events are selected using single-electron or single-muon triggers. The two leptons must each have $p_T > 25$ GeV, and events with additional leptons with $p_T > 15$ GeV are vetoed. Events with b-jets are rejected to suppress the $t\bar{t}$ background. The analysis uses three signal-enriched categories: two

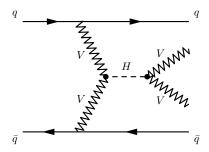


Figure 4: Illustrative Feynman diagram for the vector-boson-fusion production mode, which occurs in models where the Higgs boson couples to bosons.

categories are optimized for VBF production and require either exactly one jet or at least two jets, and the third category is enriched in ggF production and contains events not assigned to the VBF categories. The final discriminant is the transverse mass of the dilepton and $E_{\rm T}^{\rm miss}$ system. Higgs boson masses in the range 300–4000 GeV are explored.

$H \rightarrow ZZ$

The search for $H \to ZZ$ [72] considers the decays of ZZ into either $\ell^+\ell^-\ell'^+\ell'^-$ or $\ell^+\ell^-\nu\bar{\nu}$, where ℓ denotes an electron or muon. The choice to consider Z decays into neutrinos is well motivated since it has a large branching fraction of about 20%. Events are selected using single-lepton triggers. This analysis searches for Higgs bosons with a mass between 200 and 2000 GeV.

In the 4ℓ channel, the electrons (muons) must have a p_T exceeding 7 (5) GeV; this requirement is raised to 20 GeV for the leading lepton. The leptons are grouped into two pairs, and each invariant mass must be close to the Z-boson mass (91 GeV). Events with at least two jets are classified as VBF-like if the output score of a classifier trained to distinguish this process from the SM ZZ background exceeds a certain value. An analogous classifier is used to select ggF signal events. The final discriminant is the 4ℓ invariant mass. In the $\ell^+\ell^-\nu\bar{\nu}$ channel, leptons must have a p_T above 20 GeV; for the leading lepton this is raised to 30 GeV. Due to the presence of neutrinos, the E_T^{miss} is required to exceed 120 GeV. If events contain at least two jets that meet some kinematic selection criteria for being consistent with a typical VBF signature, they enter the VBF category. Events not meeting these criteria enter the ggF category. The final discriminant is the transverse mass calculated from the p_T of the dilepton system, the mass of the Z boson, and the E_T^{miss} .

$H \rightarrow \gamma \gamma$

Several searches for $H \to \gamma \gamma$ were carried out, targeting different Higgs boson mass ranges (high mass [73], intermediate mass [74], and low mass [77]). In all these searches, events are selected using a diphoton trigger [61]. Photon candidates [67] must have a p_T exceeding 25 (20–22) GeV in the high mass (low and intermediate mass) search, and must also meet stringent identification and isolation criteria. The final discriminant is the diphoton mass. Due to the excellent detector resolution (around 1.3% at 125 GeV), if the new resonance has a sizeable width, the resolution of the diphoton mass peak will be dominated by that width. Therefore, the analysis also tests non-narrow signal hypotheses in this channel. The Higgs boson mass range explored in the high mass search is 160–3000 GeV, in the intermediate mass search it is 66–110 GeV, and in the low mass search it is 10–70 GeV.

The intermediate mass search has to deal with a difficulty caused by some events having both electrons from the $Z \to ee$ decay misidentified as photons, which can produce a peak in the $\gamma\gamma$ mass spectrum. To

reduce the misidentification rate, a gradient BDT is used at object level to reject photon candidates that are likely to be fakes. The high mass search is performed inclusively, and the intermediate mass search is split into categories according to the conversion status of the selected photons.

The low mass search is difficult because selecting photons with transverse energies close to the trigger thresholds sculpts the $m_{\gamma\gamma}$ distribution at its lower edge.

$H \rightarrow Z\gamma$

The search for $H \to Z\gamma$ was carried out separately for the leptonic [75] and hadronic [76] decays of the Z boson. Two channels were considered for the leptonic decays, with the Z boson decaying into either an electron pair or a muon pair. Events are selected using electron, muon or single-photon triggers. The leptons must have $p_T > 10$ GeV, and photons must have $p_T > 15$ GeV. Events must contain a pair of same-flavour leptons with opposite charge and an invariant mass within 15 GeV of the Z mass. A dedicated multivariate analysis (MVA) procedure was developed to improve the identification of closely spaced electrons from highly boosted Z bosons. The final discriminant is the three-body invariant mass of the lepton pair and the photon. The Higgs boson mass range covered in this search is 220–3400 GeV.

For hadronic Z-boson decays, a high- p_T single-photon trigger was used, and the minimum p_T requirement for photon candidates is 200 GeV. Events are also required to have a large-radius jet with $p_T > 200$ GeV. Large-radius jets [78] are built from tracks and calibrated clusters of energy in the calorimeter and have a radius parameter of R=1.0. Three analysis categories are defined, based on the identification of b-jets (for $Z \to b\bar{b}$), the value of D_2 (a variable that exploits jet substructure [79]) and the mass of the jet. The final discriminant is the invariant mass of the jet and photon, and the search covers the range 1.0–6.8 TeV.

3.1.3 Higgs-to-Higgs decays

Another class of searches conducted by ATLAS comprises two types of cascade decays of heavy Higgs bosons. In the first, a heavy pseudoscalar Higgs boson decays into a Z boson and either the 125 GeV Higgs boson or a new scalar of different mass. In the second, discussed further in Section 3.3, a heavy Higgs boson decays into a pair of other scalars.

If the decays involve a Z boson, then CP conservation requires the CP states of the heavy and lighter Higgs bosons to be different, meaning one is a CP-odd pseudoscalar and the other is a CP-even scalar. ATLAS assumes that the heavier one is the CP-odd boson, but this is not strictly necessary – it can be the other way around, but $m_A > m_H$ is favoured for a strong first-order phase transition to occur in the early universe [80]. ATLAS searched for this kind of signature in the following channels: $A \to Zh_{125}$ with $h_{125} \to b\bar{b}$ and $Z \to \nu\bar{\nu}/\ell^+\ell^-$ [81], $A \to ZH$ with $H \to b\bar{b}/W^+W^-$ and $Z \to \ell^+\ell^-$ [82], and $A \to ZH$ with $H \to b\bar{b}$ and $Z \to \nu\bar{\nu}$ or $H \to t\bar{t}$ and $Z \to \ell^+\ell^-$ [83]. These kinds of decays were investigated for the ggF and b-associated production modes.

$A \rightarrow Zh_{125}$

In the search for $A \to Zh_{125}$ [81] the h_{125} is assumed to be a SM-like Higgs boson that decays into $b\bar{b}$, and A is a heavier pseudoscalar. Events where the Z boson decays into neutrinos or charged leptons (electrons or muons) are selected using an $E_{\rm T}^{\rm miss}$ trigger or lepton triggers respectively. If the A is heavy compared to the h_{125} , the h_{125} will be boosted and the emitted b-jets will have a small opening angle, such that they can be reconstructed as a single large-radius jet. In that case, a b-tagging algorithm is applied to track-jets of variable, $p_{\rm T}$ -dependent radius [84] that are associated with the large-radius jet. This approach increases

the background rejection rate and improves the search's sensitivity by up to a factor of four compared to a previous analysis using 36 fb⁻¹ of Run 2 data [85]. If the mass difference between the A and h_{125} bosons is moderate, the b-jets are reconstructed separately as small-radius jets. Four categories are defined: events contain either no lepton or exactly two leptons, and the h_{125} is reconstructed as one or two jets. In the categories without a lepton, a large $E_{\rm T}^{\rm miss}$ of at least 150 GeV is required. The final discriminant is the transverse mass calculated from the Higgs boson candidate and the $E_{\rm T}^{\rm miss}$ for the zero-lepton case, or the invariant mass built from the decay products of the Z and h_{125} bosons for the two-lepton category. The mass resolution is better for the latter case, varying from 2% to 9% of the mass of the A boson. The investigated mass range for the heavy pseudoscalar is 220–2000 GeV.

$A \rightarrow ZH$

In this channel the H is assumed to be a new Higgs boson with a mass that is not consistent with 125 GeV, and the A is a heavy pseudoscalar. One publication [82] explores the leptonic Z-boson decays into electrons or muons $(Z \to \ell^+ \ell^-)$ together with the $H \to b\bar{b}$ or $H \to W^+W^-$ decay modes. In another publication [83] the following final states are investigated: $H \to b\bar{b}$ and $Z \to \nu\bar{\nu}$, or $H \to t\bar{t}$ and $Z \to \ell^+ \ell^-$.

For the first analysis [82], with $H \to b\bar{b}/W^+W^-$ and $Z \to \ell^+\ell^-$, the investigated H-boson mass range is 130–700 GeV and the A mass range is 230–800 GeV. The $H \to b\bar{b}$ and $H \to W^+W^-$ decay modes are complementary – some models favour the decay into fermions, and other models predict the decay into bosons to be dominant. Gluon-gluon fusion production is considered for both decays of the H boson. The b-associated production mode is only studied for the $H \to b\bar{b}$ decay, which is relevant only for models that favour a coupling of H to fermions. Events are selected with single-electron or single-muon triggers. The dilepton mass must be consistent with the Z-boson mass. For $H \to b\bar{b}$ decay, events are assigned to categories with either two or at least three b-jets, where the extra b-jets come from b-associated production. For $H \to W^+W^-$ decay, only fully hadronic decays of the W bosons into quarks are considered, resulting in a final state with four jets. In each case, the invariant mass of the decay products of the H boson must be consistent with the hypothesized H mass (allowing for the detector resolution). The final discriminant is either $m_{\ell\ell bb}$ or $m_{\ell\ell 4q}$, depending on the H-boson decay mode. The A mass can be reconstructed with a resolution of 1%–16%, depending on the category and the masses of the two heavy Higgs bosons.

The second analysis [83] considers two channels: $H \to b\bar{b}$ and $Z \to \nu\bar{\nu}$ for an A (H) mass range of 350–1200 GeV (130–800 GeV), or $H \to t\bar{t}$ and $Z \to \ell^+\ell^-$ for an A (H) mass range of 450–1200 GeV (350–800 GeV). Both channels are explored for ggF production, and b-associated production is studied for the $b\bar{b} + \nu\bar{\nu}$ final state. Events are selected using either single-lepton or $E_{\rm T}^{\rm miss}$ triggers [86]. For the $\ell\ell + t\bar{t}$ case, one of the top quarks is required to decay leptonically, leading to a final state with three leptons, two of which must have an invariant mass consistent with the Z-boson mass. Both top quarks are reconstructed, using a W-boson mass constraint for the leptonically decaying top quark. The final discriminant is the mass difference (Δm) between the reconstructed H and H bosons, with a resolution ranging from 3% to 20% of Δm . For the other case, $\nu\bar{\nu} + b\bar{b}$, no leptons are detected and instead the $E_{\rm T}^{\rm miss}$ is required to exceed 150 GeV. The events are categorized according to the number of b-jets, which is either exactly two or at least three, the latter case targeting b-associated production. The final discriminant is the transverse mass calculated from the b-jets and $E_{\rm T}^{\rm miss}$, and the resolution corresponds to 8%–27% of the A-boson mass.

$VH \text{ or } A \to ZH \text{ with } H \to h_{125}h_{125} \to b\bar{b}b\bar{b}$

Another Higgs-to-Higgs decay search involves the decay of a heavy scalar H boson into a pair of 125 GeV Higgs bosons and uses the $b\bar{b}b\bar{b}$ final state [87]. The H is produced either in association with an off-shell vector boson V (V = W or Z) (similar to 'Higgsstrahlung') or in $A \to ZH$ decay, where the A boson is

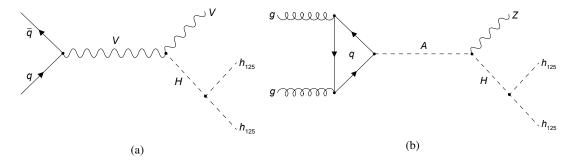


Figure 5: Illustrative Feynman diagrams for resonant Higgs pair production in association with a vector boson V, as predicted in some BSM scenarios. The heavy scalar H resonance, which decays into $h_{125}h_{125}$, originates from (a) an off-shell vector boson or (b) the decay of a neutral heavy pseudoscalar A.

produced via ggF. Feynman diagrams illustrating these processes at leading order are displayed in Figure 5. For VH production, the explored H mass range is 260-1000 GeV. In the case of $A \to ZH$, the explored mass ranges are $360 \le m_A \le 800$ GeV and $260 \le m_H \le 400$ GeV. Potential signal events are characterized by a leptonically decaying V boson and four b-jets. Three leptonic channels (0L, 1L, 2L) correspond to $Z \to \nu\nu$, $W \to \ell\nu$ and $Z \to \ell\ell$. The p_T of electrons and muons must exceed 7 GeV. The selected events contain at least four b-tagged jets with $p_T > 20$ GeV, which are paired to form the two h_{125} candidates. Events with identified hadronically decaying τ -leptons are vetoed to reduce backgrounds. The E_T^{miss} also forms part of the signal region definition, and its allowed values depend on the channel. Further criteria include several multivariate BDT discriminants to enhance the signal purity in each channel. The final discriminant is the reconstructed mass of the Higgs boson pair.

3.2 Searches for charged Higgs bosons

3.2.1 Charged Higgs bosons decaying into fermions

ATLAS performed searches for charged Higgs bosons $(H^+)^2$ in various decay channels. The fermionic final states explored in Run 2 are $\tau^+\nu$ [88], tb [89] and cb [90]. The decays into $\tau^+\nu$ and tb are predicted in the 2HDM, while the cb channel is relevant in the 3HDM.

Charged Higgs bosons can span a broad mass range and are thus classified as light, intermediate, or heavy. Light charged Higgs bosons have a mass below 160 GeV and can therefore be produced in top-quark decays, i.e. $t \to H^+b$. Top-quark pair production has a huge cross-section, so even a tiny branching fraction to H^+b can lead to a sizeable event rate. Charged Higgs bosons with a mass larger than that of the top-quark (called *heavy H*⁺ in this context) are produced in gg or gb processes via the tbH^+ coupling with additional b- and t-quarks in the final state (details of these calculations and how overlap is handled can be found in Ref. [27] and references therein). For charged Higgs bosons with a mass close to that of the top-quark, which defines the intermediate mass range, the $t\bar{t}$ and gg or gb production processes interfere, leading to a complicated situation [91]. These production processes are displayed in Figure 6.

The decay of the charged Higgs boson is also governed by its mass. In an aligned 2HDM, if the H^+ mass is larger than the sum of the top-quark and b-quark masses, then its decay into tb is dominant, followed by decay into $\tau^+\nu$. As in the case of neutral Higgs bosons, the Yukawa couplings to higher-mass particles are

² For simplicity and better readability, only the positive charge is indicated, but both charges are always implied.

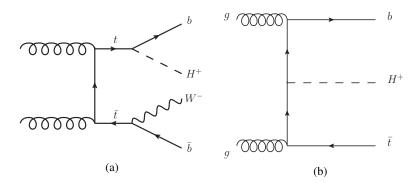


Figure 6: Illustrative Feynman diagrams for the production modes explored in ATLAS searches for charged Higgs bosons: (a) light H^+ production in top-quark decays, (b) t- and b-associated production of heavy H^+ . In the intermediate mass range, both production modes contribute.

larger. If the charged Higgs boson is lighter than the top quark, then the decay into $\tau^+\nu$ is dominant. The $\tau^+\nu$ channel is therefore relevant over the entire mass range and has been explored even in the difficult intermediate region.

$H^+ \rightarrow \tau^+ \nu$

The search for $H^+ \to \tau^+ \nu$ [88] is conducted over a wide mass range of 90–2000 GeV, and includes production through top-quark decays, the intermediate region, and t-associated production. Hadronic τ decays ($\tau_{\rm had}$) are selected, and the W-boson (from the decay of the top quark that is produced in association) decays either to jets or leptonically, which leads to three categories: τ +jets, τ + e or τ + μ . In the case of the τ +jets category, the τ candidate must have a $p_{\rm T}$ of at least 40 GeV, and the event must have $E_{\rm T}^{\rm miss} > 150$ GeV and at least three jets, one of which is b-tagged. These events are selected with an $E_{\rm T}^{\rm miss}$ trigger. In the case of the τ + ℓ categories, the events are selected with single-lepton triggers, the $\tau_{\rm had}$ must have $p_{\rm T} > 30$ GeV, there must be at least one b-tagged jet, and the $\tau_{\rm had}$ and the lepton must have opposite charge. The final discriminant in each category is the output score of a BDT, trained separately for five regions across the H^+ mass range.

$H^+ \rightarrow tb$

The search for $H^+ \to tb$ [89] considers H^+ production in association with, as well as decay into, t and b, leading to final states with many jets and b-jets. Events are required to contain exactly one lepton (electron or muon, with a p_T above 27 GeV), arising from one of the t-quark decays, which also motivates the usage of single-lepton triggers. The events must also have at least five jets with $p_T > 25$ GeV, and at least three of them must be b-tagged by the mv2c10 algorithm with a working point corresponding to 70% b-tagging efficiency. The events are then grouped into four signal-enriched categories: b 5j3b, 5jb4b, b6j3b and b7jets. Since both the production and the decay involve top quarks and b7jets, the modelling of b7jets backgrounds is the main challenge in this analysis. Data are used to correct and control both the shape and normalization of these background contributions. A sophisticated NN algorithm is trained separately in each category to discriminate between signal and background; this works very well when the b7 is heavy

³ The notation njmb means that the event has n jets of which m are b-tagged, and $\ge nj \ge mb$ means the event has at least n jets of which at least m are b-tagged.

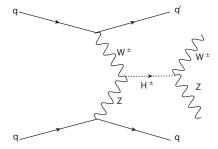


Figure 7: Illustrative Feynman diagram for the VBF production of a charged Higgs boson with subsequent decay into vector bosons.

and signal events are kinematically quite different from typical background events, but at lower masses the discrimination becomes weaker. The final discriminant is the output score of the neural network. The H^+ mass range explored is 200–2000 GeV. Above an H^+ mass of about 1 TeV the jets tend to merge, resulting in a loss of acceptance which could be recovered in a dedicated boosted analysis with large-radius jets.

$H^+ \rightarrow cb$

The search for $H^+ \to cb$ [90] focuses on H^+ production in $t\bar{t}$ decays, in a mass range of 60–160 GeV. One top quark decays into H^+b , and the other top quark is required to decay into Wb and then to a lepton, which is used to select such events via single-lepton triggers. The leptons must have a p_T greater than 27 GeV. To enter the signal regions, the events must also contain at least four jets, and at least three are required to be b-tagged. The fourth jet is assumed to come from the hadronization of the c-quark, although no dedicated c-tagger is used. The b-tagging uses the DL1r algorithm and four working points corresponding to different b-tagging efficiencies, which is also called pseudo-continuous b-tagging. The events are eventually grouped into six signal-enriched categories: 4j3b, 5j3b, 6j3b, 4j4b, 5j \geq 4b and 6j \geq 4b. The final discriminant is the output score of a neural network in regions with exactly three b-jets, and the total event yield is used in regions with four or more b-jets.

3.2.2 Charged Higgs bosons decaying into bosons

The charged Higgs boson can also decay into bosons. This was investigated by ATLAS in the Wa [92] and WZ [93] final states. The decay into Wa requires the presence of another scalar (a), which is assumed to be light in that ATLAS search. Such a signature is typical for 2HDM+a scenarios. More generally, the decay of the charged Higgs boson to final states with a W boson and a neutral Higgs boson can have sizeable branching fractions in large phase-space regions of the 2HDM.

The WZ decay channel was explored in the GM model, which predicts a fermiophobic charged Higgs boson with large couplings to vector bosons. This enables the production of the charged Higgs boson through VBF, and its subsequent decay into vector bosons, displayed in Figure 7. In the 2HDM, this process is strongly suppressed.

$H^+ \rightarrow W^+ a$

The search for $H^+ \to W^+ a$ [92] considers light H^+ mass hypotheses in the range of 120–160 GeV and also assumes the existence of a new light scalar a that has a mass of 15–72 GeV and decays into $\mu^+\mu^-$. This is a specific choice made in the analysis; the a-boson could decay differently, but the dimuon channel is

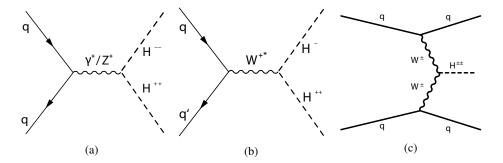


Figure 8: Illustrative Feynman diagrams for the production modes explored in ATLAS searches for doubly charged Higgs bosons: (a) pair production via the Drell-Yan process, (b) associated production with an H^+ , and (c) production via W-boson fusion.

favoured because it allows the mass to be reconstructed with very good resolution. The H^+ is produced in $t\bar{t}$ decays. At least one of the top quarks is required to decay to a lepton, which can then be used for triggering. The minimum p_T for the electron (muon) is 27 (10) GeV. Furthermore, the selected events must contain two opposite-charge muons that have an invariant mass consistent with that of the hypothesized a-boson. This leads to two signal-enriched categories: $e\mu\mu$ or $\mu\mu\mu$. Events are also required to contain at least three jets, one of them b-tagged. The final discriminant is the invariant mass of the two muons used to reconstruct the a-boson.

$H^+ \rightarrow W^+ Z$

The search for $H^+ oup W^+Z$ [93] is tailored to the GM model, in which the charged Higgs boson of the custodial five-plet (H_5^+) is fermiophobic and therefore has enhanced couplings to vector bosons. The W and Z bosons are assumed to decay leptonically. Events are selected using single-lepton triggers, and they are required to contain three leptons. The p_T of each lepton must be at least 25 GeV, and this requirement is raised to 27 GeV for the trigger-matched lepton. A W and a Z candidate are reconstructed from the leptons and the E_T^{miss} (since the leptonic decay of the W boson leads to a neutrino). To enrich the selection further in the signal process, events must contain two jets that are consistent with a typical VBF signature (large invariant mass of the dijet system and a high output score from a neural network that was trained on this signature). There is only one signal region, but two control regions are included in the fit to constrain the main backgrounds (ZZ and QCD-produced WZ) using data. The final discriminant is the invariant mass of the WZ system. The H^+ mass range explored in the search is 200–1000 GeV.

3.2.3 Doubly charged Higgs bosons

Some non-minimal BSM scenarios with an extended Higgs sector predict the existence of doubly charged Higgs bosons. ATLAS conducted searches for H^{++} in two channels: $H^{++} \rightarrow W^+W^+$ [94, 95] and $H^{++} \rightarrow \ell\ell$ [96]. These decays complement each other nicely, as either one or the other usually has a large branching fraction. The Drell–Yan process would produce H^{++} bosons in pairs; another possibility is production of one H^{++} in association with an H^+ , and a single H^{++} could also be created via vector-boson fusion. These production modes are displayed in Figure 8.

$H^{++} \rightarrow W^+W^+$

A search for $H^{++} \to W^+W^+$ [94] motivated by type-II seesaw models considered pair and associated production. In the case of pair production, both H^{++} are assumed to decay into two W bosons, while for associated production the H^{++} is assumed to decay into W^+W^+ , and the H^+ into W^+Z . Events are selected using single-lepton triggers. Six signal-enriched categories are defined: $2\ell SS$ (with same-sign charge), which is further split into ee, $\mu\mu$ and $e\mu$; 3ℓ , which is split into subcategories with or without a same-flavour opposite-charge lepton pair; and 4ℓ , which has too few events to be split. The leptons must each have $p_T > 20$ GeV, and the lepton that fired the trigger must have $p_T > 26$ GeV. Requirements that depend on the H^{++} mass are placed on the E_T^{miss} to further enrich the selections in potential signal events. The backgrounds are validated in regions with E_T^{miss} selections looser than those used to define the signal regions. The final discriminant is the event yield in each category. The H^{++} mass range explored is 200-600 GeV.

In a different analysis the results of a SM measurement of vector-boson scattering are reinterpreted to set limits on the VBF production of $H^{++} \rightarrow W^+W^+$ in the mass range of 200–3000 GeV [95]. This analysis selects events that have two same-sign leptons with $p_T > 27$ GeV, $E_T^{\rm miss} > 30$ GeV, and two high- p_T jets consistent with VBF production. The final fit is performed on a 2D discriminant of the dijet mass versus the transverse mass of the dilepton and $E_T^{\rm miss}$ system.

$H^{++} \rightarrow \ell^+ \ell^+$

The search for $H^{++} \to \ell^+ \ell^+$ [96] investigates pair production of H^{++} , with each H^{++} decaying into a pair of leptons $(e, \mu \text{ or } \tau)$ with the same charge. The same-charge requirement gives a striking signature that is not expected in most other processes. Lepton-flavour-violating decays are allowed and considered. Events are selected with two-lepton triggers. Final states with two, three or four light leptons (electrons or muons) are selected, meaning the only τ decays included are leptonic. Five signal-enriched categories are constructed: $ee, e\mu, \mu\mu, 3\ell$ and 4ℓ . The 2ℓ and 3ℓ categories must contain one same-sign lepton pair, and the 4ℓ category must contain two such pairs. The leading same-sign lepton pair must have an invariant mass of at least 300 GeV. This pair's mass is the final discriminant in the 2ℓ and 3ℓ regions, whereas the 4ℓ region has far fewer events and the final fit uses the event yield instead. The mass range explored is 400–1300 GeV.

3.3 Searches for additional scalars decaying into Higgs boson pairs

Enhanced non-resonant or resonant Higgs boson pair production, *HH*, is predicted in many BSM theories, whereas in the SM, the Higgs boson pair-production cross-section is too low to be currently observable at the LHC [97, 98]. It is several orders of magnitude smaller than the single-Higgs-boson production cross-section [27]. Searches for BSM physics in the di-Higgs sector are nevertheless very relevant.

Modifications to the non-resonant *HH* cross-section occur in BSM scenarios with new, light, coloured scalars [99], in composite Higgs models [100], in theoretical scenarios with couplings between pairs of top quarks and pairs of Higgs bosons [101], and in models with a modified coupling of the Higgs boson to the top quark. A description of this is beyond the scope of this review.

Sources of *HH* resonances include heavy Higgs bosons from extended Higgs sectors such as those in 2HDMs [26], the MSSM [29, 30], twin Higgs models [102], and composite Higgs models [100, 103]. Heavy resonances that decay into pairs of Higgs bosons also include spin-0 radions and spin-2 gravitons from the Randall-Sundrum model [104–106], and stoponium states in supersymmetric models [107]. The results from searches for spin-2 resonances decaying into *HH* are not covered here.

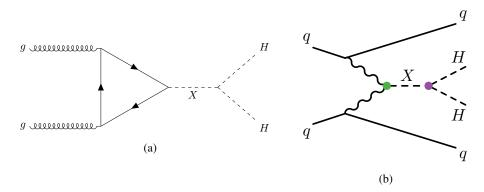


Figure 9: Illustrative Feynman diagrams for the production modes explored in ATLAS searches for resonant Higgs boson pairs: (a) gluon–gluon fusion (ggF) and (b) vector-boson fusion (VBF).

The rich diversity of decay channels and final states presented here is important not only because it enhances the discovery potential, but also because it helps us understand the sensitivity of various decay channels for observing Higgs boson pair production, and improves the projections in studies for future high-luminosity and high-energy colliders. Now that experience has been accumulated regarding detector performance and cut-based analyses, there is increased usage of modern machine-learning techniques, which enhance the performance of many aspects of the searches.

For consistency with the cited publications, the 125-GeV Higgs boson is now denoted H in the context of Di-Higgs searches.

3.3.1 Resonant HH

This subsection covers ATLAS searches for resonant Higgs boson pair production (via a new scalar) in the ggF $HH \to b\bar{b}b\bar{b}$, VBF $HH \to b\bar{b}b\bar{b}$, $HH \to b\bar{b}\tau^+\tau^-$, $HH \to b\bar{b}\tau^+\tau^-$ (boosted) and $HH \to b\bar{b}\gamma\gamma$ topologies. Both the ggF and VBF production modes are used here, and are therefore displayed in Figure 9. Then follows a full Run 2 combination of the channels with these final states, based only on the ggF production mode because it is the strongest.

$ggF HH \rightarrow b\bar{b}b\bar{b}$

This is a search for a new boson which would be revealed by resonant pair production of SM Higgs bosons via gluon–gluon fusion, using the $b\bar{b}b\bar{b}$ final state and 126–139 fb⁻¹ of data [108]. The analysis uses two separate complementary channels, resolved and boosted, to target the 250 GeV to 1.5 TeV and 900 GeV to 5 TeV mass ranges, respectively. In the former the four b-quark jets are reconstructed individually, and in the latter they are paired in two large-radius jets. Large-radius jets are not b-tagged directly; instead, track-jets are matched to the large-radius jets and are then subjected to b-tagging algorithms. The four-momenta of the two SM Higgs boson candidates are rescaled so that each conforms to a mass of 125 GeV, and the final discriminant is the 'corrected m(HH)', the invariant mass obtained from the sum of these rescaled four-momenta. This search improves on previous versions, with machine-learning enhancements in several areas, an extended search range and better b-tagging.

VBF $HH \rightarrow b\bar{b}b\bar{b}$

This is a generic inclusive search for a resonance with a mass m_X of 260–1000 GeV, using 126 fb⁻¹ of data. It is based on VBF Higgs boson pair production, characterized by a large rapidity gap between the two jets from the quarks radiating the vector bosons, and uses the dominant $b\bar{b}b\bar{b}$ decay mode of the two Higgs bosons [109]. The analysis has two signal classes. Firstly, a broad resonance (width $\approx 10\%$ –20%) is considered, corresponding to a heavy scalar of a type-II 2HDM [26]. Secondly, a narrow resonance with a fixed generated width of 4 MeV is used as a signal benchmark. Events with four central b-tagged jets with $p_T > 40$ GeV and at least two forward jets with $p_T > 30$ GeV are selected. The b-jet pairing optimizes the formation of dijets compatible with Higgs boson decays, taking into account the expected correlation of the four-b-jet invariant mass with the Lorentz boost of the Higgs bosons and thus with the angular separation of the two b-jets in each dijet. A machine-learning approach corrects the b-jet energies for effects not considered in the default calibration. As a result, the $H \to b\bar{b}$ mass peak is closer to 125 GeV, and the resolution for a simulated 600 GeV resonance improves by about 25%. Several additional requirements suppress sources of dijet background. The final discriminant is the four-b-jet invariant mass.

$HH \rightarrow b\bar{b}\tau^+\tau^-$

This analysis searches for resonant HH production, using 139 fb⁻¹ of data, in final states with two opposite-sign τ -leptons and two b-jets, with at least one τ_{had} candidate [110]. The search targets a narrow resonance with m_X in the range 251–1600 GeV. To be selected, events must contain signatures consistent with the visible part of a τ_{had} decay ($\tau_{had\text{-}vis}$) as well as E_T^{miss} appropriate for the neutrinos from the decays of the τ -leptons and b-hadrons. The analysis is split into three categories based on the trigger and the τ -lepton decay mode. Events in the $\tau_{had}\tau_{had}$ category are selected using a combination of single- $\tau_{had\text{-}vis}$ triggers, with a p_T threshold of at least 80 GeV, and di- $\tau_{had\text{-}vis}$ triggers, with a p_T requirement of 35 (25) GeV for the leading (subleading) $\tau_{had\text{-}vis}$. Events in the $\tau_{lep}\tau_{had}$ categories were recorded using a combination of single-lepton triggers (which defines one category) or lepton-plus- $\tau_{had\text{-}vis}$ triggers (used for the other category). The lepton's p_T requirements depend on the lepton's flavour and the data-taking period and are in the range of 14–26 GeV. Multivariate discriminants are used to reject the backgrounds; the most important variables entering these discriminants are the reconstructed Higgs boson masses and the di-Higgs mass. The final fits are performed on the output scores of these discriminants.

$HH \rightarrow b\bar{b}\tau^+\tau^-$ (boosted)

This search uses 139 fb⁻¹ of data and it investigates resonant HH production in final states with two opposite-sign hadronically decaying τ -leptons and two b-jets. In this incarnation of the search, a new technique for reconstructing and identifying τ pairs with a large boost is exploited [111]. The Higgs boson pair is produced by ggF, and the search focuses on a 'heavy', narrow, scalar resonance in the mass range 1–3 TeV. Reference [111] includes a dedicated benchmark of the new di- τ tagger as well as its performance in terms of rejection rate for light-quark- and gluon-initiated jets misidentified as di- τ objects using multivariate techniques. Events are selected if they satisfy a rather high trigger E_T threshold (at least 360 GeV) for a large-radius jet. For orthogonality with $HH \to b\bar{b}b\bar{b}$, events with more than one large-radius b-tagged jet are vetoed. The discriminating variable is the Higgs boson pair mass.

$HH \rightarrow b\bar{b}\gamma\gamma$

Searches are performed for resonant Higgs boson pair production via ggF and VBF in the $b\bar{b}\gamma\gamma$ final state with 139 fb⁻¹ of data [112]. The probed range for a narrow resonance is 251 $\leq m_X \leq$ 1000 GeV. The analysis employs multivariate methods for the photon energy calibration, the *b*-tagging of jets, and the

rejection of background processes. In the context of the resonant search, non-resonant HH production is considered as a background. Events are selected if they have exactly two b-jets, at least two photons, and the two leading photons have an invariant mass within a window around the SM Higgs boson mass. Other criteria reject possible backgrounds. The photon identification is particularly stringent and the latest high-performance b-jet tagger DL1r is used [60]. Two BDTs are trained to discriminate between the di-Higgs signal and either the non-resonant backgrounds or the resonant single-Higgs-boson backgrounds, and the combined BDT score is used to define two signal-enriched categories. The reconstructed resonance mass, $m_{bb\gamma\gamma}$, is used in the BDT training. The final discriminant is the diphoton invariant mass $m_{\gamma\gamma}$.

Combination for HH

A combination of searches for resonant Higgs boson pair production was performed recently [113], using the bbbb, $bb\tau\tau$ and $bb\gamma\gamma$ final states and up to 139 fb⁻¹ of data. The gluon–gluon fusion production mode is considered because it is typically the dominant production mechanism for heavy Higgs bosons. The tested mass range for the new scalar resonance is 251 GeV $\leq m_X \leq$ 5 TeV. Compared to other channels, the three included decay modes provide better sensitivity to Higgs boson pair production because they either have large branching fractions or are easy to discriminate from background processes. The previous combination of searches for resonant Higgs boson pair production [114] covered six channels but it was performed for up to 36.1 fb⁻¹ of data.

3.3.2 Resonant HH/SH/SS decaying into W bosons

This section covers ATLAS searches for resonant Higgs boson or heavy scalar pair production in the following topologies: $HH/SS \rightarrow WW^*WW^*$, $HH \rightarrow b\bar{b}WW^*$, $HH \rightarrow \gamma\gamma WW^*$ and $SH \rightarrow W^+W^-\tau^+\tau^-$.

$HH/SS \rightarrow WW^*WW^*$

This search uses 36 fb^{-1} of data and covers either resonant Higgs boson pair production or resonant production of a pair of heavy scalar particles (S) [115]. The final states considered have either two same-sign leptons, three leptons or four leptons, which defines three categories:

$$WW^*WW^* \to \ell \nu + \ell \nu + 4q,$$

$$WW^*WW^* \to \ell \nu + \ell \nu + \ell \nu + 2q,$$

$$WW^*WW^* \to \ell \nu + \ell \nu + \ell \nu + \ell \nu.$$

The search range is $135 \le m_S \le 340$ GeV for the pair of new scalars and $260 \le m_X \le 500$ GeV for the scalar progenitor of the pair of Higgs bosons or new scalars. The production modes considered are ggF, VBF and production in association with a W or Z boson or a top-quark pair. All scalars are assumed to be on-shell and the heavy resonance decays mostly into the pair of scalars for the models considered. Electrons are identified using medium (tight) criteria [67] for the four-lepton channel (two- and three-lepton channels) and must have $p_T > 10$ GeV. Muons are identified using medium (tight) criteria [65] for the four-lepton channel (two- and three-lepton channels) and must have $p_T > 10$ GeV. Jets are required to have $p_T > 25$ GeV and events containing b-jets are vetoed to make this search orthogonal to similar searches with final states involving at least one $H \to b\bar{b}$ decay. A final selection uses a multivariate procedure which includes several kinematic variables depending on the category. These selections optimize the discriminating power for the signal across a set of benchmark mass points for both X and S.

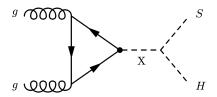


Figure 10: Illustrative Feynman diagram that contributes to $X \to SH$ production via the gluon–gluon fusion process.

$HH \rightarrow b\bar{b}WW^*$

Searches are performed for resonant Higgs boson pair production in the $b\bar{b}WW^*$ decay mode and the $b\bar{b}\ell\nu qq$ final state with 36 fb⁻¹ of data [116]. The probed mass range for the scalar hypotheses is $500 \le m_X \le 3000$ GeV. The $H \to WW^*$ branching fraction is the second largest after $H \to b\bar{b}$, so the $b\bar{b}WW^*$ final state is important provided that the signal can be well separated from the dominant $t\bar{t}$ background. The resonant search uses two complementary procedures to reconstruct the Higgs boson that decays into $b\bar{b}$, these being 'resolved' and 'boosted', where for the latter case, a single large-radius jet represents the $b\bar{b}$ pair. The detector signature is one charged lepton (e/μ) , large $E_{\rm T}^{\rm miss}$, and four or more jets (exactly two of which are b-tagged and at least two are non-b-tagged). For events to be selected, electrons must be isolated and satisfy tight identification requirements, both electrons and muons must have $p_{\rm T} > 27$ GeV, resolved jets must have $p_{\rm T} > 20$ GeV and boosted jets must have $p_{\rm T} > 250$ GeV. The dominant $t\bar{t}$ backgrounds are constrained by using several data control regions. The final discriminant is the reconstructed resonance mass m_{HH} .

$HH \rightarrow \gamma \gamma WW^*$

This search for resonant Higgs boson pair production probes the $\gamma\gamma WW^*$ channel and the $\gamma\gamma\ell\nu jj$ final state, using 36 fb⁻¹ of data [97]. The mass range searched for a narrow-width resonance is $260 \le m_X \le 500$ GeV. This search benefits from the large $H \to WW^*$ branching fraction, the clear signature from the photon pair and lepton, and good resolution for the diphoton invariant mass $m_{\gamma\gamma}$. The selection includes $p_T^{\gamma\gamma} > 100$ GeV, except for $m_X < 400$ GeV, and $m_{\gamma\gamma}$ must lie within a window around the Higgs boson mass. A selection on E_T^{miss} was found to not add sensitivity. The final discriminant is $m_{\gamma\gamma}$.

$X \rightarrow SH \rightarrow VV\tau^+\tau^-$

This search targets a new heavy scalar particle X decaying into a SM Higgs boson and a new singlet scalar particle S, where the Higgs boson decays into τ -leptons, $H \to \tau^+\tau^-$, and the new scalar decays into vector bosons, $S \to VV$ (with V being W or Z) [117]. One of these vector bosons decays to one or two light leptons and the other decays hadronically or into neutrinos. The search uses 140 fb⁻¹ of data. Figure 10 displays a representative Feynman diagram. The mass range for the progenitor scalar is $500 \le m_X \le 1500$ GeV while that of the new scalar (with decay branching fractions as expected in the SM) is $200 \le m_S \le 500$ GeV. Events are selected if they have two hadronically decaying τ -leptons, and one or two light leptons ($\ell = e, \mu$) from the vector bosons. The signal purity is enhanced by using multivariate techniques based on BDTs exploiting the different kinematic distributions of the signal and background. The final fit is performed using both the reconstructed m_X and m_S in a 2D discriminant.

$X \to SH \to b\bar{b}\gamma\gamma$

This search considers an extended BSM Higgs sector and targets a new heavy scalar X decaying into a

Higgs boson and a new lighter scalar S, given by $X \to S(b\bar{b})H(\gamma\gamma)$, and uses 140 fb⁻¹ of data [118]. The search ranges are $170 \le m_X \le 1000$ GeV and $15 \le m_S \le 500$ GeV. The signature includes a diphoton, with a reconstructed mass corresponding to a SM h_{125} Higgs boson, and two b-tagged jets. The new boson's width is assumed to be narrow. The final discriminant uses parameterized neural networks which enhance the signal purity and provide sensitivity across the explored region of the (m_X, m_S) plane.

3.4 Searches for additional scalars and exotic decays of the Higgs boson

Many of the theoretical models proposed in Section 2 motivate the search for exotic Higgs boson decays, reviewed for example in Ref. [119]. These include models addressing the baryon asymmetry of the universe [120], the naturalness problem [121], the nature of dark matter [122] or the anomalous magnetic moment of the muon [123]. The Higgs boson has a particularly narrow width, so its branching fraction to BSM particles via exotic decays could be sizeable. The next subsection discusses analyses to constrain the branching fraction for Higgs boson decays into invisible particles, and the two following subsections explore the suite of ATLAS Run 2 searches probing exotic and rare decays of the Higgs boson.

3.4.1 Exotic decays of the Higgs boson to invisible final states

Many BSM theories predict invisible decays of the Higgs boson. As dark matter (DM) particles must be massive, they could couple strongly to the Higgs boson, making it an important portal for their discovery. Measuring the branching fraction for Higgs boson decays into invisible particles, $\mathcal{B}(H \to \text{invisible})$, can lead to constraints on the dark sector. The SM Higgs boson can decay invisibly to neutrino final states, but the branching fraction is very small (0.1%). Although the three searches described here have a progenitor Higgs boson at $m_H = 125$ GeV, they can also constrain other possible BSM scalar bosons. Searching for decays of the Higgs boson to invisible final states is therefore a powerful way to probe BSM physics.

$ZH, H \rightarrow \text{invisible}$

Using Higgs boson production in association with a Z boson, a search was performed [124] for an excess of events in the invisible decay channel of the Higgs boson. In this search, events must have two leptons $(2e \text{ or } 2\mu)$ with $p_T^\ell > 20$, 30 GeV that form a Z boson, have $E_T^{\text{miss}} > 90$ GeV, and satisfy other criteria. The final discriminant for the invisible decays of the Higgs boson is based on the output of a BDT. For the model-dependent searches (simplified DM models and the 2HDM+a) the final discriminant is the transverse mass calculated from the E_T^{miss} and the di-lepton system.

$VBF, H \rightarrow invisible$

This search probes the SM Higgs boson as well as possible additional BSM scalar bosons, produced mostly via vector-boson fusion, that are all envisaged to subsequently decay into invisible particles [125]. The scalar boson mass range is $50 \text{ GeV} \le m_X \le 2 \text{ TeV}$. This is an improved version of previous similar analyses [126], not only with more data, but also with a refined analysis strategy, finer binning in the dijet mass, new binning in dijet azimuthal separation as well as in jet multiplicity, and it includes new methods to improve the evaluation of the backgrounds. The selection for the VBF production mode was improved to require events to have two energetic jets which exhibit a large rapidity separation and a large dijet invariant mass, and to contain sizeable $E_{\rm T}^{\rm miss}$. Events with additional jets are included only if the additional jets were shown to arise from final-state radiation. The event selection in the signal region relies

on a number of topological and kinematical requirements that are used to define 16 signal-enriched regions (SRs). To constrain the dominant backgrounds, which are $Z \to \ell\ell$ and $W \to \ell\nu$, 16 corresponding control regions are constructed to be kinematically similar to the SRs but have a different requirement on $E_{\rm T}^{\rm miss}$ in order to enrich these regions in background events. The signal and control regions are then subjected to maximum-likelihood fits to extract limits on the branching fraction of $H \to {\rm invisible}$.

Combination of searches for $H \rightarrow$ invisible

A statistical combination of six searches for $H \to \text{invisible}$ decays across several production modes of the SM Higgs boson yields the most sensitive direct constraint on its invisible decays yet obtained by ATLAS [127]. The five Higgs boson production modes are VBF + $E_{\mathrm{T}}^{\mathrm{miss}}$, $Z \to \ell\ell + E_{\mathrm{T}}^{\mathrm{miss}}$, $t\bar{t} + E_{\mathrm{T}}^{\mathrm{miss}}$, VBF + $E_{\mathrm{T}}^{\mathrm{miss}} + \gamma$, and jet + $E_{\mathrm{T}}^{\mathrm{miss}}$, all using the full Run 2 dataset (139 fb⁻¹). The $H \to \mathrm{invisible}$ combination from Run 1 is also included. The statistical combination of the analyses is performed by constructing the product of their respective likelihood functions and maximizing the resulting profile likelihood ratio, with careful treatment of possible correlations between uncertainties.

$ZH, H \rightarrow \gamma \gamma_d$

This is a search for a dark photon [128] using 139 fb⁻¹ of data. The dark photon is the boson of the $U(1)_D$ gauge group of the dark sector. This channel is often referred to as the *vector portal* because there is kinetic mixing between the Abelian gauge field of the SM and that of the dark sector. The mixing enables the exotic decay of the SM Higgs boson, $H \to \gamma \gamma_d$, which is probed in this analysis, assuming associated production of ZH with $Z \to \ell^+\ell^-$ ($\ell = e, \mu$). The signature consists of a photon with an energy $E_{\gamma} = m_H/2$ in the Higgs boson's centre-of-mass frame and a similar amount of E_T^{miss} which originates from the escaping γ_d . The leptons are used for triggering and provide a Z-boson mass constraint. The dominant reducible background processes are estimated using data-driven techniques. A BDT technique is adopted to enhance the sensitivity of the search. The transverse mass m_T of the $\gamma - E_T^{\text{miss}}$ system has a distinctive kinematic edge at the Higgs boson mass and is used as the final discriminant.

3.4.2 Exotic decays of the Higgs boson or a heavy scalar into (pseudo)scalars or vector bosons

This section covers ATLAS searches for exotic decays of the Higgs boson into (pseudo)scalars or vector bosons in the intermediate state, including the searches for $H \to XX/ZX \to 4\ell$, $H \to aa \to b\bar{b}\mu^+\mu^-$, $H \to aa \to (b\bar{b})(b\bar{b})$, $H \to aa \to \gamma\gamma jj$, $H \to aa \to 4\gamma$ and $\Phi \to SS \to LLP$, where $SS \to LLP$ denotes decays of scalar long-lived particles (LLP). Searches for $H \to Za \to \ell^+\ell^- + jet$, $H \to Za \to \ell^+\ell^- + \gamma\gamma$ and $H \to \chi_1\chi_2$ are also covered in this section.

$H \rightarrow XX/ZX \rightarrow 4\ell$

This search targets a new spin-0 or spin-1 boson from the exotic decay of a SM Higgs boson into four leptons ($\ell = e, \mu$) [129]. The intermediate state contains two on-shell, promptly decaying bosons $H \to XX/ZX \to 4\ell$, where the new boson X is in the mass range $1 \le m_X \le 60$ GeV. The X boson can be the dark vector boson Z_d of the Hidden Abelian Higgs Model (HAHM) [17, 18] or the scalar/pseudoscalar of the 2HDM+S or 2HDM+a, respectively [18]. Figure 11 shows the relevant Feynman diagrams for the three analyses in Ref. [129], where ZZ_d probes the hypercharge portal, Z_dZ_d explores the Higgs portal for the dark vector boson, and aa/ss couple to SM particles through mixing with the SM Higgs field in models with an extended Higgs sector. In this last case, the selected final-state leptons are exclusively muons.

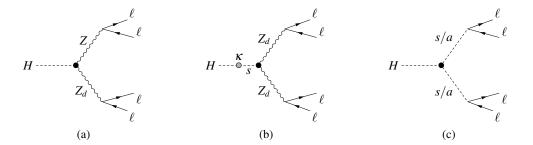


Figure 11: Illustrative Feynman diagrams for exotic decays of the Higgs boson into four leptons induced by intermediate dark vector bosons via (a) the hypercharge portal where ϵ measures the hypercharge kinetic mixing and (b) the Higgs portal, where s is a dark Higgs boson and κ measures the Higgs boson coupling, and (c) is the Higgs boson decay via scalars s or pseudoscalars a.

The three analyses share a common event preselection but differ in the subsequent steps of selecting the candidate final-state leptons, assigning them to quadruplets, selecting one of those quadruplets, and placing further requirements on the selected quadruplet. In the Z_dZ_d case, the analysis is somewhat inspired by the related SM Higgs boson discovery channel [130], with some important differences, e.g. the similar invariant masses of dilepton pairs that each form a Z_d must not be compatible with the SM Z boson. The final discriminant is the reconstructed Z_d mass in the range $15 \le m_X \le 60$ GeV. The 4μ -final-state analysis extends the search region to cover $1 \le m_X \le 15$ GeV, again with subtly different event selections. The ZX analysis looks for an excess in what would be the off-shell boson's mass distribution in the ATLAS SM $H \to ZZ^* \to 4\ell$ analysis [130]; however, there are differences in the dilepton cuts, alternative pairing requirements and quadruplet ranking, among others.

$H \rightarrow aa \rightarrow b\bar{b}\mu^{+}\mu^{-}$

ATLAS has searched for the exotic decay of the Higgs boson into a pair of light new BSM pseudoscalar mediator particles, aa, where one of them decays into a b-quark pair and the other one onto a muon pair [131]. This search uses the full luminosity of 139 fb⁻¹, and also introduces machine-learning techniques to suppress the backgrounds and enhance the search sensitivity. The final discriminant is the dimuon invariant mass, and its very clean spectrum is searched for a narrow resonance with a mass between 16 and 62 GeV. The pseudoscalar couplings are assumed to be proportional to mass, so the rare but clean $a \to \mu^+\mu^-$ decay is balanced by the more probable $a \to b\bar{b}$ decay. This analysis has particular sensitivity to scenarios where there are enhanced lepton couplings [132], in which case $\mathcal{B}(a \to \mu^+\mu^-)$ may also be large. The LLP version of this search is described in Section 9.1.1 of a companion report [133].

$H \rightarrow aa \rightarrow (b\bar{b})(b\bar{b})$

This search probes BSM exotic decays of the Higgs boson into a pair of new spin-0 particles which then each decay into a pair of b-quarks [134]. The mass range explored for the possible new boson is $15 \le m_a \le 30$ GeV, where a large boost can lead to collimated decay products. In this case, a specific analysis strategy must be used because the jets from the hadronization of separate b-quarks within a pair may merge into a single jet. A multivariate technique considers several jet characteristics in order to perform the di-b-quark selection. The search considers the production of a Higgs boson in association with a Z boson, and uses 36 fb⁻¹ of data. It complements the previous search in the same final state

performed with the same dataset in the range $20 \le m_a \le 60$ GeV, where the decay products are usually well separated [135]. An additional feature of the new search is a novel strategy to treat the collimated $a \to b\bar{b}$ decays. The events must contain the dilepton decay $(\ell^+\ell^-, \ell = e/\mu)$ of the Z boson and the two merged $a \to b\bar{b}$ decays, all satisfying minimal kinematic requirements, and mass compatibility requirements are imposed on the a-bosons. The final discriminant is $m_{b\bar{b}}$, which allows m_a to be estimated.

$H \rightarrow aa \rightarrow 4\gamma$

This is a search for the exotic Higgs boson decay into two axion-like particles (ALPs) where each ALP decays into two photons [136]. The search is sensitive to recently proposed models that could explain the tension between theory and experiment for the anomalous magnetic moment of the muon. The probed mass range is from 100 MeV to 62 GeV and ALP-photon couplings $C_{a\gamma\gamma}$ are in the range 10^{-5} TeV⁻¹ $\leq C_{a\gamma\gamma}/\Lambda \leq 1$ TeV⁻¹ (where Λ is the new physics scale, assumed to be in the TeV range). The signatures may therefore include significantly displaced $a \to \gamma\gamma$ decay vertices and highly collinear photons. The search uses 140 fb^{-1} of data. An ALP mass of $m_a = 3.5$ GeV marks the transition from a boosted event topology to a resolved event topology. Neural network classifiers were trained to distinguish between single-photon and collimated-photon signatures in the boosted region. The prompt-decay and long-lived scenarios are separated at a coupling of $C_{a\gamma\gamma}/\Lambda \geq 0.1$ TeV⁻¹, while small couplings $C_{a\gamma\gamma}/\Lambda \leq 10^{-5}$ TeV⁻¹ imply that the ALP escapes the detector. A dedicated set of search strategies were developed to handle the various scenarios, including the long-lived $a \to \gamma\gamma$ decays, which are probed here for the first time. The signal region examines the reconstructed invariant mass of all photon candidates, $m_{\text{inv}}^{\text{reco}}$, which is expected to peak at the Higgs boson mass, while the background is estimated from the sidebands. The final discriminant is the ALP mass m_a^{reco} , where a narrow resonance is sought.

$H \rightarrow aa \rightarrow \gamma \gamma j j$

This is the first search for a Higgs boson decaying into a pair of new (pseudo)scalar bosons where one of the new bosons decays into a pair of photons and the other decays into a pair of gluons [137]. It is complementary to the $H \to aa \to 4\gamma$ analysis, which is more sensitive when the new sector has enhanced photon couplings. The search envisages a new sector where the ratio of photon and gluon couplings to the a-boson is similar to the ratio of couplings to the SM Higgs boson. It is also applicable to the mixed $H \to aa' \to \gamma \gamma jj$ scenario. To enhance the sensitivity, the VBF Higgs boson production mode is selected by requiring two light-quark jets with a large opening angle and a large invariant mass, in addition to the jets which are decay products of the a-boson. The mass range explored for the a-boson is 20–60 GeV and the search uses 36.7 fb⁻¹ of data. The two pairs of signal candidates (a diphoton and a dijet) form a Higgs boson candidate if their combined reconstructed invariant mass is in the range $100 \le m_{\gamma\gamma jj} \le 150$ GeV. The final discriminant is the diphoton mass $m_{\gamma\gamma}$, which has excellent resolution, and is the proxy for the a-boson mass m_a .

$\Phi \rightarrow SS \rightarrow LLP$

This is a dedicated search for pair-produced neutral long-lived scalar particles, SS, where the progenitor is a Higgs boson or more generally an additional scalar boson [138]. The decay $\Phi \to SS \to f\bar{f}f\bar{f}$ has fermions in the final state. The mass range for the scalar boson progenitor Φ is 60–1000 GeV and that for the LLP intermediate-state scalar bosons S is 5–475 GeV. The search uses 139 fb⁻¹ of data. In the hypothesized physics process where the scalar has the largest mass m_S (475 GeV), decays into top quarks dominate ($\mathcal{B} > 99\%$). Conversely, for the hypothesis with the lightest m_S (5 GeV), decays into charm quarks dominate ($\mathcal{B} \approx 75\%$), followed by decays into τ -leptons ($\mathcal{B} \approx 25\%$). For the other m_S

hypotheses, the branching fractions are approximately constant and typically 85%:8%:5% for $b\bar{b}$, $c\bar{c}$, and $\tau^+\tau^-$, respectively. The SM fermions from the LLP decay result in displaced jets, where the proper lifetime in distance units is $c\tau\in[20\text{ mm},10\text{ m}]$. The event selection in this analysis therefore requires two non-standard displaced jets. There are two selections, one optimized for $m_{\Phi}\leq 200\text{ GeV}$ and the other for $m_{\Phi}\geq 200\text{ GeV}$. The dominant background is SM multijet production. This search employs a new per-jet method to discriminate between signal-like displaced jets and the non-displaced jets or other background sources, with the help of a deep neural network using an adversarial training scheme (the first such deployment in ATLAS). Per-event boosted decision trees use the per-jet neural network scores and other event-level variables to select signal events. Finally, a data-driven ABCD method is applied to estimate the background. The statistical signal-hypothesis test is performed simultaneously with the data-driven background estimation in all regions of the ABCD plane, so that the amount of signal dynamically affects the background prediction. Further LLP searches are reviewed in a companion report in this journal [133].

$H \rightarrow Za \rightarrow \ell^+\ell^- + \text{jet}$

This search investigates Higgs boson decay into a Z boson and a light bosonic resonance ($m_a < 4$ GeV) or a charmonium state which further decay into the two-lepton+jet final state, using 139 fb⁻¹ of data [139]. The branching fractions $\mathcal{B}(H \to Za)$ and $\mathcal{B}(H \to aa)$ can be independent, and therefore searches for $H \to aa$ do not constrain $\mathcal{B}(H \to Za)$. By targeting the $H \to Za$, $a \to$ hadrons decay channel, this search accesses new, previously unexplored regions of the parameter space. Higgs boson candidates are reconstructed from the lepton-pair+jet system, which requires $m_{\ell\ell j et}$ to be compatible with the mass of the SM Higgs boson. With the goal of enhancing the signal, substantial progress was made in the use of jet-substructure techniques in boosted final states. Various jet-substructure variables are combined, using machine-learning techniques, to improve the reconstruction of a light, boosted, hadronic final state. The background is dominated by Z+jet events and this is estimated with a modified data-driven ABCD method. The hadronic final states of the mesons in $H \to Z\eta_c$ and $H \to ZJ/\Psi$ decays are included, but they have SM branching fractions of 1.4×10^{-5} and 2.2×10^{-6} , respectively, and are therefore negligible. The final discriminant is the $m_{\ell\ell j et}$ variable.

$H \rightarrow Za \rightarrow \ell^+\ell^- + \gamma\gamma$

This search probes Higgs boson decay into a Z boson and a light pseudoscalar particle $(0.1 < m_a < 33 \, \text{GeV})$ which further decay into a two-lepton+two-photon final state, using 139 fb⁻¹ of data [140]. Light pseudoscalars that couple to Higgs bosons appear in a wide range of BSM scenarios. As this is a relatively new search, it probes an unexplored parameter space for models with ALPs and extended scalar sectors. The photons are treated either as a single cluster ($m_a < 2 \, \text{GeV}$) or as two resolved clusters. The dominant background is from SM Z-boson production in association with photons or jets. A SM Higgs boson compatibility requirement is placed on $m_{Z\gamma}$ or $m_{Z\gamma\gamma}$ for the merged or resolved categories, respectively. The statistical analysis relies on fitting the $m_{\gamma\gamma}$ and $\Delta R_{Z\gamma}$ distributions simultaneously. The latter variable is the angular isolation of the lepton–photon system.

$ZH, H \rightarrow \chi_1 \chi_2$

In this search, the Higgs boson is envisaged to decay into the two lightest neutralinos, $H \to \tilde{\chi}_1^0 \tilde{\chi}_2^0$, in a NMSSM scenario [141]. The search also requires $\tilde{\chi}_2^0 \to a \tilde{\chi}_1^0$ with $a \to b \bar{b}$ where a is the additional pseudoscalar in the NMSSM, assumed to be lighter than the SM Higgs boson. The analysis therefore focuses on the Peccei–Quinn symmetry limit of the NMSSM. The Higgs boson is produced in association

with a Z boson, and the search uses 139 fb⁻¹ of data. The final-state signature consists of the two oppositely charged leptons from the Z-boson decay (for the trigger), two or more jets with at least one from a b-quark, and $E_{\rm T}^{\rm miss}$ from the two $\tilde{\chi}_1^0$ neutralinos. The search is performed for m_a values between 20 and 65 GeV, and for a few sets of fixed values of $m_{\tilde{\chi}_1^0}$ and $m_{\tilde{\chi}_1^0}$. The main SM backgrounds in this search are Z bosons produced with heavy-flavour jets, and $t\bar{t}$ events. The final discriminant is the dijet invariant mass.

3.4.3 Rare, exclusive Higgs boson decays

This section collects the searches for rare, exclusive decays of the Higgs boson. First described is the search for $H \to ee/e\mu$ and the search for the lepton-flavour-violating decays $H \to e\tau/\mu\tau$. Then follow searches for decays into a meson and a photon, $H \to \omega/K^* + \gamma$, $H \to (J/\Psi, \Psi(2S), \Upsilon(nS)) + \gamma$ and $H \to D^* + \gamma$, which probe some quark Yukawa couplings and two flavour-violating decays.

$H \rightarrow ee/e\mu$

This is the first ATLAS search for Higgs boson decay into an electron–positron pair, $H \to ee$, which should have a SM rate too small to be observed with the current dataset. In the same search, Higgs boson decay into an electron–muon pair, $H \to e\mu$, is also considered, which could indicate BSM physics with lepton flavour violation (LFV) [142]. The search closely follows that for the SM Higgs boson decay $H \to \mu^+\mu^-$ [143] and uses 139 fb⁻¹ of data. The background in the ee search is dominated by Drell–Yan events, top-quark pair $(t\bar{t})$ events and diboson (ZZ,WZ) and WW) events. In the $e\mu$ search, a much smaller yield of SM background events is expected. The final discriminants are m_{ee} and $m_{e\mu}$.

$H \rightarrow e\tau/\mu\tau$

This is a direct search for LFV in Higgs boson decays, $H \to e\tau$ and $H \to \mu\tau$, using 138 fb⁻¹ of data [144]. It may be possible for Higgs boson decays to exhibit flavour-changing dynamics, leading to the discovery of LFV at the LHC. Both the leptonic ($\tau \to \ell\nu_\ell\nu_\tau$) and hadronic ($\tau \to \text{hadrons }\nu_\tau$) decay channels of the τ -lepton are studied, as shown in Figure 12. The background estimation techniques include the use of templates from simulations with input from data-driven methods, and a method based on exploiting the symmetry between prompt electrons and prompt muons in the SM backgrounds. A multivariate analysis technique is deployed to further improve the separation of signal and background.

$H \rightarrow \omega/K^* + \gamma$

Searches for the rare exclusive decays $H/Z \to \omega \gamma$ and $H \to K^* \gamma$ can probe flavour-conserving and flavour-violating Higgs boson couplings to light quarks [145]. The search used 89.5 fb⁻¹ and 134 fb⁻¹ of data, respectively, for the two decays. This search is interesting because it looks for possible BSM Higgs boson couplings to light first- and second-generation quarks. Most of the previous investigations target the heavier second- and third-generation fermions, with stronger couplings to the Higgs boson. The ω and K^* mesons are reconstructed via their dominant decays into $\pi^+\pi^-\pi^0$ and $K^\pm\pi^\pm$ final states, respectively. The dominant background arises from inclusive γ + jet or multijet processes. This background model is derived using a fully data-driven template approach and validated in a number of control regions. The final discriminants are the reconstructed meson masses.

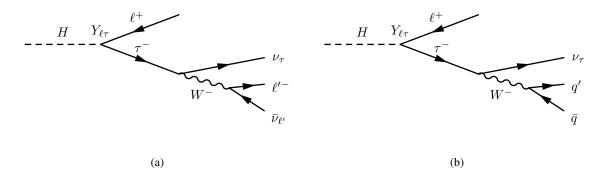


Figure 12: Illustrative Feynman diagrams for LFV Higgs boson decays for the (a) $\tau \to \ell \nu_\ell \nu_\tau$ and (b) $\tau \to$ hadrons $+\nu_\tau$ final states. The off-diagonal Yukawa coupling term is indicated by the $Y_{\ell\tau}$ symbol.

$H \rightarrow (J/\Psi, \Psi(2S), \Upsilon(nS)) + \gamma$

This analysis searches for exclusive Higgs boson decays into a vector quarkonium state and a photon. The final state is $\mu^+\mu^-\gamma$ and the search uses 139 fb⁻¹ of data [146]. The Higgs boson decays $H \to (J/\Psi, \Psi(2S), \Upsilon(nS)) + \gamma$ explore the charmonium and bottomonium sectors. Branching fractions are very low in the SM: $\mathcal{B}(H \to J/\Psi \gamma) \approx 10^{-6}$ and $\mathcal{B}(H \to \Upsilon(nS) \gamma) \approx 10^{-9} - 10^{-8}$. Deviations of the quark Yukawa couplings from SM expectations can lead to significant enhancements in the branching fractions of these radiative decays in BSM theories. The cross-section for Z-boson production at the LHC is approximately 1000 times larger than that for Higgs boson production. Examining similar radiative decays of the Z boson could therefore provide additional sensitivity. The muons are well identified in ATLAS. Drell–Yan production of dimuons with significant final-state radiation is the main exclusive background. The dominant background, however, is mostly from inclusive γ + jet and multijet processes, and is estimated similarly to the $H \to \omega/K^* + \gamma$ search discussed above. The discriminating variable is $m_{\mu^+\mu^-\gamma}$.

$H \rightarrow D^* + \gamma$

This analysis searches for exclusive Higgs boson decays into a D^* meson and photon final state to probe flavour-violating Higgs boson couplings to light quarks. The final state is $K^-\pi^+\gamma$ and the search uses 136.3 fb⁻¹ of data [147]. The signature includes a high-energy photon and a meson. A di-track signal is used to reconstruct the D^0 meson from the $D^* \to D^0\pi^0/D^0\gamma$, $D^0 \to K^-\pi^+$ decay chain, leading to a three-body mass to reconstruct the initial Higgs boson. The π^0 or photon in the D^* decay are soft and are not explicitly reconstructed. An additional feature is the displaced D^0 decay vertex, which provides a particularly distinct signature to use in rejecting multijet events, the dominant contribution to the background. The final discriminant is $m_{K\pi\gamma}$.

4 Results

In this section the most important results of the ATLAS searches for additional Higgs bosons or exotic Higgs boson decays are reported. This section makes no attempt to be complete, but rather focusses on interesting excesses as well as model-independent and model-dependent constraints.

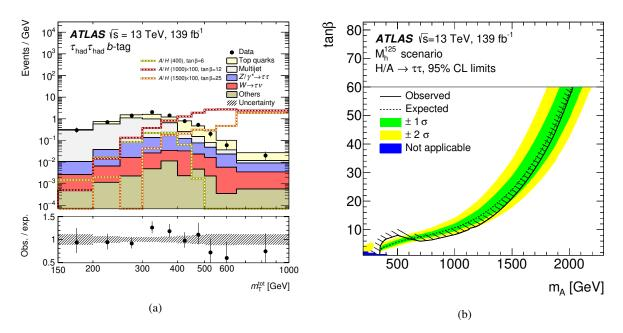


Figure 13: $A/H \to \tau^+\tau^-$: (a) The transverse mass distribution in the *b*-tag category of the $\tau_{\rm had}\tau_{\rm had}$ channel. The predictions and uncertainties for the background processes are obtained from a combined fit to all categories, assuming the background-only hypothesis. Expectations from signal processes are superimposed. Overflows are included in the last bin of the distribution. (b) The 95% CL exclusions in the M_h^{125} scenario of the MSSM in the m_A -tan β plane. The region above the solid black line is excluded. The small blue-shaded corner at low m_A and $\tan \beta$ values is the region where the mass difference between the *A* the *H* bosons is larger than 50% of the experimental mass resolution. Figures are taken from Ref. [48].

4.1 Neutral heavy Higgs bosons

4.1.1 Heavy Higgs bosons decaying into fermions

The $A/H \to \tau^+\tau^-$ analysis [48] examines one of the most sensitive channels for type-II models. The transverse mass (m_T) distribution in the b-tag category of the $\tau_{had}\tau_{had}$ channel is shown in Figure 13(a). Since the m_T variable does not fully reconstruct the resonance mass (due to the presence of neutrinos), the signal peaks below the hypothesized mass of the heavy Higgs boson. A slight excess is observed for m_A of 400 GeV, contributed by the b-tag category of the $\tau_{had}\tau_{had}$ channel and the b-veto category of the $\tau_{lep}\tau_{had}$ channel. The local significances are 2.2σ for ggF production and 2.7σ for b-associated production. The global significance takes into account the look-elsewhere-effect [148] and is 1.9σ . The exclusions in the m_A -tan β plane of the M_h^{125} scenario of the MSSM are presented in Figure 13(b) at 95% confidence level (CL). To obtain these results, the statistical procedure used is the CL_s modified frequentist method [149], as is the case for all other results in this report. The mass degeneracy of the A and B bosons is valid in almost the entire phase space, but not at low values of m_A and $tan \beta$. The excess is clearly visible in the MSSM exclusions, resulting in weaker constraints around 400 GeV. Results in the hMSSM are displayed in Figure 46.

The search for $A/H \to \mu^+\mu^-$ [49] was carried out with the 2015+2016 data of Run 2. The dimuon mass in the *b*-tag category and the limits on *b*-associated production are displayed in Figure 14. A

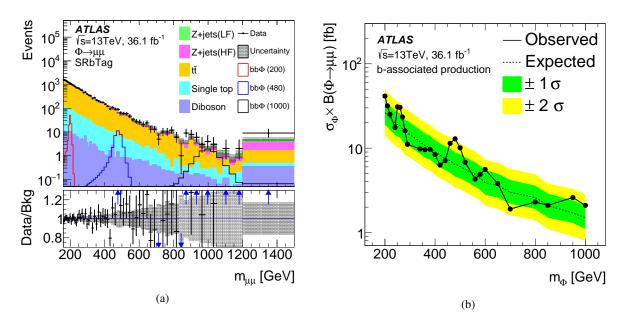


Figure 14: $A/H \to \mu^+\mu^-$: (a) The dimuon mass in the *b*-tag category of the search for $A/H \to \mu^+\mu^-$, with three signal hypotheses overlaid. (b) The limits on the cross-section times branching fraction, assuming *b*-associated production. A slight excess at 480 GeV is visible. Figures are taken from Ref. [49].

slight excess is observed at 480 GeV which comes almost entirely from the b-tag category. The local significance of that excess is 2.3σ for b-associated production. The significance decreases to 0.6σ when the look-elsewhere-effect is included. In MSSM scenarios, the expected signal rate in the $\mu^+\mu^-$ channel is much smaller than that in the $\tau\tau$ channel. The sensitivity of this $A/H \to \mu^+\mu^-$ search is not sufficient to constrain any of the MSSM scenarios.

The search for $A/H \rightarrow b\bar{b}$ [50] yields sensitivity to type-II and flipped 2HDMs due to their enhanced coupling of the heavy Higgs bosons to b-quarks, which is exploited twice in this channel: in the b-associated production and in the decay. The discriminant $m'_{b\bar{b}}$ in the 5-jet category is presented in Figure 15(a) for a heavy Higgs boson mass hypothesis of 600 GeV. This distribution is m_A -dependent because a transformation is performed for each A mass hypothesis to decrease the correlation between the $b\bar{b}$ mass and the p_T of the b-jets. This transformation increases the sensitivity of the analysis. The exclusions in the flipped model are displayed in Figure 15(b) for a heavy Higgs boson mass of 450 GeV. A specific mass was chosen to allow a graphical representation of the exclusion in an otherwise 3-dimensional parameter space. Results in the hMSSM are displayed in Figure 46.

The results of the search for $A/H \to t\bar{t}$ [51] are in good agreement with the SM in all categories. The reconstructed $t\bar{t}$ mass in the resolved one-lepton category with two b-jets for a specific slice of the variable $|\cos\theta^*|$ is displayed in Figure 16(a) after the fit to all categories. Here θ^* denotes the angle between the momentum of the leptonically decaying top-quark in the resonance centre-of-mass frame and the momentum of the reconstructed $t\bar{t}$ system in the laboratory frame. The peak–dip structure of the signal–background interference is visible for two signal hypotheses displayed in the lower ratio panel. The largest deviation from the background-only prediction has a local significance of 2.3σ and is obtained for $m_A = 800$ GeV and a generic signal width of 10%. The 95% CL limits in a type-II 2HDM in the alignment limit are presented in Figure 16(b). In this model, but not all those reported on, the A and B bosons are

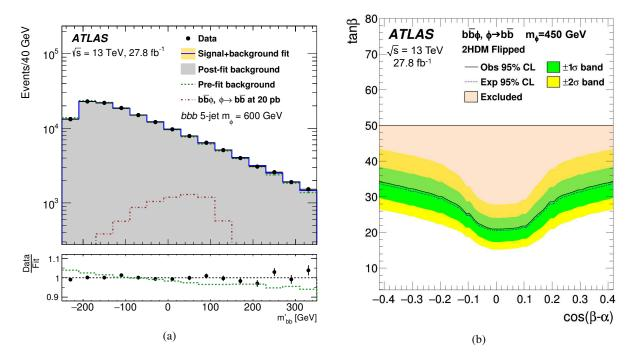


Figure 15: $A/H \to b\bar{b}$: (a) Post-fit distribution of $m'_{b\bar{b}}$ for the 600 GeV mass hypothesis in the 5-jet category. The pre-fit background shape and its ratio to the post-fit shape are also shown. The signal shape (red dashed line) is overlaid for illustration. (b) The 95% CL exclusion in the flipped 2HDM for a fixed A mass hypothesis of 450 GeV. The high $\tan \beta$ region above the line is excluded. Figures are taken from Ref. [50].

mass degenerate. The cross-section times branching fraction for the signal process rises for lower values of $\tan \beta$. Values of $\tan \beta$ smaller than 3.5 are excluded for a heavy Higgs boson mass of 400 GeV, and mass values up to 1240 GeV are excluded for the lowest tested $\tan \beta$ value of 0.4.

The ttH/A, $H/A \rightarrow t\bar{t}$ search [52] suffers from a small cross-section compared to the ggF production model discussed briefly in Section 3.1.1, but there is no interference between the signal and the background in this case, which simplifies the search. However, the four-top topology leads to a high jet multiplicity that calls for multivariate analysis techniques. The distribution of the BDT discriminant for a heavy Higgs boson mass of 1000 GeV is shown in Figure 17(a). The limits on the production cross-section times branching fraction are shown in Figure 17(b), assuming that H and A are mass-degenerate and both Higgs bosons contribute to the production. The cross-section predicted in the type-II 2HDM is also shown, and the analysis constrains this model for very low values of $\tan \beta$, where the Yukawa coupling to top quarks is strongly enhanced. This analysis is less sensitive than ggF $A/H \rightarrow t\bar{t}$ at low mass, but is comparable for high Higgs boson masses. Results in the hMSSM are displayed in Figure 46.

The search for $H \to t\bar{t}/t\bar{q}$ [53] that introduces the BSM couplings ρ_{tt} , ρ_{tu} and ρ_{tc} yields an excess with a local significance of 2.8σ for coupling values of $\rho_{tt} = 0.6$, $\rho_{tu} = 1.1$ and $\rho_{tc} = 0$. This excess is largest for a heavy Higgs boson mass hypothesis of 900 GeV but the dependence on the mass is very weak, and the excess appears essentially for any hypothesized mass. The event yields in all 17 signal regions and the limits on the cross-section for a heavy Higgs boson are displayed in Figure 18. Assuming the coupling values for the largest excess, the hypothesis of a heavy Higgs boson in the g2HDM is nonetheless excluded at 95% CL for the mass range of 200–1500 GeV.

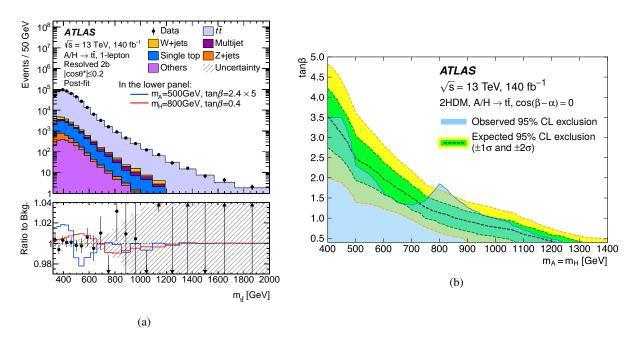


Figure 16: $A/H \to t\bar{t}$: (a) Post-fit distribution of $m_{t\bar{t}}$ in the resolved one-lepton category with two b-jets. The signal shape with the interference effect is visible in the lower panel for two signal hypotheses (red and blue lines). (b) The 95% CL exclusion in the aligned 2HDM in the m_A -tan β plane. The low tan β region below the line is excluded. Figures are taken from Ref. [51].

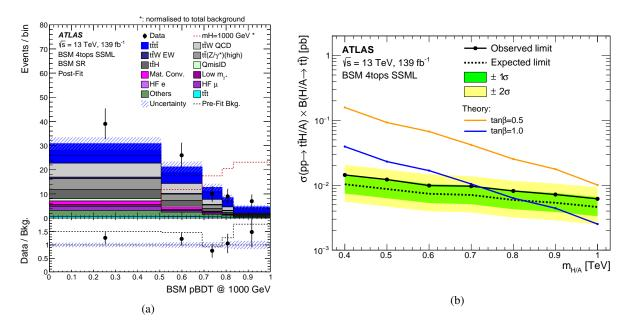


Figure 17: $(t\bar{t})H/A$, $H/A \to t\bar{t}$: (a) The output score of the parameterized BDT for a heavy Higgs boson mass of 1000 GeV. The signal accumulates at large values of the score, while the background peaks towards lower values. (b) The 95% CL limits on the cross-section times branching fraction, with two cross-section predictions overlaid for the type-II 2HDM. Figures are taken from Ref. [52].

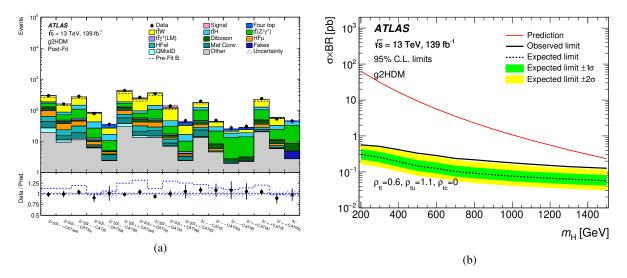


Figure 18: $H \to t\bar{t}/t\bar{q}$: (a) Comparison between data and the background prediction for the event yields in the 17 signal regions after the fit under the signal-plus-background hypothesis. The signal displayed assumes $m_H = 900$ GeV and coupling values $\rho_{tt} = 0.6$, $\rho_{tu} = 1.1$ and $\rho_{tc} = 0$. (b) The 95% CL limits on the cross-section times branching fraction for a heavy Higgs boson for the same coupling values (corresponding to the largest excess). The red line indicates the predicted signal cross-section in the g2HDM, meaning this signal hypotheses is excluded for the mass range considered. Figures are taken from Ref. [53].

4.1.2 Heavy Higgs bosons decaying into bosons

The search for $H \to W^+W^-$ [71] explored ggF and VBF production and a large range of masses up to 4000 GeV but yielded no excess. Limits on the cross-section were obtained assuming either a generic narrow-width scalar or the hypothesis of a H_5 scalar in the GM model. The transverse mass in the VBF category with two jets and the limits on VBF production are presented in Figure 19. For the GM model, cross-section times branching fraction values above 0.35 pb at $m_H = 250$ GeV and above 0.024 pb at 1 TeV are excluded at 95% CL.

The search for $H \to ZZ$ [72] was conducted in the 4ℓ and $2\ell 2\nu$ final states from ggF and VBF production. For ggF, the maximum deviation from the background is observed around 240 GeV with a local (global) significance of 2.0σ (0.5σ), contributed by all four of the ggF-enriched categories in the 4ℓ channel. For VBF, a slight excess at 620 GeV is seen in the 4ℓ channel with a local (global) significance of 2.4σ (0.9σ). Narrow and wider signals were probed; the excesses become smaller when the fit is performed assuming a wider signal. The reconstructed 4ℓ mass in the VBF-enriched category is displayed in Figure 20(a); the $2\mu 2\nu$ mass in the ggF-category is presented in Figure 20(b). The $2\ell 2\nu$ channel is more sensitive than the 4ℓ channel at high values of m_H . The exclusions obtained in a type-I 2HDM are shown in Figure 20(c), to which both ggF and VBF contribute according to the model predictions. This search is also able to constrain type-II models. For $\cos(\beta - \alpha) = 0$, the heavy Higgs boson has couplings like those in the SM (the alignment limit), which is the thin area that is not excluded. Results in the hMSSM are displayed in Figure 46.

The high mass search for $H \to \gamma \gamma$ [73] yielded a moderate narrow excess at a mass of 684 GeV with a local significance of 3.3 σ that becomes 1.3 σ globally. The diphoton mass resolution is better than the

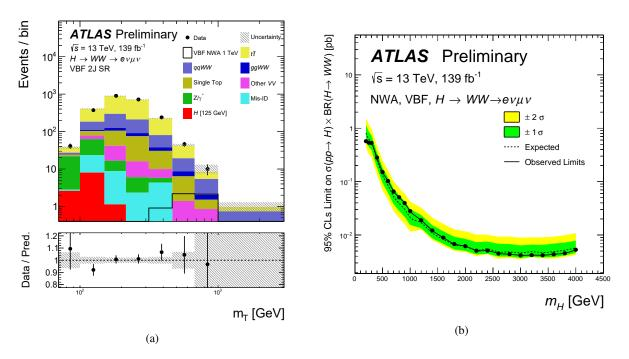


Figure 19: $H \to W^+W^-$: (a) The transverse mass in the VBF category with two jets, comparing data and background after the fit to all categories was performed assuming a signal mass of 1 TeV. Very good agreement between data and SM backgrounds is observed. (b) The 95% CL limits on the cross-section times branching fraction for VBF production of a scalar in the narrow-width approximation (NWA). Figures are taken from Ref. [71].

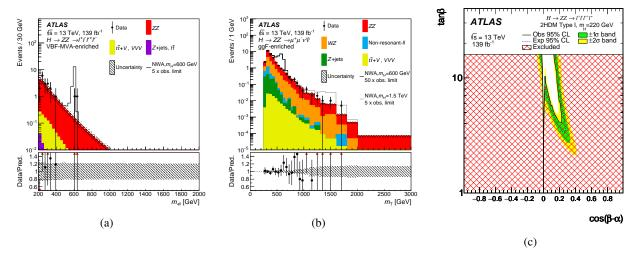


Figure 20: $H \to ZZ$: (a) The mass reconstructed from the four leptons in the VBF-enriched category. (b) The transverse mass in the $2\mu 2\nu$ channel in the ggF category. In both mass plots, various signal hypotheses are overlaid for illustration. (c) The 95% CL exclusions in a type-I 2HDM for a heavy scalar mass of 220 GeV. Figures are taken from Ref. [72].

width predicted by many models, so the fit not only tests a huge number of mass values, but also different widths. The significance of the excess decreases when the fit is performed assuming a model with a wider

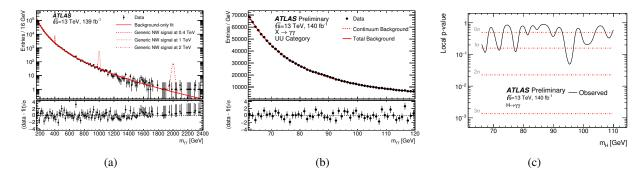


Figure 21: $H \to \gamma \gamma$: (a) The observed diphoton mass and a background-only fit for the high mass search. Various signal hypotheses are overlaid for illustration. (b) The $\gamma \gamma$ mass for the low mass search in the category where both photons are unconverted. (c) The *p*-value for the model-dependent analysis in the low mass search. Figures are taken from Ref. [73] or [74] for the high mass or low mass search, respectively.

signal. Similarly, the limits on the production cross-section decrease for wider signal hypotheses. The low mass search [74] was performed for generic narrow-width scalars (model-independent) or assuming the width of a lighter SM-like Higgs boson (model-dependent), but the reconstructed diphoton mass resolution is about the same in both cases. The model-dependent analysis is more sensitive to a light Higgs boson because it has additional BDT-based categories: it has a total of nine categories, instead of only three in the model-independent case. The largest excess for the model-independent analysis is at 71.8 GeV with a local significance of 2.2σ , whereas the largest excess for the model-dependent analysis is at 95.4 GeV with a local significance of 1.7σ . Figure 21 presents the diphoton masses for the high mass search, the $\gamma\gamma$ masses for the category with two unconverted photons in the low mass search, and the p-value for the model-dependent low mass search.

The search for $H \to Z\gamma$ in the leptonic Z decay mode [75] significantly improves on previous results in the same channel and extends the mass range to 3400 GeV. The largest excess is observed at 420 GeV with a local significance of 2.3σ , where the $e^+e^-\gamma$ and $\mu^+\mu^-\gamma$ channels contribute with 2.1σ and 1.1σ , respectively. For the hadronic Z decay mode [76], a local 2.5σ excess is found at 3640 GeV. The limits on the production cross-section for $Z\gamma$ are shown in Figure 22 for both decays. The hadronic channel is more sensitive for mass hypotheses above 2.1 TeV. In both analyses, only narrow signals are investigated.

4.1.3 Higgs-to-Higgs decays

The search for $A \to Zh_{125}$ with $h_{125} \to b\bar{b}$ [81] was performed for ggF and *b*-associated production and spans a large mass range involving resolved or boosted final states. The largest deviation from the SM expectations is found at an *A*-boson mass of 500 GeV, originating mostly from the resolved 2-*b*-tag category of the 2-lepton channel. Assuming ggF production, this excess corresponds to a local (global) significance of 2.1σ (1.1σ). For the signal hypothesis of *b*-associated production the local significance is 1.6σ at the same resonance mass value. In Figure 23(a) the reconstructed *A* mass is displayed for one of the boosted categories with two leptons. Figure 23(b) shows the 95% CL limit on the production cross-section for ggF, and Figure 23(c) shows the exclusions in a type-II 2HDM for $m_A = 700$ GeV. Results in the hMSSM are displayed in Figure 46.

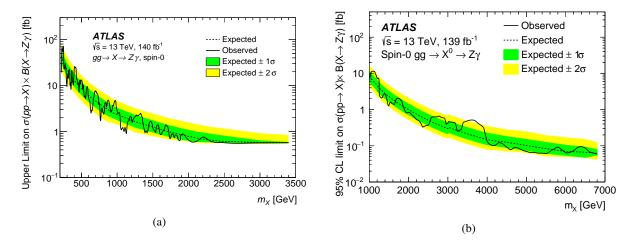


Figure 22: $H \to Z\gamma$: The 95% CL limit on the cross-section times branching fraction as a function of the mass of the narrow-width scalar in the case where the Z boson decays (a) into either electrons or muons, or (b) via the hadronic decay mode. The limits in (b) have a small discontinuity at 3 TeV because the category exploiting b-tagging is dropped for higher masses. Figures are taken from Refs. [75] and [76].

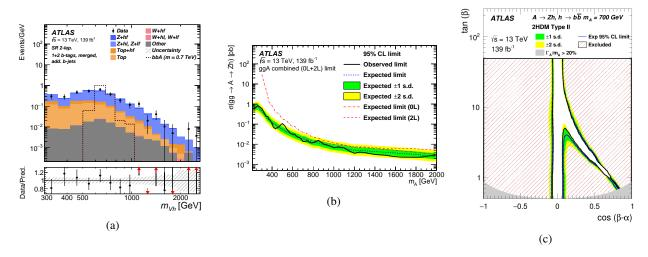


Figure 23: $A \rightarrow Zh_{125}$: (a) The reconstructed A mass in the category with two leptons and at least three b-tags. A signal model at $m_A = 700$ GeV is overlaid as a dashed line. (b) The 95% CL limits on the cross-section times branching fraction for ggF production; the expected limits from the categories with no or two leptons is also shown. (c) The exclusions in the type-II 2HDM for m_A =700 GeV, combining ggF and b-associated production according to the model predictions. Figures are taken from Ref. [81].

The search for $A \to ZH$ [82] was performed in the $2\ell 2b$ and $2\ell W^+W^- \to 2\ell 4q$ final states. The channels explore different aspects of the 2HDM. The $2\ell 2b$ channel is strong at the weak decoupling limit [150], where the H decay into vector bosons is suppressed and the decay into fermions favoured. In contrast, the $2\ell W^+W^-$ channel is interesting in the region close to, but not exactly at, the weak decoupling limit. In the $2\ell 2b$ channel, the largest excess for ggF production is at $(m_A, m_H) = (610, 290)$ GeV with a local (global) significance of 3.1σ (1.3σ). For b-associated production, the most significant excess is at $(m_A, m_H) = (440, 220)$ GeV with a local (global) significance of 3.1σ (1.3σ). In the case of the $2\ell W^+W^-$

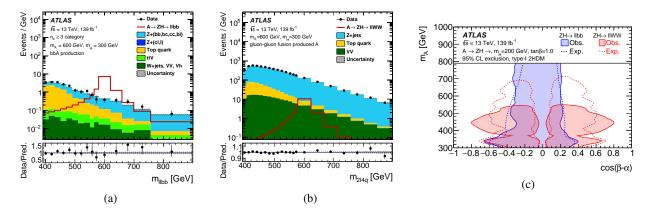


Figure 24: $A \to ZH$: The reconstructed A mass in (a) the $2\ell 2b$ channel for the category with at least three b-jets and b-associated production, and (b) the $2\ell W^+W^-$ channel. (c) An overlay of the 95% CL exclusions in the type-I 2HDM for both channels, assuming $m_H = 200$ GeV and $\tan \beta = 1$. Figures are taken from Ref. [82].

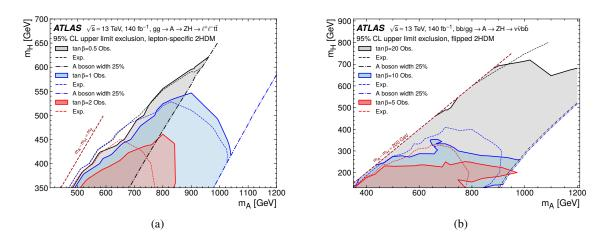


Figure 25: $A \to ZH$: 95% CL exclusions in the 2HDM for $A \to ZH$ presented in the 2D mass plane of A vs H. Here, figure (a) considers the type-I model for the $\ell\ell\ell\bar{t}$ channel, which is more sensitive towards lower values of $\tan\beta$, and figure (b) displays the flipped model for the $\nu\bar{\nu}b\bar{b}$ channel, which is more sensitive towards higher $\tan\beta$ values. Figures are taken from Ref. [83].

channel (which only considers ggF), the largest excess is at $(m_A, m_H) = (440, 310)$ GeV with a local (global) significance of 2.9σ (0.8σ) . Both channels are able to constrain the 2HDM. The final discriminant for each channel as well as the exclusions in the type-I 2HDM are displayed in Figure 24.

Other channels that were investigated in the context of an $A \to ZH$ signature are $\ell^+\ell^- t\bar{t}$ and $\nu\bar{\nu}b\bar{b}$ [83]. Also, these channels are complementary: the Higgs boson decay to $t\bar{t}$ is strong at low tan β and favoured in type-I models, while the $\nu\bar{\nu}b\bar{b}$ channel is strong at high tan β in type-II or flipped models. This complementarity is visible in the 2HDM exclusions displayed in Figure 25, where $\cos(\alpha - \beta) = 0$ is assumed. The largest excess, with a local (global) significance of 2.9σ (2.4σ), was observed for $\ell^+\ell^- t\bar{t}$ at $(m_A, m_H) = (650, 450)$ GeV.

Some results of the search for VH with $H \to hh \to b\bar{b}b\bar{b}$ [87] are displayed in Figure 26. In this search

the h is identified with the 125 GeV Higgs boson. The heavy Higgs boson $H \to hh$ is either produced in association with a V boson or comes from the decay of heavier pseudoscalar A boson. The data are in good agreement with the estimated SM background contributions, except for a few notable excesses. The most significant deviation is observed in the $A \to ZH \to Zhh$ channel for a large-width A boson at $(m_A, m_H) = (420, 320)$ GeV, where the local (global) significance is 3.8σ (2.8σ). Here, 'large-width' means that the width of the A is 20% of its mass value. Upper limits on the Vhh production cross-sections are obtained as a function of m_H in the range 260–1000 GeV for WH and ZH separately, and in the (m_A, m_H) plane for $A \to ZH$, covering the m_A range 360–800 GeV and m_H range 260–400 GeV as shown in Figure 26. The constraints on $A \to ZH$ production are also interpreted in the $(\cos(\beta - \alpha), m_A)$ parameter space of type-I and lepton-specific 2HDMs.

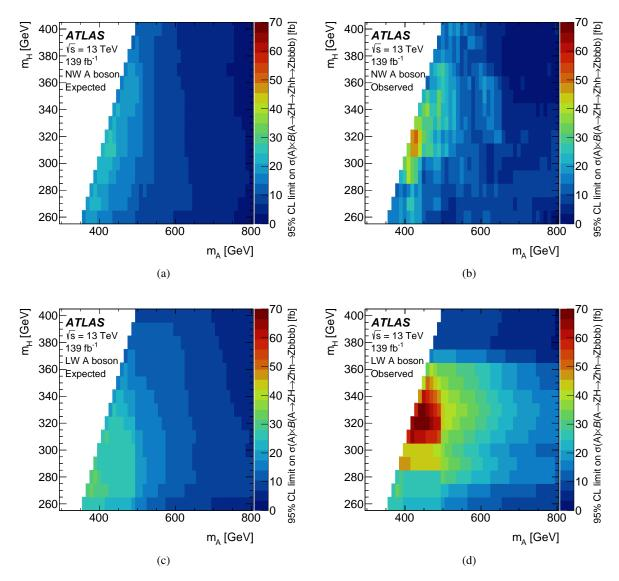


Figure 26: $VH \to Vhh \to Vb\bar{b}b\bar{b}$: Upper bounds at 95% CL on $\sigma(A) \times \mathcal{B}(A \to ZH \to Zhh \to Zb\bar{b}b\bar{b})$ in the (m_A, m_H) plane for (a, b) a narrow-width (NW) A boson and (c, d) a large-width (LW) A boson. The expected upper limits are shown in (a) and (c), while the observed limits are shown in (b) and (d). The A boson has a total decay width that is negligible compared to the experimental mass resolution in the NW case and is 20% of its mass in the LW case. Figures are taken from Ref. [87].

4.2 Charged Higgs bosons

4.2.1 Charged Higgs bosons decaying into fermions

The search for $H^+ \to \tau^+ \nu$ [88] was carried out over a large mass range of 90–2000 GeV, seamlessly covering light and heavy H^+ , including the intermediate mass range where $m_{H^+} \sim m_t$, which had not been explored previously by ATLAS. Its sensitivity and ability to consistently constrain H^+ production over this

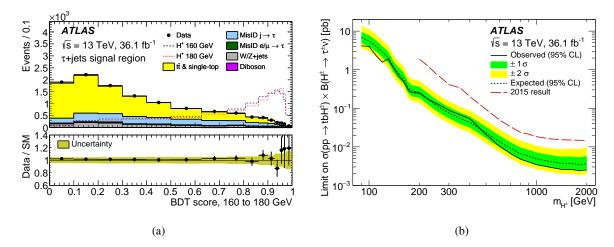


Figure 27: $H^+ \to \tau^+ \nu$: (a) BDT output score in the τ +jets category for the intermediate mass range. The BDT discriminates between background (peaking at lower values) and signal (peaking at higher values). (b) The 95% CL limits on the production cross-section times branching fraction as a function of m_{H^+} . These limits are a substantial improvement on the previous ones from data collected in 2015. For masses below 160 GeV, the H^+ are produced in top-quark decay, and the H^+ cross-section is expressed as the $t\bar{t}$ cross-section times the branching fraction of $t \to H^+ b$. Figures are taken from Ref. [88].

large mass range make this channel very powerful. Some MSSM scenarios that predict a light H^+ with $90 \le m_{H^+} \le 160$ GeV are excluded by this search. Figure 27(a) displays the output score of a BDT trained to discriminate between SM backgrounds and H^+ signals in the intermediate mass range. Figure 27(b) shows the limits on the cross-section times branching fraction of the H^+ as a function of its hypothesized mass. Constraints on the hMSSM are presented in Figure 46.

In type-II models like the MSSM, the heavy charged Higgs boson decays mostly as $H^+ \to tb$, and search results were published by ATLAS in Ref. [89]. Figure 28(a) shows the output score of the neural network in the category with at least six jets, of which at least four are b-tagged, after the fit to the data in all categories. Good agreement between the background predictions and the data is observed after the fit. The exclusions in the $M_h^{125}(\tilde{\chi})$ scenario are shown in Figure 28(b), and results in the hMSSM are displayed in Figure 46. The $H^+ \to tb$ channel involves couplings to up- and down-type fermions and thus has sensitivity to both low and high $\tan \beta$ values.

The light H^+ search, using $H^+ \to cb$ [90], where the H^+ is produced via top-quark decays, also leads to a final state with many jets and b-jets. A NN discriminates between signal and background, which are displayed for the 4j3b category in Figure 29(a) after the fit to data. A moderate excess of signal events is observed in the vicinity of 130 GeV, with a largest local significance of 3σ . This corresponds to a $t \to H^+b$ branching fraction of $(0.16 \pm 0.06)\%$, which assumes the branching fraction of $H^+ \to cb$ is 100%. The global significance was computed to be 2.5σ . The excess is consistent with the mass resolution of the hypothesized signal. The limits on the top-quark branching fraction are displayed in Figure 29(b). The branching fractions predicted in the 3HDM for various parameter values are overlaid, showing that the search is able to constrain this model.

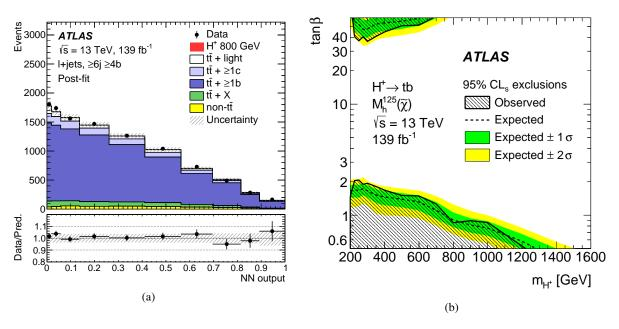


Figure 28: $H^+ \to tb$: (a) NN output score in the $\geq 6j \geq 4b$ category after the fit to the data, for a H^+ mass hypothesis of 800 GeV. A signal would accumulate at high values of the NN score. (b) 95% CL exclusions in the $M_h^{125}(\tilde{\chi})$ scenario of the MSSM. Regions at both low and high tan β values are excluded. Figures are taken from Ref. [89].

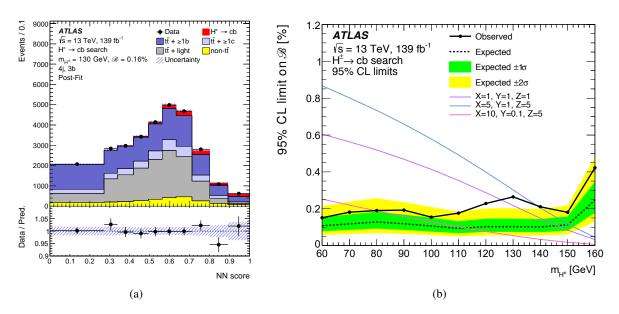


Figure 29: $H^+ \to cb$: (a) The output score of the NN in the 4j3b category after the fit to the data. The background is dominated by $t\bar{t}+b$ -jets, and a slight excess of signal events (in red) is visible. (b) 95% CL limits on the branching fraction of $t \to H^+b$ as a function of m_{H^+} , assuming the branching fraction of $H^+ \to cb$ is 100%. Theory predictions for the 3HDM are overlaid, showing that some of this model's phase space can be excluded. Figures are taken from Ref. [90].

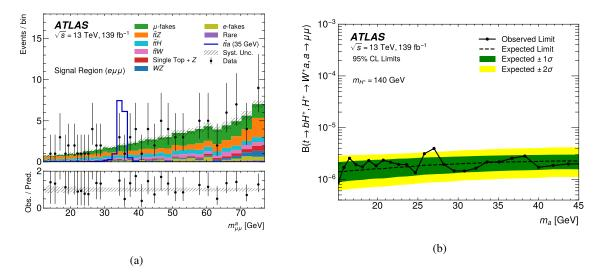


Figure 30: $H^+ \to W^+ a$: (a) The dimuon mass, which reconstructs the *a*-boson in the $e\mu\mu$ channel, with a signal hypothesis overlaid for illustration. (b) 95% CL limits on the production cross-section times branching fraction as a function of the *a* mass, displayed here for a fixed value of $m_{H^+} = 140$ GeV. Figures are taken from Ref. [92].

4.2.2 Charged Higgs bosons decaying to bosons

The search for $H^+ \to W^+ a$, with $a \to \mu^+ \mu^-$, was explored for light H^+ hypotheses [92]. This search is more focused on a than it is on H^+ , although the decay of H^+ into a W boson and a scalar is relevant in many models and deserves mentioning. The largest excess is found at $m_a = 27$ GeV, with a local significance of 2.4σ , and both the $e\mu\mu$ and $\mu\mu\mu$ categories contribute. This excess is independent of the H^+ mass hypothesis in the range that was investigated (120–160 GeV). The dimuon mass in the $e\mu\mu$ category and the limits on the production cross-section times branching fraction are presented in Figure 30.

The search for $H^+ \to W^+Z$ from VBF production was carried out for leptonic decays of the vector bosons [93]. The analysis found an excess at 375 GeV with a local (global) significance of 2.8σ (1.6σ). The reconstructed H^+ mass in the signal region is shown in Figure 31(a). The signal yield depends upon the $\sin \theta_H$ parameter of the GM model, and the analysis is able to constrain its value, as shown in Figure 31(b).

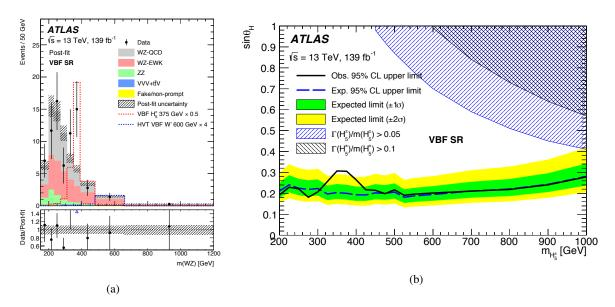


Figure 31: $H^+ \to W^+Z$: (a) The reconstructed H^+ mass in the VBF-enriched signal region after the fit to data. An excess of data over background is visible, and a signal hypothesis assuming $\sin \theta_H = 0.5$ is overlaid. (b) 95% CL limits on the $\sin \theta_H$ parameter of the GM model as a function of the H^+ mass. The region above the line is excluded. In the blue-shaded area the width of the H^+ predicted by the model becomes large and the exclusion is not valid there. Figures are taken from Ref. [93].

4.2.3 Doubly charged Higgs bosons

The search for $H^{++} \to W^+W^+$ was conducted in multi-lepton final states [94]. The yields in all categories, after a selection optimized for various H^{++} mass hypotheses, are displayed in Figure 32(a) and show good agreement between data and SM expectations. The limits on the cross-section for $H^{++}H^{--}$ pair production are presented in Figure 32(b). At 95% CL, H^{++} bosons in the type-II seesaw model are excluded up to 350 GeV and 230 GeV for the pair- and associated-production modes, respectively. The analysis of VBF-produced $H^{++} \to W^+W^+$ events [95] yielded limits on their production and can constrain the value of $\sin \theta_H$ in the GM model (displayed in Figure 32(c)). An excess was found at 450 GeV with a local (global) significance of 3.2σ (2.5σ).

The search for $H^{++} \rightarrow \ell^+ \ell^+$ [96] considered only the pair-production mode. The mass of the same-sign lepton pair in the electron channel and the limits on the cross-section are displayed in Figure 33. No data event is observed in the 4ℓ category, which is consistent with the expectation. The observed lower limit on the mass of a H^{++} is 1080 GeV within the left-right symmetric type-II seesaw model. The Zee-Babu neutrino mass model is also constrained, the observed lower limit on the mass of the H^{++} being 900 GeV.

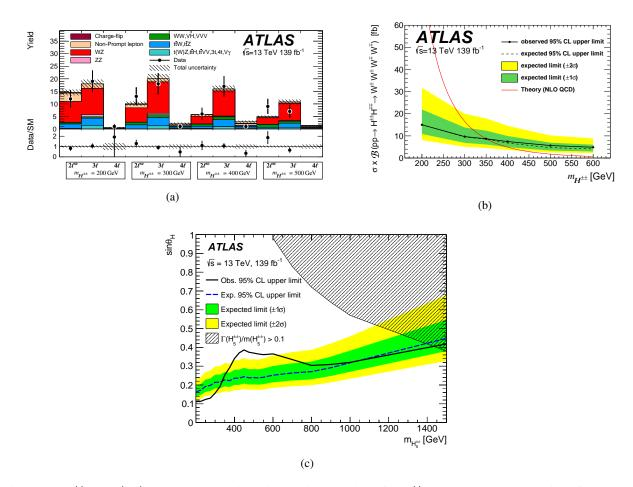


Figure 32: $H^{++} \to W^+W^+$: (a) The event yields in the signal regions for H^{++} -mass-dependent selections for the analysis of pair production or associated production. (b) 95% CL limits on the pair production of H^{++} times branching fraction as a function of the hypothesized H^{++} mass. The theory curve represents the predicted cross-section in the type-II seesaw model. (c) The 95% CL exclusion limits on $\sin \theta_H$ in the analysis of VBF-produced $H^{++} \to W^+W^+$ in the GM model. The region where the predicted width becomes too large for the limits to be valid is indicated by the hatched area. Figures (a) and (b) are taken from Ref. [94], and (c) is from Ref. [95].

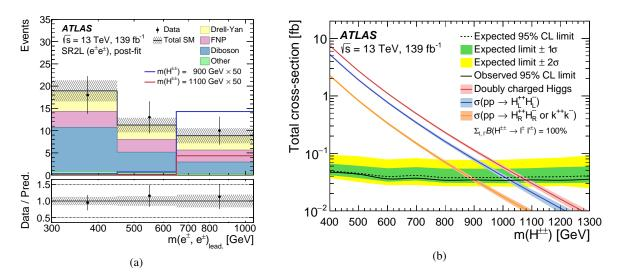


Figure 33: $H^{++} \to \ell \ell$: (a) The invariant mass of the two same-sign leptons in the electron channel after a fit to the data under the background-only hypothesis. Two signal expectations are overlaid for illustration. (b) 95% CL limits on the H^{++} pair-production cross-section. The theory lines show the prediction for the left-handed H^{++}_L (blue), the right-handed H^{++}_R (orange), which is the same as predicted in the Zee–Babu model, and the sum of the two LRSM chiralities (red). Figures are taken from Ref. [96].

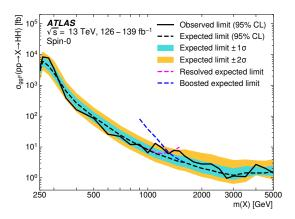


Figure 34: $ggF X \rightarrow HH \rightarrow b\bar{b}b\bar{b}$: Expected (dashed black lines) and observed (solid black lines) 95% CL upper limits on the cross-section for resonant $HH \rightarrow 4b$ production in the spin-0 signal model. The $\pm 1\sigma$ and $\pm 2\sigma$ uncertainty ranges for the expected limits (coloured bands) are shown. Expected limits obtained by using the resolved and boosted channels separately (dashed coloured lines) are shown. Figures are taken from Ref. [108].

4.3 Additional scalars decaying into Higgs boson pairs

4.3.1 Resonant HH

The search $ggF X \rightarrow HH \rightarrow b\bar{b}b\bar{b}$ for a new boson revealed by resonant pair production of Higgs bosons via ggF and with $b\bar{b}b\bar{b}$ in the final state had results consistent with the SM predictions [108]. Upper limits are set on the cross-section for resonant Higgs boson pair production in a benchmark model with a generic narrow spin-0 resonance, as shown in Figure 34. The most significant excess is found for a signal mass of 1100 GeV, where the local (global) significance is 2.3σ (0.4 σ). The results are therefore statistically consistent with the SM. The expected upper limits on the cross-section improve on those in the previous ATLAS search in this final state [151] by approximately 20% at low resonance masses and more than 80% at high masses. This search also covers resonance masses in the range from 3 to 5 TeV for the first time.

The pair production of Higgs bosons via vector-boson fusion and with $b\bar{b}b\bar{b}$ in the final state (**VBF** $X \to HH \to b\bar{b}b\bar{b}$) was used to search for a new boson in the mass range of 260–1000 GeV and revealed no significant excess relative to the SM expectation [109]. The largest deviation from the background-only hypothesis is observed at 550 GeV with a local significance of 1.5 σ . Upper limits on the production cross-section are set for narrow and broad scalar resonances at 95% CL as shown in Figure 35.

The search targeting the decay of a narrow resonance $X \to HH \to b\bar{b}\tau^+\tau^-$ in the range 251–1600 GeV found the data to be compatible with the background-only hypothesis [110]. The largest deviation is at $m_X = 1$ TeV, corresponding to a local (global) significance of 3.1σ (2.0 σ). Observed (expected) upper limits are placed at 95% CL on resonant Higgs boson production and exclude cross-sections above 21–900 fb (12–840 fb), depending on the mass of the resonance, as shown in Figure 36.

The di- τ search **boosted** $X \to HH \to b\bar{b}\tau^+\tau^-$ for a heavy, narrow, scalar resonance X decaying into two boosted Higgs bosons in the high mass range $1 \le m_X \le 3$ TeV did not find any deviation from the SM predictions [111]. Accordingly, 95% CL upper limits are set. Assuming SM branching fractions for the Higgs boson, the observed (expected) upper limits on the production cross-section $\sigma(X \to HH)$ are

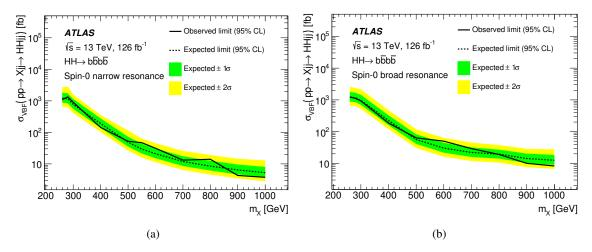


Figure 35: VBF $X \to HH \to b\bar{b}b\bar{b}$: Observed and expected 95% CL upper limits on the cross-section for resonant $HH \to 4b$ production via VBF as a function of the mass m_X . The narrow-resonance hypothesis is shown in (a), and (b) shows the broad-resonance hypothesis. Figures are taken from Ref. [109].

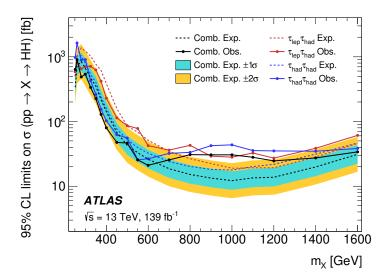


Figure 36: $X \to HH \to b\bar{b}\tau^+\tau^-$: Observed and expected limits at 95% CL on the cross-section for resonant HH production as a function of the scalar resonance mass m_X . The dashed lines show the expected limits, while the solid lines show the observed limits. The blue and red lines are the limits for the $\tau_{\rm had}\tau_{\rm had}$ channel and $\tau_{\rm lep}\tau_{\rm had}$ channel, respectively. The black lines are the combined limits from the two channels. Figures are taken from Ref. [110].

94–28 fb (74–32 fb) depending on the resonance mass hypotheses, as shown in Figure 37. This represents a first attempt with a novel di- τ tagger.

The search for $X \to HH \to b\bar{b}\gamma\gamma$ Higgs boson pair production (in both the ggF and VBF modes) by using the $b\bar{b}\gamma\gamma$ final state did not observe any excess above the expected background [112]. A 95% CL upper limit on the cross-section for resonant production of a scalar particle $X \to HH \to b\bar{b}\gamma\gamma$ is obtained for the narrow-width hypothesis as a function of m_X as shown in Figure 38. The observed (expected)

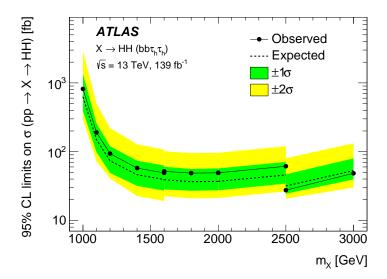


Figure 37: Boosted $X \to HH \to b\bar{b}\tau^+\tau^-$: Expected and observed 95% CL upper limits on the production cross-section of a heavy, narrow, scalar resonance decaying into a pair of Higgs bosons $(X \to HH)$. The final state used in the search consists of a boosted $b\bar{b}$ pair and a boosted hadronically decaying $\tau^+\tau^-$ pair, and the SM branching fractions of the Higgs boson are assumed. Figures are taken from Ref. [111].

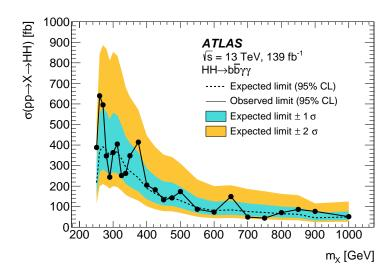


Figure 38: $X \to HH \to b\bar{b}\gamma\gamma$: Observed and expected limits at 95% CL on the production cross-section of a narrow scalar resonance X as a function of its mass m_X . The black solid line represents the observed upper limits. The dashed line represents the expected upper limits. Figures are taken from Ref. [112].

upper limits are in the range 640–44 fb (391–46 fb) for $251 \le m_X \le 1000$ GeV. The expected limit on the resonant cross-section improves on the previous ATLAS search [152] by a factor of two to three depending on the m_X value. Improvement by a factor of two arises from the increase in integrated luminosity, while the additional improvement can be attributed to the use of multivariate techniques and the more precise object reconstruction and calibration.

The recent Combination for HH using three analyses with the final states $b\bar{b}b\bar{b}$, $b\bar{b}\tau^+\tau^-$ and $b\bar{b}\gamma\gamma$ with

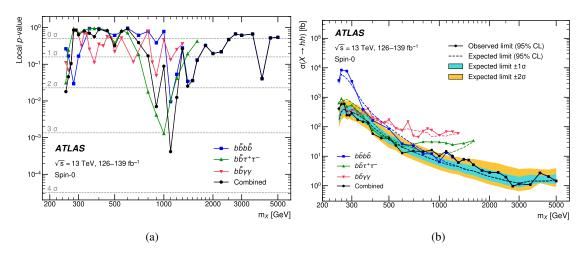


Figure 39: Combination for HH: (a) Local p-value and (b) observed and expected upper limits at the 95% CL on the resonant Higgs boson pair-production cross-section as a function of the resonance mass m_X . Figures are taken from Ref. [113].

the full Run 2 dataset did not find any statistically significant excess beyond the SM predictions [113]. The largest deviation is observed at 1.1 TeV, corresponding to a local (global) significance of 3.3σ (2.1σ). A 95% CL upper limit is set on the resonant $X \to hh$ cross-section for $251 \le m_X \le 5$ TeV. The observed (expected) upper limits are in the range 0.96–600 fb (1.2–390 fb). This is an improvement by a factor of 2–5, depending on m_X , relative to the previous ATLAS combined result [114]. Some of the results are presented in Figure 39. The results are also interpreted in the context of the type-I 2HDM and MSSM, excluding parameter space that was hitherto allowed by the most sensitive search results for these models.

4.3.2 Resonant HH/SH/SS decaying to W bosons

The search $X \to HH/SS \to WW^*WW^*$ for a pair of neutral, scalar bosons each decaying into two W bosons did not observe any significant excess over the expected SM backgrounds [115]. Upper limits are set on the production cross-section times branching fraction of a heavy scalar X that decays into two Higgs bosons for a mass range of $260 \le m_X \le 500$ GeV and the observed (expected) limits range from 9.3 (10) pb to 2.8 (2.6) pb as shown in Figure 40. Upper limits are also set on the production cross-section times branching fraction of a heavy scalar X that decays into two heavy scalars S for mass ranges of $280 \le m_X \le 340$ GeV and $135 \le m_S \le 165$ GeV and the observed (expected) limits range from 2.5 (2.5) pb to 0.16 (0.17) pb as shown in Figure 41.

The search for $S \to HH \to b\bar{b}WW^*$ with the $b\bar{b}\ell\nu qq$ final state did not observe any excess above the expected background [116]. Limits at 95% CL are set on the resonant production cross-section $\sigma(pp \to S \to HH)$ as a function of the mass of a scalar resonance in the mass range 500 to 3000 GeV, as shown in Figure 42. The spin-0 scalar states were treated as narrow heavy neutral Higgs bosons. The observed upper limits on the production cross-sections range from 5.6 pb for $m_S = 500$ GeV to 0.51 pb for $m_S = 3000$ GeV in the case of a scalar hypothesis.

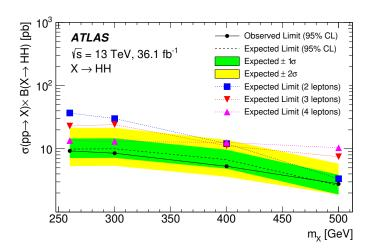


Figure 40: $X \to HH \to WW^*WW^*$: Expected and observed 95% CL exclusion limits set on the cross-section times branching fraction of resonant HH production as a function of m_X . Limits are shown for each channel individually as well as for the combination of the channels. Figures are taken from Ref. [115].

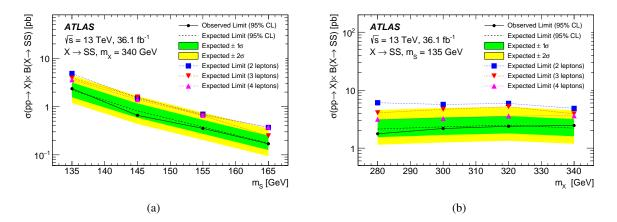


Figure 41: $X \to SS \to WW^*WW^*$: Expected and observed 95% CL exclusion limits set on the cross-section times branching fraction of resonant $X \to SS$ production as a function of (a) m_S and (b) m_X . Limits are shown for each channel individually as well as for the combination of the channels. Figures are taken from Ref. [115].

The search for $X \to HH \to \gamma \gamma WW^*$ with the $\gamma \gamma \ell \nu jj$ final state did not find any significant deviation from the SM prediction [97]. The observed (expected) 95% CL upper limit on the resonant production cross-section times the branching fraction of $X \to HH$ ranges between 40 pb and 6.1 pb (17.6 pb and 4.4 pb) for a hypothetical resonance with a mass in the range of 260–500 GeV, assuming SM branching fractions for $H \to \gamma \gamma$ and $H \to WW^*$, as shown in Figure 43.

The search $X \to SH \to VV\tau^+\tau^-$ (V = W, Z) did not observe any excess beyond the expected SM background [117]. The 95% CL upper limits on the cross-section for $\sigma(pp \to X \to SH)$, assuming the branching fractions for $S \to VV$ decay are the same as for SM Higgs boson decay, are between 72 fb and 542 fb. Upper limits on the visible cross-sections $\sigma(pp \to X \to SH \to W^+W^-\tau^+\tau^-)$ and

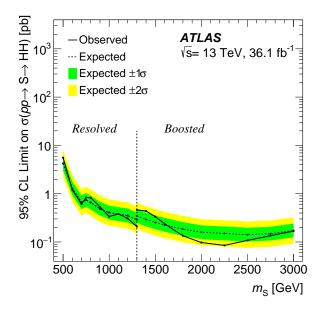


Figure 42: $S \to HH \to b\bar{b}WW^*$: 95% CL cross-section limits for resonant scalar production, $\sigma(pp \to S \to HH)$. The boosted case has a single large-radius jet representing the $b\bar{b}$ pair. The figure is taken from Ref. [116].

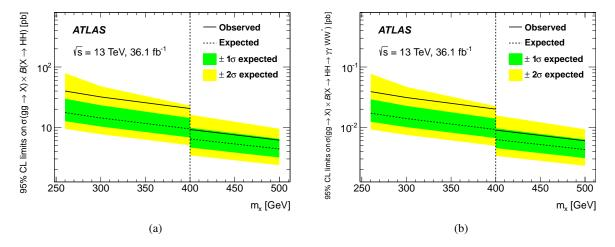
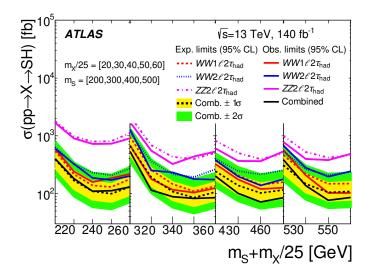


Figure 43: $X \to HH \to \gamma \gamma WW^*$: 95% CL expected (dashed line) and observed (solid line) limits on the resonant Higgs boson pair production cross-section times the branching fraction of $X \to HH$ as a function of m_X (a) with and (b) without the assumption of SM branching fractions for $H \to \gamma \gamma$ and $H \to WW^*$. To the right, but not to the left, of the vertical dashed line at $m_X = 400$ GeV, a $p_T^{\gamma\gamma} > 100$ GeV selection is applied in both plots. Figures are taken from Ref. [97].

 $\sigma(pp \to X \to SH \to ZZ\tau^+\tau^-)$ are set in the ranges 3–26 fb and 5–33 fb, respectively, as shown in Figure 44. The visible cross-section refers to events with τ_{had} candidate jets that an identification algorithm distinguishes from jets initiated by quarks or gluons.

The search $X \to SH \to b\bar{b}\gamma\gamma$ did not observe any excess beyond the expected SM background [118].



(a)

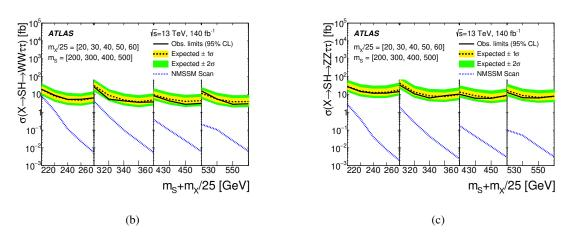


Figure 44: $X \to SH \to VV\tau^+\tau^-$: Observed and expected 95% CL upper limits are shown for (a) $\sigma(pp \to X \to SH)$ obtained from three channels and their combination; (b) $\sigma(pp \to X \to SH \to W^+W^-\tau^+\tau^-)$ obtained from the combination of the $WW1\ell 2\tau_{had}$ and $WW2\ell 2\tau_{had}$ channels; (c) $\sigma(pp \to X \to SH \to ZZ\tau^+\tau^-)$ obtained from the $ZZ2\ell 2\tau_{had}$ channel, as a function of combined m_S and m_X masses ($m_S + m_X/25$) in GeV. The NMSSM scans of the allowed cross-sections for $\sigma(pp \to X \to SH \to W^+W^-\tau^+\tau^-)$ and $\sigma(pp \to X \to SH \to ZZ\tau^+\tau^-)$ are also shown. Figures are taken from Ref. [117].

Accordingly, 95% CL upper limits are set on $\sigma(X \to SH \to b\bar{b}\gamma\gamma)$. However, some deviation is observed for a few points in the (m_X, m_S) plane. The largest of these is at $(m_X, m_S) = (575, 200)$ GeV with a local (global) significance of 3.5σ (2.0σ). A point of particular interest is $(m_X, m_S) = (650, 90)$ GeV where the CMS Collaboration reports an excess with a local (global) significance of 3.8σ (2.8σ) [153]. A test signal injected at this point with the 0.35 fb cross-section reported by the CMS experiment produced a local excess of 2.7σ . This demonstrates consistency between the two analyses. The observed and expected upper limits

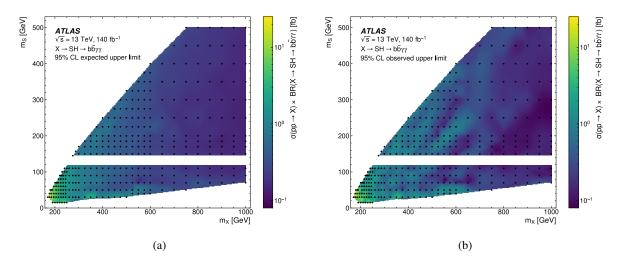


Figure 45: $X \to SH \to b\bar{b}\gamma\gamma$: Expected (a) and observed (b) upper limits on the signal cross-section times branching fraction for the $X \to SH$ signal, in the (m_X, m_S) plane. The points show where the limits were evaluated. The band at $m_S = 125$ GeV is not shown because those points are equivalent to those already probed in Ref. [112]. The figures are taken from Ref. [118].

for $\sigma(X \to SH \to b\bar{b}\gamma\gamma)$ are presented in Figure 45. The observed (expected) limits range from 39 (25) fb at $m_X = 170$ GeV and $m_S = 30$ GeV to 0.09 (0.14) fb at $m_X = 1000$ GeV and $250 \le m_S \le 300$ GeV. The observed upper limit on $\sigma(X \to SH \to b\bar{b}\gamma\gamma)$ for the point described above for the CMS result is 0.2 fb.

4.4 Summary of heavy Higgs boson searches

The excluded regions in the m_A -tan β plane for the hMSSM are displayed in Figure 46 [154]. The results for various channels from searches for neutral or charged Higgs bosons and resonant Higgs boson pair production are overlaid, but they are not statistically combined. This is a useful form of presentation for understanding the regions in which the various channels are sensitive in the same model.

The $A/H \to \tau\tau$ channel dominates the sensitivity over a large mass range. It is the strongest channel at high $\tan \beta$ values for m_A above 400 GeV. The low $\tan \beta$ region is constrained by decays to top-quark pairs as well as decays to vector bosons or Higgs boson pairs. The search for $H^+ \to tb$ has a unique sensitivity to both low and high values of $\tan \beta$. The region around $\tan \beta \sim 6$ is difficult to constrain since the coupling of the heavy Higgs bosons to SM particles has a minimum there, impacting both the production and decay rates. This region could be accessible via searches involving supersymmetric decay chains if the particle mass spectra are favourable [155].

The coupling analysis from the SM Higgs boson measurements also leads to constraints on BSM parameters. The almost vertical lines in pink in Figure 46 are the limits on m_A (with only a slight dependence on $\tan \beta$) after reparameterizing the coupling modifiers corresponding to the measured production and decay rates. The coupling modifiers are expressed as model-dependent cross-section scale factors and ratio scale factors that are calculated for discrete points in the m_A vs $\tan \beta$ plane. A more complete set of plots obtained from the SM Higgs boson coupling analysis with the full Run 2 dataset can be found in Ref. [156].

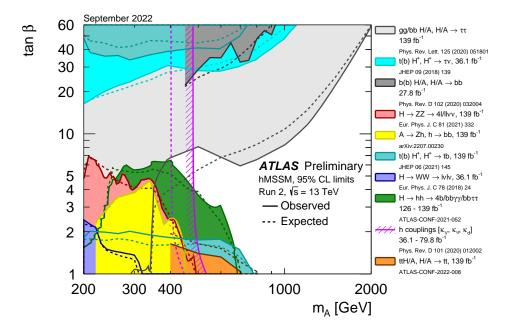


Figure 46: The expected (dashed lines) and observed (filled areas) exclusions at 95% CL for the hMSSM. The figure is taken from Ref. [154].

The hMSSM summary plot displayed here is a specific benchmark; the sensitivities of the performed analyses and patterns of excluded areas will be different in other benchmarks.

4.5 Additional scalars and exotic decays of the Higgs boson

The Higgs BSM searches which involve exotic decays of the Higgs boson, and possibly also additional scalars, are collected here.

4.5.1 Exotic decays of the Higgs boson to invisible final states

The search for ZH, $H \rightarrow$ invisible [124] sets an upper limit of 19% on the branching fraction of the Higgs boson to invisible particles at the 95% CL (assuming SM cross-sections for ZH production). The corresponding expected limit of 19% represents an improvement of about 45% in comparison with a projection of the previous analysis scaled to the present integrated luminosity. Exclusion limits were also set for simplified dark-matter models and 2HDM+a models for a number of benchmark parameters, one of which is shown in Figure 47.

The search for **VBF** $H \to \text{invisible}$ determined an observed (expected) 95% CL upper limit of $\mathcal{B}_{H \to \text{invisible}} < 0.145 \, (0.103) \, [125]$, which is an improvement on the previous analysis [126]. The result is interpreted using Higgs portal models to exclude regions in the parameter space of $(\sigma_{\text{WIMP-nucleon}}, m_{\text{WIMP}})$ for various WIMP models [125]. The obtained results are also interpreted as a search for invisible decays of new scalar particles with masses of up to 2 TeV, resulting in an upper limit of 1 pb on $\sigma_{\text{VBF}} \times \mathcal{B}_{\text{invisible}}$ for a mediator mass of 50 GeV, decreasing to 0.1 pb for a mass of 2 TeV, as shown in Figure 48.

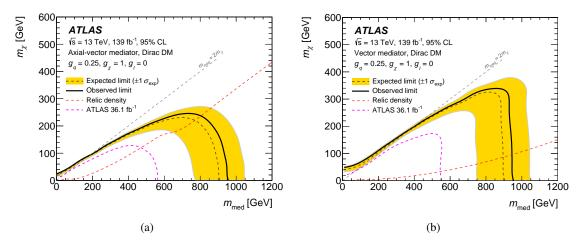


Figure 47: ZH, $H \rightarrow$ invisible: Exclusion limits for simplified DM models with $g_{\chi}=1.0$, $g_{q}=0.25$, and $g_{\ell}=0$ [157, 158], when assuming (a) an axial-vector mediator or (b) a vector mediator. The region below the solid black line is excluded at the 95% CL. The dashed black line indicates the expected limit in the absence of signal, and the yellow band the corresponding $\pm 1\sigma$ uncertainty band. The dashed red line labelled 'Relic density' corresponds to combinations of DM and mediator mass values that are consistent with a DM density of $\Omega h^2=0.118$ and a standard thermal history, as computed in Ref. [158]. Below the line, annihilation processes described by the simplified model mostly predict too high a relic density while regions with too low a relic density are mostly found for $m_{\rm med}$ closer to the DM mass. The dashed magenta line indicates the previous ATLAS result from a 36.1 fb⁻¹ dataset [159]. Figures are taken from Ref. [124].

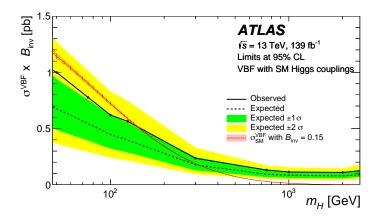


Figure 48: VBF $H \rightarrow$ invisible: Upper limit on the cross-section times branching fraction to invisible particles for a scalar mediator as a function of its mass. For comparison, the VBF cross-section at NLO in QCD, i.e. without the electroweak corrections, for a particle with SM Higgs boson couplings, multiplied by a $\mathcal{B}_{invisible}$ value of 15%, is overlaid. The figure is taken from Ref. [125].

Results of the $H \to \text{invisible combination}$ [127] are shown in Figure 49. Figure 49(a) shows the observed and expected upper limits on $\mathcal{B}_{H \to \text{invisible}}$ for the individual and combined searches. The full combination, including the Run 1 result, gives the current most sensitive observed (expected) ATLAS result: $\mathcal{B}_{H \to \text{invisible}} < 0.107 (0.077)$ at the 95% CL. The most sensitive channels included in this combination

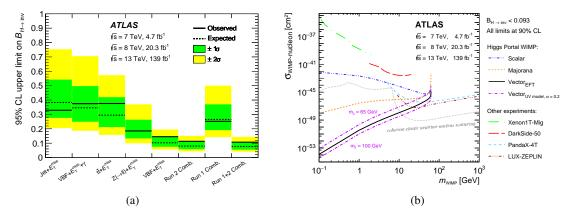


Figure 49: $H \to \text{invisible}$ combination: (a) The observed and expected upper limits on $\mathcal{B}_{H \to \text{invisible}}$ at 95% CL from the Run 2 analyses targeting the production modes indicated on the x-axis and their combination, the Run 1 combination and the combined Run 1 and Run 2 result; the 1σ and 2σ contours of the expected limit distribution are also shown. (b) Upper limit at the 90% CL on the spin-independent WIMP–nucleon scattering cross-section as a function of the WIMP mass for direct-detection experiments and the interpretation of the $H \to \text{invisible}$ combination result in the context of Higgs portal models considering scalar, Majorana and vector (WIMP) hypotheses. For the vector case, results from UV-complete models are shown (pink curves) for two representative values of the mass of the predicted dark Higgs particle (m_2) and a mixing angle $\alpha = 0.2$. The uncertainties from the nuclear form factor are smaller than the line thickness. Direct-detection results are taken from Refs. [160–163]. The neutrino floor for coherent elastic neutrino–nucleus scattering (solid grey line) is taken from Refs. [164, 165], which assume that germanium is the target over the whole WIMP mass range. The regions above the limit contours are excluded in the range shown in the plot. Figures are taken from Ref. [127].

are the ones where the Higgs boson is produced via VBF or ZH, and are described in more detail above. Figure 49(b) shows the model-dependent Higgs portal interpretation where limits are set on the WIMP–nucleon scattering cross-section, shown in a context of other related searches, highlighting the complementarity of DM searches at the LHC and direct-detection experiments.

The search for $H \to \gamma \gamma_d$ in associated production with a Z boson did not reveal an excess [128]. Exclusion limits are set on the branching fraction of SM Higgs boson decay into a photon and a dark photon. For a massless γ_d , an observed (expected) 95% CL upper limit of 2.28% was placed on $\mathcal{B}(H \to \gamma \gamma_d)$. For a massive γ_d , observed (expected) upper limits are found to be within the range 2.19%–2.52% (2.71%–3.11%) for masses from 1 GeV to 40 GeV. This result is shown in Figure 50.

4.5.2 Exotic decays of the Higgs boson or a heavy scalar to (pseudo)scalars or vector bosons

The $H \to XX/ZX \to 4\ell$ analysis [129] has three separate channels. Some results are shown in Figure 51 for the $H \to aa/ss$ and $H \to Z_dZ_d$ channels, where the target is the scalar/pseudoscalar of the 2HDM+S and the dark vector boson of the HAHM, respectively. Figure 51(a) displays the 95% CL upper limits on the fiducial cross-section in the full search range for the four-muon final state. It is model-independent and would be applicable to any model where the SM Higgs boson decays into four leptons via two intermediate bosons that are narrow and on-shell, and decay promptly. Figure 51(b) uses the HAHM for the model-dependent acceptances to display the 95% CL upper limit on the cross-section times branching fraction of the $H \to Z_dZ_d \to 4\ell$ process. A slight excess with a local significance of 2.5 σ is found for a

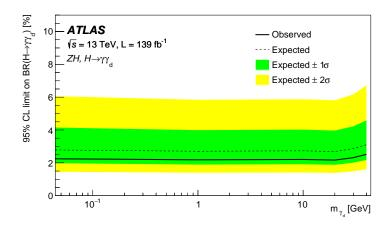


Figure 50: $H \to \gamma \gamma_d$: Observed and expected exclusion limits on $\mathcal{B}(H \to \gamma \gamma_d)$ at 95% CL as function of the γ_d mass. The figure is taken from Ref. [128].

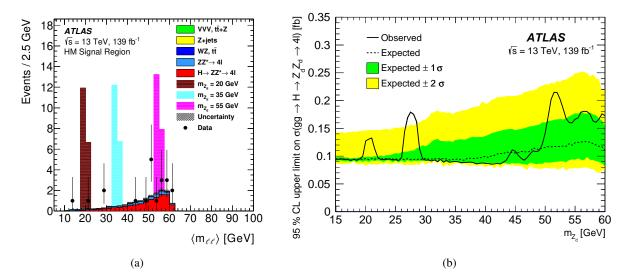


Figure 51: $H \to XX \to 4\ell$: (a) The distribution of $\langle m_{\ell\ell} \rangle$, including the (pre-fit) background expectations and some stacked signal expectations. The signal histograms' expected yields are normalized to $\sigma(pp \to H \to Z_d Z_d \to 4\ell) = \frac{1}{10}\sigma_{\rm SM}(pp \to H \to ZZ^* \to 4\ell) = 0.60$ fb (ggF process only). (b) The 95% CL upper limits on the cross-section of the $H \to Z_d Z_d \to 4\ell$ process, assuming SM Higgs boson production via the ggF process, with all final states combined. Figures are taken from Ref. [129].

 Z_d mass hypothesis of 28 GeV. Some limits from the ZX process are shown in Figure 52. Figure 52(a) shows the 95% CL upper limit on the fiducial region cross-section. Figure 52(b) uses the HAHM for the model-dependent acceptances to display the 95% CL upper limit on the cross-section times branching fraction of the $H \to ZZ_d \to 4\ell$ process. A slight excess with a local significance of 2.0σ is found for a Z_d mass hypothesis of 38 GeV. The same paper [129] also presents limits on total cross-sections and on the dark Higgs boson mixing parameters.

The search $H \to aa \to b\bar{b}\mu^+\mu^-$ for a light new pseudoscalar [131] displays results with and without

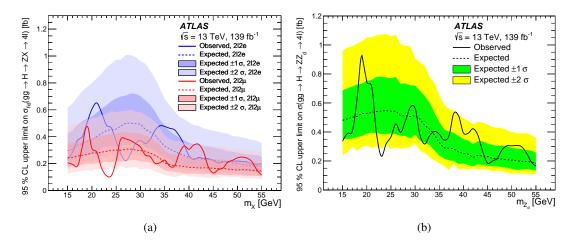


Figure 52: $H \to ZX \to 4\ell$: (a) Per-channel 95% CL upper limits on the fiducial cross-section for the $H \to ZX \to 4\ell$ process. (b) Upper limits at 95% CL for the cross-section of the $H \to ZZ_d \to 4\ell$ processes, assuming SM Higgs boson production via the ggF process. All final states are combined. Figures are taken from Ref. [129].

the BDT classifiers for background rejection. The purpose of the latter is to allow reinterpretation, and also to accommodate the case where the a-boson might not be a pseudoscalar. The results are shown in Figure 53. While remaining statistically compatible with the SM, the largest excess of events above the SM background is observed at a dimuon invariant mass of 52 GeV and corresponds to a local (global) significance of 3.3σ (1.7σ). Otherwise, 95% CL upper limits are placed on the branching fraction of the Higgs boson to the $b\bar{b}\mu^+\mu^-$ final state, $\mathcal{B}(H\to aa\to b\bar{b}\mu^+\mu^-)$, and are in the range (0.2–4.0) × 10^{-4} , depending on the signal mass hypothesis. Previous ATLAS results [166, 167] are improved on by a factor of 2–5, for $m_a > 20$ GeV, while both results (with and without the BDT) extend the search down to m_a values of 16 GeV.

The search $H \to aa \to (b\bar{b})(b\bar{b})$ for a new scalar boson via Higgs boson decay [134] yielded exclusion limits as shown in Figure 54. No excess of data events consistent with $H \to aa \to (b\bar{b})(b\bar{b})$ is observed, and 95% CL upper limits on the production cross-section $\sigma_{ZH}\mathcal{B}(H \to aa \to (b\bar{b})(b\bar{b}))$ are obtained as a function of the a-boson mass hypothesis. This search explores a new extended low mass range of $15 \le m_a \le 30$ GeV by using the di-b-quark tagger that is used in boosted topologies. It improves the expected limit on $\sigma_{ZH}\mathcal{B}(H \to aa \to (b\bar{b})(b\bar{b}))$ for the mass hypothesis of $m_a = 20$ GeV by a factor of 2.5 relative to the previous search [135].

This search $H \to aa \to 4\gamma$ did not find any significant excess over SM backgrounds [136]. The largest deviation from the expected limit is 1.5σ , which is observed in the range of $10 \le m_a \le 25$ GeV. Upper limits at 95% CL are set for $\mathcal{B}(H \to aa \to 4\gamma)$, and range from 2×10^{-5} to 3×10^{-2} , depending on m_a , for the prompt axion-like particle search. For the search for long-lived ALPs with significantly displaced decay vertices, the 95% CL upper limits range from 2×10^{-5} to 6×10^{-5} for $10 \le m_a \le 62$ GeV and from 10^{-4} to 3×10^{-2} for $0.1 \le m_a \le 10$ GeV. The limits are summarized in the two-dimensional exclusion plot of $C_{a\gamma\gamma}$ vs m_a in Figure 55. These are the most stringent limits to date.

The search $H \to aa \to \gamma \gamma jj$ found the data to be in agreement with the SM predictions [137]. A 95% CL upper limit is placed on the production cross-section for $pp \to H$ times the branching fraction for the decay $H \to aa \to \gamma \gamma jj$, normalized to the SM prediction, as shown in Figure 56. The upper limit

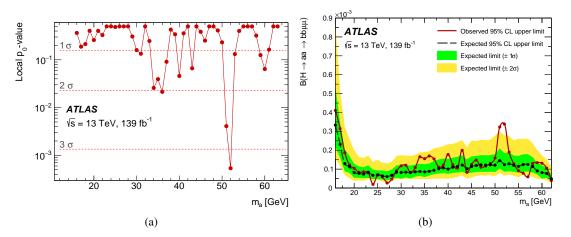


Figure 53: $H \to aa \to b\bar{b}\mu^+\mu^-$: (a) The local p_0 -values are also shown in standard deviations σ and plotted as a function of the signal mass hypothesis. Between the points, the p_0 -values are interpolated and may not be fully representative of the actual sensitivity. (b) Upper limits on $\mathcal{B}(H \to aa \to b\bar{b}\mu^+\mu^-)$ at 95% CL, including the BDT selection, as a function of the signal mass hypothesis. Black and red dots show masses for which the hypothesis testing was done. Between these points, the limits are interpolated and may not be fully representative of the actual sensitivity. Figures are taken from Ref. [131].

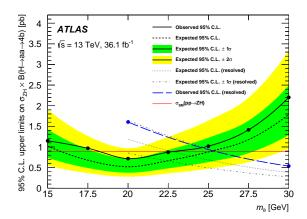


Figure 54: $H \to aa \to (b\bar{b})(b\bar{b})$: Upper limits on $\sigma_{ZH}\mathcal{B}(H \to aa \to (b\bar{b})(b\bar{b}))$ at the 95% CL are shown. The current search explores a lower mass range by using a machine-learning-based di-*b*-quark tagger designed for boosted topologies. The previous higher-mass-range 'resolved' search [135] is also shown, along with the SM NNLO cross-section of 0.88 pb for $pp \to ZH$. The figure is taken from Ref. [134].

ranges from 3.1 pb to 9.0 pb depending on m_a . These results complement the previous upper limit on $H \to aa \to \gamma\gamma\gamma\gamma$.

The search $\Phi \to SS \to LLP$ for pair-produced neutral long-lived scalar particles, S, did not find any significant excess of events in the signal region relative to the data-driven background prediction [138]. Upper limits at 95% CL are set on the normalized cross-section times branching fraction as a function of c times the long-lived particle mean proper lifetime $c\tau$. These improve on the previous limits for mediator masses above or below 200 GeV by a factor of around 1.5–2 or 3–5, respectively. An example where

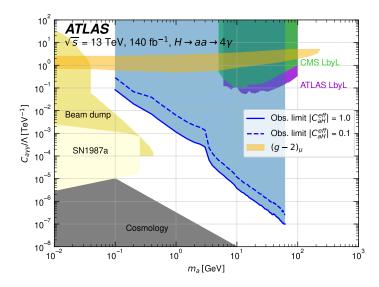


Figure 55: $H \to aa \to 4\gamma$: Limits on the ALP mass and coupling to photons at 95% CL, assuming $\mathcal{B}(a \to \gamma\gamma) = 1$, $\Lambda = 1$ TeV with $|C_{aH}^{\text{eff}}| = 1$ (solid line) and $|C_{aH}^{\text{eff}}| = 0.1$ (dashed line) as predicted in Ref. [168]. The shaded blue area represents the excluded region. The nearly horizontal orange shaded area indicates the region favoured by an ALP explanation for the $(g-2)_{\mu}$ discrepancy [168]. Also shown are exclusion limits from the respective ATLAS [169] and CMS [170] light-by-light (LbyL) scattering analyses, and beam dump experiments, supernova SN1987a and cosmological observations adapted from Ref. [171]. The figure is taken from Ref. [136].

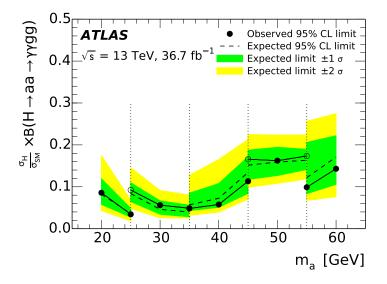


Figure 56: $H \to aa \to \gamma\gamma jj$: The observed (solid line) and expected (dashed line) 95% CL exclusion upper limits on the $pp \to H \to aa \to \gamma\gamma jj$ cross-section times branching fraction as a function of m_a , normalized to the SM inclusive $pp \to H$ cross section [27]. The vertical lines indicate the boundaries between the different $m_{\gamma\gamma}$ analysis regimes. At the boundaries, the $m_{\gamma\gamma}$ regime that yields the better expected limit is used to provide the observed exclusion limit (filled circles); the observed limit provided by the regime that yields the poorer limit is also indicated (empty circles). The figure is taken from Ref. [137].

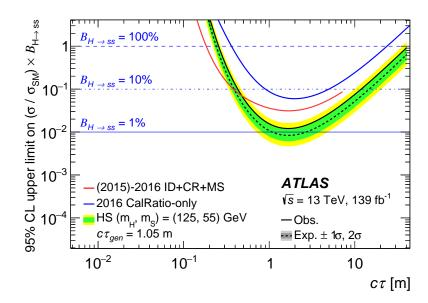


Figure 57: $\Phi \to SS \to LLP$: 95% CL expected and observed limits on the branching fraction of SM Higgs bosons to pairs of neutral LLPs ($\mathcal{B}_{H\to SS}$), as well as a comparison with the results from previous ATLAS searches [172, 173]. The figure is taken from Ref. [137].

 $(m_H, m_S) = (125, 55)$ is shown in Figure 57. For models with a SM Higgs boson mediator, branching fractions to neutral scalars above 10% are excluded for $c\tau$ between approximately 20 mm and 10 m, depending on the model. This search for the LLP, S, where the decay occurs in the ATLAS hadronic calorimeter is complemented by an additional search aimed at longer lifetimes where the decay occurs in the muon spectrometer [174]. Other LLP searches from Run 2 are reviewed in a companion report [133] in this journal. Overall, the lifetime range $c\tau$ has been covered from a scale of mm to km for the decay of the Higgs boson h_{125} into new scalars, with a sensitivity comparable to $H \to \text{invisible}$. The status of the Run 2 LLP searches is summarized in Figure 58.

The search $H \to Za \to \ell\ell + jet$ did not find an excess [139]. Therefore, 95% CL upper limits are set on $\sigma(pp \to H)\mathcal{B}(H \to Z(\eta_c / J/\Psi / a))$, with observed values of 110 pb, 100 pb, and 17–340 pb for the $H \to Z\eta_c$, $H \to ZJ/\Psi$, and $H \to Za$ hypotheses, respectively. The three-body mass distribution for $m_{\ell\ell jet}$ is shown in Figure 59 for data, the background prediction, and three signal hypotheses. Assuming the SM prediction for inclusive Higgs boson production, the limits on charmonium decay modes correspond to branching fraction limits in excess of 100%. This is the first direct limit on decays of the Higgs boson into light scalars that decay into light quarks or gluons. Because of the large value of $\mathcal{B}(a \to \text{hadrons})$ over the entire 2HDM(+S) parameter space, these limits represent tight, direct constraints for low (high) $\tan \beta$ in the type-II and type-III (type-VI) 2HDM+S.

The $H \to Za \to \ell^+\ell^- + \gamma\gamma$ analysis found no significant deviations from the SM predictions [140]. Upper limits are therefore set on the branching fraction of the Higgs boson decay into Za times the branching fraction $a \to \gamma\gamma$, ranging from 0.08% to 2% depending on m_a , as shown in Figure 60.

The $H \to \chi_1 \chi_2$ analysis searched for the exotic Higgs boson decay into neutralinos (with $\tilde{\chi}_2^0 \to a \tilde{\chi}_1^0$ and $a \to b \bar{b}$) after associated ZH production [141]. The signal is a $b \bar{b}$ resonance plus E_T^{miss} . The search is novel in that it applied to the Peccei-Quinn symmetry limit rather than the R-symmetry limit of the

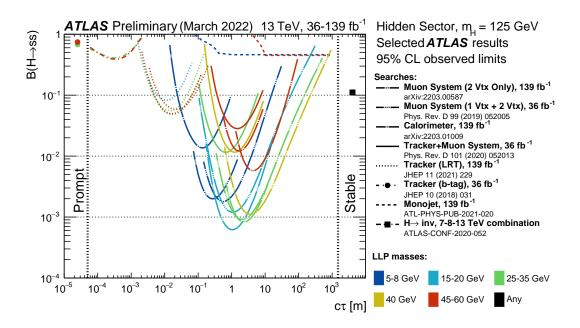


Figure 58: Regions in the Higgs branching fraction versus $c\tau$ plane excluded at 95% CL, for a hidden-sector model where a mediator Higgs boson of mass 125 GeV decays into a pair of long-lived neutral scalars (s). The legend explains the coloured lines. Also shown are exclusions for models where the neutral scalars are prompt or detector-stable.

NMSSM. The observations were consistent with SM. Upper limits are therefore set on the product of cross-section times branching fraction, using a three-dimensional scan of the masses of the χ_1, χ_2 and a-boson, as shown in Figure 61. These limits assume 100% branching fractions for the decays $\tilde{\chi}_2^0 \to a \tilde{\chi}_1^0$ and $a \to b\bar{b}$. They represent the first $\tilde{\chi}_1\tilde{\chi}_2$ direct limits on this exotic Higgs boson decay obtained at the LHC.

4.5.3 Rare exclusive Higgs boson decays

The search for $H \to ee/e\mu$, which may reveal BSM enhancement of the ee channel or LFV in the $e\mu$ channel [142], set exclusion limits on these processes. Observed (expected) 95% CL upper limits on the branching fractions, 3.6×10^{-4} (3.5×10^{-4}) for $\mathcal{B}(H \to ee)$ and 6.2×10^{-5} (5.9×10^{-5}) for $\mathcal{B}(H \to e\mu)$, are obtained for a Higgs boson with mass 125 GeV. These are the first such searches made by the ATLAS Collaboration and are considerable improvements on previous measurements.

The direct searches $H \to e\tau$ and $H \to \mu\tau$ for LFV in Higgs boson decays produced the results detailed in Ref. [144]. In particular, a small excess was observed with respect to the SM background, but below the threshold for evidence of a new signal, when the two processes were treated independently. When the two processes were treated simultaneously, the excess was compatible with a branching fraction of zero within 2.1σ . Results of the fits are shown in Figure 62.

The searches $H/Z \to \omega \gamma$ and $H \to K^* \gamma$ for these rare exclusive decays study possible BSM Higgs boson couplings to light quarks [145]. They did not find any significant excess above the SM background. Results

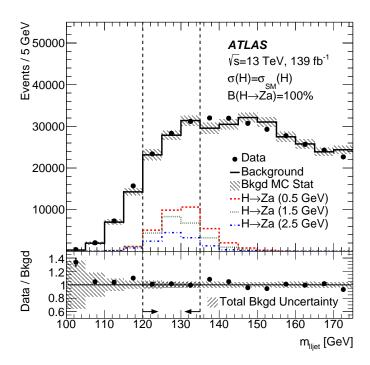


Figure 59: $H \to Za \to \ell^+\ell^-$ + jet: Invariant mass of the lepton-pair + jet system for data, the predicted background, and three signal hypotheses. Events are required to pass the complete event selection, including the multivariate jet selection requirement, but not the requirement $120 \le m_{\ell\ell \rm jet} \le 135$ GeV for compatibility with the SM Higgs boson. The background normalization is defined by the background estimate in the signal region, and the signal normalizations assume the SM Higgs boson inclusive production cross-section and $\mathcal{B}(H \to Za) = 100\%$. The error bars (hatched regions) represent the data (MC) sample statistical uncertainty, in both the histograms and the ratio plots. The region between the vertical dashed lines is the signal region. The total background uncertainty in the signal region is also indicated. Figures are taken from Ref. [139].

for background-only fits performed in the signal region are shown in Figure 63. Exclusion limits were set on the branching fractions: $\mathcal{B}(H\to\omega\gamma)<1.5\times10^{-4}~(100\times\text{SM}),\,\mathcal{B}(Z\to\omega\gamma)<3.8\times10^{-7}~(17\times\text{SM}),$ and $\mathcal{B}(H\to K^*\gamma)<8.9\times10^{-5}$ at 95% CL. The result for $Z\to\omega\gamma$ is a three-orders-of-magnitude improvement over the limit previously set at DELPHI, while the $H\to\omega/K^*+\gamma$ results are new.

The search $H \to (J/\Psi, \Psi(2S), \Upsilon(nS)) + \gamma$ is for a Higgs boson decaying exclusively into a vector quarkonium state and a photon, in the $\mu^+\mu^-\gamma$ final state [146]. The data are compatible with the background expectations. The 95% CL upper limits obtained for the $J/\Psi \gamma$ final state are $\mathcal{B}(H \to J/\Psi \gamma) < 2.1 \times 10^{-4}$ and $\mathcal{B}(Z \to J/\Psi \gamma) < 2.1 \times 10^{-6}$. The corresponding upper limits for the $\Psi(2S) \gamma$ final state are $\mathcal{B}(H \to \Psi(2S) \gamma) < 10.9 \times 10^{-4}$ and $\mathcal{B}(Z \to \Psi(2S) \gamma) < 2.3 \times 10^{-6}$. The 95% CL upper limits $\mathcal{B}(H \to \Upsilon(nS) \gamma) < (2.6, 4.4, 3.5) \times 10^{-4}$ and $\mathcal{B}(Z \to \Upsilon(nS) \gamma) < (1.0, 1.2, 2.3) \times 10^{-6}$ are set for the $\Upsilon(1S, 2S, 3S) \gamma$ final states.

The search $H \to D^* + \gamma$ probed flavour-violating Higgs boson couplings to light quarks [147]. The results of the background-only fit are shown in Figure 64, where the signal distributions correspond to the extracted 95% CL upper limit on the branching fraction. The data are compatible with the expected background. The observed 95% CL upper limit is $\mathcal{B}(H \to D^* + \gamma) < 1.0 \times 10^{-3}$. These results set the first limit on the decay $H \to D^* + \gamma$.

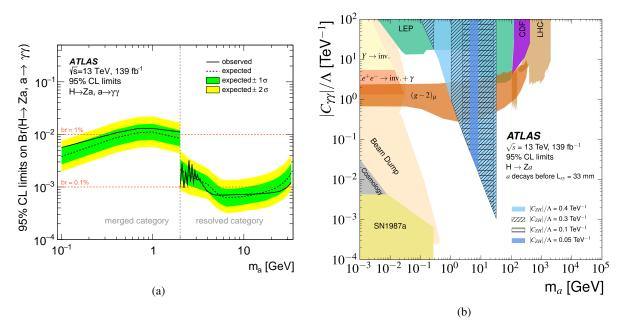


Figure 60: $H \to Za \to \ell^+\ell^- + \gamma\gamma$: (a) Expected and observed 95% CL upper limits on the branching fraction of the Higgs boson decay into Za times the branching fraction $a \to \gamma\gamma$ as a function of the a-boson mass in the merged $(m_a < 2 \text{ GeV})$ and resolved $(m_a > 2 \text{ GeV})$ categories. (b) ATLAS observed 95% CL exclusion limit contours in terms of the ALP's mass and its effective coupling to photons, $|C_{\gamma\gamma}|/\Lambda$, for different values of the Higgs coupling to Za, $|C_{ZH}|/\Lambda$. Limit contours from other direct experimental searches are shown as well. The collider bounds (LHC, LEP, CDF) are displayed at 95% CL, while the remaining bounds (SN1987a, Cosmology and Beam Dump) are presented at 90% CL. The red band shows the preferred parameter space where the $(g-2)_{\mu}$ anomaly can be explained at 95% CL. These contours are adapted from Refs. [171, 175]. Figures are taken from Ref. [141].

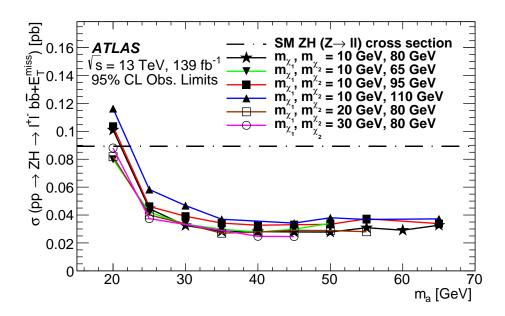


Figure 61: $H \to \chi_1 \chi_2$: Upper limits at 95% CL on the cross-section for $pp \to ZH$ times the branching fractions for $Z \to \ell^+\ell^-$ (where $\ell = e, \mu, \tau$) and $H \to \tilde{\chi}^0_1 \tilde{\chi}^0_2 \to a \tilde{\chi}^0_1 \tilde{\chi}^0_1 \to b \bar{b} \tilde{\chi}^0_1 \tilde{\chi}^0_1$ as a function of m_a for several values of $m_{\tilde{\chi}^0_1}$ and $m_{\tilde{\chi}^0_2}$ in the NMSSM scenario described in the text. All branching fractions in the Higgs boson decay chain after the decay $H \to \tilde{\chi}^0_1 \tilde{\chi}^0_2$ are set to 100%. The different ranges in m_a reflect differences in the allowed event kinematics. The lines joining the m_a points come from an assumed linear interpolation of the limits. The SM value for the cross-section $\sigma(pp \to ZH) \times \mathcal{B}(Z \to \ell^+\ell^-)$ is shown for reference. The figure is taken from Ref. [141].

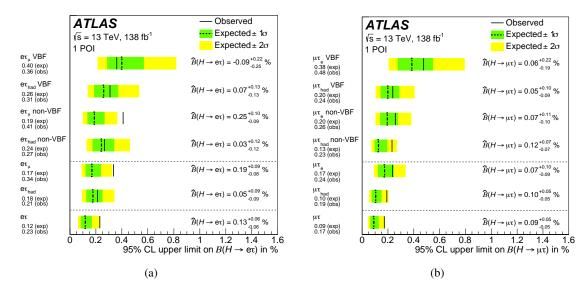


Figure 62: $H \to e\tau$ and $H \to \mu\tau$: Fit results of the independent searches, showing 95% CL upper limits on the LFV branching fractions of the Higgs boson, (a) $H \to e\tau$ and (b) $H \to \mu\tau$, indicated by solid lines (observed results) or dashed lines (expected results). Best-fit values of the branching fractions ($\hat{\mathcal{B}}$) are also provided, in %. The limits are computed while assuming that either (a) $\mathcal{B}(H \to \mu\tau) = 0$ or (b) $\mathcal{B}(H \to e\tau) = 0$. The channels and categories included in each likelihood fit are shown on the y-axis, and the signal and control regions from all other channels/categories are removed from the fit. The results from stand-alone channel/category fits shown at the top are compared with the results of the combined fit displayed in the last row. Figures are taken from Ref. [144].

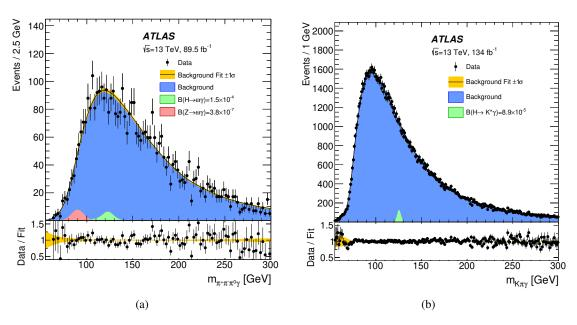


Figure 63: $H/Z \to \omega \gamma$ and $H \to K^* \gamma$: Background-only fits performed in the signal region for (a) $\omega \gamma$ and (b) $K^* \gamma$ final states. The branching fraction for each of the signals is set to the observed 95% CL upper limit. The yellow band represents the uncertainty in the fit arising from the constrained background shape's systematic uncertainties. Figures are taken from Ref. [145].

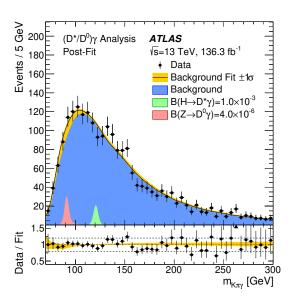


Figure 64: $H \to D^* + \gamma$: Comparison between data and the background prediction for the $m_{K\pi\gamma}$ distribution after the background-only fit ('Post-Fit') in the signal region for the $D^* + \gamma$ final state. The unbinned background pdf is shown with a yellow band that represents the uncertainty in the fit arising from the constrained background shape's systematic uncertainties. This uncertainty is largest in the region $m_{K\pi\gamma} < 100$ GeV, where the gradient of the distribution varies most. The lower panel shows the ratio of the data to the background prediction. The expected signal distributions are shown normalized to a branching fraction corresponding to the observed 95% CL upper limit. The results for the Z-boson decay are not discussed here. The figure is taken from Ref. [147].

5 Discussion and outlook

To summarize this report, a list of the small excesses found in Run 2 data relative to the SM predictions is presented in Table 2. The aim is to be comprehensive and reflect the findings of each paper. As yet, there is no statistically significant excess. Despite the huge number of searches that ATLAS has conducted in Run 2 data, several signatures remain uncovered and are topics for future investigations. Some of these signatures are listed and briefly discussed. Furthermore, limitations of some of the Run 2 searches are discussed, and are often the sources of leading systematic uncertainties. Interesting analysis techniques that were used in Run 2 are also reviewed, emphasizing which experimental challenges they are able to overcome.

Table 2: This table summarizes the small excesses recorded per channel, the mass hypotheses for which they occur, and the local and global significances. The integrated luminosity L and the reference to each analysis are also given. In some cases, the global significance was not computed (indicated as n.a.).

Decay channel	Production mode	Mass [GeV]	Significance local	Significance global	L [fb ⁻¹]	Ref.
$H \to \tau \tau$	b-associated	400	2.7σ	n.a.	139	[48]
H o au au	ggF	400	2.2σ	n.a.	139	[48]
$H o \mu \mu$	b-associated	480	2.3σ	0.6σ	36	[49]
$H \to t\bar{t}$	ggF	800	2.3σ	n.a.	140	[51]
$H \to t \bar{t}/t \bar{q}$	qq and qg	900	2.8σ	n.a.	139	[53]
$H \to ZZ \to 4\ell/2\ell2\nu$	ggF	240	2.0σ	0.5σ	139	[72]
$H \to ZZ \to 4\ell/2\ell2\nu$	VBF	620	2.4σ	0.9σ	139	[72]
$H o \gamma \gamma$	ggF	684	3.3σ	1.3σ	139	[73]
$H o \gamma \gamma$	ggF	95.4	1.7σ	n.a.	140	[74]
$H o Z(\ell\ell)\gamma$	ggF	420	2.3σ	n.a.	140	[75]
$H o Z(q\bar{q})\gamma$	ggF	3640	2.5σ	n.a.	139	[76]
$A \to Zh_{125}(b\bar{b})$	ggF	500	2.1σ	1.1σ	139	[81]
$A \to Zh_{125}(b\bar{b})$	b-associated	500	1.6σ	n.a.	139	[81]
$A o ZH o \ell\ell b ar{b}$	ggF	610 (A), 290 (H)	3.1σ	1.3σ	139	[82]
$A o ZH o \ell\ell b ar{b}$	b-associated	440 (A), 220 (H)	3.1σ	1.3σ	139	[82]
$A \to ZH \to \ell\ell WW$	ggF	440 (A), 310 (H)	2.9σ	0.8σ	139	[82]
$A \to ZH \to \ell \ell t \bar{t}$	ggF	650 (A), 450 (H)	2.9σ	2.4σ	140	[83]
$A \rightarrow ZH \rightarrow Zh_{125}(b\bar{b})h_{125}(b\bar{b})$	VH	420 (A), 320 (H)	3.8σ	2.8σ	139	[87]
$H^+ \to cb$	$t\bar{t}$ decay	130	3.0σ	2.5σ	139	[90]
$H^+ o Wa(\mu\mu)$	$t\bar{t}$ decay	$120-160 (H^+), 27 (a)$	2.4σ	n.a.	139	[92]
$H^+ \to WZ$	VBF	375	2.8σ	1.6σ	139	[93]
$H^{++} \rightarrow WW$	VBF	450	3.2σ	2.5σ	139	[95]
$H \to h_{125}h_{125} \to 4b$	ggF	1100	2.3σ	0.4σ	126-139	[108]
$H \to h_{125}h_{125} \to 4b$	VBF	550	1.5σ	n.a.	126	[109]
$H \rightarrow h_{125}h_{125} \rightarrow b\bar{b}\tau\tau$	ggF	1000	3.1σ	2.0σ	139	[110]
$H \rightarrow h_{125}h_{125}$ combination	ggF	1100	3.3σ	2.1σ	126-139	[113]
$X \to Sh_{125} \to b\bar{b}\gamma\gamma$	ggF	575(X), 200(S)	3.5σ	2.0σ	140	[118]
$h_{125} \to Z_d Z_d \to 4\ell$	ggF	28	2.5σ	n.a.	139	[129]
$h_{125} \to ZZ_d \to 4\ell$	ggF	39	2.0σ	n.a.	139	[129]
$h_{125} \rightarrow aa \rightarrow b\bar{b}\mu\mu$	ggF, VBF, VH	52	3.3σ	1.7σ	139	[131]
$h_{125} \rightarrow aa \rightarrow 4\gamma$	ggF	10–25	1.5σ	n.a.	140	[136]
$h_{125} \rightarrow e \tau$ and $h_{125} \rightarrow \mu \tau$	ggF, VBF, VH	125	2.1σ	n.a.	138	[144]

5.1 Summary of excesses

Table 2 lists the small excesses seen in Run 2 data relative to SM expectations, expressed as a local and/or global significance, p_0 . The table contains an entry for each paper reviewed in this report when that information is available, but cases with a local significance below 1.5σ are not mentioned. The common statistical procedure used is the CL_s modified frequentist method [149]. An excess with $p_0 \ge 3\sigma$ is sufficiently significant to provide 'evidence' of a signal. An excess with $p_0 \ge 5\sigma$ is by convention considered a 'discovery'. None of these observations are significant enough to establish new physics. Awareness of these results is useful, as they can motivate future searches with the Run 3 dataset and help set priorities.

5.2 Uncovered signatures

Several potential signal topologies for additional Higgs bosons or exotic decays of the 125 GeV Higgs boson have not yet been explored (or only explored insufficiently) in ATLAS searches, despite being well motivated by phenomenological considerations. A non-exhaustive list of such signatures, separated into signatures for high or low mass searches, is discussed in the following.

5.2.1 High mass searches

- $H^+ \to W h_{125}$: In the 2HDM, unless $\cos{(\alpha \beta)}$ is very close to zero, the decay rate of the heavy charged Higgs boson with a mass of at least 200 GeV into $W h_{125}$ can become very large. The charged Higgs boson would be produced in association with t and b, and the h_{125} would decay, like the SM Higgs boson, mainly into $b\bar{b}$. The final state would be characterized by a large number of jets and b-jets, and the leptonic decay of the W (either from the production or decay) could be used for triggering. Other decay modes of the h_{125} are also worth exploring, as they might have a smaller signal rate, but a cleaner signature.
 - In the MSSM the $H^+ \to W h_{125}$ channel is less relevant, except for H^+ masses around 200 GeV and for low values of tan β [176].
- $H^+ \to WH$: If there is a difference between the masses of the heavy CP-even H and the H^+ , then the decay $H^+ \to WH$ may open up. Since this channel does not require the SM-like Higgs boson to couple to the BSM Higgs sector, this decay rate can be large even in the case of alignment $(\cos{(\alpha \beta)} \approx 0)$. If H is heavier than twice the top-quark mass, then the decay into $t\bar{t}$ will be dominant, leading to a busy final state with many jets and b-jets. Other decay modes are also possible, depending on the specifics of the model.
- H → WH⁺: This decay is essentially the reverse of the one discussed before. In this case, the heavy Higgs boson H (or A) would decay into WH⁺, if kinematically allowed. This decay would compete mostly with H → tt̄ if H is heavy enough. The aligned 2HDM [177], or the Gildener–Weinberg 2HDM in the alignment limit [178], strongly motivate such a search. The dominant H⁺ decay mode is H⁺ → tb for H⁺ masses above 200 GeV.
- $H^+ \to W\gamma$: In the case of a fermiophobic H^+ , as predicted for example in the GM model for the five-plet, the decay of the charged Higgs boson to vector bosons becomes dominant. For large H^+ masses, above 180 GeV, the decay into WZ is explored in ATLAS searches, but for lighter H^+ ,

where WZ is kinematically not allowed, the decay into $W\gamma$ instead becomes important and therefore should be investigated too.

- H oup SS: The heavy CP-even Higgs boson H can also decay into two lighter scalars S, where S is not the 125 GeV Higgs boson. Relevant models for such a signature are those that predict two scalars with different masses and in addition a SM-like Higgs boson. In particular, in the case of alignment, with vanishing $H-h_{125}$ couplings, such decays can be more important than decays into two 125 GeV bosons. ATLAS investigated this for the final state of SS oup 4W [115] with a partial Run 2 dataset, but further decay modes of the S should be explored.
- H → χχ and H⁺ → χχ⁺: The decay of heavy neutral or charged Higgs bosons into SUSY particles
 can become relevant if the SUSY mass scale is low enough for light charginos and neutralinos to be
 predicted. In the MSSM for instance, the coupling of the heavy Higgs bosons to SUSY particles
 becomes large in the region around tan β ~ 6 (also called the wedge region), which is difficult to
 constrain otherwise.

5.2.2 Low mass searches

- Decays to axion-like particles involving higher-dimension operators: Reference [179] investigated rare multi-body decays of the 125 GeV Higgs boson in the context of effective field theories, involving four- or five-point interactions of the Higgs boson with ALPs and other particles. The decays that were suggested are h₁₂₅ → aμμ, h₁₂₅ → aaμμ and h₁₂₅ → aaqq (with a → γγ or a → μμ) for a-boson masses between 10 GeV and 50 GeV, and the results of this phenomenological study showed that good sensitivity could be achieved with the current dataset. Such signatures have not yet been explored experimentally.
- (Semi-)invisible decays: Particles that traverse the detector without any interaction (for example dark matter, very long-lived particles, gravitinos, stable SUSY particles, or neutrinos) can only be indirectly inferred via the presence of missing transverse momentum. The Higgs boson can decay fully or partly into such invisible particles, e.g. via $h_{125} \rightarrow \chi_1 \chi_2$ with $\chi_2 \rightarrow a \chi_1$ (χ_1 is the lightest neutralino), which was explored by ATLAS in a specific final state [180]. Another possible signature is $h_{125} \rightarrow Za \rightarrow 2\ell + E_{\rm T}^{\rm miss}$, studied in Ref. [181]. These kinds of decays are challenging, in part because the decay cannot be fully reconstructed, but should be explored in more detail and also in other final states.
- Exploring other production modes: So far, the experimental study of exotic Higgs boson decays and direct production of light scalars has focused on production via gluon–gluon fusion. The ggF mode of 125 GeV Higgs boson production has the largest cross-section, but other production modes can help to distinguish potential signal from background through their distinctive signatures, such as the presence of forward jets in the VBF mode, or leptons (from Higgs boson production in association with top quarks or vector bosons) that can be exploited for triggering and event selection. One analysis that has explored this already is the search for t̄t̄a with a → μμ [92]. Another, still unexplored, possibility is the production of the unknown (pseudo)scalar a in association with a W boson and a photon, which was proposed in Ref. [182]. Such signatures require dedicated event selections to optimize the sensitivity.
- Intermediate mass region 60 GeV $< m_a < 125$ GeV: The decay of the 125 GeV Higgs boson into aa opens up for a masses below 60 GeV, but off-shell effects may still contribute for heavier

a-bosons [183], which haven't been explored experimentally yet. The production of additional Higgs bosons (for example via ggF) in this mass range is also possible, but direct searches for additional Higgs bosons typically focus on the mass range above 125 GeV because large SM background contributions (such as from decays of W and Z bosons, or $t\bar{t}$) complicate these lower mass searches.

• Long-lived particles (LLPs): LLPs are exotic new particles that do not decay promptly but travel into the detector before they eventually decay. LLPs can be produced in exotic Higgs boson decays for example. The lifetime is an unknown parameter, and if it is large enough the LLP may even exit the detector before it decays. If it decays before exiting, unusual detector signals may occur, such as calorimeter energy clusters without corresponding tracks (if the particle decays in the calorimeter), or tracks appearing in the muon spectrometer without corresponding signals elsewhere. In general, these searches are difficult and require dedicated techniques depending on the LLP type and lifetime. This is a relatively new and promising area, and more effort is expected here.

5.3 Limitations of current searches, and interesting new techniques

In order to improve future analyses, it can be helpful to investigate the limiting factors in current searches. New analysis techniques are being developed to improve the searches for BSM Higgs bosons. Some of these limitations and promising new techniques – without claiming completeness – are discussed below.

5.3.1 Data sample size and trigger

The amount of data is the most important factor in a very large number of searches performed by ATLAS. The cross-sections for BSM Higgs boson production are expected to be very small compared to those for typical SM processes. For example, the total cross-section for $pp \to t\bar{t}$ at 13 TeV is 834 pb [184] and the total SM Higgs boson production cross-section is 55 pb [27], whereas the cross-section for $H^+ \to tb$ with a H^+ mass of 800 GeV and $\tan \beta = 1$ in the hMSSM is only 0.1 pb (which also marks the current sensitivity limit of the dedicated search [89]). Collecting huge amounts of data is therefore paramount in establishing the existence of such processes with sufficient statistical significance (in simplified terms a discovery is established when the measured signal is five times the size of the background uncertainty).

The total dataset from Run 2 that is deemed suitable for physics analyses (by satisfying a list of quality criteria [185]) comprises 140 fb⁻¹, although the exact integrated luminosity used in each analysis varies slightly due to the trigger choices or previous (less precise) luminosity determination methods. The dataset recorded in Run 3 by the end of 2023 amounted to 65 fb⁻¹, and another 190 fb⁻¹ are expected to be recorded by the end of 2025.

While the amount of pp collision data is determined by the operation of the LHC, the sample size available for a specific analysis depends strongly on the trigger. The trigger is a trade-off between signal efficiency and background rejection, but the main limitation is in the resources available for long-term data storage. The LHC bunch-crossing rate is 40 MHz, which is reduced to a recording rate of only 1 kHz by the trigger system, which accepts a variety of interesting events. This rate is distributed among approximately 1500 trigger chains in Run 2 [186]. Specialized triggers may help to isolate signatures of BSM physics, e.g. by selecting multiple high- $p_{\rm T}$ objects. Some physics triggers also make increasing use of machine-learning (ML) algorithms, for example in online flavour tagging. Some Run 2 analyses have used b-jet triggers, for example in the search for $H \to b\bar{b}$ [50] or $h_{125}h_{125} \to 4b$ [108]. This concept could be expanded to include other selection criteria, tailored to enhance the efficiency for rare processes.

A special form of analysis designed to overcome some of these limitations is called trigger-level analysis (TLA). The trigger uses a selective readout and then stores only a subset of the typical event information. The partial event recording allows a larger number of events to be stored, which means searches can be expanded into regions that would otherwise be rejected, especially regions of low p_T . However, special reconstruction algorithms and calibrations are required. The TLA technique was used, for example, in the ATLAS search for low-mass dijet resonances [187] and increased future usage is expected.

5.3.2 Monte Carlo sample size as a leading systematic uncertainty

MC simulations are a crucial ingredient in physics analyses looking for BSM signals. They are used to model the signal, and they are also needed to estimate backgrounds when data-driven techniques are not applicable (in particular, non-reducible backgrounds are difficult to select without a large contamination from signal events). For background modelling, huge MC event samples are needed. For analyses that rely on the spurious-signal technique [188], e.g. $H \to \gamma \gamma$, $H \to Z \gamma$ and $(H \to) h_{125} h_{125} \to bb\gamma\gamma$, MC sample size is a pivotal parameter. The largest systematic uncertainty in these Run 2 analyses is the spurious signal. The goal of this technique is to quantify how well an analytic function can model a background distribution shape when fitting a signal-plus-background model (where the background component is described by this function) to a background-only dataset (often a MC dataset). If the background-only dataset has large statistical fluctuations, the spurious signal will be dominated by these fluctuations rather than the actual modelling uncertainty. In Run 2, the ratio of the total number of simulated MC events to the number of recorded data events was approximately 1:1. Maintaining a similar ratio in the future is a huge challenge and requires increased usage of fast simulation, currently provided by AtlFast3 [189]. Increasing the size of MC samples for spurious-signal studies to be much larger than the corresponding data samples requires even faster simulation techniques.

5.3.3 Constraining systematic uncertainties using data

Using data to decrease systematic uncertainties is a practice often used in searches for BSM Higgs bosons. Simulated MC data often does not model the real data perfectly, so correction factors need to be derived, or uncertainties are assigned to cover the differences, for example in terms of object reconstruction and selection efficiencies for signal and background processes, or background normalizations. Instead, real data may be used directly.

There are various ways to use the data for this purpose. Most commonly, the background can be extrapolated from a signal-depleted region to a signal-enhanced region. The signal-depleted control regions are typically designed to enhance the contribution of a specific background component, while still being sufficiently similar to the signal region. This can be achieved, for example, by reversing a selection cut or loosening the *b*-tagging criteria. Corrections are often needed because the control region does not match the signal region perfectly in some way. For example, object kinematics may need to be reweighted, or systematic uncertainties may need to be introduced to account for any differences between the true background and the extrapolated background. Typical approaches when using data to estimate the background are the fake-factor method and the matrix method [190]. ATLAS uses sophisticated methods to identify particle types and their charges, yet even a small probability of misidentifying objects can lead to large backgrounds that can be difficult to estimate from simulation. Therefore, data is used to measure this probability with better precision. This is used, for example, in the search for $A/H \rightarrow \tau^+\tau^-$ [48].

Another technique is the use of fits that are performed simultaneously on events in signal-enriched and signal-depleted categories. The nuisance parameters or scale factors connected to uncertainties in this background are correlated across categories. This means the fit will be able to use the information in the control region to constrain the nuisance parameters or normalization factors (that are connected to systematic uncertainties) in all regions, particularly the signal region. This technique is used in many analyses, but it has especially large benefits for searches that involve multiple top quarks and contributions from $t\bar{t} + q\bar{q}$ (where q is a heavy-flavour quark such as b or c), for example in $H^+ \to tb$ [89] or $ttH \to t\bar{t}t\bar{t}$ [52].

5.3.4 Machine learning to estimate or reject the background and improve the analysis sensitivity

The usage of multivariate analysis (MVA) techniques to separate potential signal from background is well established in high-energy physics. These tools, such as boosted decision trees or different types of neural networks, are able to handle correlations between a large number of variables and are therefore far superior to optimizations done by hand on one variable at a time. Recently, parameterized MVAs were used successfully in searches for BSM Higgs bosons, for example in the search for $H \rightarrow h_{125}h_{125} \rightarrow bb\tau\tau$ [110]. The MVA output scores are either used in defining cuts and/or categories, or used directly as final discriminants.

Neural networks can also be used for data-driven background estimation. In $H o h_{125}h_{125} o 4b$ [108], the background is dominated by multijet events, which are difficult to model with MC samples and lead to very large uncertainties. Therefore, the data is selected from a signal-depleted region and then extrapolated into the signal region. Differences affecting various kinematic variables in a correlated way cannot be avoided, and neural networks are used to reweight the data in the control region to closely resemble that in the signal region. Remaining non-closure uncertainties need to be evaluated carefully, and these are expected to become more important as the amount of data increases and statistical uncertainties decrease.

Anomaly detection techniques are expected to play a larger role in the future, as they enable searches for generic signals without specifying features of those signals, for example their mass or width. Larger phase-space regions can be covered in this way. Anomaly detection with weak supervision was used, for example, to search for dijet resonances [191], and a fully unsupervised technique was applied in the generic search for $Y \to Xh_{125}$ [192].

Also interesting are procedures that make use of several different ML techniques in series. An example of this was applied in the ATLAS search for $h_{125} \rightarrow Za$ with $a \rightarrow$ jet [139], where a regression multilayer perceptron (MLP) was used to estimate the mass of the hypothesized a-boson and its output score fed into a MLP discriminant to improve the background suppression.

Another innovative approach uses ML in transformations of physics variables with a principal component analysis (PCA), as was done in the search for $H \to b\bar{b}$ [50]. In that search the $b\bar{b}$ mass resolution is improved after a PCA transformation, which essentially corresponds to a reduction of correlations between the mass and other quantities. This then leads to stronger limits on the production of a heavy Higgs boson.

5.3.5 Merged objects in boosted topologies

If the decay products of new resonances are very light relative to the resonance mass, then they are boosted, and the decay products are emitted almost collinearly. For example, two jets from the decay of a boosted

resonance can be so close that they are reconstructed as one jet with a larger radius. Other objects can merge similarly. These signatures are difficult to reconstruct and often require dedicated algorithms and calibrations. New taggers target these merged objects, exploiting low-level detector information such as that from overlapping energy deposits in the calorimeter. Special techniques for boosted particles were developed, for example, in the search for boosted $H \to h_{125}h_{125} \to bb\tau\tau$ [111] and the search for $H \to Z\gamma$ (with leptonic decay of the Z boson) [75]. The techniques vary depending on the mass of the resonance and therefore the p_T -regime; for example, although the approaches used to reconstruct heavy $H \to h_{125}h_{125} \to 4b$ [108] or $h_{125} \to aa \to 4b$ [134] are similar, the identification of b-jets depends on the p_T and requires specific optimizations.

5.3.6 Improved flavour-tagging with advanced machine-learning techniques

Flavour tagging, especially the correct identification of jets originating from b-quarks, is an essential technique in many searches involving BSM Higgs bosons. The enhanced coupling of heavy additional Higgs bosons to b-quarks means that event selections targeting such processes will include criteria for these objects. The correct identification of events with b-jets implies that backgrounds with jets originating from other quark types are suppressed, and this greatly enhances the sensitivity. Flavour-tagging algorithms make heavy use of machine learning, exploiting track properties, impact parameters or jet kinematics. During Run 2, the taggers used were based on deep neural networks [70]. Recent developments for Run 3 have led to huge advances in this area, notably making use of graph neural networks [193]. These new b-tagging algorithms have higher rejection rates for the same b-jet efficiency, particularly for very high pT jets. Improved b-tagging for boosted jets will significantly increase the sensitivity of searches at higher resonance masses, which is currently limited.

6 Conclusions

The success of LHC Run 2 is the result of tremendous progress in the accelerator, detector and computing technologies, theoretical advances, and the development of new analysis techniques. Compared to Run 1, the Run 2 dataset features much higher integrated luminosity and collision energy, as well as improved detector performance. Refined analysis algorithms include better object reconstruction, the introduction of boosted objects allowing extended search ranges, the capacity to identify long-lived particles, and machine-learning techniques, which are now widely used in several areas such as flavour tagging and signal purification. The Run 2 dataset, together with all these advances, has therefore provided ATLAS with an outstanding opportunity to search for additional Higgs bosons and explore other BSM signatures.

A compendium of almost 50 searches for possible additional scalars and exotic Higgs boson decays is presented in this report. Stringent upper limits have been set on the production of heavy or light Higgs bosons and on exotic decays. Theoretical models have been constrained considerably, yet current searches are not sensitive enough to rule out these models completely. Several small excesses have been observed in these searches, but no statistically significant evidence has been uncovered for any of this much-anticipated new physics beyond the Standard Model.

Looking ahead, LHC Run 3 offers an even better opportunity to advance these searches. Run 3 data-taking started in 2022 and will continue until the end of 2025. Detailed analysis of the Run 3 dataset and exploitation of its full potential will continue long after data-taking has ended and while the ATLAS

Collaboration prepares for the High Luminosity LHC era scheduled to begin in 2029. Run 3 brings increases not only in total integrated luminosity, but also in LHC beam energy, from 6.5 TeV to 6.8 TeV. Expected cross-sections, especially for very heavy BSM particles, are larger. Run 3 provides an independent dataset that may confirm or rule out some of the small excesses observed in Run 2, so very exciting times lie ahead.

Continued meticulous effort is needed to achieve the maximum possible coverage of the parameter space for new physics and to make new discoveries. Searches in currently unexplored channels or phase-space regions, including those for long-lived particles, cascade decays, and very light or very heavy states, should be performed, along with high-precision measurements of SM particles and the 125 GeV Higgs boson. Advances in machine learning are extremely helpful in discriminating between background and well-hidden, small signals in dense environments. Refined particle identification and the tagging of signatures helps to reduce the background and constrain systematic uncertainties. Developments in software and computing are crucial for efficiently processing the large amounts of real or simulated data. Finally, creative new analysis ideas are likely to pave the way forward to the next generation of searches in Run 3 data and beyond.

Acknowledgements

We thank CERN for the very successful operation of the LHC and its injectors, as well as the support staff at CERN and at our institutions worldwide without whom ATLAS could not be operated efficiently.

The crucial computing support from all WLCG partners is acknowledged gratefully, in particular from CERN, the ATLAS Tier-1 facilities at TRIUMF/SFU (Canada), NDGF (Denmark, Norway, Sweden), CC-IN2P3 (France), KIT/GridKA (Germany), INFN-CNAF (Italy), NL-T1 (Netherlands), PIC (Spain), RAL (UK) and BNL (USA), the Tier-2 facilities worldwide and large non-WLCG resource providers. Major contributors of computing resources are listed in Ref. [194].

We gratefully acknowledge the support of ANPCyT, Argentina; YerPhI, Armenia; ARC, Australia; BMWFW and FWF, Austria; ANAS, Azerbaijan; CNPq and FAPESP, Brazil; NSERC, NRC and CFI, Canada; CERN; ANID, Chile; CAS, MOST and NSFC, China; Minciencias, Colombia; MEYS CR, Czech Republic; DNRF and DNSRC, Denmark; IN2P3-CNRS and CEA-DRF/IRFU, France; SRNSFG, Georgia; BMBF, HGF and MPG, Germany; GSRI, Greece; RGC and Hong Kong SAR, China; ISF and Benoziyo Center, Israel; INFN, Italy; MEXT and JSPS, Japan; CNRST, Morocco; NWO, Netherlands; RCN, Norway; MNiSW, Poland; FCT, Portugal; MNE/IFA, Romania; MESTD, Serbia; MSSR, Slovakia; ARRS and MIZŠ, Slovenia; DSI/NRF, South Africa; MICINN, Spain; SRC and Wallenberg Foundation, Sweden; SERI, SNSF and Cantons of Bern and Geneva, Switzerland; MOST, Taipei; TENMAK, Türkiye; STFC, United Kingdom; DOE and NSF, United States of America.

Individual groups and members have received support from BCKDF, CANARIE, CRC and DRAC, Canada; PRIMUS 21/SCI/017, CERN-CZ and FORTE, Czech Republic; COST, ERC, ERDF, Horizon 2020, ICSC-NextGenerationEU and Marie Skłodowska-Curie Actions, European Union; Investissements d'Avenir Labex, Investissements d'Avenir Idex and ANR, France; DFG and AvH Foundation, Germany; Herakleitos, Thales and Aristeia programmes co-financed by EU-ESF and the Greek NSRF, Greece; BSF-NSF and MINERVA, Israel; Norwegian Financial Mechanism 2014-2021, Norway; NCN and NAWA, Poland; La Caixa Banking Foundation, CERCA Programme Generalitat de Catalunya and PROMETEO and GenT Programmes Generalitat Valenciana, Spain; Göran Gustafssons Stiftelse, Sweden; The Royal Society and Leverhulme Trust, United Kingdom.

In addition, individual members wish to acknowledge support from CERN: European Organization for Nuclear Research (CERN PJAS); Chile: Agencia Nacional de Investigación y Desarrollo (FONDECYT 1190886, FONDECYT 1210400, FONDECYT 1230987); China: National Natural Science Foundation of China (NSFC - 12175119, NSFC 12275265, NSFC-12075060); Czech Republic: Czech Science Foundation (GACR - 24-11373S), Ministry of Education Youth and Sports (FORTE CZ.02.01.01/00/22_008/0004632); European Union: European Research Council (ERC - 948254, ERC 101089007), Horizon 2020 Framework Programme (MUCCA - CHIST-ERA-19-XAI-00), Italian Center for High Performance Computing, Big Data and Quantum Computing (ICSC, NextGenerationEU); France: Agence Nationale de la Recherche (ANR-20-CE31-0013, ANR-21-CE31-0013, ANR-21-CE31-0022), Investissements d'Avenir Labex (ANR-11-LABX-0012); Germany: Baden-Württemberg Stiftung (BW Stiftung-Postdoc Eliteprogramme), Deutsche Forschungsgemeinschaft (DFG - 469666862, DFG - CR 312/5-2); Italy: Istituto Nazionale di Fisica Nucleare (ICSC, NextGenerationEU); Japan: Japan Society for the Promotion of Science (JSPS KAKENHI Grant No. 22KK0227, JSPS KAKENHI JP21H05085, JSPS KAKENHI JP22H01227, JSPS KAKENHI JP22H04944); Netherlands: Netherlands Organisation for Scientific Research (NWO Veni 2020 - VI. Veni. 202.179); Norway: Research Council of Norway (RCN-314472); Poland: Polish National Agency for Academic Exchange (PPN/PPO/2020/1/00002/U/00001), Polish National Science Centre (NCN 2021/42/E/ST2/00350, NCN OPUS nr 2022/47/B/ST2/03059, NCN UMO-2019/34/E/ST2/00393, UMO-2020/37/B/ST2/01043, UMO-2021/40/C/ST2/00187, UMO-2022/47/O/ST2/00148, UMO-2023/49/B/ST2/04085); Slovenia: Slovenian Research Agency (ARIS grant J1-3010); Spain: Generalitat Valenciana (Artemisa, FEDER, IDIFEDER/2018/048), Ministry of Science and Innovation (MCIN & NextGenEU -PCI2022-135018-2, MICIN & FEDER -PID2021-125273NB, RYC2019-028510-I, RYC2020-030254-I), PROMETEO and GenT Programmes Generalitat Valenciana (CIDEGENT/2019/023, CIDEGENT/2019/027); Sweden: Swedish Research Council (VR 2018-00482, VR 2022-03845, VR 2022-04683, VR 2023-03403, VR grant 2021-03651), Knut and Alice Wallenberg Foundation (KAW 2018.0157, KAW 2018.0458, KAW 2019.0447, KAW 2022.0358); Switzerland: Swiss National Science Foundation (SNSF - PCEFP2_194658); United Kingdom: Leverhulme Trust (Leverhulme Trust RPG-2020-004), Royal Society (NIF-R1-231091); United States of America: Neubauer Family Foundation.

References

- [1] ATLAS Collaboration, Observation of a new particle in the search for the Standard Model Higgs boson with the ATLAS detector at the LHC, Phys. Lett. B **716** (2012) 1, arXiv: 1207.7214 [hep-ex].
- [2] CMS Collaboration,

 Observation of a new boson at a mass of 125 GeV with the CMS experiment at the LHC,

 Phys. Lett. B 716 (2012) 30, arXiv: 1207.7235 [hep-ex].
- [3] ATLAS Collaboration,

 A detailed map of Higgs boson interactions by the ATLAS experiment ten years after the discovery,

 Nature 607 (2022) 52, arXiv: 2207.00092 [hep-ex], Erratum: Nature 612 (2022) E24.
- [4] CMS Collaboration,

 A portrait of the Higgs boson by the CMS experiment ten years after the discovery,

 Nature 607 (2022) 60, arXiv: 2207.00043 [hep-ex], Erratum: Nature 623 (2023) E4.
- [5] ATLAS Collaboration, *The ATLAS Experiment at the CERN Large Hadron Collider*, JINST **3** (2008) S08003.
- [6] S. Weinberg, A Model of Leptons, Phys. Rev. Lett. 19 (1967) 1264.
- [7] S. L. Glashow, Partial Symmetries of Weak Interactions, Nucl. Phys. 22 (1961) 579.
- [8] A. Salam, Weak and Electromagnetic Interactions, Conf. Proc. C 680519 (1968) 367.
- [9] S. L. Glashow, J. Iliopoulos and L. Maiani, *Weak Interactions with Lepton-Hadron Symmetry*, Phys. Rev. D **2** (7 1970) 1285.
- [10] G. 't Hooft and M. Veltman, *Regularization and Renormalization of Gauge Fields*, Nucl. Phys. B **44** (1972) 189.
- [11] F. Englert and R. Brout, *Broken Symmetry and the Mass of Gauge Vector Mesons*, Phys. Rev. Lett. **13** (1964) 321.
- [12] P. W. Higgs, Broken symmetries, massless particles and gauge fields, Phys. Lett. 12 (1964) 132.
- [13] G. S. Guralnik, C. R. Hagen and T. W. B. Kibble, Global Conservation Laws and Massless Particles, Phys. Rev. Lett. 13 (1964) 585.

- [14] ATLAS Collaboration, Combined Measurement of the Higgs Boson Mass from the $H \to \gamma \gamma$ and $H \to ZZ^* \to 4\ell$ Decay Channels with the ATLAS Detector Using $\sqrt{s} = 7, 8$, and 13 TeV pp Collision Data, Phys. Rev. Lett. **131** (2023) 251802, arXiv: 2308.04775 [hep-ex].
- [15] S. P. Martin, 'A Supersymmetry Primer', *Perspectives on Supersymmetry*, World Scientific, 1998 1.
- [16] T. Lagouri, *Review on Higgs Hidden–Dark Sector Physics at High-Energy Colliders*, Symmetry **14** (2022) 1299.
- [17] S. Gopalakrishna, S. Jung and J. D. Wells, Higgs boson decays to four fermions through an Abelian hidden sector, Phys. Rev. D **78** (2008) 055002, arXiv: **0801.3456** [hep-ph].
- [18] D. Curtin et al., *Exotic decays of the 125 GeV Higgs boson*, Phys. Rev. D **90** (2014) 075004, arXiv: 1312.4992 [hep-ph].
- [19] ATLAS Collaboration, SUSY August 2023 Summary Plot Update, ATL-PHYS-PUB-2023-025, 2023, URL: https://cds.cern.ch/record/2871728.
- [20] F. Mahmoudi and O. Stål, Flavor constraints on two-Higgs-doublet models with general diagonal Yukawa couplings, Phys. Rev. D **81** (2010) 035016, arXiv: 0907.1791 [hep-ph].
- [21] O. Lebedev, W. Loinaz and T. Takeuchi, Constraints on two-Higgs-doublet models at large tan β from W and Z decays, Phys. Rev. D **62** (2000) 055014, arXiv: hep-ph/0002106 [hep-ph].
- [22] Gfitter Group, J. Haller et al, Update of the global electroweak fit and constraints on two-Higgs-doublet models, Eur. Phys. J. C 78 (2018) 675, arXiv: 1803.01853 [hep-ph].
- [23] F. Arco, S. Heinemeyer and M. J. Herrero, Triple Higgs couplings in the 2HDM: the complete picture, Eur. Phys. J. C 82 (2022) 536, arXiv: 2203.12684 [hep-ph].
- [24] R. Costa, M. Mühlleitner, M. O. P. Sampaio and R. Santos, *Singlet extensions of the standard model at LHC Run 2: benchmarks and comparison with the NMSSM*, JHEP **6** (2016) 34, arXiv: 1512.05355 [hep-ph].
- [25] T. Robens, T. Stefaniak and J. Wittbrodt,

 Two-real-scalar-singlet extension of the SM: LHC phenomenology and benchmark scenarios,

 Eur. Phys. J. C 80 (2020) 151, arXiv: 1908.08554 [hep-ph].
- [26] G. Branco et al., *Theory and phenomenology of two-Higgs-doublet models*, Phys. Rept. **516** (2012) 1, arXiv: 1106.0034 [hep-ph].
- [27] D. de Florian et al.,

 Handbook of LHC Higgs Cross Sections: 4. Deciphering the Nature of the Higgs Sector, (2017),

 arXiv: 1610.07922 [hep-ph].
- [28] W.-S. Hou and M. Kikuchi, *Approximate alignment in two-Higgs-doublet model with extra Yukawa couplings*, EPL **123** (2018) 11001, arXiv: 1706.07694 [hep-ph].

- [29] E. Bagnaschi et al., MSSM Higgs boson searches at the LHC: benchmark scenarios for Run 2 and beyond, Eur. Phys. J. C 79 (2019) 617, arXiv: 1808.07542 [hep-ph].
- [30] A. Djouadi et al., *The post-Higgs MSSM scenario: habemus MSSM?*, Eur. Phys. J. C **73** (2013) 2650, arXiv: 1307.5205 [hep-ph].
- [31] U. Ellwanger, C. Hugonie and A. M. Teixeira, *The Next-to-Minimal Supersymmetric Standard Model*, Phys. Rept. **496** (2010) 1, arXiv: 0910.1785 [hep-ph].
- [32] S. Baum and N. R. Shah, *Two Higgs doublets and a complex singlet: disentangling the decay topologies and associated phenomenology*, JHEP **12** (2018) 44, arXiv: 1808.02667 [hep-ph].
- [33] S. Baum and N. R. Shah, *Benchmark Suggestions for Resonant Double Higgs Production at the LHC for Extended Higgs Sectors*, 2019, arXiv: 1904.10810 [hep-ph].
- [34] M. Mühlleitner, M. O. P. Sampaio, R. Santos and J. Wittbrodt, The N2HDM under theoretical and experimental scrutiny, JHEP 3 (2017) 94, arXiv: 1612.01309 [hep-ph].
- [35] M. Bauer, U. Haisch and F. Kahlhoefer, Simplified dark matter models with two Higgs doublets: I. Pseudoscalar mediators, JHEP 5 (2017) 138, arXiv: 1701.07427 [hep-ph].
- [36] V. Keus, S. F. King and S. Moretti, Three-Higgs-doublet models: symmetries, potentials and Higgs boson masses, JHEP 1 (2014) 52, arXiv: 1310.8253 [hep-ph].
- [37] A. G. Akeroyd, S. Moretti, K. Yagyu and E. Yildirim, Light charged Higgs boson scenario in 3-Higgs doublet models, Int. J. Mod. Phys. A **32** (2017) 1750145, arXiv: 1605.05881 [hep-ph].
- [38] H. Georgi and M. Machacek, *Doubly charged Higgs bosons*, Nucl. Phys. B **262** (1985) 463.
- [39] M. S. Chanowitz and M. Golden, *Higgs boson triplets with* $M_W = M_Z \cos \theta_W$, Phys. Lett. B **165** (1985) 105.
- [40] A. Ismail, B. Keeshan, H. E. Logan and Y. Wu, *Benchmark for LHC searches for low-mass custodial fiveplet scalars in the Georgi-Machacek model*, Phys. Rev. D **103** (2021) 095010, arXiv: 2003.05536 [hep-ph].
- [41] J. Schechter and J. W. F. Valle, *Neutrino masses in SU*(2) $\bigotimes U(1)$ theories, Phys. Rev. D **22** (1980) 2227.
- [42] P. F. Pérez, T. Han, G. Huang, T. Li and K. Wang, Neutrino masses and the CERN LHC: Testing the type II seesaw mechanism, Phys. Rev. D 78 (2008) 015018, arXiv: 0805.3536 [hep-ph].
- [43] R. N. Mohapatra and J. C. Pati, Left-right gauge symmetry and an "isoconjugate" model of CP violation, Phys. Rev. D 11 (1975) 566.
- [44] A. Zee, Charged scalar field and quantum number violations, Phys. Lett. B 161 (1985) 141.
- [45] K. Babu, Model of "calculable" Majorana neutrino masses, Phys. Lett. B 203 (1988) 132.

- [46] ATLAS Collaboration,

 Luminosity determination in pp collisions at $\sqrt{s} = 13$ TeV using the ATLAS detector at the LHC,

 Eur. Phys. J. C 83 (2023) 982, arXiv: 2212.09379 [hep-ex].
- [47] ATLAS Collaboration, *Performance of the ATLAS trigger system in 2015*, Eur. Phys. J. C **77** (2017) 317, arXiv: 1611.09661 [hep-ex].
- [48] ATLAS Collaboration, Search for Heavy Higgs Bosons Decaying into Two Tau Leptons with the ATLAS Detector Using pp Collisions at $\sqrt{s} = 13$ TeV, Phys. Rev. Lett. **125** (2020) 051801, arXiv: 2002.12223 [hep-ex].
- [49] ATLAS Collaboration, Search for scalar resonances decaying into $\mu^+\mu^-$ in events with and without b-tagged jets produced in proton–proton collisions at $\sqrt{s} = 13$ TeV with the ATLAS detector, JHEP **07** (2019) 117, arXiv: 1901.08144 [hep-ex].
- [50] ATLAS Collaboration, Search for heavy neutral Higgs bosons produced in association with b-quarks and decaying into b-quarks at $\sqrt{s} = 13$ TeV with the ATLAS detector, Phys. Rev. D **102** (2020) 032004, arXiv: 1907.02749 [hep-ex].
- [51] ATLAS Collaboration, Search for heavy neutral Higgs bosons decaying into a top quark pair in 140 fb⁻¹ of proton-proton collision data at $\sqrt{s} = 13$ TeV with the ATLAS detector, 2024, arXiv: 2404.18986 [hep-ex].
- [52] ATLAS Collaboration, Search for $t\bar{t}H/A \to t\bar{t}t\bar{t}$ production in the multilepton final state in proton–proton collisions at $\sqrt{s} = 13$ TeV with the ATLAS detector, JHEP **07** (2023) 203, arXiv: 2211.01136 [hep-ex].
- [53] ATLAS Collaboration, Search for heavy Higgs bosons with flavour-violating couplings in multi-lepton plus b-jets final states in pp collisions at 13 TeV with the ATLAS detector, JHEP 12 (2023) 081, arXiv: 2307.14759 [hep-ex].
- [54] ATLAS Collaboration, Measurement of the tau lepton reconstruction and identification performance in the ATLAS experiment using pp collisions at $\sqrt{s} = 13$ TeV, ATLAS-CONF-2017-029, 2017, URL: https://cds.cern.ch/record/2261772.
- [55] ATLAS Collaboration,

 Topological cell clustering in the ATLAS calorimeters and its performance in LHC Run 1,

 Eur. Phys. J. C 77 (2017) 490, arXiv: 1603.02934 [hep-ex].
- [56] ATLAS Collaboration,

 Jet reconstruction and performance using particle flow with the ATLAS Detector,

 Eur. Phys. J. C 77 (2017) 466, arXiv: 1703.10485 [hep-ex].
- [57] M. Cacciari, G. P. Salam and G. Soyez, *The anti-k_t jet clustering algorithm*, JHEP **04** (2008) 063, arXiv: 0802.1189 [hep-ph].
- [58] M. Cacciari, G. P. Salam and G. Soyez, FastJet user manual, Eur. Phys. J. C 72 (2012) 1896, arXiv: 1111.6097 [hep-ph].
- [59] ATLAS Collaboration, Jet energy scale and resolution measured in proton–proton collisions at $\sqrt{s} = 13$ TeV with the ATLAS detector, Eur. Phys. J. C **81** (2021) 689, arXiv: 2007.02645 [hep-ex].
- [60] ATLAS Collaboration, ATLAS b-jet identification performance and efficiency measurement with $t\bar{t}$ events in pp collisions at $\sqrt{s} = 13$ TeV, Eur. Phys. J. C **79** (2019) 970, arXiv: 1907.05120 [hep-ex].

- [61] ATLAS Collaboration, *Performance of electron and photon triggers in ATLAS during LHC Run* 2, Eur. Phys. J. C **80** (2020) 47, arXiv: 1909.00761 [hep-ex].
- [62] ATLAS Collaboration, *Performance of the ATLAS muon triggers in Run 2*, JINST **15** (2020) P09015, arXiv: **2004**.13447 [physics.ins-det].
- [63] ATLAS Collaboration, *The ATLAS Tau Trigger in Run 2*, ATLAS-CONF-2017-061, 2017, URL: https://cds.cern.ch/record/2274201.
- [64] ATLAS Collaboration, The performance of missing transverse momentum reconstruction and its significance with the ATLAS detector using $140 \, fb^{-1}$ of $\sqrt{s} = 13 \, TeV \, pp$ collisions, (2024), arXiv: 2402.05858 [hep-ex].
- [65] ATLAS Collaboration, Muon reconstruction and identification efficiency in ATLAS using the full Run 2 pp collision data set at $\sqrt{s} = 13$ TeV, Eur. Phys. J. C **81** (2021) 578, arXiv: 2012.00578 [hep-ex].
- [66] ATLAS Collaboration, *Configuration and performance of the ATLAS b-jet triggers in Run* 2, Eur. Phys. J. C **81** (2021) 1087, arXiv: 2106.03584 [hep-ex].
- [67] ATLAS Collaboration, *Electron and photon performance measurements with the ATLAS detector using the 2015–2017 LHC proton–proton collision data*, JINST **14** (2019) P12006, arXiv: 1908.00005 [hep-ex].
- [68] ATLAS Collaboration, *Jet reclustering and close-by effects in ATLAS Run* 2, ATLAS-CONF-2017-062, 2017, URL: https://cds.cern.ch/record/2275649.
- [69] ATLAS Collaboration, *Boosted Object Tagging with Variable-R Jets in the ATLAS Detector*, ATL-PHYS-PUB-2016-013, 2016, url: https://cds.cern.ch/record/2199360.
- [70] ATLAS Collaboration, *ATLAS flavour-tagging algorithms for the LHC Run 2 pp collision dataset*, Eur. Phys. J. C **83** (2023) 681, arXiv: 2211.16345 [physics.data-an].
- [71] ATLAS Collaboration, Search for heavy resonances in the decay channel $W^+W^- \rightarrow ev\mu\nu$ in pp collisions at $\sqrt{s} = 13$ TeV using 139 fb⁻¹ of data with the ATLAS detector, ATLAS-CONF-2022-066, 2022, URL: https://cds.cern.ch/record/2842518.
- [72] ATLAS Collaboration, Search for heavy resonances decaying into a pair of Z bosons in the $\ell^+\ell^-\ell'^+\ell'^-$ and $\ell^+\ell^-\nu\bar{\nu}$ final states using 139 fb⁻¹ of proton–proton collisions at $\sqrt{s} = 13$ TeV with the ATLAS detector, Eur. Phys. J. C **81** (2021) 332, arXiv: 2009.14791 [hep-ex].
- [73] ATLAS Collaboration, Search for resonances decaying into photon pairs in 139 fb⁻¹ of pp collisions at $\sqrt{s} = 13$ TeV with the ATLAS detector, Phys. Lett. B **822** (2021) 136651, arXiv: 2102.13405 [hep-ex].
- [74] ATLAS Collaboration, Search for diphoton resonances in the 66 to 110 GeV mass range using 140 fb⁻¹ of 13 TeV pp collisions collected with the ATLAS detector, ATLAS-CONF-2023-035, 2023, URL: https://cds.cern.ch/record/2862024.
- [75] ATLAS Collaboration, Search for the $Z\gamma$ decay mode of new high-mass resonances in pp collisions at $\sqrt{s} = 13$ TeV with the ATLAS detector, Phys. Lett. B **848** (2024) 138394, arXiv: 2309.04364 [hep-ex].
- [76] ATLAS Collaboration, Search for high-mass $W\gamma$ and $Z\gamma$ resonances using hadronic W/Z boson decays from 139 fb⁻¹ of pp collisions at $\sqrt{s} = 13$ TeV with the ATLAS detector, JHEP **07** (2023) 125, arXiv: 2304.11962 [hep-ex].

- [77] ATLAS Collaboration, Search for boosted diphoton resonances in the 10 to 70 GeV mass range using 138 fb⁻¹ of 13 TeV pp collisions with the ATLAS detector, JHEP **07** (2023) 155, arXiv: 2211.04172 [hep-ex].
- [78] ATLAS Collaboration,

 Improving jet substructure performance in ATLAS using Track-CaloClusters,

 ATL-PHYS-PUB-2017-015, 2017, URL: https://cds.cern.ch/record/2275636.
- [79] A. J. Larkoski, G. P. Salam and J. Thaler, *Energy correlation functions for jet substructure*, JHEP **6** (2013) 108, arXiv: 1305.0007 [hep-ph].
- [80] G. Dorsch, S. Huber, K. Mimasu and J. No, *Echoes of the Electroweak Phase Transition:* Discovering a Second Higgs Doublet through $A_0 \rightarrow ZH_0$, Phys. Rev. Lett. **113** (2014) 211802, arXiv: 1405.5537 [hep-ph].
- [81] ATLAS Collaboration, Search for heavy resonances decaying into a Z or W boson and a Higgs boson in final states with leptons and b-jets in 139 fb⁻¹ of pp collisions at $\sqrt{s} = 13$ TeV with the ATLAS detector, JHEP **06** (2023) 016, arXiv: 2207.00230 [hep-ex].
- [82] ATLAS Collaboration, Search for a heavy Higgs boson decaying into a Z boson and another heavy Higgs boson in the $\ell\ell bb$ and $\ell\ell WW$ final states in pp collisions at $\sqrt{s} = 13$ TeV with the ATLAS detector, Eur. Phys. J. C 81 (2021) 396, arXiv: 2011.05639 [hep-ex].
- [83] ATLAS Collaboration, Search for a CP-odd Higgs boson decaying into a heavy CP-even Higgs boson and a Z boson in the $\ell^+\ell^-$ tt and $v\bar{v}b\bar{b}$ final states using 140 fb⁻¹ of data collected with the ATLAS detector, JHEP **02** (2023) 197, arXiv: 2311.04033 [hep-ex].
- [84] ATLAS Collaboration, Variable Radius, Exclusive- k_T , and Center-of-Mass Subjet Reconstruction for Higgs($\rightarrow b\bar{b}$) Tagging in ATLAS, ATL-PHYS-PUB-2017-010, 2017, URL: https://cds.cern.ch/record/2268678.
- [85] ATLAS Collaboration, Search for heavy resonances decaying into a W or Z boson and a Higgs boson in final states with leptons and b-jets in $36 \, fb^{-1}$ of $\sqrt{s} = 13 \, TeV$ pp collisions with the ATLAS detector, JHEP **03** (2018) 174, arXiv: 1712.06518 [hep-ex], Erratum: JHEP **11** (2018) 051.
- [86] ATLAS Collaboration, Performance of the missing transverse momentum triggers for the ATLAS detector during Run-2 data taking, JHEP **08** (2020) 080, arXiv: 2005.09554 [hep-ex].
- [87] ATLAS Collaboration, Search for Higgs boson pair production in association with a vector boson in pp collisions at $\sqrt{s} = 13$ TeV with the ATLAS detector, Eur. Phys. J. C 83 (2023) 519, arXiv: 2210.05415 [hep-ex].
- [88] ATLAS Collaboration, Search for charged Higgs bosons decaying via $H^{\pm} \to \tau^{\pm} v_{\tau}$ in the τ +jets and τ +lepton final states with $36 \, fb^{-1}$ of pp collision data recorded at $\sqrt{s} = 13 \, \text{TeV}$ with the ATLAS experiment, JHEP **09** (2018) 139, arXiv: 1807.07915 [hep-ex].
- [89] ATLAS Collaboration, Search for charged Higgs bosons decaying into a top quark and a bottom quark at $\sqrt{s} = 13$ TeV with the ATLAS detector, JHEP **06** (2021) 145, arXiv: 2102.10076 [hep-ex].

- [90] ATLAS Collaboration, Search for a light charged Higgs boson in $t \to H^{\pm}b$ decays, with $H^{\pm} \to cb$, in the lepton+jets final state in proton-proton collisions at $\sqrt{s} = 13$ TeV with the ATLAS detector, JHEP **09** (2023) 004, arXiv: 2302.11739 [hep-ex].
- [91] C. Degrande et al., Accurate predictions for charged Higgs production: Closing the $m_{H^{\pm}} \sim m_t$ window, Phys. Lett. B **772** (2017) 87, arXiv: 1607.05291 [hep-ph].
- [92] ATLAS Collaboration, Search for a new pseudoscalar decaying into a pair of muons in events with a top-quark pair at $\sqrt{s} = 13$ TeV with the ATLAS detector, Phys. Rev. D **108** (2023) 092007, arXiv: 2304.14247 [hep-ex].
- [93] ATLAS Collaboration, Search for resonant WZ production in the fully leptonic final state in proton–proton collisions at $\sqrt{s} = 13$ TeV with the ATLAS detector, Eur. Phys. J. C **83** (2023) 633, arXiv: 2207.03925 [hep-ex].
- [94] ATLAS Collaboration,

 Search for doubly and singly charged Higgs bosons decaying into vector bosons in multi-lepton final states with the ATLAS detector using proton–proton collisions at $\sqrt{s} = 13$ TeV,

 JHEP **06** (2021) 146, arXiv: 2101.11961 [hep-ex].
- [95] ATLAS Collaboration, Measurement and interpretation of same-sign W boson pair production in association with two jets in pp collisions at $\sqrt{s} = 13$ TeV with the ATLAS detector, JHEP **04** (2024) 025, arXiv: 2312.00420 [hep-ex].
- [96] ATLAS Collaboration, Search for doubly charged Higgs boson production in multi-lepton final states using $139 \, fb^{-1}$ of proton–proton collisions at $\sqrt{s} = 13 \, TeV$ with the ATLAS detector, Eur. Phys. J. C **83** (2023) 605, arXiv: 2211.07505 [hep-ex].
- [97] ATLAS Collaboration, Search for Higgs boson pair production in the $\gamma\gamma WW^*$ channel using pp collision data recorded at $\sqrt{s} = 13$ TeV with the ATLAS detector, Eur. Phys. J. C **78** (2018) 1007, arXiv: 1807.08567 [hep-ex].
- [98] E. Glover and J. van der Bij, *Higgs boson pair production via gluon fusion*, Nucl. Phys. B **309** (1988) 282.
- [99] G. D. Kribs and A. Martin, *Enhanced di-Higgs production through light colored scalars*, Phys. Rev. D **86** (2012) 095023, arXiv: 1207.4496 [hep-ph].
- [100] R. Gröber and M. Mühlleitner, *Composite Higgs boson pair production at the LHC*, JHEP **06** (2011) 020, arXiv: **1012.1562** [hep-ph].
- [101] R. Contino et al., *Anomalous Couplings in Double Higgs Production*, JHEP **08** (2012) 154, arXiv: 1205.5444 [hep-ph].
- [102] Z. Chacko, Y. Nomura, M. Papucci and G. Perez, Natural little hierarchy from a partially goldstone twin Higgs, JHEP **01** (2006) 126, arXiv: hep-ph/0510273 [hep-ph].
- [103] J. Mrazek et al., *The other natural two Higgs doublet model*, Nucl. Phys. B **853** (2011) 1, arXiv: 1105.5403 [hep-ph].
- [104] L. Randall and R. Sundrum, *Large Mass Hierarchy from a Small Extra Dimension*, Phys. Rev. Lett. **83** (1999) 3370, arXiv: hep-ph/9905221 [hep-ph].

- [105] Y. Tang, *Implications of LHC searches for massive graviton*, JHEP **08** (2012) 078, arXiv: 1206.6949 [hep-ph].
- [106] K. Cheung, *Phenomenology of the radion in the Randall-Sundrum scenario*, Phys. Rev. D **63** (2001) 056007, arXiv: 1206.6949 [hep-ph].
- [107] N. Kumar and S. P. Martin, *LHC search for di-Higgs decays of stoponium and other scalars in events with two photons and two bottom jets*, Phys. Rev. D **90** (2014) 055007, arXiv: 1404.0996 [hep-ph].
- [108] ATLAS Collaboration, Search for resonant pair production of Higgs bosons in the $b\bar{b}b\bar{b}$ final state using pp collisions at $\sqrt{s} = 13$ TeV with the ATLAS detector, Phys. Rev. D **105** (2022) 092002, arXiv: 2202.07288 [hep-ex].
- [109] ATLAS Collaboration, Search for the $HH \rightarrow b\bar{b}b\bar{b}$ process via vector-boson fusion production using proton–proton collisions at $\sqrt{s} = 13$ TeV with the ATLAS detector, JHEP **07** (2020) 108, arXiv: 2001.05178 [hep-ex], Erratum: JHEP **01** (2021) 145.
- [110] ATLAS Collaboration, Search for resonant and non-resonant Higgs boson pair production in the $b\bar{b}\tau^+\tau^-$ decay channel using 13 TeV pp collision data from the ATLAS detector, JHEP **07** (2023) 040, arXiv: 2209.10910 [hep-ex].
- [111] ATLAS Collaboration, Reconstruction and identification of boosted di-τ systems in a search for Higgs boson pairs using 13 TeV proton–proton collision data in ATLAS, JHEP 11 (2020) 163, arXiv: 2007.14811 [hep-ex].
- [112] ATLAS Collaboration, Search for Higgs boson pair production in the two bottom quarks plus two photons final state in pp collisions at $\sqrt{s} = 13$ TeV with the ATLAS detector, Phys. Rev. D **106** (2022) 052001, arXiv: 2112.11876 [hep-ex].
- [113] ATLAS Collaboration, Combination of searches for resonant Higgs boson pair production using pp collisions at $\sqrt{s} = 13$ TeV with the ATLAS detector, (2023), arXiv: 2311.15956 [hep-ex].
- [114] ATLAS Collaboration, Combination of searches for Higgs boson pairs in pp collisions at $\sqrt{s} = 13$ TeV with the ATLAS detector, Phys. Lett. B **800** (2020) 135103, arXiv: 1906.02025 [hep-ex].
- [115] ATLAS Collaboration, Search for Higgs boson pair production in the $WW^{(*)}WW^{(*)}$ decay channel using ATLAS data recorded at $\sqrt{s} = 13$ TeV, JHEP **05** (2019) 124, arXiv: 1811.11028 [hep-ex].
- [116] ATLAS Collaboration, Search for Higgs boson pair production in the $b\bar{b}WW^*$ decay mode at $\sqrt{s} = 13$ TeV with the ATLAS detector, JHEP **04** (2019) 092, arXiv: 1811.04671 [hep-ex].
- [117] ATLAS Collaboration, Search for a new heavy scalar particle decaying into a Higgs boson and a new scalar singlet in final states with one or two light leptons and a pair of τ -leptons with the ATLAS detector, JHEP 10 (2023) 009, arXiv: 2307.11120 [hep-ex].
- [118] ATLAS Collaboration, Search for a resonance decaying into a scalar particle and a Higgs boson in the final state with two bottom quarks and two photons in proton-proton collisions at a center of mass energy of 13 TeV with the ATLAS detector, (2024), arXiv: 2404.12915 [hep-ex].
- [119] M. Cepeda, S. Gori, V. I. Martinez Outschoorn and J. Shelton, *Exotic Higgs Decays*, Annu. Rev. Nucl. Part. Sci. **72** (2022) 119, arXiv: 2111.12751 [hep-ph].

- [120] K. Mukaida, K. Schmitz and M. Yamada, Baryon Asymmetry of the Universe from Lepton Flavor Violation, Phys. Rev. Lett. 129 (2022) 011803, arXiv: 2111.03082 [hep-ph].
- [121] N. Craig, Naturalness: A Snowmass White Paper, 2022, arXiv: 2205.05708 [hep-ph].
- [122] G. Arcadi, A. Djouadi and M. Raidal, *Dark Matter through the Higgs portal*, Phys. Rept. **842** (2020) 1, arXiv: 1903.03616 [hep-ph].
- [123] S. Iguro, Y. Omura and M. Takeuchi, *Testing the 2HDM explanation of the muon g* 2 *anomaly at the LHC*, JHEP **11** (2019) 130, arXiv: 1907.09845 [hep-ph].
- [124] ATLAS Collaboration, Search for associated production of a Z boson with an invisibly decaying Higgs boson or dark matter candidates at $\sqrt{s} = 13$ TeV with the ATLAS detector, Phys. Lett. B **829** (2022) 137066, arXiv: 2111.08372 [hep-ex].
- [125] ATLAS Collaboration, Search for invisible Higgs-boson decays in events with vector-boson fusion signatures using 139 fb⁻¹ of proton–proton data recorded by the ATLAS experiment, JHEP **08** (2022) 104, arXiv: 2202.07953 [hep-ex].
- [126] ATLAS Collaboration, Search for invisible Higgs boson decays in vector boson fusion at $\sqrt{s} = 13$ TeV with the ATLAS detector, Phys. Lett. B **793** (2019) 499, arXiv: 1809.06682 [hep-ex].
- [127] ATLAS Collaboration, Combination of searches for invisible decays of the Higgs boson using $139 \, fb^{-1}$ of proton–proton collision data at $\sqrt{s} = 13 \, \text{TeV}$ collected with the ATLAS experiment, Phys. Lett. B **842** (2023) 137963, arXiv: 2301.10731 [hep-ex].
- [128] ATLAS Collaboration, Search for dark photons from Higgs boson decays via ZH production with a photon plus missing transverse momentum signature from pp collisions at $\sqrt{s} = 13$ TeV with the ATLAS detector, JHEP **07** (2023) 133, arXiv: 2212.09649 [hep-ex].
- [129] ATLAS Collaboration, Search for Higgs bosons decaying into new spin-0 or spin-1 particles in four-lepton final states with the ATLAS detector with 139 fb⁻¹ of pp collision data at \sqrt{s} = 13 TeV, JHEP **03** (2022) 041, arXiv: 2110.13673 [hep-ex].
- [130] ATLAS Collaboration, Measurement of the Higgs boson coupling properties in the $H \to ZZ^* \to 4\ell$ decay channel at $\sqrt{s} = 13$ TeV with the ATLAS detector, JHEP **03** (2018) 095, arXiv: 1712.02304 [hep-ex].
- [131] ATLAS Collaboration, Search for Higgs boson decays into a pair of pseudoscalar particles in the $bb\mu\mu$ final state with the ATLAS detector in pp collisions at $\sqrt{s} = 13$ TeV, Phys. Rev. D **105** (2022) 012006, arXiv: 2110.00313 [hep-ex].
- [132] D. Curtin, R. Essig and Y.-M. Zhong, Uncovering light scalars with exotic Higgs decays to $b\overline{b}\mu^+\mu^-$, JHEP **06** (2015) 25, arXiv: 1412.4779 [hep-ph].
- [133] ATLAS Collaboration, Exploration at the high-energy frontier: ATLAS Run 2 searches investigating the exotic jungle beyond the Standard Model, (2024), arXiv: 2403.09292 [hep-ex].
- [134] ATLAS Collaboration, Search for Higgs boson decays into two new low-mass spin-0 particles in the 4b channel with the ATLAS detector using pp collisions at $\sqrt{s} = 13$ TeV, Phys. Rev. D **102** (2020) 112006, arXiv: 2005.12236 [hep-ex].

- [135] ATLAS Collaboration, Search for the Higgs boson produced in association with a vector boson and decaying into two spin-zero particles in the $H \rightarrow aa \rightarrow 4b$ channel in pp collisions at $\sqrt{s} = 13$ TeV with the ATLAS detector, JHEP 10 (2018) 031, arXiv: 1806.07355 [hep-ex].
- [136] ATLAS Collaboration, Search for short- and long-lived axion-like particles in $H \rightarrow aa \rightarrow 4\gamma$ decays with the ATLAS experiment at the LHC, (2023), arXiv: 2312.03306 [hep-ex].
- [137] ATLAS Collaboration, Search for Higgs boson decays into pairs of light (pseudo)scalar particles in the $\gamma\gamma jj$ final state in pp collisions at $\sqrt{s} = 13$ TeV with the ATLAS detector, Phys. Lett. B **782** (2018) 750, arXiv: 1803.11145 [hep-ex].
- [138] ATLAS Collaboration, Search for neutral long-lived particles in pp collisions at $\sqrt{s} = 13$ TeV that decay into displaced hadronic jets in the ATLAS calorimeter, JHEP **06** (2022) 005, arXiv: 2203.01009 [hep-ex].
- [139] ATLAS Collaboration, Search for Higgs Boson Decays into a Z Boson and a Light Hadronically Decaying Resonance Using 13 TeV pp Collision Data from the ATLAS Detector, Phys. Rev. Lett. 125 (2020) 221802, arXiv: 2004.01678 [hep-ex].
- [140] ATLAS Collaboration, Search for the decay of the Higgs boson to a Z boson and a light pseudoscalar particle decaying to two photons, Phys. Lett. B **850** (2024) 138536, arXiv: 2312.01942 [hep-ex].
- [141] ATLAS Collaboration, Search for exotic decays of the Higgs boson into $b\bar{b}$ and missing transverse momentum in pp collisions at $\sqrt{s} = 13$ TeV with the ATLAS detector, JHEP **01** (2022) 063, arXiv: 2109.02447 [hep-ex].
- [142] ATLAS Collaboration, Search for the Higgs boson decays $H \rightarrow ee$ and $H \rightarrow e\mu$ in pp collisions at $\sqrt{s} = 13$ TeV with the ATLAS detector, Phys. Lett. B **801** (2020) 135148, arXiv: 1909.10235 [hep-ex].
- [143] ATLAS Collaboration, Search for the Dimuon Decay of the Higgs Boson in pp Collisions at $\sqrt{s} = 13$ TeV with the ATLAS Detector, Phys. Rev. Lett. **119** (2017) 051802, arXiv: 1705.04582 [hep-ex].
- [144] ATLAS Collaboration, Searches for lepton-flavour-violating decays of the Higgs boson into $e\tau$ and $\mu\tau$ in $\sqrt{s} = 13$ TeV pp collisions with the ATLAS detector, JHEP **07** (2023) 166, arXiv: 2302.05225 [hep-ex].
- [145] ATLAS Collaboration, Search for exclusive Higgs and Z boson decays to ωγ and Higgs boson decays to K*γ with the ATLAS detector, Phys. Lett. B **847** (2023) 138292, arXiv: 2301.09938 [hep-ex].
- [146] ATLAS Collaboration, Searches for exclusive Higgs and Z boson decays into a vector quarkonium state and a photon using $139 \, fb^{-1}$ of ATLAS $\sqrt{s} = 13 \, TeV$ proton–proton collision data, Eur. Phys. J. C **83** (2023) 781, arXiv: 2208.03122 [hep-ex].
- [147] ATLAS Collaboration, Searches for exclusive Higgs boson decays into $D^*\gamma$ and Z boson decays into $D^0\gamma$ and $K_s^0\gamma$ in pp collisions at $\sqrt{s} = 13$ TeV with the ATLAS detector, (2024), arXiv: 2402.18731 [hep-ex].
- [148] G. Cowan, K. Cranmer, E. Gross and O. Vitells, *Asymptotic formulae for likelihood-based tests of new physics*, Eur. Phys. J. C **71** (2011) 1554, arXiv: 1007.1727 [physics.data-an], Erratum: Eur. Phys. J. C **73** (2013) 2501.
- [149] A. L. Read, Presentation of search results: the CL_S technique, J. Phys. G 28 (2002) 2693.

- [150] J. F. Gunion and H. E. Haber, *CP-conserving two-Higgs-doublet model: The approach to the decoupling limit*, Phys. Rev. D **67** (2003) 075019, arXiv: hep-ph/0207010 [hep-ph].
- [151] ATLAS Collaboration, Search for pair production of Higgs bosons in the $b\bar{b}b\bar{b}$ final state using proton–proton collisions at $\sqrt{s} = 13$ TeV with the ATLAS detector, JHEP **01** (2019) 030, arXiv: 1804.06174 [hep-ex].
- [152] ATLAS Collaboration, Search for Higgs boson pair production in the $\gamma\gamma b\bar{b}$ final state with 13 TeV pp collision data collected by the ATLAS experiment, JHEP 11 (2018) 040, arXiv: 1807.04873 [hep-ex].
- [153] CMS Collaboration, Search for a new resonance decaying into two spin-0 bosons in a final state with two photons and two bottom quarks in proton–proton collisions at $\sqrt{s} = 13$ TeV, (2023), arXiv: 2310.01643 [hep-ex].
- [154] ATLAS Collaboration, Summary plots for beyond Standard Model Higgs boson benchmarks for direct and indirect searches, ATL-PHYS-PUB-2022-043, 2022.
- [155] S. Gori, Z. Liu and B. Shakya, *Heavy Higgs as a portal to the supersymmetric electroweak sector*, JHEP **4** (2019) 49, arXiv: 1811.11918 [hep-ph].
- [156] ATLAS Collaboration, Interpretations of the ATLAS measurements of Higgs boson production and decay rates and differential cross-sections in pp collisions at $\sqrt{s} = 13 \text{ TeV}$, ATLAS-CONF-2023-052, 2023, URL: https://cds.cern.ch/record/2870216.
- [157] A. Boveia et al., Recommendations on presenting LHC searches for missing transverse energy signals using simplified s-channel models of dark matter, 2016, arXiv: 1603.04156 [hep-ex].
- [158] A. Albert et al., Recommendations of the LHC Dark Matter Working Group: Comparing LHC searches for dark matter mediators in visible and invisible decay channels and calculations of the thermal relic density, Phys. Dark Univ. 26 (2019) 100377, arXiv: 1703.05703 [hep-ex].
- [159] ATLAS Collaboration, Search for an invisibly decaying Higgs boson or dark matter candidates produced in association with a Z boson in pp collisions at $\sqrt{s} = 13$ TeV with the ATLAS detector, Phys. Lett. B **776** (2018) 318, arXiv: 1708.09624 [hep-ex].
- [160] DarkSide Collaboration, *Low-Mass Dark Matter Search with the DarkSide-50 Experiment*, Phys. Rev. Lett. **121** (2018) 081307, arXiv: 1802.06994 [astro-ph.HE].
- [161] PandaX-4T Collaboration, *Dark Matter Search Results from the PandaX-4T Commissioning Run*, Phys. Rev. Lett. **127** (2021) 261802, arXiv: 2107.13438 [hep-ex].
- [162] LUX-ZEPLIN Collaboration,

 First Dark Matter Search Results from the LUX-ZEPLIN (LZ) Experiment,

 Phys. Rev. Lett. 131 (2023) 041002, arXiv: 2207.03764 [hep-ex].
- [163] XENON Collaboration, Search for Light Dark Matter Interactions Enhanced by the Migdal Effect or Bremsstrahlung in XENONIT, Phys. Rev. Lett. 123 (2019) 241803, arXiv: 1907.12771 [hep-ex].
- [164] J. Billard, E. Figueroa-Feliciano and L. Strigari, *Implication of neutrino backgrounds on the reach of next generation dark matter direct detection experiments*, Phys. Rev. D **89** (2014) 023524, arXiv: 1307.5458 [hep-ph].
- [165] F. Ruppin, J. Billard, E. Figueroa-Feliciano and L. Strigari, *Complementarity of dark matter detectors in light of the neutrino background*, Phys. Rev. D **90** (2014) 083510, arXiv: 1408.3581 [hep-ph].

- [166] ATLAS Collaboration, Search for Higgs boson decays into a pair of light bosons in the $bb\mu\mu$ final state in pp collision at $\sqrt{s} = 13$ TeV with the ATLAS detector, Phys. Lett. B **790** (2019) 1, arXiv: 1807.00539 [hep-ex].
- [167] CMS Collaboration, Search for an exotic decay of the Higgs boson to a pair of light pseudoscalars in the final state with two muons and two b quarks in pp collisions at 13 TeV, Phys. Lett. B **795** (2019) 398, arXiv: 1812.06359 [hep-ex].
- [168] M. Bauer, M. Neubert and A. Thamm, *Collider probes of axion-like particles*, JHEP **12** (2017) 44, arXiv: 1708.00443 [hep-ph].
- [169] ATLAS Collaboration, *Measurement of light-by-light scattering and search for axion-like particles with* 2.2 nb⁻¹ of Pb+Pb data with the ATLAS detector, JHEP **03** (2021) 243, arXiv: **2008.05355** [hep-ex], Erratum: JHEP **11** (2021) 050.
- [170] CMS Collaboration, Evidence for light-by-light scattering and searches for axion-like particles in ultraperipheral PbPb collisions at $\sqrt{s_{NN}} = 5.02$ TeV, Phys. Lett. B **797** (2019) 134826, arXiv: 1810.04602 [hep-ex].
- [171] J. Jaeckel and M. Spannowsky, *Probing MeV to 90 GeV axion-like particles with LEP and LHC*, Phys. Lett. B **753** (2016) 482, arXiv: 1509.00476 [hep-ph].
- [172] ATLAS Collaboration,

 Search for long-lived neutral particles produced in pp collisions at √s = 13 TeV decaying into displaced hadronic jets in the ATLAS inner detector and muon spectrometer,

 Phys. Rev. D 101 (2020) 052013, arXiv: 1911.12575 [hep-ex].
- [173] ATLAS Collaboration, Search for long-lived neutral particles in pp collisions at $\sqrt{s} = 13$ TeV that decay into displaced hadronic jets in the ATLAS calorimeter, Eur. Phys. J. C **79** (2019) 481, arXiv: 1902.03094 [hep-ex].
- [174] ATLAS Collaboration,

 Search for events with a pair of displaced vertices from long-lived neutral particles decaying into hadronic jets in the ATLAS muon spectrometer in pp collisions at $\sqrt{s} = 13 \text{ TeV}$,

 Phys. Rev. D **106** (2022) 032005, arXiv: 2203.00587 [hep-ex].
- [175] M. Bauer, M. Neubert and A. Thamm, LHC as an Axion Factory: Probing an Axion Explanation for $(g-2)_{\mu}$ with Exotic Higgs Decays, Phys. Rev. Lett. **119** (2017) 031802, arXiv: 1704.08207 [hep-ph].
- [176] S. Moretti, *The W*[±]h decay channel as a probe of charged Higgs boson production at the Large Hadron Collider, Phys. Lett. B **481** (2000) 49.
- [177] K. Enomoto, S. Kanemura and Y. Mura,

 New benchmark scenarios of electroweak baryogenesis in aligned two Higgs double models,

 JHEP 9 (2022) 121, arXiv: 2207.00060 [hep-ph].
- [178] E. J. Eichten and K. Lane, *Gildener-Weinberg two-Higgs-doublet model at two loops*, Phys. Rev. D **107** (2023) 075038, arXiv: 2209.06632 [hep-ph].
- [179] A. Biekötter, M. Chala and M. Spannowsky, *New Higgs decays to axion-like particles*, Phys. Lett. B **834** (2022) 137465, arXiv: 2203.14984 [hep-ph].
- [180] ATLAS Collaboration, Search for exotic decays of the Higgs boson into long-lived particles in pp collisions at $\sqrt{s} = 13$ TeV using displaced vertices in the ATLAS inner detector, JHEP 11 (2021) 229, arXiv: 2107.06092 [hep-ex].

- [181] J. Aguilar-Saavedra, J. Cano, D. Cerdeño and J. No, Semidark Higgs boson decays: Sweeping the Higgs neutrino floor, Phys. Rev. D **106** (2022) 115023, arXiv: 2206.01214 [hep-ph].
- [182] I. Brivio et al., *ALPs effective field theory and collider signatures*, Eur. Phys. J. C **77** (2017) 572, arXiv: 1701.05379 [hep-ph].
- [183] D. Gonçalves, T. Han and S. Mukhopadhyay, *Off-Shell Higgs Probe of Naturalness*, Phys. Rev. Lett. **120** (2018) 111801, arXiv: 1710.02149 [hep-ph].
- [184] M. Czakon and A. Mitov, *Top++: A program for the calculation of the top-pair cross-section at hadron colliders*, Comput. Phys. Commun. **185** (2014) 2930, arXiv: 1112.5675 [hep-ph].
- [185] ATLAS Collaboration,

 ATLAS data quality operations and performance for 2015–2018 data-taking,

 JINST 15 (2020) P04003, arXiv: 1911.04632 [physics.ins-det].
- [186] ATLAS Collaboration, *Operation of the ATLAS trigger system in Run* 2, JINST **15** (2020) P10004, arXiv: 2007.12539 [hep-ex].
- [187] ATLAS Collaboration, Search for Low-Mass Dijet Resonances Using Trigger-Level Jets with the ATLAS Detector in pp Collisions at $\sqrt{s} = 13$ TeV, Phys. Rev. Lett. **121** (2018) 081801, arXiv: 1804.03496 [hep-ex].
- [188] ATLAS Collaboration, *Recommendations for the Modeling of Smooth Backgrounds*, ATL-PHYS-PUB-2020-028, 2020, URL: https://cds.cern.ch/record/2743717.
- [189] ATLAS Collaboration, *AtlFast3: The Next Generation of Fast Simulation in ATLAS*, Comput. Softw. Big Sci. **6** (2022) 7, arXiv: 2109.02551 [hep-ex].
- [190] ATLAS Collaboration,

 Tools for estimating fake/non-prompt lepton backgrounds with the ATLAS detector at the LHC,

 JINST 18 (2023) T11004, arXiv: 2211.16178 [hep-ex].
- [191] ATLAS Collaboration, Dijet Resonance Search with Weak Supervision Using $\sqrt{s} = 13$ TeV pp Collisions in the ATLAS Detector, Phys. Rev. Lett. **125** (2020) 131801, arXiv: 2005.02983 [hep-ex].
- [192] ATLAS Collaboration,
 Anomaly detection search for new resonances decaying into a Higgs boson and a generic new particle X in hadronic final states using $\sqrt{s} = 13$ TeV pp collisions with the ATLAS detector,
 Phys. Rev. D 108 (2023) 052009, arXiv: 2306.03637 [hep-ex].
- [193] ATLAS Collaboration, *Graph Neural Network Jet Flavour Tagging with the ATLAS Detector*, ATL-PHYS-PUB-2022-027, 2022, URL: https://cds.cern.ch/record/2811135.
- [194] ATLAS Collaboration, *ATLAS Computing Acknowledgements*, ATL-SOFT-PUB-2023-001, 2023, URL: https://cds.cern.ch/record/2869272.

The ATLAS Collaboration

```
G. Aad 10104, E. Aakvaag 1017, B. Abbott 10123, S. Abdelhameed 10119a, K. Abeling 1056, N.J. Abicht 1050,
S.H. Abidi (^{\circ})<sup>30</sup>, M. Aboelela (^{\circ})<sup>45</sup>, A. Aboulhorma (^{\circ})<sup>36</sup>, H. Abramowicz (^{\circ})<sup>154</sup>, H. Abreu (^{\circ})<sup>153</sup>,
Y. Abulaiti ©<sup>120</sup>, B.S. Acharya ©<sup>70a,70b,k</sup>, A. Ackermann ©<sup>64a</sup>, C. Adam Bourdarios ©<sup>4</sup>,
L. Adamczyk <sup>1087a</sup>, S.V. Addepalli <sup>1027</sup>, M.J. Addison <sup>10103</sup>, J. Adelman <sup>10118</sup>, A. Adiguzel <sup>1022c</sup>,
T. Adye 137, A.A. Affolder 139, Y. Afik 40, M.N. Agaras 13, J. Agarwala 74a,74b,
A. Aggarwal \bigcirc^{102}, C. Agheorghiesei \bigcirc^{28c}, A. Ahmad \bigcirc^{37}, F. Ahmadov \bigcirc^{39,x}, W.S. Ahmed \bigcirc^{106},
S. Ahuja <sup>1097</sup>, X. Ai <sup>1063e</sup>, G. Aielli <sup>1077a,77b</sup>, A. Aikot <sup>1066</sup>, M. Ait Tamlihat <sup>1036e</sup>, B. Aitbenchikh <sup>1036a</sup>, M. Akbiyik <sup>10102</sup>, T.P.A. Åkesson <sup>10100</sup>, A.V. Akimov <sup>1038</sup>, D. Akiyama <sup>10171</sup>, N.N. Akolkar <sup>1025</sup>,
S. Aktas <sup>©22a</sup>, K. Al Khoury <sup>©42</sup>, G.L. Alberghi <sup>©24b</sup>, J. Albert <sup>©168</sup>, P. Albicocco <sup>©54</sup>, G.L. Albouy <sup>©61</sup>, S. Alderweireldt <sup>©53</sup>, Z.L. Alegria <sup>©124</sup>, M. Aleksa <sup>©37</sup>, I.N. Aleksandrov <sup>©39</sup>, C. Alexa <sup>©28b</sup>,
T. Alexopoulos 10, F. Alfonsi 24b, M. Algren 57, M. Alhroob 170, B. Ali 135, H.M.J. Ali 93,
S. Ali \mathbb{D}^{32}, S.W. Alibocus \mathbb{D}^{94}, M. Aliev \mathbb{D}^{34c}, G. Alimonti \mathbb{D}^{72a}, W. Alkakhi \mathbb{D}^{56}, C. Allaire \mathbb{D}^{67},
B.M.M. Allbrooke <sup>149</sup>, J.F. Allen <sup>53</sup>, C.A. Allendes Flores <sup>140f</sup>, P.P. Allport <sup>21</sup>, A. Aloisio <sup>73a,73b</sup>,
F. Alonso (D<sup>92</sup>, C. Alpigiani (D<sup>141</sup>, Z.M.K. Alsolami (D<sup>93</sup>, M. Alvarez Estevez (D<sup>101</sup>),
A. Alvarez Fernandez 10102, M. Alves Cardoso 1057, M.G. Alviggi 1073a,73b, M. Aly 10103,
Y. Amaral Coutinho (1084b), A. Ambler (1010a), C. Amelung 37, M. Amerl (1010a), C.G. Ames (1011a),
D. Amidei 108, K.J. Amirie 158, S.P. Amor Dos Santos 133a, K.R. Amos 166, S. An<sup>85</sup>,
V. Ananiev 128, C. Anastopoulos 142, T. Andeen 11, J.K. Anders 137, A.C. Anderson 160,
S.Y. Andrean (1)<sup>48a,48b</sup>, A. Andreazza (1)<sup>72a,72b</sup>, S. Angelidakis (1)<sup>9</sup>, A. Angerami (1)<sup>42,z</sup>, A.V. Anisenkov (1)<sup>38</sup>, A. Annovi (1)<sup>75a</sup>, C. Antel (1)<sup>57</sup>, E. Antipov (1)<sup>148</sup>, M. Antonelli (1)<sup>54</sup>, F. Anulli (1)<sup>76a</sup>,
M. Aoki <sup>©85</sup>, T. Aoki <sup>©156</sup>, M.A. Aparo <sup>©149</sup>, L. Aperio Bella <sup>©49</sup>, C. Appelt <sup>©19</sup>, A. Apyan <sup>©27</sup>,
S.J. Arbiol Val 688, C. Arcangeletti 654, A.T.H. Arce 652, E. Arena 694, J-F. Arguin 6110,
S. Argyropoulos <sup>55</sup>, J.-H. Arling <sup>49</sup>, O. Arnaez <sup>4</sup>, H. Arnold <sup>148</sup>, G. Artoni <sup>76a,76b</sup>, H. Asada <sup>113</sup>,
K. Asai \mathbb{D}^{121}, S. Asai \mathbb{D}^{156}, N.A. Asbah \mathbb{D}^{37}, K. Assamagan \mathbb{D}^{30}, R. Astalos \mathbb{D}^{29a}, K.S.V. Astrand \mathbb{D}^{100},
S. Atashi 10162, R.J. Atkin 1034a, M. Atkinson 165, H. Atmani 36f, P.A. Atmasiddha 10131, K. Augsten 10135,
S. Auricchio <sup>173a,73b</sup>, A.D. Auriol <sup>121</sup>, V.A. Austrup <sup>103</sup>, G. Avolio <sup>37</sup>, K. Axiotis <sup>57</sup>,
G. Azuelos ©110,ad, D. Babal ©29b, H. Bachacou ©138, K. Bachas ©155,o, A. Bachiu ©35,
F. Backman (D48a,48b), A. Badea (D40), T.M. Baer (D108), P. Bagnaia (D76a,76b), M. Bahmani (D19),
D. Bahner (D55, K. Bai (D126, J.T. Baines (D137, L. Baines (D96, O.K. Baker (D175, E. Bakos (D16,
D. Bakshi Gupta 68, L.E. Balabram Filho 684b, V. Balakrishnan 6123, R. Balasubramanian 6117,
E.M. Baldin 638, P. Balek 687a, E. Ballabene 624b,24a, F. Balli 6138, L.M. Baltes 64a, W.K. Balunas 633,
J. Balz 10102, I. Bamwidhi 1119b, E. Banas 1088, M. Bandieramonte 1132, A. Bandyopadhyay 1025,
S. Bansal ©25, L. Barak ©154, M. Barakat ©49, E.L. Barberio ©107, D. Barberis ©58b,58a, M. Barbero ©104,
M.Z. Barel \bigcirc 117, K.N. Barends \bigcirc 34a, T. Barillari \bigcirc 112, M-S. Barisits \bigcirc 37, T. Barklow \bigcirc 146, P. Baron \bigcirc 125,
D.A. Baron Moreno 103, A. Baroncelli 63a, G. Barone 30, A.J. Barr 129, J.D. Barr 98,
F. Barreiro 101, J. Barreiro Guimarães da Costa 14, U. Barron 154, M.G. Barros Teixeira 133a,
S. Barsov (538, F. Bartels (564a, R. Bartoldus (5146, A.E. Barton (593, P. Bartos (529a, A. Basan (5102),
M. Baselga 60, A. Bassalat 60, M.J. Basso 60, S. Bataju 64, R. Bate 60, R.L. Bates 60,
S. Batlamous<sup>101</sup>, B. Batool <sup>144</sup>, M. Battaglia <sup>139</sup>, D. Battulga <sup>19</sup>, M. Bauce <sup>76a,76b</sup>, M. Bauer <sup>37</sup>,
P. Bauer <sup>©25</sup>, L.T. Bazzano Hurrell <sup>©31</sup>, J.B. Beacham <sup>©52</sup>, T. Beau <sup>©130</sup>, J.Y. Beaucamp <sup>©92</sup>,
P.H. Beauchemin (D<sup>161</sup>, P. Bechtle (D<sup>25</sup>, H.P. Beck (D<sup>20</sup>,n, K. Becker (D<sup>170</sup>, A.J. Beddall (D<sup>83</sup>),
V.A. Bednyakov (D<sup>39</sup>, C.P. Bee (D<sup>148</sup>, L.J. Beemster (D<sup>16</sup>, T.A. Beermann (D<sup>37</sup>, M. Begalli (D<sup>84d</sup>,
M. Begel (D<sup>30</sup>), A. Behera (D<sup>148</sup>), J.K. Behr (D<sup>49</sup>), J.F. Beirer (D<sup>37</sup>), F. Beisiegel (D<sup>25</sup>), M. Belfkir (D<sup>119b</sup>),
G. Bella © 154, L. Bellagamba © 24b, A. Bellerive © 35, P. Bellos © 21, K. Beloborodov © 38,
```

```
D. Benchekroun (D<sup>36a</sup>, F. Bendebba (D<sup>36a</sup>, Y. Benhammou (D<sup>154</sup>, K.C. Benkendorfer (D<sup>62</sup>, L. Beresford (D<sup>49</sup>),
M. Beretta ©54, E. Bergeaas Kuutmann ©164, N. Berger ©4, B. Bergmann ©135, J. Beringer ©18a,
G. Bernardi , C. Bernius 146, F.U. Bernlochner 25, F. Bernon 37,104, A. Berrocal Guardia 13,
T. Berry • P. Berta • A. Berthold • S. Bethke • A. Betti • A. Bett
V.S. Bhopatkar (D<sup>124</sup>, R.M. Bianchi (D<sup>132</sup>, G. Bianco (D<sup>24b,24a</sup>, O. Biebel (D<sup>111</sup>, R. Bielski (D<sup>126</sup>,
M. Biglietti (D<sup>78a</sup>, C.S. Billingsley<sup>45</sup>, M. Bindi (D<sup>56</sup>, A. Bingul (D<sup>22b</sup>, C. Bini (D<sup>76a,76b</sup>, A. Biondini (D<sup>94</sup>,
G.A. Bird (533), M. Birman (5172), M. Biros (5136), S. Biryukov (5149), T. Bisanz (550), E. Bisceglie (544b,44a),
J.P. Biswal \mathbb{D}^{137}, D. Biswas \mathbb{D}^{144}, I. Bloch \mathbb{D}^{49}, A. Blue \mathbb{D}^{60}, U. Blumenschein \mathbb{D}^{96}, J. Blumenthal \mathbb{D}^{102},
V.S. Bobrovnikov (D<sup>38</sup>, M. Boehler (D<sup>55</sup>, B. Boehm (D<sup>169</sup>, D. Bogavac (D<sup>37</sup>, A.G. Bogdanchikov (D<sup>38</sup>,
C. Bohm (D<sup>48a</sup>, V. Boisvert (D<sup>97</sup>, P. Bokan (D<sup>37</sup>, T. Bold (D<sup>87a</sup>, M. Bomben (D<sup>5</sup>, M. Bona (D<sup>96</sup>),
M. Boonekamp 138, C.D. Booth 97, A.G. Borbély 60, I.S. Bordulev 38, H.M. Borecka-Bielska 110,
G. Borissov (D)<sup>93</sup>, D. Bortoletto (D)<sup>129</sup>, D. Boscherini (D)<sup>24b</sup>, M. Bosman (D)<sup>13</sup>, J.D. Bossio Sola (D)<sup>37</sup>,
K. Bouaouda 636a, N. Bouchhar 6166, L. Boudet 64, J. Boudreau 6132, E.V. Bouhova-Thacker 693,
D. Boumediene (D<sup>41</sup>, R. Bouquet (D<sup>58b,58a</sup>, A. Boveia (D<sup>122</sup>, J. Boyd (D<sup>37</sup>, D. Boye (D<sup>30</sup>, I.R. Boyko (D<sup>39</sup>),
L. Bozianu <sup>1057</sup>, J. Bracinik <sup>1021</sup>, N. Brahimi <sup>104</sup>, G. Brandt <sup>10174</sup>, O. Brandt <sup>1033</sup>, F. Braren <sup>1049</sup>,
B. Brau (D)105, J.E. Brau (D)126, R. Brener (D)172, L. Brenner (D)171, R. Brenner (D)164, S. Bressler (D)172,
D. Britton 60, D. Britzger 112, I. Brock 25, G. Brooijmans 42, E. Brost 30, L.M. Brown 168,
L.E. Bruce 62, T.L. Bruckler 129, P.A. Bruckman de Renstrom 88, B. Brüers 49, A. Bruni 24b,
G. Bruni (D<sup>24b</sup>, M. Bruschi (D<sup>24b</sup>, N. Bruscino (D<sup>76a,76b</sup>, T. Buanes (D<sup>17</sup>, Q. Buat (D<sup>141</sup>, D. Buchin (D<sup>112</sup>),
A.G. Buckley 60, O. Bulekov 38, B.A. Bullard 6146, S. Burdin 94, C.D. Burgard 50,
A.M. Burger (^{037}, B. Burghgrave (^{08}, O. Burlayenko (^{055}, J.T.P. Burr (^{033}, J.C. Burzynski (^{0145},
E.L. Busch (D42, V. Büscher (D102, P.J. Bussey (D60, J.M. Butler (D26, C.M. Buttar (D60,
J.M. Butterworth <sup>6</sup>98, W. Buttinger <sup>6</sup>137, C.J. Buxo Vazquez <sup>6</sup>109, A.R. Buzykaev <sup>38</sup>8,
S. Cabrera Urbán (166), L. Cadamuro (167), D. Caforio (159), H. Cai (132), Y. Cai (1414), Y. Cai (1414),
V.M.M. Cairo (1037), O. Cakir (103a), N. Calace (1037), P. Calafiura (1018a), G. Calderini (10130), P. Calfayan (1069),
G. Callea 60, L.P. Caloba<sup>84b</sup>, D. Calvet 41, S. Calvet 41, M. Calvetti 75a,75b, R. Camacho Toro 130,
S. Camarda \mathbb{D}^{37}, D. Camarero Munoz \mathbb{D}^{27}, P. Camarri \mathbb{D}^{77a,77b}, M.T. Camerlingo \mathbb{D}^{73a,73b},
D. Cameron <sup>©37</sup>, C. Camincher <sup>©168</sup>, M. Campanelli <sup>©98</sup>, A. Camplani <sup>©43</sup>, V. Canale <sup>©73a,73b</sup>,
A.C. Canbay (D<sup>3a</sup>, E. Canonero (D<sup>97</sup>, J. Cantero (D<sup>166</sup>, Y. Cao (D<sup>165</sup>, F. Capocasa (D<sup>27</sup>, M. Capua (D<sup>44b,44a</sup>,
A. Carbone (D<sup>72a,72b</sup>, R. Cardarelli (D<sup>77a</sup>, J.C.J. Cardenas (D<sup>8</sup>, G. Carducci (D<sup>44b,44a</sup>, T. Carli (D<sup>37</sup>,
G. Carlino (D<sup>73a</sup>, J.I. Carlotto (D<sup>13</sup>, B.T. Carlson (D<sup>132,p</sup>, E.M. Carlson (D<sup>168,159a</sup>, J. Carmignani (D<sup>94</sup>,
L. Carminati ©72a,72b, A. Carnelli ©138, M. Carnesale ©76a,76b, S. Caron ©116, E. Carquin ©140f,
S. Carrá (D<sup>72a</sup>, G. Carratta (D<sup>24b,24a</sup>, A.M. Carroll (D<sup>126</sup>, T.M. Carter (D<sup>53</sup>, M.P. Casado (D<sup>13,h</sup>),
M. Caspar (D<sup>49</sup>, F.L. Castillo (D<sup>4</sup>, L. Castillo Garcia (D<sup>13</sup>, V. Castillo Gimenez (D<sup>166</sup>, N.F. Castro (D<sup>133a,133e</sup>,
A. Catinaccio (D<sup>37</sup>, J.R. Catmore (D<sup>128</sup>, T. Cavaliere (D<sup>4</sup>, V. Cavaliere (D<sup>30</sup>, N. Cavalli (D<sup>24b,24a</sup>,
L.J. Caviedes Betancourt<sup>23b</sup>, Y.C. Cekmecelioglu <sup>649</sup>, E. Celebi <sup>622a</sup>, S. Cella <sup>637</sup>, F. Celli <sup>6129</sup>,
M.S. Centonze (D<sup>71a,71b</sup>, V. Cepaitis (D<sup>57</sup>, K. Cerny (D<sup>125</sup>, A.S. Cerqueira (D<sup>84a</sup>, A. Cerri (D<sup>149</sup>),
L. Cerrito \bigcirc^{77a,77b}, F. Cerutti \bigcirc^{18a}, B. Cervato \bigcirc^{144}, A. Cervelli \bigcirc^{24b}, G. Cesarini \bigcirc^{54}, S.A. Cetin \bigcirc^{83},
D. Chakraborty (18, J. Chan (18a, W.Y. Chan (18a, J.D. Chapman (18a, J
B. Chargeishvili 152b, D.G. Charlton 21, M. Chatterjee 20, C. Chauhan 136, Y. Che 114a,
S. Chekanov 6, S.V. Chekulaev 159a, G.A. Chelkov 39,a, A. Chen 10108, B. Chen 1154, B. Chen 1168,
H. Chen 114a, H. Chen 150, J. Chen 156c, J. Chen 1515, M. Chen 1515, S.J. Chen 1516, S.J. Chen 1514a, X. Chen 156c, X. Chen 1515, A. Chen 156c, Y. Chen 156c, Y. Chen 156c, X. Chen 156c, S. Chen 156c
A. Cheplakov (D<sup>39</sup>, E. Cheremushkina (D<sup>49</sup>, E. Cherepanova (D<sup>117</sup>, R. Cherkaoui El Moursli (D<sup>36e</sup>,
E. Cheu <sup>1</sup>0<sup>7</sup>, K. Cheung <sup>1</sup>6<sup>6</sup>, L. Chevalier <sup>1</sup>3<sup>8</sup>, V. Chiarella <sup>1</sup>5<sup>4</sup>, G. Chiarelli <sup>1</sup>5<sup>75</sup>a, N. Chiedde <sup>1</sup>5<sup>104</sup>,
G. Chiodini (D<sup>71a</sup>, A.S. Chisholm (D<sup>21</sup>, A. Chitan (D<sup>28b</sup>, M. Chitishvili (D<sup>166</sup>, M.V. Chizhov (D<sup>39</sup>),
```

```
K. Choi 11, Y. Chou 141, E.Y.S. Chow 116, K.L. Chu 172, M.C. Chu 165a, X. Chu 14,114c,
Z. Chubinidze <sup>654</sup>, J. Chudoba <sup>6134</sup>, J.J. Chwastowski <sup>688</sup>, D. Cieri <sup>6112</sup>, K.M. Ciesla <sup>687a</sup>,
V. Cindro (D<sup>95</sup>, A. Ciocio (D<sup>18a</sup>, F. Cirotto (D<sup>73a,73b</sup>, Z.H. Citron (D<sup>172</sup>, M. Citterio (D<sup>72a</sup>, D.A. Ciubotaru<sup>28b</sup>,
A. Clark <sup>1057</sup>, P.J. Clark <sup>1053</sup>, N. Clarke Hall <sup>1098</sup>, C. Clarry <sup>10158</sup>, J.M. Clavijo Columbie <sup>1049</sup>,
S.E. Clawson <sup>649</sup>, C. Clement <sup>648a,48b</sup>, J. Clercx <sup>649</sup>, Y. Coadou <sup>6104</sup>, M. Cobal <sup>670a,70c</sup>,
A. Coccaro 58b, R.F. Coelho Barrue 133a, R. Coelho Lopes De Sa 105, S. Coelli 72a, B. Cole 42,
J. Collot 61, P. Conde Muiño 133a,133g, M.P. Connell 34c, S.H. Connell 34c, E.I. Conroy 129,
F. Conventi D<sup>73a,ae</sup>, H.G. Cooke D<sup>21</sup>, A.M. Cooper-Sarkar D<sup>129</sup>, F.A. Corchia D<sup>24b,24a</sup>,
A. Cordeiro Oudot Choi 130, L.D. Corpe 41, M. Corradi 76a,76b, F. Corriveau 106,v,
A. Cortes-Gonzalez (D19), M.J. Costa (D166), F. Costanza (D4), D. Costanzo (D142), B.M. Cote (D122),
J. Couthures <sup>64</sup>, G. Cowan <sup>697</sup>, K. Cranmer <sup>6173</sup>, D. Cremonini <sup>624b,24a</sup>, S. Crépé-Renaudin <sup>61</sup>,
F. Crescioli • 130, M. Cristinziani • 144, M. Cristoforetti • 79a,79b, V. Croft • 117, J.E. Crosby • 124,
G. Crosetti ^{64b,44a}, A. Cueto ^{101}, Z. Cui ^{07}, W.R. Cunningham ^{60}, F. Curcio ^{166}, J.R. Curran ^{53},
P. Czodrowski <sup>©37</sup>, M.M. Czurylo <sup>©37</sup>, M.J. Da Cunha Sargedas De Sousa <sup>©58b,58a</sup>,
J.V. Da Fonseca Pinto <sup>684b</sup>, C. Da Via <sup>6103</sup>, W. Dabrowski <sup>87a</sup>, T. Dado <sup>50</sup>, S. Dahbi <sup>151</sup>,
T. Dai 100 Dal Santo 100 C. Dallapiccola 100 M. Dam 100
J. Damp 102, J.R. Dandoy 135, D. Dannheim 137, M. Danninger 145, V. Dao 148, G. Darbo 1586,
S.J. Das (50,30,af), F. Dattola (549), S. D'Auria (572a,72b), A. D'avanzo (573a,73b), C. David (534a), T. Davidek (5136),
I. Dawson 696, H.A. Day-hall 6135, K. De 68, R. De Asmundis 673a, N. De Biase 649,
S. De Castro (D<sup>24b,24a</sup>, N. De Groot (D<sup>116</sup>, P. de Jong (D<sup>117</sup>, H. De la Torre (D<sup>118</sup>, A. De Maria (D<sup>114a</sup>),
A. De Salvo (10<sup>76a</sup>, U. De Sanctis (10<sup>77a,77b</sup>), F. De Santis (10<sup>71a,71b</sup>), A. De Santo (10<sup>149</sup>),
J.B. De Vivie De Regie 61, D.V. Dedovich 9, J. Degens 94, A.M. Deiana 45, F. Del Corso 24b,24a,
J. Del Peso 1010, F. Del Rio 164a, L. Delagrange 150, F. Deliot 138, C.M. Delitzsch 50,
M. Della Pietra (D<sup>73a,73b</sup>, D. Della Volpe (D<sup>57</sup>, A. Dell'Acqua (D<sup>37</sup>, L. Dell'Asta (D<sup>72a,72b</sup>, M. Delmastro (D<sup>4</sup>,
P.A. Delsart <sup>61</sup>, S. Demers <sup>175</sup>, M. Demichev <sup>39</sup>, S.P. Denisov <sup>38</sup>, L. D'Eramo <sup>41</sup>,
D. Derendarz 688, F. Derue 6130, P. Dervan 694, K. Desch 625, C. Deutsch 625, F.A. Di Bello 658b,58a,
A. Di Ciaccio (10,77a,77b), L. Di Ciaccio (10,4), A. Di Domenico (10,76a,76b), C. Di Donato (10,73a,73b),
A. Di Girolamo (D<sup>37</sup>, G. Di Gregorio (D<sup>37</sup>, A. Di Luca (D<sup>79a,79b</sup>, B. Di Micco (D<sup>78a,78b</sup>, R. Di Nardo (D<sup>78a,78b</sup>,
K.F. Di Petrillo (10, M. Diamantopoulou (10, F.A. Dias (10, T. Dias Do Vale (10, T. Dias Do V
M.A. Diaz 140a,140b, F.G. Diaz Capriles 25, M. Didenko 166, E.B. Diehl 108, S. Díez Cornell 49,
C. Diez Pardos 144, C. Dimitriadi 164,25, A. Dimitrievska 121, J. Dingfelder 125, I-M. Dinu 128b,
K.M. Dona (D<sup>40</sup>, M. Donadelli (D<sup>84d</sup>, B. Dong (D<sup>109</sup>, J. Donini (D<sup>41</sup>, A. D'Onofrio (D<sup>73a,73b</sup>),
M. D'Onofrio (1934), J. Dopke (19137), A. Doria (1973a), N. Dos Santos Fernandes (19133a), P. Dougan (1913),
M.T. Dova (5)2, A.T. Doyle (5)60, M.A. Draguet (5)129, E. Dreyer (5)172, I. Drivas-koulouris (5)10,
M. Drnevich (120), M. Drozdova (157), D. Du (163a), T.A. du Pree (117), F. Dubinin (138), M. Dubovsky (129a),
E. Duchovni (D172), G. Duckeck (D111), O.A. Ducu (D28b), D. Duda (D53), A. Dudarev (D37), E.R. Duden (D27),
M. D'uffizi 6103, L. Duflot 667, M. Dührssen 637, I. Duminica 628g, A.E. Dumitriu 628b,
M. Dunford 64a, S. Dungs 50, K. Dunne 48a,48b, A. Duperrin 10104, H. Duran Yildiz 3a,
M. Düren <sup>659</sup>, A. Durglishvili <sup>6152b</sup>, B.L. Dwyer <sup>6118</sup>, G.I. Dyckes <sup>618a</sup>, M. Dyndal <sup>687a</sup>,
B.S. Dziedzic (D<sup>37</sup>, Z.O. Earnshaw (D<sup>149</sup>, G.H. Eberwein (D<sup>129</sup>, B. Eckerova (D<sup>29a</sup>, S. Eggebrecht (D<sup>56</sup>),
E. Egidio Purcino De Souza 130, L.F. Ehrke 57, G. Eigen 17, K. Einsweiler 18a, T. Ekelof 164,
P.A. Ekman <sup>100</sup>, S. El Farkh <sup>1036b</sup>, Y. El Ghazali <sup>1036b</sup>, H. El Jarrari <sup>1037</sup>, A. El Moussaouy <sup>1036a</sup>,
V. Ellajosyula 6164, M. Ellert 6164, F. Ellinghaus 6174, N. Ellis 637, J. Elmsheuser 630, M. Elsawy 6119a,
M. Elsing \mathbb{D}^{37}, D. Emeliyanov \mathbb{D}^{137}, Y. Enari \mathbb{D}^{156}, I. Ene \mathbb{D}^{18a}, S. Epari \mathbb{D}^{13}, P.A. Erland \mathbb{D}^{88},
D. Ernani Martins Neto  <sup>88</sup>, M. Errenst  <sup>174</sup>, M. Escalier  <sup>67</sup>, C. Escobar  <sup>166</sup>, E. Etzion  <sup>154</sup>,
```

```
G. Evans 133a, H. Evans 69, L.S. Evans 97, A. Ezhilov 38, S. Ezzarqtouni 36a, F. Fabbri 24b,24a,
L. Fabbri (D<sup>24b,24a</sup>, G. Facini (D<sup>98</sup>, V. Fadeyev (D<sup>139</sup>, R.M. Fakhrutdinov (D<sup>38</sup>, D. Fakoudis (D<sup>102</sup>,
S. Falciano <sup>1076a</sup>, L.F. Falda Ulhoa Coelho <sup>1037</sup>, F. Fallavollita <sup>112</sup>, G. Falsetti <sup>1044b,44a</sup>, J. Faltova <sup>10136</sup>,
C. Fan • 165, Y. Fan • 14, Y. Fang • 14,114c, M. Fanti • 72a,72b, M. Faraj • 70a,70b, Z. Farazpay • 99, A. Farbin • 8, A. Farilla • 78a, T. Farooque • 109, S.M. Farrington • 53, F. Fassi • 36e, D. Fassouliotis • 9,
M. Faucci Giannelli (D<sup>77a,77b</sup>, W.J. Fawcett (D<sup>33</sup>, L. Fayard (D<sup>67</sup>, P. Federic (D<sup>136</sup>, P. Federicova (D<sup>134</sup>,
O.L. Fedin <sup>138</sup>, M. Feickert <sup>173</sup>, L. Feligioni <sup>104</sup>, D.E. Fellers <sup>126</sup>, C. Feng <sup>63b</sup>, M. Feng <sup>15</sup>,
Z. Feng 117, M.J. Fenton 162, L. Ferencz 49, R.A.M. Ferguson 93, S.I. Fernandez Luengo 140f,
P. Fernandez Martinez 13, M.J.V. Fernoux 10, J. Ferrando 19, A. Ferrari 10, A. Ferrari 11, P. Ferrari 11, P. Ferrari 10, P. Ferrari 11, P. Fe
R. Ferrari <sup>1074a</sup>, D. Ferrere <sup>1057</sup>, C. Ferretti <sup>10108</sup>, D. Fiacco <sup>1076a,76b</sup>, F. Fiedler <sup>10102</sup>, P. Fiedler <sup>10135</sup>,
A. Filipčič (1995), E.K. Filmer (1911), F. Filthaut (1911), M.C.N. Fiolhais (1913), 133c,c, L. Fiorini (1916),
W.C. Fisher 109, T. Fitschen 103, P.M. Fitzhugh 138, I. Fleck 144, P. Fleischmann 10108, T. Flick 174,
M. Flores <sup>©34d,aa</sup>, L.R. Flores Castillo <sup>©65a</sup>, L. Flores Sanz De Acedo <sup>©37</sup>, F.M. Follega <sup>©79a,79b</sup>,
N. Fomin (D17), J.H. Foo (D158), A. Formica (D138), A.C. Forti (D103), E. Fortin (D37), A.W. Fortman (D18a),
M.G. Foti 18a, L. Fountas 19, i, D. Fournier 167, H. Fox 193, P. Francavilla 175a, 75b, S. Francescato 162,
S. Franchellucci (D<sup>57</sup>, M. Franchini (D<sup>24b,24a</sup>, S. Franchino (D<sup>64a</sup>, D. Francis<sup>37</sup>, L. Franco (D<sup>116</sup>),
V. Franco Lima (D<sup>37</sup>, L. Franconi (D<sup>49</sup>, M. Franklin (D<sup>62</sup>, G. Frattari (D<sup>27</sup>, Y.Y. Frid (D<sup>154</sup>, J. Friend (D<sup>60</sup>),
N. Fritzsche <sup>151</sup>, A. Froch <sup>55</sup>, D. Froidevaux <sup>37</sup>, J.A. Frost <sup>129</sup>, Y. Fu <sup>63a</sup>,
S. Fuenzalida Garrido (D<sup>140f</sup>, M. Fujimoto (D<sup>104</sup>, K.Y. Fung (D<sup>65a</sup>, E. Furtado De Simas Filho (D<sup>84e</sup>,
M. Furukawa 156, J. Fuster 166, A. Gaa 56, A. Gabrielli 24b,24a, A. Gabrielli 158, P. Gadow 37,
G. Gagliardi (D<sup>58b,58a</sup>, L.G. Gagnon (D<sup>18a</sup>, S. Gaid (D<sup>163</sup>, S. Galantzan (D<sup>154</sup>, E.J. Gallas (D<sup>129</sup>),
B.J. Gallop 6137, K.K. Gan 6122, S. Ganguly 6156, Y. Gao 653, F.M. Garay Walls 6140a,140b, B. Garcia 30,
C. García 166, A. Garcia Alonso 117, A.G. Garcia Caffaro 175, J.E. García Navarro 166,
M. Garcia-Sciveres ^{18a}, G.L. Gardner ^{131}, R.W. Gardner ^{140}, N. Garelli ^{161}, D. Garg ^{181},
R.B. Garg © 146, J.M. Gargan 53, C.A. Garner 158, C.M. Garvey © 34a, V.K. Gassmann 161, G. Gaudio © 74a,
V. Gautam<sup>13</sup>, P. Gauzzi <sup>10</sup>76a,76b, J. Gavranovic <sup>10</sup>95, I.L. Gavrilenko <sup>10</sup>38, A. Gavrilyuk <sup>10</sup>38, C. Gay <sup>10</sup>167,
G. Gaycken (D<sup>49</sup>, E.N. Gazis (D<sup>10</sup>, A.A. Geanta (D<sup>28b</sup>, C.M. Gee (D<sup>139</sup>, A. Gekow<sup>122</sup>, C. Gemme (D<sup>58b</sup>)
M.H. Genest \bigcirc^{61}, A.D. Gentry \bigcirc^{115}, S. George \bigcirc^{97}, W.F. George \bigcirc^{21}, T. Geralis \bigcirc^{47},
P. Gessinger-Befurt (D37, M.E. Geyik (D174, M. Ghani (D170, K. Ghorbanian (D96, A. Ghosal (D144,
A. Ghosh 6162, A. Ghosh 67, B. Giacobbe 624b, S. Giagu 676a,76b, T. Giani 6117, P. Giannetti 675a,
A. Giannini 63a, S.M. Gibson 97, M. Gignac 139, D.T. Gil 87b, A.K. Gilbert 87a, B.J. Gilbert 42,
D. Gillberg <sup>©35</sup>, G. Gilles <sup>©117</sup>, L. Ginabat <sup>©130</sup>, D.M. Gingrich <sup>©2,ad</sup>, M.P. Giordani <sup>©70a,70c</sup>,
P.F. Giraud <sup>138</sup>, G. Giugliarelli <sup>70a,70c</sup>, D. Giugni <sup>72a</sup>, F. Giuli <sup>37</sup>, I. Gkialas <sup>9,i</sup>, L.K. Gladilin <sup>38</sup>,
C. Glasman (101), G.R. Gledhill (1012), G. Glemža (104), M. Glisic (126), I. Gnesi (104), Y. Go (103),
M. Goblirsch-Kolb \bigcirc^{37}, B. Gocke \bigcirc^{50}, D. Godin ^{110}, B. Gokturk \bigcirc^{22a}, S. Goldfarb \bigcirc^{107}, T. Golling \bigcirc^{57},
M.G.D. Gololo 634g, D. Golubkov 638, J.P. Gombas 6109, A. Gomes 6133a,133b, G. Gomes Da Silva 6144,
A.J. Gomez Delegido 6166, R. Gonçalo 133a, L. Gonella 21, A. Gongadze 152c, F. Gonnella 21,
J.L. Gonski 10146, R.Y. González Andana 1053, S. González de la Hoz 10166, R. Gonzalez Lopez 1094,
C. Gonzalez Renteria 18a, M.V. Gonzalez Rodrigues 149, R. Gonzalez Suarez 164,
S. Gonzalez-Sevilla <sup>57</sup>, L. Goossens <sup>37</sup>, B. Gorini <sup>37</sup>, E. Gorini <sup>71a,71b</sup>, A. Gorišek <sup>95</sup>,
T.C. Gosart 131, A.T. Goshaw 52, M.I. Gostkin 39, S. Goswami 124, C.A. Gottardo 37,
S.A. Gotz 111, M. Gouighri 36b, V. Goumarre 49, A.G. Goussiou 141, N. Govender 34c,
I. Grabowska-Bold 687a, K. Graham 635, E. Gramstad 6128, S. Grancagnolo 671a,71b, C.M. Grant 1,138,
P.M. Gravila (D<sup>28f</sup>, F.G. Gravili (D<sup>71a,71b</sup>, H.M. Gray (D<sup>18a</sup>, M. Greco (D<sup>71a,71b</sup>, M.J. Green (D<sup>1</sup>, C. Grefe (D<sup>25</sup>,
A.S. Grefsrud 17, I.M. Gregor 49, K.T. Greif 162, P. Grenier 146, S.G. Grewe 112, A.A. Grillo 139,
K. Grimm \bigcirc^{32}, S. Grinstein \bigcirc^{13,r}, J.-F. Grivaz \bigcirc^{67}, E. Gross \bigcirc^{172}, J. Grosse-Knetter \bigcirc^{56},
J.C. Grundy 129, L. Guan 10108, J.G.R. Guerrero Rojas 166, G. Guerrieri 1070a,70c, R. Gugel 10102,
```

```
J.A.M. Guhit 10108, A. Guida 1019, E. Guilloton 10170, S. Guindon 1037, F. Guo 1014,114c, J. Guo 1063c,
L. Guo (D<sup>49</sup>, Y. Guo (D<sup>108</sup>, R. Gupta (D<sup>132</sup>, S. Gurbuz (D<sup>25</sup>, S.S. Gurdasani (D<sup>55</sup>, G. Gustavino (D<sup>76a,76b</sup>,
M. Guth 657, P. Gutierrez 6123, L.F. Gutierrez Zagazeta 6131, M. Gutsche 651, C. Gutschow 698,
C. Gwenlan • C.B. Gwilliam • 4, E.S. Haaland • 128, A. Haas • 120, M. Habedank • 49, C. Haber • 18a, H.K. Hadavand • 8, A. Hadef • 51, S. Hadzic • 112, A.I. Hagan • 93, J.J. Hahn • 144,
E.H. Haines (5)98, M. Haleem (5)169, J. Haley (5)124, J.J. Hall (5)142, G.D. Hallewell (5)104, L. Halser (5)20,
K. Hamano (1)168, M. Hamer (1)25, G.N. Hamity (1)53, E.J. Hampshire (1)97, J. Han (1)63b, K. Han (1)63a,
L. Han 114a, L. Han 163a, S. Han 18a, Y.F. Han 158, K. Hanagaki 185, M. Hance 139,
D.A. Hangal (D<sup>42</sup>, H. Hanif (D<sup>145</sup>, M.D. Hank (D<sup>131</sup>, J.B. Hansen (D<sup>43</sup>, P.H. Hansen (D<sup>43</sup>, K. Hara (D<sup>160</sup>),
D. Harada 657, T. Harenberg 6174, S. Harkusha 638, M.L. Harris 6105, Y.T. Harris 6129, J. Harrison 613,
N.M. Harrison (122), P.F. Harrison (170), N.M. Hartman (1112), N.M. Hartmann (1111), R.Z. Hasan (197,137),
Y. Hasegawa 10143, S. Hassan 1017, R. Hauser 10109, C.M. Hawkes 1021, R.J. Hawkings 1037,
Y. Hayashi 10 156, S. Hayashida 10 113, D. Hayden 10 109, C. Hayes 10 108, R.L. Hayes 10 117, C.P. Hays 10 129, J.M. Hays 10 96, H.S. Hayward 10 94, F. He 10 63a, M. He 10 14,114c, Y. He 10 157, Y. He 10 49, Y. He 10 98,
N.B. Heatley 696, V. Hedberg 6100, A.L. Heggelund 128, N.D. Hehir 696,*, C. Heidegger 55,
K.K. Heidegger <sup>[055]</sup>, J. Heilman <sup>[035]</sup>, S. Heim <sup>[049]</sup>, T. Heim <sup>[018a]</sup>, J.G. Heinlein <sup>[0131]</sup>, J.J. Heinrich <sup>[0126]</sup>,
L. Heinrich 112,ab, J. Hejbal 134, A. Held 173, S. Hellesund 17, C.M. Helling 167,
S. Hellman (1948a,48b), R.C.W. Henderson (1933), A.M. Henriques Correia (1947), H. Herde (1948), R.C.W. Henderson (1948a,48b), R.C.W. Henderson (1948a,48b),
Y. Hernández Jiménez 1148, L.M. Herrmann 25, T. Herrmann 51, G. Herten 55, R. Hertenberger 111,
S.J. Hillier \mathbb{D}^{21}, J.R. Hinds \mathbb{D}^{109}, F. Hinterkeuser \mathbb{D}^{25}, M. Hirose \mathbb{D}^{127}, S. Hirose \mathbb{D}^{160},
D. Hirschbuehl (174, T.G. Hitchings (1013), B. Hiti (195, J. Hobbs (1014), R. Hobincu (1028), N. Hod (1017),
M.C. Hodgkinson (D<sup>142</sup>, B.H. Hodkinson (D<sup>129</sup>, A. Hoecker (D<sup>37</sup>, D.D. Hofer (D<sup>108</sup>, J. Hofer (D<sup>49</sup>),
T. Holm (D<sup>25</sup>, M. Holzbock (D<sup>112</sup>, L.B.A.H. Hommels (D<sup>33</sup>, B.P. Honan (D<sup>103</sup>, J.J. Hong (D<sup>69</sup>, J. Hong (D<sup>63c</sup>,
T.M. Hong <sup>132</sup>, B.H. Hooberman <sup>165</sup>, W.H. Hopkins <sup>6</sup>, M.C. Hoppesch <sup>165</sup>, Y. Horii <sup>113</sup>,
S. Hou 151, A.S. Howard 195, J. Howarth 160, J. Hoya 16, M. Hrabovsky 125, A. Hrynevich 164,
T. Hryn'ova 64, P.J. Hsu 666, S.-C. Hsu 6141, T. Hsu 667, M. Hu 618a, Q. Hu 663a, S. Huang 665b,
X. Huang (14,114c), Y. Huang (12, Y. Huang (12), Y. Huang (13), Z. Huang (13), Z. Hubacek (135), M. Huebner (125), F. Huegging (125), T.B. Huffman (129), C.A. Hugli (149), M. Huhtinen (137),
S.K. Huiberts \bigcirc^{17}, R. Hulsken \bigcirc^{106}, N. Huseynov \bigcirc^{12}, J. Huston \bigcirc^{109}, J. Huth \bigcirc^{62}, R. Hyneman \bigcirc^{146},
G. Iacobucci ©<sup>57</sup>, G. Iakovidis ©<sup>30</sup>, L. Iconomidou-Fayard ©<sup>67</sup>, J.P. Iddon ©<sup>37</sup>, P. Iengo ©<sup>73a,73b</sup>,
R. Iguchi (10) 156, Y. Iiyama (10) 156, T. Iizawa (10) 129, Y. Ikegami (10) 85, N. Ilic (10) 158, H. Imam (10) 36a,
M. Ince Lezki ^{\circ} T. Ingebretsen Carlson ^{\circ} 48a,48b, J.M. Inglis ^{\circ} G. Introzzi ^{\circ} 74a,74b, M. Iodice ^{\circ} 78a,
V. Ippolito (19,49), R.K. Irwin (19,49), M. Ishino (19,40), W. Islam (19,49), S. Istin (19,22a,ah),
H. Îto D<sup>171</sup>, R. Iuppa D<sup>79a,79b</sup>, A. Ivina D<sup>172</sup>, J.M. Izen D<sup>46</sup>, V. Izzo D<sup>73a</sup>, P. Jacka D<sup>134</sup>, P. Jackson D<sup>1</sup>,
C.S. Jagfeld 111, G. Jain 159a, P. Jain 49, K. Jakobs 55, T. Jakoubek 172, J. Jamieson 60,
W. Jang 156, M. Javurkova 1015, L. Jeanty 126, J. Jejelava 152a,y, P. Jenni 155,f, C.E. Jessiman 155,
C. Jia<sup>63b</sup>, J. Jia <sup>148</sup>, X. Jia <sup>62</sup>, X. Jia <sup>14,114c</sup>, Z. Jia <sup>114a</sup>, C. Jiang <sup>53</sup>, S. Jiggins <sup>49</sup>,
J. Jimenez Pena <sup>13</sup>, S. Jin <sup>14a</sup>, A. Jinaru <sup>28b</sup>, O. Jinnouchi <sup>157</sup>, P. Johansson <sup>142</sup>, K.A. Johns <sup>7</sup>,
J.W. Johnson (D<sup>139</sup>, D.M. Jones (D<sup>149</sup>, E. Jones (D<sup>49</sup>, P. Jones (D<sup>33</sup>, R.W.L. Jones (D<sup>93</sup>, T.J. Jones (D<sup>94</sup>),
H.L. Joos 656,37, R. Joshi 6122, J. Jovicevic 616, X. Ju 618a, J.J. Junggeburth 6105, T. Junkermann 664a,
A. Juste Rozas <sup>13,r</sup>, M.K. Juzek <sup>88</sup>, S. Kabana <sup>140e</sup>, A. Kaczmarska <sup>88</sup>, M. Kado <sup>112</sup>,
H. Kagan 1012, M. Kagan 10146, A. Kahn 10131, C. Kahra 10102, T. Kaji 10156, E. Kajomovitz 10153,
N. Kakati 172, I. Kalaitzidou 55, C.W. Kalderon 30, N.J. Kang 139, D. Kar 34g, K. Karava 129,
M.J. Kareem (D159b), E. Karentzos (D55), O. Karkout (D117), S.N. Karpov (D39), Z.M. Karpova (D39),
V. Kartvelishvili <sup>©</sup>93, A.N. Karyukhin <sup>©</sup>38, E. Kasimi <sup>©</sup>155, J. Katzy <sup>©</sup>49, S. Kaur <sup>©</sup>35, K. Kawade <sup>©</sup>143,
M.P. Kawale (123), C. Kawamoto (189), T. Kawamoto (163a), E.F. Kay (137), F.I. Kaya (161), S. Kazakos (109),
```

```
V.F. Kazanin (D<sup>38</sup>), Y. Ke (D<sup>148</sup>), J.M. Keaveney (D<sup>34a</sup>), R. Keeler (D<sup>168</sup>), G.V. Kehris (D<sup>62</sup>), J.S. Keller (D<sup>35</sup>),
A.S. Kelly<sup>98</sup>, J.J. Kempster 149, P.D. Kennedy 102, O. Kepka 134, B.P. Kerridge 137, S. Kersten 174,
B.P. Kerševan 695, L. Keszeghova 629a, S. Ketabchi Haghighat 6158, R.A. Khan 6132, A. Khanov 6124,
A.G. Kharlamov (D<sup>38</sup>, T. Kharlamova (D<sup>38</sup>, E.E. Khoda (D<sup>141</sup>, M. Kholodenko (D<sup>38</sup>, T.J. Khoo (D<sup>19</sup>),
G. Khoriauli <sup>169</sup>, J. Khubua <sup>152b</sup>, Y.A.R. Khwaira <sup>130</sup>, B. Kibirige <sup>34g</sup>, D.W. Kim <sup>48a,48b</sup>,
Y.K. Kim <sup>640</sup>, N. Kimura <sup>698</sup>, M.K. Kingston <sup>656</sup>, A. Kirchhoff <sup>656</sup>, C. Kirfel <sup>625</sup>, F. Kirfel <sup>625</sup>,
J. Kirk 137, A.E. Kiryunin 112, C. Kitsaki 110, O. Kivernyk 125, M. Klassen 161, C. Klein 135,
L. Klein 169, M.H. Klein 1645, S.B. Klein 157, U. Klein 1944, P. Klimek 157, A. Klimentov 150,
T. Klioutchnikova \bigcirc^{37}, P. Kluit \bigcirc^{117}, S. Kluth \bigcirc^{112}, E. Kneringer \bigcirc^{80}, T.M. Knight \bigcirc^{158}, A. Knue \bigcirc^{50},
R. Kobayashi <sup>©89</sup>, D. Kobylianskii <sup>©172</sup>, S.F. Koch <sup>©129</sup>, M. Kocian <sup>©146</sup>, P. Kodyš <sup>©136</sup>,
D.M. Koeck <sup>126</sup>, P.T. Koenig <sup>25</sup>, T. Koffas <sup>35</sup>, O. Kolay <sup>51</sup>, I. Koletsou <sup>4</sup>, T. Komarek <sup>125</sup>,
K. Köneke <sup>©55</sup>, A.X.Y. Kong <sup>©1</sup>, T. Kono <sup>©121</sup>, N. Konstantinidis <sup>©98</sup>, P. Kontaxakis <sup>©57</sup>,
B. Konya (D<sup>100</sup>, R. Kopeliansky (D<sup>42</sup>, S. Koperny (D<sup>87a</sup>, K. Korcyl (D<sup>88</sup>, K. Kordas (D<sup>155,d</sup>, A. Korn (D<sup>98</sup>),
S. Korn 656, I. Korolkov 613, N. Korotkova 638, B. Kortman 6117, O. Kortner 6112, S. Kortner 6112,
W.H. Kostecka 118, V.V. Kostyukhin 144, A. Kotsokechagia 138, A. Kotwal 52, A. Koulouris 537,
A. Kourkoumeli-Charalampidi (124a,74b), C. Kourkoumelis (1994), E. Kourlitis (112ab), O. Kovanda (112ab),
R. Kowalewski 10168, W. Kozanecki 10138, A.S. Kozhin 1038, V.A. Kramarenko 1038, G. Kramberger 1095,
P. Kramer 10102, M.W. Krasny 1130, A. Krasznahorkay 1537, A.C. Kraus 1118, J.W. Kraus 1174,
J.A. Kremer <sup>649</sup>, T. Kresse <sup>51</sup>, J. Kretzschmar <sup>694</sup>, K. Kreul <sup>619</sup>, P. Krieger <sup>6158</sup>,
S. Krishnamurthy <sup>105</sup>, M. Krivos <sup>136</sup>, K. Krizka <sup>21</sup>, K. Kroeninger <sup>50</sup>, H. Kroha <sup>112</sup>, J. Kroll <sup>134</sup>,
J. Kroll 131, K.S. Krowpman 109, U. Kruchonak 139, H. Krüger 125, N. Krumnack 2, M.C. Kruse 152,
O. Kuchinskaia \bigcirc^{38}, S. Kuday \bigcirc^{3a}, S. Kuehn \bigcirc^{37}, R. Kuesters \bigcirc^{55}, T. Kuhl \bigcirc^{49}, V. Kukhtin \bigcirc^{39},
Y. Kulchitsky <sup>138</sup>, S. Kuleshov <sup>140d,140b</sup>, M. Kumar <sup>34g</sup>, N. Kumari <sup>49</sup>, P. Kumari <sup>159b</sup>,
A. Kupco 134, T. Kupfer<sup>50</sup>, A. Kupich 38, O. Kuprash 55, H. Kurashige 86, L.L. Kurchaninov 159a,
O. Kurdysh •67, Y.A. Kurochkin •38, A. Kurova •38, M. Kuze •157, A.K. Kvam •105, J. Kvita •125,
T. Kwan 1006, N.G. Kyriacou 1008, L.A.O. Laatu 1004, C. Lacasta 1006, F. Lacava 10076a, 76b,
H. Lacker <sup>19</sup>, D. Lacour <sup>130</sup>, N.N. Lad <sup>98</sup>, E. Ladygin <sup>39</sup>, A. Lafarge <sup>41</sup>, B. Laforge <sup>130</sup>,
T. Lagouri \bigcirc^{175}, F.Z. Lahbabi \bigcirc^{36a}, S. Lai \bigcirc^{56}, J.E. Lambert \bigcirc^{168}, S. Lammers \bigcirc^{69}, W. Lampl \bigcirc^{7}, C. Lampoudis \bigcirc^{155,d}, G. Lamprinoudis ^{102}, A.N. Lancaster \bigcirc^{118}, E. Lançon \bigcirc^{30}, U. Landgraf \bigcirc^{55},
M.P.J. Landon <sup>696</sup>, V.S. Lang <sup>655</sup>, O.K.B. Langrekken <sup>6128</sup>, A.J. Lankford <sup>6162</sup>, F. Lanni <sup>637</sup>,
K. Lantzsch (D<sup>25</sup>, A. Lanza (D<sup>74a</sup>, J.F. Laporte (D<sup>138</sup>, T. Lari (D<sup>72a</sup>, F. Lasagni Manghi (D<sup>24b</sup>,
M. Lassnig (^{\circ})<sup>37</sup>, V. Latonova (^{\circ})<sup>134</sup>, A. Laudrain (^{\circ})<sup>102</sup>, A. Laurier (^{\circ})<sup>153</sup>, S.D. Lawlor (^{\circ})<sup>142</sup>,
Z. Lawrence 10103, R. Lazaridou 770, M. Lazzaroni 1072a,72b, B. Le 103, E.M. Le Boulicaut 1052,
L.T. Le Pottier (18a, B. Leban (124b,24a), A. Lebedev (182), M. LeBlanc (1910), F. Ledroit-Guillon (1961),
S.C. Lee <sup>151</sup>, S. Lee <sup>48a,48b</sup>, T.F. Lee <sup>94</sup>, L.L. Leeuw <sup>34c</sup>, H.P. Lefebvre <sup>97</sup>, M. Lefebvre <sup>168</sup>,
C. Leggett 18a, G. Lehmann Miotto 137, M. Leigh 157, W.A. Leight 10105, W. Leinonen 116,
A. Leisos 155,q, M.A.L. Leite 84c, C.E. Leitgeb 19, R. Leitner 136, K.J.C. Leney 45, T. Lenz 525,
S. Leone ©<sup>75a</sup>, C. Leonidopoulos ©<sup>53</sup>, A. Leopold ©<sup>147</sup>, C. Leroy ©<sup>110</sup>, R. Les ©<sup>109</sup>, C.G. Lester ©<sup>33</sup>,
M. Levchenko (D<sup>38</sup>, J. Levêque (D<sup>4</sup>, L.J. Levinson (D<sup>172</sup>, G. Levrini (D<sup>24b,24a</sup>, M.P. Lewicki (D<sup>88</sup>),
C. Lewis (D<sup>141</sup>, D.J. Lewis (D<sup>4</sup>, A. Li (D<sup>5</sup>, B. Li (D<sup>63b</sup>, C. Li<sup>63a</sup>, C-Q. Li (D<sup>112</sup>, H. Li (D<sup>63a</sup>, H. Li (D<sup>63b</sup>),
H. Li 📵 114a, H. Li 📵 15, H. Li 📵 63b, J. Li 📵 63c, K. Li 📵 141, L. Li 📵 63c, M. Li 📵 14, 114c,
S. Li 63d,63c, T. Li 55, X. Li 6106, Z. Li 6129, Z. Li 6156, Z. Li 614,114c, S. Liang 614,114c, Z. Liang 614,
M. Liberatore 138, B. Liberti 77a, K. Lie 65c, J. Lieber Marin 84e, H. Lien 66, H. Lin 108,
K. Lin (D<sup>109</sup>, R.E. Lindley (D<sup>7</sup>, J.H. Lindon (D<sup>2</sup>, J. Ling (D<sup>62</sup>, E. Lipeles (D<sup>131</sup>, A. Lipniacka (D<sup>17</sup>,
A. Lister 167, J.D. Little 69, B. Liu 14, B.X. Liu 114b, D. Liu 63d,63c, E.H.L. Liu 621, J.B. Liu 63a,
J.K.K. Liu 1033, K. Liu 1063d, K. Liu 1063d, 63c, M. Liu 1063a, M.Y. Liu 1063a, P. Liu 1014, Q. Liu 1063d, 141,63c,
X. Liu 63a, X. Liu 63b, Y. Liu 14b,114c, Y.L. Liu 63b, Y.W. Liu 63a, J. Llorente Merino 145,
```

```
S.L. Lloyd 696, E.M. Lobodzinska 649, P. Loch 67, T. Lohse 619, K. Lohwasser 6142, E. Loiacono 649,
M. Lokajicek (134,*, J.D. Lomas (121, J.D. Long (165, I. Longarini (162, R. Longo (165, R. Longo
I. Lopez Paz 68, A. Lopez Solis 49, N. Lorenzo Martinez 4, A.M. Lory 111, M. Losada 119a,
G. Löschcke Centeno (149), O. Loseva (38), X. Lou (141,114c), A. Lounis (141,114c), A. Lounis (141,114c), A. Loue (141,114c), 
F.L. Lucio Alves 114a, F. Luehring 69, I. Luise 148, O. Lukianchuk 67, O. Lundberg 147,
B. Lund-Jensen 147, N.A. Luongo 6, M.S. Lutz 37, A.B. Lux 26, D. Lynn 30, R. Lysak 134,
E. Lytken 100, V. Lyubushkin 1039, T. Lyubushkina 1039, M.M. Lyukova 10148, M.Firdaus M. Soberi 1053,
H. Ma 🔘 30, K. Ma 🔘 63a, L.L. Ma 🔘 63b, W. Ma 🔘 63a, Y. Ma 🔘 124, J.C. MacDonald 🔘 102,
P.C. Machado De Abreu Farias 684e, R. Madar 641, T. Madula 698, J. Maeda 686, T. Maeno 630,
H. Maguire 142, V. Maiboroda 138, A. Maio 133a,133b,133d, K. Maj 87a, O. Majersky 49,
S. Majewski 126, N. Makovec 167, V. Maksimovic 16, B. Malaescu 130, Pa. Malecki 188,
V.P. Maleev <sup>©38</sup>, F. Malek <sup>©61,m</sup>, M. Mali <sup>©95</sup>, D. Malito <sup>©97</sup>, U. Mallik <sup>©81</sup>, S. Maltezos <sup>10</sup>,
S. Malyukov<sup>39</sup>, J. Mamuzic <sup>13</sup>, G. Mancini <sup>54</sup>, M.N. Mancini <sup>27</sup>, G. Manco <sup>74a,74b</sup>,
J.P. Mandalia 696, S.S. Mandarry 6149, I. Mandić 695, L. Manhaes de Andrade Filho 684a,
I.M. Maniatis (D<sup>172</sup>, J. Manjarres Ramos (D<sup>91</sup>, D.C. Mankad (D<sup>172</sup>, A. Mann (D<sup>111</sup>, S. Manzoni (D<sup>37</sup>),
L. Mao 663c, X. Mapekula 534c, A. Marantis 5155,q, G. Marchiori 5, M. Marcisovsky 5134,
C. Marcon (D<sup>72a</sup>, M. Marinescu (D<sup>21</sup>, S. Marium (D<sup>49</sup>, M. Marjanovic (D<sup>123</sup>, A. Markhoos (D<sup>55</sup>),
M. Markovitch 67, E.J. Marshall 693, Z. Marshall 618a, S. Marti-Garcia 6166, J. Martin 698,
T.A. Martin (D<sup>137</sup>, V.J. Martin (D<sup>53</sup>, B. Martin dit Latour (D<sup>17</sup>, L. Martinelli (D<sup>76a,76b</sup>, M. Martinez (D<sup>13,r</sup>,
P. Martinez Agullo (166), V.I. Martinez Outschoorn (1010), P. Martinez Suarez (1013), S. Martin-Haugh (10137),
G. Martinovicova 136, V.S. Martoiu 28b, A.C. Martyniuk 98, A. Marzin 37, D. Mascione 79a,79b,
L. Masetti 10102, T. Mashimo 10156, J. Masik 10103, A.L. Maslennikov 1038, P. Massarotti 1073a,73b,
P. Mastrandrea (D<sup>75a,75b</sup>, A. Mastroberardino (D<sup>44b,44a</sup>, T. Masubuchi (D<sup>156</sup>, T. Mathisen (D<sup>164</sup>),
J. Matousek 136, N. Matsuzawa 156, J. Maurer 28b, A.J. Maury 67, B. Maček 69, D.A. Maximov 638,
A.E. May 103, R. Mazini 151, I. Maznas 118, M. Mazza 109, S.M. Mazza 1019, E. Mazzeo 172a,72b,
C. Mc Ginn 630, J.P. Mc Gowan 6168, S.P. Mc Kee 6108, C.C. McCracken 6167, E.F. McDonald 6107,
A.E. McDougall \bigcirc^{117}, J.A. Mcfayden \bigcirc^{149}, R.P. McGovern \bigcirc^{131}, R.P. Mckenzie \bigcirc^{34g}, T.C. Mclachlan \bigcirc^{49}, D.J. Mclaughlin \bigcirc^{98}, S.J. McMahon \bigcirc^{137}, C.M. Mcpartland \bigcirc^{94},
R.A. McPherson 168, S. Mehlhase 111, A. Mehta 194, D. Melini 166, B.R. Mellado Garcia 134g,
A.H. Melo © 56, F. Meloni © 49, A.M. Mendes Jacques Da Costa © 103, H.Y. Meng © 158, L. Meng © 93,
S. Menke (112), M. Mentink (137), E. Meoni (144),44a, G. Mercado (118), S. Merianos (155),
C. Merlassino (b<sup>70a,70c</sup>), L. Merola (b<sup>73a,73b</sup>), C. Meroni (b<sup>72a,72b</sup>), J. Metcalfe (b<sup>6</sup>), A.S. Mete (b<sup>6</sup>), E. Meuser (b<sup>102</sup>), C. Meyer (b<sup>69</sup>), J-P. Meyer (b<sup>138</sup>), R.P. Middleton (b<sup>137</sup>), L. Mijović (b<sup>53</sup>),
G. Mikenberg (D<sup>172</sup>, M. Mikestikova (D<sup>134</sup>, M. Mikuž (D<sup>95</sup>, H. Mildner (D<sup>102</sup>, A. Milic (D<sup>37</sup>,
D.W. Miller (D40, E.H. Miller (D146, L.S. Miller (D35, A. Milov (D172, D.A. Milstead (48a,48b), T. Min (114a),
A.A. Minaenko (D<sup>38</sup>, I.A. Minashvili (D<sup>152b</sup>, L. Mince (D<sup>60</sup>, A.I. Mincer (D<sup>120</sup>, B. Mindur (D<sup>87a</sup>),
M. Mineev (^{39}, Y. Mino (^{89}, L.M. Mir (^{13}, M. Miralles Lopez (^{60}, M. Mironova (^{18a}, A. Mishima)
M.C. Missio (116), A. Mitra (170), V.A. Mitsou (166), Y. Mitsumori (113), O. Miu (158),
P.S. Miyagawa 696, T. Mkrtchyan 64a, M. Mlinarevic 698, T. Mlinarevic 698, M. Mlynarikova 637,
S. Mobius ©<sup>20</sup>, P. Mogg ©<sup>111</sup>, M.H. Mohamed Farook ©<sup>115</sup>, A.F. Mohammed ©<sup>14,114c</sup>, S. Mohapatra ©<sup>42</sup>,
G. Mokgatitswane <sup>©34g</sup>, L. Moleri <sup>©172</sup>, B. Mondal <sup>©144</sup>, S. Mondal <sup>©135</sup>, K. Mönig <sup>©49</sup>,
E. Monnier © 104, L. Monsonis Romero 166, J. Montejo Berlingen © 13, M. Montella © 122,
F. Montereali <sup>1078a,78b</sup>, F. Monticelli <sup>1092</sup>, S. Monzani <sup>1070a,70c</sup>, N. Morange <sup>1067</sup>,
A.L. Moreira De Carvalho <sup>649</sup>, M. Moreno Llácer <sup>6166</sup>, C. Moreno Martinez <sup>657</sup>, P. Morettini <sup>658b</sup>,
S. Morgenstern \bigcirc^{37}, M. Morii \bigcirc^{62}, M. Morinaga \bigcirc^{156}, F. Morodei \bigcirc^{76a,76b}, L. Morvaj \bigcirc^{37},
P. Moschovakos <sup>©37</sup>, B. Moser <sup>©37</sup>, M. Mosidze <sup>©152b</sup>, T. Moskalets <sup>©45</sup>, P. Moskvitina <sup>©116</sup>,
```

```
J. Moss <sup>©32,j</sup>, P. Moszkowicz <sup>©87a</sup>, A. Moussa <sup>©36d</sup>, E.J.W. Moyse <sup>©105</sup>, O. Mtintsilana <sup>©34g</sup>,
S. Muanza 10104, J. Mueller 132, D. Muenstermann 1093, R. Müller 1020, G.A. Mullier 1014,
A.J. Mullin<sup>33</sup>, J.J. Mullin<sup>131</sup>, D.P. Mungo <sup>158</sup>, D. Munoz Perez <sup>166</sup>, F.J. Munoz Sanchez <sup>103</sup>,
M. Murin (10) 103, W.J. Murray (10) 170,137, M. Muškinja (10) 55, C. Mwewa (10) 30, A.G. Myagkov (10) 38,a,
A.J. Myers <sup>68</sup>, G. Myers <sup>6108</sup>, M. Myska <sup>6135</sup>, B.P. Nachman <sup>618a</sup>, O. Nackenhorst <sup>650</sup>, K. Nagai <sup>6129</sup>,
K. Nagano 685, J.L. Nagle 630, af, E. Nagy 6104, A.M. Nairz 637, Y. Nakahama 685, K. Nakamura 685,
K. Nakkalil <sup>©5</sup>, H. Nanjo <sup>©127</sup>, E.A. Narayanan <sup>©115</sup>, I. Naryshkin <sup>©38</sup>, L. Nasella <sup>©72a,72b</sup>,
M. Naseri (D35, S. Nasri (D119b), C. Nass (D25, G. Navarro (D23a), J. Navarro-Gonzalez (D166), R. Nayak (D154),
A. Nayaz 1919, P.Y. Nechaeva 1938, S. Nechaeva 1924b,24a, F. Nechansky 1949, L. Nedic 1919, T.J. Neep 1921,
A. Negri (D<sup>74a,74b</sup>, M. Negrini (D<sup>24b</sup>, C. Nellist (D<sup>117</sup>, C. Nelson (D<sup>106</sup>, K. Nelson (D<sup>108</sup>, S. Nemecek (D<sup>134</sup>,
M. Nessi ©<sup>37,g</sup>, M.S. Neubauer ©<sup>165</sup>, F. Neuhaus ©<sup>102</sup>, J. Neundorf ©<sup>49</sup>, P.R. Newman ©<sup>21</sup>,
C.W. Ng 6132, Y.W.Y. Ng 649, B. Ngair 6119a, H.D.N. Nguyen 6110, R.B. Nickerson 6129,
R. Nicolaidou 138, J. Nielsen 139, M. Niemeyer 56, J. Niermann 56, N. Nikiforou 37,
V. Nikolaenko (D<sup>38</sup>,a, I. Nikolic-Audit (D<sup>130</sup>, K. Nikolopoulos (D<sup>21</sup>, P. Nilsson (D<sup>30</sup>, I. Ninca (D<sup>49</sup>),
G. Ninio 6154, A. Nisati 676a, N. Nishu 62, R. Nisius 6112, J-E. Nitschke 651, E.K. Nkadimeng 634g,
T. Nobe (156), T. Nommensen (150), M.B. Norfolk (142), B.J. Norman (153), M. Noury (153), J. Novak (159),
T. Novak (1095), L. Novotny (1150), R. Novotny (1151), L. Nozka (1125), K. Ntekas (1162),
N.M.J. Nunes De Moura Junior 684b, J. Ocariz 6130, A. Ochi 86, I. Ochoa 133a, S. Oerdek 649,s,
J.T. Offermann (D40), A. Ogrodnik (D136), A. Oh (D103), C.C. Ohm (D147), H. Oide (D85), R. Oishi (D156),
M.L. Ojeda <sup>649</sup>, Y. Okumura <sup>6156</sup>, L.F. Oleiro Seabra <sup>6133a</sup>, I. Oleksiyuk <sup>657</sup>, S.A. Olivares Pino <sup>6140d</sup>,
G. Oliveira Correa (D13), D. Oliveira Damazio (D30), D. Oliveira Goncalves (D84a), J.L. Oliver (D162),
Ö.O. Öncel 655, A.P. O'Neill 620, A. Onofre 6133a,133e, P.U.E. Onyisi 611, M.J. Oreglia 640,
G.E. Orellana (1992), D. Orestano (1978a,78b), N. Orlando (1913), R.S. Orr (19158), L.M. Osojnak (19131), R. Ospanov (1963a), G. Otero y Garzon (1931), H. Otono (1990), P.S. Ott (1964a), G.J. Ottino (1918a), M. Ouchrif (1936d),
F. Ould-Saada <sup>128</sup>, T. Ovsiannikova <sup>141</sup>, M. Owen <sup>60</sup>, R.E. Owen <sup>137</sup>, V.E. Ozcan <sup>22a</sup>,
F. Ozturk <sup>688</sup>, N. Ozturk <sup>68</sup>, S. Ozturk <sup>683</sup>, H.A. Pacey <sup>6129</sup>, A. Pacheco Pages <sup>613</sup>,
C. Padilla Aranda 13, G. Padovano 76a,76b, S. Pagan Griso 18a, G. Palacino 69, A. Palazzo 71a,71b,
J. Pampel <sup>25</sup>, J. Pan <sup>175</sup>, T. Pan <sup>65a</sup>, D.K. Panchal <sup>11</sup>, C.E. Pandini <sup>117</sup>, J.G. Panduro Vazquez <sup>137</sup>,
H.D. Pandya 101, H. Pang 1015, P. Pani 1049, G. Panizzo 1070a,70c, L. Panwar 10130, L. Paolozzi 1057,
S. Parajuli \mathbb{D}^{165}, A. Paramonov \mathbb{D}^{6}, C. Paraskevopoulos \mathbb{D}^{54}, D. Paredes Hernandez \mathbb{D}^{65b},
A. Pareti (D<sup>74a,74b</sup>, K.R. Park (D<sup>42</sup>, T.H. Park (D<sup>158</sup>, M.A. Parker (D<sup>33</sup>, F. Parodi (D<sup>58b,58a</sup>, E.W. Parrish (D<sup>118</sup>,
V.A. Parrish <sup>653</sup>, J.A. Parsons <sup>642</sup>, U. Parzefall <sup>655</sup>, B. Pascual Dias <sup>6110</sup>, L. Pascual Dominguez <sup>6101</sup>,
E. Pasqualucci ^{10}76a, S. Passaggio ^{10}58b, F. Pastore ^{10}97, P. Patel ^{10}88, U.M. Patel ^{10}52, J.R. Pater ^{10}103,
T. Pauly ^{\odot}<sup>37</sup>, C.I. Pazos ^{\odot}<sup>161</sup>, J. Pearkes ^{\odot}<sup>146</sup>, M. Pedersen ^{\odot}<sup>128</sup>, R. Pedro ^{\odot}<sup>133a</sup>, S.V. Peleganchuk ^{\odot}<sup>38</sup>,
O. Penc (D<sup>37</sup>, E.A. Pender (D<sup>53</sup>, G.D. Penn (D<sup>175</sup>, K.E. Penski (D<sup>111</sup>, M. Penzin (D<sup>38</sup>, B.S. Peralva (D<sup>84d</sup>),
A.P. Pereira Peixoto 141, L. Pereira Sanchez 146, D.V. Perepelitsa 30,af, G. Perera 155,
E. Perez Codina (D<sup>159a</sup>, M. Perganti (D<sup>10</sup>, H. Pernegger (D<sup>37</sup>, S. Perrella (D<sup>76a,76b</sup>, O. Perrin (D<sup>41</sup>).
K. Peters \bigcirc^{49}, R.F.Y. Peters \bigcirc^{103}, B.A. Petersen \bigcirc^{37}, T.C. Petersen \bigcirc^{43}, E. Petit \bigcirc^{104}, V. Petousis \bigcirc^{135},
C. Petridou 155,d, T. Petru 136, A. Petrukhin 144, M. Pettee 18a, A. Petukhov 18a, K. Petuk
R. Pezoa 6140f, L. Pezzotti 637, G. Pezzullo 6175, T.M. Pham 6173, T. Pham 6107, P.W. Phillips 6137,
G. Piacquadio 148, E. Pianori 18a, F. Piazza 126, R. Piegaia 131, D. Pietreanu 128b,
A.D. Pilkington 103, M. Pinamonti 170a,70c, J.L. Pinfold 2, B.C. Pinheiro Pereira 133a,
A.E. Pinto Pinoargote 138,138, L. Pintucci 70a,70c, K.M. Piper 149, A. Pirttikoski 57, D.A. Pizzi 535,
L. Pizzimento 65b, A. Pizzini 617, M.-A. Pleier 630, V. Pleskot 6136, E. Plotnikova 9, G. Poddar 696,
R. Poettgen 100, L. Poggioli 130, I. Pokharel 56, S. Polacek 136, G. Polesello 74a,
A. Poley (145,159a), A. Polini (124b), C.S. Pollard (170), Z.B. Pollock (122), E. Pompa Pacchi (176a,76b),
N.I. Pond (5)98, D. Ponomarenko (5)116, L. Pontecorvo (5)37, S. Popa (5)28a, G.A. Popeneciu (5)28d,
```

```
A. Poreba 637, D.M. Portillo Quintero 6159a, S. Pospisil 6135, M.A. Postill 6142, P. Postolache 628c,
K. Potamianos © 170, P.A. Potepa © 87a, I.N. Potrap © 39, C.J. Potter © 33, H. Potti © 150, J. Poveda © 166,
M.E. Pozo Astigarraga <sup>1037</sup>, A. Prades Ibanez <sup>166</sup>, J. Pretel <sup>165</sup>, D. Price <sup>103</sup>, M. Primavera <sup>171</sup>,
M.A. Principe Martin (1010), R. Privara (10125), T. Procter (1060), M.L. Proffitt (10141), N. Proklova (10131),
K. Prokofiev 65c, G. Proto 112, J. Proudfoot 6, M. Przybycien 87a, W.W. Przygoda 87b,
A. Psallidas (D47, J.E. Puddefoot (D142, D. Pudzha (D38, D. Pyatiizbyantseva (D38, J. Qian (D108,
D. Qichen 10103, Y. Qin 1013, T. Qiu 1053, A. Quadt 1056, M. Queitsch-Maitland 10103, G. Quetant 1057,
R.P. Quinn 6167, G. Rabanal Bolanos 662, D. Rafanoharana 655, F. Raffaeli 677a,77b, F. Ragusa 672a,72b,
J.L. Rainbolt \mathbb{D}^{40}, J.A. Raine \mathbb{D}^{57}, S. Rajagopalan \mathbb{D}^{30}, E. Ramakoti \mathbb{D}^{38}, I.A. Ramirez-Berend \mathbb{D}^{35},
K. Ran (D<sup>49</sup>,114c), N.P. Rapheeha (D<sup>34g</sup>), H. Rasheed (D<sup>28b</sup>), V. Raskina (D<sup>130</sup>), D.F. Rassloff (D<sup>64a</sup>),
A. Rastogi 18a, S. Rave 1012, S. Ravera 158b,58a, B. Ravina 156, I. Ravinovich 172, M. Raymond 157,
A.L. Read © 128, N.P. Readioff © 142, D.M. Rebuzzi © 74a,74b, G. Redlinger © 30, A.S. Reed © 112,
K. Reeves \bigcirc^{27}, J.A. Reidelsturz \bigcirc^{174}, D. Reikher \bigcirc^{154}, A. Rej \bigcirc^{50}, C. Rembser \bigcirc^{37}, M. Renda \bigcirc^{28b},
M.B. Rendel<sup>112</sup>, F. Renner <sup>649</sup>, A.G. Rennie <sup>6162</sup>, A.L. Rescia <sup>649</sup>, S. Resconi <sup>672a</sup>,
M. Ressegotti 658b,58a, S. Rettie 637, J.G. Reyes Rivera 6109, E. Reynolds 618a, O.L. Rezanova 638,
P. Reznicek (136), H. Riani (136), N. Ribaric (193), E. Ricci (193), R. Richter (1948), R. Richter (1948), S. Richter (1948), R. Ricci (1948),
E. Richter-Was <sup>©87b</sup>, M. Ridel <sup>©130</sup>, S. Ridouani <sup>©36d</sup>, P. Rieck <sup>©120</sup>, P. Riedler <sup>©37</sup>, E.M. Riefel <sup>©48a,48b</sup>,
J.O. Rieger <sup>117</sup>, M. Rijssenbeek <sup>148</sup>, M. Rimoldi <sup>37</sup>, L. Rinaldi <sup>24b,24a</sup>, P. Rincke <sup>56,164</sup>,
T.T. Rinn (D<sup>30</sup>), M.P. Rinnagel (D<sup>111</sup>), G. Ripellino (D<sup>164</sup>), I. Riu (D<sup>13</sup>), J.C. Rivera Vergara (D<sup>168</sup>),
F. Rizatdinova 124, E. Rizvi 96, B.R. Roberts 18a, S.H. Robertson 106, V. D. Robinson 33,
C.M. Robles Gajardo <sup>140f</sup>, M. Robles Manzano <sup>102</sup>, A. Robson <sup>106</sup>, A. Rocchi <sup>177a,77b</sup>, C. Roda <sup>175a,75b</sup>,
S. Rodriguez Bosca (D<sup>37</sup>, Y. Rodriguez Garcia (D<sup>23a</sup>, A. Rodriguez Rodriguez (D<sup>55</sup>),
A.M. Rodríguez Vera 118, S. Roe<sup>37</sup>, J.T. Roemer 162, A.R. Roepe-Gier 139, J. Roggel 174,
O. Røhne 128, R.A. Rojas 105, C.P.A. Roland 130, J. Roloff 130, A. Romaniouk 138,
E. Romano (D<sup>74a,74b</sup>, M. Romano (D<sup>24b</sup>, A.C. Romero Hernandez (D<sup>165</sup>, N. Rompotis (D<sup>94</sup>, L. Roos (D<sup>130</sup>),
S. Rosati (D<sup>76a</sup>, B.J. Rosser (D<sup>40</sup>, E. Rossi (D<sup>129</sup>, E. Rossi (D<sup>73a,73b</sup>, L.P. Rossi (D<sup>62</sup>, L. Rossini (D<sup>55</sup>),
R. Rosten 122, M. Rotaru 28b, B. Rottler 55, C. Rougier 91, D. Rousseau 67, D. Rousso 49,
A. Roy 165, S. Roy-Garand 158, A. Rozanov 1614, Z.M.A. Rozario 160, Y. Rozen 153,
A. Rubio Jimenez 166, A.J. Ruby 194, V.H. Ruelas Rivera 199, T.A. Ruggeri 19, A. Ruggiero 129,
A. Ruiz-Martinez 166, A. Rummler 37, Z. Rurikova 55, N.A. Rusakovich 39, H.L. Russell 168,
G. Russo (^{5}6a,76b, J.P. Rutherfoord (^{5}7, S. Rutherford Colmenares (^{5}3, M. Rybar (^{5}136, E.B. Rye (^{5}128,
A. Ryzhov <sup>645</sup>, J.A. Sabater Iglesias <sup>657</sup>, P. Sabatini <sup>6166</sup>, H.F-W. Sadrozinski <sup>6139</sup>,
F. Safai Tehrani \mathbb{D}^{76a}, B. Safarzadeh Samani \mathbb{D}^{137}, S. Saha \mathbb{D}^1, M. Sahinsoy \mathbb{D}^{112}, A. Saibel \mathbb{D}^{166},
M. Saimpert (1)138, M. Saito (1)156, T. Saito (1)156, A. Sala (1)172a,72b, D. Salamani (1)37, A. Salnikov (1)146,
J. Salt 6166, A. Salvador Salas 6154, D. Salvatore 6146,44a, F. Salvatore 6149, A. Salzburger 6137,
D. Sammel <sup>D55</sup>, E. Sampson <sup>D93</sup>, D. Sampsonidis <sup>D155,d</sup>, D. Sampsonidou <sup>D126</sup>, J. Sánchez <sup>D166</sup>,
V. Sanchez Sebastian 166, H. Sandaker 128, C.O. Sander 49, J.A. Sandesara 1015, M. Sandhoff 174,
C. Sandoval (D<sup>23b</sup>, L. Sanfilippo (D<sup>64a</sup>, D.P.C. Sankey (D<sup>137</sup>, T. Sano (D<sup>89</sup>, A. Sansoni (D<sup>54</sup>, L. Santi (D<sup>37,76b</sup>, C. Santoni (D<sup>41</sup>, H. Santos (D<sup>133a,133b</sup>, A. Santra (D<sup>172</sup>, E. Sanzani (D<sup>24b,24a</sup>, K.A. Saoucha (D<sup>163</sup>,
J.G. Saraiva 133a,133d, J. Sardain 7, O. Sasaki 85, K. Sato 160, C. Sauer 4b, E. Sauvan 4,
P. Savard 158,ad, R. Sawada 156, C. Sawyer 137, L. Sawyer 199, C. Sbarra 24b, A. Sbrizzi 24b,24a,
T. Scanlon (D98, J. Schaarschmidt (D141, U. Schäfer (D102, A.C. Schaffer (D67,45, D. Schaile (D111),
R.D. Schamberger • 148, C. Scharf • 19, M.M. Schefer • 20, V.A. Schegelsky • 38, D. Scheirich • 136, M. Schernau • 162, C. Scheulen • 56, C. Schiavi • 58b,58a, M. Schioppa • 44b,44a, B. Schlag • 146,1,
K.E. Schleicher <sup>55</sup>, S. Schlenker <sup>37</sup>, J. Schmeing <sup>174</sup>, M.A. Schmidt <sup>174</sup>, K. Schmieden <sup>102</sup>,
C. Schmitt \mathbb{D}^{102}, N. Schmitt \mathbb{D}^{102}, S. Schmitt \mathbb{D}^{49}, L. Schoeffel \mathbb{D}^{138}, A. Schoening \mathbb{D}^{64b},
P.G. Scholer <sup>©35</sup>, E. Schopf <sup>©129</sup>, M. Schott <sup>©25</sup>, J. Schovancova <sup>©37</sup>, S. Schramm <sup>©57</sup>, T. Schroer <sup>©57</sup>,
```

```
H-C. Schultz-Coulon 64a, M. Schumacher 55, B.A. Schumm 139, Ph. Schune 138, A.J. Schuy 141,
H.R. Schwartz (139), A. Schwartzman (146), T.A. Schwarz (108), Ph. Schwemling (138),
R. Schwienhorst 109, F.G. Sciacca 20, A. Sciandra 30, G. Sciolla 27, F. Scuri 75a,
C.D. Sebastiani \mathbb{D}^{94}, K. Sedlaczek \mathbb{D}^{118}, S.C. Seidel \mathbb{D}^{115}, A. Seiden \mathbb{D}^{139}, B.D. Seidlitz \mathbb{D}^{42}, C. Seitz \mathbb{D}^{49},
J.M. Seixas 684b, G. Sekhniaidze 673a, L. Selem 61, N. Semprini-Cesari 624b,24a, D. Sengupta 57,
V. Senthilkumar <sup>166</sup>, L. Serin <sup>67</sup>, M. Sessa <sup>77a,77b</sup>, H. Severini <sup>123</sup>, F. Sforza <sup>58b,58a</sup>, A. Sfyrla <sup>57</sup>,
Q. Sha 14, E. Shabalina 56, A.H. Shah 33, R. Shaheen 147, J.D. Shahinian 131,
D. Shaked Renous © 172, L.Y. Shan © 14, M. Shapiro © 18a, A. Sharma © 37, A.S. Sharma © 167,
P. Sharma (D81, P.B. Shatalov (D38, K. Shaw (D149, S.M. Shaw (D103, Q. Shen (D63c,5, D.J. Sheppard (D145,
P. Sherwood 698, L. Shi 698, X. Shi 614, C.O. Shimmin 6175, J.D. Shinner 697, I.P.J. Shipsey 6129,
S. Shirabe <sup>190</sup>, M. Shiyakova <sup>139,t</sup>, M.J. Shochet <sup>140</sup>, J. Shojaii <sup>107</sup>, D.R. Shope <sup>128</sup>, B. Shrestha <sup>123</sup>,
S. Shrestha © 122,ag, M.J. Shroff © 168, P. Sicho © 134, A.M. Sickles © 165, E. Sideras Haddad © 34g,
A.C. Sidley 117, A. Sidoti 24b, F. Siegert 51, Dj. Sijacki 16, F. Sili 92, J.M. Silva 53,
I. Silva Ferreira <sup>684b</sup>, M.V. Silva Oliveira <sup>30</sup>, S.B. Silverstein <sup>48a</sup>, S. Simion<sup>67</sup>, R. Simoniello <sup>37</sup>,
E.L. Simpson 100, H. Simpson 149, L.R. Simpson 100, N.D. Simpson 100, S. Simsek 183,
S. Sindhu  $\int_{0}^{56}$, P. Sinervo  $\int_{0}^{158}$, S. Singh  $\int_{0}^{158}$, S. Sinha  $\int_{0}^{49}$, S. Sinha  $\int_{0}^{103}$, M. Sioli  $\int_{0}^{24b,24a}$, I. Siral  $\int_{0}^{37}$,
E. Sitnikova (549, J. Sjölin (548a,48b), A. Skaf (556, E. Skorda (521, P. Skubic (5123, M. Slawinska (588,
V. Smakhtin<sup>172</sup>, B.H. Smart <sup>137</sup>, S.Yu. Smirnov <sup>38</sup>, Y. Smirnov <sup>38</sup>, L.N. Smirnov <sup>38</sup>, a,
O. Smirnova 100, A.C. Smith 162, D.R. Smith 162, E.A. Smith 1640, H.A. Smith 10129, J.L. Smith 10103,
R. Smith<sup>146</sup>, M. Smizanska <sup>193</sup>, K. Smolek <sup>135</sup>, A.A. Snesarev <sup>38</sup>, S.R. Snider <sup>158</sup>, H.L. Snoek <sup>117</sup>,
S. Snyder \mathbb{D}^{30}, R. Sobie \mathbb{D}^{168,v}, A. Soffer \mathbb{D}^{154}, C.A. Solans Sanchez \mathbb{D}^{37}, E.Yu. Soldatov \mathbb{D}^{38},
U. Soldevila 6, A.A. Solodkov 6, S. Solomon 27, A. Soloshenko 39, K. Solovieva 55,
O.V. Solovyanov ^{\circ}<sup>41</sup>, P. Sommer ^{\circ}<sup>37</sup>, A. Sonay ^{\circ}<sup>13</sup>, W.Y. Song ^{\circ}<sup>159b</sup>, A. Sopczak ^{\circ}<sup>135</sup>, A.L. Sopio ^{\circ}<sup>98</sup>, F. Sopkova ^{\circ}<sup>29b</sup>, J.D. Sorenson ^{\circ}<sup>115</sup>, I.R. Sotarriva Alvarez ^{\circ}<sup>157</sup>, V. Sothilingam ^{64a},
O.J. Soto Sandoval 140c,140b, S. Sottocornola 69, R. Soualah 163, Z. Soumaimi 36e, D. South 49,
N. Soybelman ^{\odot 172}, S. Spagnolo ^{\odot 71a,71b}, M. Spalla ^{\odot 112}, D. Sperlich ^{\odot 55}, G. Spigo ^{\odot 37}, S. Spinali ^{\odot 93},
D.P. Spiteri 60, M. Spousta 136, E.J. Staats 35, R. Stamen 64a, A. Stampekis 21, M. Standke 25,
E. Stanecka  <sup>688</sup>, W. Stanek-Maslouska <sup>649</sup>, M.V. Stange <sup>651</sup>, B. Stanislaus <sup>618a</sup>, M.M. Stanitzki <sup>649</sup>,
B. Stapf \mathbb{D}^{49}, E.A. Starchenko \mathbb{D}^{38}, G.H. Stark \mathbb{D}^{139}, J. Stark \mathbb{D}^{91}, P. Staroba \mathbb{D}^{134}, P. Starovoitov \mathbb{D}^{64a},
S. Stärz 10106, R. Staszewski 1088, G. Stavropoulos 1047, J. Steentoft 10164, P. Steinberg 1030,
B. Stelzer © 145,159a, H.J. Stelzer © 132, O. Stelzer-Chilton © 159a, H. Stenzel © 59, T.J. Stevenson © 149,
G.A. Stewart <sup>37</sup>, J.R. Stewart <sup>124</sup>, M.C. Stockton <sup>37</sup>, G. Stoicea <sup>28b</sup>, M. Stolarski <sup>133a</sup>,
S. Stonjek 112, A. Straessner 51, J. Strandberg 147, S. Strandberg 48a,48b, M. Stratmann 174,
M. Strauss (D<sup>123</sup>, T. Strebler (D<sup>104</sup>, P. Strizenec (D<sup>29b</sup>, R. Ströhmer (D<sup>169</sup>, D.M. Strom (D<sup>126</sup>),
R. Stroynowski \mathbb{D}^{45}, A. Strubig \mathbb{D}^{48a,48b}, S.A. Stucci \mathbb{D}^{30}, B. Stugu \mathbb{D}^{17}, J. Stupak \mathbb{D}^{123}, N.A. Styles \mathbb{D}^{49},
D. Su 146, S. Su 163a, W. Su 163d, X. Su 163a, D. Suchy 1529a, K. Sugizaki 1515, V.V. Sulin 1538,
M.J. Sullivan (D<sup>94</sup>, D.M.S. Sultan (D<sup>129</sup>, L. Sultanaliyeva (D<sup>38</sup>, S. Sultansoy (D<sup>3b</sup>, T. Sumida (D<sup>89</sup>),
S. Sun 173, O. Sunneborn Gudnadottir 164, N. Sur 1014, M.R. Sutton 149, H. Suzuki 160,
M. Svatos (D<sup>134</sup>, M. Swiatlowski (D<sup>159a</sup>, T. Swirski (D<sup>169</sup>, I. Sykora (D<sup>29a</sup>, M. Sykora (D<sup>136</sup>, T. Sykora (D<sup>136</sup>),
D. Ta 10102, K. Tackmann 1049,s, A. Taffard 10162, R. Tafirout 10159a, J.S. Tafoya Vargas 1067, Y. Takubo 1085,
M. Talby (10<sup>104</sup>, A.A. Talyshev (10<sup>38</sup>, K.C. Tam (10<sup>65b</sup>, N.M. Tamir<sup>154</sup>, A. Tanaka (10<sup>156</sup>, J. Tanaka (10<sup>156</sup>,
R. Tanaka 667, M. Tanasini 6148, Z. Tao 6167, S. Tapia Araya 6140f, S. Tapprogge 6102,
A. Tarek Abouelfadl Mohamed (D<sup>109</sup>, S. Tarem (D<sup>153</sup>, K. Tariq (D<sup>14</sup>, G. Tarna (D<sup>28b</sup>, G.F. Tartarelli (D<sup>72a</sup>,
M.J. Tartarin (D91), P. Tas (D136), M. Tasevsky (D134), E. Tassi (D44b,44a), A.C. Tate (D165), G. Tateno (D156),
Y. Tayalati 636e,u, G.N. Taylor 6107, W. Taylor 6159b, R. Teixeira De Lima 6146, P. Teixeira-Dias 697,
J.J. Teoh 158, K. Terashi 156, J. Terron 10101, S. Terzo 1513, M. Testa 154, R.J. Teuscher 158, v,
A. Thaler <sup>1080</sup>, O. Theiner <sup>1057</sup>, N. Themistokleous <sup>1053</sup>, T. Theveneaux-Pelzer <sup>1014</sup>, O. Thielmann <sup>10174</sup>,
```

```
D.W. Thomas <sup>97</sup>, J.P. Thomas <sup>121</sup>, E.A. Thompson <sup>18a</sup>, P.D. Thompson <sup>121</sup>, E. Thomson <sup>131</sup>,
R.E. Thornberry (D<sup>45</sup>, C. Tian (D<sup>63a</sup>, Y. Tian (D<sup>56</sup>, V. Tikhomirov (D<sup>38</sup>, A, Yu.A. Tikhonov (D<sup>38</sup>),
S. Timoshenko<sup>38</sup>, D. Timoshyn <sup>136</sup>, E.X.L. Ting <sup>1</sup>, P. Tipton <sup>175</sup>, A. Tishelman-Charny <sup>30</sup>,
S.H. Tlou •34g, K. Todome •157, S. Todorova-Nova •136, S. Todt<sup>51</sup>, L. Toffolin •70a,70c, M. Togawa •85,
J. Tojo (1900), S. Tokár (1902), K. Tokushuku (1908), O. Toldaiev (1909), R. Tombs (1903), M. Tomoto (1908), 113,
L. Tompkins 146,1, K.W. Topolnicki 87b, E. Torrence 126, H. Torres 91, E. Torró Pastor 166,
M. Toscani (D<sup>31</sup>, C. Tosciri (D<sup>40</sup>, M. Tost (D<sup>11</sup>, D.R. Tovey (D<sup>142</sup>, I.S. Trandafir (D<sup>28b</sup>, T. Trefzger (D<sup>169</sup>),
A. Tricoli <sup>130</sup>, I.M. Trigger <sup>159a</sup>, S. Trincaz-Duvoid <sup>130</sup>, D.A. Trischuk <sup>127</sup>, B. Trocmé <sup>161</sup>,
L. Truong ©<sup>34c</sup>, M. Trzebinski ©<sup>88</sup>, A. Trzupek ©<sup>88</sup>, F. Tsai ©<sup>148</sup>, M. Tsai ©<sup>108</sup>, A. Tsiamis ©<sup>155,d</sup>,
P.V. Tsiareshka<sup>38</sup>, S. Tsigaridas © 159a, A. Tsirigotis © 155,q, V. Tsiskaridze © 158, E.G. Tskhadadze © 152a,
M. Tsopoulou 155, Y. Tsujikawa 89, I.I. Tsukerman 38, V. Tsulaia 18a, S. Tsuno 85, K. Tsuri 121,
D. Tsybychev 148, Y. Tu 65b, A. Tudorache 28b, V. Tudorache 28b, A.N. Tuna 62,
S. Turchikhin <sup>658b,58a</sup>, I. Turk Cakir <sup>63a</sup>, R. Turra <sup>672a</sup>, T. Turtuvshin <sup>639,w</sup>, P.M. Tuts <sup>642</sup>,
S. Tzamarias © 155,d, E. Tzovara © 102, F. Ukegawa © 160, P.A. Ulloa Poblete © 140c,140b, E.N. Umaka © 30,
G. Unal 637, A. Undrus 630, G. Unel 6162, J. Urban 6296, P. Urrejola 6140a, G. Usai 68,
R. Ushioda (D<sup>157</sup>, M. Usman (D<sup>110</sup>, Z. Uysal (D<sup>83</sup>, V. Vacek (D<sup>135</sup>, B. Vachon (D<sup>106</sup>, T. Vafeiadis (D<sup>37</sup>,
A. Vaitkus (598, C. Valderanis (5111, E. Valdes Santurio (548a,48b), M. Valente (5159a), S. Valentinetti (524b,24a),
A. Valero 166, E. Valiente Moreno 166, A. Vallier 191, J.A. Valls Ferrer 166, D.R. Van Arneman 177,
T.R. Van Daalen <sup>141</sup>, A. Van Der Graaf <sup>50</sup>, P. Van Gemmeren <sup>6</sup>, M. Van Rijnbach <sup>37</sup>,
S. Van Stroud <sup>198</sup>, I. Van Vulpen <sup>117</sup>, P. Vana <sup>136</sup>, M. Vanadia <sup>77a,77b</sup>, W. Vandelli <sup>37</sup>,
E.R. Vandewall 124, D. Vannicola 154, L. Vannoli 54, R. Vari 56a, E.W. Varnes 76, C. Varni 18b,
T. Varol 151, D. Varouchas 167, L. Varriale 166, K.E. Varvell 150, M.E. Vasile 158, L. Vaslin 85,
G.A. Vasquez 168, A. Vasyukov 39, L.M. Vaughan 124, R. Vavricka 72, T. Vazquez Schroeder 37,
J. Veatch (D<sup>32</sup>, V. Vecchio (D<sup>103</sup>, M.J. Veen (D<sup>105</sup>, I. Veliscek (D<sup>30</sup>, L.M. Veloce (D<sup>158</sup>, F. Veloso (D<sup>133a,133c</sup>,
S. Veneziano ©<sup>76a</sup>, A. Ventura ©<sup>71a,71b</sup>, S. Ventura Gonzalez ©<sup>138</sup>, A. Verbytskyi ©<sup>112</sup>,
M. Verducci (D<sup>75a,75b</sup>, C. Vergis (D<sup>96</sup>, M. Verissimo De Araujo (D<sup>84b</sup>, W. Verkerke (D<sup>117</sup>,
J.C. Vermeulen 117, C. Vernieri 146, M. Vessella 105, M.C. Vetterli 145, ad, A. Vgenopoulos 155, d,
N. Viaux Maira 140f, T. Vickey 142, O.E. Vickey Boeriu 142, G.H.A. Viehhauser 129, L. Vigani 164b,
M. Villa (D<sup>24b,24a</sup>, M. Villaplana Perez (D<sup>166</sup>, E.M. Villhauer<sup>53</sup>, E. Vilucchi (D<sup>54</sup>, M.G. Vincter (D<sup>35</sup>),
A. Visibile<sup>117</sup>, C. Vittori <sup>37</sup>, I. Vivarelli <sup>24b,24a</sup>, E. Voevodina <sup>112</sup>, F. Vogel <sup>111</sup>, J.C. Voigt <sup>51</sup>,
P. Vokac <sup>135</sup>, Yu. Volkotrub <sup>87b</sup>, J. Von Ahnen <sup>49</sup>, E. Von Toerne <sup>25</sup>, B. Vormwald <sup>37</sup>,
V. Vorobel (D136), K. Vorobev (D38), M. Vos (D166), K. Voss (D144), M. Vozak (D117), L. Vozdecky (D123),
N. Vranjes <sup>16</sup>, M. Vranjes Milosavljevic <sup>16</sup>, M. Vreeswijk <sup>117</sup>, N.K. Vu <sup>63d,63c</sup>, R. Vuillermet <sup>37</sup>,
O. Vujinovic \bigcirc^{102}, I. Vukotic \bigcirc^{40}, S. Wada \bigcirc^{160}, C. Wagner ^{105}, J.M. Wagner \bigcirc^{18a}, W. Wagner \bigcirc^{174},
S. Wahdan 174, H. Wahlberg 192, M. Wakida 113, J. Walder 137, R. Walker 111, W. Walkowiak 144,
A. Wall © 131, E.J. Wallin © 100, T. Wamorkar © 6, A.Z. Wang © 139, C. Wang © 102, C. Wang © 11,
H. Wang 18a, J. Wang 165c, P. Wang 198, R. Wang 162, R. Wang 165, S.M. Wang 151, S. Wang 163b,
S. Wang 14, T. Wang 63a, W.T. Wang 81, W. Wang 14, X. Wang 14a, X. Wang 165, X. Wang 63c,
Y. Wang 63d, Y. Wang 114a, Z. Wang 108, Z. Wang 63d,52,63c, Z. Wang 108, A. Warburton 106,
R.J. Ward <sup>©21</sup>, N. Warrack <sup>©60</sup>, S. Waterhouse <sup>©97</sup>, A.T. Watson <sup>©21</sup>, H. Watson <sup>©60</sup>, M.F. Watson <sup>©21</sup>,
E. Watton 60,137, G. Watts 141, B.M. Waugh 98, J.M. Webb 55, C. Weber 30, H.A. Weber 19,
M.S. Weber (D<sup>20</sup>, S.M. Weber (D<sup>64a</sup>, C. Wei (D<sup>63a</sup>, Y. Wei (D<sup>55</sup>, A.R. Weidberg (D<sup>129</sup>, E.J. Weik (D<sup>120</sup>,
J. Weingarten <sup>650</sup>, C. Weiser <sup>655</sup>, C.J. Wells <sup>649</sup>, T. Wenaus <sup>630</sup>, B. Wendland <sup>650</sup>, T. Wengler <sup>637</sup>,
N.S. Wenke<sup>112</sup>, N. Wermes <sup>©25</sup>, M. Wessels <sup>©64a</sup>, A.M. Wharton <sup>©93</sup>, A.S. White <sup>©62</sup>, A. White <sup>©8</sup>,
M.J. White \bigcirc^1, D. Whiteson \bigcirc^{162}, L. Wickremasinghe \bigcirc^{127}, W. Wiedenmann \bigcirc^{173}, M. Wielers \bigcirc^{137},
C. Wiglesworth <sup>643</sup>, D.J. Wilbern <sup>123</sup>, H.G. Wilkens <sup>637</sup>, J.J.H. Wilkinson <sup>633</sup>, D.M. Williams <sup>642</sup>,
H.H. Williams<sup>131</sup>, S. Williams<sup>133</sup>, S. Willocq<sup>105</sup>, B.J. Wilson<sup>103</sup>, P.J. Windischhofer<sup>104</sup>,
```

```
F.I. Winkel <sup>103</sup>, F. Winklmeier <sup>126</sup>, B.T. Winter <sup>55</sup>, J.K. Winter <sup>103</sup>, M. Wittgen <sup>146</sup>, M. Wobisch <sup>109</sup>,
T. Wojtkowski<sup>61</sup>, Z. Wolffs <sup>117</sup>, J. Wollrath <sup>162</sup>, M.W. Wolter <sup>88</sup>, H. Wolters <sup>133a,133c</sup>, M.C. Wong <sup>139</sup>,
E.L. Woodward <sup>1042</sup>, S.D. Worm <sup>1049</sup>, B.K. Wosiek <sup>1088</sup>, K.W. Woźniak <sup>1088</sup>, S. Wozniewski <sup>1056</sup>,
K. Wraight ^{60}, C. Wu ^{021}, M. Wu ^{0114b}, M. Wu ^{0116}, S.L. Wu ^{0173}, X. Wu ^{057}, Y. Wu ^{063a},
Z. Wu 64, J. Wuerzinger 6112,ab, T.R. Wyatt 6103, B.M. Wynne 653, S. Xella 643, L. Xia 6114a,
M. Xia 15, J. Xiang 165c, M. Xie 163a, S. Xin 14,114c, A. Xiong 126, J. Xiong 18a, D. Xu 14,
H. Xu 63a, L. Xu 63a, R. Xu 131, T. Xu 1018, Y. Xu 155, Z. Xu 153, Z. Xu 14a, B. Yabsley 150,
S. Yacoob (D<sup>34a</sup>, Y. Yamaguchi (D<sup>157</sup>, E. Yamashita (D<sup>156</sup>, H. Yamauchi (D<sup>160</sup>, T. Yamazaki (D<sup>18a</sup>,
Y. Yamazaki <sup>636</sup>, J. Yan <sup>63c</sup>, S. Yan <sup>606</sup>, Z. Yan <sup>6105</sup>, H.J. Yang <sup>63c</sup>, H.T. Yang <sup>63a</sup>, S. Yang <sup>63a</sup>,
T. Yang 65c, X. Yang 37, X. Yang 14, Y. Yang 45, Y. Yang 3a, Z. Yang 63a, W-M. Yao 18a,
H. Ye 144, H. Ye 156, J. Ye 154, S. Ye 1530, X. Ye 1563a, Y. Yeh 1598, I. Yeletskikh 1539, B.K. Yeo 1518b,
M.R. Yexley <sup>1098</sup>, T.P. Yildirim <sup>129</sup>, P. Yin <sup>142</sup>, K. Yorita <sup>171</sup>, S. Younas <sup>128b</sup>, C.J.S. Young <sup>137</sup>,
C. Young 6146, C. Yu 614,114c, Y. Yu 63a, J. Yuan 614,114c, M. Yuan 6108, R. Yuan 63d,63c, L. Yue 698,
M. Zaazoua 63a, B. Zabinski 88, E. Zaid<sup>53</sup>, Z.K. Zak 88, T. Zakareishvili 166, N. Zakharchuk 35,
S. Zambito <sup>657</sup>, J.A. Zamora Saa <sup>6140d,140b</sup>, J. Zang <sup>6156</sup>, D. Zanzi <sup>655</sup>, O. Zaplatilek <sup>6135</sup>,
C. Zeitnitz 174, H. Zeng 14, J.C. Zeng 165, D.T. Zenger Jr 167, O. Zenin 188, T. Ženiš 1629a,
S. Zenz (1)96, S. Zerradi (1)36a, D. Zerwas (1)67, M. Zhai (1)14,114c, D.F. Zhang (1)142, J. Zhang (1)63b,
J. Zhang 66, K. Zhang 14,114c, L. Zhang 63a, L. Zhang 114a, P. Zhang 114c, R. Zhang 173,
S. Zhang 108, S. Zhang 1091, T. Zhang 10156, X. Zhang 1063c, X. Zhang 1063b, Y. Zhang 1063c,
Y. Zhang 698, Y. Zhang 614a, Z. Zhang 618a, Z. Zhang 663b, Z. Zhang 667, H. Zhao 6141, T. Zhao 663b,
Y. Zhao (D<sup>139</sup>, Z. Zhao (D<sup>63a</sup>, Z. Zhao (D<sup>63a</sup>, A. Zhemchugov (D<sup>39</sup>, J. Zheng (D<sup>114a</sup>, K. Zheng (D<sup>165</sup>),
X. Zheng (D<sup>63a</sup>, Z. Zheng (D<sup>146</sup>, D. Zhong (D<sup>165</sup>, B. Zhou (D<sup>108</sup>, H. Zhou (D<sup>7</sup>, N. Zhou (D<sup>63c</sup>, Y. Zhou)<sup>15</sup>,
Y. Zhou 114a, Y. Zhou<sup>7</sup>, C.G. Zhu 163b, J. Zhu 10108, X. Zhu 163d, Y. Zhu 163c, Y. Zhu 163a,
X. Zhuang 614, K. Zhukov 538, N.I. Zimine 539, J. Zinsser 64b, M. Ziolkowski 6144, L. Živković 616,
A. Zoccoli 624b,24a, K. Zoch 662, T.G. Zorbas 6142, O. Zormpa 647, W. Zou 642, L. Zwalinski 637.
```

¹Department of Physics, University of Adelaide, Adelaide; Australia.

²Department of Physics, University of Alberta, Edmonton AB; Canada.

 $^{^{3(}a)}$ Department of Physics, Ankara University, Ankara; $^{(b)}$ Division of Physics, TOBB University of Economics and Technology, Ankara; Türkiye.

⁴LAPP, Université Savoie Mont Blanc, CNRS/IN2P3, Annecy; France.

⁵APC, Université Paris Cité, CNRS/IN2P3, Paris; France.

⁶High Energy Physics Division, Argonne National Laboratory, Argonne IL; United States of America.

⁷Department of Physics, University of Arizona, Tucson AZ; United States of America.

⁸Department of Physics, University of Texas at Arlington, Arlington TX; United States of America.

⁹Physics Department, National and Kapodistrian University of Athens, Athens; Greece.

¹⁰Physics Department, National Technical University of Athens, Zografou; Greece.

¹¹Department of Physics, University of Texas at Austin, Austin TX; United States of America.

¹²Institute of Physics, Azerbaijan Academy of Sciences, Baku; Azerbaijan.

¹³Institut de Física d'Altes Energies (IFAE), Barcelona Institute of Science and Technology, Barcelona; Spain.

¹⁴Institute of High Energy Physics, Chinese Academy of Sciences, Beijing; China.

¹⁵Physics Department, Tsinghua University, Beijing; China.

¹⁶Institute of Physics, University of Belgrade, Belgrade; Serbia.

¹⁷Department for Physics and Technology, University of Bergen, Bergen; Norway.

^{18(a)}Physics Division, Lawrence Berkeley National Laboratory, Berkeley CA; ^(b)University of California, Berkeley CA; United States of America.

- ¹⁹Institut für Physik, Humboldt Universität zu Berlin, Berlin; Germany.
- ²⁰Albert Einstein Center for Fundamental Physics and Laboratory for High Energy Physics, University of Bern, Bern; Switzerland.
- ²¹School of Physics and Astronomy, University of Birmingham, Birmingham; United Kingdom.
- ^{22(a)}Department of Physics, Bogazici University, Istanbul; (b) Department of Physics Engineering,

Gaziantep University, Gaziantep; (c) Department of Physics, Istanbul University, Istanbul; Türkiye.

²³(a) Facultad de Ciencias y Centro de Investigaciónes, Universidad Antonio Nariño,

Bogotá; (b) Departamento de Física, Universidad Nacional de Colombia, Bogotá; Colombia.

- $^{24(a)}$ Dipartimento di Fisica e Astronomia A. Righi, Università di Bologna, Bologna; $^{(b)}$ INFN Sezione di Bologna; Italy.
- ²⁵Physikalisches Institut, Universität Bonn, Bonn; Germany.
- ²⁶Department of Physics, Boston University, Boston MA; United States of America.
- ²⁷Department of Physics, Brandeis University, Waltham MA; United States of America.
- $^{28(a)}$ Transilvania University of Brasov, Brasov; $^{(b)}$ Horia Hulubei National Institute of Physics and Nuclear Engineering, Bucharest; $^{(c)}$ Department of Physics, Alexandru Ioan Cuza University of Iasi, Iasi; $^{(d)}$ National Institute for Research and Development of Isotopic and Molecular Technologies, Physics Department, Cluj-Napoca; $^{(e)}$ National University of Science and Technology Politechnica, Bucharest; $^{(f)}$ West University in Timisoara, Timisoara; $^{(g)}$ Faculty of Physics, University of Bucharest, Bucharest; Romania. $^{29(a)}$ Faculty of Mathematics, Physics and Informatics, Comenius University, Bratislava; $^{(b)}$ Department of Subnuclear Physics, Institute of Experimental Physics of the Slovak Academy of Sciences, Kosice; Slovak Republic.
- ³⁰Physics Department, Brookhaven National Laboratory, Upton NY; United States of America.
- ³¹Universidad de Buenos Aires, Facultad de Ciencias Exactas y Naturales, Departamento de Física, y CONICET, Instituto de Física de Buenos Aires (IFIBA), Buenos Aires; Argentina.
- ³²California State University, CA; United States of America.
- ³³Cavendish Laboratory, University of Cambridge, Cambridge; United Kingdom.
- ^{34(a)}Department of Physics, University of Cape Town, Cape Town; ^(b) iThemba Labs, Western Cape; ^(c)Department of Mechanical Engineering Science, University of Johannesburg,

Johannesburg; (d) National Institute of Physics, University of the Philippines Diliman

(Philippines); $^{(e)}$ University of South Africa, Department of Physics, Pretoria; $^{(f)}$ University of Zululand,

KwaDlangezwa; (g) School of Physics, University of the Witwatersrand, Johannesburg; South Africa.

³⁵Department of Physics, Carleton University, Ottawa ON; Canada.

- ^{36(a)} Faculté des Sciences Ain Chock, Réseau Universitaire de Physique des Hautes Energies Université Hassan II, Casablanca; ^(b) Faculté des Sciences, Université Ibn-Tofail, Kénitra; ^(c) Faculté des Sciences Semlalia, Université Cadi Ayyad, LPHEA-Marrakech; ^(d) LPMR, Faculté des Sciences, Université Mohamed Premier, Oujda; ^(e) Faculté des sciences, Université Mohammed V, Rabat; ^(f) Institute of Applied Physics, Mohammed VI Polytechnic University, Ben Guerir; Morocco.
- ³⁷CERN, Geneva; Switzerland.
- ³⁸Affiliated with an institute covered by a cooperation agreement with CERN.
- ³⁹Affiliated with an international laboratory covered by a cooperation agreement with CERN.
- ⁴⁰Enrico Fermi Institute, University of Chicago, Chicago IL; United States of America.
- ⁴¹LPC, Université Clermont Auvergne, CNRS/IN2P3, Clermont-Ferrand; France.
- ⁴²Nevis Laboratory, Columbia University, Irvington NY; United States of America.
- ⁴³Niels Bohr Institute, University of Copenhagen, Copenhagen; Denmark.
- $^{44(a)}$ Dipartimento di Fisica, Università della Calabria, Rende; $^{(b)}$ INFN Gruppo Collegato di Cosenza, Laboratori Nazionali di Frascati; Italy.
- ⁴⁵Physics Department, Southern Methodist University, Dallas TX; United States of America.

- ⁴⁶Physics Department, University of Texas at Dallas, Richardson TX; United States of America.
- ⁴⁷National Centre for Scientific Research "Demokritos", Agia Paraskevi; Greece.
- ^{48(a)}Department of Physics, Stockholm University; ^(b)Oskar Klein Centre, Stockholm; Sweden.
- ⁴⁹Deutsches Elektronen-Synchrotron DESY, Hamburg and Zeuthen; Germany.
- ⁵⁰Fakultät Physik , Technische Universität Dortmund, Dortmund; Germany.
- ⁵¹Institut für Kern- und Teilchenphysik, Technische Universität Dresden, Dresden; Germany.
- ⁵²Department of Physics, Duke University, Durham NC; United States of America.
- ⁵³SUPA School of Physics and Astronomy, University of Edinburgh, Edinburgh; United Kingdom.
- ⁵⁴INFN e Laboratori Nazionali di Frascati, Frascati; Italy.
- ⁵⁵Physikalisches Institut, Albert-Ludwigs-Universität Freiburg, Freiburg; Germany.
- ⁵⁶II. Physikalisches Institut, Georg-August-Universität Göttingen, Göttingen; Germany.
- ⁵⁷Département de Physique Nucléaire et Corpusculaire, Université de Genève, Genève; Switzerland.
- ^{58(a)}Dipartimento di Fisica, Università di Genova, Genova; ^(b)INFN Sezione di Genova; Italy.
- ⁵⁹II. Physikalisches Institut, Justus-Liebig-Universität Giessen, Giessen; Germany.
- ⁶⁰SUPA School of Physics and Astronomy, University of Glasgow, Glasgow; United Kingdom.
- ⁶¹LPSC, Université Grenoble Alpes, CNRS/IN2P3, Grenoble INP, Grenoble; France.
- ⁶²Laboratory for Particle Physics and Cosmology, Harvard University, Cambridge MA; United States of America.
- ⁶³(a) Department of Modern Physics and State Key Laboratory of Particle Detection and Electronics, University of Science and Technology of China, Hefei; (b) Institute of Frontier and Interdisciplinary Science and Key Laboratory of Particle Physics and Particle Irradiation (MOE), Shandong University, Qingdao; (c) School of Physics and Astronomy, Shanghai Jiao Tong University, Key Laboratory for Particle Astrophysics and Cosmology (MOE), SKLPPC, Shanghai; (d) Tsung-Dao Lee Institute, Shanghai; (e) School of Physics and Microelectronics, Zhengzhou University; China.
- ^{64(a)}Kirchhoff-Institut für Physik, Ruprecht-Karls-Universität Heidelberg, Heidelberg; ^(b)Physikalisches Institut, Ruprecht-Karls-Universität Heidelberg, Heidelberg; Germany.
- ^{65(a)}Department of Physics, Chinese University of Hong Kong, Shatin, N.T., Hong Kong; ^(b)Department of Physics, University of Hong Kong, Hong Kong; ^(c)Department of Physics and Institute for Advanced Study, Hong Kong University of Science and Technology, Clear Water Bay, Kowloon, Hong Kong; China.
- ⁶⁶Department of Physics, National Tsing Hua University, Hsinchu; Taiwan.
- ⁶⁷IJCLab, Université Paris-Saclay, CNRS/IN2P3, 91405, Orsay; France.
- ⁶⁸Centro Nacional de Microelectrónica (IMB-CNM-CSIC), Barcelona; Spain.
- ⁶⁹Department of Physics, Indiana University, Bloomington IN; United States of America.
- ^{70(a)}INFN Gruppo Collegato di Udine, Sezione di Trieste, Udine; ^(b)ICTP, Trieste; ^(c)Dipartimento Politecnico di Ingegneria e Architettura, Università di Udine, Udine; Italy.
- ⁷¹(a) INFN Sezione di Lecce; ^(b) Dipartimento di Matematica e Fisica, Università del Salento, Lecce; Italy.
- ^{72(a)}INFN Sezione di Milano; ^(b)Dipartimento di Fisica, Università di Milano, Milano; Italy.
- ^{73(a)}INFN Sezione di Napoli; ^(b)Dipartimento di Fisica, Università di Napoli, Napoli; Italy.
- ^{74(a)}INFN Sezione di Pavia; ^(b)Dipartimento di Fisica, Università di Pavia, Pavia; Italy.
- ^{75(a)}INFN Sezione di Pisa; ^(b)Dipartimento di Fisica E. Fermi, Università di Pisa, Pisa; Italy.
- $^{76(a)}$ INFN Sezione di Roma; $^{(b)}$ Dipartimento di Fisica, Sapienza Università di Roma, Roma; Italy.
- ⁷⁷(a) INFN Sezione di Roma Tor Vergata; (b) Dipartimento di Fisica, Università di Roma Tor Vergata, Roma; Italy.
- $^{78(a)}$ INFN Sezione di Roma Tre; $^{(b)}$ Dipartimento di Matematica e Fisica, Università Roma Tre, Roma; Italy.
- ^{79(a)}INFN-TIFPA; ^(b)Università degli Studi di Trento, Trento; Italy.
- ⁸⁰Universität Innsbruck, Department of Astro and Particle Physics, Innsbruck; Austria.

- ⁸¹University of Iowa, Iowa City IA; United States of America.
- ⁸²Department of Physics and Astronomy, Iowa State University, Ames IA; United States of America.
- ⁸³Istinye University, Sariyer, Istanbul; Türkiye.
- ^{84(a)} Departamento de Engenharia Elétrica, Universidade Federal de Juiz de Fora (UFJF), Juiz de Fora; ^(b) Universidade Federal do Rio De Janeiro COPPE/EE/IF, Rio de Janeiro; ^(c) Instituto de Física, Universidade de São Paulo, São Paulo; ^(d) Rio de Janeiro State University, Rio de Janeiro; ^(e) Federal University of Bahia, Bahia; Brazil.
- ⁸⁵KEK, High Energy Accelerator Research Organization, Tsukuba; Japan.
- ⁸⁶Graduate School of Science, Kobe University, Kobe; Japan.
- ^{87(a)} AGH University of Krakow, Faculty of Physics and Applied Computer Science, Krakow; ^(b) Marian Smoluchowski Institute of Physics, Jagiellonian University, Krakow; Poland.
- ⁸⁸Institute of Nuclear Physics Polish Academy of Sciences, Krakow; Poland.
- ⁸⁹Faculty of Science, Kyoto University, Kyoto; Japan.
- ⁹⁰Research Center for Advanced Particle Physics and Department of Physics, Kyushu University, Fukuoka; Japan.
- ⁹¹L2IT, Université de Toulouse, CNRS/IN2P3, UPS, Toulouse; France.
- ⁹²Instituto de Física La Plata, Universidad Nacional de La Plata and CONICET, La Plata; Argentina.
- ⁹³Physics Department, Lancaster University, Lancaster; United Kingdom.
- ⁹⁴Oliver Lodge Laboratory, University of Liverpool, Liverpool; United Kingdom.
- ⁹⁵Department of Experimental Particle Physics, Jožef Stefan Institute and Department of Physics, University of Ljubljana, Ljubljana; Slovenia.
- ⁹⁶School of Physics and Astronomy, Queen Mary University of London, London; United Kingdom.
- ⁹⁷Department of Physics, Royal Holloway University of London, Egham; United Kingdom.
- ⁹⁸Department of Physics and Astronomy, University College London, London; United Kingdom.
- ⁹⁹Louisiana Tech University, Ruston LA; United States of America.
- ¹⁰⁰Fysiska institutionen, Lunds universitet, Lund; Sweden.
- ¹⁰¹Departamento de Física Teorica C-15 and CIAFF, Universidad Autónoma de Madrid, Madrid; Spain.
- ¹⁰²Institut für Physik, Universität Mainz, Mainz; Germany.
- ¹⁰³School of Physics and Astronomy, University of Manchester, Manchester; United Kingdom.
- ¹⁰⁴CPPM, Aix-Marseille Université, CNRS/IN2P3, Marseille; France.
- ¹⁰⁵Department of Physics, University of Massachusetts, Amherst MA; United States of America.
- ¹⁰⁶Department of Physics, McGill University, Montreal QC; Canada.
- ¹⁰⁷School of Physics, University of Melbourne, Victoria; Australia.
- ¹⁰⁸Department of Physics, University of Michigan, Ann Arbor MI; United States of America.
- ¹⁰⁹Department of Physics and Astronomy, Michigan State University, East Lansing MI; United States of America.
- ¹¹⁰Group of Particle Physics, University of Montreal, Montreal QC; Canada.
- ¹¹¹Fakultät für Physik, Ludwig-Maximilians-Universität München, München; Germany.
- ¹¹²Max-Planck-Institut für Physik (Werner-Heisenberg-Institut), München; Germany.
- ¹¹³Graduate School of Science and Kobayashi-Maskawa Institute, Nagoya University, Nagoya; Japan.
- ¹¹⁴(a) Department of Physics, Nanjing University, Nanjing; (b) School of Science, Shenzhen Campus of Sun Yat-sen University; (c) University of Chinese Academy of Science (UCAS), Beijing; China.
- ¹¹⁵Department of Physics and Astronomy, University of New Mexico, Albuquerque NM; United States of America.
- ¹¹⁶Institute for Mathematics, Astrophysics and Particle Physics, Radboud University/Nikhef, Nijmegen; Netherlands.
- ¹¹⁷Nikhef National Institute for Subatomic Physics and University of Amsterdam, Amsterdam;

Netherlands.

- ¹¹⁸Department of Physics, Northern Illinois University, DeKalb IL; United States of America.
- ¹¹⁹(a)</sup>New York University Abu Dhabi, Abu Dhabi; ^(b)United Arab Emirates University, Al Ain; United Arab Emirates.
- ¹²⁰Department of Physics, New York University, New York NY; United States of America.
- ¹²¹Ochanomizu University, Otsuka, Bunkyo-ku, Tokyo; Japan.
- ¹²²Ohio State University, Columbus OH; United States of America.
- ¹²³Homer L. Dodge Department of Physics and Astronomy, University of Oklahoma, Norman OK; United States of America.
- ¹²⁴Department of Physics, Oklahoma State University, Stillwater OK; United States of America.
- ¹²⁵Palacký University, Joint Laboratory of Optics, Olomouc; Czech Republic.
- ¹²⁶Institute for Fundamental Science, University of Oregon, Eugene, OR; United States of America.
- ¹²⁷Graduate School of Science, Osaka University, Osaka; Japan.
- ¹²⁸Department of Physics, University of Oslo, Oslo; Norway.
- ¹²⁹Department of Physics, Oxford University, Oxford; United Kingdom.
- ¹³⁰LPNHE, Sorbonne Université, Université Paris Cité, CNRS/IN2P3, Paris; France.
- ¹³¹Department of Physics, University of Pennsylvania, Philadelphia PA; United States of America.
- ¹³²Department of Physics and Astronomy, University of Pittsburgh, Pittsburgh PA; United States of America.
- ¹³³(*a*) Laboratório de Instrumentação e Física Experimental de Partículas LIP, Lisboa; (*b*) Departamento de Física, Faculdade de Ciências, Universidade de Lisboa, Lisboa; (*c*) Departamento de Física, Universidade de Coimbra, Coimbra; (*d*) Centro de Física Nuclear da Universidade de Lisboa, Lisboa; (*e*) Departamento de Física, Universidade do Minho, Braga; (*f*) Departamento de Física Teórica y del Cosmos, Universidad de Granada, Granada (Spain); (*g*) Departamento de Física, Instituto Superior Técnico, Universidade de Lisboa, Lisboa; Portugal.
- ¹³⁴Institute of Physics of the Czech Academy of Sciences, Prague; Czech Republic.
- ¹³⁵Czech Technical University in Prague, Prague; Czech Republic.
- ¹³⁶Charles University, Faculty of Mathematics and Physics, Prague; Czech Republic.
- ¹³⁷Particle Physics Department, Rutherford Appleton Laboratory, Didcot; United Kingdom.
- ¹³⁸IRFU, CEA, Université Paris-Saclay, Gif-sur-Yvette; France.
- ¹³⁹Santa Cruz Institute for Particle Physics, University of California Santa Cruz, Santa Cruz CA; United States of America.
- 140(a) Departamento de Física, Pontificia Universidad Católica de Chile, Santiago; (b) Millennium Institute for Subatomic physics at high energy frontier (SAPHIR), Santiago; (c) Instituto de Investigación Multidisciplinario en Ciencia y Tecnología, y Departamento de Física, Universidad de La Serena; (d) Universidad Andres Bello, Department of Physics, Santiago; (e) Instituto de Alta Investigación, Universidad de Tarapacá, Arica; (f) Departamento de Física, Universidad Técnica Federico Santa María, Valparaíso; Chile.
- ¹⁴¹Department of Physics, University of Washington, Seattle WA; United States of America.
- ¹⁴²Department of Physics and Astronomy, University of Sheffield, Sheffield; United Kingdom.
- ¹⁴³Department of Physics, Shinshu University, Nagano; Japan.
- ¹⁴⁴Department Physik, Universität Siegen, Siegen; Germany.
- ¹⁴⁵Department of Physics, Simon Fraser University, Burnaby BC; Canada.
- ¹⁴⁶SLAC National Accelerator Laboratory, Stanford CA; United States of America.
- ¹⁴⁷Department of Physics, Royal Institute of Technology, Stockholm; Sweden.
- ¹⁴⁸Departments of Physics and Astronomy, Stony Brook University, Stony Brook NY; United States of America.

- ¹⁴⁹Department of Physics and Astronomy, University of Sussex, Brighton; United Kingdom.
- ¹⁵⁰School of Physics, University of Sydney, Sydney; Australia.
- ¹⁵¹Institute of Physics, Academia Sinica, Taipei; Taiwan.
- ¹⁵²(*a*) E. Andronikashvili Institute of Physics, Iv. Javakhishvili Tbilisi State University, Tbilisi; (*b*) High Energy Physics Institute, Tbilisi State University, Tbilisi; (*c*) University of Georgia, Tbilisi; Georgia.
- ¹⁵³Department of Physics, Technion, Israel Institute of Technology, Haifa; Israel.
- ¹⁵⁴Raymond and Beverly Sackler School of Physics and Astronomy, Tel Aviv University, Tel Aviv; Israel.
- ¹⁵⁵Department of Physics, Aristotle University of Thessaloniki, Thessaloniki; Greece.
- ¹⁵⁶International Center for Elementary Particle Physics and Department of Physics, University of Tokyo, Tokyo; Japan.
- ¹⁵⁷Department of Physics, Tokyo Institute of Technology, Tokyo; Japan.
- ¹⁵⁸Department of Physics, University of Toronto, Toronto ON; Canada.
- ¹⁵⁹(a) TRIUMF, Vancouver BC; (b) Department of Physics and Astronomy, York University, Toronto ON; Canada.
- ¹⁶⁰Division of Physics and Tomonaga Center for the History of the Universe, Faculty of Pure and Applied Sciences, University of Tsukuba, Tsukuba; Japan.
- ¹⁶¹Department of Physics and Astronomy, Tufts University, Medford MA; United States of America.
- ¹⁶²Department of Physics and Astronomy, University of California Irvine, Irvine CA; United States of America.
- ¹⁶³University of Sharjah, Sharjah; United Arab Emirates.
- ¹⁶⁴Department of Physics and Astronomy, University of Uppsala, Uppsala; Sweden.
- ¹⁶⁵Department of Physics, University of Illinois, Urbana IL; United States of America.
- ¹⁶⁶Instituto de Física Corpuscular (IFIC), Centro Mixto Universidad de Valencia CSIC, Valencia; Spain.
- ¹⁶⁷Department of Physics, University of British Columbia, Vancouver BC; Canada.
- ¹⁶⁸Department of Physics and Astronomy, University of Victoria, Victoria BC; Canada.
- ¹⁶⁹Fakultät für Physik und Astronomie, Julius-Maximilians-Universität Würzburg, Würzburg; Germany.
- ¹⁷⁰Department of Physics, University of Warwick, Coventry; United Kingdom.
- ¹⁷¹Waseda University, Tokyo; Japan.
- ¹⁷²Department of Particle Physics and Astrophysics, Weizmann Institute of Science, Rehovot; Israel.
- ¹⁷³Department of Physics, University of Wisconsin, Madison WI; United States of America.
- ¹⁷⁴Fakultät für Mathematik und Naturwissenschaften, Fachgruppe Physik, Bergische Universität Wuppertal, Wuppertal; Germany.
- ¹⁷⁵Department of Physics, Yale University, New Haven CT; United States of America.
- ^a Also Affiliated with an institute covered by a cooperation agreement with CERN.
- ^b Also at An-Najah National University, Nablus; Palestine.
- ^c Also at Borough of Manhattan Community College, City University of New York, New York NY; United States of America.
- ^d Also at Center for Interdisciplinary Research and Innovation (CIRI-AUTH), Thessaloniki: Greece.
- ^e Also at Centro Studi e Ricerche Enrico Fermi; Italy.
- ^f Also at CERN, Geneva; Switzerland.
- ^g Also at Département de Physique Nucléaire et Corpusculaire, Université de Genève, Genève; Switzerland.
- ^h Also at Departament de Fisica de la Universitat Autonoma de Barcelona, Barcelona; Spain.
- ⁱ Also at Department of Financial and Management Engineering, University of the Aegean, Chios; Greece.
- ^j Also at Department of Physics, California State University, Sacramento; United States of America.
- ^k Also at Department of Physics, King's College London, London; United Kingdom.
- ¹ Also at Department of Physics, Stanford University, Stanford CA; United States of America.

- ^m Also at Department of Physics, Stellenbosch University; South Africa.
- ⁿ Also at Department of Physics, University of Fribourg, Fribourg; Switzerland.
- ^o Also at Department of Physics, University of Thessaly; Greece.
- ^p Also at Department of Physics, Westmont College, Santa Barbara; United States of America.
- ^q Also at Hellenic Open University, Patras; Greece.
- ^r Also at Institucio Catalana de Recerca i Estudis Avancats, ICREA, Barcelona; Spain.
- ^s Also at Institut für Experimentalphysik, Universität Hamburg, Hamburg; Germany.
- ^t Also at Institute for Nuclear Research and Nuclear Energy (INRNE) of the Bulgarian Academy of Sciences, Sofia; Bulgaria.
- ^u Also at Institute of Applied Physics, Mohammed VI Polytechnic University, Ben Guerir; Morocco.
- $^{\nu}$ Also at Institute of Particle Physics (IPP); Canada.
- ^w Also at Institute of Physics and Technology, Mongolian Academy of Sciences, Ulaanbaatar; Mongolia.
- ^x Also at Institute of Physics, Azerbaijan Academy of Sciences, Baku; Azerbaijan.
- ^y Also at Institute of Theoretical Physics, Ilia State University, Tbilisi; Georgia.
- ^z Also at Lawrence Livermore National Laboratory, Livermore; United States of America.
- aa Also at National Institute of Physics, University of the Philippines Diliman (Philippines); Philippines.
- ab Also at Technical University of Munich, Munich; Germany.
- ac Also at The Collaborative Innovation Center of Quantum Matter (CICQM), Beijing; China.
- ad Also at TRIUMF, Vancouver BC; Canada.
- ae Also at Università di Napoli Parthenope, Napoli; Italy.
- af Also at University of Colorado Boulder, Department of Physics, Colorado; United States of America.
- ag Also at Washington College, Chestertown, MD; United States of America.
- ah Also at Yeditepe University, Physics Department, Istanbul; Türkiye.
- * Deceased