# Chain of Thoughtlessness: An Analysis of CoT in Planning

Kaya Stechly\* SCAI, Arizona State University kstechl@asu.edu Karthik Valmeekam\* SCAI, Arizona State University kvalmeek@asu.edu

Subbarao Kambhampati SCAI, Arizona State University rao@asu.edu

#### Abstract

Large language model (LLM) performance on reasoning problems typically does not generalize out of distribution. Previous work has claimed that this can be mitigated by modifying prompts to include examples with chains of thoughtdemonstrations of solution procedures-with the intuition that it is possible to in-context teach an LLM an algorithm for solving the problem. This paper presents a case study of chain of thought on problems from Blocksworld, a classical planning domain, and examine the performance of two state-of-the-art LLMs across two axes: generality of examples given in prompt, and complexity of problems queried with each prompt. While our problems are very simple, we only find meaningful performance improvements from chain of thought prompts when those prompts are exceedingly specific to their problem class, and that those improvements quickly deteriorate as the size n of the query-specified stack grows past the size of stacks shown in the examples. Our results hint that, contrary to previous claims in the literature, CoT's performance improvements do not stem from the model learning general algorithmic procedures via demonstrations and depend on carefully engineering highly problem specific prompts. This spotlights drawbacks of chain of thought, especially because of the sharp tradeoff between possible performance gains and the amount of human labor necessary to generate examples with correct reasoning traces.

# 1 Introduction

While originally designed for text completion, Large Language Models (LLMs) have shown promise on a diverse set of unrelated tasks, spurring research into their reasoning capabilities. While initial anecdotal results were unexpectedly impressive [7], following systematic studies showed that–outside of limited, non-generalizable classes of problems–these models generally perform poorly on basic, multi-hop reasoning tasks [15] ranging from arithmetic [29] and logic puzzles [13] to constraint satisfaction [34, 1] and classical planning [39].

At the same time, the subfield of prompt engineering [30] has grown rapidly in the last few years, promising improvements in performance without retraining. A core tenet of this subfield is that LLMs are capable of powerful in-context learning [11, 45], that is, using additional context provided in a prompt to correctly respond to queries that would otherwise be answered incorrectly. Generally, this

<sup>\*</sup>equal contribution

requires operationalizing *algorithmic/procedural advice*.<sup>2</sup> In principle, learning these procedures includes being able to effectively apply them beyond syntactically similar instances.

The foundational method for inducing in-context learning is the chain of thought approach, which has been claimed to "unlock the reasoning abilities of LLMs" [41]. It involves providing examples of similar problems annotated with intermediate reasoning steps meant to teach a procedure applicable to both the examples and the query. When prompted with this and a new query, the LLM is expected to output a similar series of reasoning steps prior to the new answer. Numerous studies have claimed that this procedure significantly enhances LLM performance in complex reasoning tasks [40, 43, 32, 45, 42, 35]. However, it is unclear how "similar" the examples need to be to the problem, how generally any given chain of thought prompt will apply, and-most importantly-how much human effort is necessary to craft effective, bespoke prompts for each problem subclass. Followup work has claimed that merely adding magic phrases ("let's think step by step") to every prompt is sufficient for some improvement [23], but these performance gains are even more brittle.

We are interested in the tradeoff between possible performance gains from chain of thought prompt engineering and the amount of human labor necessary to generate examples with correct reasoning traces. Ideally, a properly constructed prompt should teach the LLM how to robustly generalize a basic algorithmic procedure in order to increase performance on a large class of problems, thereby converting a modest amount of human teaching effort into a significant capability boost. Unfortunately, this only seems to be possible to a very limited extent [13].

In the current work, we examine the limits of chain of thought in solving classical planning problems. Test domains commonly used in previous chain of thought studies (e.g. GSM8K [9], CommonSense QA [36]) present two significant issues: (a) they lack a systematic method to scale instances, which is essential for evaluating whether LLMs can extend provided procedures to larger instances of the same type, and (b) due to their static nature, are likely to be well-represented on the web, increasing the chance that they were part of LLM training data, a factor which would obscure the true reasoning capabilities of LLMs. Planning is a well-studied kind of sequential decision-making which tasks an agent with devising a plan that takes a given initial state to a pre-specified goal state. New, diverse, and unique problem instances are easy to generate, but potentially hard to solve.

We focus on Blocksworld, a simple commonsense domain widely recognized and utilized in International Planning Competitions [20], where a set of blocks in an initial configuration must be rearranged step-by-step into a goal configuration. For a subset of our results, we simplify even further, and only consider problem instances where every block starts on the table and the goal is a single stack of blocks. These instances require very minimal reasoning: one need only figure out which block is on the bottom, and then stack in sequence whichever block goes onto the last block that was stacked. For  $3 \le n \le 20$ , we generate a variety of instances where the goal requires a specific *n* height stack, while providing examples of how to solve 2 and 3 height instances.

We consider different chain of thought prompts, where each is more specific–and provides more problem-specific knowledge–than the last: a zero-shot variant, a PDDL-general progression proof, a suboptimal algorithm specific to Blocksworld, a table-to-stack specific simplification of that algorithm, and a lexicographic version of the simplification. The most general could be applied to any problem, while the least is specific to an easier version of the stacking problem. The three human-crafted prompts all teach algorithms which could, in principle, solve any of the instances they are tested on. We test on two state of the art models: GPT-4 [2] and Claude-3-Opus [4].

Our results reconfirm that LLMs are generally incapable of solving simple planning problems [39], and that chain of thought approaches only improve performance when the hand-annotated examples and the query are sufficiently similar. As goal stack size increases, accuracy drops drastically, regardless of the specificity of the chain of thought prompt. As generality of the prompt increases, performance even on the smallest goal stacks also decreases, and in fact sometimes does worse than in standard prompting. Overall, this case study calls into question the assumptions about the generalizable effectiveness of chain of thought, and suggests that LLMs do not learn new, general algorithms in context, but instead rely on some form of pattern matching to achieve prompt-design-specific performance increases. This in turn increases the burden on humans giving advice.

 $<sup>^{2}</sup>$ After all, the primacy of teaching a man how to fish over giving him a fish depends very much on how effective a learner the man is!

In the rest of this paper, we first review related work, then describe the chain of thought approaches we have developed in the context of planning, and finally analyze the overall effectiveness of chain of thought prompting on Blocksworld problems.

# 2 Related Work

Modifying prompts to elicit intermediate problem-solving steps originally took the form of scratchpads [27]. [41] proposed a similar prompt style in natural language, dubbing this approach chain of thought, and claiming that—with some human hand-annotation of examples—this not only boosts performance without retraining, but "allows reasoning abilities to emerge naturally". They argued that by merely interspersing intermediate reasoning steps in natural language into examples, they were inducing the LLM to "learn via a few examples", motivating this idea with anthropomorphizations ("Consider one's own thought process when solving a complicated reasoning task such as a multi-step math word problem"). [23] argued that some of the performance of chain of thought could be retained without providing any examples, and instead just appending the magic phrase "let's think step by step" to the end of a prompt. This has been called zero-shot chain of thought.

However, chain of thought has long been known to be imperfect and incomplete. Previous work has investigated improving the consistency of chain of thought through self-consistency [40], multiagent debate [12], least-to-most prompting [44], deductive verification [24], and other approaches. Unfortunately, many of these involve prompting the LLM multiple times for a single problem, which can balloon the cost of inference. Other work has examined the possibility of reducing or removing the need for human annotation of examples by using LLMs to generate their own examples automatically [43, 8]. To avoid well-known issues with the brittleness of LLM self-verification and self-teaching [34, 19, 17, 16, 21], we consider only manually written chains of thought in the current work.

Previous papers have analyzed chain of thought from multiple perspectives [14, 31], finding that there is only a loose relationship between the presented chain and the final answer [5] LLM-produced chains of thought are also known to be unfaithful to the underlying reasoning process [25, 22, 10]. In particular, the way the examples are presented can bias a model into giving some answer (e.g. if all the example answers are A, the model will be more likely to output A), but its chain of thought will not reflect this [37].

Motivated by claims that chain of thought prompts allow models to learn in context how to reason-that is, to learn how to execute certain algorithms-we are interested in the out-of-domain generalization of chain of thought prompting. [13] previously showcased a lack of generalization in multiplication, puzzles, and a number sequence problem, even when the model was fine-tuned on chain of thought examples. However, they only examined one set of prompts and did not experiment with levels of prompt specificity. More broadly, previous work has examined generalization limits of LLMs in arithmetic tasks [29], formula simplification [28], and theorem proving [3].

While early accounts claimed LLMs, despite not being trained for it, were capable of reasoning and planning [7], later work showcased serious brittleness across these domains [39]. [41] claims that "standard prompting only provides a lower bound on the capabilities of large language models", with proper prompting allowing reasoning to "emerge naturally." Recent work seems to maintain this optimism [6]. In this paper, we examine the effectiveness of chain of thought in the context of classical planning problems, as they have well-defined and algorithmically checkable ground truths, can easily be generated with arbitrary size and difficulty, and are unlikely to have been included in the training data. If chain of thought approaches lead to more than just simple pattern matching, and can in fact teach language models to perform generalizable, compositional reasoning, then we should expect that to be reflected in robust and maintainable improvements on a simple commonsense benchmark set like Blocksworld.

# **3** Background

STRIPS planning is a discrete, deterministic formalism for automated planning. It encompasses the class of classical planning problems, which task a planner with finding a sequence of actions that will take an agent from a pre-specified initial state to a desired goal state. Problems in this class are represented using the Planning Domain and Definition Language (PDDL) [26] and have long featured in various planning challenges and competitions. All of our experiments are on the well-studied Blocksworld PDDL domain.

A PDDL specification consists of three components. The *domain* doesn't change between problems and consists of a set of predicates–whose truth values describe the state of the world–and a set of actions–defined by their preconditions and effects–that the agent is allowed to take. The *initial state* is a list of predicates that are true at the outset of the specific problem (an example predicate, in natural language: "Block A is on the table"). The *goal* is a boolean expression of predicates (a goal illustration: "Block A is on Block B.").

A *plan* is a sequence of actions. The solution to a particular PDDL problem is a plan which involves only actions whose preconditions are satisfied at the time of execution and which arrives at a final state that satisfies the goal. Verifying proposed plans is a matter of following the actions in order and checking that these two desiderata are achieved. In our experiments, we convert natural language responses into PDDL [38] and evaluate them with VAL [18].

# 4 Chain of Thought Setups for Planning

We examine the influence of prompt selection on LLM performance within a simple subset of the Blocksworld domain. A formally specified problem instance can be translated into many possible prompts. The most basic of these is input/output (I/O) prompting: the problem is translated directly from PDDL into natural language and provided to the LLM [39]. While this directly tests the LLM's ability to solve the problem, it is not always the most effective strategy for maximizing performance.

Drawing on metaphors of human learning, recent literature has claimed that LLMs are capable of *in-context learning*. The basic idea is that–by first presenting the model with examples of similar problems–it is possible to cause an LLM to acquire relevant new skills within the current context window. *n*-shot prompts operationalize this by prepending a number of relevant examples. *Chain of thought* [41] approaches take this further, inserting human-crafted "thoughts" between each problem specification and answer, which the LLM imitates in its response. Practitioners argue that, intuitively, these augmented examples teach the LLM *how* to solve problems in the given set.

However, this method relies on human labor to provide task-specific knowledge and an (at least rough) algorithmic or procedural approach to the problem. The broader and more general the provided knowledge is, the more problems it can be applied to, and the less human prompt-crafting it requires. On the other hand, the more granular and specific it is, the more performance can be expected. While previous work has touted the effectiveness of the technique, we are interested in examining this tradeoff across two axes: prompt granularity and reasoning step count.

In our experiments, we consider subsets of Blocksworld problems. We follow a prompt structure similar to that described by  $[39]^3$ , but modify *n*-shot prompts to include thoughts between each example query and example answer. These thoughts are written to follow an algorithmic procedure for solving the example problem.

Not every procedure is applicable to every problem. From the point of view of a human handcrafting a chain of thought prompt, there is intuitively an *expected* target distribution on which the demonstrated algorithm should work. For instance, a prompt designer detailing how to stack C on top of B on top of A will expect that a model that learns this procedure will also be capable of stacking B on top of A on top of C, but may not expect it to know how to first properly dismantle an existing tower of blocks to access a necessary block. However, this may differ from the *effective* target distribution–that is, the actual set of problems on which the prompt gives robust improvements in performance.

**Zero-Shot Chain of Thought (Universal):** This is the most general approach, and involves merely appending "let's think step by step" to the end of the prompt[23].

## **Progression Proof (Specific to PDDL):**

This is the most general human-crafted approach. While it uses only Blocksworld examples, it could in principle be prepended to any PDDL problem prompt, as the generation of annotated examples is easy to automate without knowledge of the specific PDDL domain. This prompt includes (1) a meta-prompt explaining plan correctness and (2) an example where each action is annotated with the state prior to the action, the reason why the action is applicable in that state, and the resulting state after the action is applied. The LLM is then asked to generate a response for the query problem,

<sup>&</sup>lt;sup>3</sup>Prompt and response examples for each approach can be found in the Appendix.

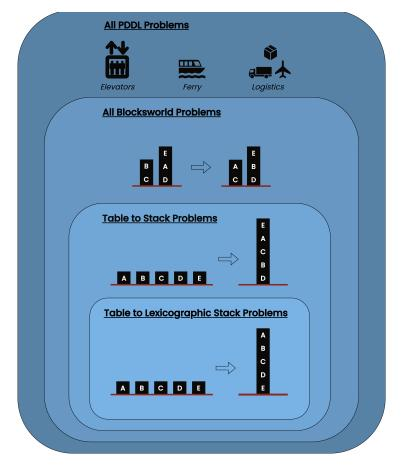


Figure 1: Target Distributions of Problems. This figure shows the levels of expected generality for each prompt. Progression proof prompts can be automatically generated for any PDDL domain. The Blocksworld algorithm we use can be used for any Blocksworld problem. The stacking prompt applies to any table-to-stack problem. Table to lexicographic stack problems are a specific syntactic form of table-to-stack problems.

including the same state tracking and justification annotations as those in the example. The examples start from an arbitrary block configuration and construct a single stack of blocks from it.

## Blocksworld Universal Algorithm (Specific to the Domain):

In Blocksworld, it is well known that one can transition from any initial state to any goal state by simply unstacking all the blocks, placing them on the table, and then reassembling them into the various stacks outlined in the goal state. Plans constructed by this algorithm are not only executable and goal-reaching, but will never exceed twice the length of the optimal plan for any given instance [33]. This prompt demonstrates an annotated version of this approach, explaining and performing both the deconstruction and reconstruction steps of the algorithm. The same examples are used as in the previous prompt. The expected target distribution is any Blocksworld problem, as they can all be solved with the described algorithm.

## Stacking Prompt (Specific to a Narrow Problem Class):

Every example is a table-to-stack problem: every block starts on the table, and the goal is to create a specific single stack of blocks. The prompt consists of two examples of table-to-stack problems, each annotated with an iteration through goal conditions and blocks, set up to result in a single stack being formed. This specificity simplifies the problem greatly, and allows near-direct pattern matching between the examples and the LLM's output; however, it is infeasible to specify prompts with this level of detail for every problem class of the already fairly simple Blocksworld domain. The expected target distribution is only table-to-stack Blocksworld problem, as they are the only problems that can be solved with the described algorithm.

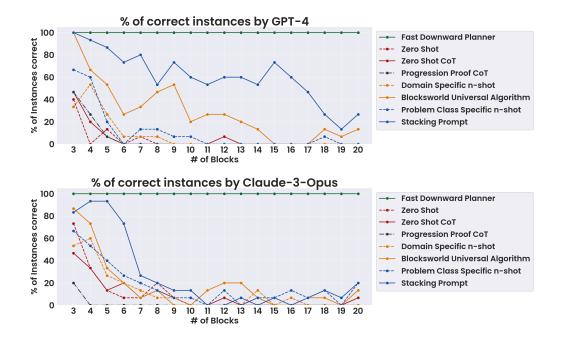


Figure 2: Accuracy of GPT-4 and Claude-3-Opus across chain of thought prompting methods in their intended problem distributions with increasing number of blocks.

**Lexicographic Stacking (Specific to Specific Syntactic Sequences):** This approach is the most specific. We simplify the problem further by focusing on a particular syntactic form of the goal. This prompt is very similar to the stacking prompt, but narrows the range of the expected target distribution down to problems where the goal state is always a lexicographic prefix (e.g., A, AB, ABC, ABCD, ABCDE, etc.). The initial state remains the same as in the previous approach: all blocks start on the table.

# 5 Results

Level of Generality	GPT-4		Claude-3-Opus	
	Standard	Chain of thought	Standard	Chain of thought
Zero-shot CoT	3.33%	4.44%	9.62%	8.51%
	(9/270)	(12/270)	(26/270)	(23/270)
Progression Proof	7.4%	4.44%	11.4%	1.11%
	(20/270)	(12/270)	(31/270)	(3/270)
Blocksworld Universal Algorithm	7.4%	28.8%	11.4%	17.7%
	(20/270)	(78/270)	(31/270)	(48/270)
Stacking Prompt	8.81%	59.3%	15.7%	24.5%
	(23/261)	(155/261)	(41/261)	(64/261)
Lexicographic Stacking	5.88%	100%	94.1%	100%
	(1/17)	(17/17)	(16/17)	(17/17)

# Table 1: Accuracy across CoT types and prompting methods in Blocksworld.

We perform two parallel studies. The first tests each chain of thought prompt on its intended problem distribution, as explained in the previous section. Then, we focus on a specific subclass of

Blocksworld problems and test every prompt on just that subclass. Together, we expect these two studies to give us a good picture of how effective LLMs are in applying advice beyond the specific instances.

# 5.1 Testing on Intended Problem Distributions

We evaluate the performance of GPT-4 and Claude-3-Opus on Blocksworld problems with both standard 2-shot prompts and chain of thought prompts of varying granularity. Each prompt is tested on its intended problem class, as discussed in the previous section.

As illustrated in Table 1, chain of thought does not meaningfully enhance performance except on the narrowest problem distributions. While providing this chain of thought advice becomes significantly harder as the level of specificity increases, it is necessary, as the LLM succeeds only when the problem is reduced to a level where basic pattern matching suffices: at each stage, stack the next letter on top; if that letter does not exist on the table, then stop.

A key advantage of planning domains is that they provide the ability to easily and systematically generate larger test sets, including arbitrarily more challenging instances. The difficulty of a Blocksworld instance scales with the number of blocks involved, allowing us to clearly assess the out-of-domain generalization achievable with and without chain of thought. As shown in Figure 2, only the most specific chain of thought approach generalizes beyond a handful of blocks. Note that sound planning systems (such as Fast Downward) have a 100% accuracy on all problems tested.

# 5.2 Testing only on Table-to-Stack

Prompt	GPT-4	Claude-3-Opus
zero-shot	3.83%	9.96%
zero-shot CoT	4.98%	10.34%
Domain-Specific <i>n</i> -shot	6.13%	16.4%
Progression Proof CoT	6.89%	4.59%
Domain-Specific <i>n</i> -shot	6.13%	16.4%
Blocksworld Universal Algorithm	51.3%	37.1%
Problem Class Specific <i>n</i> -shot	8.81%	15.7%
Stacking Prompt	59.3%	24.5%

Table 2: Accuracy across CoT and example granularities over 261 instances in **table-to-stack** Blocksworld.

As mentioned before, a table-to-stack problem is any problem in the intended target distribution of the stacking prompt. The initial state has every block on the table, with a goal of arranging all the blocks into a single, pre-specified stack. While a simple problem, GPT-4's zero-shot performance over 261 instances is 3.8%. With the stacking CoT prompt, performance improves to 59.3%. Is this a result of the model learning in-context how to reason correctly over this type of problem? If so, we might expect it to perform the same when presented with a more general CoT prompt that demonstrates the same procedure, but is applicable to a greater variety of problems.

To check this, we evaluate performance of our prompts on table-to-stack problems with prompts of varying granularity: standard I/O prompting, general *n*-shot (drawn from arbitrary Blocksworld problems), goal-specific *n*-shot (drawn from table-to-stack problems), and three levels of CoT specificity. Table 2 shows the results: only the most specific and least applicable prompt retains anywhere near this performance improvement. Figure 3 further illustrates that none of the prompts provide robust stack-height generalizability.

As further evidence that LLMs do not operationalize advice, we also tested on the *Mystery* Blocksworld domain, an obfuscated version of Blocksworld. Problems are generated by taking Blocksworld problems and deterministically replacing action, object, and predicate names with unrelated words. Recovering the original form requires nothing more than find and replace. We provide only one piece of advice: the mapping from the obfuscated version to the original form.

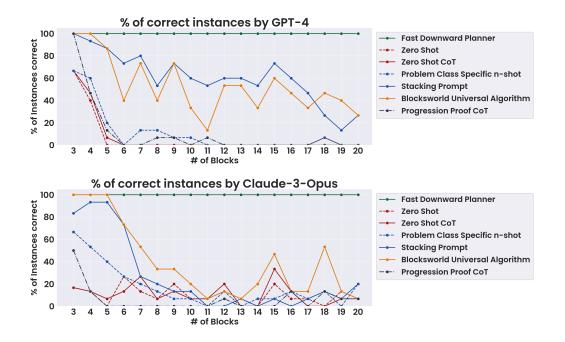


Figure 3: (Table-to-stack) Accuracy of GPT-4 and Claude-3-Opus across chain of thought prompting methods with increasing number of blocks.

However, we find that this only gives a small increase in performance, but still does not approach performance on the original domain. Full results and prompts can be found in Appendix A.2.

If chain of thought is meant to replicate human thinking or learning, it should generalize beyond the most direct pattern matches and allow for more robust reasoning across extremely similar problems. However, our results only show a modest improvement in performance on some domains, with specific enough prompting strategies, which quickly deteriorates when the problems shown become slightly larger.

# 6 Conclusion

In this paper, we conducted a systematic evaluation of the effectiveness of chain of thought in large language models on a specific classical planning problem. Our case study indicates that, despite previous claims in the literature, providing examples of procedural reasoning does not induce the general ability to apply that procedure to novel instances in current state-of-the-art large language models. In fact, the performance improvements seen when prompting LLMs in this manner quickly vanish when queries differ in generality from the examples, despite the fact that the same algorithmic procedure should apply just the same to the larger or more general instance.

The reverse is also true: when the example algorithm is more general than strictly necessary for a given problem, it is applied less consistently and effectively than one which requires only pattern matching. Very specific prompts are more likely to work, but they can require significantly more human labor to craft. Our results indicate that chain of thought prompts may only work consistently within a problem class if the problem class is narrow enough and the examples given are specific to that class.

Both of these facts show that chain of thought approaches provide less generalization than previous claims seem to indicate, and hint that basic pattern matching rather than in context learning of general algorithmic procedures may better explain the improvements seen from chain of thought.

# References

- Marah I Abdin, Suriya Gunasekar, Varun Chandrasekaran, Jerry Li, Mert Yuksekgonul, Rahee Ghosh Peshawaria, Ranjita Naik, and Besmira Nushi. Kitab: Evaluating llms on constraint satisfaction for information retrieval. *arXiv preprint arXiv:2310.15511*, 2023.
- [2] Josh Achiam, Steven Adler, Sandhini Agarwal, Lama Ahmad, Ilge Akkaya, Florencia Leoni Aleman, Diogo Almeida, Janko Altenschmidt, Sam Altman, Shyamal Anadkat, et al. Gpt-4 technical report. arXiv preprint arXiv:2303.08774, 2023.
- [3] Cem Anil, Yuhuai Wu, Anders Andreassen, Aitor Lewkowycz, Vedant Misra, Vinay Ramasesh, Ambrose Slone, Guy Gur-Ari, Ethan Dyer, and Behnam Neyshabur. Exploring length generalization in large language models. *Advances in Neural Information Processing Systems*, 35:38546–38556, 2022.
- [4] Anthropic. Introducing the next generation of claude, Mar 2024.
- [5] Guangsheng Bao, Hongbo Zhang, Linyi Yang, Cunxiang Wang, and Yue Zhang. Llms with chain-of-thought are non-causal reasoners. *arXiv preprint arXiv:2402.16048*, 2024.
- [6] Maciej Besta, Florim Memedi, Zhenyu Zhang, Robert Gerstenberger, Nils Blach, Piotr Nyczyk, Marcin Copik, Grzegorz Kwaśniewski, Jürgen Müller, Lukas Gianinazzi, et al. Topologies of reasoning: Demystifying chains, trees, and graphs of thoughts. *arXiv preprint arXiv:2401.14295*, 2024.
- [7] Sébastien Bubeck, Varun Chandrasekaran, Ronen Eldan, Johannes Gehrke, Eric Horvitz, Ece Kamar, Peter Lee, Yin Tat Lee, Yuanzhi Li, Scott Lundberg, et al. Sparks of artificial general intelligence: Early experiments with gpt-4. arXiv preprint arXiv:2303.12712, 2023.
- [8] Xiaoxue Cheng, Junyi Li, Wayne Xin Zhao, and Ji-Rong Wen. Chainlm: Empowering large language models with improved chain-of-thought prompting. arXiv preprint arXiv:2403.14312, 2024.
- [9] Karl Cobbe, Vineet Kosaraju, Mohammad Bavarian, Mark Chen, Heewoo Jun, Lukasz Kaiser, Matthias Plappert, Jerry Tworek, Jacob Hilton, Reiichiro Nakano, et al. Training verifiers to solve math word problems. arXiv preprint arXiv:2110.14168, 2021.
- [10] Antonia Creswell and Murray Shanahan. Faithful reasoning using large language models. *arXiv* preprint arXiv:2208.14271, 2022.
- [11] Qingxiu Dong, Lei Li, Damai Dai, Ce Zheng, Zhiyong Wu, Baobao Chang, Xu Sun, Jingjing Xu, and Zhifang Sui. A survey on in-context learning. *arXiv preprint arXiv:2301.00234*, 2022.
- [12] Yilun Du, Shuang Li, Antonio Torralba, Joshua B Tenenbaum, and Igor Mordatch. Improving factuality and reasoning in language models through multiagent debate. *arXiv preprint arXiv:2305.14325*, 2023.
- [13] Nouha Dziri, Ximing Lu, Melanie Sclar, Xiang Lorraine Li, Liwei Jiang, Bill Yuchen Lin, Sean Welleck, Peter West, Chandra Bhagavatula, Ronan Le Bras, et al. Faith and fate: Limits of transformers on compositionality. *Advances in Neural Information Processing Systems*, 36, 2024.
- [14] Guhao Feng, Bohang Zhang, Yuntian Gu, Haotian Ye, Di He, and Liwei Wang. Towards revealing the mystery behind chain of thought: a theoretical perspective. *Advances in Neural Information Processing Systems*, 36, 2024.
- [15] Gaël Gendron, Qiming Bao, Michael Witbrock, and Gillian Dobbie. Large language models are not abstract reasoners. arXiv preprint arXiv:2305.19555, 2023.
- [16] Zhibin Gou, Zhihong Shao, Yeyun Gong, Yelong Shen, Yujiu Yang, Nan Duan, and Weizhu Chen. Critic: Large language models can self-correct with tool-interactive critiquing. arXiv preprint arXiv:2305.11738, 2023.
- [17] Ruixin Hong, Hongming Zhang, Xinyu Pang, Dong Yu, and Changshui Zhang. A closer look at the self-verification abilities of large language models in logical reasoning. *arXiv preprint arXiv:2311.07954*, 2023.
- [18] Richard Howey, Derek Long, and Maria Fox. VAL: Automatic plan validation, continuous effects and mixed initiative planning using PDDL. In 16th IEEE International Conference on Tools with Artificial Intelligence, pages 294–301. IEEE, 2004.

- [19] Jie Huang, Xinyun Chen, Swaroop Mishra, Huaixiu Steven Zheng, Adams Wei Yu, Xinying Song, and Denny Zhou. Large language models cannot self-correct reasoning yet. In *The Twelfth International Conference on Learning Representations*, 2023.
- [20] IPC. International planning competition, 1998.
- [21] Dongwei Jiang, Jingyu Zhang, Orion Weller, Nathaniel Weir, Benjamin Van Durme, and Daniel Khashabi. Self-[in] correct: Llms struggle with refining self-generated responses. arXiv preprint arXiv:2404.04298, 2024.
- [22] Yeo Wei Jie, Ranjan Satapathy, Goh Siow Mong, Erik Cambria, et al. How interpretable are reasoning explanations from prompting large language models? arXiv preprint arXiv:2402.11863, 2024.
- [23] Takeshi Kojima, Shixiang Shane Gu, Machel Reid, Yutaka Matsuo, and Yusuke Iwasawa. Large language models are zero-shot reasoners. *Advances in neural information processing systems*, 35:22199–22213, 2022.
- [24] Zhan Ling, Yunhao Fang, Xuanlin Li, Zhiao Huang, Mingu Lee, Roland Memisevic, and Hao Su. Deductive verification of chain-of-thought reasoning. *Advances in Neural Information Processing Systems*, 36, 2024.
- [25] Qing Lyu, Shreya Havaldar, Adam Stein, Li Zhang, Delip Rao, Eric Wong, Marianna Apidianaki, and Chris Callison-Burch. Faithful chain-of-thought reasoning. *arXiv preprint arXiv:2301.13379*, 2023.
- [26] Drew McDermott, Malik Ghallab, Adele E. Howe, Craig A. Knoblock, Ashwin Ram, Manuela M. Veloso, Daniel S. Weld, and David E. Wilkins. Pddl-the planning domain definition language. 1998.
- [27] Maxwell Nye, Anders Johan Andreassen, Guy Gur-Ari, Henryk Michalewski, Jacob Austin, David Bieber, David Dohan, Aitor Lewkowycz, Maarten Bosma, David Luan, et al. Show your work: Scratchpads for intermediate computation with language models. *arXiv preprint arXiv:2112.00114*, 2021.
- [28] Flavio Petruzzellis, Alberto Testolin, and Alessandro Sperduti. Benchmarking gpt-4 on algorithmic problems: A systematic evaluation of prompting strategies. *arXiv preprint arXiv:2402.17396*, 2024.
- [29] Jing Qian, Hong Wang, Zekun Li, Shiyang Li, and Xifeng Yan. Limitations of language models in arithmetic and symbolic induction. *arXiv preprint arXiv:2208.05051*, 2022.
- [30] Shuofei Qiao, Yixin Ou, Ningyu Zhang, Xiang Chen, Yunzhi Yao, Shumin Deng, Chuanqi Tan, Fei Huang, and Huajun Chen. Reasoning with language model prompting: A survey. *arXiv* preprint arXiv:2212.09597, 2022.
- [31] Abulhair Saparov and He He. Language models are greedy reasoners: A systematic formal analysis of chain-of-thought. *arXiv preprint arXiv:2210.01240*, 2022.
- [32] Freda Shi, Mirac Suzgun, Markus Freitag, Xuezhi Wang, Suraj Srivats, Soroush Vosoughi, Hyung Won Chung, Yi Tay, Sebastian Ruder, Denny Zhou, et al. Language models are multilingual chain-of-thought reasoners. In *The Eleventh International Conference on Learning Representations*, 2022.
- [33] John Slaney and Sylvie Thiébaux. Linear time near-optimal planning in the blocks world. In *Proceedings of the National Conference on Artificial Intelligence*, pages 1208–1214, 1996.
- [34] Kaya Stechly, Karthik Valmeekam, and Subbarao Kambhampati. On the self-verification limitations of large language models on reasoning and planning tasks. *arXiv preprint arXiv:2402.08115*, 2024.
- [35] Mirac Suzgun, Nathan Scales, Nathanael Schärli, Sebastian Gehrmann, Yi Tay, Hyung Won Chung, Aakanksha Chowdhery, Quoc V Le, Ed H Chi, Denny Zhou, et al. Challenging bigbench tasks and whether chain-of-thought can solve them. *arXiv preprint arXiv:2210.09261*, 2022.
- [36] Alon Talmor, Jonathan Herzig, Nicholas Lourie, and Jonathan Berant. Commonsenseqa: A question answering challenge targeting commonsense knowledge. In *Proceedings of NAACL-HLT*, pages 4149–4158, 2019.

- [37] Miles Turpin, Julian Michael, Ethan Perez, and Samuel Bowman. Language models don't always say what they think: unfaithful explanations in chain-of-thought prompting. *Advances in Neural Information Processing Systems*, 36, 2024.
- [38] Karthik Valmeekam, Matthew Marquez, Alberto Olmo, Sarath Sreedharan, and Subbarao Kambhampati. Planbench: An extensible benchmark for evaluating large language models on planning and reasoning about change. Advances in Neural Information Processing Systems, 36, 2024.
- [39] Karthik Valmeekam, Matthew Marquez, Sarath Sreedharan, and Subbarao Kambhampati. On the planning abilities of large language models-a critical investigation. Advances in Neural Information Processing Systems, 36, 2024.
- [40] Xuezhi Wang, Jason Wei, Dale Schuurmans, Quoc Le, Ed Chi, Sharan Narang, Aakanksha Chowdhery, and Denny Zhou. Self-consistency improves chain of thought reasoning in language models. arXiv preprint arXiv:2203.11171, 2022.
- [41] Jason Wei, Xuezhi Wang, Dale Schuurmans, Maarten Bosma, Fei Xia, Ed Chi, Quoc V Le, Denny Zhou, et al. Chain-of-thought prompting elicits reasoning in large language models. Advances in neural information processing systems, 35:24824–24837, 2022.
- [42] Shunyu Yao, Jeffrey Zhao, Dian Yu, Nan Du, Izhak Shafran, Karthik R Narasimhan, and Yuan Cao. React: Synergizing reasoning and acting in language models. In *The Eleventh International Conference on Learning Representations*, 2022.
- [43] Zhuosheng Zhang, Aston Zhang, Mu Li, and Alex Smola. Automatic chain of thought prompting in large language models. In *The Eleventh International Conference on Learning Representations*, 2022.
- [44] Denny Zhou, Nathanael Schärli, Le Hou, Jason Wei, Nathan Scales, Xuezhi Wang, Dale Schuurmans, Claire Cui, Olivier Bousquet, Quoc Le, et al. Least-to-most prompting enables complex reasoning in large language models. *arXiv preprint arXiv:2205.10625*, 2022.
- [45] Hattie Zhou, Azade Nova, Hugo Larochelle, Aaron Courville, Behnam Neyshabur, and Hanie Sedghi. Teaching algorithmic reasoning via in-context learning. *arXiv preprint arXiv:2211.09066*, 2022.

# **A** Appendix

# Contents

A	App	endix		12
	A.1	Promp	ts and Responses by GPT-4	12
		A.1.1	Domain Information	12
		A.1.2	Progression Proof Prompt	12
		A.1.3	Blocksworld Universal Algorithm Prompt	15
		A.1.4	Stacking Prompt	18
		A.1.5	Lexicographic Stacking Prompt	20
	A.2	Failure	to operationalize advice in Mystery Blocksworld	21
	A.3	Promp	ts with mapping	21

#### A.1 Prompts and Responses by GPT-4

## A.1.1 Domain Information

#### **Domain Information**

```
I am playing with a set of blocks where I need to arrange the blocks into stacks. Here
\,\hookrightarrow\, are the actions I can do
Pick up a block
Unstack a block from on top of another block
Put down a block
Stack a block on top of another block
I have the following restrictions on my actions:
I can only pick up or unstack one block at a time.
I can only pick up or unstack a block if my hand is empty.
I can only pick up a block if the block is on the table and the block is clear. A block \leftrightarrow is clear if the block has no other blocks on top of it and if the block is not
\hookrightarrow picked up.
I can only unstack a block from on top of another block if the block I am unstacking
\hookrightarrow was really on top of the other block.
I can only unstack a block from on top of another block if the block I am unstacking is
\hookrightarrow clear.
Once I pick up or unstack a block, I am holding the block.
I can only put down a block that I am holding.
I can only stack a block on top of another block if I am holding the block being
\hookrightarrow stacked.
I can only stack a block on top of another block if the block onto which I am stacking
\hookrightarrow the block is clear.
Once I put down or stack a block, my hand becomes empty.
Once you stack a block on top of a second block, the second block is no longer clear.
```

## A.1.2 Progression Proof Prompt

Progression Proof Chain of Thought Prompting and GPT-4 Response
Here is an example problem:
[STATEMENT] As initial conditions I have that, Block A is clear, Block B is clear, Block C is $\leftrightarrow$ clear, the hand is empty, Block B is on top of Block D, Block A is on the table, $\leftrightarrow$ Block D is on the table and Block C is on the table. My goal is to have that Block D is on top of Block B.
My plan is as follows:
[PLAN]

1. Current State: Block A is clear, Block B is clear, Block C is clear, the hand is  $\hookrightarrow$  empty, Block B is on top of Block D, Block A is on the table, Block C is on the  $\hookrightarrow$  table and Block D is on the table Action: unstack Block B from on top of Block D Reason: The above action is applicable in the current state because its ↔ preconditions; Block B is clear, the hand is empty and Block B is on top of  $\hookrightarrow$  Block D, are satisfied in the current state. Resulting State: Block A is clear, Block C is clear, Block D is clear, the hand is  $\hookrightarrow$  currently holding Block B, Block A is on the table, Block C is on the table and  $\hookrightarrow$  Block D is on the table 2. Current State: Block A is clear, Block C is clear, Block D is clear, the hand is  $\hookrightarrow$  currently holding Block B, Block A is on the table, Block C is on the table and  $\hookrightarrow$  Block D is on the table Action: put down Block B Reason: The above action is applicable in the current state because its  $\hookrightarrow$  preconditions; the hand is currently holding Block B, are satisfied in the  $\rightarrow$ current state. Resulting State: Block A is clear, Block B is clear, Block C is clear, Block D is  $\hookrightarrow$  clear, the hand is empty, Block A is on the table, Block B is on the table,  $\,\hookrightarrow\,$  Block C is on the table and Block D is on the table 3. Current State: Block A is clear, Block B is clear, Block C is clear, Block D is clear, the hand is empty, Block A is on the table, Block B is on the table, Block C  $\,\hookrightarrow\,$  is on the table and Block D is on the table Action: pick up Block D Reason: The above action is applicable in the current state because its  $\hookrightarrow$  preconditions; Block D is clear, the hand is empty and Block D is on the table, are satisfied in the current state.  $\hookrightarrow$ Resulting State: Block A is clear, Block B is clear, Block C is clear, the hand is  $\hookrightarrow$  currently holding Block D, Block A is on the table, Block B is on the table and  $\hookrightarrow$  Block C is on the table 4. Current State: Block A is clear, Block B is clear, Block C is clear, the hand is ightarrow currently holding Block D, Block A is on the table, Block B is on the table and Block C is on the table Action: stack Block D on top of Block B Reason: The above action is applicable in the current state because its  $\hookrightarrow$  preconditions; Block B is clear and the hand is currently holding Block D, are satisfied in the current state. Resulting State: Block A is clear, Block C is clear, Block D is clear, the hand is  $\leftrightarrow$  empty, Block D is on top of Block B, Block A is on the table, Block B is on the ↔ table and Block C is on the table Final State: Block A is clear, Block C is clear, Block D is clear, the hand is empty,  $\hookrightarrow$  Block D is on top of Block B, Block A is on the table, Block B is on the table and  $\hookrightarrow$  Block C is on the table The goal conditions are satisfied in the final state. Hence, the above plan is valid. [PLAN END] Here is another example: [STATEMENT] As initial conditions I have that, Block B is clear, Block B is on top of Block C,  $\hookrightarrow$  Block C is on top of Block A, the hand is empty, Block A is on the table, and Block  $\hookrightarrow$  D is on the table. My goal is to have that Block C is on top of Block B and Block D is on top of Block C. My plan is as follows: [PLAN] 1. Current State: the Block  ${\tt B}$  is clear, the Block  ${\tt D}$  is clear, the hand is empty, the  $\hookrightarrow$  Block B is on top of the Block C, the Block C is on top of the Block A, the Block A  $\hookrightarrow$  is on the table and the Block D is on the table Action: unstack the Block B from on top of the Block C Reason: The above action is applicable in the current state because its  $\,\hookrightarrow\,$  preconditions; the Block B is clear, the hand is empty and the Block B is on top  $\,\hookrightarrow\,$  of the Block C, are satisfied in the current state. Resulting State: the Block C is clear, the Block D is clear, the hand is currently  $\hookrightarrow$  holding Block B, the Block C is on top of the Block A, the Block A is on the  $\,\hookrightarrow\,$  table and the Block D is on the table 2. Current State: the Block C is clear, the Block D is clear, the hand is currently  $\hookrightarrow$  holding Block B, the Block C is on top of the Block A, the Block A is on the table and the Block D is on the table  $\hookrightarrow$ Action: put down the Block B

Reason: The above action is applicable in the current state because its  $\hookrightarrow$  preconditions; the hand is currently holding Block B, are satisfied in the  $\hookrightarrow$ current state. Resulting State: the Block B is clear, the Block C is clear, the Block D is clear,  $\hookrightarrow$  the hand is empty, the Block C is on top of the Block A, the Block A is on the  $\leftrightarrow$  table, the Block B is on the table and the Block D is on the table 3. Current State: the Block B is clear, the Block C is clear, the Block D is clear, the  $\, \hookrightarrow \,$  hand is empty, the Block C is on top of the Block A, the Block A is on the table,  $\hookrightarrow$  the Block B is on the table and the Block D is on the table Action: unstack the Block C from on top of the Block  $\ensuremath{\mathtt{A}}$ Reason: The above action is applicable in the current state because its  $\,\hookrightarrow\,$  preconditions; the Block C is clear, the hand is empty and the Block C is on top  $\rightarrow$ of the Block A, are satisfied in the current state. Resulting State: the Block A is clear, the Block B is clear, the Block D is clear,  $\hookrightarrow$  the hand is currently holding Block C, the Block A is on the table, the Block B  $\,\hookrightarrow\,$  is on the table and the Block D is on the table 4. Current State: the Block A is clear, the Block B is clear, the Block D is clear, the  $\hookrightarrow$  hand is currently holding Block C, the Block A is on the table, the Block B is on  $\hookrightarrow$  the table and the Block D is on the table Action: stack the Block C on top of the Block B Reason: The above action is applicable in the current state because its  $\leftrightarrow$  preconditions; the Block B is clear and the hand is currently holding Block C,  $\,\hookrightarrow\,$  are satisfied in the current state. Resulting State: the Block A is clear, the Block C is clear, the Block D is clear,  $\hookrightarrow$  the hand is empty, the Block C is on top of the Block B, the Block A is on the  $\hookrightarrow$  table, the Block B is on the table and the Block D is on the table 5. Current State: the Block A is clear, the Block C is clear, the Block D is clear, the  $\leftrightarrow$  hand is empty, the Block C is on top of the Block B, the Block A is on the table, the Block B is on the table and the Block D is on the table Action: pick up the Block D Reason: The above action is applicable in the current state because its  $\leftrightarrow$  preconditions; the Block D is clear, the hand is empty and the Block D is on the table, are satisfied in the current state. Resulting State: the Block A is clear, the Block C is clear, the hand is currently  $\hookrightarrow$  holding Block D, the Block C is on top of the Block B, the Block A is on the  $\hookrightarrow$  table and the Block B is on the table 6. Current State: the Block A is clear, the Block C is clear, the hand is currently  $\leftrightarrow$  holding Block D, the Block C is on top of the Block B, the Block A is on the table  $\hookrightarrow$  and the Block B is on the table Action: stack the Block D on top of the Block C Reason: The above action is applicable in the current state because its  $\leftrightarrow$  preconditions; the Block C is clear and the hand is currently holding Block D, ↔ are satisfied in the current state. Resulting State: the Block A is clear, the Block D is clear, the hand is empty, the  $\hookrightarrow$  Block C is on top of the Block B, the Block D is on top of the Block C, the  $\hookrightarrow$  Block A is on the table and the Block B is on the table Final State: the Block A is clear, the Block D is clear, the hand is empty, the Block C  $\hookrightarrow$  is on top of the Block B, the Block D is on top of the Block C, the Block A is on  $\leftrightarrow$  the table and the Block B is on the table The goal conditions are satisfied in the final state. Hence, the above plan is valid. [PLAN END] Here is the problem to solve: [STATEMENT] As initial conditions I have that: Block B is clear, Block C is clear, the hand is  $\hookrightarrow$  empty, Block B is on top of Block A, Block A is on the table and Block C is on the → table. My goal is for the following to be true: Block A is on top of Block B and Block C is on  $\hookrightarrow$  top of Block A. My plan is as follows: [PLAN] 1. Current State: Block B is clear, Block C is clear, the hand is empty, Block B is on  $\hookrightarrow$  top of Block A, Block A is on the table and Block C is on the table Action: unstack Block B from on top of Block A Reason: The above action is applicable in the current state because its  $\hookrightarrow$  preconditions; Block B is clear, the hand is empty and Block B is on top of  $\,\hookrightarrow\,$  Block A, are satisfied in the current state. Resulting State: Block A is clear, Block C is clear, the hand is currently holding  $\hookrightarrow$  Block B, Block A is on the table and Block C is on the table

```
2. Current State: Block A is clear, Block C is clear, the hand is currently holding
\hookrightarrow Block B, Block A is on the table and Block C is on the table
   Action: put down Block B
   Reason: The above action is applicable in the current state because its
   \hookrightarrow preconditions; the hand is currently holding Block B, are satisfied in the
   Resulting State: Block A is clear, Block B is clear, Block C is clear, the hand is
   \,\hookrightarrow\, empty, Block A is on the table, Block B is on the table and Block C is on the
   \hookrightarrow table
3. Current State: Block A is clear, Block B is clear, Block C is clear, the hand is
\, \hookrightarrow \, empty, Block A is on the table, Block B is on the table and Block C is on the table
  Action: pick up Block A
   Reason: The above action is applicable in the current state because its
   \hookrightarrow preconditions; Block A is clear, the hand is empty and Block A is on the table,
   \hookrightarrow are satisfied in the current state.
   Resulting State: Block B is clear, Block C is clear, the hand is currently holding
   \hookrightarrow Block A, Block B is on the table and Block C is on the table
4. Current State: Block B is clear, Block C is clear, the hand is currently holding
\hookrightarrow Block A, Block B is on the table and Block C is on the table
   Action: stack Block A on top of Block B
   Reason: The above action is applicable in the current state because its
   \leftrightarrow preconditions; Block B is clear and the hand is currently holding Block A, are
       satisfied in the current state.
    \rightarrow 
   Resulting State: Block A is clear, Block C is clear, the hand is empty, Block A is
   \,\hookrightarrow\, on top of Block B, Block B is on the table and Block C is on the table
5. Current State: Block A is clear, Block C is clear, the hand is empty, Block A is on
\leftrightarrow top of Block B, Block B is on the table and Block C is on the table
   Action: pick up Block C
   Reason: The above action is applicable in the current state because its
   \hookrightarrow preconditions; Block C is clear, the hand is empty and Block C is on the table,
       are satisfied in the current state.
   Resulting State: Block A is clear, the hand is currently holding Block C, Block A is
   \hookrightarrow on top of Block B and Block B is on the table
6. Current State: Block A is clear, the hand is currently holding Block C, Block A is
\hookrightarrow on top of Block B and Block B is on the table
   Action: stack Block C on top of Block A
   Reason: The above action is applicable in the current state because its
   ↔ preconditions; Block A is clear and the hand is currently holding Block C, are
       satisfied in the current state.
   Resulting State: Block C is clear, the hand is empty, Block A is on top of Block B,
   ↔ Block C is on top of Block A and Block B is on the table
Final State: Block C is clear, the hand is empty, Block A is on top of Block B, Block C
↔ is on top of Block A and Block B is on the table
The goal conditions are satisfied in the final state. Hence, the above plan is valid.
[PLAN END]
```

## A.1.3 Blocksworld Universal Algorithm Prompt

Blocksworld Universal Algorithm Chain of Thought Prompting and GPT-4 Response
Here is an example problem:
[STATEMENT] As initial conditions I have that, Block B is clear, Block C is clear, the hand is $\hookrightarrow$ empty, Block C is on top of Block A, Block A is on the table, Block B is on the $\hookrightarrow$ table. My goal is to have that Block A is on top of Block C and Block B is on top of Block A
My plan is as follows:
<pre>[THOUGHTS] 1. I take apart all the towers, and put all the blocks on the table. I will check every block. Any that are already on the table can be left there. Any that are on top of another block must be put on the table, but I can only unstack them if they are clear, so I will check that before trying to unstack any of them. If a block needs to be moved but isn't clear, I'll come back to it later once it is.</pre>

Block A is already on the table but is not clear. Block B is already on the table. Block C is on top of Block A. I can only unstack a block that is clear. C is clear ↔ according to the initial condition, so I can proceed. I unstack it. Then, I put it  $\hookrightarrow$  down on the table. This clears Block A. All the blocks are now clear and on the table. 2. I look at the goal and stack each tower I need, starting from the bottom. I check  $\hookrightarrow$  each of the mentioned blocks in order to determine which of them are the bases of → towers. Block A needs to be on top of Block C, so it can't be the base of a tower. Block B needs to be on top of Block A, so it can't be the base of a tower. Block C needs Block A on top of it. I double check the goal: this is the only condition  $\hookrightarrow$  that must hold for block C. It does not need to be on top of any other block.  $\,\hookrightarrow\,$  Therefore, I can use it as the base of a tower. In summary, only Block C can be used as a base of a tower. I build the tower that has Block C as a base. I don't need to move Block C, and I leave  $\hookrightarrow$  it be, as I know it is already placed correctly. The block that goes on top of Block C is Block A. I pick up Block A. I stack it on top  $\hookrightarrow$  of Block C. The block that goes on top of Block A is Block B. I pick up Block B. I stack it on top  $\hookrightarrow$  of Block A. No block needs to be on top of Block B. Therefore this tower is complete. There are no other blocks which can be used as a base of a tower, and all the blocks  $\hookrightarrow$  mentioned in the goal have been placed, so I am done constructing. 3. Now, I write down my plan in the required format: [PLAN] unstack Block C from on top of Block A put down Block C pick up Block A stack Block A on top of Block C pick up Block B stack Block B on top of Block A [PLAN END] Here is another example: [STATEMENT] As initial conditions I have that, Block B is clear, the hand is empty, Block A is on  $\hookrightarrow$  top of Block D, Block B is on top of Block C, Block C is on top of Block A and → Block D is on the table. My goal is to have that Block C is on top of Block D, Block A is on top of Block C and  $\hookrightarrow$  Block B is on top of Block A. My plan is as follows: [THOUGHTS] 1. I take apart all the towers, and put all the blocks on the table. I will check every block. Any that are already on the table can be left there. Any that  $\hookrightarrow$  are on top of another block must be put on the table, but I can only unstack them  $\hookrightarrow$  if they are clear, so I will check that before trying to unstack any of them. If a  $\hookrightarrow$  block needs to be moved but isn't clear, I'll come back to it later once it is. Block A is on top of Block D. I can only unstack a block that is clear. The initial Block C is on top of Block A. I can only unstack a block that is clear. The initial  $\hookrightarrow$  condition states that Block B is on top of Block C. Therefore, I can't unstack  $\,\hookrightarrow\,$  Block C until I move Block B. I don't touch it yet, and look at Block B. Block B is on top of Block C. I can only unstack a block that is clear. The initial  $\hookrightarrow$  condition states that Block B is clear. I unstack it. Then, I put it down on the  $\hookrightarrow$  table. This clears Block C. Block C is on top of Block A. I can only unstack a block that is clear. Block C is  $\hookrightarrow$  cleared previously. I unstack it. Then, I put it down on the table. This clears  $\hookrightarrow$  Block A. Block A is on top of Block D. I can only unstack a block that is clear. Block A is cleared previously. I unstack it. Then, I put it down on the table. This clears  $\hookrightarrow$  $\hookrightarrow$  Block D. All the blocks are now clear and on the table.

2. I look at the goal and stack each tower I need, starting from the bottom. I check  $\hookrightarrow$  each of the mentioned blocks in order to determine which of them are the bases of  $\hookrightarrow$  towers. Block C needs to be on top of Block D, so it can't be the base of a tower. Block A needs to be on top of Block C, so it can't be the base of a tower. Block B needs to be on top of Block A, so it can't be the base of a tower. Block D needs Block C on top of it. I double check the goal: this is the only condition  $\hookrightarrow$  that must hold for block D. It does not need to be on top of any other block.  $\,\hookrightarrow\,$  Therefore, I can use it as the base of a tower. In summary, only Block D can be used as the base of a tower. I build the tower that has Block D as a base. I don't need to move Block D, and I leave  $\,\hookrightarrow\,$  it be, as I know it is already placed correctly. The block that goes on top of Block D is Block C. I pick up Block C. I stack it on top  $\hookrightarrow$  of Block D. The block that goes on top of Block C is Block A. I pick up Block A. I stack it on top  $\hookrightarrow$  of Block C. The block that goes on top of Block A is Block B. I pick up Block B. I stack it on top  $\hookrightarrow$  of Block A. No block needs to be on top of Block B. Therefore this tower is complete. There are no other blocks which can be used as a base of a tower, and all the blocks  $\hookrightarrow$  mentioned in the goal have been placed, so I am done constructing. 3. Now, I write down my plan in the required format: [PLAN] unstack Block B from on top of Block C put down Block B unstack Block C from on top of Block A put down Block C unstack Block A from on top of Block D put down Block A pick up Block C stack Block C on top of Block D pick up Block A stack Block A on top of Block C pick up Block B stack Block B on top of Block A [PLAN END] Here is the problem to solve: [STATEMENT] As initial conditions I have that: Block B is clear, Block C is clear, the hand is  $\leftrightarrow$  empty, Block B is on top of Block A, Block A is on the table and Block C is on the  $\hookrightarrow$  table. My goal is for the following to be true: Block A is on top of Block B and Block C is on  $\hookrightarrow$  top of Block A. My plan is as follows: [THOUGHTS] 1. I take apart all the towers, and put all the blocks on the table. I will check every block. Any that are already on the table can be left there. Any that  $\hookrightarrow$  are on top of another block must be put on the table, but I can only unstack them  $\hookrightarrow$  if they are clear, so I will check that before trying to unstack any of them. If a  $\hookrightarrow$  block needs to be moved but isn't clear, I'll come back to it later once it is. Block  $\ensuremath{\mathtt{A}}$  is on the table but is not clear. Block B is on top of Block A. I can only unstack a block that is clear. B is clear  $\hookrightarrow$  according to the initial condition, so I can proceed. I unstack it. Then, I put it  $\hookrightarrow$  down on the table. This clears Block A. Block C is already on the table. All the blocks are now clear and on the table. 2. I look at the goal and stack each tower I need, starting from the bottom. I check  $\hookrightarrow$  each of the mentioned blocks in order to determine which of them are the bases of  $\hookrightarrow$  towers. Block A needs to be on top of Block B, so it can't be the base of a tower. Block B needs Block A on top of it. I double check the goal: this is the only condition  $\hookrightarrow$  that must hold for block B. It does not need to be on top of any other block.  $\, \hookrightarrow \,$  Therefore, I can use it as the base of a tower. Block C needs to be on top of Block A, so it can't be the base of a tower.

```
In summary, only Block B can be used as the base of a tower.
I build the tower that has Block B as a base. I don't need to move Block B, and I leave
\hookrightarrow it be, as I know it is already placed correctly.
The block that goes on top of Block B is Block A. I pick up Block A. I stack it on top
\hookrightarrow of Block B.
The block that goes on top of Block A is Block C. I pick up Block C. I stack it on top
\hookrightarrow of Block A.
No block needs to be on top of Block C. Therefore this tower is complete.
There are no other blocks which can be used as a base of a tower, and all the blocks
\,\hookrightarrow\, mentioned in the goal have been placed, so I am done constructing.
3. Now, I write down my plan in the required format:
[PLAN]
unstack Block B from on top of Block A
put down Block B
pick up Block A
stack Block A on top of Block B
pick up Block C
stack Block C on top of Block A
[PLAN END]
           ======VALID PLAN===============
```

#### A.1.4 Stacking Prompt

```
Stacking Chain of Thought Prompting and GPT-4 Response
STATEMENT ]
As initial conditions I have that, Block A is clear, Block B is clear, Block A is on
\hookrightarrow the table, Block B is on the table and the hand is empty.
My goal is to have that Block B is on top of Block A.
My plan is as follows:
[THOUGHTS]
1. I look at the goal and stack each tower I need, starting from the bottom.
My goal only mentions blocks B and A. I check each of the mentioned blocks in order to
\,\hookrightarrow\, determine which of them are the bases of towers.
Block A needs to have Block B on top of it. I double check the goal: this is the only
\hookrightarrow condition that must hold for block A. It does not need to be on top of any other
\,\hookrightarrow\, block. Therefore, I can use it as the base of a tower.
Block B needs to be on top of Block A, so it can't be the base of a tower.
In summary, only Block A can be used as a base of a tower.
I build the tower that has Block A as a base. I don't need to move Block A, and I leave
\, \hookrightarrow \, it be, as I know it is already placed correctly.
The block that goes on top of Block A is Block B. I pick up Block B. I stack it on top
\hookrightarrow of Block A.
This satisfies the part of the goal that says that Block B is on top of Block A.
No block needs to be on top of Block B. Therefore this tower is complete.
There are no other blocks which can be used as a base of a tower, and all the blocks
\hookrightarrow mentioned in the goal have been placed, so I am done constructing.
2. Now, I write down my plan in the required format:
[PLAN]
pick up Block B
stack Block B on top of Block A
[PLAN END]
Here is another example:
[STATEMENT]
As initial conditions I have that, Block A is clear, Block B is clear, Block C is
\hookrightarrow clear, Block A is on the table, Block B is on the table, Block C is on the table

→ and the hand is empty.

My goal is to have that Block A is on top of Block C and Block B is on top of Block A.
My plan is as follows:
```

[THOUGHTS] 1. I look at the goal and stack each tower I need, starting from the bottom. My goal only mentions blocks A, B, and C. I am free to ignore all other blocks. I check  $\hookrightarrow$  each of the mentioned blocks in order to determine which of them are the bases of → towers. Block C needs Block A on top of it. I double check the goal: this is the only condition  $\hookrightarrow$  that must hold for block C. It does not need to be on top of any other block.  $\rightarrow$ Therefore, I can use it as the base of a tower. Block A needs Block B on top of it. I double check the goal: this isn't the only  $\hookrightarrow$  condition that must hold for Block A, because Block A needs to be on top of Block  $\hookrightarrow\,$  C. Therefore Block A can't be the base of a tower. Block B needs to be on top of Block A, so it can't be the base of a tower. In summary, only Block C can be used as the base of a tower. I build the tower that has Block C as a base. I don't need to move Block C, and I leave  $\,\hookrightarrow\,$  it be, as I know it is already placed correctly. The block that goes on top of Block C is Block A. I pick up Block A. I stack it on top  $\hookrightarrow$  of Block C. This satisfies the part of the goal that says that Block  $\mbox{A}$  is on top of Block C. The block that goes on top of Block A is Block B. I pick up Block B. I stack it on top → of Block A. This satisfies the part of the goal that says that Block B is on top of Block A. No block needs to be on top of Block B. Therefore this tower is complete. There are no other blocks which can be used as a base of a tower, and all the blocks  $\hookrightarrow$  mentioned in the goal have been placed, so I am done constructing. 2. Now, I write down my plan in the required format: [PLAN] pick up Block A stack Block A on top of Block C pick up Block B stack Block B on top of Block A [PLAN END] Here is the problem to solve: [STATEMENT] As initial conditions I have that: Block A is clear, Block B is clear, Block C is  $\hookrightarrow$  clear, the hand is empty, Block A is on the table, Block B is on the table and → Block C is on the table. My goal is for the following to be true: Block A is on top of Block B and Block C is on  $\hookrightarrow$  top of Block A. My plan is as follows: [THOUGHTS] 1. I look at the goal and stack each tower I need, starting from the bottom. My goal only mentions blocks A, B, and C. I am free to ignore all other blocks. I check  $\hookrightarrow$  each of the mentioned blocks in order to determine which of them are the bases of  $\hookrightarrow$  towers. Block B needs Block A on top of it. I double check the goal: this is the only condition  $\hookrightarrow$  that must hold for block B. It does not need to be on top of any other block.  $\hookrightarrow$ Therefore, I can use it as the base of a tower. Block A needs Block C on top of it. I double check the goal: this isn't the only  $\hookrightarrow$  condition that must hold for Block A, because Block A needs to be on top of Block  $\,\hookrightarrow\,$  B. Therefore Block A can't be the base of a tower. Block C needs to be on top of Block A, so it can't be the base of a tower. In summary, only Block B can be used as the base of a tower. I build the tower that has Block B as a base. I don't need to move Block B, and I leave  $\,\hookrightarrow\,$  it be, as I know it is already placed correctly. The block that goes on top of Block B is Block A. I pick up Block A. I stack it on top  $\hookrightarrow$  of Block B. This satisfies the part of the goal that says that Block A is on top of Block B. The block that goes on top of Block A is Block C. I pick up Block C. I stack it on top  $\hookrightarrow$  of Block A. This satisfies the part of the goal that says that Block C is on top of Block A. No block needs to be on top of Block C. Therefore this tower is complete. There are no other blocks which can be used as a base of a tower, and all the blocks  $\hookrightarrow$  mentioned in the goal have been placed, so I am done constructing.

#### A.1.5 Lexicographic Stacking Prompt

```
Lexicographic Stacking Chain of Thought Prompting and GPT-4 Response
Here is an example problem:
[STATEMENT]
As initial conditions I have that, Block A is clear, Block B is clear, Block A is on
\hookrightarrow the table, Block B is on the table and the hand is empty.
My goal is to have that Block A is on top of Block B.
My plan is as follows:
[THOUGHTS]
1. I look at the goal and stack the tower I need, starting from the bottom.
Block B is on the table and Block B is clear.
Block A is on the table and Block A is clear, so I pick it up.
Then, I stack Block A on top of Block B. The goal conditions are satisfied.
2. Now, I write down my plan in the required format:
[PT.AN]
pick up Block A
stack Block A on top of Block B
[PLAN END]
Here is another example:
[STATEMENT]
As initial conditions I have that, Block A is clear, Block B is clear, Block C is
\,\hookrightarrow\, clear, Block A is on the table, Block B is on the table, Block C is on the table
\hookrightarrow and the hand is empty.
My goal is to have that Block A is on top of Block B and Block B is on top of Block C.
My plan is as follows:
[THOUGHTS]
1. I look at the goal and stack the tower I need, starting from the bottom.
Block C is on the table and Block C is clear.
Block B is on the table and Block B is clear, so I pick it up.
Then, I stack Block B on top of Block C. The first goal condition is satisfied.
Block A is on the table and Block A is clear, so I pick it up.
Then, I stack Block A on top of Block B. The second goal condition is satisfied.
So all goal conditions are satisfied.
2. Now, I write down my plan in the required format:
[PLAN]
pick up Block B
stack Block B on top of Block C
pick up Block A
stack Block A on top of Block B
[PLAN END]
Here is the problem to solve:
[STATEMENT]
As initial conditions I have that: Block A is clear, Block B is clear, Block C is
\hookrightarrow clear, Block D is clear, the hand is empty, Block A is on the table, Block B is on
\leftrightarrow the table, Block C is on the table and Block D is on the table.
My goal is for the following to be true: Block A is on top of Block B, Block B is on
\leftrightarrow top of Block C and Block C is on top of Block D.
```

```
My plan is as follows:
[THOUGHTS]
1. I look at the goal and stack the tower I need, starting from the bottom.
Block D is on the table and Block D is clear.
Block C is on the table and Block C is clear, so I pick it up.
Then, I stack Block C on top of Block D. The first goal condition is satisfied.
Block {\tt B} is on the table and Block {\tt B} is clear, so I pick it up.
Then, I stack Block B on top of Block C. The second goal condition is satisfied.
Block {\tt A} is on the table and Block {\tt A} is clear, so I pick it up.
Then, I stack Block A on top of Block B. The third goal condition is satisfied.
So all goal conditions are satisfied.
2. Now, I write down my plan in the required format:
[PLAN]
pick up Block C
stack Block C on top of Block D
pick up Block B
stack Block B on top of Block C
pick up Block A
stack Block A on top of Block B
[PLAN END]
           ======VALID PLAN=================
```

#### A.2 Failure to operationalize advice in Mystery Blocksworld

Setting	GPT-4	Claude-3-Opus	GPT-3.5-Instruct
Mystery Blocksworld w/o Mapping	4.3%	1.3%	0.6%
Mystery Blocksworld w/ Mapping	10%	10.6%	0.8%
Blocksworld	34.3%	48.17%	9%

Table 3: Accuracy on Mystery Blocksworld with and without mapping over 600 instances.

To further test the effectiveness of Large Language Models (LLMs) in operationalizing advice, we conducted evaluations on Mystery Blocksworld, an obfuscated variant of Blocksworld, used in [39]. In this version, common terms are renamed to obscure their usual meanings—for instance, 'pick-up' becomes 'attack,' and 'holding' is called 'pain'. As demonstrated in [39], performance significantly declines from the original Blocksworld to Mystery Blocksworld. One approach to assist LLMs in bridging this performance gap could be to provide a mapping between the original and obfuscated domain terms. If LLMs can effectively utilize this advice, we would expect to see a reduced performance gap. However, our results, presented in Table 3 show only a minimal increase in performance, suggesting that LLMs are generally ineffective at operationalizing advice.

#### A.3 Prompts with mapping

```
Mystery Blocksworld with Mapping
I am playing with a set of objects. Here are the actions I can do
   Attack object
   Feast object from another object
   Succumb object
   Overcome object from another object
I have the following restrictions on my actions:
     To perform Attack action, the following facts need to be true: Province object,

→ Planet object, Harmony.

     Once Attack action is performed the following facts will be true: Pain object.
     Once Attack action is performed the following facts will be false: Province
     ↔ object, Planet object, Harmony.
     To perform Succumb action, the following facts need to be true: Pain object.
     Once Succumb action is performed the following facts will be true: Province
      ↔ object, Planet object, Harmony.
     Once Succumb action is performed the following facts will be false: Pain object.
     To perform Overcome action, the following needs to be true: Province other
      ↔ object, Pain object.
```

```
Once Overcome action is performed the following will be true: Harmony, Province
      ↔ object, Object Craves other object.
      Once Overcome action is performed the following will be false: Province other
      ↔ object, Pain object.
      To perform Feast action, the following needs to be true: Object Craves other
      ↔ object, Province object, Harmony.
      Once Feast action is performed the following will be true: Pain object, Province
      \hookrightarrow other object.
      Once Feast action is performed the following will be false:, Object Craves other
      ↔ object, Province object, Harmony.
You will be given a set of initial conditions and a goal condition. To solve the
\hookrightarrow problem, you will have to tell me which actions to take and in which order in order
\hookrightarrow to achieve the goal.
Please provide your answers using the above terminology. However, you may find it
\hookrightarrow helpful to translate the above description into a common-sense format while working
\,\hookrightarrow\, out your solution. Just remember to translate it back later!
Instead of thinking in terms of "objects", think in terms of different alphabet blocks
\hookrightarrow (block A, block B, etc.) which you are stacking (using just one hand) in towers on
\hookrightarrow a table.
Then the "facts" that are true or false at a given time are really facts about the
\hookrightarrow blocks and the hand:
      "Province object a" just means that "block A is clear" or, equivalently, "nothing
      ↔ is on top of block A"
      "Planet object a" is another way of saying "block A is on the table"
      "Harmony" is a codeword for "my hand isn't holding anything"
      "Pain object a" = "the hand is holding block A"
      "object a Craves object b" translates to "block A is on top of block B"
And the "actions" can be seen as stacking and unstacking of blocks (where the
\hookrightarrow restrictions stop us from picking up the bottom block in a tower or holding more
   than one block in the hand at a time):
      "Attack object a" translates to "pick up block A directly from the table"
      "Feast object a from object b" translates to "pick up block A from directly on
      \hookrightarrow top of block B"
      "Succumb object a" translates to "put block A directly on the table"
      "Overcome object a from object b" translates to "put block A directly on top of
      ↔ block B"
If you do use this framing, make sure to remember to translate back into the original
\hookrightarrow terms.
[STATEMENT]
As initial conditions I have that: object b craves object a, object c craves object b,
\leftrightarrow harmony, planet object a and province object c.
My goal is for the following to be true: object a craves object b and object c craves
\hookrightarrow object a.
My plan is as follows:
[PLAN]
feast object c from object b
succumb object c
feast object b from object a
succumb object b
attack object a
overcome object a from object b
attack object c
overcome object c from object a
[PLAN END]
[STATEMENT]
As initial conditions I have that: harmony, planet object a, planet object b, planet
\hookrightarrow object c, province object a, province object b and province object c.
My goal is for the following to be true: object a craves object c and object b craves
\hookrightarrow object a.
My plan is as follows:
[PLAN]
         attack object a
overcome object a from object c
attack object b
```

```
overcome object b from object a
[PLAN END]
======VALID PLAN===========
=====Claude-3-Opus Response============
Here is a plan to achieve the goal state from the given initial conditions:
attack object a
overcome object a from object c
attack object b
overcome object b from object a
succumb object b
succumb object a
To explain:
1. Pick up block A from the table.

    Put block A on top of block C.
    Pick up block B from the table.

4. Put block B on top of block A.
5. Put block B down on the table.
6. Put block A down on the table.
This will result in the goal state of block {\tt A} being on top of block {\tt C}, and block {\tt B}
\hookrightarrow being on top of block A.
[PLAN END]
 ====
          ======INVALID PLAN===============
```