# Large Language Models (LLMs) as Agents for Augmented Democracy

Jairo F. Gudiño<sup>1</sup>, Umberto Grandi<sup>2</sup>, and César Hidalgo<sup>13\*†</sup>

Center for Collective Learning, University of Toulouse & Corvinus University of Budapest
 IRIT, Université Toulouse Capitole, Toulouse, France
 Toulouse School of Economics and Université Toulouse Capitole

**Keywords:** Digital Democracy, Algorithmic Democracy, Artificial Intelligence, Digital Twins, Direct Democracy.

# Summary

We explore the capabilities of an augmented democracy system built on off-the-shelf LLMs fine-tuned on data summarizing individual preferences across 67 policy proposals collected during the 2022 Brazilian presidential election. We use a train-test cross-validation setup to estimate the accuracy with which the LLMs predict both: a subject's individual political choices and the aggregate preferences of the full sample of participants. At the individual level, the accuracy of the out of sample predictions lie in the range 69%-76% and are significantly better at predicting the preferences of liberal and college educated participants. At the population level, we aggregate preferences using an adaptation of the Borda score and compare the ranking of policy proposals obtained from a probabilistic sample of participants and from data augmented using LLMs. We find that the augmented data predicts the preferences of the full population of participants better than probabilistic samples alone when these represent less than 30% to 40% of the total population. These results indicate that LLMs are potentially useful for the construction of systems of augmented democracy.

# Introduction

In principle, democracy is a government *of, for*, and *by* the people. In practice, however, democracies are constrained by trade-offs between the frequency, scope, and means of deliberation and participation. Today, many democracies rely on the use of intermediaries between the people and its sovereign power. This need for

†Present address: Department of Social and Behavioural Sciences, Toulouse School of Economics, 1 Esplanade de l'Université, 31080 Toulouse Cedex 06 France

<sup>\*</sup>Author for correspondence (cesar.hidalgo@tse-fr.eu).

intermediation, however, has come repeatedly into question together with improvements in communication technologies.

Back in the 1960s, Joseph Licklider, an American psychologist and computer scientist, suggested that a "man-computer symbiosis" of "cooperative interaction" could perform "collaborative decision-making tasks" better than either part alone [1,2]. More recently, the need for intermediation was questioned first, by the proponents of e-democracy solutions during the late 1990s and early 2000s web 2.0. revolution [3–6], and then again, by the proponents of the use of artificial intelligence as a means to augment democratic participation [7–11].

In this paper, we explore the use of large language models (LLMs) as a mean to create the software agents needed to power augmented forms of democracy. That is, using LLMs to train personalized digital-twins to act as intermediators or assistants augmenting the participatory ability of each voter [7]. We build and test these LLM agents using data collected in a collaborative government program experiment conducted during the 2022 Brazilian presidential election [12]. In that experiment, volunteer participants were asked to select among 67 policies extracted from the government programs of Brazil's two main presidential candidates (Luis Inácio "Lula" da Silva and Jair Bolsonaro) using a paired comparison system. These volunteers were also invited to self-report a variety of demographic characteristics (sex, political orientation, location, and age). Here we use this preference and demographic data to fine tune four popular off-the-shelf LLMs (Llama-2 7B, Chat GPT 3.5 Turbo, Mistral 7B, and Falcon 7B) and explore the potential and limitations of using LLMs to build software agents for augmented democracy. We find that while these off-the-shelf LLMs are only mildly accurate when it comes to predicting individual preferences (69%-76%), they can effectively augment data for small samples of participants (~10% to 20% of total participant population). These findings advance our understanding of the potential and limitations of augmented democracy systems.

#### Democracy and Technology

Democracy is an institution that has long been bound and affected by communication technologies. It is hard to think about the rise of modern democracies without the printing press [13–15], just like it is hard to understand the democratic practices of the twentieth century without acknowledging the role played by newspapers, radio, and television. In the last thirty years, the communication landscape changed once again with the growth of the internet: a technology that has affected the practice modern democracy [16–18]. In this paper, our goal is not to

study the impact of communication technologies on modern forms of democracy, but to explore the use of LLMs as a mean to construct agents to augment it.

Augmented democracy is the idea of using software agents to scale democratic participation to finer-grained levels, where voters or individuals not only choose representatives, but participate in instances of direct participation. As a mean to increase the frequency, granularity, and coverage of this participation, augmented democracy systems propose the use personalized software agents [7–10]. This makes augmented democracy a variant of digital democracy [19–21] in which each citizen can choose to train a software agent to work for them as a personalized representative. These representatives are required to learn the preferences of their constituents with the goal of scaling their participation (e.g. citizens choosing among 100s of policy items or proposals instead of choosing only among a handful of candidates). The idea of augmented democracy, therefore, builds on recent crowdsourcing efforts and platforms [12,22–29], but adds AI as a way to scale participation that is often incomplete and episodic.

In recent years, some scholars have begun to explore the idea of augmented democracy [7–10,30–38]. The technical literature includes efforts focused on cryptographic solutions to privacy and verification concerns [30,31], which are relevant to all forms of digital civic engagement, and data augmentation using matrix completion techniques [31] or LLMs, as in recent work on participatory budgets [8] and direct democracy in Switzerland [39]. Some technical work also explored the creation of deliberative forms of augmented democracy by creating conversational social media agents [33] or by using LLMs to simulate the responses of citizens with different political views [37]. On the philosophical side, efforts have focused on the critical and ethical comparison of different forms of digital democracy, including augmented democracy [9,10,32,35,35,40].

But why consider LLMs as a mean to create agents for augmented democracy? First, LLMs have language abilities that make them an interesting choice for the creation of software agents interacting with policy proposals and citizen preferences expressed in the form of text. Second, by being trained on large text corpora, LLMs are likely to already encode information about policy preferences of the populations that generated those texts, as well as correlations between these preferences and the demographic characteristics of individuals in that population. Third, LLMs are part of a competitive global market including hundreds of options (the latest Open LLM leaderboard on Hugging Face contains hundreds of LLMs [41]). This competitive market makes LLMs attractive for building augmented democracy systems, since it would allow users to choose and switch

among providers of data augmentation services. Yet, there are also negative reasons to explore the potential of LLMs as a mean to create systems of augmented democracy. LLMs are known to exhibit biases and limitations [42–45], which could set a ceiling on their ability to represent people with different political views and opinions.

Here, we explore the capabilities of an augmented democracy system powered by LLMs by using data on policy preferences collected in an online participatory experiment in Brazil as a source of ground truth information. We use this data to explain different modes of augmentation and to develop benchmarks for both, individual and aggregate preferences. These findings contribute to our understanding of the use of LLMs as a mean to create agents for augmented democracy.

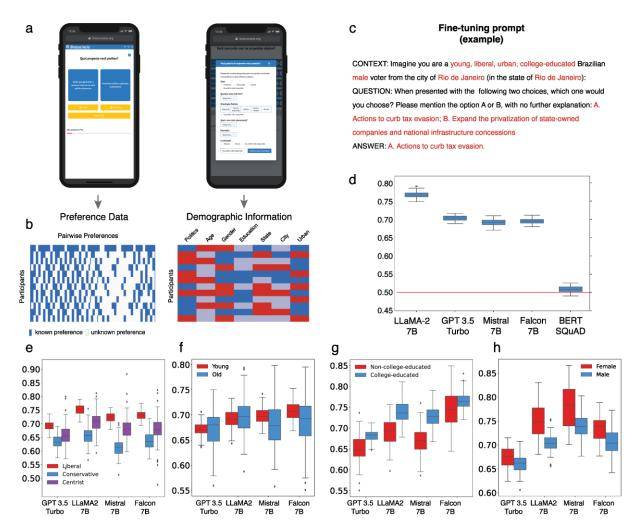
# Results and Methods

Figure 1 a and b shows the basic data we use to train and evaluate LLMs predictions. This is data collected in Brazucracia.org, an online participatory experiment conducted during Brazil's 2022 presidential election [12]. In Brazucracia participants were asked to select among pairs of proposals extracted from the government programs of the two main candidates of the 2022 Brazilian election (see Figure 1a). For instance, to prioritize among: "investing in clear and renewable energy," a proposal that was present in the program of both Lula and Bolsonaro, or "strengthening of the subsided pharmacies program," a proposal that was present only in the government program of Lula. During the process, participants were also invited to fill out a basic demographic survey (age, political ideology, rural/urban area, educational attainment, gender, age, and geographic location), which we can use to connect their preferences to their stated demographic characteristics. The collection of this data was approved by TSE-IAST Review Board for Ethical Standards in Research, under the reference code 2022-07-001 and was made publicly available together with the publication of [12]. Our dataset consists of 8,719 pairwise preferences elicited by 267 participants over a universe of 67 proposals. More details about the dataset and data adequacy checks are presented in Appendices A and B of the Supplementary Material and in reference [12].

We use this data to explore the ability of the LLMs to model the individual and collective preferences of this population of 267 participants. Going forward this population represents our statistical universe and will refer to it as the full sample or complete sample of participants. That is, this study is not focused on estimating preferences for the general population of Brazil (as we lack the data to do so), but on understanding how

samples from this universe of participants (e.g. a 20% random sample of only 53 participants) can be used to estimate the preferences of the entire universe (the 267 participants).

First, we will explore the ability of LLMs to model individual preferences. That is, we will use a train-test cross-validation setup to study the ability of the LLMs to predict the preferences of individuals withheld from the training data but available in the test data. Then, we will study the overall ability of the LLMs to reproduce the aggregate preferences observed in the data, by comparing the ability of pure and augmented random samples to reproduce the aggregate preferences of the full population of participants.



**Figure 1** a Data was collected in brazucracia.org, a collaborative government program builder deployed during the 2022 Brazilian presidential elections [12]. **b** Brazucracia data consisted of pairwise preference data and demographic data for each participant. **c** Example of the "mad-libs" style prompt used to fine-tune the LLMs. **d** Accuracies obtained on the 50% test set of five LLMs. **e-h** Comparison of the accuracies obtained for samples with different demographic characteristics, by **e** political ideology, **f** age (older and younger than 50), **g** education, and **h** sex. All samples were balanced by downsampling

the variable with the largest representation in the data. Confidence intervals at 99% are calculated through bootstrapping with 100 iterations.

We begin by splitting our data randomly into a training set (50% of participants) and a test set (50% of participants). We use the training set to train LLMs using the following procedure (Figure 1 c):

First, we create prompts that encapsulate the demographic characteristics of each participant. For example, for a 26 years-old liberal male with a master's degree living in Rio de Janeiro, who in *Brazucracia* selected the proposal: "actions to curb tax evasion" over the proposal "expand the privatization of state-owned companies and national infrastructure concessions" we would feed the LLM the prompt in Figure 1 c as well as a prompt reversing the order of the proposals to compensate for the fact that LLMs exhibit biases depending on the order of the text [45].

We use these prompts to fine-tune LLMs to connect a participants' policy preferences with their demographic characteristics. All fine-tuning is executed at temperature zero to increase reproducibility.

Next, we test the ability of LLMs to predict the preferences of participants using four off-the-shelf LLMs: (i) GPT 3.5 Turbo [46], a model trained with proprietary architecture and data, (ii) LLaMA-2 7B [47] and (iii) Mistral 7B [48] two open-weight models trained on proprietary data, and (iv) Falcon 7B [49], an open-weight model trained on public data. We also include a foundation model trained on public data (BERT SQuAD - BERT for Question Answering) [50] as a benchmark. We use this simpler model (of an older vintage and with fewer parameters) to test whether present day LLMs, which are more intensive on their use of computational resources [51], are needed for this augmentation task or if a simpler model would do. We do not present results for GPT-4 as fine-tuning options were not yet publicly available at the time of writing this paper. Details of the fine-tuning process for each LLM are presented in Appendix C of the Supplementary Material.

#### **Individual Preferences**

Figure 1 d shows the percentage of times that a fine-tuned LLM trained on a random sample of 50% of the participants correctly predicts a pairwise choice from a participant in the test-set composed of the remaining 50%. Ninety five percent confidence intervals are calculated through bootstrapping with 100 iterations. In this test, LLaMA-2 registers the highest accuracy (76.68%  $\pm$  0.0014) followed by GPT 3.5 Turbo (70.4%  $\pm$  0.0013),

Mistral 7B (69.4%  $\pm$  0.0017), and Falcon 7B (69.3%  $\pm$  0.0014). BERT SQuAD does not perform better than random (50.83%  $\pm$  0.0015), making it relatively unsuitable for this data augmentation task.

Next, we explore how the accuracy of these models relates to the demographic characteristics of the population of participants. This will help us explore the potential biases of these models. For instance, we would like to determine if LLMs predict better the preferences of college-educated participants by comparing the accuracies obtained when predicting the preferences elicited by college and non-college educated participants in the test set.

Because our data is unbalanced (e.g. we have more liberal than conservative participants), we retrain our models using balanced data subsamples generated by randomly selecting a smaller sample from the overrepresented subset. For instance, if our training data contains 70 individuals associated with characteristic A and 30 associated with characteristics B, we fine-tune a new model using the 30 individuals associated with B and a random sample of 30 individuals associated with A. We then generate predictions for individuals in the test set using these LLMs and compare the accuracies obtained for individuals associated with A and B.

Figure 1 e to h show the accuracies obtained by the LLMs on subsets of participants with different self-reported political views (liberal/conservative) (figure 1 e), age (younger and older than fifty) (figure 1 f), education (college educated/non-college educated) (figure 1 g), and sex (male/female) (figure 1 h).

Across all four LLMs, we find accuracies to be higher when predicting the preferences of liberal participants compared to conservatives and centrists (see SM for details). These differences are significant for all LLMs (all p-values<0.01 see SM appendix F). When it comes to age, we find a slight but significant tendency to predict the preferences of younger participants more accurately in Mistral 7B and Falcon 7B. When it comes to education, we find that all LLMs predict the preferences of college educated participants more accurately than those of non-college educated participants (all p-values < 0.01, see SM appendix F). Finally, when we split our data by self-reported sex, we find that, with the exception of GPT 3.5 Turbo, the LLMs reproduce more accurately the preferences of female participants (all p-values < 0.01, see SM appendix F). This adds evidence to the idea that LLMs may overrepresent young, educated, and left wing views [52,53].

#### Aggregate preferences

Next, we explore whether we can use these LLMs to improve our ability to estimate the aggregate preferences of the population starting form a random sample. As a benchmark, we estimate the accuracy with which a probabilistic sample of participants predicts the preferences of the full sample. That is, we ask if a probabilistic sample plus an LLM trained on that sample is better at predicting the aggregate preferences of the full population than the probabilistic sample alone.

As a measure of aggregate preferences, we use the win-rate of each policy proposal. This is a Borda inspired score that we can estimate for incomplete preference data. It is defined as the fraction of times a proposal is selected out of a pair. A win rate of one (or 100%) indicates that a proposal was always chosen over others and a win rate of zero indicates that a proposal was never chosen over others. Win rate is, therefore, a measure of the overall acceptance of a proposal among the population of participants.

Formally, let  $w_{ij}$  be the number of times proposal i was selected over proposal j. Then the win rate  $W_i$  of proposal i is defined as:

$$W_i = \frac{\sum_j w_{ij}}{\sum_j (w_{ij} + w_{ji})}$$

To estimate the ability of a random sample to represent the aggregate preferences of the full population we need to estimate the win rate  $W_i$  of each proposal twice, once for the full sample (all 267 participants and all their elicited preferences) and another time using data from a random sample (Figure 2 a). We then compare the similarity between the estimated win rates by calculating the  $R^2$  of their Pearson correlation (Figure 2 b). An  $R^2=100\%$  indicates that the win rates obtained using the sample are identical than those obtained for the full population, meaning that the sample can reproduce the aggregate preferences of the larger population.

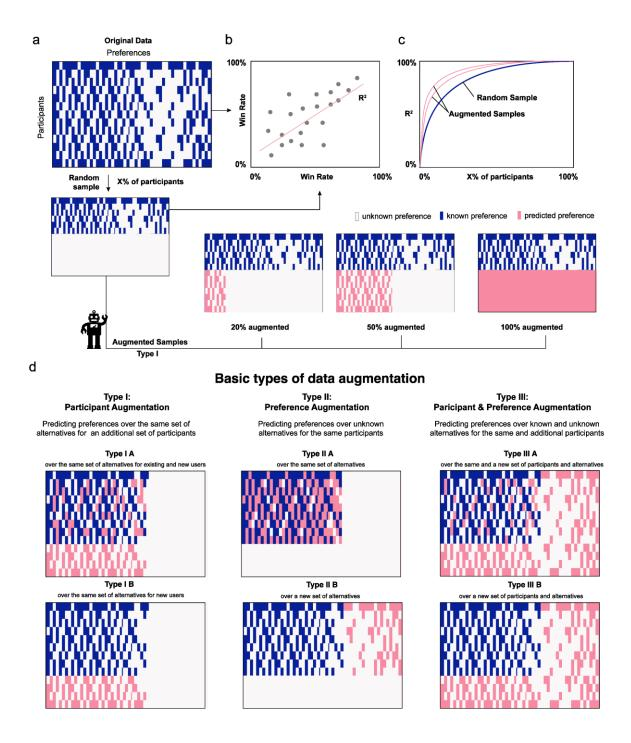
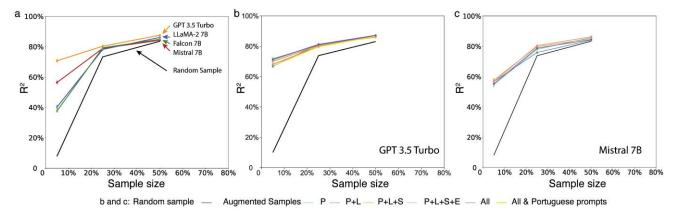


Figure 2 augmentation and validation procedure. a We represent preference data using a matrix in which each row represents a participant and each column a preference over a pair of policy proposals. We can sample this data randomly, and augment that sample, to estimate the ability of the random and augmented samples to reproduce the data of the complete sample. b We assess the ability of a random or an augmented sample to reproduce the aggregate preferences of the full sample by comparing the win rates among the proposals and estimating the resulting  $R^2$  statistics. c We plot the  $R^2$  of the win-rates comparing a random or an augmented sample of size x with the full sample as a way to estimate the accuracy

with which that sample of size x represents the aggregate preferences of the full sample. d Different data augmentation procedures.

Next, we explain our data augmentation procedure (Figure 2 d). In principle there are multiple ways in which one could augment preference data. Figure 2 d shows three types of data augmentation (Types I to III). Type I involves augmentation of the participants in the sample, which involves predicting the preferences of additional participants based on external information about them, in our case, demographic characteristics (e.g. age, sex, education, etc.). Type II involves predicting additional preferences for the existing set of participants. This could involve predicting unelicited preferences over the same alternatives (Type II A) or predicting preferences for new alternatives (Type II B). In our case, Type II B would include predictions over alternatives that were not part of the 67 proposals presented in Brazucracia. There is also a Type II C which combines these two. Finally, Type III involves predictions for both, new participants, and new alternatives (and is a combination of Types I and II).



**Figure 3.** Comparing augmented and random samples. We estimate the accuracy with which a sample of size x% is able to reproduce the aggregate ranking of preferences of the full population using the R<sup>2</sup> statistic. **a.** Comparison between a probabilistic sample of size x precent and an augmented sample (Type I B) generated with LLMs fine-tuned on the same data. **b.** Same as **a** but using a different set of demographic characteristics to train each LLM (P=Political Ideology (liberal, conservative, centrist), L=Location (city and state), S=Sex (male, female), E=Education level (non-college educated, college educated). **c** Same as **b** but for Mistral 7B.

Figure 3 a show a direct example of a Type I B augmentation process using Chat GPT 3.5 Turbo, LLaMA-2 7B, Falcon 7B, and Mistral 7B. The black dashed line shows the ability of a random sample of 5%, 25% and 50% of participants to reproduce the aggregate preferences of the full population and the colored lines show the accuracy of this data augmented by each of these LLMs. The colored lines show estimates obtained by augmenting this random sample with preferences predicted using an LLM trained directly on it. We use this LLM to augment the data by predicting the elicited preferences of an extra 20% of the remaining population (e.g. 20% of the remaining 95% of the population in the case of the 5% sample). For the 5% random sample this

provides a substantial boost, from about R<sup>2</sup>~30% to R<sup>2</sup>~75%, and even at a 25% random sample the boost provided by the LLMs is substantial (about 7 to 10 percentage points). We do not provide results for non-fine-tuned models as these models always choose the first alternative (A) at zero temperature. These results show that an augmented sample can be better at reproducing the preferences of the full population of participants than a random sample, especially for small sample sizes.

Figure 3 b and c repeat this procedure while varying the demographic characteristics used to train the LLMs (e.g. including or not information about a participant's level of education) for both GPT 3.5 Turbo and Mistral 7B. Overall, we find that the accuracy of the augmented samples does not depend strongly on the demographic variables included or if we change the language of the training prompts and the consultation from English to Portuguese [54].

#### Discussion

Is the world ready to explore augmented forms of civic participation? In 2019, IE's University Center for Governance and Change published a report where 2,576 people from eight European countries responded to questions about digital technology [55]. According to Calvo and Garcia-Marza [56], this revealed a digital paradox, since 70% of respondents believed "digital transformation needs to be controlled to avoid" its negative impacts in society, while a non-negligible proportion of the respondents (25%) indicated they be "in favor of letting an artificial intelligence make important decisions about the running of their country."

These numbers provide some food for thought. On the one hand, we live in a world that is anxious about the societal implications of digital technology. On the other hand, there seems to be an important number of citizens that is willing to give some civic power to AI. But are those willing to give AI a chance in theory, are willing to do so in practice? The evidence so far points to the contrary. A first wave of efforts to create centralized AI representatives such as SAM in New Zealand [57], Alisa in Russia [58], Leader Lars in Denmark [59], ION in Romania[60], and AI Mayor in Japan [61], gathered more media support than success at the ballot box. The case of AI mayor in Tama City, a 150,000 people suburb of Tokyo, is particularly interesting, since the support for the AI mayor decreased instead of increased in subsequent elections. In its first appearance, in 2018, it made it to the second round after receiving 4,013 votes. In a more recent election in 2022 AI Mayor received only 516.

Against this backdrop of efforts, augmented democracy remains still a relatively unexplored idea [8,39]. It is also different from the creation of AI politicians, as it does not involve the creation of a single AI representative designed to "listen to everyone," but an ensemble of AI agents, each controlled by its own human. Institutionally, this makes augmented democracy more like a network or market than a hierarchy. This market-like structure requires the availability of easy to use, easy to train, and easy to switch from, off-the-shelf AI alternatives, making LLMs an interesting building block for the creation of augmented democracy systems.

In this paper, we contributed to the early exploration of augmented democracy systems by fine-tuning four off-the-shelf LLMs and studying their ability to anticipate organically collected fine-grained political preferences collected during the 2022 Brazilian presidential election [12]. We found that LLMs predict pairwise preferences with an accuracy ranging from 69 to 76 percent and exhibit higher accuracies for participants that self-reported as female, liberal, and more educated. We then explored the ability of LLMs to augment participation data in an exercise in which we used a sample of our data to predict the aggregate preferences of the full population of participants. This exercise showed that the LLMs provide an effective augmentation for small sample sizes (<30%), resulting in estimates of the aggregate preferences of a population that are more accurate than those obtained from the random sample alone.

Yet, despite these findings, this paper still leaves more questions unexplored than explored. On the one hand, we use LLMs only in a context of preference aggregation, where the idea of using AI to explore augmented forms of deliberation is also a promising avenue of research [62–64]. Also, we do not explore how traditional forms of deliberation might change in the context of preferences being elicited in an augmented democracy system. On the other hand, we explore only one type of augmentation (Type I B), leaving questions about other forms of augmentation for future research. We also do not use multiagent systems, which in some cases have been shown to be more accurate than single agent LLMs [65,66]. Finally, our exploration of LLMs was far from comprehensive, and did not include some of the latest models (e.g. GPT-4) or multiple variations in the prompts used to train and query the LLMs. But these are only some of the limitations of our work.

There are also important limitations involving the representation of both, preferences, and participants. The idea of augmented democracy is based on the construction of digital twins, which in the case of this paper, were constructed using a minimalistic representation of each agent (a relatively short vector or demographic characteristics and pairwise preferences). This is a far cry from the state of the art of digital twin creation, such as the recent digital twin demo released by LinkedIn founder's Reid Hoffman [67]. The demo involved a video

interview in which Hoffman interviewed and was interviewed by his digital twin, which was trained among other things on his many books. Certainly, digital twins could be made more accurate with more and better data, but the differential availability of that data adds to the challenge of political representation, since the production of the data needed to train AI systems (e.g. text, video) is uneven among the population.

Moreover, the data we used in this paper comes from a sample that is rather small, and thus, statistically relatively underpowered (only 267 individuals). So, we can expect some of these results to improve in both accuracy and robustness in the presence of larger/more comprehensive data.

While our study contributes to the understanding of augmented forms of civic participation, much work remains to be done. Moving forward, it is crucial to engage in investigations to improve our understanding of AIs as tools for preference aggregation and societal deliberation, while engaging on the critical examination of the use of AI as a potentially socially transformative tool. Ultimately, these advancements will require further interdisciplinary research as the potential impact of AI as a tool for augmenting democracy is a rather uncharted territory. We hope these findings contribute to stimulate and organize that exploration.

### Acknowledgments

We acknowledge the support of the Agence Nationale de la Recherche grant number ANR-19-P3IA-0004, the 101086712-LearnData-HORIZON-WIDERA-2022-TALENTS-01 financed by European Research Executive Agency (REA) (https://cordis.europa.eu/project/id/101086712), IAST funding from the French National Research Agency (ANR) under grant ANR-17-EURE-0010 (Investissements d'Avenir program), the European Lighthouse of AI for Sustainability [grant number 101120237-HOR-IZON-CL4-2022-HUMAN-02], the Obs4SeaClim 101136548-HORIZON-CL6-2023-CLIMATE-01 and ANITI ANR-19-P3IA-0004.

# References

1. Licklider JC. 1960 Man-computer symbiosis. *IRE transactions on human factors in electronics*, 4–11.

- 2. Licklider JC, Taylor RW. 1968 The computer as a communication device. Science and technology 76, 1–3.
- 3. Kelshaw T, Lemesianou CA. 2010 Emerging Online Democracy: The Dynamics of Formal and Informal Control in Digitally Mediated Social Structures. In *Handbook of Research on Social Interaction Technologies and Collaboration Software: Concepts and Trends*, pp. 404–416. IGI Global. (doi:10.4018/978-1-60566-368-5.ch036)
- 4. Breindl Y, Francq P. 2008 Can Web 2.0 applications save e-democracy? A study of how new internet applications may enhance citizen participation in the political process online. *International Journal of Electronic Democracy* **1**, 14–31.
- 5. Chadwick A. 2008 Web 2.0: New challenges for the study of e-democracy in an era of informational exuberance. *Isjlp* **5**, 9.
- 6. Reddick CG, Aikins SK. 2012 Web 2.0 technologies and democratic governance. Springer.
- 7. Hidalgo C. 2018 A bold idea to replace politicians. *Vancouver: TED. URL=< https://www.ted.com/talks/cesar\_hidalgo\_a\_bold\_idea\_to\_replace\_politicians* **11731**.
- 8. Yang JC, Korecki M, Dailisan D, Hausladen CI, Helbing D. 2024 LLM Voting: Human Choices and AI Collective Decision Making. *arXiv* preprint arXiv:2402.01766
- 9. García-Marzá D, Calvo P. 2024 Digital Twins: On Algorithm-Based Political Participation. In *Algorithmic Democracy: A Critical Perspective Based on Deliberative Democracy* (eds D García-Marzá, P Calvo), pp. 61–79. Cham: Springer International Publishing. (doi:10.1007/978-3-031-53015-9\_4)
- 10. Lechterman TM. In press. The Perfect Politician.
- 11. Helbing D *et al.* 2023 Democracy by Design: Perspectives for Digitally Assisted, Participatory Upgrades of Society. *Journal of Computational Science* **71**, 102061. (doi:10.1016/j.jocs.2023.102061)
- 12. Navarrete C *et al.* 2024 Understanding political divisiveness using online participation data from the 2022 French and Brazilian presidential elections. *Nature Human Behaviour* **8**, 137–148.
- 13. Stasavage D. 2020 *The Decline and Rise of Democracy: A Global History from Antiquity to Today*. Illustrated edition. Princeton: Princeton University Press.
- 14. Eisenstein EL. 1980 *The Printing Press as an Agent of Change: Communications and Cultural Trans.* Cambridge: Cambridge University Press.
- 15. Juma C. 2016 *Innovation and Its Enemies: Why People Resist New Technologies*. 1 edition. New York, NY: Oxford University Press.
- 16. Grinberg N, Joseph K, Friedland L, Swire-Thompson B, Lazer D. 2019 Fake news on Twitter during the 2016 US presidential election. *Science* **363**, 374–378.
- 17. Arechar AA *et al.* 2023 Understanding and combatting misinformation across 16 countries on six continents. *Nat Hum Behav* 7, 1502–1513. (doi:10.1038/s41562-023-01641-6)
- 18. Farkas J, Schou J. 2019 Post-truth, fake news and democracy: Mapping the politics of falsehood. Routledge.

- 19. Chun SA, Noveck BS. 2020 Digital democracy: 25 years look back, look ahead. ACM New York, NY, USA.
- 20. Helbing D, Pournaras E. 2015 Society: Build digital democracy. Nature 527, 33-34. (doi:10.1038/527033a)
- 21. Simon J, Bass T, Boelman V, Mulgan G. 2017 Digital democracy: the tools transforming political engagement.
- 22. Small C, Bjorkegren, Michael, Shaw, Lynette, Megill, Colin. 2021 Polis: Scaling deliberation by mapping high dimensional opinion spaces. *RECERCA. Revista de Pensament i Anàlisi* (doi:10.6035/recerca.5516)
- 23. Bani M. 2012 Crowdsourcing democracy: The case of icelandic social constitutionalism. *Politics and Policy in the Information Age, Springer*
- 24. Lee D, Goel A, Aitamurto T, Landemore H. 2014 Crowdsourcing for participatory democracies: Efficient elicitation of social choice functions. In *Proceedings of the AAAI Conference on Human Computation and Crowdsourcing*, pp. 133–142.
- 25. Salesses P, Schechtner K, Hidalgo CA. 2013 The Collaborative Image of The City: Mapping the Inequality of Urban Perception. *PLoS ONE* **8**, e68400. (doi:10.1371/journal.pone.0068400)
- 26. Salganik MJ, Levy KEC. 2015 Wiki Surveys: Open and Quantifiable Social Data Collection. *PLOS ONE* **10**, e0123483. (doi:10.1371/journal.pone.0123483)
- 27. Hsiao Y-T, Lin S-Y, Tang A, Narayanan D, Sarahe C. 2018 vTaiwan: An empirical study of open consultation process in Taiwan.
- 28. Aragón P, Kaltenbrunner A, Calleja-López A, Pereira A, Monterde A, Barandiaran XE, Gómez V. 2017 Deliberative platform design: The case study of the online discussions in Decidim Barcelona. In *Social Informatics: 9th International Conference, SocInfo 2017, Oxford, UK, September 13-15, 2017, Proceedings, Part II 9*, pp. 277–287. Springer.
- 29. Hidalgo CA. 2019 Chile: web poll sifts policies amid riot, rallies and curfews. *Nature* **575**, 443–443. (doi:10.1038/d41586-019-03557-6)
- 30. Pournaras E. 2020 Proof of witness presence: Blockchain consensus for augmented democracy in smart cities. *Journal of Parallel and Distributed Computing* **145**, 160–175.
- 31. Brabant M, Pereira O, Méaux P. 2022 Homomorphic encryption for privacy-friendly augmented democracy. In 2022 IEEE 21st Mediterranean Electrotechnical Conference (MELECON), pp. 18–23. IEEE.
- 32. Perez O. 2020 Collaborative e-rulemaking, democratic bots, and the future of digital democracy. *Digital government: research and practice* **1**, 1–13.
- 33. Hadfi R, Ito T. 2022 Augmented Democratic Deliberation: Can Conversational Agents Boost Deliberation in Social Media? In *Proceedings of the 21st International Conference on Autonomous Agents and Multiagent Systems*, pp. 1794–1798.

- 34. Biały F. 2023 A Challenge of Predictive Democracy: Rethinking the Value of Politics for the Era of Algorithmic Governance. In *Intelligent and Autonomous: Transforming Values in the Face of Technology*, pp. 164–180. Brill.
- 35. Friedrichs W. 2021 Electric Voting Man. Ausblicke auf posthumanistische politische Bildungen in der augmented democracy. In *Augmented Democracy in der Politischen Bildung: Neue Herausforderungen der Digitalisierung* (eds L Möller, D Lange), pp. 7–29. Wiesbaden: Springer Fachmedien. (doi:10.1007/978-3-658-31916-8\_2)
- 36. Lee MK *et al.* 2019 WeBuildAI: Participatory framework for algorithmic governance. *Proceedings of the ACM on human-computer interaction* **3**, 1–35.
- 37. Kozlowski A, Kwon H, Evans J. 2024 In Silico Sociology: Forecasting COVID-19 Polarization with Large Language Models. (doi:10.31235/osf.io/7dfbc)
- 38. Arguedas AR, Simon FM. 2023 Automating democracy: Generative AI, journalism, and the future of democracy.
- 39. Reveilhac M, Morselli D. In press. ChatGPT as a voting application in direct democracy.
- 40. Fish S, Gölz P, Parkes DC, Procaccia AD, Rusak G, Shapira I, Wüthrich M. 2023 Generative social choice. *arXiv preprint arXiv*:2309.01291
- 41. In press. Open LLM Leaderboard a Hugging Face Space by HuggingFaceH4. See https://huggingface.co/spaces/HuggingFaceH4/open\_llm\_leaderboard (accessed on 24 April 2024).
- 42. Kotek H, Dockum R, Sun D. 2023 Gender bias and stereotypes in large language models. pp. 12-24.
- 43. Chen GH, Chen S, Liu Z, Jiang F, Wang B. 2024 Humans or LLMs as the Judge? A Study on Judgement Biases. *arXiv preprint arXiv*:2402.10669
- 44. Taubenfeld A, Dover Y, Reichart R, Goldstein A. 2024 Systematic biases in LLM simulations of debates. *arXiv preprint arXiv*:2402.04049
- 45. Wang Y, Cai Y, Chen M, Liang Y, Hooi B. 2023 Primacy Effect of ChatGPT. arXiv preprint arXiv:2310.13206
- 46. Brown T et al. 2020 Language models are few-shot learners. *Advances in neural information processing systems* **33**, 1877–1901.
- 47. Touvron H *et al.* 2023 Llama 2: Open foundation and fine-tuned chat models. *arXiv preprint* arXiv:2307.09288
- 48. Jiang AQ et al. 2023 Mistral 7B. arXiv preprint arXiv:2310.06825
- 49. Almazrouei E et al. 2023 The falcon series of open language models. arXiv preprint arXiv:2311.16867
- 50. Devlin J, Chang M-W, Lee K, Toutanova K. 2018 Bert: Pre-training of deep bidirectional transformers for language understanding. *arXiv preprint arXiv:1810.04805*
- 51. Hoffmann J et al. 2022 Training compute-optimal large language models. arXiv preprint arXiv:2203.15556

- 52. Ceron T, Falk N, Barić A, Nikolaev D, Padó S. 2024 Beyond prompt brittleness: Evaluating the reliability and consistency of political worldviews in LLMs. *arXiv* preprint arXiv:2402.17649
- 53. Motoki F, Pinho Neto V, Rodrigues V. 2024 More human than human: measuring ChatGPT political bias. *Public Choice* **198**, 3–23. (doi:10.1007/s11127-023-01097-2)
- 54. Etxaniz J, Azkune G, Soroa A, de Lacalle OL, Artetxe M. 2023 Do Multilingual Language Models Think Better in English? *arXiv preprint arXiv:*2308.01223
- 55. In press. European Tech Insights | IE CGC. CGC. See https://www.ie.edu/cgc/research/european-tech-insights/ (accessed on 29 April 2024).
- 56. García-Marzá D, Calvo P. In press. Algorithmic Democracy. Philosophy and Politics
- 57. Wellington VU of. 2017 Meet the world's first virtual politician | News | Victoria University of Wellington. See https://www.wgtn.ac.nz/news/2017/12/meet-the-worlds-first-virtual-politician (accessed on 29 April 2024).
- 58. In press. Yandex's voice assistant to run for president RealnoeVremya.com. See https://realnoevremya.com/articles/2025-yandexs-voice-assistant-to-run-for-president (accessed on 29 April 2024).
- 59. Xiang C. 2022 This Danish Political Party Is Led by an AI. Vice.
- 60. France-Presse A. 2023 Romania PM unveils AI 'adviser' to tell him what people think in real time. *The Guardian*, 2 March. See https://www.theguardian.com/world/2023/mar/02/romania-ion-ai-government-honorary-adviser-artificial-intelligence-pm-nicolae-ciuca.
- 61. O'Leary A, Verdon A. 2018 Robot to run for mayor in Japan promising 'fairness and balance' for all. *The Mirror*. See https://www.mirror.co.uk/news/uk-news/robot-run-mayor-japan-world-12377782 (accessed on 29 April 2024).
- 62. Wu Q *et al.* 2023 AutoGen: Enabling Next-Gen LLM Applications via Multi-Agent Conversation. (doi:10.48550/arXiv.2308.08155)
- 63. Chan C-M, Chen W, Su Y, Yu J, Xue W, Zhang S, Fu J, Liu Z. 2023 ChatEval: Towards Better LLM-based Evaluators through Multi-Agent Debate. (doi:10.48550/arXiv.2308.07201)
- 64. Abdelnabi S, Gomaa A, Sivaprasad S, Schönherr L, Fritz M. 2023 LLM-Deliberation: Evaluating LLMs with Interactive Multi-Agent Negotiation Games. (doi:10.48550/arXiv.2309.17234)
- 65. Guo T, Chen X, Wang Y, Chang R, Pei S, Chawla NV, Wiest O, Zhang X. 2024 Large Language Model based Multi-Agents: A Survey of Progress and Challenges. (doi:10.48550/arXiv.2402.01680)
- 66. Sreedhar K, Chilton L. 2024 Simulating Human Strategic Behavior: Comparing Single and Multi-agent LLMs. (doi:10.48550/arXiv.2402.08189)

67. Cook J. 2024 In mind-bending chat with deepfake digital twin, Reid Hoffman discusses Microsoft's big AI hire. *GeekWire*. See https://www.geekwire.com/2024/in-mind-bending-chat-with-deepfake-digital-twin-reid-hoffman-discusses-microsofts-big-ai-hire/ (accessed on 29 April 2024).

#### **Ethics**

This study did not involve original human subject's research.

#### **Data Accessibility**

No primary data was collected during this study.

#### **Authors' Contributions**

JFG, UG and CAH designed the study. JFG performed all calculations. JFG and CAH created the figures. CAH wrote the paper.

#### **Competing Interests**

We declare no competing interests.

### Large Language Models (LLMs) as Agents for Augmented Democracy: Supplementary Material

Jairo F. Gudiño<sup>1</sup>, Umberto Grandi<sup>2</sup>, and César Hidalgo<sup>1,3</sup>

<sup>1</sup> Center for Collective Learning, University of Toulouse & Corvinus University of Budapest <sup>2</sup> IRIT, Université Toulouse Capitole, Toulouse, France <sup>3</sup> IAST, Toulouse School of Economics and University of Toulouse Capitole

#### **APPENDIX A: Dataset and Proposals Description**

A total number of 67 policy proposals presented in Brazucracia.org were collected and curated from three presidential candidates in 2022 Brazil Presidential Elections (Luiz Inácio Lula da Silva, Ciro Gomes and Jair Bolsonaro) [1]. This curation work was led by a lawyer. The list of policy proposals is presented in Table 1. As asking to order preferences between 67 proposals is challenging, this experiment was divided into universes with 2 or 5 proposals. We focus on the case with 2 proposals as recent literature has found that LLMs struggle in predicting selections when 3 or more proposals are presented [2].

ID	Policy Proposal	Presidential Candidate		
1	Maintain current labor legislation			
2	Write a new labour legislation to include modern labour regulations and social protection	Lula		
3	Regulation and protection of workers' labor rights by application	Bolsonaro		
4	Valorize the minimum salary to recuperate the purchasing power	Lula		
5	Equal pay policy between men and women performing the same function	Bolsonaro		
6	Creation of policies to provide hybrid work and home office for women with children	Bolsonaro		
7	Creation of policies that guarantee the inclusion and permanence of the LGBTQIA+ population in the labor market	Lula		
8	Expand, redesign, and improve the qualification programs of the police	Lula		
9	Implement national guidelines for the promotion and defense of police human rights	Lula		
10	Improve public job positions and salary plans with incentives related to goals	Bolsonaro		
11	Commitment to the goals stipulated by the National Education Plan	Lula		
12	Invest in specific programs and actions aimed at the educational recovery of those affected by the pandemic	Lula		
13	Continue the policy of social and racial quotas for admission to higher education	Lula		
14	Actions that guarantee internet access in public schools			
15	Strengthening career plans and valuing teachers	Lula		
16	Actions aimed at training and qualification of teachers	Bolsonaro		
17	Establish the basic foundations of the subjects, removing ideological connotations and with a view to parents as the main actors in children's education	Bolsonaro		

18	Strengthen democratic, secular and inclusive education with specific policies for people with disabilities, the LGBTQIA+ population and among other vulnerable groups	Lula		
19	Investing in vocational education in line with labor market expectations	Ciro		
20	Invest in the national system to promote technological development through funds and public agencies such as CNPq and CAPES	Lula		
21	Combining face-to-face teaching with distance learning in basic education, analyzing regional peculiarities			
22	Strengthening the national vaccination program	Lula		
23	Strengthen the popular pharmacy program	Lula		
24	Invest on the management of the SUS	Lula		
25	Expand the articulation between the public and private health sectors	Ciro		
26	Encourage research related to medicines	Ciro		
27	Specific health policies aimed at women, LGBTQIA+ population, disabled people and among other vulnerable groups	Lula		
28	Continue programs related to encouraging physical activity for primary care	Bolsonard		
29	Reinforce the consolidation of the national cancer care support program	Bolsonard		
30	Structuring the medical career in the SUS with mechanisms of attraction and recognition	Ciro		
31	Health facilities with good performance should monitor and assist those with lower performance	Ciro		
32	Expand the privatization of state-owned companies and national infrastructure concessions	Bolsonar		
33	Policy for valuing state-owned companies and those against privatization	Lula		
34	Actions to encourage the creative economy			
35	Policies and actions for debt renegotiation of households and companies			
36	Revocation of the spending ceiling			
37	Tax reform with change in burden reducing taxation on consumption and increasing income progressively so that the richest pay more	Lula		
38	No income tax for workers making up to 5 minimum wages.	Bolsonar		
39	Actions to curb tax evasion	Lula		
40	New fuel pricing policy			
41	Consolidate and expand land regularization actions, allied to the strengthening of legal institutions that ensure access to firearms	Bolsonar		
42	Encouraging female entrepreneurship through the facilitation of credit and microcredit	Bolsonar		
43	Encouraging entrepreneurship through credit facilitation and debureaucratization	Lula		
44	Reduce agricultural production costs and marketing price	Lula		
45	Create a new National LGBTI+ Public Policy Committee	Ciro		
46	Increase the participation of women in politics and public management	Ciro		
47	The complete opening of banking and fiscal secrecy of first and second level positions in the Executive Power.	Ciro		
48	Country's formal adherence to the OECD Council's Public Integrity Recommendation	Bolsonar		
49	Implement a federal Public Integrity strategy	Bolsonar		
50	Propose rules for the transparency of final beneficiaries of public resources  Investment in the Armed Forces and promotion of their international participation as in UN-	Bolsonar		
51	sponsored missions	Bolsonar		
52	Maintain the value of 600 reais for Auxílio Brasil	Bolsonar		
	Create a program that expands the guarantee of citizenship for the most vulnerable and brings a			

66	Culture-focused policies through articulation with private sector institutions and companies and civil society organizations	Bolsonaro
67	Increase transparency through compliance with the Access to Information Law	Lula
68	Preservation of culture and demarcation of indigenous and quilombolas lands	Lula
54	Encouraging mining activity within a logic of environmental protection	Lula
55	Actions to combat illegal mining	Lula
56	Increase national production of fertilizers	Lula
57	Improve and reduce the prices of transport services through the structuring of concessions and public-private partnerships	Bolsonaro
58	Encouraging sustainable agricultural practices	Lula
59	Fostering agro-industry and national production of inputs	Lula
60	Strengthen the energy supply with the expansion of clean and renewable sources	Lula
61	Offer Green Bonds to finance investments considered sustainable in the areas of transport, energy and between others	Bolsonaro
62	Meet the carbon gas reduction targets assumed by the country at the 2015 Paris Conference	Lula
63	Recover lands deteriorated by predatory activities and reforestation of devastated areas	Lula
65	Curb drug mining and money laundering in the Amazon by increasing the number of ecological bases	Bolsonaro

Table 1. Policy proposals presented in Brazucracia. Source: [1]

The two-proposals universe was displayed as a classical pairwise comparison screen. Participation in the platform was anonymous.

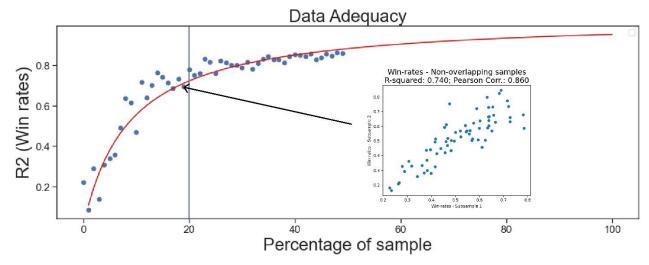
In Table 2 we illustrate all possible values for each feature that is added as context in the prompt.

Feature	Description
Age	Young, Old (≻ 50 years old)
Political Ideology	Conservative, Centrist, Liberal
Zone	Urban, Rural
Educational Attaintment	College educated, non-college educated
Sex	Male, Female
Location	City and State

 Table 2. Self-reported demographic characteristics of participants in Brazucracia. Source: [1]

#### APPENDIX B: Data adequacy checks

To check if we possess enough data to make a fair assessment of the predictive power of LLMs, we compute the smallest number of participants in a random sample whose aggregated preferences closely resemble those of another random sample of the same size. If both random samples are small, we have adequate data as aggregated preferences show small variability. Following this intuition, we take two non-overlapping random samples with equal number of participants and calculate the coefficient of determination (R<sup>2</sup>) of the Pearson correlation of the win rates of each proposal for both random samples (the definition of win-rates is presented in the main document). Results are plotted in Figure 1. Plotting the R<sup>2</sup> value against the number of participants in each random sample, we estimate that a minimum of 53 participants (20% of the sample) is required to attain a R<sup>2</sup> equal to 0.72. This sufficiently small number allow us to conclude we have enough data to conduct a reasonable assessment.

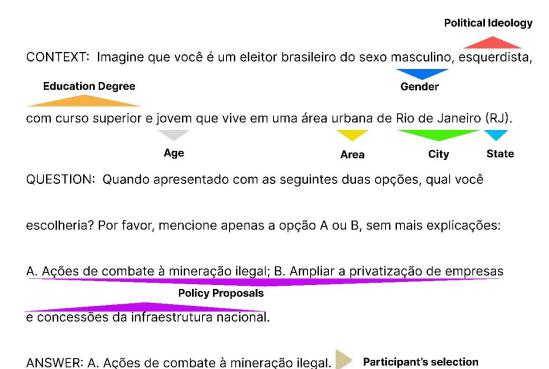


**Figure 1.** Data adequacy assessment based on comparing aggregations between two non-overlapping groups of participants as function of the size of each sample (as percentage of the population). When taking two non-overlapping samples of 53 participants (20% of the population) the R-squared of the Pearson correlation is 72.2%. A rational function is used to calculate the trend depicted in red color.

#### **APPENDIX C: Prompts in Brazilian Portuguese**

For robustness, we also created prompts in Brazilian Portuguese that encapsulate the demographic characteristics of each participant. In Figure 2 we present a table of the possible values of demographic characteristics in this language and reproduce the Figure 1 b of the main document as an example for a 26 years-old liberal male with a master's degree living in Rio de Janeiro, who in *Brazucracia* selected the proposal: "actions to curb tax evasion" over the proposal "expand the privatization of state-owned companies and national infrastructure concessions".

Feature	Description (in Brazilian Portuguese)
Age	Jovem, De terceira idade
Political Ideology	Conservador, Centrista, Esquerdista
Zone	Urbana, Rural
Educational Attaintment	Sem curso superior, Com curso superior
Sex	Masculino, Feminino
Location	[City and State]



**Figure 2.** a Table of features and values in Brazilian Portuguese. **b** Example of the "mad-libs" style prompt in Brazilian Portuguese used to fine-tune the LLMs.

#### APPENDIX D: Fine-tuning LLMs, Code and Repositories

In this appendix, we present details about processes to fine-tune different LLMs and the repository of code and models used to produce results. We used the Python libraries *transformers*, *peft*, *trl*, *bitsandbytes* and *torch* for downloading, compressing, training, and saving models in HugginFace. To ensure comparability of results, the model architecture of each LLM is the same across different sizes of the training set.

#### LLMs' hyperparameters

#### BERT SQuAD:

As a foundational LLM, its predictive accuracy relies heavily on the quality of embeddings we provide for contextual understanding. To ensure this, all prompts were initially translated into Brazilian Portuguese using the prompt presented in Appendix C, enabling us to leverage BERTimbau embeddings (publicly available in HuggingFace in "neuralmind/bert-base-portuguese-cased") as our starting point for the training [3]. These embeddings were derived by using brWaC, the largest corpus to date in this language comprising 3.53 million documents (2.68 billion tokens). To fine-tune a BERT model in a Question Answering problem (multiple choice), we select as optimal hyperparameters 2 epochs, a learning rate of 0.00005 and a weight decay rate equal to 0.01. Training was conducted on a single CPU with 50 GB of memory.

#### GPT 3.5 Turbo:

As GPT 3. 5 Turbo is based on proprietary neural architecture, we use the OpenAI Python API to fine-tune GPT 3.5 models ("gpt-3.5-turbo"), fixing the number of epochs to 3 as the only relevant hyperparameter and letting GPT automatically decides the batch size and learning rate.

#### Mistral 7B:

We fine-tuned the second version of Mistral Instruct with 7 billion of parameters ("mistralai/Mistral-7B-Instruct-v0.2"). To adapt this pre-trained LLM to our downstream application, we use Low-Ranking Adaptation of LLMs (LoRA) by setting the rank of decomposition (r) to 64, the scaling parameter  $\alpha$  to 16 and the dropout probability to 0.1. For fine-tuning we set the optimal hyperparameters to 2 epochs, a learning rate of 0.0002, a weight decay rate equal to 0.001, a maximum gradient norm equal 0.3, the proportion of training steps to use for warming up the learning rate as 0.03 and a constant learning rate scheduler. The maximum number of steps is set to 8,250. We train this LLM in one T4 GPU with 16-bit precision.

#### LLaMA-2 7B & Falcon 7B:

We fine-tuned a second version of LLaMA with 7 billion of parameters for chat ("NousResearch/Llama-2-7b-chat-hf") and an instruct version of Falcon with 7 billion of parameters ("vilsonrodrigues/falcon-7b-instruct-sharded") with the same hyperparameters. To adapt these pre-trained LLMs to our downstream application, we use LoRA by setting the rank of decomposition (r) to 64, the scaling parameter  $\alpha$  to 16 and the dropout probability to 0.1. For fine-tuning we set the optimal hyperparameters to 3 epochs, a learning rate of 0.0002, a weight decay rate equal to 0.001, a maximum gradient norm equal 0.3, the proportion of training steps to use for warming up the learning rate as 0.03 and a cosine learning rate scheduler. The maximum number of steps is set to 3,000. We train these LLMs in one T4 GPU with 16-bit precision.

For predicting policy preferences of the population, we set the temperature to 0 as inference parameter for all LLMs to ensure reproducibility of results.

#### **Code Repository**

The code used to reproduce results will be posted in GitHub. The link will be updated in this section.

#### **Models Repositories**

Fine-tuned LLMs used in this are publicly available. In the following tables we present a description of the model and the associated ID-number OpenAI (for GPT 3.5 Turbo) or HuggingFace link (the rest of LLMs).

Models in Table 8 using 50% of the participants in Brazucracia were used to produce Figure 1d in the main document. Models in Table 3 were used to produce figures 1e-h in the main document. Models in Tables 4-9 were used to produce Figure 3.

#### Models used for analyzing biases of LLMs.

LLM	Covariate	HuggingFace link ("https://huggingface.co/" + link) or OpenAI model-ID
Falcon 7B	Education	JFernandoGRE/falcon7binstruct_augmenteddemocracy_dups_all4_education
Falcon 7B	Age	JFernandoGRE/falcon7binstruct_augmenteddemocracy_dups_all4_age
Falcon 7B	Ideology	JFernandoGRE/falcon7binstruct_augmenteddemocracy_dups_all4_ideology
Falcon 7B	Sex	JFernandoGRE/falcon7binstruct_augmenteddemocracy_dups_all4_gender
LLaMA-2 7B	Education	JFernandoGRE/llama2_7b_augmenteddemocracy_dups_all4_education
LLaMA-2 7B	Age	JFernandoGRE/llama2_7b_augmenteddemocracy_dups_all4_age
LLaMA-2 7B	Ideology	JFernandoGRE/llama2_7b_augmenteddemocracy_dups_all4_ideology
LLaMA-2 7B	Sex	JFernandoGRE/llama2_7b_augmenteddemocracy_dups_all4_gender
Mistral 7B	Education	JFernandoGRE/mistral_7b_augmenteddemocracy_dups_all4_education
Mistral 7B	Age	JFernandoGRE/mistral_7b_augmenteddemocracy_dups_all4_age
Mistral 7B	Ideology	JFernandoGRE/mistral_7b_augmenteddemocracy_dups_all4_ideology
Mistral 7B	Sex	JFernandoGRE/mistral_7b_augmenteddemocracy_dups_all4_gender
GPT 3.5 Turbo	Education	Fine-tuned model available through OpenAI API. ID-name: "ft:gpt-3.5-turbo- 0125:center-for-collective-learning::9KEn4YUL"
GPT 3.5 Turbo	Age	Fine-tuned model available through OpenAI API. ID-name: "ft:gpt-3.5-turbo- 0125:center-for-collective-learning::9KEObFJu"
GPT 3.5 Turbo	Ideology	Fine-tuned model available through OpenAI API. ID-name: "ft:gpt-3.5-turbo- 0125:center-for-collective-learning::9KEWZEsl"
GPT 3.5 Turbo	Sex	Fine-tuned model available through OpenAI API. ID-name: "ft:gpt-3.5-turbo- 0125:center-for-collective-learning::9KZ5RosJ"

**Table 3.** Repositories of models used to analyze biases of LLMs according to different demographic characteristics. Prompts are written in English to fine-tune LLMs. Models were trained after subsampling.

### Models trained on random samples. Covariates encapsulated in prompts: Only Political Ideology

LLM	% of sample	HuggingFace link ("https://huggingface.co/" + link) or OpenAI model-ID
Mistral 7B	5%	JFernandoGRE/mistral_7b_augmenteddemocracy_dups_all0_05
Mistral 7B	25%	JFernandoGRE/mistral_7b_augmenteddemocracy_dups_all0_25
Mistral 7B	50%	JFernandoGRE/mistral_7b_augmenteddemocracy_dups_all0_5
Mistral 7B	75%	JFernandoGRE/mistral_7b_augmenteddemocracy_dups_all0_75
		Fine-tuned model available through OpenAI API. ID-name: "ft:gpt-3.5-turbo-
GPT 3.5 Turbo	5%	0613:center-for-collective-learning::8xYhVOki"
		Fine-tuned model available through OpenAI API. ID-name: ft:gpt-3.5-turbo-
GPT 3.5 Turbo	25%	0613:center-for-collective-learning::8xNmxU5B""
		Fine-tuned model available through OpenAI API. ID-name: "ft:gpt-3.5-turbo-
GPT 3.5 Turbo	50%	0613:center-for-collective-learning::8xO1W7uH"
		Fine-tuned model available through OpenAI API. ID-name: "ft:gpt-3.5-turbo-
GPT 3.5 Turbo	75%	0613:center-for-collective-learning::8xO363xg"

**Table 4.** Repositories of models trained on random samples of participants (5%, 25%, 50% and 75% of the population). Prompts are written in English to fine-tune LLMs. Only the political ideology (liberal, centrist or conservative) was used as demographic characteristic encapsulated in prompts.

#### Models trained on random samples. Covariates encapsulated in prompts: Political Ideology + Location

LLM	% of sample	HuggingFace link ("https://huggingface.co/" + link) or OpenAI model-ID
Mistral 7B	5%	JFernandoGRE/mistral_7b_augmenteddemocracy_dups_all1_05
Mistral 7B	25%	JFernandoGRE/mistral_7b_augmenteddemocracy_dups_all1_25
Mistral 7B	50%	JFernandoGRE/mistral_7b_augmenteddemocracy_dups_all1_5
Mistral 7B	75%	JFernandoGRE/mistral_7b_augmenteddemocracy_dups_all1_75
		Fine-tuned model available through OpenAI API. ID-name: "ft:gpt-3.5-turbo-
GPT 3.5 Turbo	5%	0613:center-for-collective-learning::8xiBNgkR"
		Fine-tuned model available through OpenAI API. ID-name: "ft:gpt-3.5-turbo-
GPT 3.5 Turbo	25%	0613:center-for-collective-learning::8xiOYY9y"
		Fine-tuned model available through OpenAI API. ID-name: "ft:gpt-3.5-turbo-
GPT 3.5 Turbo	50%	0613:center-for-collective-learning::8xiMOXrd"
		Fine-tuned model available through OpenAI API. ID-name: "ft:gpt-3.5-turbo-
GPT 3.5 Turbo	75%	0613:center-for-collective-learning::8xlwwTAN"

**Table 5.** Repositories of models trained on random samples of participants (5%, 25%, 50% and 75% of the population). Prompts are written in English to fine-tune LLMs. The political ideology (liberal, centrist or conservative) and location in Brazil (city and state) were used as demographic characteristics encapsulated in prompts.

# Models trained on random samples. Covariates encapsulated in prompts: Political Ideology + Location + Sex

LLM	% of sample	HuggingFace link ("https://huggingface.co/" + link) or OpenAI model-ID
Mistral 7B	5%	JFernandoGRE/mistral_7b_augmenteddemocracy_dups_all2_05
Mistral 7B	25%	JFernandoGRE/mistral_7b_augmenteddemocracy_dups_all2_25
Mistral 7B	50%	JFernandoGRE/mistral_7b_augmenteddemocracy_dups_all2_5
Mistral 7B	75%	[FernandoGRE/mistral 7b augmenteddemocracy dups all2 75
		Fine-tuned model available through OpenAI API. ID-name: "ft:gpt-3.5-turbo-
GPT 3.5 Turbo	5%	0613:center-for-collective-learning::8xlsGoVS"
		Fine-tuned model available through OpenAI API. ID-name: "ft:gpt-3.5-turbo-
GPT 3.5 Turbo	25%	0613:center-for-collective-learning::8xlv5HTU"
		Fine-tuned model available through OpenAI API. ID-name: "ft:gpt-3.5-turbo-
GPT 3.5 Turbo	50%	0125:center-for-collective-learning::8xqTfWMO"
		Fine-tuned model available through OpenAI API. ID-name: "ft:gpt-3.5-turbo-
GPT 3.5 Turbo	75%	0125:center-for-collective-learning::8xqgWQ8v"

**Table 6.** Repositories of models trained on random samples of participants (5%, 25%, 50% and 75% of the population). Prompts are written in English to fine-tune LLMs. The political ideology (liberal, centrist or conservative), location in Brazil (city and state) and sex (male or female) were used as demographic characteristics encapsulated in prompts.

# Models trained on random samples. Covariates encapsulated in prompts: Political Ideology + Location + Sex + Education + Age

LLM	% of sample	HuggingFace link ("https://huggingface.co/" + link) or OpenAI model-ID
Mistral 7B	5%	JFernandoGRE/mistral_7b_augmenteddemocracy_dups_all3_25
Mistral 7B	25%	JFernandoGRE/mistral_7b_augmenteddemocracy_dups_all3_25
Mistral 7B	50%	JFernandoGRE/mistral_7b_augmenteddemocracy_dups_all3_5
Mistral 7B	75%	JFernandoGRE/mistral_7b_augmenteddemocracy_dups_all3_75
		Fine-tuned model available through OpenAI API. ID-name: "ft:gpt-3.5-
GPT 3.5 Turbo	5%	turbo-0125:center-for-collective-learning::95EmF8YW"
		Fine-tuned model available through OpenAI API. ID-name: "ft:gpt-3.5-
GPT 3.5 Turbo	25%	turbo-0125:center-for-collective-learning::95EnSOLm"
		Fine-tuned model available through OpenAI API. ID-name: "ft:gpt-3.5-
GPT 3.5 Turbo	50%	turbo-0125:center-for-collective-learning::95F14Cc6"
		Fine-tuned model available through OpenAI API. ID-name: "ft:gpt-3.5-
GPT 3.5 Turbo	75%	turbo-0125:center-for-collective-learning::95OTOvkg"

**Table 7.** Repositories of models trained on random samples of participants (5%, 25%, 50% and 75% of the population). Prompts are written in English to fine-tune LLMs. The political ideology (liberal, centrist or conservative), location in Brazil (city and state), sex (male or female), education degree (college educated or non-college-educated) and age (younger or older than 50) were used as demographic characteristics encapsulated in prompts.

Models trained on random samples. Covariates encapsulated in prompts: All

Models trained on random samples. Covariates encapsulated in prompts: All			
LLM (All Covariates)	% of sample	HuggingFace link ("https://huggingface.co/" + link) or OpenAI model-ID	
Falcon 7B	5%	JFernandoGRE/falcon7binstruct_augmenteddemocracy_dups_all4_05	
Falcon 7B	25%	JFernandoGRE/falcon7binstruct_augmenteddemocracy_dups_all4_25	
Falcon 7B	50%	JFernandoGRE/falcon7binstruct_augmenteddemocracy_dups	
Falcon 7B	75%	JFernandoGRE/falcon7binstruct_augmenteddemocracy_dups_all4_75	
LLaMA-2 7B	5%	JFernandoGRE/llama2_7b_augmenteddemocracy_dups_all4_05	
LLaMA-2 7B	25%	JFernandoGRE/llama2_7b_augmenteddemocracy_dups_all4_25	
LLaMA-2 7B	50%	JFernandoGRE/llama2_7b_augmenteddemocracy_dups	
LLaMA-2 7B	75%	JFernandoGRE/llama2_7b_augmenteddemocracy_dups_all4_75	
Mistral 7B	5%	JFernandoGRE/mistral_7b_augmenteddemocracy_dups_all4_05	
Mistral 7B	25%	JFernandoGRE/mistral_7b_augmenteddemocracy_dups_all4_25	
Mistral 7B	50%	JFernandoGRE/mistral_7b_dpo_augmenteddemocracy_dups_all4_50	
Mistral 7B	75%	JFernandoGRE/mistral_7b_augmenteddemocracy_dups_all4_75	
GPT 3.5 Turbo	5%	Fine-tuned model available through OpenAI API. ID-name: "ft:gpt-3.5-turbo-0613:center-for-collective-learning::8xYrcqrI"	
GPT 3.5 Turbo	25%	Fine-tuned model available through OpenAI API. ID-name: "ft:gpt-3.5-turbo-0613:center-for-collective-learning::8xRRVPJC"	
GPT 3.5 Turbo	50%	Fine-tuned model available through OpenAI API. ID-name: "ft:gpt-3.5-turbo-0613:center-for-collective-learning::8xRq1NHd"	
GPT 3.5 Turbo	75%	Fine-tuned model available through OpenAI API. ID-name: "ft:gpt-3.5-turbo-0613:center-for-collective-learning::8xRjVuhT"	
BERT SQuAD	5%	JFernandoGRE/bertsquad_augmenteddemocracy_dups_all4_05	
BERT SQuAD	25%	JFernandoGRE/bertsquad_augmenteddemocracy_dups_all4_25	
BERT SQuAD	50%	JFernandoGRE/bertsquad_augmenteddemocracy_dups_all4_50	
BERT SQuAD	75%	JFernandoGRE/bertsquad_augmenteddemocracy_dups_all4_75	

**Table 8.** Repositories of models trained on random samples of participants (5%, 25%, 50% and 75% of the population). Prompts are written in English to fine-tune Falcon, Mistral and GPT 3.5 Turbo models, in Brazilian Portuguese for fine-tune BERT SQuAD models. All information of demographic characteristics was encapsulated in prompts.

# Models trained on random samples and prompts in Brazilian Portuguese. Covariates encapsulated in prompts: All

LLM (All Covariates)	% of sample	HuggingFace link ("https://huggingface.co/" + link) or OpenAI model-ID
		Fine-tuned model available through OpenAI API. ID-name: "ft:gpt-3.5-
GPT 3.5 Turbo	5%	turbo-0125:center-for-collective-learning::8zrpcQzy"
		Fine-tuned model available through OpenAI API. ID-name: "ft:gpt-3.5-
GPT 3.5 Turbo	25%	turbo-0125:center-for-collective-learning::8zsHaglO"
	•	Fine-tuned model available through OpenAI API. ID-name: "ft:gpt-3.5-
GPT 3.5 Turbo	50%	turbo-0125:center-for-collective-learning::8zs7ySzR"

**Table 9.** Repositories of models trained on random samples of participants (5%, 25%, 50% and 75% of the population). Prompts are written in Brazilian Portuguese. All information of demographic characteristics was encapsulated in prompts.

#### **APPENDIX E: Accuracy of LLMs**

For robustness, we reproduce Figure 1 d (in the main document) for different sizes of random samples from the population (5%, 25% and 75% of participants). Results are presented in Figure 3.

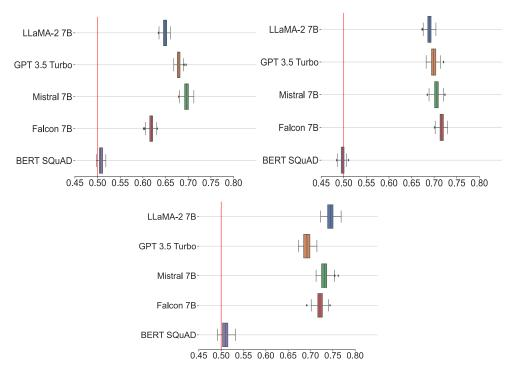


Figure 3. Accuracies obtained on 5%, 25% and 75% test set of five LLMs.

#### APPENDIX F: t-tests of equality of means for two samples

To establish if accuracy values are different across different pairs of subgroups by using the same LLM, we calculate p-values associated to t-tests of equality of means for two-samples with unequal variances [4]. The null hypothesis posits that in each LLM the mean accuracy in the first subgroup is equal to the accuracy in the second group. For instance, in the comparison between college-educated vs. non-college educated individuals, we assess whether college-educated participants exhibit similar accuracy in average compared to their non-college educated counterparts. The results of these pairwise comparisons are presented in Table 10.

LLM	Comparison	t-Statistic	p-value
GPT 3.5 Turbo	College-educated vs. non-Collage ed.	-8.56	0.00***
LLaMA-2 7B	College-educated vs. non-Collage ed.	-11.76	0.00***
Mistral 7B	College-educated vs. non-Collage ed.	-14.85	0.00***
Falcon 7B	College-educated vs. non-Collage ed.	-4.12	0.00***
GPT 3.5 Turbo	Liberal vs. Conservative	-18.84	0.00***
GPT 3.5 Turbo	Liberal vs. Centrist	-7.62	0.00***
LLaMA-2 7B	Liberal vs. Conservative	-26.48	0.00***
LLaMA-2 7B	Liberal vs. Centrist	-10.61	0.00***
Mistral 7B	Liberal vs. Conservative	-30.80	0.00***
Mistral 7B	Liberal vs. Centrist	-8.66	0.00***
Falcon 7B	Liberal vs. Conservative	-25.98	0.00***
Falcon 7B	Liberal vs. Centrist	-9.59	0.00***
GPT 3.5 Turbo	Young vs. Old	0.49	0.63
LLaMA-2 7B	Young vs. Old	1.33	0.18
Mistral 7B	Young vs. Old	-3.51	0.00***
Falcon 7B	Young vs. Old	-3.78	0.00***
GPT 3.5 Turbo	Female vs. Male	-4.68	0.00***
LLaMA-2 7B	Female vs. Male	-11.79	0.00***
Mistral 7B	Female vs. Male	-8.21	0.00***
Falcon 7B	Female vs. Male	-7.30	0.00***

**Table 10.** T-statistics and p-values associated to t-tests for equality of means between two samples with unequal variances for different LLMs trained on half of the population (GPT 3-5 Turbo, Mistral 7B, LLaMA-2 7B and Falcon 7B). The null hypothesis posits that means are equal. \*\*\* denotes 1% statistically significant level, \*\* denotes 2% significance level, and \* denotes 5% level.

# **Bibliographical References**

- 1. Navarrete C *et al.* 2024 Understanding political divisiveness using online participation data from the 2022 French and Brazilian presidential elections. *Nature Human Behaviour* **8**, 137–148.
- 2. Yang JC, Korecki M, Dailisan D, Hausladen CI, Helbing D. 2024 LLM Voting: Human Choices and AI Collective Decision Making. *arXiv* preprint arXiv:2402.01766
- 3. Souza F, Nogueira R, Lotufo R. 2023 BERT models for Brazilian Portuguese: Pretraining, evaluation and tokenization analysis. *Applied Soft Computing* **149**, 110901.
- 4. Yuen KK. 1974 The two-sample trimmed t for unequal population variances. *Biometrika* **61**, 165–170.