# A catalog of newly discovered close binary open clusters in the Milky Way from Gaia DR3

ZHONGMU LI<sup>1</sup> AND ZHANPENG ZHU<sup>1</sup>

<sup>1</sup>Institute of Astronomy and Information, Dali University, Dali 671003, China

### ABSTRACT

The unprecedented precision in Gaia measurements of parallax allows us to capture a larger number of binary clusters. With the releases of Gaia data, the number of Galactic open clusters (OCs) increases with great rapidity, providing an excellent opportunity to confirm more binary clusters in the Milky Way. Using a recently released OC catalog, we employed the photometric and astrometric data of and OCs and their member stars to find close binary open clusters (CBOCs). The 3-dimensional spatial coordinates, proper motions, and color-magnitude diagrams (CMDs), and a new CBOC identification technique are used for identifying CBOCs. We finally found 13 new pairs of CBOCs. The fundamental parameters of these CBOCs are determined by fitting the CMDs to the isochrones of stellar populations. When we check the similarity of reddenings, ages and metallicities of the sub-clusters of CBOCs, eight CBOCs are shown to be primordial binary open clusters (PBOCs). This paper reports the detailed data of the 13 newly found CBOCs, which will help us to do many further researches on binary star clusters.

Keywords: open clusters and associations: general — galaxies: star clusters: general

#### 1. INTRODUCTION

Open clusters (OCs) are from the gravitational collapse of gas and dust in giant molecular clouds, and observational evidence suggests that a small fraction of them form groups such as pairs, triplets, or higher multiplicity systems (Camargo et al. 2016). Previous studies have shown that the proportion of paired clusters in the Magellanic Clouds is about 10 percent, and in the Milky Way it is about 8–12 percent due to differences in star formation rates between the two galaxies (Hatzidimitriou & Bhatia 1990; Subramaniam et al. 1995; Dieball et al. 2002).

The majority of known binary clusters are composed of young OCs, a small fraction of which are intermediate-age. The survival timescale for binary clusters appears to be in the range of  $10 \sim 100$  Myr (Camargo 2021). The study of binary clusters is crucial to understanding the formation and evolution of stars and clusters because young OCs contain stars in various evolutionary states (Qin et al. 2023).

Overall, the primary mechanisms for cluster pair formation include (i) simultaneous formation, where two clusters form from the same molecular cloud and have similar ages, metal abundances,

#### LI & ZHU

chemical compositions, and radial velocities while being in close proximity to each other (Fujimoto & Kumai 1997; Bekki et al. 2004). (ii) Sequential formation occurs when a stellar wind or supernova shock released by a cluster collapses a nearby cloud, prompting the formation of a companion cluster (Brown et al. 1995). (iii) Tidal capture involves interacting clusters losing angular momentum and orbital energy during a single close encounter. They are then carried away by escaping stars and tidal interactions resulting in their gravitational binding as binary clusters. Eventually, these binary clusters merge to form a single cluster with two distinct stellar populations. Thus, star clusters captured by tides exhibit similar kinematics but may differ in terms of ages, metallic winds, and chemical compositions (Dehnen 1998), (Camargo 2021). Additionally, there are optical pairs that do not physically interact but merely overlap in the line of sight.

Subramaniam et al. (1995) used the Open Cluster catalog published by Lynga (1995) to identify 18 candidate binary clusters with an angular separation of less than 20 pc between the two clusters as the criterion. de La Fuente Marcos & de La Fuente Marcos (2009) used volume-limited sample data from the WEBDA (Mermilliod & Paunzen 2003) and NCOVOCC (Dias et al. 2002) catalogs to constrain the physical pair (not projected) distance, setting it to be less than the mean cluster tidal radius in the Galactic disk (10 pc, according to Binney & Tremaine 2008), as a preliminary selection criterion for binary clusters. Based on this criterion, they concluded that at least 12 percent of all open clusters within the solar circle appear to be in some interaction with another cluster. However, their candidate binary clusters differed somewhat from those identified by Subramaniam et al. (1995). Using catalog data published by Cantat-Gaudin et al. (2020) (CG20), Song et al. (2022) calculated distances between clusters using 3D data and considered pairs of clusters smaller than 50 pc as preliminary candidate pairs. They confirmed 14 primordial binary clusters by comparing candidate pairs based on proper motion (PM) and color-magnitude diagrams (CMDs), five of which were new discoveries. Employing CG20 catalog data, Piecka & Paunzen (2021) discovered 133 clusters with stars assigned to at least one other cluster based on member star IDs, from which they identified 60 cluster aggregates. Anders et al. (2022) identified a pair of tidally captured binary clusters (NGC1605a and NGC1605b).

Although many previous works have focused on the search of binary clusters, the number of binary clusters found in the Milky Way is still far from what would be expected. In particular, only a small amount of close binary open clusters (CBOCs) have been found. CBOCs provide a unique environment to study the dynamics of stellar interactions. The strong gravitational interactions within these clusters can lead to the ejection of some binaries or the formation of hierarchical systems, which can influence the overall dynamics and evolution of the cluster. Such binary clusters are therefore important for astrophysical studies. We need to search for such clusters using some new cluster catalogs. Moreover, the work of Song et al. (2022), which searched for binary open clusters in the Gaia data, but a older open cluster catalog was used. It certainly missed some CBOCs, because more open clusters were found after that work. This paper aims to confirm additional CBOC candidates using more comprehensive data on Galactic open clusters. The outline is as follows: Section 2 presents the data used for searching new CBOCs; Section 3 introduces the method used by this work; Section 4 reports the results and analyzes the properties of newly found CBOCs; Section 5 finally summarizes this work and discusses the shortcomings of both methodology and data.

# 2. DATA

We take the open cluster catalog of Hunt & Reffert (2023) (HR23) for this work, because it is one of the newest and largest one without repeated clusters by now. A HDBSACN algorithm was used by HR23 to conduct a blind all-sky search for open clusters based on 729 million sources with stellar magnitude brighter than 20 in Gaia Data Release 3 (DR3) (Gaia Collaboration et al. 2023). Then the variational inference Bayesian convolutional neural network trained by unbiased and representative CMD pixel images of open cluster samples was used to verify the members identified by HDBSACN. A homogenised cluster catalog is finally obtained by HR23, including 7167 clusters, of which 2387 are newly discovered. HR23 also provides the fundamental astronomical parameters, age, extinction, and distance of clusters in the catalog.

### 3. METHOD

Similar to previous works, we confirm binary clusters by the similarity of two sub-clusters, in the proper motion and spatial distribution space, using a new technique. In order to make it convenient to calculate the distance between two sub-clusters, we first compute the 3-dimensional spatial coordinates of cluster centers and member stars of clusters, from the longitude, latitude, and parallax  $(RA, DEC, \omega)$  data. Note that although HR23 provides the Galactocentric coordinates of cluster centers in the XYZ space, but there are no similar data for their member stars. Thus we need to compute the X, Y, and Z values at first. Then we calculate the absolute distance between the centers of two sub-clusters and check whether the cluster pair is a candidate binary cluster via the distance. In previous works, the critical distance between the two sub-clusters of a binary cluster were takes as different values from 30 to 100 pc. We take 100 pc for the maximum distance of the centers of binary clusters. This will help to get more preliminary binary clusters. However, there is an disadvantage for taking only such fixed critical distances, because it cannot judge whether a pair is a close one or not as the sizes of star clusters are usually different. We therefore take a relative distance, i.e., the sum of total tidal radii of two sub-clusters  $r_1 + r_2$ , to find out close binary clusters. If the distance between two cluster centers  $(d_{12})$  is less than the sum of the tidal radii  $(r_1 + r_2)$ , i.e.,  $d_{12} \leq r_1 + r_2$ (see Fig. 1), we consider this pair of clusters to be a close binary cluster. However, if the distance is too small, the two sub-clusters possibly belong to the same one. In this work, two sub-clusters that are closer than 0.5 times of the minimum radius of them  $(d_{12} < 0.5 \min(r_1, r_2))$  are seemed as the same one. This is reasonable because the intersection of the two sub-clusters is more than half the size of the smaller cluster in such case.

Besides the similar spatial position, binary clusters usually have similar proper motions. Song et al. (2022) suggest that two sub-clusters share the common proper motion if their proper motion are consistent within  $3\sigma$  error range. In fact, such restriction is relatively lenient, which may lead to large proper motion difference. In this work, we take a new method. We compare the distance between the central proper motions  $(D_{\rm pm})$  of two sub-clusters and the maximum 1- $\sigma$  error in proper motion. If  $D_{\rm pm}$  is less than maximum 1- $\sigma$  error, i.e.,  $D_{\rm pm} < \max(\sigma 1_{\rm pm}, \sigma 2_{\rm pm})$ , the two sub-clusters have similar proper motion (see Fig. 2). This gives somewhat more strict constraint of proper motions of two sub-cluster than Song et al. (2022). It makes the results more reliable and is helpful for some in-depth studies.

Through this process, we found 116 binary cluster candidates. However, we find that many clusters form binary clusters with more than two other clusters, which we refer to as cluster aggregates. In the following binary cluster analysis we eliminated all these cluster aggregates.

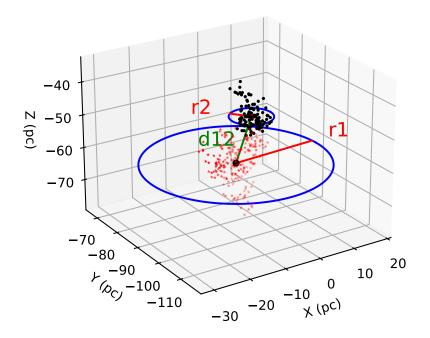


Figure 1. Close binary cluster judgement method. Two clusters with  $d_{12} \leq r_1 + r_2$  are considered as a close pair.  $d_{12}$  is the distance between two cluster centers.  $r_1$  and  $r_2$  are the tidal radii of two clusters.

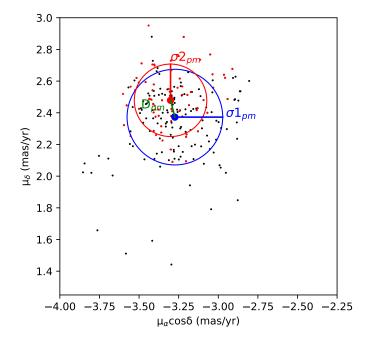


Figure 2. Proper motion similarity judgement method. Two clusters with  $D_{\rm pm} < \max(\sigma 1_{\rm pm}, \sigma 2_{\rm pm})$  are thought to have common proper motion.  $D_{\rm pm}$  is the distance between the proper motion centers of two clusters.  $\sigma 1_{\rm pm}$  and  $\sigma 2_{\rm pm}$  are the  $\sigma$  values of two clusters.

#### CLOSE BINARY STAR CLUSTERS

## 4. RESULTS

#### 4.1. Newly found CBOCs and their properties

Via the method mentioned above, decades of candidate CBOCs are found. However, some of them have been found by previous works. The results are therefore cross-matched to the known list of binary clusters. If one of a CBOC has been listed as a sub-cluster of binary clusters, the CBOC is assigned to be known CBOC. Many known binary clusters, e.g., Alessi 43 and Collinder 197, are removed from the list of newly discovered CBOCs. As a result, we identified 16 candidates for close binary clusters using the data and methods mentioned above. Three candidates (HSC 633 – HSC 673, HSC 865 – HSC 958, and HSC1743 – Theia267) are removed from the binary cluster sample, because their member clusters HSC 633, HSC 958 and HSC 1743 are listed as moving groups rather than open clusters by HR23. As a result, we obtain 13 CBOCs. Table 1 gives the spatial positions of them. The basic parameters of these CBOCs including color excess, age, metal abundance, and distance modulus are derived from fitting the CMDs to the PARSEC isochrones (Bressan et al. 2012) via our new version of Powerful CMD code (Li et al. 2017). If their ages and metal abundances are similar (age difference  $< 50 \,\mathrm{Myr}$  and [Fe/H] difference  $< 0.05 \,\mathrm{dex}$ ), they are assigned to primordial binary open clusters (PBOCs). Note that the critical age and metallicity differences are set to slightly larger values (e.g., 30 Myr for age difference) compared to some previous works because the uncertainties seems somewhat large in the CMD fitting. If two sub-clusters of a binary cluster have large differences in age or metal abundance, the binary clusters may formed by tidal capture, and therefore are not PBOCs. The results are shown in Table 2.

Figs. 3-5 supply a chance to compare the best fitting isochrones of two sub-clusters of each CBOC. We also present the CMD, proper motion distribution, parallax distribution, and 2-dimensional coordinates for each binary cluster. The distance modulus, color excess, age, and metal abundance of the clusters are reported by Powerful CMD, and the parallax, proper motions, radial velocity (RV) and number of members (prob > 0.7) are taken from HR23. In the three figures, black and green colors are for the first sub-cluster, while the red and blue colors are for the second sub-cluster. We can observe clearly that the results are consistent with CBOCs. It means that the method used by this work is reliable and can be used for future works.

# 4.2. Analysis of newly found CBOCs

Here we analysis each newly found CBOC to supply more detailed information. The sub-clusters of binary star cluster ADS 16795 and HSC 976 are both very young open clusters, but their ages different somewhat large (> 50 Myr). They have similar metallcities and RVs (-13.36 km s<sup>-1</sup> and -9.01 km s<sup>-1</sup> respectively). It indicates that they are possibly not a PBOC.

The CMDs of ASCC 100 and HSC 534 share almost a common isochrone. Our results show that they share similar ages and metal abundances. Theoretically, the difference between the RVs of the sub-clusters of a binary cluster is usually less than about 10 km s<sup>-1</sup> (Conrad et al. 2017). HR23 provides their RVs of -13.85 km s<sup>-1</sup> and -24.39 km s<sup>-1</sup>, which, is similar to the error range of 10 km s<sup>-1</sup>. They are therefore a high-probability pair of PBOC.

HSC 1740 is a newly discovered cluster by HR23, which provided the 84th percentile of the logarithm of cluster age. The age of HSC 1740 is 7.14 (13.80 Myr) dex, in agreement with our age of 12.9 Myr, which is derived from fitting the CMD to the Parsec isochrones. BDSB 93 is also a young open

### LI & ZHU

cluster. HR23 reported the RVs of two sub-clusters, which are 20.91 km s<sup>-1</sup> and 25.99 km s<sup>-1</sup>, within  $10 \text{ km s}^{-1}$  errors, suggesting that they have similar dynamics. This pair should be a PBOC.

The CMDs of CWNU 1024 and OCSN 82 overlap and share almost the same isochrone, suggesting that they are similar in age, metal abundance, and distance modulus. HR23 reported the RVs of CWNU 1024 and OCSN 82 as  $21.59 \text{ km s}^{-1}$  and  $15.47 \text{ km s}^{-1}$ , respectively. Qin et al. (2023) similarly reported the RV for OCSN 82 as  $18.22 \text{ km s}^{-1}$ , which, although slightly different from HR23 provided, but still within the 10 km s<sup>-1</sup> error range. This suggests that CWNU 1024 and OCSN 82 are a high-probability PBOC.

He et al. (2022a) report the ages of CWNU 1173 and CWNU 1256 as 7.35 (22.39 Myr) and 7.55 (35.48 Myr) dex, respectively. Our ages from isochrone fitting appear to be a bit on the older side, at 49.0 and 97.9 Myr, respectively, but the errors are within acceptable limits. HR23 similarly reports their RVs as 5.45 and 3.96 km s<sup>-1</sup>. Based on the similar ages, [Fe/H], and dynamics of CWNU 1173 km s<sup>-1</sup> and CWNU 1256 km s<sup>-1</sup>, they are more consistent with a PBOC.

He et al. (2023) report an age of 7.7 dex for CWNU 2666. HSC 224 is a new cluster discovery by HR23, which reports an age of 7.96 dex for HSC 224. Although they are all shown to be young OCs in different catalogs, the ages obtained by this work via Parsec are older than 1 Gyr. HR23 provides an RV for HSC 224 of  $-7.75 \text{ km s}^{-1}$ . There are no other catalogs that report an RV for CWNU 2666. Thus this pair of OCs needs to be studied further.

HSC 189 is a newly discovered cluster by HR23, which reports an age of 8.25 (177.82 Myr) dex for this cluster. There is some variation in the age of UPK 24 in different catalogs, with ages of 9.02 dex (Dias et al. 2021), 8.43 dex (Cantat-Gaudin et al. 2020), and 8.45 dex (Tarricq et al. 2022), with the largest exceeding 1 Gyr. From the data reported in the catalogs, the age of this pair of OCs appears to have some differences. However, their kinetics match well, with RVs of -5.30 km s<sup>-1</sup> and 2.28 km s<sup>-1</sup>, respectively. Dias et al. (2021) similarly provide an RV for UPK 24 of -0.80 km s<sup>-1</sup>, which is in general agreement with that reported by HS23.

HSC 477 and HSC 759 are both newly identified OCs of HR23. They can be well distinguished from each other from the RA/DEC coordinates. However, it is worth noting that their RVs are  $-26.09 \text{ km s}^{-1}$  and  $-7.77 \text{ km s}^{-1}$ , respectively, which seems to have exceeded the error range of about  $10 \text{ km s}^{-1}$ . Therefore this pair of OCs needs further study.

HSC 1630 and HSC 1644 are also newly discovered OCs by HR23, which provides their ages as 8.61 dex (407.38 Myr) and 9.65 dex (4.47 Gyr), respectively, which are significantly different from our ages of 25.7 Myr and 12.9 Myr obtained by CMD fitting. Their CMDs overlap well and there are no obvious turn-off points, which implies that their ages should be similar and not too old. Because their RVs are still within the margin of error, we think that they are a PBOC. The ages of this pair of OCs need to be further explored.

The CMDs of HSC 1897 and HSC 1911 share almost the same isochrone, which also indicates that their ages and metal abundances are essentially the same. Their RVs are 36.51 and  $36.50 \text{ km s}^{-1}$ , respectively, which indicates their approximate kinetics. Based on these parameters, HSC 1897 and HSC 1911 are a high-probability PBOC.

HSC 2204 is a newly discovered OC in HR23. The age range of OC 0508 is in the range from 6.0 dex (1 Myr) (Hao et al. 2022) to 7.43 dex (269.15 Myr) (HR23). However, there is a clear turn-off point in the CMD of OC 0508, and thus we get an older age. Another point is that there is no catalog of stars to provide the RV of this pair of OCs, so this pair of OCs needs to be further studied.

Pair	Name <sub>1</sub>	$RA_1$	$DEC_1$	$Parallax_1$	$Rtidal_1$	Name <sub>2</sub>	$RA_2$	$DEC_2$	Parallax <sub>2</sub>	$Rtidal_2$
1 011	ramer	$\left[ deg \right]$	[deg]	[mas]	[pc]	Traine <sub>2</sub>	[deg]	[deg]	[mas]	[pc]
1	ADS16795	352.59	58.55	4.76	30.82	HSC976	10.00	79.32	6.04	63.79
2	ASCC100	285.40	33.60	2.75	18.35	HSC534	290.15	34.15	2.67	10.39
3	BDSB93	104.30	-8.20	0.72	17.24	HSC1740	104.92	-7.80	0.76	7.64
4	CWNU1024	104.29	-27.39	2.50	61.10	OCSN82	108.53	-35.06	2.42	29.60
5	CWNU1173	179.92	-70.29	2.24	34.80	CWNU1256	188.17	-72.30	2.12	13.88
6	CWNU2666	281.02	-11.91	0.56	6.99	HSC224	280.23	-11.80	0.55	21.35
7	HSC189	279.07	-17.00	2.01	24.62	UPK24	281.88	-11.70	1.98	40.23
8	HSC477	234.70	36.62	6.36	22.91	HSC759	225.15	59.39	10.16	73.10
9	HSC1630	89.35	0.10	6.88	71.92	HSC1644	79.40	-6.83	5.83	10.93
10	HSC1897	115.15	-21.55	1.52	24.50	HSC1911	112.70	-24.40	1.47	36.40
11	HSC2204	137.36	-50.39	0.41	11.30	OC0508	137.55	-49.79	0.39	13.49
12	HSC2468	182.23	-51.54	9.08	23.88	HSC2505	185.02	-64.10	9.35	5.48
13	HSC2571	199.17	-61.81	2.03	14.33	OCSN90	207.92	-63.45	2.22	46.17

**Table 1.** Spatial positions of 13 newly discovered CBOCs. The subscripts 1 and 2 indicate the first and second sub-clusters respectively. "Rtidal" means tidal radius.

HSC 2468 and HSC 2505 are both newly discovered OCs of HR23. The ages of 12.9 Myr and 20.4 Myr obtained by CMD fitting are in general agreement with those reported by HR23 (12.30 Myr and 10.23 Myr). Also their RVs are in general agreement, 12.90 km s<sup>-1</sup> and 11.78 km s<sup>-1</sup>, respectively. Based on these parameters, HSC 2468 and HSC 2505 are a high-probability PBOC.

The age of Platais 12 ranges from 7.90 dex (79.43 Myr) (He et al. 2022a) to 8.23 dex (169.82 Myr) (Loktin & Popova 2017), and we obtained an age of 162.0 Myr by CMD fitting, which is consistent with the results of Loktin & Popova (2017). Loktin & Popova (2017) provided an RV for Platais 12 of  $-12.0 \text{ km s}^{-1}$ , which is essentially in agreement with HR23's reported value of  $-12.25 \text{ km s}^{-1}$ . HSC 2571, a new OC identified by HR23, has an RV of  $-8.93 \text{ km s}^{-1}$ , which is within the margin of error with the RV of Platais 12. Because there is no difference in their ages, they are probably a PBOC.

## 5. DISCUSSION AND CONCLUSION

In order to conduct a comprehensive search for close binary open clusters (CBOCs) in the Milky Way, we use the data of 3-dimensional spatial data, 2-dimensional proper motion data, and colormagnitude data of the OCs in a recently published cluster catalog that was built based on Gaia DR3 data. All close binary star clusters are thought to have similar proper motions, and radial velocity. We finally found 13 CBOCs. We fit the CMDs of 13 CBOCs using the Parsec isochrones and Powerful CMD code, to determine the fundamental parameters such as distance modulus, metallicity, color excess and age. The results show that eight binary clusters are primordial binary open clusters (PBOCs), because the two sub-clusters of each such binary cluster have similar stellar distributions, stellar proper motion distributions, stellar radial velocity distribution, metallicities, ages, and reddenings. The CBOCs and PBOCs found in this work increases the number of such clusters significantly. They will be useful for many detailed studies such as the interactions between sub-clusters of binary star clusters.

mation. PBOC means primordial binary open cluster member.										
Pair	Cluster	m-M	E (V - I)	Age	$[\mathrm{Fe}/\mathrm{H}]$	$\mu_{lpha} \mathrm{cos} \delta$	$\mu_{\delta}$	RV	Ν	Note
		[mag]	[mag]	[Myr]		[mas/yr]	[mas/yr]	$[\mathrm{km} \mathrm{s}^{-1}]$	Prob>0.7	
		[mag]	[mag]	[Myr]		[mas/yr]	[mas/yr]	$[{\rm km~s^{-1}}]$	Prob>0.7	
1	$ADS \ 16795$	7.33	0.27	97.7	0.0085	18.66	2.85	-13.36	41.00	
	HSC 976	6.56	0.14	14.1	0.0152	17.16	5.32	-9.01	88.00	
ົ	ASCC 100	771	0.19	20.0	0.0095	1 79	2 45	19.95	87.00	DDOC

Table 2. Fundamental parameters of 13 newly discovered CBOCs, together with their astrometric infor-

		[mag]	[mag]	[Myr]		[mas/yr]	[mas/yr]	$[\mathrm{km} \mathrm{s}^{-1}]$	Prob>0.7	
		[mag]	[mag]	[Myr]		[mas/yr]	[mas/yr]	$[\mathrm{km}~\mathrm{s}^{-1}]$	Prob>0.7	
1	ADS 16795	7.33	0.27	97.7	0.0085	18.66	2.85	-13.36	41.00	
	HSC 976	6.56	0.14	14.1	0.0152	17.16	5.32	-9.01	88.00	
2	ASCC $100$	7.71	0.12	30.9	0.0085	1.73	-3.45	-13.85	87.00	PBOC
	HSC $534$	7.71	0.11	30.9	0.0085	1.68	-3.25	-24.39	18.00	PBOC
3	BDSB $93$	9.68	0.34	37.2	0.0027	-2.33	1.25	20.91	55.00	PBOC
	HSC 1740	11.69	0.61	12.9	0.0152	-2.42	1.14	25.99	27.00	PBOC
4	$\mathrm{CWNU}\ 1024$	8.71	0.08	21.4	0.0481	-5.55	6.02	21.59	336.00	PBOC
	OCSN 82	8.60	0.09	25.7	0.0270	-5.44	6.46	15.47	157.00	PBOC
5	CWNU 1173	8.56	0.17	97.7	0.0481	-13.03	-0.62	5.45	165.00	PBOC
	$CWNU \ 1256$	8.54	0.15	97.7	0.0481	-13.38	-1.33	3.96	37.00	PBOC
6	CWNU 2666	9.91	0.33	1480.0	0.0085	0.61	-0.80		51.00	
	HSC 224	9.81	0.20	1410.0	0.0085	0.66	-0.76	-7.75	61.00	
$\overline{7}$	HSC 189	9.25	0.32	97.7	0.0481	-3.62	-9.60	-5.30	40.00	
	UPK 24	9.25	0.31	676.0	0.0481	-3.80	-9.85	2.28	72.00	
8	HSC 477	7.66	0.13	13.5	0.0481	-15.40	-6.18	-26.09	24.00	
	HSC $759$	5.69	0.11	102.0	0.0481	-16.19	-3.64	-7.77	152.00	
9	HSC 1630	6.00	0.06	61.7	0.0270	-16.43	-11.61	14.90	94.00	PBOC
	HSC 1644	7.75	0.09	13.5	0.0481	-15.69	-8.22	23.45	14.00	PBOC
10	HSC 1897	9.53	0.09	44.7	0.0481	-5.99	4.18	36.51	59.00	PBOC
	HSC 1911	9.53	0.05	44.7	0.0481	-6.39	4.35	36.50	55.00	PBOC
11	HSC 2204	11.71	0.86	741.0	0.0027	-5.54	5.66		24.00	
	OC 0508	11.81	0.87	813.0	0.0027	-5.57	5.58		81.00	
12	HSC 2468	6.00	0.08	12.9	0.0481	-35.27	-11.96	12.90	210.00	PBOC
	HSC $2505$	5.31	0.13	20.4	0.0481	-37.79	-10.81	11.78	113.00	PBOC
13	HSC $2571$	8.48	0.12	162.0	0.0481	-8.97	-5.62	-8.93	22.00	PBOC
	Platais 12	8.58	0.12	162.0	0.0481	-8.31	-5.41	-12.25	225.00	PBOC

This paper studied only the CBOCs in the Galaxy. However, there should be much more wide binary open clusters (WBOCs). We will study them in another work. This will be very important for understanding the properties, formation and evolution of binary star clusters.

Because we did our research on the basis of the catalog of Hunt & Reffert (2023), the results actually depend on the accuracy of the data of the catalog. There are usually some uncertainties in such catalog. Moreover, when we identify CBOCs, we did not taken into account the relationship between the main direction of the star distribution and the direction of the line between the two sub-clusters. Some new method, e.g., projected vector distribution (VPD), will be used in the future. It is therefore valuable to check the results via some deeper studies.

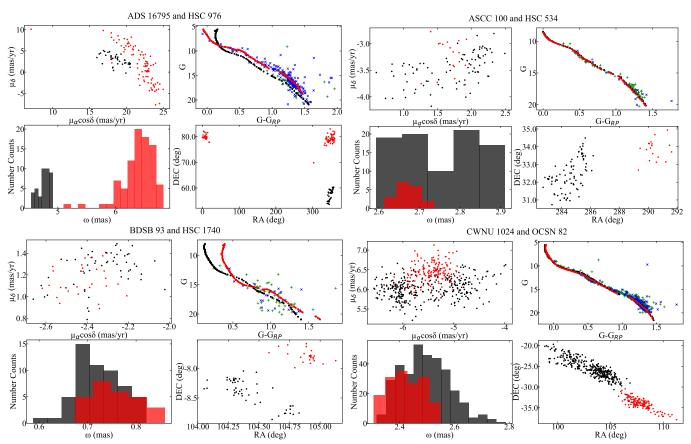


Figure 3. The distributions of PMs, CMDs, parallaxes, and celestial position of member stars of four newly found CBOCs. Black and green dots are for the former cluster, while red and blue dots are for the latter. Black and red dots in CMDs are the best fitting ischrones of the former and latter sub-clusters.

### DATA AVAILABILITY

The data can be derived on request to the authors.

This work has been supported by Yunnan Academician Workstation of Wang Jingxiu (202005AF150025). This work has made use of data from the European Space Agency (ESA) mission Gaia (https://www.cosmos.esa.int/gaia), processed by the Gaia Data Processing and Analysis Consortium (DPAC, https://www.cosmos.esa.int/web/gaia/dpac/consortium). Funding for the DPAC has been provided by national institutions, in particular the institutions participating in the Gaia Multilateral Agreement.

## REFERENCES

- Anders, F., Castro-Ginard, A., Casado, J., Jordi, C., & Balaguer-Núñez, L. 2022, Research Notes of the American Astronomical Society, 6, 58, doi: 10.3847/2515-5172/ac6034
- Angelo, M. S., Santos, J. F. C., Maia, F. F. S., & Corradi, W. J. B. 2022, MNRAS, 510, 5695, doi: 10.1093/mnras/stab3807
- Astropy Collaboration, Price-Whelan, A. M., Sipőcz, B. M., et al. 2018, AJ, 156, 123, doi: 10.3847/1538-3881/aabc4f

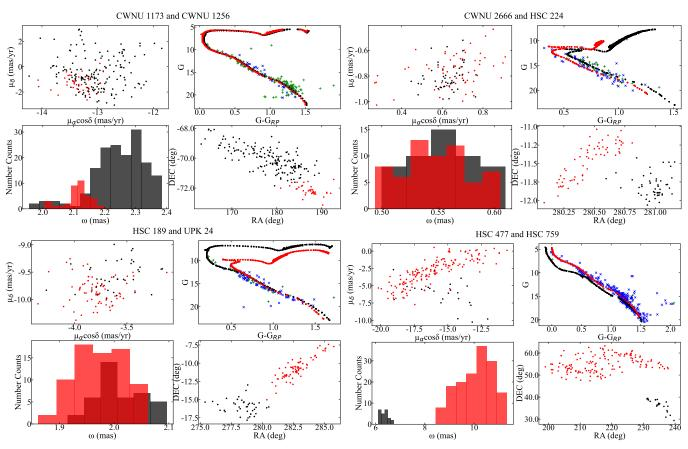


Figure 4. Similar to Fig. 3, but for other four newly found CBOCs.

- Bekki, K., Beasley, M. A., Forbes, D. A., & Couch, W. J. 2004, ApJ, 602, 730, doi: 10.1086/381171
- Binney, J., & Tremaine, S. 2008, Galactic Dynamics: Second Edition
- Bisht, D., Zhu, Q., Yadav, R. K. S., et al. 2021, MNRAS, 503, 5929, doi: 10.1093/mnras/stab691
- Bressan, A., Marigo, P., Girardi, L., et al. 2012, MNRAS, 427, 127,
  - doi: 10.1111/j.1365-2966.2012.21948.x
- Brown, J. H., Burkert, A., & Truran, J. W. 1995, ApJ, 440, 666, doi: 10.1086/175304
- Camargo, D. 2021, ApJ, 923, 21, doi: 10.3847/1538-4357/ac2835
- Camargo, D., Bica, E., & Bonatto, C. 2016, MNRAS, 455, 3126, doi: 10.1093/mnras/stv2517
- Cantat-Gaudin, T., Jordi, C., Vallenari, A., et al. 2018, A&A, 618, A93, doi: 10.1051/0004-6361/201833476
- Cantat-Gaudin, T., Anders, F., Castro-Ginard, A., et al. 2020, A&A, 640, A1, doi: 10.1051/0004-6361/202038192

- Casado, J. 2021a, Astronomy Reports, 65, 755, doi: 10.1134/S1063772921350018
- —. 2021b, Research in Astronomy and Astrophysics, 21, 117, doi: 10.1088/1674-4527/21/5/117
- 2022, Universe, 8, 368, doi: 10.3390/universe8070368
- Conrad, C., Scholz, R. D., Kharchenko, N. V., et al. 2017, A&A, 600, A106, doi: 10.1051/0004-6361/201630012
- de La Fuente Marcos, R., & de La Fuente Marcos,
  C. 2009, A&A, 500, L13,
  doi: 10.1051/0004-6361/200912297
- De Silva, G. M., Carraro, G., D'Orazi, V., et al. 2015, MNRAS, 453, 106, doi: 10.1093/mnras/stv1583
- Dehnen, W. 1998, AJ, 115, 2384, doi: 10.1086/300364
- Dias, W. S., Alessi, B. S., Moitinho, A., & Lépine,
  J. R. D. 2002, A&A, 389, 871,
  doi: 10.1051/0004-6361:20020668

CLOSE BINARY STAR CLUSTERS

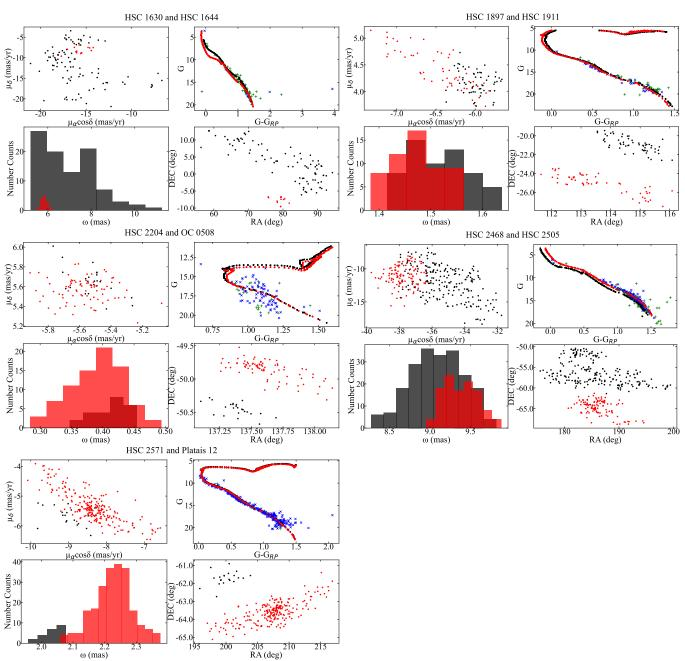


Figure 5. Similar to Fig. 3, but for other five newly found CBOCs.

Dias, W. S., Monteiro, H., Moitinho, A., et al. 2021, MNRAS, 504, 356, doi: 10.1093/mnras/stab770

- Dieball, A., Müller, H., & Grebel, E. K. 2002,
  A&A, 391, 547,
  doi: 10.1051/0004-6361:20020815
- Fujimoto, M., & Kumai, Y. 1997, AJ, 113, 249, doi: 10.1086/118249
- Gaia Collaboration, Drimmel, R., Romero-Gómez, M., et al. 2023, A&A, 674, A37, doi: 10.1051/0004-6361/202243797
- Hatzidimitriou, D., & Bhatia, R. K. 1990, A&A, 230, 11
- He, Z., Wang, K., Luo, Y., et al. 2022a, ApJS, 262, 7, doi: 10.3847/1538-4365/ac7c17
- He, Z., Li, C., Zhong, J., et al. 2022b, ApJS, 260, 8, doi: 10.3847/1538-4365/ac5cbb

- Hunt, E. L., & Reffert, S. 2023, A&A, 673, A114, doi: 10.1051/0004-6361/202346285
- Li, Z.-M., Mao, C.-Y., Luo, Q.-P., et al. 2017, Research in Astronomy and Astrophysics, 17, 071, doi: 10.1088/1674-4527/17/7/71
- Loktin, A. V. 1997, Astronomical and Astrophysical Transactions, 14, 181, doi: 10.1080/10556799708202989
- Loktin, A. V., & Popova, M. E. 2017, Astrophysical Bulletin, 72, 257, doi: 10.1134/S1990341317030154
- Lynga, G. 1995, VizieR Online Data Catalog, VII/92A
- Mermilliod, J. C., & Paunzen, E. 2003, A&A, 410, 511, doi: 10.1051/0004-6361:20031112
- Naufal, A., Arifyanto, M. I., & Aprilia. 2020, in Journal of Physics Conference Series, Vol. 1523, Journal of Physics Conference Series, 012013, doi: 10.1088/1742-6596/1523/1/012013
- Piecka, M., & Paunzen, E. 2021, A&A, 649, A54, doi: 10.1051/0004-6361/202040139

- Qin, M. F., Zhang, Y., Liu, J., et al. 2023, A&A, 675, A67, doi: 10.1051/0004-6361/202244737
- Song, F., Esamdin, A., Hu, Q., & Zhang, M. 2022, A&A, 666, A75,
- doi: 10.1051/0004-6361/202243524
- Subramaniam, A., Gorti, U., Sagar, R., & Bhatt, H. C. 1995, A&A, 302, 86
- Vázquez, R. A., Moitinho, A., Carraro, G., & Dias, W. S. 2010, A&A, 511, A38, doi: 10.1051/0004-6361/200811583
- Qin, S., Zhong, J., Tang, T., et al. 2023, ApJS, 265, 12. doi:10.3847/1538-4365/acadd6
- He, Z., Liu, X., Luo, Y., et al. 2023, ApJS, 264, 8. doi:10.3847/1538-4365/ac9af8
- Tarricq, Y., Soubiran, C., Casamiquela, L., et al. 2022, A&A, 659, A59. doi:10.1051/0004-6361/202142186
- Hao, C. J., Xu, Y., Wu, Z. Y., et al. 2022, A&A, 660, A4. doi:10.1051/0004-6361/202243091