Verification and Refinement of Natural Language Explanations through LLM-Symbolic Theorem Proving

Xin Quan¹, Marco Valentino², Louise A. Dennis¹, André Freitas^{1,2,3}

¹ Department of Computer Science, University of Manchester, UK
 ²Idiap Research Institute, Switzerland
 ³ National Biomarker Centre, CRUK-MI, University of Manchester, UK

¹{name.surname}@manchester.ac.uk

²{name.surname}@idiap.ch

Abstract

Natural language explanations have become a proxy for evaluating explainable and multistep Natural Language Inference (NLI) models. However, assessing the validity of explanations for NLI is challenging as it typically involves the crowd-sourcing of apposite datasets, a process that is time-consuming and prone to logical errors. To address existing limitations, this paper investigates the verification and refinement of natural language explanations through the integration of Large Language Models (LLMs) and Theorem Provers (TPs). Specifically, we present a neuro-symbolic framework, named Explanation-Refiner, that augments a TP with LLMs to generate and formalise explanatory sentences and suggest potential inference strategies for NLI. In turn, the TP is employed to provide formal guarantees on the logical validity of the explanations and to generate feedback for subsequent improvements. We demonstrate how Explanation-Refiner can be jointly used to evaluate explanatory reasoning, autoformalisation, and error correction mechanisms of state-of-the-art LLMs as well as to automatically enhance the quality of humanannotated explanations of variable complexity in different domains.

1 Introduction

A recent line of research in Natural Language Inference (NLI) focuses on developing models capable of generating natural language explanations in support of their predictions (Thayaparan et al., 2021; Chen et al., 2021; Valentino et al., 2022; Bostrom et al., 2022; Weir et al., 2023). Since natural language explanations can be used as a proxy to evaluate the underlying reasoning process of NLI models (Kumar and Talukdar, 2020; Zhao and Vydiswaran, 2021; Chen et al., 2021), researchers have proposed different methods for assessing their intrinsic quality (Wiegreffe and Marasovic, 2021; Camburu et al., 2020; Valentino et al., 2021; Atanasova et al., 2023; Quan et al., 2024; Dalal et al., 2024), including the adoption of language generation metrics for a direct comparison between models' generated explanations and human-annotated explanations.

However, this process is subject to different types of limitations. First, the use of language generation metrics requires the crowd-sourcing of explanation corpora to augment existing NLI datasets (Wiegreffe and Marasovic, 2021), a process that is typically time-consuming and susceptible to errors (Liu et al., 2022; Zhao et al., 2023). Second, language generation metrics have been shown to fail capturing fine-grained properties that are fundamental for NLI such as logical reasoning, faithfulness, and robustness (Atanasova et al., 2023; Camburu et al., 2020; Chan et al., 2022; Quan et al., 2024). Third, human explanations in NLI datasets tend to be incomplete and contain logical errors that could heavily bias the evaluation (Elazar et al., 2021; Valentino et al., 2021).

In this paper, we investigate the integration of state-of-the-art LLM-based explanation generation models for NLI with external logical solvers to jointly evaluate explanatory reasoning (Pan et al., 2023a; Olausson et al., 2023; Jiang et al., 2024b) and enhance the quality of crowd-sourced explanations. In particular, we present a neuro-symbolic framework, named Explanation-Refiner, that augments a Theorem Prover (TP) with Large Language Models (LLMs) to investigate the following research questions: RQ1: "Can the integration of LLMs and TPs provide a mechanism for automatic verification and refinement of natural language explanations?"; RQ2: "Can the integration of LLMs and TPs improve the logical validity of humanannotated explanations?"; RQ3: "To what extent are state-of-the-art LLMs capable of explanatory reasoning, autoformalisation, and error correction for NLI in different domains?". To answer these questions, Explanation-Refiner employs LLMs to generate and formalise explanatory sentences and to suggest potential inference strategies for building non-redundant, complete, and logically valid explanations for NLI. In turn, the TP is adopted to verify the validity of the explanations through the construction of deductive proofs and the generation of fine-grained feedback for LLMs.

We instantiate Explanation-Refiner with state-ofthe-art LLMs (i.e., GPT-4 (OpenAI, 2023), GPT-3.5 (Brown et al., 2020), LLama (Touvron et al., 2023), and Mistral (Jiang et al., 2024a)) and the Isabelle/HOL proof assistant (Nipkow et al., 2002) utilising Neo-Davidsonian event semantics (Parsons, 1990) coupled with First-Order Logic (FOL) to effectively and systematically translate natural language sentences into logical forms.

Our empirical analysis carried out on three NLI datasets of variable complexity (i.e., e-SNLI (Camburu et al., 2018), QASC (Khot et al., 2019), and WorldTree (Jansen et al., 2018)) reveals that external feedback from TPs is effective in improving the quality of natural language explanations, leading to an increase in logical validity using GPT-4 from 36% to 84%, 12% to 55%, and 2% to 37% (on e-SNLI, QASC, and WorldTree respectively). At the same time, the results demonstrate that integrating external TPs with LLMs can reduce errors in autoformalisation, with an average reduction of syntax errors of 68.67%, 62.31%, and 55.17%. Finally, we found notable differences in performance across LLMs and NLI datasets, with closed-sourced LLMs (i.e., GPT-4 and GPT-3.5) significantly outperforming open-source models (i.e., Mistral and LLama) on both explanatory reasoning and autoformalisation, along with a shared tendency of LLMs to struggle with increasing explanation complexity.

To summarise, the main contributions of this paper are:

- 1. We introduce *Explanation-Refiner*, a novel neuro-symbolic framework that integrates LLMs with an external theorem prover. This framework automatically verifies and refines explanatory sentences in NLI tasks using an objective external feedback.
- 2. We utilise Neo-Davidsonian event semantics coupled with FOL to effectively translate natural language sentences into logical forms to minimises semantic information loss. Additionally, we introduce a novel method that leverages a theorem prover and a proof assistant for verifying NLI explanations and a

syntactic refiner to minimise syntax errors in responses generated by LLMs.

- 3. We conduct a comprehensive series of experiments to assess *Explanation-Refiner* across five LLMs on three datasets, which include between 1 to 16 explanatory sentences. These experiments span a range of tasks from simple textual entailment to complex multiple-choice question answering in different context domains.
- 4. We perform extensive quantitative and qualitative analyses to explore the explanation refinement process. Our investigations delve into the LLMs' inference capabilities, revealing the strengths and limitations of different models in producing verifiable and explainable logical reasoning for NLI.

2 Explanation Verification and Refinement

Explanation-based NLI is widely adopted to evaluate the reasoning process of multi-step inference models via the construction of natural language explanations. In this work, we refer to the following formalisation for Explanation-based NLI: given a premise sentence p_i , a hypothesis sentence h_i , and an explanation E_i consisting of a set of facts $\{f_1, f_2, ..., f_n\}$, the explanation E_i is logically valid if and only if the entailment $p_i \cup E_i \models h_i$ holds. This entailment is considered verifiable if $\{p_i, E_i, h_i\}$ can be translated into a set of logical forms Φ that compose a theory Θ . The validity of this theory, Θ , is subsequently determined by a theorem prover, verifying whether $\Theta \models \psi$, where ψ represents a logical consequence derived from the logical form of h_i .

We aim to automatically verify the logical validity of explanation E_i , and if $\Theta \models \psi$ is rejected by the theorem prover, a further refinement stage should be initiated to refine the facts $\{f_1, f_2, ..., f_n\}$ based on external feedback, resulting in an updated explanation E'_i . Thus, an explanation is accepted if all the facts are logically consistent, complementary and non-redundant to support the derivation.

3 Explanation-Refiner

To verify the logical validity and refine any logical errors in explanatory sentences for NLI tasks, we

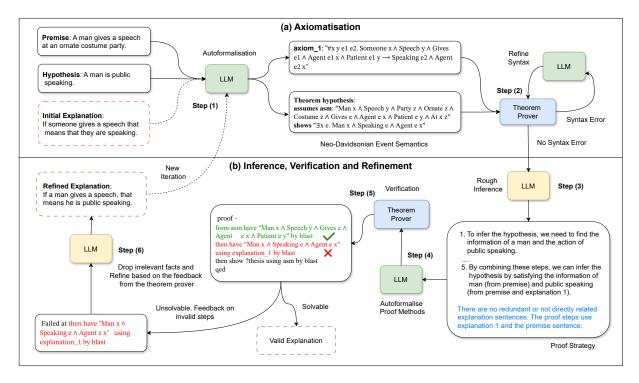


Figure 1: The overall pipeline of Explanation-Refiner: An NLI problem is converted into axioms and theorems as a theorem prover's theory, along with some proof steps derived from a preliminary inference to send to a theorem prover. In case the proof fails (logically invalid), the erroneous step, along with the proof strategy and proof steps, are extracted as feedback to refine the explanatory sentences in a new iteration.

present a neuro-symbolic framework, Explanation-Refiner, to iteratively check and refine the explanation E_i based on external feedback; Isabelle (Paulson, 1994) and its proof assistant Isabelle/HOL (Nipkow et al., 2002) are applied as external tools to make the logical deduction and provide feedback for explanation refinement.

Figure 1 shows an overview of our proposed framework. Given an NLI task, to evaluate the logical validity of the entailment, the LLM is prompted to perform an autoformalisation process that transforms natural language sentences into formal language represented in the form of Isabelle theory. Each fact $f \in E_i$ is converted into an axiom a_i , where each a_i is an element of the set $A = \{a_1, a_2, \dots, a_n\}$. The premise p_i and corresponding hypothesis h_i , is converted into a theorem for proving $p_i \wedge B \rightarrow h_i$, where $B \subseteq A$. A syntax refinement mechanism is subsequently applied to the previously transferred symbolic forms. The theorem prover is implemented as a checker to identify any syntax errors and provide these error details as feedback to an LLM, enabling the LLM to iteratively correct the syntax errors over a fixed number of iterations, denoted by t.

With the proof assistant, we can perform au-

tomated reasoning in the theorem prover by constructing proof steps. Step 3 initially generate a rough inference to state a preliminary proof strategy in natural language sentences and elicit the facts $f \in E_i$ which are non-redundant and essential for entailing the hypothesis h_i . Based on this preliminary proof strategy, the LLM is prompted to construct and formalise the proof steps for proving the theorem.

In step 5, the theorem prover will verify the constructed theory by attempting to prove the theorem. If it is solvable, we state it as a logically valid explanation. If the prover failed at one of the proof steps, we extract this failed step along with the applied axioms $B \subseteq A$ as the external feedback for an LLM. This feedback is used to refine the logical error within B and consequently refine the facts $f \in E_i$, which were previously converted from natural language.

3.1 Autoformalisation

In order to formally verify the logical validity of the explanations, we adopted Neo-Davidsonian eventbased semantics and FOL.

Neo-Davidsonian Event Semantics Preventing the loss of semantic information during the repre-

```
theorem hypothesis:
  (* Premise: A smiling woman is playing the violin in front of a turquoise background. *)
  assumes asm: "Woman x ∧ Violin y ∧ Background z ∧ Turquoise z ∧ Smiling x ∧ Playing e ∧ Agent e
      x ∧ Patient e y ∧ InFrontOf x z"
   (* Hypothesis: A woman is playing an instrument. *)
   shows "∃ x y e. Woman x ∧ Instrument y ∧ Playing e ∧ Agent e x ∧ Patient e y"
```

Figure 2: An example of representing the premise and hypothesis sentences in Isabelle theorem

```
proof -
   from asm have "Woman x 	left Violin y 	left Playing e 	left Agent e x 	left Patient e y" by blast
   then have "Woman x 	left Instrument y 	left Playing e 	left Agent e x 	left Patient e y" using explanation_1 by
        blast
   then show ?thesis using asm by blast
qed
```

Figure 3: An example of proof constructed by the Isabelle/HOL proof assistant to verify the hypothesis.

sentation of natural language sentences in logical forms, such as FOL, poses significant challenges when using LLMs, particularly with long and complex sentences that are crucial for logical reasoning (Olausson et al., 2023). Neo-Davidsonian event semantics (Parsons, 1990) utilises event variables to represent the verb predicates and their corresponding object arguments as semantic roles. This approach establishes a predicate-argument structure that preserves the information content and faithfulness of complex sentences, closer to the surface form of the sentence. For example, the sentence 'A wolf eating a sheep is an example of a predator hunting prey' can be formalised as follows:

$$\forall xye_1(\operatorname{wolf}(x) \land \operatorname{sheep}(y) \land \operatorname{eating}(e_1) \\ \land \operatorname{agent}(e_1, x) \land \operatorname{patient}(e_1, y) \rightarrow \\ (\exists e_2 \operatorname{predator}(x) \land \operatorname{prey}(y) \land \qquad (1) \\ \operatorname{hunting}(e_2) \land \operatorname{agent}(e_2, x) \land \\ \operatorname{patient}(e_2, y) \land \operatorname{example}(e_1, e_2)))$$

In 1, the verbs are represented as the events 'eating' and 'hunting,' where the agent and patient arguments correspond to the entities performing and receiving the actions within these events, respectively. The logical form $example(e_1, e_2)$ explicitly captures the semantic meaning of this sentence: the event of a wolf eating a sheep as an exemplar of a predator hunting prey. Similarly, whenever there are no action verbs involved in a sentence, we utilise FOL to represent the static or descriptive aspects. For instance:

$$\forall x (\operatorname{gravity}(x) \to \operatorname{force}(x)) \tag{2}$$

$$\forall xy(\operatorname{greater}(x,y) \to \operatorname{larger}(x,y))$$
 (3)

The above logical forms correspond to the sentences 'gravity is a kind of force' and 'greater means larger', respectively.

Isabelle Theory Construction For the Isabelle theorem prover, a theory script is essential to facilitate the proof of a theorem. Therefore, we designate explanatory sentences as axioms:

(* Explanation 1: A violin is an instrument. *)
axiomatization where	
explanation_1: " $\forall x$. Violin x \longrightarrow Instrument	х"

Additionally, as illustrated in Figure 2, both the premises and hypothesis are defined as constituting parts of the theorem. The 'assumes asm' clause generally comprises unquantified, specific propositions or conjunctions of propositions, which are recognised as known truths. The 'show' clause denotes the conclusion (hypothesis) for which we seek to establish proof through logical deductions based on the assumed propositions and axioms.

Syntax Error Refiner Recent studies (Gou et al., 2024; Olausson et al., 2023) have revealed persistent syntax errors when prompting LLMs for code and symbolic form generation tasks. The method proposed by Pan et al. (2023a) utilises error messages from symbolic solvers to iteratively refine LLM outputs. Following a similar approach, we categorised the syntax errors into two distinct subdomains based on feedback from Isabelle: type unification errors primarily arise from mismatches between declared and actual argument types in logical clauses. Other syntax errors typically involve missing brackets, undefined entity names, or invalid logical symbols. Our process involves using

Isabelle to identify syntax errors in the transferred theory, extracting these error messages, and then prompting the LLM with these messages along with few-shot examples. This guides the model on how to correct each type of syntax error over a series of iterations, allowing for continuous verification and refinement. Details of the autoformalisation prompts are described in Appendix A.4.1.

3.2 Proof Construction

A proof provides a detailed, step-by-step strategy that elucidates the logical connections and unification among axioms to support the reasoning process aimed at achieving the solver's goal. Initially, we prompt the LLM to create a preliminary proof to assess how it infers the hypothesis and to identify which explanatory sentences are relevant, redundant, or unrelated. Based on this initial proof, we then guide the LLM to develop an Isabelle proof (figure 3) that utilise the Isabelle/HOL proof assistant to clearly demonstrate the explanatory sentences (axioms) required to prove the hypothesis. Details of proof construction process prompts are described in Appendix A.4.2.

3.3 Verify and Refine

Finally, the constructed theory, which includes axioms, theorems, and proof steps, is submitted to the theorem prover for verification. If the theory is validated, it outputs a logically sound explanation. If the proof fails or timeouts, we extract the first error from the solver's error message, identify the corresponding proof step, and locate the related explanatory sentences (axioms) from the theory. We begin by removing redundant and irrelevant facts that are not present in the preceding Isabelle proof steps or are declared as such in the text inference strategy. Then, we prompt the LLM to refine the explanatory sentences by providing it with the error message, the failed proof step, the associated proof strategy, and the relevant explanatory sentences for further iteration. This process is iterative and progressive; with each iteration, the framework addresses one or more logical errors, continually refining the explanatory sentences to ultimately yield a logically valid and verifiable explanation. Additional details on the prompts used for refinement are described in Appendix A.4.3.

4 Empirical Evaluation

To assess the effectiveness of integrating LLMs with external feedback for refinement purposes, we evaluated the Explanation-Refiner on two NLI tasks: textual entailment and multiple-choice question answering. For textual entailment, given a premise p_i and an explanatory sentence as explanation E_i , the goal is to determine whether p_i and E_i together entail a hypothesis h_i . In the multiplechoice question answering task, there is a question q accompanied by a set of candidate answers $C = \{c_1, c_2, ..., c_n\}$, with c_i identified as the correct answer. We convert q and the correct answer c_i as the hypothesis h_i . Explanatory facts serve as evidence supporting c_i as the correct answer and are denoted as E_i , with the question's context sentence as the premise p_i .

4.1 Datasets

We adopted three different NLI datasets for evaluation: e-SNLI (Camburu et al., 2018), QASC (Khot et al., 2019), and WorldTree (Jansen et al., 2018), using a total of 300 samples selected via the sampling strategy defined in (Valentino et al., 2021), which maximises representativeness and mutual exclusivity across syntactic and semantic features expressed in the datasets. e-SNLI is a crowd-sourced dataset typically used as a benchmark for textual entailment. It comprises one premise sentence, one explanatory sentence, and one hypothesis sentence per sample. QASC and WorldTree, on the other hand, are datasets designed for multiple-choice question ans wering within the scientific domain. QASC includes two explanatory sentences for each correct answer. WorldTree is the most complex of the three, featuring between 1 and 16 explanatory sentences in each sample.

4.2 Theorem Prover

We adopted Isabelle (Paulson, 1994) as our theorem prover and Isabelle/HOL (Nipkow et al., 2002) as the proof assistant. To integrate this theorem prover as a real-time verification tool with LLMs, we employ a Python client (Shminke, 2022) as TCP (Transmission Control Protocol) client to configure Isabelle as a server. This enables the communication of the constructed theory files and the extraction of the response messages from Isabelle.

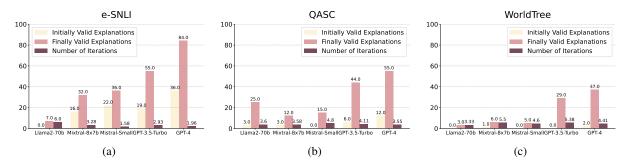


Figure 4: The initial and final number of logically valid explanations, along with the average iteration times required to refine an explanation for each LLM

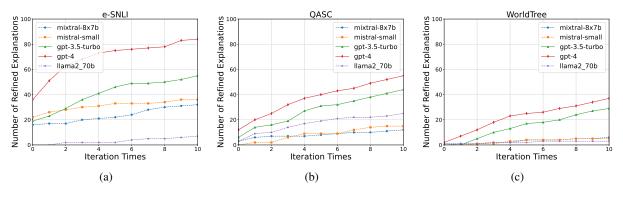


Figure 5: Number of successfully refined explanations at each iteration step.

4.3 Models

We conducted experiments using five LLMs within the proposed framework. The models include two open-sourced models: Llama2-70b (Touvron et al., 2023) and Mixtral-8x7b (Jiang et al., 2024a), as well as Mistral-Small (mistral-small-latest) (Mistral AI, 2024), GPT-Turbo-3.5 (gpt-3.5-turbo) (Brown et al., 2020), and GPT-4 (gpt-4-0613) (OpenAI, 2023). Temperature settings were adjusted to 0 for GPT-Turbo-3.5 and GPT-4, and to 0.01 for Llama2-70b, Mixtral-8x7b, and Mistral-Small, aiming to achieve both determinism in the output and effective code generation for theorem prover.

4.4 Results

Providing feedback on the exact failure step from an external theorem prover effectively guides LLMs in continuously verifying and refining explanations in NLI tasks. To assess the effectiveness of employing an external theorem prover to verify and refine explanations in NLI tasks, we conducted a comparative analysis across various LLMs (Figure 4). The initially valid explanations represent the percentage of explanations that can be verified as logically valid without any further iteration. Although the initial verification results varied among different models, all LLMs

demonstrated a consistent improvement in refining the logical validity of the explanations. This process highlights the positive impact of the external feedback but also shows significant differences between models. We found that lower rates of initial valid explanations often resulted from syntactic errors, which impeded the theorem prover's ability to generate proofs. Despite this initial variability, all models demonstrate a consistent improvement in the refinement process across the datasets. Notably, GPT-4 outperformed other models, improving the validity of explanations by 48%, 43%, and 35% across the three datasets, respectively, within a maximum number of ten iterations (Figure 4). Figure 5 shows the number of explanations refined at each iteration across the e-SNLI, QASC, and WorldTree datasets. On average, we found that an increasing number of iterations leads to increasing refinement, with models requiring an average of five iterations across the datasets.

Explanation length/complexity impacts formalisation. The e-SNLI dataset, which includes only a single explanatory sentence per example, shows the best overall performance. In contrast, the multiple-choice question answering datasets, QASC and WorldTree, exhibit comparatively lower

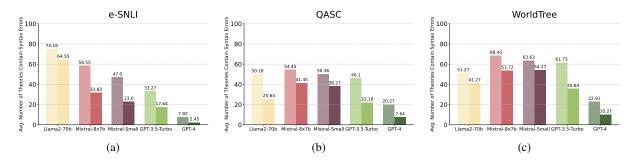


Figure 6: The average number of theories containing syntactic errors before and after the syntax refinement process

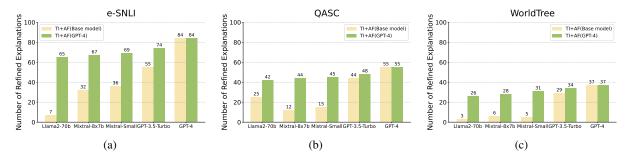


Figure 7: AF represents the autoformalisation components, and TI represents the textual inference components. TI+AF (Base Model) indicates the use of the base model for both the autoformalisation and textual inference components. TI+AF (GPT-4) indicates the use of GPT-4 for the autoformalisation components, while the base model is used for textual inference.

performance. QASC typically contains 2 explanatory sentences, while WorldTree ranges from 1 to 16 sentences. As the number of explanatory sentences increases, so does the complexity of the logical reasoning required. The WorldTree dataset, in particular, poses the greatest challenge due to its demand for multi-hop inference strategies. Models show lower refining performance in WorldTree when compared to e-SNLI and QASC, with only 3%, 5%, and 6% of Llama-70b, Mixtral-8x7b, and Mistral-Small explanations being refined in WorldTree. Meanwhile, 29% and 37% of explanations are refined by GPT-3.5-Turbo and GPT-4 in WorldTree, respectively. This process involves synthesising multiple explanatory sentences to fulfill sub-goals, which must then be integrated to meet the overall hypothesis goal.

Iterative and categorical refinement can monotonically reduce syntax errors in responses generated by LLMs. To evaluate the syntax error refinement stage, we quantified the presence of syntax errors in the Isabelle theories both before and after the iterative refinement process. After a maximum of three iterations, all models showed significant reductions, with maximum reductions of 68.67%, 62.31%, and 55.17% from 7.82 to 2.45, 20.27 to 7.64, and 22.91 to 10.27 across the three respective datasets (see Figure 6). While models like Llama2-70b and Mixtral-8x7b still exhibit some syntax errors in the refined theories' code, this is primarily due to their inability to perform complex autoformalisation, especially for multiple and more complex explanatory sentences such as those in the WorldTree dataset. This result is consistent with the percentage of explanations that were successfully refined across the models, which suggests that the autoformalisation process plays a critical role in the models' logical reasoning capability.

4.5 Ablation Study

We conducted an ablation study to further evaluate and disentangle the impact of autoformalisation on performance. To this end, we adopted GPT-4 exclusively for the autoformalisation component, while retaining the original models for explanation refinement and proof strategy generation. As shown in Figure 7, integrating GPT-4 for autoformalisation led to a significant increase in the number of explanations successfully refined across all models. For instance, Llama2-70b with GPT-4 as the formalisation component refined explanations from 7% to 65% in the e-SNLI dataset. For the multiplechoice question answering dataset, GPT-3.5-Turbo showed a relatively smaller increase from 44% to

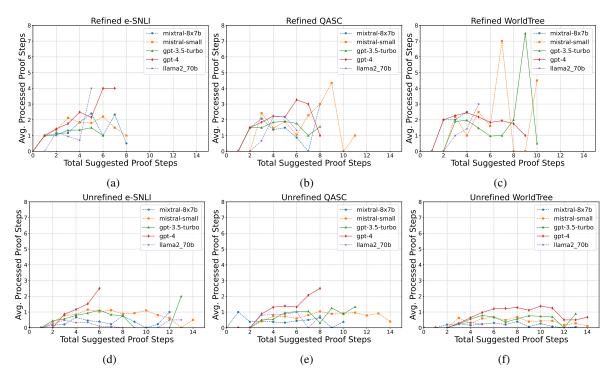


Figure 8: Average of proof steps processed by the proof assistant against the total proof steps suggested by the LLMs in refined and unrefined explanations.

48% and from 29% to 34%. Despite these improvements, a performance gap persists between GPT-4 and the other models, which is attributed to GPT-4's superior symbolic reasoning capabilities required for explanation refinement from the identified logical errors.

Explanations are progressively made more complete and consistent through iterative symbolic refinement. In order to deliver step-wise logical consistency, explanations need to be made complete and self-contained, leading to the introduction of additional explanatory sentences, leading to an increase in the total number of suggested proof steps. Therefore, we further evaluated how the proof steps vary when the total number of suggested proof steps increases contrasting both refined and unrefined cases. Figure 8 illustrates this trend. In general, all models show a positive trend, as the total suggested proof steps increase, the average number of proof steps processed by the proof assistant also increases. Models like Mistral-Small and GPT-3.5-Turbo tend to suggest more proof steps to accomplish the logical goal, which can result in some redundant steps, such as the significant pulse shown in Figure 8c. For unrefined explanations, as shown in Figure 8d, 8e and 8f, the progression is steadier but retains a positive trend, where

the models generally suggest more proof steps in response to the additional explanatory sentences introduced to correct a logical error identified from the erroneous step. We also conducted experiments on the relationship of average number of successfully processed explanatory sentences in one proof against total planned explanatory sentences in a suggest proof in appendix A.3. Examples of refined and unrefined explanations can be found in Appendix A.5.

4.6 Factual Errors and Trivial Explanations

In addition to evaluating the logical validity of explanations, we also conducted a human evaluation of the refined explanations, considering factual correctness and explanation triviality, for the two bestperforming models (GPT-3.5-Turbo and GPT-4). This evaluation focused on two questions: "Are the refined explanatory sentences factually correct?" and "Is the explanation trivial, merely repeating or paraphrasing the content of the premise and hypothesis to achieve logical validity?". As illustrated in Figure 9, our findings indicate that all refined explanations in the e-SNLI and WorldTree datasets are consistent with commonsense knowledge. In the QASC dataset, 2.27% and 1.82% of the explanation refined by GPT-3.5-Turbo and GPT-4 contain sentences misaligned with true world

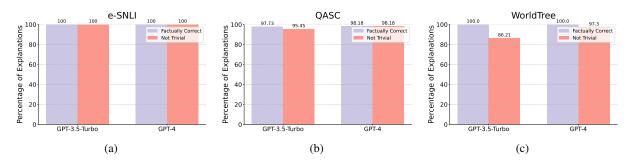


Figure 9: Human evaluation of refined explanations in terms of factuality and triviality. Factually Correct indicates the percentage of explanation sentences that are correct in terms of commonsense knowledge. Not Trivial states the percentage of explanations that contain only explanatory sentences that repeat or paraphrase the premise and/or the hypothesis.

knowledge. We found that the majority of these errors result from over-generalisation, such as the sentence *All tetrapods are defined to have four limbs*, which inaccurately includes snakes.

Finally, we found a relatively low number of explanations that repeat or paraphrase the content of premise and hypothesis. This phenomenon is absent in e-SNLI and becomes more evident when the explanatory sentences increase in complexity (i.e., WorldTree), leading models sometimes to generate explanations that do not include any additional information for the entailment to hold.

5 Related Work

5.1 LLMs Self-Refinement from External Feedback

Self-refinement of LLMs has demonstrated promising effectiveness in generating faithful and trustworthy responses (Pan et al., 2023b). The use of external feedback to guide LLMs has been extensively studied (Olausson et al., 2024a; Yu et al., 2023; Akyurek et al., 2023). Previous work such as Peng et al. (2023) and Li et al. (2024) have employed facts retrieved from external knowledge bases as sources of feedback, while Paul et al. (2024) developed a critic model to provide feedback for reasoning refinement. Additionally, Nathani et al. (2023) have explored the use of feedback models for automated feedback generation. Various works have also investigated tasks related to code generation (Chen et al., 2023; Olausson et al., 2024b) and the creation of either synthetic or expert-written logical natural language expressions (Olausson et al., 2023). Quan et al. (2024) leverage a differentiable logic reasoner to verify and refine explanations through abductive reasoning, enhancing the logical consistency of explanations

in ethical NLI tasks based on the solver's output. This paper focuses on the automated refinement of natural language sentences created by human annotators. It verifies and refines the logical validity of these human-generated sentences using detailed external feedback, which can identify the exact erroneous steps to effectively refine logical errors in the explanatory sentences.

5.2 Autoformalisation

Autoformalisation refers to the process of translating natural language descriptions into symbolic representations. Research in this area has included the formalisation of mathematical proofs (Cunningham et al., 2022; Wu et al., 2022; First et al., 2023), and efforts to transform natural language sentences into logical forms using LLMs (Pan et al., 2023a; Olausson et al., 2023; Jiang et al., 2024b; Dalal et al., 2024). However, contextual information is frequently lost when sentences are translated in these logical frameworks. To mitigate semantic loss during the transformation process, we leverage Neo-Davidsonian event semantics, which aims to maximise the preservation sentence-level content. This representation paradigm can facilitate a more systematic content-preserving translation to logical forms, which is more independent from particular choices of representation schemas.

5.3 Conclusion

In this work, we present a novel neuro-symbolic framework that automatically verifies and refines natural language explanations using iterative refinement cycles between LLMs and theorem provers (TPs). We have conducted extensive experiments on both textual entailment and multiplechoice question answering tasks, demonstrating that the proposed method, Explanation-Refiner, effectively enhances the logical validity of such human-annotated explanations. We investigated the model's performance from simple to complex explanatory/sentence structures and introduced a method to prevent the loss of semantic information in autoformalisation tasks with error correction. Furthermore, we investigated the iterative model at each iteration to evaluate how the explanation is refined at each cycle. In future work, we aspire to enhance the framework's robustness towards complex and unstructured explanations with fewer iterations required to improve the model's efficiency.

5.4 Limitations

While this work have demonstrated significant improvements in terms of enhancing the logical consistency of explanations, the connection between improved logical consistency and AI safety still needs further investigation. While the concept of using formal solvers in conjunction with LLMs delivers a promise avenue to improve the consistency of reasoning within LLMs, these methodologies needs to be further developed and critically assessed as a mechanism which can provide guarantees of correctness, consistency and completeness within critical application domains.

Acknowledgments

This work was partially funded by the Swiss National Science Foundation (SNSF) project Neu-Math (200021_204617), by the EPSRC grant EP/T026995/1, "EnnCore: End-to-End Conceptual Guarding of Neural Architectures" under Security for all in an AI enabled society, by the CRUK National Biomarker Centre, and supported by the Manchester Experimental Cancer Medicine Centre and the NIHR Manchester Biomedical Research Centre.

References

- Afra Feyza Akyurek, Ekin Akyurek, Ashwin Kalyan, Peter Clark, Derry Tanti Wijaya, and Niket Tandon. 2023. RL4F: Generating natural language feedback with reinforcement learning for repairing model outputs. In Proceedings of the 61st Annual Meeting of the Association for Computational Linguistics (Volume 1: Long Papers), pages 7716–7733, Toronto, Canada. Association for Computational Linguistics.
- Pepa Atanasova, Oana-Maria Camburu, Christina Lioma, Thomas Lukasiewicz, Jakob Grue Simonsen, and Isabelle Augenstein. 2023. Faithfulness tests for natural language explanations. In *Proceedings*

of the 61st Annual Meeting of the Association for Computational Linguistics (Volume 2: Short Papers), pages 283–294, Toronto, Canada. Association for Computational Linguistics.

- Kaj Bostrom, Zayne Sprague, Swarat Chaudhuri, and Greg Durrett. 2022. Natural language deduction through search over statement compositions. In *Findings of the Association for Computational Linguistics: EMNLP 2022*, pages 4871–4883, Abu Dhabi, United Arab Emirates. Association for Computational Linguistics.
- Tom Brown, Benjamin Mann, Nick Ryder, Melanie Subbiah, Jared D Kaplan, Prafulla Dhariwal, Arvind Neelakantan, Pranav Shyam, Girish Sastry, Amanda Askell, Sandhini Agarwal, Ariel Herbert-Voss, Gretchen Krueger, Tom Henighan, Rewon Child, Aditya Ramesh, Daniel Ziegler, Jeffrey Wu, Clemens Winter, Chris Hesse, Mark Chen, Eric Sigler, Mateusz Litwin, Scott Gray, Benjamin Chess, Jack Clark, Christopher Berner, Sam McCandlish, Alec Radford, Ilya Sutskever, and Dario Amodei. 2020. Language models are few-shot learners. In Advances in Neural Information Processing Systems, volume 33, pages 1877–1901. Curran Associates, Inc.
- Oana-Maria Camburu, Tim Rocktäschel, Thomas Lukasiewicz, and Phil Blunsom. 2018. e-snli: Natural language inference with natural language explanations. In Advances in Neural Information Processing Systems, volume 31. Curran Associates, Inc.
- Oana-Maria Camburu, Brendan Shillingford, Pasquale Minervini, Thomas Lukasiewicz, and Phil Blunsom. 2020. Make up your mind! adversarial generation of inconsistent natural language explanations. In Proceedings of the 58th Annual Meeting of the Association for Computational Linguistics, pages 4157– 4165, Online. Association for Computational Linguistics.
- Chun Sik Chan, Huanqi Kong, and Liang Guanqing. 2022. A comparative study of faithfulness metrics for model interpretability methods. In *Proceedings of the 60th Annual Meeting of the Association for Computational Linguistics (Volume 1: Long Papers)*, pages 5029–5038, Dublin, Ireland. Association for Computational Linguistics.
- Qianglong Chen, Feng Ji, Xiangji Zeng, Feng-Lin Li, Ji Zhang, Haiqing Chen, and Yin Zhang. 2021. KACE: Generating knowledge aware contrastive explanations for natural language inference. In Proceedings of the 59th Annual Meeting of the Association for Computational Linguistics and the 11th International Joint Conference on Natural Language Processing (Volume 1: Long Papers), pages 2516–2527, Online. Association for Computational Linguistics.
- Xinyun Chen, Maxwell Lin, Nathanael Schärli, and Denny Zhou. 2023. Teaching large language models to self-debug.

- Garett Cunningham, Razvan Bunescu, and David Juedes. 2022. Towards autoformalization of mathematics and code correctness: Experiments with elementary proofs. In *Proceedings of the 1st Workshop on Mathematical Natural Language Processing* (*MathNLP*), pages 25–32, Abu Dhabi, United Arab Emirates (Hybrid). Association for Computational Linguistics.
- Dhairya Dalal, Marco Valentino, André Freitas, and Paul Buitelaar. 2024. Inference to the best explanation in large language models.
- Yanai Elazar, Hongming Zhang, Yoav Goldberg, and Dan Roth. 2021. Back to square one: Artifact detection, training and commonsense disentanglement in the Winograd schema. In Proceedings of the 2021 Conference on Empirical Methods in Natural Language Processing, pages 10486–10500, Online and Punta Cana, Dominican Republic. Association for Computational Linguistics.
- Emily First, Markus N. Rabe, Talia Ringer, and Yuriy Brun. 2023. Baldur: Whole-proof generation and repair with large language models.
- Zhibin Gou, Zhihong Shao, Yeyun Gong, Yelong Shen, Yujiu Yang, Nan Duan, and Weizhu Chen. 2024. Critic: Large language models can self-correct with tool-interactive critiquing.
- Peter Jansen, Elizabeth Wainwright, Steven Marmorstein, and Clayton Morrison. 2018. WorldTree: A corpus of explanation graphs for elementary science questions supporting multi-hop inference. In *Proceedings of the Eleventh International Conference on Language Resources and Evaluation (LREC* 2018), Miyazaki, Japan. European Language Resources Association (ELRA).
- Albert Q. Jiang, Alexandre Sablayrolles, Antoine Roux, Arthur Mensch, Blanche Savary, Chris Bamford, Devendra Singh Chaplot, Diego de las Casas, Emma Bou Hanna, Florian Bressand, Gianna Lengyel, Guillaume Bour, Guillaume Lample, Lélio Renard Lavaud, Lucile Saulnier, Marie-Anne Lachaux, Pierre Stock, Sandeep Subramanian, Sophia Yang, Szymon Antoniak, Teven Le Scao, Théophile Gervet, Thibaut Lavril, Thomas Wang, Timothée Lacroix, and William El Sayed. 2024a. Mixtral of experts.
- Dongwei Jiang, Marcio Fonseca, and Shay B. Cohen. 2024b. Leanreasoner: Boosting complex logical reasoning with lean. In *Proceedings of the 2024 Conference of the North American Chapter of the Association for Computational Linguistics: Human Language Technologies.*
- Tushar Khot, Peter Clark, Michal Guerquin, Peter Alexander Jansen, and Ashish Sabharwal. 2019. QASC: A dataset for question answering via sentence composition. In AAAI.

- Sawan Kumar and Partha Talukdar. 2020. NILE : Natural language inference with faithful natural language explanations. In *Proceedings of the 58th Annual Meeting of the Association for Computational Linguistics*, pages 8730–8742, Online. Association for Computational Linguistics.
- Miaoran Li, Baolin Peng, Michel Galley, Jianfeng Gao, and Zhu Zhang. 2024. Self-checker: Plug-and-play modules for fact-checking with large language models.
- Haochen Liu, Joseph Thekinen, Sinem Mollaoglu, Da Tang, Ji Yang, Youlong Cheng, Hui Liu, and Jiliang Tang. 2022. Toward annotator group bias in crowdsourcing. In Proceedings of the 60th Annual Meeting of the Association for Computational Linguistics (Volume 1: Long Papers), pages 1797–1806, Dublin, Ireland. Association for Computational Linguistics.

Mistral AI. 2024. https://docs.mistral.ai/.

- Deepak Nathani, David Wang, Liangming Pan, and William Wang. 2023. MAF: Multi-aspect feedback for improving reasoning in large language models. In Proceedings of the 2023 Conference on Empirical Methods in Natural Language Processing, pages 6591–6616, Singapore. Association for Computational Linguistics.
- Tobias Nipkow, Markus Wenzel, and Lawrence C Paulson. 2002. Isabelle/HOL: a proof assistant for higher-order logic. Springer.
- Theo Olausson, Alex Gu, Ben Lipkin, Cedegao Zhang, Armando Solar-Lezama, Joshua Tenenbaum, and Roger Levy. 2023. LINC: A neurosymbolic approach for logical reasoning by combining language models with first-order logic provers. In *Proceedings of the* 2023 Conference on Empirical Methods in Natural Language Processing, pages 5153–5176, Singapore. Association for Computational Linguistics.
- Theo X. Olausson, Jeevana Priya Inala, Chenglong Wang, Jianfeng Gao, and Armando Solar-Lezama. 2024a. Is self-repair a silver bullet for code generation? In *International Conference on Learning Representations (ICLR)*.
- Theo X. Olausson, Jeevana Priya Inala, Chenglong Wang, Jianfeng Gao, and Armando Solar-Lezama. 2024b. Is self-repair a silver bullet for code generation?
- OpenAI. 2023. GPT-4 technical report. *CoRR*, abs/2303.08774.
- Liangming Pan, Alon Albalak, Xinyi Wang, and William Wang. 2023a. Logic-LM: Empowering large language models with symbolic solvers for faithful logical reasoning. In *Findings of the Association for Computational Linguistics: EMNLP 2023*, pages 3806–3824, Singapore. Association for Computational Linguistics.

- Liangming Pan, Michael Saxon, Wenda Xu, Deepak Nathani, Xinyi Wang, and William Yang Wang. 2023b. Automatically correcting large language models: Surveying the landscape of diverse selfcorrection strategies.
- Terence Parsons. 1990. Events in the semantics of english: A study in subatomic semantics.
- Debjit Paul, Mete Ismayilzada, Maxime Peyrard, Beatriz Borges, Antoine Bosselut, Robert West, and Boi Faltings. 2024. REFINER: Reasoning feedback on intermediate representations. In *Proceedings of the* 18th Conference of the European Chapter of the Association for Computational Linguistics (Volume 1: Long Papers), pages 1100–1126, St. Julian's, Malta. Association for Computational Linguistics.
- Lawrence C Paulson. 1994. *Isabelle: A generic theorem prover*. Springer.
- Baolin Peng, Michel Galley, Pengcheng He, Hao Cheng, Yujia Xie, Yu Hu, Qiuyuan Huang, Lars Liden, Zhou Yu, Weizhu Chen, and Jianfeng Gao. 2023. Check your facts and try again: Improving large language models with external knowledge and automated feedback.
- Xin Quan, Marco Valentino, Louise Dennis, and Andre Freitas. 2024. Enhancing ethical explanations of large language models through iterative symbolic refinement. In Proceedings of the 18th Conference of the European Chapter of the Association for Computational Linguistics (Volume 1: Long Papers), pages 1–22, St. Julian's, Malta. Association for Computational Linguistics.

Boris Shminke. 2022. Python client for isabelle server.

- Mokanarangan Thayaparan, Marco Valentino, and André Freitas. 2021. Explainable inference over grounding-abstract chains for science questions. In *Findings of the Association for Computational Linguistics: ACL-IJCNLP 2021*, pages 1–12, Online. Association for Computational Linguistics.
- Hugo Touvron, Louis Martin, Kevin Stone, Peter Albert, Amjad Almahairi, Yasmine Babaei, Nikolay Bashlykov, Soumya Batra, Prajjwal Bhargava, Shruti Bhosale, Dan Bikel, Lukas Blecher, Cristian Canton Ferrer, Moya Chen, Guillem Cucurull, David Esiobu, Jude Fernandes, Jeremy Fu, Wenyin Fu, Brian Fuller, Cynthia Gao, Vedanuj Goswami, Naman Goyal, Anthony Hartshorn, Saghar Hosseini, Rui Hou, Hakan Inan, Marcin Kardas, Viktor Kerkez, Madian Khabsa, Isabel Kloumann, Artem Korenev, Punit Singh Koura, Marie-Anne Lachaux, Thibaut Lavril, Jenya Lee, Diana Liskovich, Yinghai Lu, Yuning Mao, Xavier Martinet, Todor Mihaylov, Pushkar Mishra, Igor Molybog, Yixin Nie, Andrew Poulton, Jeremy Reizenstein, Rashi Rungta, Kalyan Saladi, Alan Schelten, Ruan Silva, Eric Michael Smith, Ranjan Subramanian, Xiaoqing Ellen Tan, Binh Tang, Ross Taylor, Adina Williams, Jian Xiang Kuan, Puxin Xu, Zheng Yan, Iliyan Zarov, Yuchen Zhang, Angela Fan,

Melanie Kambadur, Sharan Narang, Aurelien Rodriguez, Robert Stojnic, Sergey Edunov, and Thomas Scialom. 2023. Llama 2: Open foundation and finetuned chat models.

- Marco Valentino, Ian Pratt-Hartmann, and André Freitas. 2021. Do natural language explanations represent valid logical arguments? verifying entailment in explainable NLI gold standards. In *Proceedings of the 14th International Conference on Computational Semantics (IWCS)*, pages 76–86, Groningen, The Netherlands (online). Association for Computational Linguistics.
- Marco Valentino, Mokanarangan Thayaparan, Deborah Ferreira, and André Freitas. 2022. Hybrid autoregressive inference for scalable multi-hop explanation regeneration. *Proceedings of the AAAI Conference on Artificial Intelligence*, 36(10):11403–11411.
- Nathaniel Weir, Peter Clark, and Benjamin Van Durme. 2023. Nellie: A neuro-symbolic inference engine for grounded, compositional, and explainable reasoning.
- Sarah Wiegreffe and Ana Marasovic. 2021. Teach me to explain: A review of datasets for explainable natural language processing. In *Thirty-fifth Conference on Neural Information Processing Systems Datasets and Benchmarks Track (Round 1).*
- Yuhuai Wu, Albert Qiaochu Jiang, Wenda Li, Markus Rabe, Charles Staats, Mateja Jamnik, and Christian Szegedy. 2022. Autoformalization with large language models. In Advances in Neural Information Processing Systems, volume 35, pages 32353–32368. Curran Associates, Inc.
- Wenhao Yu, Zhihan Zhang, Zhenwen Liang, Meng Jiang, and Ashish Sabharwal. 2023. Improving language models via plug-and-play retrieval feedback.
- Wenting Zhao, Justin Chiu, Claire Cardie, and Alexander Rush. 2023. Abductive commonsense reasoning exploiting mutually exclusive explanations. In Proceedings of the 61st Annual Meeting of the Association for Computational Linguistics (Volume 1: Long Papers), pages 14883–14896, Toronto, Canada. Association for Computational Linguistics.
- Xinyan Zhao and V.G.Vinod Vydiswaran. 2021. Lirex: Augmenting language inference with relevant explanations. *Proceedings of the AAAI Conference on Artificial Intelligence*, 35(16):14532–14539.

A Appendix

A.1 Algorithm

Algorithm 1 shows the overall framework of Explanation-Refiner.

A.2 Scalability

Figure 10 shows the average Isabelle solving time against the number of planned explanatory sentences in a proof and the length of suggested proof steps, including theories that have syntax errors, respectively. In some cases, the theorem prover may get stuck on a proof step, and we have set a termination time if the solving time exceeds 65 seconds.

A.3 Average Processed vs. Planned Explanatory Sentences per Proof

Figure 11 and Figure 12 shows experiments on average number of successfully processed explanatory sentences in one proof against total planned explanatory sentences in a suggest proof. Figure 13 also shows the comparison of average processed proof steps against total suggested proof steps in all dataset.

A.4 Prompts

A.4.1 Autoformalisation

Figure 14 displays the prompts used to identify action verbs (events) within the premise, explanation, and hypothesis sentences, representing events in Davidsonian-event semantics. Figure 15 displays the prompts used to transfer natural language to logical forms based on the identified events verbs. Figure 16 shows how to convert logical forms into Isabelle code (axioms and type declaration). Figure 17 shows how to convert the premise and hypothesis sentences into the Isabelle theorem code, based on the previously constructed axioms code. Figure 18 shows how to refine the syntax errors based on the types of errors, the provided code, the error messages, and the locations of the errors within the code.

A.4.2 Proof Construction

Figure 19 shows the prompts for making a preliminary inference strategy, which also identifies redundant and related explanatory sentences that will be used for proof generation. Figure 20 shows the prompts for building the proof steps used for Isabelle/HOL Proof assistant based on the provided inference strategy.

A.4.3 Explanation Refinement

Figure 21 shows how to refine the explanatory sentences based on the provided information.

A.5 Examples of Explanation Refinement

A.5.1 e-SNLI Refined Examples

Table 1 shows an example from the e-SNLI dataset of how the explanation changes after each iteration. Figures 22, 23, and 24 illustrate the Isabelle theory code changes during the refinement process. Green code indicates the proof steps that have successfully progressed, while red code shows where the proof failed at that step.

Table 2 along with Figures 25 and 26, and Table 3 with Figures 27, 28, and 29 are two more examples.

A.5.2 QASC Refined Examples

Table 4 shows an example from the QASC dataset of how the explanation changes after each iteration. Figures 30, 31 illustrate the Isabelle theory code changes during the refinement process. Green code indicates the proof steps that have successfully progressed, while red code shows where the proof failed at that step.

Table 5 along with Figures 32 and 33, and Table 6 with Figures 34, 35 are two more examples.

A.5.3 WorldTree Refined Examples

Table 7 shows an example from the WorldTree dataset of how the explanation changes after each iteration. Figures 36, 37, 38, 39, 40, 41, 42 and 43 illustrate the Isabelle theory code changes during the refinement process. Green code indicates the proof steps that have successfully progressed, while red code shows where the proof failed at that step.

Table 8 and Figures 44, 46, 47 and 48, as well as Table 9 with Figures 49, 50, 51, and 52, provide two more examples.

A.5.4 Unrefined Example

Table 10 and Table 11 shows an example from the WorldTree dataset that does not refine within 10 iterations and is not caused by a syntax error. The figures that follow show the detailed Isabelle theory code of the related iterations.

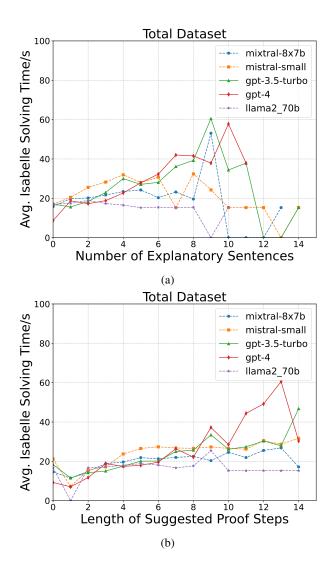


Figure 10: (a) Average Isabelle solving time against number of explanatory sentences planned in a proof. (b) Average Isabelle solving time against number of suggested proof steps in a proof.

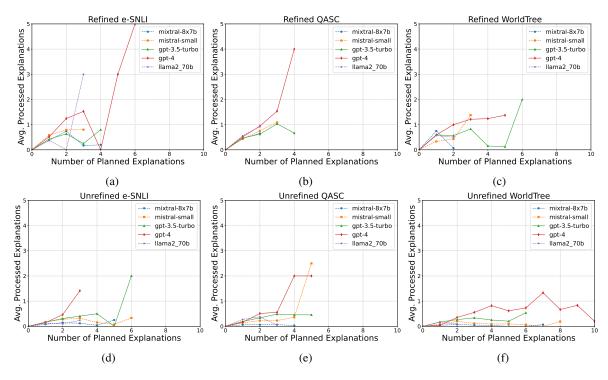


Figure 11: Average Progressed Explanations against Number of Planned Explanations in Refined and Unrefined e-SNLI, QASC and WorldTree Dataset

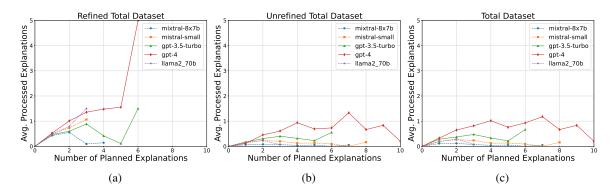


Figure 12: Average Progressed Explanations against Number of Planned Explanations for Refined, Unrefined, and Combined Across All Datasets

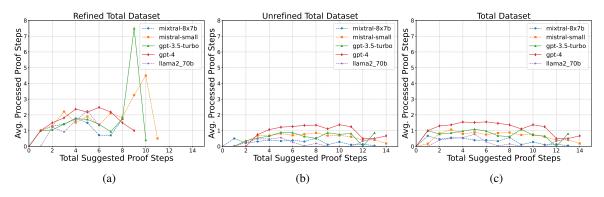


Figure 13: Average Processed Proof Steps against Total Suggested Proof Steps for Refined, Unrefined, and Combined Across All Datasets

Algorithm 1: Explanation-Refiner

```
Input :Premise p, Explanation E, Hypothesis h, Isabelle server isabelle, Autoformalisation
             model m_a, Isabelle syntax refinement model m_{sr}, Rough inference model m_{ri}, Proof step
             build model m_{pr}, Facts filter model m_f, Explanation refinement model m_e
   Output : Updated Explanation E
1 valid \leftarrow false
2 isabelle_theory \leftarrow []
\mathbf{3} iterations \leftarrow 0
4 max iterations \leftarrow 11
s has_syntax_error \leftarrow false
6 while not valid and iterations < max_{iterations} do
7
       session_id \leftarrow session_build(HOL, isabelle)
       isabelle.start(session id)
8
       isabelle_theory \leftarrow transfer_to_symbolic(p, E, h, m_a)
 Q
       messages, error_content, error_code \leftarrow isabelle.check(isabelle_theory)
10
       if syntax_errors in messages then
11
           has_syntax_error \leftarrow true
12
           it \leftarrow 0
13
           while has_syntax_error and it < 3 do
14
                isabelle_theory = refine_syntax(messages, error_content, error_code, isabelle_theory,
15
                 m_{sr})
                messages, error_content, error_code \leftarrow isabelle.check(isabelle_theory)
16
                if syntax_errors in messages then
17
                    has_syntax_error \leftarrow true
18
                    it \leftarrow it + 1
19
                else
20
                    break
21
                end if
22
           end while
23
       end if
24
       rough_inference \leftarrow make_rough_inference(p, E, h, m_{ri})
25
       proof_steps \leftarrow build_proof(rough_inference, m_{pr})
26
       isabelle\_theory \leftarrow isabelle\_theory + proof\_steps
27
       messages, error_content, error_code \leftarrow isabelle.check(isabelle_theory)
28
       if messages is not empty then
29
           message \leftarrow messages[0]
30
           E \leftarrow \text{filter}(E, \text{rough inference, proof steps, } m_f)
31
           E \leftarrow refine_explanation(message, error_content, error_code, rough_inference, proof_steps,
32
            p, E, H, m_e
       else
33
           valid \leftarrow true
34
           break
35
       end if
36
37
       iterations \leftarrow iterations + 1
       isabelle.shutdown()
38
39 end while
40 return E
```

```
SYSTEM: You are an expert in linguistics. You will be provided
with some sentences, find any action verbs of these sentences.
You need to ignore auxiliary verbs and modal verbs.
Some instructions:
1. You must give me the answer for all provided sentences.

    Do not add any notes.
    If no premise sentence provided, include it in the answer

as none.
4. Retain the answer words in their original form within the
provided sentence.
USER:
Here are some examples:
###
Hypothesis Sentence:
1. A woman is playing an instrument.
Has action: Yes
Actions: 1. playing
Explanation Sentence:
1. A violin is an instrument.
Has action: No
Actions: none
Premise Sentence:
1. A smiling woman is playing the violin in front of a turquoise background.
Has action: Yes
Actions: 1. playing
###
###
<<<<<<<<<<
Strictly follow the instructions that I have claimed.
Provided sentences:
{{input_sentence}}
Answer:
```

Figure 14: Prompts for detecting event-related words in the given sentences

SYSTEM: You are an expert in semantics, formal language and neo-davidsonian event semantics. You will be provided with some sentences and the action verbs involved in those sentences. You need to transfer the sentences into symbolic language. If the sentence has no action, transfer it into formal language using first-order language. If the sentence has one action, transfer it using first-order language and davidsonian event semantics within one event. If the sentence has two more actions, transfer it using first-order language and davidsonian event semantics within at most two events. sentence Some instructions: Some instructions:
Capture All Information: Ensure the logical form reflects every detail from the sentence.
Use '--' for Certain Verbs: Represent actions like 'cause', 'lead', 'help' that represent an implication, causal relation with '--' for clarity.
Event Variable 'e': Use 'e' for events, actions, with action predicates having 'e' as their sole argument. USER: Here are some examples: ### Sentence: Grass is a kind of plant. Has action: No Actions: Logical form: $\forall x. Grass(x) \rightarrow Plant(x)$ ### Sentence: Squirrels typically eat nuts for energy. Has action: Yes Actions: 1. eat Logical form: $\forall x \ y \ z$. Squirrels(x) \land Nuts(y) \rightarrow ($\exists e$. Eat(e) \land Agent(e, x) ^ Patient(e, y) ^ ForEnergy(y, x))
..... Strictly followed the instructions that I have claimed. Provided sentences: {{input_sentence}} Answer:

Figure 15: Prompts for converting natural language sentences into logical form representations

```
SYSTEM: You are an expert in Isabelle theorem prover, first-
order logic and Davidsonian event semantics. You will be
provided with some sentences and corresponding logical forms
(first-order logic and davidsonian event semantics) of those
sentences. You need to transfer such logical forms into
Isabelle axioms code and define the consts and of the symbolic
forme
                                                                                                                           theorem hypothesis:
forms.
Some instructions:

1. Isabelle axioms code use \land, \lor, \forall, \exists, \neg, \leftrightarrow, \rightarrow as logic

symbols. Please write the axiom code with these logic symbols.

2. Isabelle consts code use \Rightarrow as logic symbols. Please define
                                                                                                                           end
                                                                                                                           ###
The code structure for axioms is:
                                                                                                                           Provided sentences:
begin
                                                                                                                           Provided code:
typedecl entity
typedecl event
                                                                                                                           Answer:
consts
                                                                                                                           imports Main
   [define the consts here]
                                                                                                                           begin
(* Explanation 1: [provided sentence 1 in natural language] *)
                                                                                                                           typedecl entity
typedecl event
axiomatization where
explanation_1: [Transfer the logical form into isabelle code
here, non-bracketed of the predicate-argument form]
                                                                                                                           consts
USER: Here are some examples:
###
Provided sentences:
Explanation Sentence:
1. If the infant is crying, it can be assumed that they are unhappy.
Logical form: \forall x \ e. \ Infant(x) \land Crying(e) \land Agent(e, x) \rightarrow Unhappy(x)
Answer:
beain
typedecl entity
typedecl event
                                                                                                                           axiomatization where
consts
                                                                                                                           Gametes y'
   Unhappy :: "entity \Rightarrow bool"
Infant :: "entity \Rightarrow bool"
Crying :: "event \Rightarrow bool"
Agent :: "event \Rightarrow entity \Rightarrow bool"
                                                                                                                           theorem hypothesis:
(* Explanation 1: If the infant is crying, it can be assumed
that they are unhappy.
                                          *)
axiomatization where explanation_1: "\forall x \ e. Infant x \wedge Crying e \wedge Agent e x \rightarrow
Unhappy x"
                                                                                                                           qed
###
                                                                                                                           end
###
<<<<<s>Strictly follow the instructions that I have claimed.
                                                                                                                           ###
Provided sentences:
                                                                                                                           ...
###
{{explanatory_sentences}}
Answer:
                                                                                                                           Provided sentences:
                                                                                                                           {{input_sentence}}
 . . .
answer goes here
                                                                                                                           Provided code:
                                                                                                                           {{axiom_code}}
```

Figure 16: Prompts for converting logical form into Isabelle code format for building the axioms and type declaration

 $\ensuremath{\mathsf{SYSTEM}}$: You are an expert in Isabelle theorem prover, first-order logic and Davidsonian event semantics. You will be provided with a Hypothesis sentence and a Premise sentence with their corresponding logical forms (first-order logic and davidsonian event semantics). ... Some instructions: 1. Isabelle code use ∧, ∨, ∀, ∃, ¬, ↔, → as logic symbols. Please write the code with these logic symbols. The code structure for theorem hypothesis is: (* Premise: [provided premise sentence in natural language]
) USER: Here are some examples: onsts AdultSponges :: "entity ⇒ bool" Eggs :: "entity ⇒ bool" Sperm :: "entity ⇒ bool" Gametes :: "entity ⇒ bool" Produce :: "event ⇒ bool" Agent :: "event ⇒ entity ⇒ bool" Patient :: "event ⇒ entity ⇒ bool" (Explanation 1: Adult sponges produce eggs and sperm. *) axiomatization in Marte Sponges produce eggs and sponges y axiomatization where explanation_1: " $\forall x$. AdultSponges $x \rightarrow (\exists e \ y \ z. Eggs \ y \ Sperm \ z \ \land Produce \ e \ \land Agent \ e \ x \ \land Patient \ e \ y \ \land Patient \ e \ z)$ " (* Explanation 2: Sperm and eggs are cells known as gametes. *explanation_2: " $\forall x \ y.$ Sperm x \wedge Eggs y \rightarrow Gametes x \wedge theorem hypothesis: (* Premise: Students are studying adult sponges. *) assumes asm: "Students x \land AdultSponges y \land Studying e \land Agent e x \land Patient e y" (* Hypothesis: Adult sponges produce gametes. *) shows "∃x y e. AdultSponges x \land Gametes y \land Produce e \land Agent e x \land Patient e y" proof -Strictly follow the instructions that I have claimed. Answer:

Figure 17: Prompts for building the theorem code part of the Isabelle theory

answer code goes here (complete isabelle code)

```
\ensuremath{\mathsf{SYSTEM}} : You are an expert in the Isabelle theorem prover and familiar with HOL session syntax and Davidsonian event
semantics. You will be provided with Isabelle code containing
some syntax errors, along with details of the errors and their
locations in the code. You need to fix the code (logical form)
of the related error.

    b) the relation of the structure.
    b) not change code structure, you just need to fix the

                                                                                                                 SYSTEM: You are an expert in natural language inference,
textual entailment and linguistic semantics. You will be
provided with a premise sentence, some explanatory sentences
and a hypothesis sentence. The premise sentence and
syntax error.
2. Type unification failed errors indicates the defined consts
and the acutal preidcates are not consistent. There are only
two types: event and entity. The type defined in the consts
should be same as the type represented in the logical form
                                                                                                                 explanatory sentences should entail the hypothesis sentence.
You need to write a step-by-step natural language inference to
state how the explanatory sentences will entail the hypothesis
sentence from the premise sentences.
codes.
USER: Here are some examples:
                                                                                                                 Instructions:
                                                                                                                 1. You must elicit the explanatory sentences which are
redundant and not directly related (if there are no redundant
or all related state it as no).
###
Provided code:
                                                                                                                      You must state on which step of the proof each explanatory
Error Identified:

    You must elicit the used explanatory sentences in the
natural language inference steps.
    USER: Here are some examples:

1. Error on line 15: Type unification failed: Clash of types "entity" and "event" % \left( {\left[ {{{\rm{T}}_{\rm{T}}} \right]_{\rm{T}}} \right)
Type error in application: incompatible operand type
                                                                                                                 ###
                                                                                                                 Provided Premise Sentence:
                                                                                                                 A group of students are studying non-contact force.
Code Cause This Error:
                                                                                                                 Provided Explanation Sentences:
                                                                                                                 1. Non-contact forces can affect objects that are not
explanation_1: "\forall x \ c. Cute x \wedge Couple x \wedge Club c \wedge At x c - (∃y. Couple y \wedge Club c \wedge At y c)"
                                                                                                                 touching.
                                                                                                                 A magnet attracts magnetic and ferromagnetic metals through
                                                                                                                 magnetism
                                                                                                                 3. Magnetism does not require contact between objects to act.4. A paper clip is a kind of object.5. A magnet is a kind of object.
Answer
From the error found, the error type is type unification failed, which means the operand type defined in consts is not
As the error indicates the Operator 'At' in code is defined as At \times owhere \times is defined as At \times owhere \times is defined as entity. That's the reason cause type unification failed.

    Magnetism is a kind of force.
    A kind of something is an example of that something.

                                                                                                                 Provided Hypothesis Sentence:
A paper clip attracted to a magnet is an example of a non-
contact force acting on an object.
It should have the same type which can be refined as:
                                                                                                                 Natural Language Inference Steps:
                                                                                                                 1. As we need to infer the hypothesis, we need to find the
information of paper clip, magnet, non-contact force and
object. The action event of attracted and acting. The
Couple :: "entity ⇒ bool"
Club :: "entity ⇒ bool"
At :: "entity ⇒ entity ⇒ bool"
Cute :: "entity ⇒ bool"
                                                                                                                 relationship of is an example of.
2. From the premise, we can get the information of non-contact
                                                                                                                 force.
(* Explanation 1: A cute couple at a club means a couple is at
                                                                                                                 3. From explanation 4 and 5, we deduce that both a paper clip
à club. *)
axiomatization where
                                                                                                                 and a magnet are objects.
4. Explanation 2 establishes that a magnet can attract certain
explanation_1: "\forall x c. Cute x \land Couple x \land Club c \land At x c \rightarrow (∃y. Couple y \land Club c \land At y c)"
                                                                                                                 metals through magnetism, which is a force (due to explanation
                                                                                                                 6).
theorem hypothesis:
   (* Premise: A cute couple at a club *)
assumes asm: "Cute x ∧ Couple x ∧ Club c ∧ At x c"
(* Hypothesis: The couple is at a club. *)
shows "∃x. Couple x ∧ Club c ∧ At x c"
                                                                                                                 Explanation 1 is redundant. There is no not directly related
                                                                                                                 explanation sentence.
                                                                                                                 The proof steps use explanation 2, explanation 3, explanation 4, explanation 5, explanation 6, explanation 7.
proof -
                                                                                                                 ###
ged
                                                                                                                 ###
end
The At :: "event \Rightarrow entity \Rightarrow bool" has been refined as At :: "eneity \Rightarrow entity \Rightarrow bool", then the types are consistent for both consts and following logical code.
                                                                                                                   Strictly follow the instructions that I have claimed.
                                                                                                                 Provided Premise Sentence:
###
                                                                                                                 {{premise}}
Strictly follow the instructions that I have claimed.
Provided code:
                                                                                                                 Provided Explanation Sentences:
                                                                                                                 {{explanation}}
{{code}}
                                                                                                                 Provided Hypothesis Sentence:
                                                                                                                 {{hypothesis}}
Error Identified:
{{error_detail}}
                                                                                                                 Natural Language Inference Steps:
Code Cause This Error:
{{code_cause_error}}
Answer:
                                                                                                               Figure 19: Prompts for how to make a step-by-step
                                                                                                               preliminary inference strategy
answer code goes here (complete refined isabelle code)
```

Figure 18: Prompts for how to refine the identified syntax errors in the constructed code

```
SYSTEM: You are an expert in Isabelle theorem prover, first-
order logic and Davidsonian event semantics. You will be
provided with an Isabelle code which consistent of some
axioms, a theorem hypothesis that needs to be proven. The
logical form of axioms indicates some explanatory sentences,
the logical form after "assume asm:" indicates a premise
sentence and the logical form after "shows" indicates a
hypothesis sentence
                                                                                                              sentence.
 hypothesis sentence.
Some instructions:
1. 'sorry' and 'fix' command is not allowed.
                                                                                                              ###
 USER: Here are some examples:
 ###
 Provided Isabelle Code:
 begin
 typedecl entity
 typedecl event
 consts
                                                                                                              Isabelle code:
   PlantReproduction :: "entity \Rightarrow bool"
 (* Explanation 1: Plant reproduction often requires pollen, *)
axiomatization where
explanation_1: "∀x y e. PlantReproduction x ∧ Pollen y ∧
 Require e \land Agent e x \land Patient e y
theorem hypothesis:
(* Premise: Students are studying plant reproduction
(* Premise: Students are studying plant reproduction
process. *)
assumes asm: "Students x ^ PlantReproduction y ^ Studying e
^ Agent e x ^ Patient e y"
(* Hypothesis: Plant reproduction often requires bees. *)
shows "∃x y e. PlantReproduction x ^ Bee y ^ Require e ^
Agent e x ^ Patient e y"
proof -
                                                                                                              proof -
                                                                                                              qed
 qed
 end
                                                                                                              Refine strategy:
 Provided Natural Language Inference Strategy:
                                                                                                              explanation 1.
 1. As we need to infer the hypothesis, we need to find the
 information of plant, reproduction process, requires action
 and bees.
2. From explanation 1, we get the information of plant reproduction, which requires pollen.
 Explanation 3 and 4 is not related and Explanation 5 is
redundant.
The proof steps use explanation 1 and explanation 2.
                                                                                                              ###
 Answer:
 proof -
    from asm have "PlantReproduction x" by simp
                                                                                                              {{premise}}
then obtain el where el: "Require el ^ Agent el x ^ Patient
el y" using explanation_l by blast
then have "Bee y" using explanation_2 by blast
have conclusion: "Require el ^ Agent el x ^ Patient el y"
                                                                                                              {{explanation}}
using e1 by simp
show ?thesis using asm conclusion `Bee y` by blast
 qed
 ###
                                                                                                              Isabelle code:
 Strictly follow the instructions that I have claimed.
 Provided Isabelle Code:
                                                                                                              Proof failed at:
 {{isabelle_code}}
                                                                                                              {{error_code}}
 Provided Natural Language Inference Strategy:
                                                                                                              Refine strategy:
 {{rough_inference}}
 Answer:
                                                                                                              Updated explanatory sentences:
```

Figure 20: Prompts for how to build a proof for Isabelle proof assistant

SYSTEM: You are an expert in Isabelle theorem prover, first-order, Davidsonian event semantics and natural language inference. You will be provided with three types of sentences: Premise Sentence, Explanation Sentence and Hypothesis Some instructions: Only refine the related axioms/explanatory sentence in natural language sentences. USER: Here are some examples: Provided Premise Sentence: Natural Language Inference steps: 1. To infer the hypothesis, we need to identify the information related to a tennis ball, water, and the action of floating. The relationship of "will" indicates a future or potential action. (* Explanation 5: water is a kind of liquid. *) explanation where explanation_5: " $\forall x$. Water $x \rightarrow$ Liquid x" from asm have "TableTennisBall x " by simp then have "Object x" using explanation_1 by blast then obtain e1 where e1: "Contains e1 ^ Agent e1 x ^ Patient e1 y" using explanation_2 by blast Proof failed at: then have "Object x" using explanation_1 by blast "Then have "Object x" using explanation_1 by blast" using 1. a table tennis ball is a kind of object. a table tennis ball is a kind of object.
 a tennis ball contains air.
 something that contains air is usually buoyant.
 buoyant means able to float in a liquid or gas.
 water is a kind of liquid. Strictly follow the instructions that I have claimed. Provided Premise Sentence: Provided Explanation Sentences: Provided Hypothesis Sentence:
{{hypothesis}} Natural Language Inferece steps: {{rough_inference}} {{isabelle_code}}

Figure 21: Prompts for how to refine the explanatory sentences

Dataset	Sentences	Explanation	Iteration	Validity
e-SNLI	Premise : A woman in black framed glasses peruses a photo album while sitting in a red wicker chair. Hypothesis : There is a lady with a book.	The lady is looking through a photo album which is a type of book.	0	Invalid
e-SNLI	Premise : A woman in black framed glasses peruses a photo album while sitting in a red wicker chair. Hypothesis : There is a lady with a book.	A woman can be referred to as a lady. A photo album is a type of book.	1	Invalid
e-SNLI	Premise : A woman in black framed glasses peruses a photo album while sitting in a red wicker chair. Hypothesis : There is a lady with a book.	A woman can be referred to as a lady. A photo album is a type of book. If a woman is perusing a photo album, then the woman is with a book.	2	Valid

Table 1: An example of how the explanation sentences in e-SNLI can be refined with Explanation-Refiner

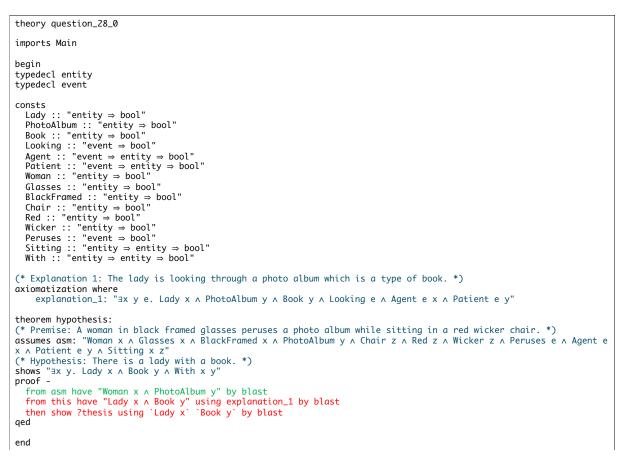


Figure 22: The Isabelle theory code for table 1 iteration 0

```
theory question_Z8_1
imports Main
begin
typedecl entity
bool"
totat
tota
```

Figure 23: The Isabelle theory code for table 1 iteration 1

```
theory question_28_2
 imports Main
beain
 typedecl entity
typedecl event
 consts
   Woman :: "entity ⇒ bool"
Lady :: "entity ⇒ bool"
PhotoAlbum :: "entity ⇒ bool"
Book :: "entity ⇒ bool"
   Perusing :: "event \Rightarrow bool"
 (* Explanation 1: A woman can be referred to as a lady. *)
axiomatization where explanation_1: "\forall x. Woman x \rightarrow Lady x"
 (* Explanation 2: A photo album is a type of book. *)
axiomatization where explanation_2: "\forall x. PhotoAlbum x \rightarrow Book x"
 (* Explanation 3: If a woman is perusing a photo album, then the woman is with a book. *)
axiomatization where
explanation_3: "\forall x \ y \ e. Woman x \land PhotoAlbum y \land Perusing e \land Agent e x \land Patient e y \rightarrow With x y"
 theorem hypothesis:
(* Premise: A woman in black framed glasses peruses a photo album while sitting in a red wicker chair. *)
assumes asm: "Woman x \land Glasses x \land BlackFramed x \land PhotoAlbum y \land Chair z \land RedWicker z \land Perusing e \land Agent e x \land
Assumes usm: woman x ∧ Glasses x ∧ BlackFrame
Patient e y ∧ SittingIn x z"
(* Hypothesis: There is a lady with a book. *)
shows "∃x y. Lady x ∧ Book y ∧ With x y"
proof -
     from asm have "Woman х л PhotoAlbum у л Perusing е л Agent е х л Patient е у" by blast
   from asm have "Woman x A PhotoAlbum y A Perusing e A Ager
then have "With x y" using explanation_3 by blast
from asm have "Woman x" by blast
then have "Lady x" using explanation_1 by blast
from asm have "PhotoAlbum y" by blast
then have "Book y" using explanation_2 by blast
show ?thesis using `Lady x` `Book y` `With x y` by blast
ed
qed
end
```

Figure 24: The Isabelle theory code for table 1 iteration 2

Dataset	Sentences	Explanation	Iteration	Validity
e-SNLI	Premise : A couple being romantic under the sunset. Hypothesis : People are enjoying sundown.	A couple consists of people. Sunset is sundown.	0	Invalid
e-SNLI	Premise : A couple being romantic under the sunset. Hypothesis : People are enjoying sundown.	A couple consists of people. Sunset is sundown. Being romantic under the sunset implies enjoy- ing the sundown.	1	Valid

Table 2: An example of how the explanation sentences in e-SNLI can be refined with Explanation-Refiner

```
theory question_38_0
 imports Main
begin
 typedecl entity
 typedecl event
 consts
     Couple :: "entity \Rightarrow bool"
People :: "entity \Rightarrow bool"
Sunset :: "entity \Rightarrow bool"
Sundown :: "entity \Rightarrow bool"
    Romantic :: "event \Rightarrow bool"
Enjoying :: "event \Rightarrow bool"
Agent :: "event \Rightarrow entity \Rightarrow bool"
Patient :: "event \Rightarrow entity \Rightarrow bool"
Under :: "entity \Rightarrow entity \Rightarrow bool"
 (* Explanation 1: A couple consists of people. Sunset is sundown. *)
axiomatization where
explanation_1: "\forall x \ y. Couple x \rightarrow People x \land Sunset y \rightarrow Sundown y"
 theorem hypothesis:
(* Premise: A couple being romantic under the sunset. *)
assumes asm: "Couple x \land Sunset y \land Romantic e \land Agent e x \land Under x y"
(* Hypothesis: People are enjoying sundown. *)
shows "\exists x \ y \ e. People x \land Sundown y \land Enjoying e \land Agent e x \land Patient e y"
proof -
    from asm have "Couple x \land Sunset y" by blast
then have "People x \land Sundown y" using explanation_1 by blast
then show ?thesis using asm by blast
qed
end
```

Figure 25: The Isabelle theory code for table 2 iteration 0

```
theory question_38_1
  imports Main
begin
  typedecl entity
  typedecl event
  consts
          Couple :: "entity \Rightarrow bool"
People :: "entity \Rightarrow bool"
Sunset :: "entity \Rightarrow bool"
        sunset :: "entity ⇒ bool"
Sundown :: "entity ⇒ bool"
Romantic :: "entity ⇒ bool"
Under :: "entity ⇒ entity ⇒ bool"
Enjoying :: "event ⇒ bool"
Agent :: "event ⇒ entity ⇒ bool"
Patient :: "event ⇒ entity ⇒ bool"
Being :: "event ⇒ bool"
(* Explanation 1: A couple consists of people. *) axiomatization where explanation\_1: \ \forall x. \ Couple \ x \to \ People \ x"
(* Explanation 2: Sunset is sundown. *) axiomatization where explanation_2: \ \forall x. \ Sunset \ x \ \rightarrow \ Sundown \ x"
  (* Explanation 3: Being romantic under the sunset implies enjoying the sundown. *)
axiomatization where
                     explanation_3: "\forall x \ y \ z \ e. People x \land Romantic x \land Sunset y \land Under x y \rightarrow Enjoying e \land Agent e x \land Sundown z \land
Patient e z'
  theorem hypothesis:
(* Premise: A couple being romantic under the sunset. *)
assumes asm: "Couple x ∧ Sunset y ∧ Being e ∧ Agent e x ∧ Under x y ∧ Romantic x"
(* Hypothesis: People are enjoying sundown. *)
shows "∃x y e. People x ∧ Sundown y ∧ Enjoying e ∧ Agent e x ∧ Patient e y"
proof -
form acr have "Couple we form the second s
         from asm have "Couple x \land Sunset y \land Being e \land Agent e x \land Under x y \land Romantic x" by blast
then have "People x \land Sunset y \land Being e \land Agent e x \land Under x y \land Romantic x" using explanation_1 by blast
then have "People x \land Sundown y \land Enjoying e \land Agent e x \land Patient e y" using explanation_3 by blast
then show ?thesis using asm by blast
 aed
  end
```

Figure 26: The Isabelle theory code for table 2 iteration 1

Dataset	Sentences	Explanation	Iteration	Validity
e-SNLI	Premise : A male bartender dressed in all black with his sleeves rolled up to elbow height making a drink in a martini glass. Hypothesis : A person in black	A bartender, who is a person, is wearing black.	0	Invalid
e-SNLI	Premise : A male bartender dressed in all black with his sleeves rolled up to elbow height making a drink in a martini glass. Hypothesis : A person in black	A bartender is a person. If a person is wearing black, then the person is in black.	1	Invalid
e-SNLI	Premise : A male bartender dressed in all black with his sleeves rolled up to elbow height making a drink in a martini glass. Hypothesis : A person in black	A bartender is a person. If a person is dressed in black, then the person is in black.	2	Valid

Table 3: An example of how the explanation sentences in e-SNLI can be refined with Explanation-Refiner

```
theory question_66_0
imports Main
begin
typedecl entity
typedecl event
consts
   Bartender :: "entity \Rightarrow bool"
Person :: "entity \Rightarrow bool"
Black :: "entity \Rightarrow bool"
  Black :: "entity ⇒ bool"
Wearing :: "event ⇒ bool"
Agent :: "event ⇒ entity ⇒ bool"
Patient :: "event ⇒ entity ⇒ bool"
Male :: "entity ⇒ bool"
Drink :: "entity ⇒ bool"
MartiniGlass :: "entity ⇒ bool"
In :: "entity ⇒ entity ⇒ bool"
(* Explanation 1: A bartender, who is a person, is wearing black. *)
axiomatization where
explanation_1: "\exists x e. Bartender x \land Person x \land Black x \land Wearing e \land Agent e \times \land Patient e \times"
theorem hypothesis:
(* Premise: A male bartender dressed in all black with his sleeves rolled up to elbow height making a drink in a
martini glass. *)
assumes asm: "Bartender x \land Male x \land Black x \land Drink y \land MartiniGlass z \land Making e \land Agent e x \land Patient e y \land In z
y"
(* Hypothesis: A person in black *)
shows "∃x. Person x ∧ Black x"
proof -
   from asm have "Bartender x \land Black x" by blast from this have "Person x \land Black x" using explanation_1 by blast then show ?thesis by blast
aed
end
```

Figure 27: The Isabelle theory code for table 3 iteration 0

```
theory question_66_1
imports Main
begin
typedecl entity
typedecl event
  onsts
Bartender :: "entity ⇒ bool"
Person :: "entity ⇒ bool"
Wearing :: "event ⇒ bool"
Agent :: "event ⇒ bool"
Black :: "event ⇒ bool"
InBlack :: "entity ⇒ bool"
Dress :: "event ⇒ bool"
Sleeves :: "entity ⇒ bool"
CledUp :: "event ⇒ bool"
ElbowHeight :: "event ⇒ bool"
Drink :: "entity ⇒ bool"
MartiniGlass :: "entity ⇒ bool"
MartiniGlass :: "entity ⇒ bool"
In :: "entity ⇒ bool"
consts
   In :: "entity \Rightarrow entity \Rightarrow bool'
(* Explanation 1: A bartender is a person. *) axiomatization where explanation_1: "\forall x. \ Bartender \ x \ \rightarrow \ Person \ x"
(* Explanation 2: If a person is wearing black, then the person is in black. *)
axiomatization where
       explanation_2: "\forall x e. Person x \land Wearing e \land Agent e x \land Black e \rightarrow InBlack x"
theorem hypothesis:
(* Premise: A male bartender dressed in all black with his sleeves rolled up to elbow height making a drink in a
arctini glass. *)
assumes asm: "Bartender x \land Male x \land Black e1 \land Dress e1 \land Agent e1 x \land Sleeves x \land RolledUp e2 \land Agent e2 x \land
ElbowHeight e2 ∧ Drink y ∧ MartiniGlass z ∧ Making e3 ∧ Agent e3 x ∧ Patient e3 y ∧ In z y"
(* Hypothesis: A person in black *)
shows "\exists x. Person x \land InBlack x proof -
   from asm have "Bartender x" by blast
    then have "Person x" using explanation_1 by blast
   from asm have "Black el A Dress el A Agent el x" by blast
then have "InBlack x" using `Person x` explanation_2 by blast
show ?thesis using `Person x` `InBlack x` by blast
qed
end
```

Figure 28: The Isabelle theory code for table 3 iteration 1

```
theory question_66_2
 imports Main
begin
 typedecl entity
 typedecl event
 consts
    onsts
Bartender :: "entity ⇒ bool"
Person :: "entity ⇒ bool"
DressedInBlack :: "entity ⇒ bool"
InBlack :: "entity ⇒ bool"
Male :: "entity ⇒ bool"
SleevesRolledUpToElbowHeight :: "entity ⇒ bool"
Drink :: "artity ⇒ bool"
    SieevesKolledupioLibowHeight :: "en
Drink :: "entity ⇒ bool"
MartiniGlass :: "entity ⇒ bool"
Making :: "event ⇒ bool"
Agent :: "event ⇒ entity ⇒ bool"
Patient :: "event ⇒ entity ⇒ bool"
In :: "entity ⇒ entity ⇒ bool"
 (* Explanation 1: A bartender is a person. *)
axiomatization where explanation_1: "\forall x. Bartender x \rightarrow Person x"
 (* Explanation 2: If a person is dressed in black, then the person is in black. *)
axiomatization where explanation_2: "\forall x. Person x \land DressedInBlack x \rightarrow InBlack x"
 theorem hypothesis:
(* Premise: A male bartender dressed in all black with his sleeves rolled up to elbow height making a drink in a martini glass. *)
assumes asm: "Male x \land Bartender x \land DressedInBlack x \land SleevesRolledUpToElbowHeight x \land Drink y \land MartiniGlass z \land
ussumes asm: "Male x ∧ Bartender x ∧ Dressed
Making e ∧ Agent e x ∧ Patient e y ∧ In z y"
(* Hypothesis: A person in black *)
shows "∃x. Person x ∧ InBlack x"
proof -
     from asm have "Bartender x \land DressedInBlack x" by blast
then have "Person x \land DressedInBlack x" using explanation_1 by blast
then have "Person x \land InBlack x" using explanation_2 by blast
     then show ?thesis by blast
qed
 end
```

Figure 29: The Isabelle theory code for table 3 iteration 2

Dataset	Sentences	Explanation	Iteration	Validity
QASC	Hypothesis : Meiosis is the type of cell division that produces haploid cells.	Meiosis is the type of cell division that produces gametes. Gametes are haploid egg or sperm that fuse to form a zygote.	0	Invalid
QASC	Hypothesis : Meiosis is the type of cell division that produces haploid cells.	Meiosis is the type of cell division that produces gametes. Gametes are haploid cells. Haploid cells are either egg or sperm that fuse to form a zygote.	1	Valid

Table 4: An example of how the explanation sentences in QASC can be refined with Explanation-Refiner

```
theory question_67_0
imports Main
beain
typedecl entity
typedecl event
consts
   Meiosis :: "entity ⇒ bool"

Gametes :: "entity ⇒ bool"

Produces :: "event ⇒ bool"

Agent :: "event ⇒ entity ⇒ bool"

Patient :: "event ⇒ entity ⇒ bool"

HaploidEgg0rSperm :: "entity ⇒ bool"

Zugeta : "optity ⇒ bool"
   Zygote :: "entity ⇒ bool"
Fuse :: "event ⇒ bool"
Form :: "event ⇒ bool"
HaploidCells :: "entity ⇒ bool"
(* Explanation 1: Meiosis is the type of cell division that produces gametes. *)
axiomatization where
explanation_1: "∀x y e. Meiosis x ∧ Gametes y ∧ Produces e ∧ Agent e x ∧ Patient e y"
(* Explanation 2: Gametes are haploid egg or sperm that fuse to form a zygote. *)
axiomatization where
explanation_2: "∀x y z e1 e2. Gametes x ∧ HaploidEggOrSperm y ∧ Zygote z ∧ Fuse e1 ∧ Agent e1 y ∧ Patient e1 x
∧ Form e2 ∧ Agent e2 y ∧ Patient e2 z"
theorem hypothesis:
assumes asm: "Meiosis x"
(* Hypothesis: Meiosis is the type of cell division that produces haploid cells. *)
shows "∃x y e. Meiosis x ∧ HaploidCells y ∧ Produces e ∧ Agent e x ∧ Patient e y"
proof -
   roor -
from asm have "Meiosis x" by simp
then obtain y e where e: "Gametes y ∧ Produces e ∧ Agent e x ∧ Patient e y" using explanation_1 by blast
then have "HaploidCells y" using explanation_2 by blast
have conclusion: "Produces e ∧ Agent e x ∧ Patient e y" using e by simp
show ?thesis using asm conclusion `HaploidCells y` by blast
ged
end
```

Figure 30: The Isabelle theory code for table 4 iteration 0

```
theory question_67_1
imports Main
begin
 typedecl entity
typedecl event
   onsts

Meiosis :: "entity ⇒ bool"

CellDivision :: "entity ⇒ bool"

Gametes :: "entity ⇒ bool"

Produces :: "event ⇒ bool"

Agent :: "event ⇒ entity ⇒ bool"

HaploidCells :: "entity ⇒ bool"

Egg :: "entity ⇒ bool"

Sperm :: "entity ⇒ bool"

Fuse :: "event ⇒ bool"

Form :: "event ⇒ bool"

Zygote :: "entity ⇒ bool"
 consts
 (* Explanation 1: Meiosis is the type of cell division that produces gametes. *)
axiomatization where
explanation_1: "∀x y e. Meiosis x ∧ CellDivision x ∧ Gametes y ∧ Produces e ∧ Agent e x ∧ Patient e y"
 (* Explanation 2: Gametes are haploid cells. *)
axiomatization where explanation_2: "\forall x. Gametes x \rightarrow HaploidCells x"
(* Explanation 3: Haploid cells are either egg or sperm that fuse to form a zygote. *)
axiomatization where
explanation_3: "\forall x \ y \ z \ e1 \ e2. HaploidCells x \land Egg y \land Sperm z \land Fuse e1 \land Agent e1 y \land Agent e1 z \rightarrow Form e2 \land
Patient e2 x \land Zygote x
theorem hypothesis: assumes asm: "Meiosis x \wedge CellDivision x"
(* Hypothesis: Meiosis x \land CellDivision x"
(* Hypothesis: Meiosis is the type of cell division that produces haploid cells. *)
shows "\exists x \ y \ e. Meiosis x \land CellDivision x \land HaploidCells y \land Produces e \land Agent e x \land Patient e y" proof -
    from asm have "Meiosis x \land CellDivision x" by simp
then obtain y e where e: "Gametes y \land Produces e \land Agent e x \land Patient e y" using explanation_1 by blast
then have "HaploidCells y" using explanation_2 by blast
have conclusion: "Produces e <math>\land Agent e x \land Patient e y" using e by simp
show ?thesis using asm conclusion `HaploidCells y` by blast
qed
end
```

Figure 31: The Isabelle theory code for table 4 iteration 1

Dataset	Sentences	Explanation	Iteration	Validity
QASC	Hypothesis : Antigens are found on cancer cells and the cells of transplanted kidneys.	Antigens are found on cancer cells and the cells of transplanted organs. Examples of animal or- gans are kidneys and hearts.	0	Invalid
QASC	Hypothesis : Antigens are found on cancer cells and the cells of transplanted kidneys.	Antigens are found on cancer cells and the cells of transplanted organs. Kidneys are examples of animal organs. Transplanted organs include kidneys.	1	Valid

Table 5: An example of how the explanation sentences in QASC can be refined with Explanation-Refiner

```
theory question_36_0
imports Main
begin
typedecl entity typedecl event
consts
    Antigens :: "entity \Rightarrow bool"
   CancerCells :: "entity ⇒ bool"
TransplantedOrgans :: "entity ⇒ bool"
  TransplantedOrgans :: "entity ⇒ bool"
Found :: "event ⇒ bool"
Agent :: "event ⇒ entity ⇒ bool"
Patient :: "event ⇒ entity ⇒ bool"
Kidneys :: "entity ⇒ bool"
Hearts :: "entity ⇒ bool"
AnimalOrgans :: "entity ⇒ bool"
TransplantedKidneys :: "entity ⇒ bool"
(* Explanation 1: Antigens are found on cancer cells and the cells of transplanted organs. *)
axiomatization where
explanation_1: "∀x y z e. Antigens x ∧ CancerCells y ∧ TransplantedOrgans z ∧ Found e ∧ Agent e x ∧ Patient e y
∧ Patient e z"
     Explanation 2: Examples of animal organs are kidneys and hearts. *)
(*
axiomatization where
explanation_2: "\forall x y. Kidneys x \land Hearts y \rightarrow AnimalOrgans x \land AnimalOrgans y"
theorem hypothesis:
assumes asm: "Antigens x \land CancerCells y \land TransplantedKidneys z"
(* Hypothesis: Antigens are found on cancer cells and the cells of transplanted kidneys. *)
shows "\exists x \ y \ z \ e. Antigens x \land CancerCells y \land TransplantedKidneys z \land Found e \land Agent e x \land Patient e y \land Patient e
proof -
   from asm have "Antigens x \land CancerCells y \land TransplantedKidneys z" by simp then obtain e where e: "Found e \land Agent e x \land Patient e y \land Patient e z" using explanation_1 by blast
   have "Kidneys z" using explanation_2 by blast have conclusion: "Found e \land Agent e x \land Patient e y \land Patient e z" using e by simp show ?thesis using asm conclusion `Kidneys z` by blast
qed
end
```

Figure 32: The Isabelle theory code for table 5 iteration 0

```
theory question_36_1
imports Main
begin
 typedecl entity
typedecl event
 consts
    Antigens :: "entity \Rightarrow bool"
   Antigens :: "entity ⇒ bool"
CancerCells :: "entity ⇒ bool"
TransplantedOrgans :: "entity ⇒ bool"
Found :: "event ⇒ bool"
Agent :: "event ⇒ entity ⇒ bool"
Patient :: "event ⇒ entity ⇒ bool"
Kidneys :: "entity ⇒ bool"
AnimalOrgans :: "entity ⇒ bool"
Include :: "event ⇒ bool"
    TransplantedKidneys :: "entity \Rightarrow bool"
∧ Patient e z"
 (* Explanation 2: Kidneys are examples of animal organs. *)
axiomatization where
explanation_2: "\forall x. Kidneys x \rightarrow AnimalOrgans x"
 (* Explanation 3: Transplanted organs include kidneys. *)
axiomatization where
explanation_3: "∀x y e. TransplantedOrgans x ∧ Kidneys y ∧ Include e ∧ Agent e x ∧ Patient e y"
theorem hypothesis:
assumes asm: "Antigens x \land CancerCells y \land TransplantedKidneys z"
(* Hypothesis: Antigens are found on cancer cells and the cells of transplanted kidneys. *)
shows "\exists x \ y \ z \ e. Antigens x \land CancerCells y \land TransplantedKidneys z \land Found e \land Agent e x \land Patient e y \land Patient e
proof -
   From asm have "Antigens x \land CancerCells y \land TransplantedKidneys z" by simp
then obtain e1 where e1: "Found e1 \land Agent e1 x \land Patient e1 y \land Patient e1 z" using explanation_1 by blast
then have "Kidneys z" using explanation_3 by blast
have conclusion: "Found e1 \land Agent e1 x \land Patient e1 y \land Patient e1 z" using e1 by simp
show ?thesis using asm conclusion `Kidneys z` by blast
qed
end
```

Figure 33: The Isabelle theory code for table 5 iteration 1

Dataset	Sentences	Explanation	Iteration	Validity
QASC	Hypothesis : Azathioprine interferes with the assembly of proteins.	DNA contains genetic instructions for proteins, and RNA helps assemble the proteins. Azathio- prine interferes with DNA and RNA synthesis	0	Invalid
QASC	Hypothesis : Azathioprine interferes with the assembly of proteins.	DNA contains genetic instructions for proteins, and RNA, synthesized from DNA, helps assem- ble the proteins. The assembly of proteins is dependent on the synthesis of DNA and RNA. Azathioprine interferes with DNA and RNA syn- thesis.	1	Valid

Table 6: An example of how the explanation sentences in QASC can be refined with Explanation-Refiner

```
theory question_92_0
imports Main
begin
typedecl entity typedecl event
consts
  DNA :: "entity ⇒ bool"
  DNA :: "entity \Rightarrow bool"

GeneticInstructions :: "entity \Rightarrow bool"

Contains :: "event \Rightarrow bool"

Agent :: "event \Rightarrow entity \Rightarrow bool"

Patient :: "event \Rightarrow entity \Rightarrow bool"

RNA :: "entity \Rightarrow bool"

Helps :: "entity \Rightarrow bool"

Helpsssemble :: "event \Rightarrow bool"

Azathioprine :: "entity \Rightarrow event \Rightarrow bool"

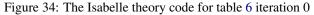
Interferes :: "event \Rightarrow bool"

Interferes :: "event \Rightarrow bool"

Synthesis :: "event \Rightarrow bool"

InterferesWith :: "event \Rightarrow bool"
(* Explanation 1: DNA contains genetic instructions for proteins, and RNA helps assemble the proteins. *)
axiomatization where
explanation_1: "\forall x \ y \ z \ e1 \ e2 \ e3. DNA x \land GeneticInstructions y \land Proteins z \land Contains e1 \land Agent e1 x \land
Patient e1 y \land RNA e2 \land Helps e2 \land Assemble e3 \land Agent e3 e2 \land Patient e3 z \rightarrow HelpsAssemble e2 e3"
(* Explanation 2: Azathioprine interferes with DNA and RNA synthesis. *)
axiomatization where
explanation_2: "∀x y z e1 e2. Azathioprine x ∧ DNA y ∧ RNA z ∧ Interferes e1 ∧ Agent e1 x ∧ Synthesis e2 ∧
Patient e2 y \land Patient e2 z \rightarrow InterferesWith e1 e2"
theorem hypothesis: assumes asm: "Azathioprine x \land Proteins y" (* Hypothesis: Azathioprine interferes with the assembly of proteins. *)
shows "\exists x \ y \ e1 \ e2. Azathioprine x \land Proteins y \land Interferes e1 \land Agent e1 x \land Assembly e2 \land Patient e2 y \land InterferesWith e1 e2"
proof -
proof -
from asm have "Azathioprine x ^ Proteins y" by simp
then obtain e1 e2 where e1: "DNA x ^ GeneticInstructions y ^ Proteins z ^ Contains e1 ^ Agent e1 x ^ Patient e1 y
^ RNA e2 ^ Helps e2 ^ Assemble e3 ^ Agent e3 e2 ^ Patient e3 z" using explanation_1 by blast
then obtain e3 where e3: "Azathioprine x ^ DNA y ^ RNA z ^ Interferes e3 ^ Agent e3 x ^ Synthesis e2 ^ Patient e2

y ∧ Patient e2 z" using explanation_2 by blast
have conclusion: "Interferes e3 ∧ Agent e3 x ∧ Assembly e2 ∧ Patient e2 y ∧ InterferesWith e3 e2" using e3 by
simp
     show ?thesis using asm conclusion by blast
qed
end
```



```
theory question_92_1 imports Main
begin
typedecl entity typedecl event
  onsts

DNA :: "entity ⇒ bool"

Proteins :: "entity ⇒ bool"

GeneticInstructions :: "entity ⇒ bool"

Contains :: "event ⇒ bool"

Agent :: "event ⇒ entity ⇒ bool"

Patient :: "event ⇒ entity ⇒ bool"

Synthesized :: "event ⇒ bool"

RNA :: "entity ⇒ bool"

Helps :: "event ⇒ bool"

Assemble :: "event ⇒ bool"

Assembly :: "entity ⇒ bool"

Synthesis :: "event ⇒ entity ⇒ bool"

Dependent :: "event ⇒ bool"
consts
   Dependent :: "event ⇒ bool"
Azathioprine :: "entity ⇒ bool"
Interferes :: "event ⇒ bool"
(* Explanation 1: DNA contains genetic instructions for proteins, and RNA, synthesized from DNA, helps assemble the
proteins. *)
axiomatization where
       explanation_1: "vx y z e1 e2 e3. DNA x ^ Proteins y ^ GeneticInstructions z ^ Contains e1 ^ Agent e1 x ^
Patient e1 z ^ Synthesized e2 ^ Agent e2 x ^ RNA x ^ Helps e3 ^ Agent e3 x ^ Assemble e3 ^ Patient e3 y"
  * Explanation 2: The assembly of proteins is dependent on the synthesis of DNA and RNA. *)
axiomatization where
explanation_2: "∀x y e1 e2. Proteins x ∧ DNA y ∧ RNA y ∧ Assembly x ∧ Synthesis e1 y ∧ Agent e1 y ∧ Dependent
e2 ∧ Agent e2 x ∧ Patient e2 x"
(* Explanation 3: Azathioprine interferes with DNA and RNA synthesis. *)
axiomatization where
explanation_3: "∀x y z e. Azathioprine x ∧ DNA y ∧ RNA z ∧ Synthesis e y ∧ Synthesis e z ∧ Interferes e ∧ Agent
e x \wedge Patient e y \wedge Patient e z"
theorem hypothesis:
(* Hypothesis: Azathioprine x \land Proteins y"
(* Hypothesis: Azathioprine interferes with the assembly of proteins. *)
shows "Ix y e. Azathioprine x \wedge Proteins y \wedge Interferes e \wedge Agent e x \wedge Patient e y" proof -
   from asm have "Azathioprine x \land Proteins y" by simp
then obtain e1 where e2: "Contains e1 \land Agent e1 x \land Patient e1 z \land Synthesized e2 \land Agent e2 x \land RNA x \land Helps
e3 \land Agent e3 x \land Assemble e3 \land Patient e3 y" using explanation_1 by blast
then obtain e2 where e2: "Assembly x \land Synthesis e1 y \land Agent e1 y \land Dependent e2 \land Agent e2 x \land Patient e2 x"
using explanation_2 by blast
   then have "Interferes e \land Agent e x \land Patient e y" using explanation_3 by blast
have conclusion: "Interferes e \land Agent e x \land Patient e y" using e1 e2 `Interferes e \land Agent e x \land Patient e y` by
simp
   show ?thesis using asm conclusion by blast
qed
end
```

Figure 35: The Isabelle theory code for table 6 iteration 1

Dataset	Sentences	Explanation	Iteration	Validity
WorldTree	Hypothesis : Plugging many appliances into one outlet is not a way to stay safe around electricity.	when an electrical conductor is plugged into an outlet , a circuit is completed. a complete electrical circuit is a source of electrical energy. electricity means electrical energy. safe is the opposite of harm; danger. plugging many ap- pliances into one outlet is dangerous. to be in danger means to be around; to be near some- thing dangerous. electrocution causes harm to an organism. if electricity flows through; is trans- ferred through the body of an animal then that animal is electrocuted. an animal is a kind of organism.	0	Invalid
WorldTree	Hypothesis : Plugging many appliances into one outlet is not a way to stay safe around electricity.	if an event is dangerous, it is not safe. plugging many appliances into one outlet is dangerous.	1	Invalid
WorldTree	Hypothesis : Plugging many appliances into one outlet is not a way to stay safe around electricity.	if an event is dangerous, it is not safe. plugging many appliances into one outlet is dangerous. An event is considered safe around electricity if it is safe.	2	Invalid
WorldTree	Hypothesis : Plugging many appliances into one outlet is not a way to stay safe around electricity.	if an event is dangerous, it is not safe. plugging many appliances into one outlet is dangerous. An event is considered not safe around electricity if it is not safe.	3	Invalid
WorldTree	Hypothesis : Plugging many appliances into one outlet is not a way to stay safe around electricity.	if an event is dangerous, it is not safe. plugging many appliances into one outlet is dangerous. If an event is not safe, it is considered not safe around electricity.	4	Invalid
WorldTree	Hypothesis : Plugging many appliances into one outlet is not a way to stay safe around electricity.	if an event is dangerous, it is not safe. plugging many appliances into one outlet is dangerous. If an event related to electricity is not safe, it is considered not safe around electricity.	5	Invalid
WorldTree	Hypothesis : Plugging many appliances into one outlet is not a way to stay safe around electricity.	if an event is dangerous, it is not safe. plugging many appliances into one outlet is dangerous. Plugging many appliances into one outlet is an event related to electricity. If an event related to electricity is not safe, it is considered not safe around electricity.	6	Invalid
WorldTree	Hypothesis : Plugging many appliances into one outlet is not a way to stay safe around electricity.	if an event is dangerous, it is not safe. plugging many appliances into one outlet is dangerous. Plugging many appliances into one outlet is an event related to electricity. If an event related to electricity is not safe, it is considered not safe around electricity. If an event is not safe around electricity, it is not a way to stay safe around electricity.	7	Valid

Table 7: An example of how the explanation sentences in WorldTree can be refined with Explanation-Refiner

theory question_11_0

```
imports Main
begin
typedecl entity
typedecl event
consts
   ElectricalConductor :: "entity \Rightarrow bool"
  Outlet :: "entity \Rightarrow bool"
Circuit :: "entity \Rightarrow bool"
Plugged :: "event \Rightarrow bool"
Agent :: "event \Rightarrow entity \Rightarrow bool"
(* Explanation 1: when an electrical conductor is plugged into an outlet , a circuit is completed. *)
axiomatization where
explanation which x \neq x y z e1 e2. ElectricalConductor x \land Outlet y \land Circuit z \land Plugged e1 \land Agent e1 x \land Patient e1 y \rightarrow Completed e2 \land Agent e2 z"
    Explanation 2: a complete electrical circuit is a source of electrical energy. *)
axiomatization where
explanation_2: "\forall x y. CompleteElectricalCircuit x \rightarrow SourceOfElectricalEnergy y"
(* Explanation 3: electricity means electrical energy. *)
axiomatization where explanation_3: "\forall x y. Electricity x \leftrightarrow ElectricalEnergy y"
(* Explanation 4: safe is the opposite of harm; danger. *)
axiomatization where explanation_4: "\forall x \ y \ z. Safe x \leftrightarrow \negHarm y \land \negDanger z"
(* Explanation 5: plugging many appliances into one outlet is dangerous. *)
axiomatization where
explanation_5: "\forall x \ y \ e. \ Appliances \ x \ \land \ Outlet \ y \ \land \ Plugging \ e \ \land \ Agent \ e \ x \ \land \ Patient \ e \ y \ \rightarrow \ Dangerous \ e"
(* Explanation 6: to be in danger means to be around; to be near something dangerous. *)
axiomatization where explanation_6: "\forall x \ y. InDanger x \leftrightarrow AroundDangerous y"
(* Explanation 7: electrocution causes harm to an organism. *)
axiomatization where
explanation_7: "∀x y e. Electrocution x ∧ Organism y ∧ Causes e ∧ Agent e x ∧ Patient e y"
(* Explanation 8: if electricity flows through; is transferred through the body of an animal then that animal is
electrocuted *)
axiomatization where
     explanation_8: "(∃e1 e2 x y. Electricity x ∧ BodyOfAnimal y ∧ Flows e1 ∧ Agent e1 x ∧ Patient e1 y ∧
Transferred e2 \land Agent e2 \land \land Patient e2 y) \rightarrow (3e3 z. Animal z \land Electrocuted e3 \land Agent e3 z)'
(* Explanation 9: an animal is a kind of organism. *)
axiomatization where
explanation_9: "∀x. Animal x → Organism x"
theorem hypothesis:
assumes asm: "Appliances x \land Outlet y \land Electricity z \land Plugging e \land Agent e x \land Patient e y" (* Hypothesis: Plugging many appliances into one outlet is not a way to stay safe around electricity. *) shows "-SafeAround e z"
proof -
  from asm have "Appliances x \land Outlet y \land Electricity z \land Plugging e \land Agent e x \land Patient e y" by simp then have "Dangerous e" using explanation_5 by blast then have "-Safe e" using explanation_4 by blast show ?thesis using asm \-Safe e` by blast
qed
end
```

Figure 36: The Isabelle theory code for table 7 iteration 0

```
imports Main
begin
typedecl entity
typedecl event
consts
Dangerous :: "event ⇒ bool"
Safe :: "event ⇒ bool"
Appliances :: "entity ⇒ bool"
Outlet :: "entity ⇒ bool"
Plugging :: "event ⇒ entity ⇒ bool"
Patient :: "event ⇒ entity ⇒ bool"
Electricity :: "entity ⇒ bool"
(* Explanation 1: if an event is dangerous, it is not safe. *)
axiomatization where
explanation_1: "ve. Dangerous e → -Safe e"
theorem hypothesis:
assumes asm: "Appliances x ∧ Outlet y ∧ Plugging e ∧ Agent e x ∧ Patient e y"
theorem hypothesis: Plugging many appliances into one outlet is not a way to stay safe around electricity. *)
shows "-SafeAround e 2"
from asm have "Appliances x ∧ Outlet y ∧ Plugging e ∧ Agent e x ∧ Patient e y"
then show ?thesis using asm '-Safe e' by blast
then show ?thesis using asm '-Safe e' by blast
end
```

theory question_11_1

Figure 37: The Isabelle theory code for table 7 iteration 1

```
theory question_11_2
 imports Main
begin
 typedecl entity
typedecl event
    onsts

Dangerous :: "event ⇒ bool"

Safe :: "event ⇒ bool"

Appliances :: "entity ⇒ bool"

Outlet :: "entity ⇒ bool"

Plugging :: "event ⇒ bool"

Agent :: "event ⇒ entity ⇒ bool"

Patient :: "event ⇒ entity ⇒ bool"

Electricity :: "entity ⇒ bool"

SafeAround :: "event ⇒ entity ⇒ bool"
 consts
(* Explanation 1: if an event is dangerous, it is not safe. *) axiomatization where explanation_1: "\forall e. Dangerous e \to \neg Safe e"
 (* Explanation 2: plugging many appliances into one outlet is dangerous. *)
axiomatization where
explanation_2: "\forall x \ y \ e. \ Appliances \ x \ \land \ Outlet \ y \ \land \ Plugging \ e \ \land \ Agent \ e \ x \ \land \ Patient \ e \ y \ \rightarrow \ Dangerous \ e"
 (* Explanation 3: An event is considered safe around electricity if it is safe. *)
 axiomatization where
         explanation_3: "\forall e \ z. Event e \land Electricity z \land Safe e \rightarrow SafeAround e z"
cneorem nypothesis:
assumes asm: "Appliances x ∧ Outlet y ∧ Electricity z ∧ Plugging e ∧ Agent e x ∧ Patient e y"
(* Hypothesis: Plugging many appliances into one outlet is not a way to stay safe around electricity. *)
shows "-SafeAround e z"
proof -
    from asm have "Appliances x \land Outlet y \land Electricity z \land Plugging e \land Agent e x \land Patient e y" by simp then have "Dangerous e" using explanation_2 by blast then have "-Safe e" using explanation_1 by blast then show ?thesis using explanation_3 `Electricity z` by blast
qed
 end
```

Figure 38: The Isabelle theory code for table 7 iteration 2

```
theory question_11_3
imports Main
begin
typedecl entity
typedecl event
    onsts

Dangerous :: "event ⇒ bool"

Safe :: "event ⇒ bool"

Appliances :: "entity ⇒ bool"

Outlet :: "entity ⇒ bool"

Plugging :: "event ⇒ bool"

Agent :: "event ⇒ entity ⇒ bool"

Patient :: "event ⇒ entity ⇒ bool"

Electricity :: "entity ⇒ bool"

SafeAround :: "event ⇒ entity ⇒ bool"
 consts
(* Explanation 1: if an event is dangerous, it is not safe. *) axiomatization where explanation_1: "\forall e. Dangerous e \to \neg Safe e"
 (* Explanation 2: plugging many appliances into one outlet is dangerous. *)
axiomatization where
explanation_2: "\forall x \ y \ e. \ Appliances \ x \ \land \ Outlet \ y \ \land \ Plugging \ e \ \land \ Agent \ e \ x \ \land \ Patient \ e \ y \ \rightarrow \ Dangerous \ e"
 (* Explanation 3: An event is considered not safe around electricity if it is not safe. *)
axiomatization where
         explanation_3: "\foralle z. Event e ^ Electricity z ^ ¬Safe e \rightarrow ¬SafeAround e z"
Cheorem nypotnesis:
assumes asm: "Appliances x \land 0utlet y \land Electricity z \land Plugging e \land Agent e x \land Patient e y"
(* Hypothesis: Plugging many appliances into one outlet is not a way to stay safe around electricity. *)
shows "<math>\exists x \ y \ z \ e. \ Appliances x \land 0utlet y \land Electricity z \land Plugging e \land Agent e x \land Patient e y \land \neg SafeAround e z"
proof -
from asm have "Appliances x \land Outlet y \land Plugging e \land Agent e x \land Patient e y" by simp
then have "Dangerous e" using explanation_2 by blast
then have "-Safe e" using explanation_1 by blast
then have "-SafeAround e z" using explanation_3 asm by blast
show ?thesis using asm `-SafeAround e z` by blast
and
aed
end
```

Figure 39: The Isabelle theory code for table 7 iteration 3

```
theory question_11_4
 imports Main
begin
typedecl entity typedecl event
 consts
   onsts
Dangerous :: "event ⇒ bool"
Safe :: "event ⇒ bool"
Appliances :: "entity ⇒ bool"
Outlet :: "entity ⇒ bool"
Plugging :: "event ⇒ bool"
Agent :: "event ⇒ entity ⇒ bool"
Patient :: "event ⇒ entity ⇒ bool"
Electricity :: "entity ⇒ bool"
SafeAround :: "event ⇒ entity ⇒ bool"
(* Explanation 1: if an event is dangerous, it is not safe. *) axiomatization where explanation_1: "ve. Dangerous e \to –Safe e"
(* Explanation 2: plugging many appliances into one outlet is dangerous. *) axiomatization where
       explanation_2: "\forall x \ y \ e. Appliances x \land Outlet y \land Plugging e \land Agent e x \land Patient e y \rightarrow Dangerous e"
 (* Explanation 3: If an event is not safe, it is considered not safe around electricity. *)
axiomatization where
explanation_3: "\forall e z. \negSafe e \land Electricity z \rightarrow \negSafeAround e z"
assumes asm: "Appliances x ∧ Outlet y ∧ Electricity z ∧ Plugging e ∧ Agent e x ∧ Patient e y"
(* Hypothesis: Plugging many appliances into one outlet is not a way to stay safe around electricity. *)
shows "-SafeAround e z"
proof -
    from asm have "Appliances x \land Outlet y \land Electricity z \land Plugging e \land Agent e x \land Patient e y" by simp
    then have "Dangerous e" using explanation_2 by blast
then have "-Safe e" using explanation_1 by blast
then show ?thesis using explanation_3 `Electricity z` by blast
 qed
end
```

Figure 40: The Isabelle theory code for table 7 iteration 4

```
theory question_11_5
 imports Main
begin
 typedecl entity
 typedecl event
 consts
        Dangerous :: "event \Rightarrow bool"
      Dangerous :: "event ⇒ bool"
Safe :: "event ⇒ bool"
Appliances :: "entity ⇒ bool"
Outlet :: "entity ⇒ bool"
Plugging :: "event ⇒ bool"
Agent :: "event ⇒ entity ⇒ bool"
Patient :: "event ⇒ bool"
Event :: "event ⇒ bool"
       RelatedTo :: "event \Rightarrow entity \Rightarrow bool"
Electricity :: "entity \Rightarrow bool"
SafeAround :: "event \Rightarrow entity \Rightarrow bool"
 (* Explanation 1: if an event is dangerous, it is not safe. *)
axiomatization where
explanation_1: "∀e. Dangerous e → -Safe e"
 (* Explanation 2: plugging many appliances into one outlet is dangerous. *)
axiomatization where
explanation_2: "\forall x \ y \ e. \ Appliances \ x \ \land \ Outlet \ y \ \land \ Plugging \ e \ \land \ Agent \ e \ x \ \land \ Patient \ e \ y \ \rightarrow \ Dangerous \ e"
 (* Explanation 3: If an event related to electricity is not safe, it is considered not safe around electricity. *)
axiomatization where
explanation_3: "\forall e z. Event e \land RelatedTo e z \land Electricity z \land \neg Safe e \rightarrow \neg SafeAround e z"
 theorem hypothesis:
The first of the hypothesis.

assumes asm: "Appliances x \land Outlet y \land Electricity z \land Plugging e \land Agent e x \land Patient e y"

(* Hypothesis: Plugging many appliances into one outlet is not a way to stay safe around electricity. *)

shows "\exists x \ y \ z \ e. \ Appliances x \land Outlet y \land Electricity z \land Plugging e \land Agent e x \land Patient e y \land -SafeAround e z"
proof -
      from asm have "Appliances x \land Outlet y \land Plugging e \land Agent e x \land Patient e y" by simp then have "Dangerous e" using explanation_2 by blast then have "-Safe e" using explanation_1 by blast then have "-SafeAround e z" using explanation_3 asm by blast show ?thesis using asm `-SafeAround e z` by blast and the show ?thesis using asm `-SafeAround e z` by blast and the show ?thesis using asm `-SafeAround e z` by blast and the show ?thesis using asm `-SafeAround e z` by blast and the show ?thesis using asm `-SafeAround e z` by blast and the show ?thesis using asm `-SafeAround e z` by blast and the show ?thesis using asm `-SafeAround e z` by blast and the show ?thesis using asm `-SafeAround e z` by blast and the show ?thesis using asm `-SafeAround e z` by blast and the show ?the sh
qed
end
```

Figure 41: The Isabelle theory code for table 7 iteration 5

```
theory question_11_6
imports Main
begin
typedecl entity typedecl event
consts
     Dangerous :: "event \Rightarrow bool"
   Dangerous :: "event \Rightarrow bool"
Safe :: "event \Rightarrow bool"
Appliances :: "entity \Rightarrow bool"
Outlet :: "entity \Rightarrow bool"
Plugging :: "event \Rightarrow bool"
Agent :: "event \Rightarrow entity \Rightarrow bool"
Related :: "event \Rightarrow entity \Rightarrow bool"
Electricity :: "entity"
SafeAround :: "event \Rightarrow entity \Rightarrow bool"
Around :: "event \Rightarrow entity \Rightarrow bool"
(* Explanation 1: if an event is dangerous, it is not safe. *)
axiomatization where explanation_1: "\forall e. Dangerous e \rightarrow \negSafe e"
(* Explanation 2: plugging many appliances into one outlet is dangerous. *)
axiomatization where
explanation_2: "\forall x \ y \ e. \ Appliances \ x \ \land \ Outlet \ y \ \land \ Plugging \ e \ \land \ Agent \ e \ x \ \land \ Patient \ e \ y \ \rightarrow \ Dangerous \ e"
 (* Explanation 3: Plugging many appliances into one outlet is an event related to electricity. *)
axiomatization where
explanation_3: "\forall x \ y \ e. Appliances x \land Outlet y \land Plugging e \land Agent e x \land Patient e y \rightarrow Related e
Electricity"
(* Explanation 4: If an event related to electricity is not safe, it is considered not safe around electricity. *)
axiomatization where
    explanation_4: "∀e. Related e Electricity ∧ ¬Safe e → ¬SafeAround e Electricity"
assumes asm: "Appliances x \land Outlet y \land Plugging e1 \land Agent e1 x \land Patient e1 y"
(* Hypothesis: Plugging many appliances into one outlet is not a way to stay safe around electricity. *)
shows "\exists x \ y \ e1 \ e2. Appliances x \land Outlet y \land Plugging e1 \land Agent e1 x \land Patient e1 y \land \negStaySafe e2 \land Around e2
Electricity"
proof -
    from asm have "Appliances x \land Outlet y \land Plugging e1 \land Agent e1 x \land Patient e1 y" by simp then have "Dangerous e1" using explanation_2 by blast then have "-Safe e1" using explanation_1 by blast
    then have "safe&ei using explanation_1 by blast
then have "Related el Electricity" using explanation_3 asm by blast
then have "-SafeAround el Electricity" using explanation_4 `-Safe el` by blast
then have "-StaySafe e2 ^ Around e2 Electricity" by simp
show ?thesis using asm `-StaySafe e2 ^ Around e2 Electricity` by blast
qed
end
```

Figure 42: The Isabelle theory code for table 7 iteration 6

```
theory question_11_7
imports Main
begin
typedecl entity typedecl event
 consts
Dangerous :: "event \Rightarrow bool"
Dangerous :: "event ⇒ bool"

Safe :: "event ⇒ bool"

Appliances :: "entity ⇒ bool"

Outlet :: "entity ⇒ bool"

Plugging :: "event ⇒ bool"

Patient :: "event ⇒ entity ⇒ bool"

Placing tity := "entity ⇒ bool"
Electricity :: "entity \Rightarrow bool"
RelatedTo :: "event \Rightarrow entity \Rightarrow bool"
SafeAround :: "event \Rightarrow entity \Rightarrow bool"
WayToStaySafe :: "event \Rightarrow entity \Rightarrow bool"
(* Explanation 1: if an event is dangerous, it is not safe. *)
axiomatization where
explanation_1: "∀e. Dangerous e → -Safe e"
(* Explanation 2: plugging many appliances into one outlet is dangerous. *)
axiomatization where
explanation_2: "\forall x \ y \ e. \ Appliances \ x \ \land \ Outlet \ y \ \land \ Plugging \ e \ \land \ Agent \ e \ x \ \land \ Patient \ e \ y \ \rightarrow \ Dangerous \ e"
(* Explanation 3: Plugging many appliances into one outlet is an event related to electricity. *)
axiomatization where
explanation_3: "\forall x \ y \ z \ e. Appliances x \land Outlet y \land Electricity z \land Plugging e \land Agent e x \land Patient e y \rightarrow
RelatedTo e z"
(* Explanation 4: If an event related to electricity is not safe, it is considered not safe around electricity. *)
axiomatization where explanation_4: "\forall e \ z. RelatedTo e z \land \negSafe e \rightarrow \negSafeAround e z"
(* Explanation 5: If an event is not safe around electricity, it is not a way to stay safe around electricity. *)
axiomatization where explanation_5: "Ve z. –SafeAround e z \rightarrow –WayToStaySafe e z"
theorem hypothesis:
assumes asm: "Appliances x \land Outlet y \land Electricity z \land Plugging e \land Agent e x \land Patient e y" (* Hypothesis: Plugging many appliances into one outlet is not a way to stay safe around electricity. *)
shows "-
proof -
          "-SafeAround e z
   from asm have "Appliances x \wedge Outlet y \wedge Plugging e \wedge Agent e x \wedge Patient e y" by simp
   then have "Dangerous e" using explanation_2 by blast
then have "-Safe e" using explanation_1 by blast
have "RelatedTo e z" using asm explanation_3 by blast
then have "-SafeAround e z" using `-Safe e` explanation_4 by blast
show ?thesis using `-SafeAround e z` by simp
qed
end
```

Figure 43: The Isabelle theory code for table 7 iteration 7

Dataset	Sentences	Explanation	Iteration	Validity
WorldTree	Hypothesis : Sound energy can travel by vibrat- ing particles of air.	sound is a kind of energy. sound is a kind of air vibration. sound can travel through air. form means kind.	0	Invalid
	Hypothesis : Sound energy can travel by vibrat- ing particles of air.	Sound energy is a kind of energy. Sound is a kind of air vibration. Sound can travel through air. Form means kind.	1	Invalid
WorldTree	Hypothesis : Sound energy can travel by vibrat- ing particles of air.	Sound energy is the energy that sound carries. Sound is a kind of air vibration. Sound can travel through air by vibrating particles of air.	2	Invalid
WorldTree	Hypothesis : Sound energy can travel by vibrat- ing particles of air.	Sound energy is the energy that sound carries. Sound energy is a kind of air vibration. Sound can travel through air by vibrating particles of air.	3	Invalid
WorldTree	Hypothesis : Sound energy can travel by vibrat- ing particles of air.	Sound energy is the energy that sound carries. Sound energy can cause air vibration. Sound can travel through air by vibrating particles of air.	4	Valid

Table 8: An example of how the explanation sentences in WorldTree can be refined with Explanation-Refiner

```
theory question_59_0
imports Main
begin
typedecl entity typedecl event
consts
    Sound :: "entity ⇒ bool"
Energy :: "entity ⇒ bool"
AirVibration :: "entity ⇒ bool"
    Air :: "entity \Rightarrow bool"
Travel :: "event \Rightarrow bool"
Agent :: "event \Rightarrow entity \Rightarrow bool"
   Agent :: "event ⇒ entity ⇒ bool"

Through :: "event ⇒ entity ⇒ bool"

Form :: "entity ⇒ bool"

Kind :: "entity ⇒ bool"

SoundEnergy :: "entity ⇒ bool"

ParticlesOfAir :: "entity ⇒ bool"

Vibrating :: "event ⇒ bool"

Patient :: "event ⇒ event ⇒ bool"
(* Explanation 1: sound is a kind of energy. *) axiomatization where
         explanation_1: "\forall x. Sound x \rightarrow Energy x"
(* Explanation 2: sound is a kind of air vibration. *)
axiomatization where explanation_2: "\forall x. Sound x \rightarrow \text{AirVibration } x"
(* Explanation 3: sound can travel through air. *)
axiomatization where
explanation_3: "\forall x \ y \ e. Sound x \land Air y \land Travel e \land Agent e x \land Through e y"
(* Explanation 4: form means kind. *) axiomatization where explanation_4: "\forall x \ y. \ Form \ x \ \leftrightarrow \ Kind \ y"
theorem hypothesis:
assumes asm: "SoundEnergy x \land ParticlesOfAir y"
(* Hypothesis: Sound energy can travel by vibrating particles of air. *)
shows "\existsx y e1 e2. SoundEnergy x \land ParticlesOfAir y \land Travel e1 \land Agent e1 x \land Vibrating e2 \land Agent e2 y \land Patient
e1 e2"
proof -
     from asm have "SoundEnergy x" by simp
   from asm have "Soundenergy x" by simp
then have "Energy x" using explanation_1 by blast
then have "AirVibration x" using explanation_2 by blast
from asm have "ParticlesOfAir y" by simp
then obtain e1 where e1: "Travel e1 ^ Agent e1 x ^ Through e1 y" using explanation_3 by blast
then obtain e2 where e2: "Vibrating e2 ^ Agent e2 y" using explanation_3 by blast
have conclusion: "Travel e1 ^ Agent e1 x ^ Vibrating e2 ^ Agent e2 y ^ Patient e1 e2" using e1 e2 by simp
show ?thesis using asm conclusion by blast
qed
end
```

Figure 44: The Isabelle theory code for table 8 iteration 0

```
theory question_59_1
 imports Main
begin
 typedecl entity
 typedecl event
   onsts

SoundEnergy :: "entity \Rightarrow bool"

Energy :: "entity \Rightarrow bool"

Sound :: "entity \Rightarrow bool"

AirVibration :: "entity \Rightarrow bool"

Air :: "entity \Rightarrow bool"

Travel :: "event \Rightarrow bool"

Agent :: "event \Rightarrow entity \Rightarrow bool"

Patient :: "event \Rightarrow entity \Rightarrow bool"

Form :: "entity \Rightarrow entity \Rightarrow bool"

Kind :: "entity \Rightarrow entity \Rightarrow bool"

ParticlesOfAir :: "entity \Rightarrow bool"

Vibrating :: "event \Rightarrow bool"
 consts
 (* Explanation 1: Sound energy is a kind of energy. *)
axiomatization where explanation_1: "\forall x. SoundEnergy x \rightarrow Energy x"
 (* Explanation 2: Sound is a kind of air vibration. *)
axiomatization where explanation_2: "\forall x. Sound x \rightarrow AirVibration x"
 (* Explanation 3: Sound can travel through air. *)
axiomatization where
explanation_3: "\forall x \ y \ e. Sound x \land Air y \land Travel e \land Agent e x \land Patient e y"
 (* Explanation 4: Form means kind. *)
axiomatization where explanation_4: "\forall x \ y. Form x \ y \leftrightarrow Kind x \ y"
theorem hypothesis:
assumes asm: "SoundEnergy x \land ParticlesOfAir y"
(* Hypothesis: Sound energy can travel by vibrating particles of air. *)
shows "\exists x \ y \ e1 \ e2. SoundEnergy x \land ParticlesOfAir y \land Travel e1 \land Agent \ e1 \ x \land Vibrating \ e2 \land Agent \ e2 \ y \land Patient
 e1 y"
proof -
     from asm have "SoundEnergy x" by simp
    then have "Energy x" using explanation_1 by blast
then have "Sound x" using explanation_2 by blast
then obtain e1 where e1: "Travel e1 \land Agent e1 x \land Patient e1 y" using explanation_3 by blast
then obtain e2 where e2: "Vibrating e2 \land Agent e2 y" using explanation_3 by blast
then obtain e2 where e3 e3 w blast
     show ?thesis using asm e1 e2 by blast
qed
 end
```

Figure 45: The Isabelle theory code for table 8 iteration 1

```
theory question_59_2
imports Main
begin
typedecl entity
typedecl event
consts
  onsts

Sound :: "entity \Rightarrow bool"

Energy :: "entity \Rightarrow bool"

SoundEnergy :: "entity \Rightarrow bool"

Carries :: "event \Rightarrow bool"

Agent :: "event \Rightarrow entity \Rightarrow bool"

Airvibration :: "entity \Rightarrow bool"

Air :: "entity \Rightarrow bool"

ParticlesOfAir :: "entity \Rightarrow bool"

Travel :: "event \Rightarrow bool"

Vibrating :: "event \Rightarrow bool"
(* Explanation 1: Sound energy is the energy that sound carries. *)
axiomatization where
explanation_1: "∀x y e. Sound x ∧ Energy y ∧ SoundEnergy x ∧ Carries e ∧ Agent e x ∧ Patient e y"
(* Explanation 2: Sound is a kind of air vibration. *) axiomatization where explanation_2: "\forall x. Sound x \rightarrow AirVibration x"
(* Explanation 3: Sound can travel through air by vibrating particles of air. *)
axiomatization where
explanation_3: "∀x y z e1 e2. Sound x ∧ Air y ∧ ParticlesOfAir z ∧ Travel e1 ∧ Agent e1 x ∧ Patient e1 y ∧
Vibrating e2 ^ Agent e2 z ^ Patient e2 x"
theorem hypothesis:
assumes asm: "SoundEnergy x \land ParticlesOfAir y"
(* Hypothesis: Sound energy can travel by vibrating particles of air. *)
shows "\exists x \ y \ e1 \ e2. SoundEnergy x \land ParticlesOfAir y \land Travel e1 \land Agent \ e1 x \land Vibrating \ e2 \land Agent \ e2 y \land Patient
e2 x'
proof -
   from asm have "SoundEnergy x \land ParticlesOfAir y" by simp
then obtain e where e: "Carries e \land Agent e x \land Patient e y" using explanation_1 by blast
then have "AirVibration x" using explanation_2 by blast
then obtain e1 e2 where e1e2: "Travel e1 \land Agent e1 x \land Vibrating e2 \land Agent e2 y \land Patient e2 x" using explanation_3 by blast
   show ?thesis using asm e1e2 by blast
qed
end
```

Figure 46: The Isabelle theory code for table 8 iteration 2

```
imports Main
begin
 typedecl entity
typedecl event
   onsts

Sound :: "entity ⇒ bool"

Energy :: "entity ⇒ bool"

SoundEnergy :: "entity ⇒ bool"

Carries :: "event ⇒ bool"

Agent :: "event ⇒ entity ⇒ bool"

AirVibration :: "entity ⇒ bool"

Air :: "entity ⇒ bool"

ParticlesOfAir :: "entity ⇒ bool"

Travel :: "event ⇒ bool"

Through :: "event ⇒ bool"

Vibrating :: "event ⇒ bool"

By :: "event ⇒ bool"
 consts
    By :: "event \Rightarrow event \Rightarrow bool"
 (* Explanation 1: Sound energy is the energy that sound carries. *)
axiomatization where
explanation_1: "∀x y e. Sound x ∧ Energy y ∧ SoundEnergy x ∧ Carries e ∧ Agent e x ∧ Patient e y"
 (* Explanation 2: Sound energy is a kind of air vibration. *)
axiomatization where
explanation_2: "\forall x. SoundEnergy x \rightarrow AirVibration x"
 (* Explanation 3: Sound can travel through air by vibrating particles of air. *)
axiomatization where
explanation_3: "∀x y z e1 e2. Sound x ∧ Air y ∧ ParticlesOfAir z ∧ Travel e1 ∧ Agent e1 x ∧ Through e1 y ∧
Vibrating e2 ∧ Agent e2 z ∧ By e1 e2"
theorem hypothesis:
assumes asm: "SoundEnergy x \land ParticlesOfAir y"
(* Hypothesis: Sound energy can travel by vibrating particles of air. *)
shows "\exists x \ y \ e1 \ e2. SoundEnergy x \land ParticlesOfAir y \land Travel e1 \land Agent e1 \ x \land Vibrating e2 \land Agent e2 \ y \land By e1 \ e2
 e2"
proof -
    from asm have "SoundEnergy x" and "ParticlesOfAir y" by simp+
   then obtain e where e: "Carries e \land Agent e x" using explanation_1 by blast
then have "AirVibration x" using explanation_2 by blast
then obtain e1 e2 where e1e2: "Travel e1 \land Agent e1 x \land Vibrating e2 \land Agent e2 y \land By e1 e2" using explanation_3
by blast
    show ?thesis using asm e e1e2 by blast
qed
end
```

theory question_59_3

Figure 47: The Isabelle theory code for table 8 iteration 3

```
imports Main
begin
typedecl entity
typedecl event
consts
  onsts

Sound :: "entity ⇒ bool"

Energy :: "entity ⇒ bool"

Carries :: "event ⇒ bool"

Agent :: "event ⇒ entity ⇒ bool"

Patient :: "event ⇒ entity ⇒ bool"

SoundEnergy :: "entity ⇒ bool"

AirVibration :: "entity ⇒ bool"

Cause :: "event ⇒ bool"

ParticlesofAir :: "entity ⇒ bool"

Travel :: "event ⇒ bool"
   Vibrating :: "event \Rightarrow bool"
(* Explanation 1: Sound energy is the energy that sound carries. *)
axiomatization where
explanation_1: "∀x y e. Sound x ∧ Energy y ∧ Carries e ∧ Agent e x ∧ Patient e y"
(* Explanation 2: Sound energy can cause air vibration. *)
axiomatization where
explanation_2: "\forall x \ y \ e. SoundEnergy x \land AirVibration y \land Cause e \land Agent e x \land Patient e y"
(* Explanation 3: Sound can travel through air by vibrating particles of air. *)
axiomatization where
explanation_3: "\forall x \ y \ z \ el \ e2. Sound x \land Air y \land ParticlesOfAir z \land Travel e1 \land Agent e1 x \land Patient e1 y \land
Vibrating e2 ^ Agent e2 z ^ Patient e2 x"
theorem hypothesis:
assumes asm: "SoundEnergy x ∧ ParticlesOfAir y"
(* Hypothesis: Sound energy can travel by vibrating particles of air. *)
shows "∃x y e1 e2. SoundEnergy x ∧ ParticlesOfAir y ∧ Travel e1 ∧ Agent e1 x ∧ Vibrating e2 ∧ Agent e2 y ∧ Patient
e2 x"
proof -
   from asm have "SoundEnergy x \land ParticlesOfAir y" by simp
then obtain e1 where e1: "Carries e1 \land Agent e1 x \land Patient e1 y" using explanation_1 by blast
then obtain e2 where e2: "Cause e2 \land Agent e2 x \land Patient e2 y" using explanation_2 by blast
then obtain e3 where e3: "Travel e3 \land Agent e3 x \land Vibrating e2 \land Agent e2 y \land Patient e2 x" using explanation_3
by blast
    show ?thesis using asm e1 e2 e3 by blast
qed
end
```

theory question_59_4

Figure 48: The Isabelle theory code for table 8 iteration 4

Dataset	Sentences	Explanation	Iteration	Validity
WorldTree	Premise : most birds sit on their eggs until they hatch. Hypothesis : The reason why birds sit on their eggs is to keep the eggs warm.	an egg requires warmth to survive; hatch; de- velop. sitting on something provides warmth to that something. providing warmth is synony- mous with keeping warm. form means kind.	0	Invalid
WorldTree	Premise : most birds sit on their eggs until they hatch. Hypothesis : The reason why birds sit on their eggs is to keep the eggs warm.	Eggs require warmth to survive, hatch, and develop. Sitting on something provides warmth to that something. Providing warmth is synonymous with keeping warm.	1	Invalid
WorldTree	Premise : most birds sit on their eggs until they hatch. Hypothesis : The reason why birds sit on their eggs is to keep the eggs warm.	Birds sitting on their eggs provides warmth to the eggs. Providing warmth is synonymous with keeping warm.	2	Invalid
WorldTree	Premise : most birds sit on their eggs until they hatch. Hypothesis : The reason why birds sit on their eggs is to keep the eggs warm.	Birds sit on their eggs to provide warmth to the eggs. Providing warmth is synonymous with keeping warm.	3	Valid

Table 9: An example of how the explanation sentences in WorldTree can be refined with Explanation-Refiner

```
theory question_92_0
 imports Main
begin
typedecl entity typedecl event
 consts
     Egg :: "entity ⇒ bool"
     RequireWarmth :: "event \Rightarrow bool"
    Patient :: "event \Rightarrow entity \Rightarrow bool"
Survive :: "event \Rightarrow bool"
Agent :: "event \Rightarrow bool"
Hatch :: "event \Rightarrow bool"
   Hatch :: "event ⇒ bool"
Develop :: "event ⇒ bool"
Something :: "entity ⇒ bool" d
Warmth :: "entity ⇒ bool"
Sit :: "event ⇒ bool"
Provide :: "event ⇒ bool"
KeepWarm :: "event ⇒ bool"
Birds :: "entity ⇒ bool"
Eggs :: "entity ⇒ bool"
 (* Explanation 1: An egg requires warmth to survive; hatch; develop. *)
axiomatization where
explanation_1: "\forall x e1 e2 e3 e4. Egg x \rightarrow (RequireWarmth e1 \land Patient e1 x) \land (Survive e2 \land Agent e2 x) \land (Hatch
e3 \land Agent e3 x) \land (Develop e4 \land Agent e4 x)"
 (* Explanation 2: Sitting on something provides warmth to that something. *)
axiomatization where
explanation_2: "\forall x \ y \ e1 \ e2. Something x \land Warmth y \land Sit e1 \land Agent e1 x \rightarrow Provide e2 \land Agent e2 x \land Patient
e2 y'
 (* Explanation 3: Providing warmth is synonymous with keeping warm. *)
axiomatization where explanation_3: "\forall x \ y \ e. Warmth x \land Provide e \land Agent e x \rightarrow KeepWarm e \land Agent e x"
 theorem hypothesis:
corremise: Most piras sit on their eggs until they hatch. *)
assumes asm: "Birds x \land Eggs y \land Sit e1 \land Agent e1 x \land Patient e1 y \land Hatch e2 \land Agent e2 y"
(* Hypothesis: The reason why birds sit on their eggs is to keep the eggs warm. *)
shows "<math>\exists x \ y \ e1 \ e2. Birds x \land Eggs y \land Sit e1 \land Agent e1 x \land Patient e1 y \land KeepWarm e2 \land Agent e2 x \land Patient e2 y"
proof -
      from asm have "Eggs y" by simp
then obtain e1 e2 e3 e4 where e1e2e3e4: "(RequireWarmth e1 ^ Patient e1 y) ^ (Survive e2 ^ Agent e2 y) ^ (Hatch
e3 ^ Agent e3 y) ^ (Develop e4 ^ Agent e4 y)" using explanation_1 by blast
then obtain e2 where e2: "Provide e2 ^ Agent e2 x ^ Patient e2 y" using explanation_2 by blast
then have "KeepWarm e2 ^ Agent e2 x" using explanation_3 by blast
show ?thesis using asm `KeepWarm e2 ^ Agent e2 x` by blast
aed
end
```

```
theory question_92_1
imports Main
begin
typedecl entity
typedecl event
consts
   Eggs :: "entity ⇒ bool"
Require :: "event ⇒ bool"
Agent :: "event ⇒ entity ⇒ bool"
   Agent :: "event ⇒ entity ⇒ bool"

Patient :: "event ⇒ entity ⇒ bool"

Warmth :: "entity ⇒ bool"

Survive :: "event ⇒ bool"

Hatch :: "event ⇒ bool"

Develop :: "event ⇒ bool"

Something :: "entity ⇒ bool"

Sit :: "event ⇒ bool"

Provide :: "event ⇒ bool"

KeepWarm :: "event ⇒ bool"

Birds :: "entity ⇒ bool"
(* Explanation 1: Eggs require warmth to survive, hatch, and develop. *)
axiomatization where
explanation_1: "\forall x e1 e2 e3 e4 e5. Eggs x \land Require e1 \land Agent e1 x \land Warmth e5 \land Patient e1 e5 \rightarrow Survive e2 \land
Agent e2 x ^ Hatch e3 ^ Agent e3 x ^ Develop e4 ^ Agent e4 x"
axiomatization where
explanation_2: "\forall x \ y \ e1 \ e2. Something x \land Warmth y \land Sit e1 \land Agent e1 x \rightarrow Provide e2 \land Agent e2 x \land Patient e2 y"
(* Explanation 2: Sitting on something provides warmth to that something. *)
(* Explanation 3: Providing warmth is synonymous with keeping warm. *)
axiomatization where
explanation_3: "\forall x \ y \ e. Warmth x \land Provide e \land Agent e x \leftrightarrow KeepWarm e \land Agent e x"
theorem hypothesis:
(* Premise: Most birds sit on their eggs until they hatch. *)
assumes asm: "Birds x \land Eggs y \land Sit el \land Agent el x \land Patient el y \land Hatch e2 \land Agent e2 y"
(* Hypothesis: The reason why birds sit on their eggs is to keep the eggs warm. *)
shows "\existsx y el e2. Birds x \land Eggs y \land Sit el \land Agent el x \land Patient el y \land KeepWarm e2 \land Agent e2 x \land Patient e2 y"
proof -
   from asm have "Birds x \land Eggs y \land Sit e1 \land Agent e1 x \land Patient e1 y" by simp
then obtain e2 where e2: "Provide e2 \land Agent e2 x \land Patient e2 y" using explanation_2 by blast
then have "KeepWarm e2 \land Agent e2 x \land Patient e2 y" using explanation_3 by blast
show ?thesis using asm `KeepWarm e2 \land Agent e2 x \land Patient e2 y` by blast
qed
end
```

Figure 50: The Isabelle theory code for table 9 iteration 1

```
theory question_92_2
  imports Main
begin
 typedecl entity typedecl event
  consts
      onsts

Birds :: "entity ⇒ bool"

Eggs :: "entity ⇒ bool"

Sitting :: "event ⇒ bool"

Agent :: "event ⇒ entity ⇒ bool"

ProvidesWarmth :: "event ⇒ bool"

KornWarm :: "event ⇒ bool"
        KeepWarm :: "event ⇒ bool"
Hatch :: "event ⇒ bool"
Sit :: "event ⇒ bool"
   (* Explanation 1: Birds sitting on their eggs provides warmth to the eggs. *)
axiomatization where
explanation_1: "\forall x \ y \ e1 \ e2. Birds x \land Eggs y \land Sitting e1 \land Agent e1 x \land Patient e1 y \rightarrow ProvidesWarmth e2 \land
 Agent e2 x ^ Patient e2 y"
  (* Explanation 2: Providing warmth is synonymous with keeping warm. *)
axiomatization where
explanation_2: "∀e1 e2. ProvidesWarmth e1 ↔ KeepWarm e2"
theorem hypothesis:
(* Premise: Most birds sit on their eggs until they hatch. *)
assumes asm: "Birds x ^ Eggs y ^ Sit el ^ Agent el x ^ Patient el y ^ Hatch e2 ^ Patient e2 y"
(* Hypothesis: The reason why birds sit on their eggs is to keep the eggs warm. *)
shows "∃x y el e2. Birds x ^ Eggs y ^ Sit el ^ Agent el x ^ Patient el y ^ KeepWarm e2 ^ Agent e2 x ^ Patient e2 y"
proof -
form gem have "Pinds y + Ecce y + Sit e1 + to the to t
 theorem hypothesis:
        from asm have "Birds x \land Eggs y \land Sit e1 \land Agent e1 x \land Patient e1 y" by simp
then obtain e2 where e2: "ProvidesWarmth e2 \land Agent e2 x \land Patient e2 y" using explanation_1 by blast
then have "KeepWarm e2" using explanation_2 by blast
have conclusion: "Birds x \land Eggs y \land Sit e1 \land Agent e1 x \land Patient e1 y \land KeepWarm e2 \land Agent e2 x \land Patient e2 y" using asm e2 `KeepWarm e2` by simp show ?thesis using conclusion by blast
qed
 end
```

Figure 51: The Isabelle theory code for table 9 iteration 2

```
theory question_92_3
imports Main
begin
typedecl entity
typedeclentel
typedeclentel
typedeclentel
typedeclentel
typedecl
```

Figure 52: The Isabelle theory code for table 9 iteration 3

Dataset	Sentences	Explanation	Iteration	Validity
WorldTree	Premise : A shiny aluminum screen can be placed on the windshield of a parked car. Hypothesis : The screen helps to keep the car cool because it reflects the sunlight.	reflecting light; sound is the opposite of absorb- ing light; sound. if an object; a substance ab- sorbs solar energy then that object; that sub- stance will increase in temperature. if an object; something is in the sunlight then that object; that something will absorb solar energy. shiny things; objects reflect light. keeping cool means not in- creasing temperature. a car is a kind of object.	0	Invalid
WorldTree	Premise: A shiny aluminum screen can be placed on the windshield of a parked car. Hypothesis: The screen helps to keep the car cool because it reflects the sunlight.	if an object; a substance absorbs solar energy then that object; that substance will increase in temperature. if an object; something is in the sunlight then that object; that something will ab- sorb solar energy. shiny things; objects reflect light. keeping cool means not increasing temper- ature. a parked car is a kind of object.	1	Invalid
WorldTree	Premise : A shiny aluminum screen can be placed on the windshield of a parked car. Hypothesis : The screen helps to keep the car cool because it reflects the sunlight.	if an object; a substance absorbs solar energy then that object; that substance will increase in temperature. if an object; something is in the sunlight and it does not reflect light, then that object; that something will absorb solar energy. shiny things; objects reflect light. keeping cool means not increasing temperature. a parked car is a kind of object. A shiny aluminum screen is a kind of shiny object.	2	Invalid
WorldTree	Premise : A shiny aluminum screen can be placed on the windshield of a parked car. Hypothesis : The screen helps to keep the car cool because it reflects the sunlight.	if an object; a substance absorbs solar energy then that object; that substance will increase in temperature. if an object; something is in the sunlight and it reflects light, then that object; that something will not absorb solar energy. shiny things; objects reflect light. keeping cool means not increasing temperature. A shiny aluminum screen is a kind of shiny object.	3	Invalid
WorldTree	Premise : A shiny aluminum screen can be placed on the windshield of a parked car. Hypothesis : The screen helps to keep the car cool because it reflects the sunlight.	if an object; a substance absorbs solar energy then that object; that substance will increase in temperature. if an object; something is in the sunlight and it reflects light, then that object; that something will not absorb solar energy. A shiny aluminum screen reflects light. keeping cool means not increasing temperature. A shiny aluminum screen is a kind of shiny object.	4	Invalid
WorldTree	Premise : A shiny aluminum screen can be placed on the windshield of a parked car. Hypothesis : The screen helps to keep the car cool because it reflects the sunlight.	if an object; a substance absorbs solar energy then that object; that substance will increase in temperature. if an object; something reflects light, then that object; that something will not absorb solar energy. A shiny aluminum screen reflects light, keeping cool means not increasing temperature.	5	Invalid
WorldTree	Premise : A shiny aluminum screen can be placed on the windshield of a parked car. Hypothesis : The screen helps to keep the car cool because it reflects the sunlight.	if an object; a substance absorbs solar energy then that object; that substance will increase in temperature. if an object; something reflects light, then that object; that something will not absorb solar energy. A shiny aluminum screen reflects sunlight. keeping cool means not in- creasing temperature.	6	Invalid

Table 10: An example of an explanation in WorldTree that does not refine within 10 iterations using Explanation-Refiner

Dataset	Sentences	Explanation	Iteration	Validity
WorldTree	Premise : A shiny aluminum screen can be placed on the windshield of a parked car. Hypothesis : The screen helps to keep the car cool because it reflects the sunlight.	If a shiny aluminum screen absorbs solar energy then that shiny aluminum screen will increase in temperature. If a shiny aluminum screen reflects light, then that shiny aluminum screen will not absorb solar energy. A shiny aluminum screen reflects sunlight. Keeping cool means not in- creasing temperature.	7	Invalid
WorldTree	Premise : A shiny aluminum screen can be placed on the windshield of a parked car. Hypothesis : The screen helps to keep the car cool because it reflects the sunlight.	If a shiny aluminum screen absorbs solar energy then that shiny aluminum screen will increase in temperature. If a shiny aluminum screen re- flects sunlight, then that shiny aluminum screen will not absorb solar energy. A shiny aluminum screen reflects sunlight. Keeping cool means not increasing temperature.	8	Invalid
WorldTree	Premise : A shiny aluminum screen can be placed on the windshield of a parked car. Hypothesis : The screen helps to keep the car cool because it reflects the sunlight.	If a shiny aluminum screen absorbs solar energy then that shiny aluminum screen will increase in temperature. A shiny aluminum screen that reflects sunlight does not absorb solar energy. A shiny aluminum screen reflects sunlight. Keep- ing cool means not increasing temperature.	9	Invalid
WorldTree	Premise: A shiny aluminum screen can be placed on the windshield of a parked car. Hypothesis: The screen helps to keep the car cool because it reflects the sunlight.	If a shiny aluminum screen absorbs solar energy then that shiny aluminum screen will increase in temperature. A shiny aluminum screen that reflects sunlight does not absorb any energy. A shiny aluminum screen reflects sunlight. Keep- ing cool means not increasing temperature.	10	Invalid

Table 11: An example of an explanation in WorldTree that does not refine within 10 iterations using Explanation-Refiner

```
theory question_45_0
 imports Main
begin
typedecl entity typedecl event
 consts
     Light :: "entity \Rightarrow bool"
 (* Explanation 1: reflecting light; sound is the opposite of absorbing light; sound. *)
axiomatization where
explanation_1: "\forall x \ y \ e1 \ e2. Light x \land Sound y \land Reflecting e1 \land Agent e1 x \rightarrow \negAbsorbing e2 \land Agent e2 y"
 (* Explanation 2: if an object; a substance absorbs solar energy then that object; that substance will increase in
temperature. *)
axiomatization where
    explanation_2: "∀x y e1 e2. Object x ∧ SolarEnergy y ∧ Absorbs e1 ∧ Agent e1 x ∧ Patient e1 y →
IncreaseInTemperature e2 ∧ Agent e2 x"
 (* Explanation 3: if an object; something is in the sunlight then that object; that something will absorb solar
energy. *)
axiomatization where
                                                        "\forall x y e1 e2. Object x \land Sunlight y \land IsIn e1 \land Agent e1 x \land Patient e1 y \rightarrow Absorb e2 \land Agent e2
           explanation_3:
 x \wedge Patient e2 y"
 (* Explanation 4: shiny things; objects reflect light. *)
axiomatization where
explanation_4: "∀x y e. ShinyThings x ∧ Light y ∧ Reflect e ∧ Agent e x ∧ Patient e y"
 (* Explanation 5: keeping cool means not increasing temperature. *)
axiomatization where
           explanation_5: "\forall x e1 e2. Object x \land KeepingCool e1 \land Agent e1 x \rightarrow \negIncreaseInTemperature e2 \land Agent e2 x"
(* Explanation 6: a car is a kind of object. *) axiomatization where explanation_6: "\forall x. Car x \rightarrow 0bject x"
(* Premise: a shiny aluminum screen can be placed on the windshield of a parked car. *)
assumes asm: "ShinyAluminumScreen x \land Windshield y \land ParkedCar z \land CanBePlaced e \land Agent e x \land Patient e y \land Location e z"
 (* Hypothesis: The screen helps to keep the car cool because it reflects the sunlight. *)
shows "\exists x \ y \ z \ e1 \ e2 \ e3. Screen x \ \wedge \ Car \ y \ \wedge \ Sunlight \ z \ \wedge \ Reflects \ e1 \ \wedge \ Agent \ e1 \ x \ \wedge \ Patient \ e1 \ x \ \wedge \ e1 \ e1 \ x \ \wedge \ e1 \ x \ \to \ e1 \ e1 \ e1 \ e1 \ x \ \to \ e1 \ e1 \ x \ \to \ e1 \ \to \ e1 \ e1 \ x \ \to \ e1 \ 
proof -
      from asm have "Object z" using explanation_6 by blast
     then have "Absorb e ^ Agent e z ^ Patient e y" using explanation_3 by blast
then have "-IncreaseInTemperature e ^ Agent e z" using explanation_2 by blast
then have "KeepingCool e ^ Agent e z" using explanation_5 by blast
have "Reflect e ^ Agent e x ^ Patient e y" using explanation_4 by blast
show ?thesis using asm `Object z` `Absorb e ^ Agent e z ^ Patient e y` `¬IncreaseInTemperature e ^ Agent e z`
  `KeepingCool e \land Agent e z`
                                                                                 `Reflect e \land Agent e x \land Patient e y` by blast
aed
 end
```

Figure 53: The Isabelle theory code for table 10 iteration 0

```
theory question_45_1
imports Main
beain
typedecl entity
typedecl event
consts
    Object :: "entity ⇒ bool"
   Object :: "entity ⇒ bool"
SolarEnergy :: "entity ⇒ bool"
Absorbs :: "event ⇒ bool"
IncreaseInTemperature :: "event ⇒ bool"
Agent :: "event ⇒ entity ⇒ bool"
Patient :: "event ⇒ entity ⇒ bool"
Sunlight :: "entity ⇒ bool"
IsIn :: "event ⇒ bool"
Absorb :: "event ⇒ bool"
   ShinyThings :: "entity ⇒ bool"
Light :: "entity ⇒ bool"
Reflect :: "event ⇒ bool"
   KeepingCool :: "entity \Rightarrow bool"
ParkedCar :: "entity \Rightarrow bool"
Screen :: "entity \Rightarrow bool"
 (* Explanation 1: if an object; a substance absorbs solar energy then that object; that substance will increase in
temperature. *)
axiomatization where
explanation micro with y = 1 e2. Object x \wedge SolarEnergy y \wedge Absorbs e1 \wedge Agent e1 x \wedge Patient e1 y \rightarrow IncreaseInTemperature e2 \wedge Agent e2 x"
(* Explanation 2: if an object; something is in the sunlight then that object; that something will absorb solar
energy. *)
axiomatization where
explanation_2: "\forall x \ y \ z \ e1 \ e2. Object x \land Sunlight y \land IsIn e1 \land Agent e1 x \land Patient e1 y \rightarrow Absorb e2 \land Agent
e2 x ^ Patient e2 y"
 (* Explanation 3: shiny things; objects reflect light. *)
axiomatization where
explanation_3: "∀x y e. ShinyThings x ∧ Light y ∧ Reflect e ∧ Agent e x ∧ Patient e y"
(* Explanation 4: keeping cool means not increasing temperature. *)
axiomatization where
       explanation_4: "\forall x e. KeepingCool x \rightarrow \negIncreaseInTemperature e \land Agent e x"
 (* Explanation 5: a parked car is a kind of object. *)
axiomatization where
explanation_5: "\forall x. ParkedCar x \rightarrow Object x"
(* Premise: a shiny aluminum screen can be placed on the windshield of a parked car. *)
assumes asm: "ShinyAluminumScreen x \land Windshield y \land ParkedCar z \land CanBePlaced e \land Agent e x \land Patient e y \land Location e z"
(* Hypothesis: The screen helps to keep the car cool because it reflects the sunlight. *)
shows "\exists x \ y \ z \ e1 \ e2 \ e3. Screen x \land Car y \land Sunlight z \land Reflects e1 \land Agent e1 x \land Patient e1 z \land Helps e2 \land Agent
e2 x ^ Patient e2 y ^ KeepCool e3 ^ Agent e3 x ^ Patient e3 y"
proof -
trom asm have "Object z" using explanation_5 by blast
then have "Absorb e ^ Agent e z ^ Patient e y" using explanation_2 by blast
then have "-IncreaseInTemperature e ^ Agent e z" using explanation_1 explanation_4 by blast
then have "Reflect e ^ Agent e z ^ Patient e y" using explanation_3 by blast
then have "Helps e2 ^ Agent e2 x ^ Patient e2 y" by simp
then have "KeepCool e3 ^ Agent e3 x ^ Patient e3 y" using explanation_4 by blast
show ?thesis using asm `Object z` `Absorb e ^ Agent e z ^ Patient e y` `-IncreaseInTemperature e ^ Agent e z`
`Reflect e ^ Agent e x ^ Patient e y` `Helps e2 ^ Agent e2 x ^ Patient e2 y` `KeepCool e3 ^ Agent e3 x ^ Patient e3
y` by blast
aed
qed
end
```

Figure 54: The Isabelle theory code for table 10 iteration 1

```
imports Main
begin
 typedecl entity
 typedecl event
 consts
      Solution S
      Absorbs :: "event \Rightarrow bool"
Agent :: "event \Rightarrow entity \Rightarrow bool"
Patient :: "event \Rightarrow entity \Rightarrow bool"
IncreaseInTemperature :: "event \Rightarrow bool"
      Sunlight :: "entity ⇒ bool"
Light :: "entity ⇒ bool"
      Reflect :: "event ⇒ bool"
In :: "entity ⇒ entity ⇒ bool"
AbsorbSolarEnergy :: "event ⇒ bool"
      ShinyThings :: "entity \Rightarrow bool"
KeepingCool :: "entity \Rightarrow bool"
ParkedCar :: "entity \Rightarrow bool"
 (* Explanation 1: if an object; a substance absorbs solar energy then that object; that substance will increase in temperature. *)
axiomatization where
explanation_1: "\forall x \ y \ e1 \ e2. Object x \land SolarEnergy y \land Absorbs e1 \land Agent e1 x \land Patient e1 y \rightarrow IncreaseInTemperature e2 \land Agent e2 x"
 (* Explanation 2: if an object; something is in the sunlight and it does not reflect light, then that object; that
axiomatization where
explanation_2: "∀x y z e1 e2. Object x ∧ Sunlight y ∧ Light z ∧ ¬Reflect e1 ∧ Agent e1 x ∧ Patient e1 z ∧ In x
y \rightarrow AbsorbSolarEnergy e2 \land Agent e2 x
 (* Explanation 3: shiny things; objects reflect light. *)
axiomatization where
explanation_3: "∀x y e. ShinyThings x ∧ Light y ∧ Reflect e ∧ Agent e x ∧ Patient e y"
 (* Explanation 4: keeping cool means not increasing temperature. *)
axiomatization where
explanation_4: " \forall x \ e. KeepingCool x \rightarrow \neg IncreaseInTemperature e <math display="inline">\land Agent e x"
 (* Explanation 5: a parked car is a kind of object. *)
axiomatization where explanation_5: "\forall x. ParkedCar x \rightarrow Object x"
 (* Explanation 6: A shiny aluminum screen is a kind of shiny object. *)
axiomatization where
explanation_6: "\forall x. ShinyAluminumScreen x \rightarrow ShinyObject x"
 theorem hypothesis:
(* Premise: a shiny aluminum screen can be placed on the windshield of a parked car. *)
assumes asm: "ShinyAluminumScreen x ∧ Windshield y ∧ ParkedCar y ∧ Placed e ∧ Agent e x ∧ Patient e y"
(* Hypothesis: The screen helps to keep the car cool because it reflects the sunlight. *)
shows "∃x y z e1 e2 e3. Screen x ∧ Car y ∧ Sunlight z ∧ Helps e1 ∧ Agent e1 x ∧ Patient e1 y ∧ Keep e2 ∧ Agent e2 x
∧ Patient e2 y ∧ Reflects e3 ∧ Agent e3 x ∧ Patient e3 z "

proof -
    roor -
from asm have "ShinyObject x" using explanation_6 by simp
then obtain e1 where e1: "Reflect e1 ^ Agent e1 x ^ Patient e1 y" using explanation_3 by blast
then have "-AbsorbSolarEnergy e2 ^ Agent e2 x" using explanation_2 by blast
then have "-IncreaseInTemperature e3 ^ Agent e3 x" using explanation_1 by blast
then have "KeepingCool x" using explanation_4 by blast
have conclusion: "Reflect e1 ^ Agent e1 x ^ Patient e1 y" using e1 by simp
show 2thesis using asm conclusion `KeepingCool x` by hast
      show ?thesis using asm conclusion `KeepingCool x` by blast
qed
end
```

theory question 45 2

Figure 55: The Isabelle theory code for table 10 iteration 2

```
imports Main
begin
typedecl entity
typedecl event
consts
   object :: "entity ⇒ bool"
SolarEnergy :: "entity ⇒ bool"
Absorbs :: "event ⇒ bool"
   Absorbs :: "event ⇒ bool"
Agent :: "event ⇒ entity ⇒ bool"
   Patient :: "event \Rightarrow entity \Rightarrow bool"
Increase :: "event \Rightarrow bool"
  Increase :: "event ⇒ bool"
Temperature :: "event ⇒ bool"
Sunlight :: "entity ⇒ bool"
Light :: "entity ⇒ bool"
Is :: "event ⇒ entity ⇒ entity ⇒ bool"
Reflects :: "event ⇒ bool"
Absorb :: "event ⇒ entity ⇒ entity ⇒ bool"
ShinyThings :: "entity ⇒ bool"
Reflect :: "event ⇒ bool"
(* Explanation 1: if an object; a substance absorbs solar energy then that object; that substance will increase in temperature. *)
temperature.
axiomatization where
explanation_1: "\forall x \ y \ e1 \ e2. Object x \land SolarEnergy y \land Absorbs e1 \land Agent e1 x \land Patient e1 y \rightarrow Increase e2 \land
Agent e2 x ^ Temperature e2'
(* Explanation 2: if an object; something is in the sunlight and it reflects light, then that object; that something will not absorb solar energy. *)
something will not absorb solar energy.
axiomatization where
explanation_2: "∀x y z e1 e2 e3. Object x ∧ Sunlight y ∧ Light z ∧ Is e1 x y ∧ Reflects e2 ∧ Agent e2 x ∧
Patient e2 z \rightarrow ¬Absorb e3 x y"
   * Explanation 3: shiny things; objects reflect light. *)
axiomatization where
explanation_3: "\forall x \ y \ e. \ ShinyThings \ x \ A \ Light \ y \rightarrow \ Reflect \ e \ A \ Agent \ e \ x \ A \ Patient \ e \ y"
(* Explanation 4: keeping cool means not increasing temperature. *)
axiomatization where explanation_4: "\forall x e. KeepingCool x \rightarrow \negIncrease e \land Temperature e"
(* Explanation 5: A shiny aluminum screen is a kind of shiny object. *)
axiomatization where
explanation_5: "\forall x. ShinyAluminumScreen x \rightarrow ShinyObject x"
theorem hypothesis:
(* Premise: a shiny aluminum screen can be placed on the windshield of a parked car. *)
assumes asm: "ShinyAluminumScreen x \wedge Windshield y \wedge ParkedCar z \wedge Placed e \wedge Agent e x \wedge Patient e y \wedge Location e
(* Hypothesis: The screen helps to keep the car cool because it reflects the sunlight. *)
shows "∃x y z e1 e2 e3. Screen x ∧ Car y ∧ Sunlight z ∧ Helps e1 ∧ Agent e1 x ∧ Patient e1 y ∧ Keep e2 ∧ Agent e2 x
∧ Patient e2 y ∧ Reflects e3 ∧ Agent e3 x ∧ Patient e3 z "
proof -
    from asm have "ShinyObject x" using explanation_5 by simp
   from asm have "ShinyObject x" using explanation_5 by simp
then obtain e1 where e1: "Reflect e1 ^ Agent e1 x ^ Patient e1 y" using explanation_3 by blast
then have "-Absorb e3 x y" using explanation_2 by blast
then have "-Increase e2 ^ Temperature e2" using explanation_1 by blast
then have "KeepingCool x" using explanation_4 by blast
have conclusion: "Reflect e1 ^ Agent e1 x ^ Patient e1 y" using e1 by simp
   show ?thesis using asm conclusion `KeepingCool x` by blast
qed
end
```

theory question 45 3

Figure 56: The Isabelle theory code for table 10 iteration 3

```
imports Main
begin
typedecl entity
typedecl event
consts
   object :: "entity ⇒ bool"
SolarEnergy :: "entity ⇒ bool"
Absorbs :: "event ⇒ bool"
   Absorbs :: "event ⇒ bool"
Agent :: "event ⇒ entity ⇒ bool"
   Patient :: "event ⇒ entity ⇒ bool"
Increase :: "event ⇒ bool"
   Increase :: event ⇒ bool
Temperature :: "entity ⇒ bool"
Sunlight :: "entity ⇒ bool"
Light :: "entity ⇒ bool"
Is :: "event ⇒ entity ⇒ entity ⇒ bool"
Reflects :: "event ⇒ bool"
   ShinyAluminumScreen :: "entity ⇒ bool"
Cool :: "entity ⇒ bool"
ShinyObject :: "entity ⇒ bool"
Screen :: "entity ⇒ bool"
Car :: "entity ⇒ bool"
(* Explanation 1: if an object; a substance absorbs solar energy then that object; that substance will increase in temperature. *) axiomatization where
      explanation_1: "\forall x \ y \ e1 \ e2. Object x \land SolarEnergy y \land Absorbs e1 \land Agent e1 x \land Patient e1 y \rightarrow Increase e2 \land
Agent e2 x ^ Temperature x"
(* Explanation 2: if an object; something is in the sunlight and it reflects light, then that object; that something will not absorb solar energy. *)
axiomatization where
explanation_2: "∀x y z e1 e2. Object x ∧ Sunlight y ∧ Light z ∧ Is e1 x y ∧ Reflects e1 ∧ Agent e1 x ∧ Patient
e1 z \rightarrow ¬Absorbs e2 \land Agent e2 x \land SolarEnergy y
(* Explanation 3: A shiny aluminum screen reflects light. *)
axiomatization where
       explanation_3: "\forall x \ y \ e. ShinyAluminumScreen x \land Light y \land Reflects e \land Agent e x \land Patient e y"
(* Explanation 4: keeping cool means not increasing temperature. *)
axiomatization where explanation_4: " \forall x e. Cool x \rightarrow \neg Increase e \wedge Temperature x"
(* Explanation 5: A shiny aluminum screen is a kind of shiny object. *)
axiomatization where
       explanation_5: "\forall x. ShinyAluminumScreen x \rightarrow ShinyObject x"
theorem hypothesis:
(* Premise: a shiny aluminum screen can be placed on the windshield of a parked car. *)
assumes asm: "ShinyAluminumScreen x \wedge Windshield y \wedge ParkedCar z \wedge Placed e \wedge Agent e x \wedge Patient e y \wedge Location e
(* Hypothesis: The screen helps to keep the car cool because it reflects the sunlight. *)
shows "\exists x \ y \ z \ e1 \ e2. Screen x \ \land \ Car \ y \ \land \ Sunlight \ z \ \land \ Reflects \ e1 \ \land \ Agent \ e1 \ x \ \land \ Patient \ e1 \ z \ \land \ Helps \ e2 \ \land \ Agent \ e2 \ x \ \land \ Patient \ e2 \ y \ \land \ Cool \ y"
shows
proof -
   from asm have "ShinyAluminumScreen x" by simp
   then have "Reflects e \land Agent e x \land Patient e y" using explanation_3 by blast
then have "-Absorbs <math>e \land Agent e x \land SolarEnergy y" using explanation_2 by blast
then have "-Increase <math>e \land Temperature x" using explanation_1 by blast
then have "Cool x" using explanation_4 by blast
show ?thesis using asm `Cool x` `Reflects e \land Agent e x \land Patient e y` by blast
ged
end
```

theory question 45 4

Figure 57: The Isabelle theory code for table 10 iteration 4

theory question 45 5 imports Main begin typedecl entity typedecl event consts Solution S Solartnergy :: "entity ⇒ pool Absorbs :: "event ⇒ bool" Agent :: "event ⇒ entity ⇒ bool" Patient :: "event ⇒ entity ⇒ bool" IncreaseInTemperature :: "event ⇒ bool" Light :: "entity ⇒ bool" Reflects :: "event ⇒ bool" Reflects :: "event ⇒ bool" ShinyAluminumScreen :: "entity ⇒ bool" Cool :: "entity ⇒ bool" Screen :: "entity ⇒ bool" Car :: "entity ⇒ bool" Sunlight :: "entity ⇒ bool" Helps :: "event ⇒ bool" Windshield :: "entity ⇒ bool" ParkedCar :: "entity ⇒ bool" Placed :: "event ⇒ bool" Location :: "event ⇒ entity ⇒ bool" (* Explanation 1: if an object; a substance absorbs solar energy then that object; that substance will increase in temperature. *) axiomatization where explanation_1: " $\forall x \ y \ e1 \ e2$. Object x \land SolarEnergy y \land Absorbs e1 \land Agent e1 x \land Patient e1 y \rightarrow IncreaseInTemperature e2 ^ Agent e2 x" (* Explanation 2: if an object; something reflects light, then that object; that something will not absorb solar energy. *)
axiomatization where explanation_2: " $\forall x \ y \ z \ e1 \ e2$. Object x \land Light y \land SolarEnergy z \land Reflects e1 \land Agent e1 x \land Patient e1 y \rightarrow ¬Absorbs e2 \land Agent e2 $\stackrel{~}{x}$ \land Patient e2 $\stackrel{~}{z}$ " (* Explanation 3: A shiny aluminum screen reflects light. *) axiomatization where explanation_3: "∃x y e. ShinyAluminumScreen x ∧ Light y ∧ Reflects e ∧ Agent e x ∧ Patient e y" (* Explanation 4: keeping cool means not increasing temperature. *) axiomatization where explanation_4: "∀x e. Cool x ↔ ¬IncreaseInTemperature e ∧ Agent e x" theorem hypothesis: (* Premise: a shiny aluminum screen can be placed on the windshield of a parked car. *) assumes asm: "ShinyAluminumScreen x \wedge Windshield y \wedge ParkedCar z \wedge Placed e \wedge Agent e x \wedge Patient e y \wedge Location e (* Hypothesis: The screen helps to keep the car cool because it reflects the sunlight. *) shows "∃x y z e1 e2. Screen x ∧ Car y ∧ Sunlight z ∧ Helps e1 ∧ Agent e1 x ∧ Patient e1 ý ∧ Cool y ∧ Reflects e2 ∧ Agent e2 x \land Patient e2 z proof -**The set of the set o** then have "Cool x" using explanation_4 by blast have conclusion: "Reflects e \land Agent e x \land Patient e y" using e by simp show ?thesis using asm conclusion `Cool x` by blast qed end

Figure 58: The Isabelle theory code for table 10 iteration 5

```
theory question 45 6
 imports Main
begin
 typedecl entity
 typedecl event
 consts
       Solution S
       Absorbs :: "event ⇒ bool"
Agent :: "event ⇒ entity ⇒ bool"
       Patient :: "event \Rightarrow entity \Rightarrow bool"
Increase :: "event \Rightarrow bool"
     Increase :: "event ⇒ bool"
Temperature :: "entity ⇒ bool"
Light :: "entity ⇒ bool"
Reflects :: "event ⇒ bool"
ShinyAluminumScreen :: "entity ⇒ bool"
Soulight :: "entity ⇒ bool"
Cool :: "entity ⇒ bool"
Car :: "entity ⇒ bool"
Helps :: "event ⇒ bool"
Keep :: "event ⇒ bool"
Windshield :: "entity ⇒ bool"
ParkedCar :: "entity ⇒ bool"
Placed :: "event ⇒ bool"
Location :: "event ⇒ entity ⇒ bool"
       Location :: "event \Rightarrow entity \Rightarrow bool"
 (* Explanation 1: if an object; a substance absorbs solar energy then that object; that substance will increase in
 temperature. *)
axiomatization where
explanation_1: "\forall x \ y \ e1 \ e2. Object x \land SolarEnergy y \land Absorbs e1 \land Agent e1 x \land Patient e1 y \rightarrow Increase e2 \land Agent e2 x \land Temperature x"
 (* Explanation 2: if an object; something reflects light, then that object; that something will not absorb solar
 energy. *)
axiomatization where
explanation_2: "\forall x \ y \ z \ e1 \ e2. Object x \land Light y \land SolarEnergy z \land Reflects e1 \land Agent e1 x \land Patient e1 y \rightarrow
\negAbsorbs e2 \land Agent e2 x \land Patient e2 z"
 (* Explanation 3: A shiny aluminum screen reflects sunlight. *)
axiomatization where
explanation_3: "\exists x \ y \ e. ShinyAluminumScreen x \land Sunlight y \land Reflects e \land Agent e x \land Patient e y"
 (* Explanation 4: keeping cool means not increasing temperature. *)
axiomatization where explanation_4: "\forall x e. Cool x \leftrightarrow \negIncrease e \land Temperature x"
 theorem hypothesis:
(* Premise: a shiny aluminum screen can be placed on the windshield of a parked car. *)
assumes asm: "ShinyAluminumScreen x \wedge Windshield y \wedge ParkedCar z \wedge Placed e \wedge Agent e x \wedge Patient e y \wedge Location e
z"
(* Hypothesis: The screen helps to keep the car cool because it reflects the sunlight. *)
shows "\exists x \ y \ z \ e1 \ e2 \ e3. Screen x \ \wedge \ Car \ y \ \wedge \ Sunlight \ z \ \wedge \ Reflects \ e1 \ \wedge \ Agent \ e1 \ x \ \wedge \ Patient \ e1 \ x \ \wedge \ Patient \ e1 \ x \ \wedge \ Patient \ e2 \ x \ \wedge \ Patient \ e3 \ x \ \wedge \ Patient \ e3 \ y \ \wedge \ Cool \ y"
from asm have "ShinyAluminumScreen x" by simp
then obtain e1 where e1: "Reflects e1 ^ Agent e1 x ^ Patient e1 y" using explanation_3 by blast
then have "-Absorbs e2 ^ Agent e2 x ^ Patient e2 z" using explanation_2 by blast
then have "-Increase e2 ^ Temperature x" using explanation_1 by blast
then have "Cool x" using explanation_4 by blast
have conclusion: "Reflects e1 ^ Agent e1 x ^ Patient e1 y ^ Helps e2 ^ Agent e2 x ^ Patient e2 y ^ Keep e3 ^
Agent e3 x ^ Patient e3 y ^ Cool y" using e1 cool x' by simp
show 2theris using acre.
       show ?thesis using asm conclusion by blast
qed
 end
```

Figure 59: The Isabelle theory code for table 10 iteration 6

```
theory question 45 7
imports Main
begin
typedecl entity
typedecl event
consts
    ShinyAluminumScreen :: "entity ⇒ bool"
SolarEnergy :: "entity ⇒ bool"
Absorbs :: "event ⇒ bool"
   SolarEnergy :: "entity ⇒ bool"

Absorbs :: "event ⇒ bool"

Agent :: "event ⇒ entity ⇒ bool"

Patient :: "event ⇒ entity ⇒ bool"

IncreaseInTemperature :: "event ⇒ bool"

Light :: "entity ⇒ bool"

Reflects :: "event ⇒ bool"

Sunlight :: "entity ⇒ bool"

Cool :: "entity ⇒ bool"

Means :: "event ⇒ bool"

IncreasinaTemperature :: "event ⇒ bool"
    IncreasingTemperature :: "event ⇒ bool"
Screen :: "entity ⇒ bool"
Car :: "entity ⇒ bool"
   Car :: "entity ⇒ bool"
Helps :: "event ⇒ bool"
Keep :: "event ⇒ bool"
Windshield :: "entity ⇒ bool"
ParkedCar :: "entity ⇒ bool"
Placed :: "event ⇒ bool"
Location :: "event ⇒ entity ⇒ bool"
(* Explanation 1: If a shiny aluminum screen absorbs solar energy then that shiny aluminum screen will increase in
temperature. *)
axiomatization where
explanation_1: "\forall x \ y \ e1 \ e2. ShinyAluminumScreen x \land SolarEnergy y \land Absorbs e1 \land Agent e1 x \land Patient e1 y \rightarrow IncreaseInTemperature e2 \land Agent e2 x"
(* Explanation 2: If a shiny aluminum screen reflects light, then that shiny aluminum screen will not absorb solar
energy. *)
axiomatization where
explanation_2: "\forall x \ y \ z \ e1 \ e2. ShinyAluminumScreen x \land Light \ y \land SolarEnergy \ z \land Reflects \ e1 \land Agent \ e1 \ x \land Patient \ e1 \ y \rightarrow \neg(Absorbs \ e2 \land Agent \ e2 \ x \land Patient \ e2 \ z)"
(* Explanation 3: A shiny aluminum screen reflects sunlight. *)
axiomatization where
explanation_3: "∀x y e. ShinyAluminumScreen x ∧ Sunlight y ∧ Reflects e ∧ Agent e x ∧ Patient e y"
(* Explanation 4: Keeping cool means not increasing temperature. *)
axiomatization where
explanation_4: "\forall x e1 e2. Cool x \rightarrow (Means e1 \land Agent e1 x \land ¬IncreasingTemperature e2)"
theorem hypothesis:
(* Premise: a shiny aluminum screen can be placed on the windshield of a parked car. *)
assumes asm: "ShinyAluminumScreen x \wedge Windshield y \wedge ParkedCar z \wedge Placed e \wedge Agent e x \wedge Patient e y \wedge Location e
2 (* Hypothesis: The screen helps to keep the car cool because it reflects the sunlight. *)
shows "∃x y z e1 e2 e3. Screen x ∧ Car y ∧ Sunlight z ∧ Helps e1 ∧ Agent e1 x ∧ Patient e1 y ∧ Keep e2 ∧ Agent e2 x ∧ Patient e2 y ∧ Reflects e3 ∧ Agent e3 x ∧ Patient e3 z "
proof -
proor -
from asm have "ShinyAluminumScreen x" by simp
then obtain e1 where e1: "Reflects e1 ^ Agent e1 x ^ Patient e1 y" using explanation_3 by blast
then have "-(Absorbs e2 ^ Agent e2 x ^ Patient e2 z)" using explanation_2 by blast
then have "-IncreaseInTemperature e2 ^ Agent e2 x" using explanation_1 by blast
then have "Cool x" using explanation_4 by blast
have conclusion: "Helps e1 ^ Agent e1 x ^ Patient e1 y ^ Keep e2 ^ Agent e2 x ^ Patient e3 x ^ Patient e3 z" using e1 by simp
show ?thesis using asm conclusion `Cool x` by blast
aed
qed
end
```

Figure 60: The Isabelle theory code for table 11 iteration 7

```
theory question 45 8
imports Main
begin
typedecl entity
typedecl event
consts
    ShinyAluminumScreen :: "entity \Rightarrow bool"
SolarEnergy :: "entity \Rightarrow bool"
Absorbs :: "event \Rightarrow bool"
   Absorbs :: "event \Rightarrow bool"
Agent :: "event \Rightarrow entity \Rightarrow bool"
Patient :: "event \Rightarrow entity \Rightarrow bool"
IncreaseInTemperature :: "event \Rightarrow bool"
  IncreaseInTemperature :: "event \Rightarrow bool"

Reflects :: "entity \Rightarrow bool"

Cool :: "entity \Rightarrow bool"

Means :: "event \Rightarrow bool"

Screen :: "entity \Rightarrow bool"

Car :: "entity \Rightarrow bool"

Helps :: "event \Rightarrow bool"

Windshield :: "entity \Rightarrow bool"

ParkedCar :: "entity \Rightarrow bool"

Placed :: "event \Rightarrow bool"

Location :: "event \Rightarrow entity \Rightarrow bool"
(* Explanation 1: If a shiny aluminum screen absorbs solar energy then that shiny aluminum screen will increase in
temperature. *)
axiomatization where
       explanation_1: "\forall x \ y \ e1 \ e2. ShinyAluminumScreen x \land SolarEnergy y \land Absorbs e1 \land Agent e1 x \land Patient e1 y \rightarrow
IncreaseInTemperature e2 ^ Agent e2 x'
(* Explanation 2: If a shiny aluminum screen reflects sunlight, then that shiny aluminum screen will not absorb solar energy. *)
axiomatization where
       explanation_2: "∀x y z e1 e2. ShinyAluminumScreen x ∧ Sunlight y ∧ SolarEnergy z ∧ Reflects e1 ∧ Agent e1 x ∧
Patient e1 y \rightarrow ¬(Absorbs e2 \land Agent e2 x \land Patient e2 z)'
(* Explanation 3: A shiny aluminum screen reflects sunlight. *)
axiomatization where
explanation_3: "∀x y e. ShinyAluminumScreen x ∧ Sunlight y ∧ Reflects e ∧ Agent e x ∧ Patient e y"
(* Explanation 4: Keeping cool means not increasing temperature. *)
axiomatization where
explanation_4: "\forall x e1 e2. Cool x \land Means e1 \land Agent e1 x \rightarrow \negIncreaseInTemperature e2"
theorem hypothesis:
(* Premise: a shiny aluminum screen can be placed on the windshield of a parked car. *)
assumes asm: "ShinyAluminumScreen x \wedge Windshield y \wedge ParkedCar z \wedge Placed e \wedge Agent e x \wedge Patient e y \wedge Location e
(* Hypothesis: The screen helps to keep the car cool because it reflects the sunlight. *)
shows "∃x y z el e2 e3. Screen x ∧ Car y ∧ Sunlight z ∧ Helps e1 ∧ Agent e1 x ∧ Patient e1 y ∧ Keep e2 ∧ Agent e2 x ∧ Patient e2 y ∧ Reflects e3 ∧ Agent e3 x ∧ Patient e3 z "
proof -
   from asm have "ShinyAluminumScreen x" by simp
then have "= Reflects e \land Agent e x \land Patient e y" using explanation_3 by blast
then have "= (Absorbs e \land Agent e x \land Patient e y)" using explanation_2 by blast
then have "= IncreaseInTemperature e" using explanation_1 by blast
then have "Cool x" using explanation_4 by blast
   then have "Helps e \land Agent e x \land Patient e y" by simp
then have "Keep e \land Agent e x \land Patient e y" by simp
show ?thesis using asm `Helps e \land Agent e x \land Patient e y` `Keep e \land Agent e x \land Patient e y` `Reflects e \land Agent
    x \land Patient e y` by blast
ged
end
```

Figure 61: The Isabelle theory code for table 11 iteration 8

```
theory question 45 9
imports Main
begin
typedecl entity
typedecl event
consts
    ShinyAluminumScreen :: "entity \Rightarrow bool"
SolarEnergy :: "entity \Rightarrow bool"
Absorbs :: "event \Rightarrow bool"
    Absorbs :: "event \Rightarrow bool"
Agent :: "event \Rightarrow entity \Rightarrow bool"
Patient :: "event \Rightarrow entity \Rightarrow bool"
IncreaseInTemperature :: "event \Rightarrow bool"
   IncreaseInTemperature :: "event ⇒ boo
Sunlight :: "entity ⇒ bool"
Reflects :: "event ⇒ bool"
Cool :: "entity ⇒ bool"
Means :: "event ⇒ bool"
Screen :: "entity ⇒ bool"
Car :: "entity ⇒ bool"
Helps :: "event ⇒ bool"
Keep :: "event ⇒ bool"
Windshield :: "entity ⇒ bool"
ParkedCar :: "entity ⇒ bool"
Placed :: "event ⇒ bool"
Location :: "event ⇒ entity ⇒ bool"
(* Explanation 1: If a shiny aluminum screen absorbs solar energy then that shiny aluminum screen will increase in
temperature. *)
axiomatization where
explanation_1: "\forall x \ y \ e1 \ e2. ShinyAluminumScreen x \land SolarEnergy y \land Absorbs e1 \land Agent e1 x \land Patient e1 y \rightarrow IncreaseInTemperature e2 \land Agent e2 x"
 (* Explanation 2: A shiny aluminum screen that reflects sunlight does not absorb solar energy. *)
axiomatization where
explanation_2: "\forall x \ y \ z \ e1. ShinyAluminumScreen x \land Sunlight y \land SolarEnergy z \land Reflects e1 \land Agent e1 \ x \land Patient e1 \ y \rightarrow \neg(\exists e2. Absorbs e2 \land Agent e2 \ x \land Patient e2 \ z)"
(* Explanation 3: A shiny aluminum screen reflects sunlight. *)
axiomatization where
         explanation_3: "\forall x y e. ShinyAluminumScreen x \land Sunlight y \land Reflects e \land Agent e x \land Patient e y"
(* Explanation 4: Keeping cool means not increasing temperature. *)
axiomatization where
explanation_4: "\forall x \ e. \ Cool \ x \ \wedge \ Means \ e \ \wedge \ Agent \ e \ x \ \rightarrow \neg(\exists e2. \ IncreaseInTemperature \ e2 \ \wedge \ Agent \ e2 \ x)"
theorem hypothesis:
(* Premise: a shiny aluminum screen can be placed on the windshield of a parked car. *)
assumes asm: "ShinyAluminumScreen x \wedge Windshield y \wedge ParkedCar z \wedge Placed e \wedge Agent e x \wedge Patient e y \wedge Location e
2
(* Hypothesis: The screen helps to keep the car cool because it reflects the sunlight. *)
shows "∃x y z e1 e2 e3. Screen x ∧ Car y ∧ Sunlight z ∧ Helps e1 ∧ Agent e1 x ∧ Patient e1 y ∧ Keep e2 ∧ Agent e2 x
∧ Patient e2 y ∧ Reflects e3 ∧ Agent e3 x ∧ Patient e3 z "
proof -
    root -
from asm have "ShinyAluminumScreen x" by simp
then have "= Reflects e \land Agent e x \land Patient e y" using explanation_3 by blast
then have "=(\exists e2. Absorbs e2 \land Agent e2 x \land Patient e2 y)" using explanation_2 by blast
then have "=(\exists e2. IncreaseInTemperature e2 \land Agent e2 x)" using explanation_1 by blast
then have "Cool x" using explanation_4 by blast
then have "Welps e \land Agent e x \land Patient e y" by simp
then have "Keep e \land Agent e x \land Patient e y" by simp
show ?thesis using asm `Helps e \land Agent e x \land Patient e y` `Keep e \land Agent e x \land Patient e y` `∃e. Reflects e \land
Agent e x \land Patient e y` by blast
ged
end
```

Figure 62: The Isabelle theory code for table 11 iteration 9

```
theory question_45_10
imports Main
beain
typedecl entity
typedecl event
consts
    ShinyAluminumScreen :: "entity \Rightarrow bool"
    SolarEnergy :: "entity ⇒ bool"
Absorbs :: "entity ⇒ entity ⇒ bool"
  Solartnergy .. entry → tert
Absorbs :: "entity ⇒ entity ⇒ bool"
Agent :: "event ⇒ entity ⇒ bool"
Patient :: "event ⇒ entity ⇒ bool"
IncreaseInTemperature :: "event ⇒ bool"
Sunlight :: "entity ⇒ bool"
Energy :: "entity ⇒ bool"
Poflectc :: "event ⇒ bool"
  Energy :: "entity ⇒ bool"
Reflects :: "event ⇒ bool"
Cool :: "entity ⇒ bool"
Means :: "event ⇒ bool"
Screen :: "entity ⇒ bool"
Car :: "entity ⇒ bool"
Helps :: "event ⇒ bool"
Windshield :: "entity ⇒ bool"
ParkedCar :: "entity ⇒ bool"
Placed :: "event ⇒ bool"
   Location :: "event \Rightarrow entity \Rightarrow bool"
(* Explanation 1: If a shiny aluminum screen absorbs solar energy then that shiny aluminum screen will increase in temperature. *)
axiomatization where
explanation_1: "\forall x y e1 e2. ShinyAluminumScreen x \land SolarEnergy y \land Absorbs x y \land Agent e1 x \land Patient e1 y \rightarrow IncreaseInTemperature e2 \land Agent e2 x"
 (* Explanation 2: A shiny aluminum screen that reflects sunlight does not absorb any energy. *)
explanation_2: "\forall x \ y \ z \ e1. ShinyAluminumScreen x \land Sunlight y \land Energy z \land Reflects e1 \land Agent e1 x \land Patient e1 y \rightarrow \negAbsorbs x z"
axiomatization where
 (* Explanation 3: A shiny aluminum screen reflects sunlight. *)
axiomatization where
explanation_3: "∀x y e. ShinyAluminumScreen x ∧ Sunlight y ∧ Reflects e ∧ Agent e x ∧ Patient e y"
(* Explanation 4: Keeping cool means not increasing temperature. *)
axiomatization where explanation_4: "\forall x e1 e2. Cool x \land Means e1 \land Agent e1 x \rightarrow ¬IncreaseInTemperature e2"
theorem hypothesis:
(* Premise: a shiny aluminum screen can be placed on the windshield of a parked car. *)
assumes asm: "ShinyAluminumScreen x ^ Windshield y ^ ParkedCar z ^ Placed e ^ Agent e x ^ Patient e y ^ Location e
2
(* Hypothesis: The screen helps to keep the car cool because it reflects the sunlight. *)
shows "∃x y z e1 e2 e3. Screen x ∧ Car y ∧ Sunlight z ∧ Helps e1 ∧ Agent e1 x ∧ Patient e1 y ∧ Keep e2 ∧ Agent e2 x
∧ Patient e2 y ∧ Reflects e3 ∧ Agent e3 x ∧ Patient e3 z "
proof -
    from asm have "ShinyAluminumScreen x" by simp
   then obtain el where el: "Reflects el \land Agent el x \land Patient el y" using explanation_3 by blast
then have "¬Absorbs x z" using explanation_2 by blast
then have "¬IncreaseInTemperature e2" using explanation_4 by blast
have conclusion: "Reflects el \land Agent el x \land Patient el y" using el by simp
show ?thesis using asm conclusion `¬IncreaseInTemperature e2` by blast
qed
end
```

Figure 63: The Isabelle theory code for table 11 iteration 10