Re-Thinking Inverse Graphics With Large Language Models

Peter Kulits* kulits@tue.mpg.de

Max Planck Institute for Intelligent Systems, Tübingen, Germany

Haiwen Feng* hfeng@tue.mpg.de

Max Planck Institute for Intelligent Systems, Tübingen, Germany

Weiyang Liu wl396@cam.ac.uk

Max Planck Institute for Intelligent Systems, Tübingen, Germany, University of Cambridge

Victoria Abrevaya *vabrevaya@tue.mpg.de*

Max Planck Institute for Intelligent Systems, Tübingen, Germany

Michael J. Black

black@tue.mpg.de

Max Planck Institute for Intelligent Systems, Tübingen, Germany

Abstract

Inverse graphics – the task of *inverting* an image into physical variables that, when rendered, enable reproduction of the observed scene – is a fundamental challenge in computer vision and graphics. Disentangling an image into its constituent elements, such as the shape, color, and material properties of the objects of the 3D scene that produced it, requires a comprehensive understanding of the environment. This requirement limits the ability of existing carefully engineered approaches to generalize across domains. Inspired by the zero-shot ability of large language models (LLMs) to generalize to novel contexts, we investigate the possibility of leveraging the broad world knowledge encoded in such models in solving inverse-graphics problems. To this end, we propose the Inverse-Graphics Large Language Model (IG-LLM), an inverse-graphics framework centered around an LLM, that autoregressively decodes a visual embedding into a structured, compositional 3D-scene representation. We incorporate a frozen pre-trained visual encoder and a continuous numeric head to enable end-to-end training. Through our investigation, we demonstrate the potential of LLMs to facilitate inverse graphics through next-token prediction, without the use of image-space supervision. Our analysis opens up new possibilities for precise spatial reasoning about images that exploit the visual knowledge of LLMs. We will release our code and data to ensure the reproducibility of our investigation and to facilitate future research at https://ig-llm.is.tue.mpg.de/

1 Introduction

The formulation of vision as "inverse graphics" traces its roots back at least to Baumgart (1974) (see also Kersten & Yuille (1996) and Yuille & Kersten (2006)). While the term encompasses various ideas and approaches to vision problems, it is often equated with "analysis by synthesis" (Grenander, 1976–1981). What is typically meant here, however, is more akin to model fitting. This generally presupposes that one has models of the world, knows roughly where they are, and then fits them to image evidence.

A more strict interpretation of inverse graphics targets the creation of a graphics program (Ritchie et al., 2023): a structured representation that can be used by a rendering engine to approximately reproduce the 3D scene. These programs are compact and interpretable representations of visual primitives (Wu et al., 2017; Jones et al., 2023), thereby aiding scene comprehension (Wu et al., 2017; Yi et al., 2018). The objective

^{*}Co-first author

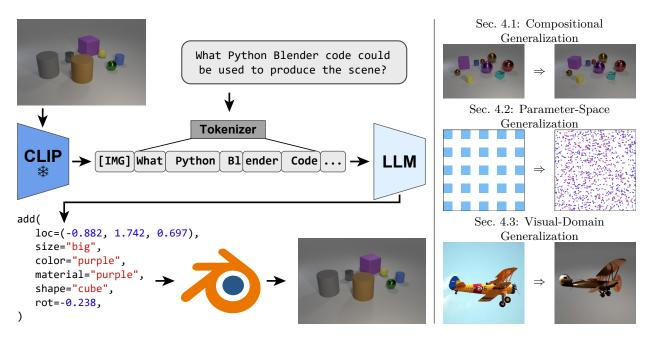


Figure 1: **IG-LLM**. We present the Inverse-Graphics Large Language Model (IG-LLM) framework, a general approach to solving inverse-graphics problems. We instruction-tune an LLM to decode a visual (CLIP) embedding into graphics code that can be used to reproduce the observed scene using a standard graphics engine. Leveraging the broad reasoning abilities of LLMs, we demonstrate that our framework exhibits natural generalization across a variety of distribution shifts without the use of special inductive biases.

extends beyond mere pixel- or object-level interpretation of an image; it seeks to leverage the inherent spatial and physical relationships among objects that are essential for holistic scene understanding.

Our goal is to generate such a graphics program from a single image capable of reproducing the 3D scene and its constituent objects using a traditional graphics engine. This approach, known as visual program induction, has garnered significant attention, encompassing works on a variety of problem domains. Wu et al. (2017) propose the concept of "neural scene de-rendering," wherein custom markup code, translatable into renderer-friendly inputs, is inferred from images. While their method handles synthetic scenes featuring arbitrarily many objects, it grapples with generalization beyond its training-data distribution. Subsequent research (Yi et al., 2018) explores the utility of graphics programs for the downstream task of visual question answering (VQA). However, their scene-reconstruction method still struggles with generalization, particularly regarding objects with unseen attribute combinations (e.g., a known shape with a novel shape–color combination).

To address the problem of generalization, a method must possess a deep understanding of the visual world and its physical properties. Here, we explore whether we can exploit the generalization abilities of large language models (LLMs) for this purpose. LLMs have demonstrated remarkable performance across a wide variety of vision–language tasks, ranging from producing detailed textual descriptions of images (Alayrac et al., 2022) and generating realistic images from text (Koh et al., 2023), to tasks such as visual question answering (Ouyang et al., 2022; OpenAI, 2023), visual instruction following (Liu et al., 2023; Zhu et al., 2023), and robot planning (Huang et al., 2022; Singh et al., 2023). Intriguingly, these models are designed with generic architectures and are initially trained with objectives that are not specifically tailored to a downstream task. The breadth of their training data endows them with the capacity for compositional reasoning about the world. However, their proficiency in conducting precise spatial reasoning within the 3D Euclidean world remains largely unexplored. This prompts the question: Can LLMs, originally used to address semantic-level queries, be applied to the precise realm of inverse-graphics tasks? And if so, how?

To address these questions, we investigate the potential of LLMs to perform such tasks. We hypothesize that LLMs can be trained with simple demonstrations to perform precise inverse-graphics reasoning. This idea draws inspiration from instruction tuning (Taori et al., 2023; Chung et al., 2024) in the language-processing

domain, where LLMs acquire instruction-following skills after being fine-tuned on a limited set of curated data. We anticipate that LLMs, endowed with broad knowledge about the physical world, can be taught to recover accurate graphics programs from images beyond the training distribution. This insight motivates a re-evaluation of the conventional inverse-graphics pipeline, leading to the proposal of a new LLM-based framework: the Inverse-Graphics Large Language Model (*IG-LLM*). We fine-tune an LLM equipped with a pretrained text-aligned vision encoder, using an instruction-based synthetic dataset, and explore the model's capacity to infer graphics programs with accurate estimates of object quantity, shape, size, color, material, location, and orientation, as illustrated in Fig. 1.

However, a question arises regarding the suitability of LLMs and natural language for generating the precise measurements necessary for inverse graphics, given the discrete nature of their token-based output. This constraint poses challenges for reasoning within metric spaces such as Euclidean space. To address this, we explore the integration of a *numeric head* in the language-based output (see Fig. 2b), where numbers are represented as continuous values rather than discrete-token sequences. We compare this approach and observe that our pipeline achieves improved precision and an expanded generalization capacity across evaluations.

Our study is an examination of the adaptability of LLMs to novel domains and an attempt to understand how these powerful, semantically driven models can be repurposed and refined to gain a precise, metric understanding of the 3D world. While our investigation is preliminary, our work paves the way for further endeavors to capitalize on the rapid advancements in LLMs.

2 Related Work

Visual Program Induction. Visual program induction is a subfield of program synthesis that is focused on recovering a graphics program from a given visual target (Gulwani et al., 2017). Graphics programs, also known as procedural or symbolic programs, offer a concise, structured, and interpretable representation for scenes and have garnered significant attention in the field – see Ritchie et al. (2023) for an in-depth overview. Commonly employed program types include constructive-solid geometry (CSG) (Du et al., 2018; Kania et al., 2020; Ren et al., 2022; Sharma et al., 2018a; Yu et al., 2022), computer-aided design (CAD) Ganin et al. (2018); Li et al. (2020a; 2022a); Seff et al. (2022); Xu et al. (2021), vector graphics (e.g., SVG) (Reddy et al., 2021a;b), and L-systems (Guo et al., 2020), as well as custom program domains (Ellis et al., 2018; Tian et al., 2019; Deng et al., 2022; Hu et al., 2022b). Program discovery can be achieved from simplified representations of the same modality, such as 2D hand drawings or synthetic patterns (St'ava et al., 2010; 2014; Sharma et al., 2018a; Ellis et al., 2019; Riso et al., 2022; Ganeshan et al., 2023; Seff et al., 2022), as well as 3D meshes and voxels (Ganeshan et al., 2023; Jones et al., 2022; Tian et al., 2019; Bokeloh et al., 2010; Willis et al., 2021; Sharma et al., 2018a; Ellis et al., 2019). There have also been efforts in recovering 3D scenes from natural 2D images using graphics programs (Mansinghka et al., 2013; Kulkarni et al., 2015; Wu et al., 2017; Yi et al., 2018; Mao et al., 2019; Liu et al., 2019; Li et al., 2020b; Gothoskar et al., 2021; Ganin et al., 2018; Kar et al., 2019; Devaranjan et al., 2020). Kulkarni et al. (2015) propose a probabilistic programming language for representing arbitrary 2D/3D scenes, demonstrating preliminary results for analysis of faces, bodies, and objects. Wu et al. (2017) infer custom-designed markup code from images that can be easily translated to renderer-friendly inputs. The work can handle scenes with a number of objects, but cannot generalize beyond the training data distribution. In follow-up work, Yi et al. (2018) investigate how graphics programs can be used for visual question answering (VQA). However, their scene reconstruction also struggles with generalization problems, particularly to unseen attribute combinations. Liu et al. (2019) present a new language for representing scenes, along with a hierarchical approach for inference. Meta-SIM (Kar et al., 2019; Devaranjan et al., 2020) uses probabilistic scene grammars to recover synthetic scenes from natural images, which are then used to train a generative scene-synthesis model. Despite promising results, such methods require special training data and complex modular architectures, and are difficult to generalize beyond their training distribution.

Vision as Inverse Graphics. Dating back to Larry Roberts's Blocks-World thesis (Roberts, 1963), there has been a long history of work that treats computer vision as the inverse problem to computer graphics. Efforts have included estimating object pose (Lepetit et al., 2009; Tejani et al., 2014; Pavlakos et al., 2017; Xiang et al., 2018; Wang et al., 2021b; 2019; 2021a; Ma et al., 2022; Labbé et al., 2020) and reconstructing

shape (Choy et al., 2016; Fan et al., 2017; Groueix et al., 2018; Mescheder et al., 2019; Wang et al., 2018; Sitzmann et al., 2019; Park et al., 2019) from single images. Multi-object scenes have also been recovered via geometric approaches (Gkioxari et al., 2019; Denninger & Triebel, 2020; Shin et al., 2019), but they often overlook the semantics and interrelation between objects, hindering further reasoning. Holistic 3Dscene understanding takes the approach a step further by reconstructing individual objects together with the scene layout. Early methods focus on estimating 3D bounding-box representations (Hedau et al., 2009; Lee et al., 2009; Mallya & Lazebnik, 2015; Ren et al., 2017; Dasgupta et al., 2016), whereas more-recent works emphasize the reconstruction of finer shapes (Zhang et al., 2021; Liu et al., 2022; Gkioxari et al., 2022) along with instance segmentations (Kundu et al., 2022; Yao et al., 2018; Dahnert et al., 2021; Nie et al., 2020; Zhang et al., 2023b; Nie et al., 2023). Closely related are methods that perform CAD or mesh-model retrieval followed by 6-DOF pose estimation of individual objects (Aubry et al., 2014; Bansal et al., 2016; Lim et al., 2014; Tulsiani & Malik, 2015) or scenes (Izadinia et al., 2017; Huang et al., 2018; Salas-Moreno et al., 2013; Kundu et al., 2018; Gümeli et al., 2022; Kuo et al., 2020; 2021; Engelmann et al., 2021). An alternative to detailed shape reconstruction is *primitive* reconstruction, where objects or scenes are explained by a limited set of geometric primitives, offering a higher level of abstraction. This direction has been studied extensively (Roberts, 1963; Binford, 1975; Hedau et al., 2009; Gupta et al., 2010a;b), and it is still actively researched (van den Hengel et al., 2015; Tulsiani et al., 2017; Paschalidou et al., 2019; 2020; 2021; Deng et al., 2020; Kluger et al., 2021; Monnier et al., 2023; Vavilala & Forsyth, 2023). While these works typically produce accurate reconstructions, they involve complex pipelines with multiple modules and require special training data, limiting generalization under distribution shifts. In contrast, we explore the use of LLMs as a potentially simpler and more-generalizable solution to the inverse-graphics problem.

LLMs and 3D Understanding. Recent and concurrent efforts have explored the use of LLMs for 3D-related tasks, including 3D question answering (Hong et al., 2023; Dwedari et al., 2023), navigation (Hong et al., 2023; Zhang et al., 2023a), text-to-3D (Sun et al., 2023), procedural model editing (Kodnongbua et al., 2023), and multi-modal representation learning (Xue et al., 2023; Hong et al., 2023). To the best of our knowledge, our work is the first to investigate the application of LLMs to inverse-graphics tasks.

3 Method

The goal of this work is to assess the efficacy of LLMs in inverse-graphics tasks. We frame the problem as that of estimating a graphics program from a single image (see Fig. 1) and fine-tune an LLM using a small, synthetic dataset. We begin by analyzing the advantages this approach offers over traditional approaches in Sec. 3.1. Subsequently, we delineate the details of our methodology in Sec. 3.3. Finally, we elaborate on the design and motivation of the *numeric head* to enable precise metric reasoning in Sec. 3.4.

3.1 Traditional Neural Scene De-Rendering

Our approach builds upon the concept of neural scene de-rendering introduced by Wu et al. (2017). In this framework, the goal is to develop a generalizable model capable of comprehensively understanding a scene by estimating a graphics program executable by a renderer. NS-VQA (Yi et al., 2018) is representative of this paradigm, where the task is addressed by decomposing the visual input using multiple modules with task-specific visual inductive biases. The method includes several components: a region-proposal network for object detection, a segmentation network for isolating the objects from the background, an attribute network for classifying various discrete graphics attributes, and a localization network for predicting the object's spatial location. Each network is independently trained in a supervised manner with a specific objective, and their outputs are aggregated to produce a structured representation of the scene.

3.2 What Do LLMs Offer?

The broad success of LLMs can be largely attributed to their exceptional ability to generalize. Unlike models that rely on task-specific inductive biases or well-crafted training objectives, LLMs (Brown et al., 2020; Radford et al., 2019; Touvron et al., 2023) perform proficiently across a variety of language tasks with

relatively minor design differences and a simple training approach. This success can be attributed to the scale of the models and the sets of in-the-wild data on which they are trained.

A particularly intriguing development in recent years has been the adaptation of LLMs to downstream tasks through instruction-tuning (Chung et al., 2024; Wang et al., 2023; Chiang et al., 2023), where LLMs are fine-tuned on a small set of curated task-specific training samples (e.g., 52K instruction-following examples in Stanford Alpaca (Taori et al., 2023)). This suggests a paradigm shift from traditional approaches, where generalization is often attained by scaling the amount of task-specific training data. LLMs are primarily trained via an unsupervised next-token-prediction objective to perform language-completion tasks, thereby unifying various natural language processing (NLP) tasks within a generic framework. Our research aims to explore whether this generalized approach can be effectively extended to the task of scene de-rendering while preserving their strong generalization capabilities.

3.3 Tuning LLMs for Inverse Graphics

While LLMs are traditionally trained to complete language-token sequences, VQA works (Alayrac et al., 2022; Li et al., 2022b; Liu et al., 2023) have demonstrated that large pretrained vision transformers (Dosovitskiy et al., 2021; Radford et al., 2021) can be efficiently adapted as visual tokenizers. Such works unify image and language understanding, interleaving visual embeddings with language tokens for the LLM. In line with this approach, we adopt a similar strategy, constructing an LLM capable of "seeing" the input image and returning a structured code representation of the input scene.

In the subsequent paragraphs, we detail the base architecture, elucidate the process of vision—language alignment, and introduce our methodology for preparing synthetic data for visual instruction finetuning. A high-level overview of our pipeline can be seen in Fig. 1.

Architecture. Our model is based on an instruction-tuned variant (Peng et al., 2023) of LLaMA-1 7B (Touvron et al., 2023) in conjunction with a frozen CLIP (Radford et al., 2021) vision encoder, serving as the visual tokenizer. We apply a learnable linear projection to link the vision embeddings with the word-embedding space of the LLM.

Vision-Language Alignment. The linear vision-encoder projection is initially trained using the feature-alignment pre-training method from LLaVA (Liu et al., 2023). This training uses instruction sequences constructed from image—caption pairs sourced from the Conceptual Captions dataset (CC3M) (Sharma et al., 2018b). The LLM receives the projected image embedding, followed by a randomly sampled directive tasking the model to describe the image and its corresponding caption. Throughout this stage, all model parameters remain fixed except for the learnable vision projector. To ensure the generality of our model, we refrain from additional instruction tuning following this initial feature alignment.

Training-Data Generation. CLEVR (Johnson et al., 2017) is a procedurally generated dataset of simple 3D objects on a plane. The primitives are assigned randomly sampled attributes such as shape (sphere, cube, and cylinder), size, color, material, and spatial pose. Shape, size, color, and material are discrete attributes, while pose is a continuous parameter specifying the object's location and orientation. The images from the sampled scenes are rendered using the Blender (2018) modeling software from its Python scripting API. Our domain-specific language consists of add functions, facilitating the insertion of objects with specified attributes into the scene using Blender. See Fig. 1 for an example of the representation of a single object.

To train our model, we generate pairs of rendered images and their corresponding code, prompting the model with the rendered image followed by the question, "What Python Blender code could be used to produce the scene?". The model is then trained with a standard next-token prediction objective (Bengio et al., 2000), aiming to maximize the conditional probability of the next token given the previous ones:

$$p(x) = \prod_{i=1}^{n} p(s_i|s_1, \dots s_{i-1}),$$
(1)

where s_i represents the *i*th token. Numbers are rendered with three decimal places in the text-based (tokenized) training data. We order the add statements front-to-back in the objective token sequence and shuffle the order of the object attributes. See Figs. S.2 to S.6 for complete examples of each task.

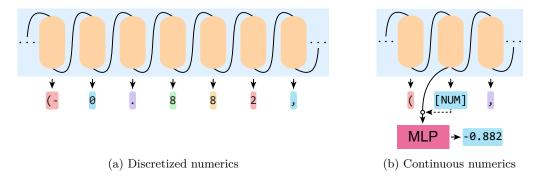


Figure 2: **Numeric Head.** (Sec. 3.4) Rather than producing digits as discrete tokens (a), we train our model to generate a [NUM] token when a number should be produced. The [NUM] token is used as a mask to signal the embedding should instead be passed through the numeric head, preserving the gradient (b).

Differences From Traditional Approaches. The framework presented in this study marks a departure from conventional approaches. Notably, the visual-encoding process does not include graphics-specific inductive biases in its design. It undergoes no training for intermediate vision tasks, such as object detection, segmentation, or attribute regression. The model operates solely on rendered images without access to 3D assets. Moreover, the supervised fine-tuning process employs a training objective not directly related to the physical representation of the scene.

We show in Sec. 4 that these departures do not impede performance or generalization capabilities compared with traditional approaches; in fact, they enhance them. Our experiments demonstrate a compositional-generalization ability without the need for tailor-made designs, surpassing the conventional approach by approximately 60% in OOD shape-recognition accuracy.

3.4 Precise Numeric Reasoning in LLMs

Graphics programming requires the precise estimation of continuous quantities such as location and orientation, along with a comprehension of Euclidean space. This requirement extends beyond the coarse, semantic-level spatial reasoning (e.g. "left," "in front of") for which LLMs are typically employed, in tasks such as VQA (Antol et al., 2015). Estimating continuous values through character-based outputs essentially transforms the task into a discrete, combinatorial challenge. In this loss space, prediction errors do not reflect real metric distances – a ground truth value of '4' is considered as close to a prediction of '3' as it is to '8,' highlighting the inherent limitations of this approach for tasks demanding high numerical precision.

To address this challenge, we introduce a numeric head tailored to enable continuous parameter estimation. A visual representation of the numeric-head integration is depicted in Fig. 2b, contrasting with the discrete text-based alternative. The module is implemented as a four-layer MLP that processes the final hidden-layer output of the LLM and transforms it into a scalar value. To allow the LLM to discern between generating numerical values or textual information, we designate a special token in the vocabulary – [NUM] – which serves as a mask to indicate whether a number should be produced. During training, we apply an MSE loss on each number in addition to the next-token prediction loss (Eq. (1)) used on the [NUM] token itself.

We systematically investigate the behavior of character-based and numeric IG-LLM variants for precise spatial reasoning in Sec. 4.2. Our empirical findings support our intuition regarding the limitations of the character-based output and demonstrate that the numeric head enables strong generalization when the testing samples are OOD in parameter space. These differences are highlighted throughout our evaluation.




Figure 3: **OOD CLEVR-CoGenT Samples.** (Sec. 4.1) NS-VQA, with its modular design, fails to disentangle shape from color, while our framework is able to effectively generalize to OOD attribute combinations. See Fig. S.7 for additional samples.

4 Evaluations

To evaluate the ability of our proposed framework to generalize across distribution shifts, we design a number of focused evaluation settings. We conduct experiments on synthetic data in order to quantitatively analyze model capability under controlled shifts.

4.1 Compositional Generalization on CLEVR

An extension to CLEVR, known as CLEVR-CoGenT (Johnson et al., 2017), serves as a benchmark for evaluating the *compositional*-generalization capabilities of VQA models. This benchmark assesses the model's ability to answer questions about scenes containing objects with unseen combinations of attributes. During training, the dataset is structured such that particular types of objects are only assigned specific combinations of attributes (e.g. blue cubes and red cylinders), while the testing data includes objects with attribute combinations not seen during training (e.g. red cubes and blue cylinders). We adapt this VQA dataset to our inverse-graphics problem domain, employing it for three primary purposes: 1) demonstrating that LLMs can effectively perform inverse graphics by testing on in-distribution (ID) data; 2) illustrating that LLMs exhibit robust compositional generalization to OOD data, while the baseline approach in NS-VQA (Yi et al., 2018) struggles in this setting; and 3) exploring the data-efficiency of our framework.

Setting. Following the setting of CLEVR-CoGenT, our training set consists of images of scenes containing objects with only a subset of possible attribute combinations (shape, size, material, and color). In the ID condition, all cubes are rendered in gray, blue, brown, or yellow, and all cylinders are depicted in red, green, purple, or cyan. In contrast, in the OOD condition the color palettes of the shapes are swapped. Spheres are consistently depicted with all eight colors under both conditions. We train both our proposed framework and NS-VQA, our neural-scene de-rendering baseline, on 4k images from the ID condition and evaluate them on 1k images from both the ID and OOD conditions. We follow CLEVR and randomly apply their set of synonyms on the categorical attributes.

Evaluation Metrics. To evaluate attribute-recognition accuracy, we employ linear-sum assignment on pairwise Euclidean distances to match predicted and ground-truth objects. However, since attribute-recognition accuracy does not account for missing or duplicated objects, we also evaluate the method's ability to produce

Table 1: CLEVR-CoGenT Results. (Sec. 4.1) While both our proposed framework and the baseline, NS-VQA, and are able to achieve >99% accuracy on the ID condition, the baseline fails to generalize, with its shape-recognition accuracy dropping by 66.12%. Color, Mat., and Shape represent respective accuracies and \uparrow indicates greater is better.

| | | ID | | OOD | | | | |
|-----------------|-------|-------|--------|-------|-------|--------|--|--|
| | Char | Float | NS-VQA | Char | Float | NS-VQA | | |
| \downarrow L2 | 0.21 | 0.16 | 0.18 | 0.22 | 0.17 | 0.18 | | |
| ↑Size | 99.71 | 99.77 | 100.00 | 99.74 | 99.80 | 100.00 | | |
| ↑Color | 99.58 | 99.71 | 100.00 | 98.60 | 98.14 | 99.95 | | |
| †Shape | 99.51 | 99.59 | 100.00 | 93.50 | 93.14 | 33.88 | | |

accurate counts by computing the mean-absolute counting error between the predicted and ground-truth object sets across scenes (*Count*).

Results. Both our proposed framework and NS-VQA achieve >99% accuracy on the ID condition (Tab. 1), which underscores LLMs' ability to perform comparably with domain-specific modular designs. However, when evaluated on the OOD condition, the shape-recognition accuracy of the baseline method drops substantially by 66.12%, while the accuracy of our pipeline decreases by only 6.01%. Notably, when spheres, observed with all colors during training, are removed from the evaluation, the shape accuracy of NS-VQA plummets further to 0.03%. Illustrative reconstructions from the OOD condition can be seen in Fig. 3.

In terms of data efficiency, we find the float-based model to be much more efficient than the char-based model in estimating the positions of objects, but the difference diminishes as the number of samples reaches 4k (Fig. 4).




Figure 4: **CLEVR Data Efficiency.** (Sec. 4.1) Plot of the validation L2 positional error by the number of training samples. We observe that the float-based model is consistently more data-efficient but that the difference between the models converges as the number of training samples reaches 4000. See Tab. S.1 for a full quantitative comparison.

Hypothesizing that the char-based model has learned to compositionally retrieve the exact positions of (individual) objects from the training set rather than learning to effectively interpolate between training values, we measure the likelihood of predicting arbitrary three-decimal values. Our findings reveal that the charbased model is 6.41 times more likely to predict a particular value if that discrete value was observed during training. We further explore float-estimation dynamics in Sec. 4.2.

4.2 Numeric Parameter-Space Generalization

In this section, we investigate the addition of a numeric head and the ability of our framework to generalize across parameter space.

4.2.1 2D Parameter Space

We begin by scrutinizing the framework's ability to generalize in 2D parameter space across range gaps. To accomplish this, we create a dataset comprising 10k images, each featuring a red dot on a white background. During training, the model is shown images where the location of the dot is sampled from a sparse checkerboard grid, as shown in Fig. 5a. During evaluation, the model is shown 1k images where the dot's location is uniformly sampled across the square; points lying outside the checkerboard are effectively OOD inputs.

Results. As shown in Fig. 5b, the char-based model exhibits significant overfitting to the training distribution, consistently predicting dot locations restricted to the checkerboard distribution observed during training. In contrast, the float-based model is able to effectively generalize across parameter space, adapting

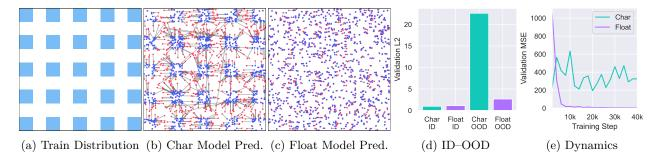


Figure 5: **2D Parameter-Space Generalization.** (Sec. 4.2.1) (a) Training positions are sampled from the checkerboard. When evaluated on images with uniformly sampled positions, the char-based model fails to generalize outside the training distribution (b) while the float-based model effectively interpolates samples (c). Randomly-sampled testing locations are shown in red and the corresponding predictions in blue. (d) shows that while both methods well-estimate samples from the ID condition, the char-based model struggles to generalize. (e) shows a plot of the model's validation MSE as a function of the number of training steps. We observe that the training of the float-based model is much smoother and converges quickly.

to the uniformly sampled testing distribution during evaluation (Fig. 5c). Although the float-based model exhibits a slight positional bias toward predicting positions on the grid (as evidenced by the higher OOD error), the disparity in the ID–OOD validation-L2 performance gap of the char-based model is 14 times as high as that of the float-based model (Fig. 5d). Moreover, the validation MSE of the float-based model converges quickly to near zero, while the error of the char-based model is much less stable over time (Fig. 5e), suggesting that the float-based model learns smooth, low-dimensional representations of the space while the char-based variant may not.

4.2.2 SO(3) Parameter Space

We continue our parameter-space evaluation within the more complex task of SO(3)-pose estimation of orientable objects. For this, we make use of five toy-airplane assets sourced from Super-CLEVR (Li et al., 2023). We construct a training dataset of 10k images of single planes at a fixed location and sampled attributes identical to those in CLEVR. Extending the range-gap setup used in Sec. 4.2.1, the airplanes are assigned random extrinsic-Euler rotations, where the components are sampled from ranges containing inserted gaps (e.g., $\left[-\frac{\pi}{20}, \frac{\pi}{20}\right]$). A visual depiction of this space is provided in Fig. 6a, with the training values exclusively sampled from the blue ranges. During testing, we invert the gaps to assess OOD generalization. We evaluate performance across intrinsic-Euler, extrinsic-Euler, axis-angle, and 6D (Zhou et al., 2019) representations.

Results. We report full results in Tab. S.2 and here discuss only results from the best-performing representation variants in each evaluation, being intrinsic-Euler for char and 6D for float in ID, and axis-angle for both in OOD. We do so to avoid biasing results with a representation that is better suited for one model variant or the other.

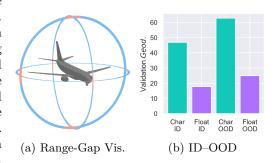


Figure 6: SO(3) Range Gap. (Sec. 4.2.2) (a) Visualization of the SO(3) range-gap sampling space. For training, Euler rotation components are sampled from the blue regions. In OOD, samples are exclusively sampled from the red ranges. (b) The float-based model outperforms the char-based variant on validation data sampled from both the ID and OOD conditions.

As depicted in Fig. 6b, the error of the char-based model is 2.64 times higher than that of the float-based model when evaluated in-distribution. Upon testing in the OOD condition, the disparity is nearly consistent at 2.52 times that observed in the ID scenario, with the ID-OOD gap of the char-based model being 2.21 times that observed in the float-based variant. We attribute the superiority of the float-based model across both conditions to the increased data dimensionality. Additionally, the lesser performance decline observed when



Figure 7: **OOD Single-Object 6-DoF Samples.** (Sec. 4.3.1) A sample 6-DoF reconstruction of real-world images. The model is finetuned with only Blender renderings of toy airplanes that have a white backdrop. See Fig. S.10 for additional samples.

evaluating on the OOD training gaps further underscores the parameter-space efficiency of the float-based model.

4.3 6-DoF Pose Estimation

We examine the ability of our framework to scale in tackling a more challenging inverse-graphics task: that of 6-DoF-pose estimation. Our exploration begins with an evaluation on single-object images, encompassing both quantitative and qualitative assessments, where we illustrate the framework's ability to generalize across visual domain shifts. We subsequently extend the setting to include more-complex (albeit, synthetic) multi-object scenes, demonstrating promising results for scene estimation, handling larger collections (>100) of diverse assets.

4.3.1 Single-Object 6-DoF

We first evaluate our framework's ability to scale to single-object 6-DoF pose estimation. The float- and char-based models are assessed quantitatively using rendered images.

Setting. We extend the setting used in Sec. 4.2.2 but unfreeze the previously fixed 3D position and assign it a randomly sampled value. We expand the number of colors used in the dataset to 133¹ to better emulate the diversity observed in the real world. Differing from the previous setup, we fix the size of the objects due to the relative depth–scale ambiguity of the toy airplanes. To evaluate our framework's ability to scale beyond data-constrained scenarios, we render a training dataset of one-million images. Following the rotation-representation results of Sec. 4.2.2, we use the intrinsic-Euler representation for the char-based model and the 6D representation for the float-based model as their use led to the greatest ID performance.

Results. Tab. 2 illustrates that, under this non-data-constrained scenario, both model variants effectively capture the dynamics of the task The models both notably exhibit an order of magnitude lower positional error than in the CLEVR setting, despite the addition of 3D orientation and an additional positional dimension, and achieve rotational error 28% of that observed in the ID portion of the SO(3) range-gap evaluation.

Table 2: **Single-Object 6-DoF Results.** (Sec. 4.3.1) When evaluating on ID data in the one-million-sample single-object 6-DoF eval, we observe little difference between models; both well-capture the distribution. *Geod.* represents geodesic distance in degrees.

| | ↓L2 | ↓Geod. | ↑Color | ↑Mat. | †Shape |
|---------------|-----|------------------|--------|----------------|------------------------|
| Char Float | | 5.03 6.18 | | 99.00 99.00 | 99.80 100.00 |

 $^{^{1} \}verb|https://simple.wikipedia.org/wiki/List_of_Crayola_crayon_colors|$




Figure 8: **OOD ShapeNet 6-DoF Samples.** (Sec. 4.3.2) Two sample reconstructions from the OOD ShapeNet 6-Dof pose-estimation experiment. Left to right: input, output. We evaluate on assets not shown during training, with out-of-distribution textures. See Fig. S.9 for additional samples.

This reinforces the earlier observation from the CLEVR data-efficiency evaluation that, given sufficient data, the model variants exhibit a similar performance ceiling. Still, neither achieves the level of precision necessary to be directly constrained by the three-decimal-place discretization applied to numeric quantities throughout the evaluations nor the 16-bit training precision in the case of the float-based model. See Appendix A for further training details.

As part of our evaluation, we also qualitatively examine the ability of the model to transfer from the renders of toy planes with a solid-white background, on which it was fine-tuned, to estimating the pose and attributes of planes in real-world images. We provide qualitative samples of our model's generalization to such images in Fig. 7. We observe encouraging generalization across the majority of images tested, despite the lack of augmentation or domain-specific inductive bias applied during the training process. However, it is difficult to quantitatively evaluate such model performance due to a lack of paired real-world data in line with our compositional task. As a proxy for such an evaluation, we introduce a synthetic setting in Sec. 4.3.2 to quantitatively evaluate the ability of our framework to generalize across visual domains.

4.3.2 Scene-Level 6-DoF

In this section, we explore the scalability of our framework to scene-level 6-DoF-pose estimation, featuring 3-5 objects per scene and a much-expanded array of assets. This experiment not only assesses performance under more-challenging conditions, but also enables a quantitative evaluation on the framework's ability to generalize to scenes with OOD visual appearance.

Setting. We construct an expanded CLEVR-like image—scene dataset, incorporating objects sourced from ShapeNet (Chang et al., 2015). The dataset comprises 56 chair types, 35 sofa types, and 47 table types.

Table 3: **ShapeNet 6-DoF Results.** (Sec. 4.3.2) The float-based model outperforms the char-based variant across all evaluations. *Chamf.* represents the Chamfer distance between the ground-truth and estimated scenes. *Cat.* represents category accuracy (sofa, chair, table).

| | I | D | OO | D-T | OOD-T+S | | |
|----------------------------|-------|-------------|-------|-------|---------|-------|--|
| | Char | Float | Char | Float | Char | Float | |
| \downarrow L2 | 0.22 | 0.18 | 0.31 | 0.26 | 0.52 | 0.40 | |
| $\downarrow \text{Geod}$. | 8.14 | 5.65 | 14.40 | 10.48 | 45.11 | 43.46 | |
| ↓Count | 0.01 | 0.01 | 0.08 | 0.08 | 0.09 | 0.08 | |
| †Color | 77.07 | $\bf 83.42$ | N/A | N/A | N/A | N/A | |
| †Shape | 89.21 | 93.31 | 68.72 | 78.26 | N/A | N/A | |
| $\uparrow Cat.$ | 97.27 | 98.33 | 94.55 | 96.58 | 85.99 | 86.71 | |
| \downarrow Chamf. | 0.45 | 0.22 | 1.17 | 0.57 | 14.63 | 2.58 | |

We remove the size and material attributes used in CLEVR, but employ the expanded color set used in Sec. 4.3.1 to randomly color the objects. After doing so, the total number of possible combinations of attributes is 191-fold that used in the CLEVR-CoGenT experiment. Differing from previous evaluations, we also vary the pitch of the camera and the radius of its arc, but maintain a fixed camera focal point. Returning from the million-image single-object 6-DoF evaluation to a relatively data-constrained setting, we render 10k training images and evaluate the framework on three conditions, each with 1K images: (1) ID, which matches the training distribution of scenes with solid-colored objects; (2) OOD texture (OOD-T), where the same object assets are used as in ID but the objects are rendered with original ShapeNet textures instead of the randomly assigned solid colors; and (3) OOD encompassing both unseen objects and original ShapeNet textures (OOD-T+S). We use this to emulate the distribution shift of modeling real-world scenes, while facilitating quantitative evaluation.

Results. We observe that both approaches scale to the task, though the float-based model outperforms – or ties with – the char-based variant across evaluations (Tab. 3). This disparity is emphasized in the OOD-T+S setting where scene-level chamfer distance of the char-based model jumps from being approximately twice that of the float-based variant in the ID and OOD-T evaluations to being 5.67 times as much.

There is a decrease in performance observed when stepping to the OOD-T setting, which is most-strongly observed in the count error (x8 for both) and the shape-recognition accuracy (-20.49% in char and -15.05% in float). We empirically attribute this to the model occasionally explaining some multi-color textured objects using a composition of multiple, solid-color assets. Quantitatively supporting this, the performance decrease is not as strongly reflected in scene-level chamfer distance (x2.6 for both).

See Fig. 8 for samples reconstructions from OOD-T+S and Fig. S.8 for samples from the ID setting. We additionally test our model on real-world samples, but find that it fails to consistently generalize (Fig. S.1). We attribute this failure partially to limitations in the camera-position training distribution.

5 Discussion and Limitations

Through our investigation, we demonstrated the ability of LLMs to facilitate inverse-graphics tasks across a variety of domain shifts, albeit within controlled settings. In designing targeted evaluations to analyze the model's generalization ability, our goal was to lay the groundwork necessary for future advancements. However, scaling up these models to metrically reconstruct complex real-world scenes will undoubtedly pose additional challenges.

The primary limitation of our approach lies in that its expressiveness is constrained by the expressiveness of the training-data-generation framework. We demonstrated its ability to learn to compositionally disentangle images of scenes into constituent elements, reconstructing scenes under distribution shifts. However, reproducing scenes as text, it can reconstruct scenes containing unknown objects in OOD configurations, but it does so in terms of the objects – and language – it is trained with. If it does not know the name of asset chairs_0055, it will not be able to use it. Even if the model produces the name of a new color or shape from outside of the training data, the graphics engine rendering the LLM output must have an understanding of it in order to apply it.

In contrast, the generality of our approach, which doesn't incorporate special task-specific inductive biases, allows it to scale with the diversity of the training data or the expressivity of the code format. Future work may explore more-scalable training-data generators or integrate self-supervision techniques to enable learning from unlabeled images. While we employ a relatively straightforward object-centric code representation across experiments for simplicity, more-expressive scene representations should also be explored.

Our evaluation scenes feature only minor object occlusions and are relatively simple. While a generic next-token objective paired with MSE float supervision sufficed for these scenarios, addressing harder-to-disentangle scenes may require a trade-off between generality and inductive bias, to incorporate additional supervision.

6 Conclusion

In this work, we investigated the ability of LLMs to solve inverse-graphics challenges. Introducing the Inverse-Graphics Large-Language-Model (IG-LLM) framework, we demonstrated that the broad generalization and reasoning capabilities of LLMs can be harnessed to facilitate inverse-graphics tasks. Through extensive evaluation, we assessed the model's capacity to generalize out-of-domain, revealing its ability to abstract scene elements compositionally. We additionally explored the integration of a numeric head to adapt LLMs for continuous metric-value estimation, providing enhanced generalization and smoother training dynamics. Our quantitative analyses demonstrate its ability to generalize compositionally (Sec. 4.1), in parameter space (Sec. 4.2), and across visual domains (Sec. 4.3). Our investigation demonstrates the ability of IG-LLM to leverage the general knowledge of LLMs in solving inverse-graphics problems, opening a new avenue for research.

Acknowledgements We thank Silvia Zuffi for useful discussions and Benjamin Pellkofer for IT support.

Disclosure MJB has received research gift funds from Adobe, Intel, Nvidia, Meta, and Amazon. MJB has financial interests in Amazon, Datagen Technologies, and Meshcapade GmbH. While MJB is a consultant for Meshcapade, his research in this project was performed solely at, and funded solely by, the Max Planck Society.

References

- Jean-Baptiste Alayrac, Jeff Donahue, Pauline Luc, Antoine Miech, Iain Barr, Yana Hasson, Karel Lenc, Arthur Mensch, Katherine Millican, Malcolm Reynolds, Roman Ring, Eliza Rutherford, Serkan Cabi, Tengda Han, Zhitao Gong, Sina Samangooei, Marianne Monteiro, Jacob L Menick, Sebastian Borgeaud, Andy Brock, Aida Nematzadeh, Sahand Sharifzadeh, Mikoł aj Bińkowski, Ricardo Barreira, Oriol Vinyals, Andrew Zisserman, and Karén Simonyan. Flamingo: A visual language model for few-shot learning. In S. Koyejo, S. Mohamed, A. Agarwal, D. Belgrave, K. Cho, and A. Oh (eds.), Advances in Neural Information Processing Systems, volume 35, pp. 23716–23736. Curran Associates, Inc., 2022. URL https://proceedings.neurips.cc/paper_files/paper/2022/file/960a172bc7fbf0177ccccbb411a7d800-Paper-Conference.pdf.
- Stanislaw Antol, Aishwarya Agrawal, Jiasen Lu, Margaret Mitchell, Dhruv Batra, C. Lawrence Zitnick, and Devi Parikh. VQA: Visual question answering. In *Proceedings of the IEEE International Conference on Computer Vision (ICCV)*, December 2015.
- Mathieu Aubry, Daniel Maturana, Alexei A. Efros, Bryan C. Russell, and Josef Sivic. Seeing 3D chairs: Exemplar part-based 2D-3D alignment using a large dataset of CAD models. In 2014 IEEE Conference on Computer Vision and Pattern Recognition, CVPR 2014, Columbus, OH, USA, June 23-28, 2014, pp. 3762–3769, Los Alamitos, CA, USA, 2014. IEEE Computer Society. doi: 10.1109/CVPR.2014.487. URL https://doi.org/10.1109/CVPR.2014.487.
- Aayush Bansal, Bryan C. Russell, and Abhinav Gupta. Marr revisited: 2D-3D alignment via surface normal prediction. In 2016 IEEE Conference on Computer Vision and Pattern Recognition, CVPR 2016, Las Vegas, NV, USA, June 27-30, 2016, pp. 5965–5974, Los Alamitos, CA, USA, 2016. IEEE Computer Society. doi: 10.1109/CVPR.2016.642. URL https://doi.org/10.1109/CVPR.2016.642.
- Bruce Guenther Baumgart. Geometric modeling for computer vision. Technical report, Stanford University CA Department of Computer Science, 1974.
- Yoshua Bengio, Réjean Ducharme, and Pascal Vincent. A neural probabilistic language model. In T. Leen, T. Dietterich, and V. Tresp (eds.), *Advances in Neural Information Processing Systems*, volume 13. MIT Press, 2000. URL https://proceedings.neurips.cc/paper_files/paper/2000/file/728f206c2a01bf572b5940d7d9a8fa4c-Paper.pdf.
- Thomas Binford. Visual perception by computer. In *Proceedings of the IEEE Conference on Systems and Control*, 1975, Los Alamitos, CA, USA, 1975. IEEE Computer Society.
- Blender. Blender A 3D modelling and rendering package. Blender Foundation, Stichting Blender Foundation, Amsterdam, 2018. URL http://www.blender.org.
- Martin Bokeloh, Michael Wand, and Hans-Peter Seidel. A connection between partial symmetry and inverse procedural modeling. In *ACM SIGGRAPH 2010 Papers*, SIGGRAPH '10, New York, NY, USA, 2010. Association for Computing Machinery. ISBN 9781450302104. doi: 10.1145/1833349.1778841. URL https://doi.org/10.1145/1833349.1778841.
- Tom Brown, Benjamin Mann, Nick Ryder, Melanie Subbiah, Jared D. Kaplan, Prafulla Dhariwal, Arvind Neelakantan, Pranav Shyam, Girish Sastry, Amanda Askell, Sandhini Agarwal, Ariel Herbert-Voss, Gretchen Krueger, Tom Henighan, Rewon Child, Aditya Ramesh, Daniel Ziegler, Jeffrey Wu, Clemens Winter, Chris Hesse, Mark Chen, Eric Sigler, Mateusz Litwin, Scott Gray, Benjamin Chess, Jack Clark, Christopher Berner, Sam McCandlish, Alec Radford, Ilya Sutskever, and Dario Amodei. Language models are few-shot learners. In H. Larochelle, M. Ranzato, R. Hadsell, M.F. Balcan, and H. Lin (eds.), Advances in Neural Information Processing Systems, volume 33, pp. 1877–1901. Curran Associates, Inc., 2020. URL https://proceedings.neurips.cc/paper_files/paper/2020/file/1457c0d6bfcb4967418bfb8ac142f64a-Paper.pdf.
- Angel X. Chang, Thomas Funkhouser, Leonidas Guibas, Pat Hanrahan, Qixing Huang, Zimo Li, Silvio Savarese, Manolis Savva, Shuran Song, Hao Su, Jianxiong Xiao, Li Yi, and Fisher Yu. ShapeNet: An

- information-rich 3D model repository. Technical Report arXiv:1512.03012 [cs.GR], Stanford University Princeton University Toyota Technological Institute at Chicago, 2015.
- Wei-Lin Chiang, Zhuohan Li, Zi Lin, Ying Sheng, Zhanghao Wu, Hao Zhang, Lianmin Zheng, Siyuan Zhuang, Yonghao Zhuang, Joseph E. Gonzalez, Ion Stoica, and Eric P. Xing. Vicuna: An open-source chatbot impressing GPT-4 with 90%* ChatGPT quality, March 2023. URL https://lmsys.org/blog/2023-03-30-vicuna/.
- Christopher B. Choy, Danfei Xu, JunYoung Gwak, Kevin Chen, and Silvio Savarese. 3D-R2N2: A unified approach for single and multi-view 3D object reconstruction. In Bastian Leibe, Jiri Matas, Nicu Sebe, and Max Welling (eds.), Computer Vision ECCV 2016, pp. 628–644, Cham, 2016. Springer International Publishing. ISBN 978-3-319-46484-8.
- Hyung Won Chung, Le Hou, Shayne Longpre, Barret Zoph, Yi Tay, William Fedus, Yunxuan Li, Xuezhi Wang, Mostafa Dehghani, Siddhartha Brahma, Albert Webson, Shixiang Shane Gu, Zhuyun Dai, Mirac Suzgun, Xinyun Chen, Aakanksha Chowdhery, Alex Castro-Ros, Marie Pellat, Kevin Robinson, Dasha Valter, Sharan Narang, Gaurav Mishra, Adams Yu, Vincent Zhao, Yanping Huang, Andrew Dai, Hongkun Yu, Slav Petrov, Ed H. Chi, Jeff Dean, Jacob Devlin, Adam Roberts, Denny Zhou, Quoc V. Le, and Jason Wei. Scaling instruction-finetuned language models. *Journal of Machine Learning Research*, 25(70):1–53, 2024. URL http://jmlr.org/papers/v25/23-0870.html.
- Manuel Dahnert, Ji Hou, Matthias Niessner, and Angela Dai. Panoptic 3D scene reconstruction from a single RGB image. In M. Ranzato, A. Beygelzimer, Y. Dauphin, P.S. Liang, and J. Wortman Vaughan (eds.), *Advances in Neural Information Processing Systems*, volume 34, pp. 8282–8293, Red Hook, NY, USA, 2021. Curran Associates, Inc. URL https://proceedings.neurips.cc/paper_files/paper/2021/file/46031b3d04dc90994ca317a7c55c4289-Paper.pdf.
- Saumitro Dasgupta, Kuan Fang, Kevin Chen, and Silvio Savarese. DeLay: Robust spatial layout estimation for cluttered indoor scenes. In *Proceedings of the IEEE Conference on Computer Vision and Pattern Recognition (CVPR)*, Los Alamitos, CA, USA, June 2016. IEEE Computer Society.
- Boyang Deng, Kyle Genova, Soroosh Yazdani, Sofien Bouaziz, Geoffrey Hinton, and Andrea Tagliasacchi. CvxNet: Learnable convex decomposition. In *Proceedings of the IEEE/CVF Conference on Computer Vision and Pattern Recognition (CVPR)*, June 2020.
- Boyang Deng, Sumith Kulal, Zhengyang Dong, Congyue Deng, Yonglong Tian, and Jiajun Wu. Unsupervised learning of shape programs with repeatable implicit parts. In S. Koyejo, S. Mohamed, A. Agarwal, D. Belgrave, K. Cho, and A. Oh (eds.), *Advances in Neural Information Processing Systems*, volume 35, pp. 37837–37850. Curran Associates, Inc., 2022. URL https://proceedings.neurips.cc/paper_files/paper/2022/file/f6adf61977467560f79b95485d1f3a79-Paper-Conference.pdf.
- Maximilian Denninger and Rudolph Triebel. 3D scene reconstruction from a single viewport. In *European Conference on Computer Vision*, pp. 51–67. Springer, 2020.
- Jeevan Devaranjan, Amlan Kar, and Sanja Fidler. Meta-Sim2: Unsupervised learning of scene structure for synthetic data generation. In *Computer Vision–ECCV 2020: 16th European Conference, Glasgow, UK, August 23–28, 2020, Proceedings, Part XVII 16*, pp. 715–733. Springer, 2020.
- Alexey Dosovitskiy, Lucas Beyer, Alexander Kolesnikov, Dirk Weissenborn, Xiaohua Zhai, Thomas Unterthiner, Mostafa Dehghani, Matthias Minderer, Georg Heigold, Sylvain Gelly, Jakob Uszkoreit, and Neil Houlsby. An image is worth 16x16 words: Transformers for image recognition at scale. In *International Conference on Learning Representations*, 2021. URL https://openreview.net/forum?id=YicbFdNTTy.
- Tao Du, Jeevana Priya Inala, Yewen Pu, Andrew Spielberg, Adriana Schulz, Daniela Rus, Armando Solar-Lezama, and Wojciech Matusik. InverseCSG: Automatic conversion of 3D models to CSG trees. *ACM Trans. Graph.*, 37(6), dec 2018. ISSN 0730-0301. doi: 10.1145/3272127.3275006. URL https://doi.org/10.1145/3272127.3275006.

- Mohammed Munzer Dwedari, Matthias Niessner, and Dave Zhenyu Chen. Generating context-aware natural answers for questions in 3D scenes. arXiv preprint arXiv:2310.19516, 2023.
- Kevin Ellis, Daniel Ritchie, Armando Solar-Lezama, and Josh Tenenbaum. Learning to infer graphics programs from hand-drawn images. In S. Bengio, H. Wallach, H. Larochelle, K. Grauman, N. Cesa-Bianchi, and R. Garnett (eds.), *Advances in Neural Information Processing Systems*, volume 31. Curran Associates, Inc., 2018. URL https://proceedings.neurips.cc/paper_files/paper/2018/file/6788076842014c83cedadbe6b0ba0314-Paper.pdf.
- Kevin Ellis, Maxwell Nye, Yewen Pu, Felix Sosa, Josh Tenenbaum, and Armando Solar-Lezama. Write, execute, assess: Program synthesis with a REPL. In H. Wallach, H. Larochelle, A. Beygelzimer, F. d'Alché-Buc, E. Fox, and R. Garnett (eds.), *Advances in Neural Information Processing Systems*, volume 32. Curran Associates, Inc., 2019. URL https://proceedings.neurips.cc/paper_files/paper/2019/file/50d2d2262762648589b1943078712aa6-Paper.pdf.
- Francis Engelmann, Konstantinos Rematas, Bastian Leibe, and Vittorio Ferrari. From points to multiobject 3D reconstruction. In *Proceedings of the IEEE/CVF Conference on Computer Vision and Pattern Recognition (CVPR)*, pp. 4588–4597, June 2021.
- Haoqiang Fan, Hao Su, and Leonidas J. Guibas. A point set generation network for 3D object reconstruction from a single image. In *Proceedings of the IEEE Conference on Computer Vision and Pattern Recognition (CVPR)*, July 2017.
- Aditya Ganeshan, R. Kenny Jones, and Daniel Ritchie. Improving unsupervised visual program inference with code rewriting families. In *Proceedings of the IEEE/CVF International Conference on Computer Vision (ICCV)*, pp. 15791–15801, October 2023.
- Yaroslav Ganin, Tejas Kulkarni, Igor Babuschkin, S.M. Ali Eslami, and Oriol Vinyals. Synthesizing programs for images using reinforced adversarial learning. In *Proceedings of the 35th International Conference on Machine Learning*, volume 80 of *Proceedings of Machine Learning Research*, pp. 1666–1675. PMLR, 10–15 Jul 2018.
- Georgia Gkioxari, Jitendra Malik, and Justin Johnson. Mesh R-CNN. In *Proceedings of the IEEE/CVF International Conference on Computer Vision (ICCV)*, October 2019.
- Georgia Gkioxari, Nikhila Ravi, and Justin Johnson. Learning 3D object shape and layout without 3D supervision. In *Proceedings of the IEEE/CVF Conference on Computer Vision and Pattern Recognition (CVPR)*, pp. 1695–1704, June 2022.
- Nishad Gothoskar, Marco Cusumano-Towner, Ben Zinberg, Matin Ghavamizadeh, Falk Pollok, Austin Garrett, Josh Tenenbaum, Dan Gutfreund, and Vikash Mansinghka. 3DP3: 3D scene perception via probabilistic programming. Advances in Neural Information Processing Systems, 34:9600–9612, 2021.
- Ulf Grenander. Lectures in Pattern Theory I, II and III: Pattern Analysis, Pattern Synthesis and Regular Structures. Springer-Verlag, Heidelberg-New York, 1976–1981.
- Thibault Groueix, Matthew Fisher, Vladimir G. Kim, Bryan C. Russell, and Mathieu Aubry. A papier-mâché approach to learning 3D surface generation. In *Proceedings of the IEEE Conference on Computer Vision and Pattern Recognition (CVPR)*, pp. 216–224, 2018.
- Sumit Gulwani, Oleksandr Polozov, and Rishabh Singh. Program synthesis. Foundations and Trends® in Programming Languages, 4(1-2):1-119, 2017. ISSN 2325-1107. doi: 10.1561/2500000010. URL http://dx.doi.org/10.1561/2500000010.
- Can Gümeli, Angela Dai, and Matthias Nießner. ROCA: Robust CAD model retrieval and alignment from a single image. In *Proceedings of the IEEE/CVF Conference on Computer Vision and Pattern Recognition (CVPR)*, pp. 4022–4031, June 2022.

- Jianwei Guo, Haiyong Jiang, Bedrich Benes, Oliver Deussen, Xiaopeng Zhang, Dani Lischinski, and Hui Huang. Inverse procedural modeling of branching structures by inferring L-systems. *ACM Trans. Graph.*, 39(5), jun 2020. ISSN 0730-0301. URL https://doi.org/10.1145/3394105.
- Abhinav Gupta, Alexei A. Efros, and Martial Hebert. Blocks world revisited: Image understanding using qualitative geometry and mechanics. In *Computer Vision–ECCV 2010: 11th European Conference on Computer Vision, Heraklion, Crete, Greece, September 5-11, 2010, Proceedings, Part IV 11*, pp. 482–496. Springer, 2010a.
- Abhinav Gupta, Martial Hebert, Takeo Kanade, and David Blei. Estimating spatial layout of rooms using volumetric reasoning about objects and surfaces. Advances in Neural Information Processing Systems, 23, 2010b.
- Varsha Hedau, Derek Hoiem, and David Forsyth. Recovering the spatial layout of cluttered rooms. In 2009 IEEE 12th International Conference on Computer Vision, pp. 1849–1856, 2009. doi: 10.1109/ICCV.2009. 5459411.
- Yining Hong, Haoyu Zhen, Peihao Chen, Shuhong Zheng, Yilun Du, Zhenfang Chen, and Chuang Gan. 3D-LLM: Injecting the 3D world into large language models. arXiv preprint arXiv:2307.12981, 2023.
- Edward J. Hu, yelong shen, Phillip Wallis, Zeyuan Allen-Zhu, Yuanzhi Li, Shean Wang, Lu Wang, and Weizhu Chen. LoRA: Low-rank adaptation of large language models. In *International Conference on Learning Representations*, 2022a. URL https://openreview.net/forum?id=nZeVKeeFYf9.
- Yiwei Hu, Chengan He, Valentin Deschaintre, Julie Dorsey, and Holly Rushmeier. An inverse procedural modeling pipeline for SVBRDF maps. *ACM Trans. Graph.*, 41(2), 2022b.
- Siyuan Huang, Siyuan Qi, Yixin Zhu, Yinxue Xiao, Yuanlu Xu, and Song-Chun Zhu. Holistic 3D scene parsing and reconstruction from a single RGB image. In *Proceedings of the European Conference on Computer Vision (ECCV)*, September 2018.
- Wenlong Huang, Pieter Abbeel, Deepak Pathak, and Igor Mordatch. Language models as zero-shot planners: Extracting actionable knowledge for embodied agents. In *International Conference on Machine Learning*, pp. 9118–9147. PMLR, 2022.
- Hamid Izadinia, Qi Shan, and Steven M. Seitz. IM2CAD. In Proceedings of the IEEE Conference on Computer Vision and Pattern Recognition (CVPR), July 2017.
- Justin Johnson, Bharath Hariharan, Laurens van der Maaten, Li Fei-Fei, C. Lawrence Zitnick, and Ross Girshick. CLEVR: A diagnostic dataset for compositional language and elementary visual reasoning. In Proceedings of the IEEE Conference on Computer Vision and Pattern Recognition (CVPR), July 2017.
- R. Kenny Jones, Homer Walke, and Daniel Ritchie. PLAD: Learning to infer shape programs with pseudolabels and approximate distributions. In *Proceedings of the IEEE/CVF Conference on Computer Vision* and Pattern Recognition (CVPR), pp. 9871–9880, June 2022.
- R. Kenny Jones, Paul Guerrero, Niloy J. Mitra, and Daniel Ritchie. ShapeCoder: Discovering abstractions for visual programs from unstructured primitives. *ACM Trans. Graph.*, 42(4), 2023.
- Kacper Kania, Maciej Zieba, and Tomasz Kajdanowicz. UCSG-NET-Unsupervised discovering of constructive solid geometry tree. In H. Larochelle, M. Ranzato, R. Hadsell, M.F. Balcan, and H. Lin (eds.), *Advances in Neural Information Processing Systems*, volume 33, pp. 8776-8786. Curran Associates, Inc., 2020. URL https://proceedings.neurips.cc/paper_files/paper/2020/file/63d5fb54a858dd033fe90e6e4a74b0f0-Paper.pdf.
- Amlan Kar, Aayush Prakash, Ming-Yu Liu, Eric Cameracci, Justin Yuan, Matt Rusiniak, David Acuna, Antonio Torralba, and Sanja Fidler. Meta-Sim: Learning to generate synthetic datasets. In *Proceedings of the IEEE/CVF International Conference on Computer Vision*, pp. 4551–4560, 2019.

- D. Knill D. Kersten and A. Yuille. Introduction: A Bayesian formulation of visual perception. *Perception as Bayesian inference*, pp. 1–21, 1996.
- Florian Kluger, Hanno Ackermann, Eric Brachmann, Michael Ying Yang, and Bodo Rosenhahn. Cuboids revisited: Learning robust 3D shape fitting to single RGB images. In *Proceedings of the IEEE/CVF Conference on Computer Vision and Pattern Recognition (CVPR)*, pp. 13070–13079, June 2021.
- Milin Kodnongbua, Benjamin T. Jones, Maaz Bin Safeer Ahmad, Vladimir G. Kim, and Adriana Schulz. ReparamCAD: Zero-shot CAD re-parameterization for interactive manipulation. *SIGGRAPH Asia (Conference track)*, 2023.
- Jing Yu Koh, Daniel Fried, and Ruslan Salakhutdinov. Generating images with multimodal language models. NeurIPS, 2023.
- Tejas D. Kulkarni, Pushmeet Kohli, Joshua B. Tenenbaum, and Vikash Mansinghka. Picture: A probabilistic programming language for scene perception. In *Proceedings of the IEEE Conference on Computer Vision and Pattern Recognition (CVPR)*, June 2015.
- Abhijit Kundu, Yin Li, and James M. Rehg. 3D-RCNN: Instance-level 3D object reconstruction via renderand-compare. In *Proceedings of the IEEE Conference on Computer Vision and Pattern Recognition* (CVPR), June 2018.
- Abhijit Kundu, Kyle Genova, Xiaoqi Yin, Alireza Fathi, Caroline Pantofaru, Leonidas J. Guibas, Andrea Tagliasacchi, Frank Dellaert, and Thomas Funkhouser. Panoptic neural fields: A semantic object-aware neural scene representation. In *Proceedings of the IEEE/CVF Conference on Computer Vision and Pattern Recognition*, pp. 12871–12881, 2022.
- Weicheng Kuo, Anelia Angelova, Tsung-Yi Lin, and Angela Dai. Mask2CAD: 3D shape prediction by learning to segment and retrieve. In *Computer Vision ECCV 2020*. Springer International Publishing, 2020.
- Weicheng Kuo, Anelia Angelova, Tsung-Yi Lin, and Angela Dai. Patch2CAD: Patchwise embedding learning for in-the-wild shape retrieval from a single image. In *Proceedings of the IEEE/CVF International Conference on Computer Vision (ICCV)*, pp. 12589–12599, October 2021.
- Yann Labbé, Justin Carpentier, Mathieu Aubry, and Josef Sivic. CosyPose: Consistent multi-view multi-object 6D pose estimation. In *Computer Vision–ECCV 2020: 16th European Conference, Glasgow, UK, August 23–28, 2020, Proceedings, Part XVII 16*, pp. 574–591. Springer, 2020.
- David C. Lee, Martial Hebert, and Takeo Kanade. Geometric reasoning for single image structure recovery. In 2009 IEEE conference on computer vision and pattern recognition, pp. 2136–2143. IEEE, 2009.
- Vincent Lepetit, Francesc Moreno-Noguer, and Pascal Fua. EPnP: An accurate O(n) solution to the PnP problem. *International Journal of Computer Vision*, 81(2):155–166, Feb 2009. ISSN 1573-1405. doi: 10.1007/s11263-008-0152-6. URL https://doi.org/10.1007/s11263-008-0152-6.
- Changjian Li, Hao Pan, Adrien Bousseau, and Niloy J. Mitra. Sketch2CAD: Sequential CAD modeling by sketching in context. *ACM Trans. Graph.*, 39(6), nov 2020a. ISSN 0730-0301. doi: 10.1145/3414685. 3417807. URL https://doi.org/10.1145/3414685.3417807.
- Changjian Li, Hao Pan, Adrien Bousseau, and Niloy J. Mitra. Free2CAD: Parsing freehand drawings into CAD commands. ACM Trans. Graph., 41(4), jul 2022a.
- Junnan Li, Dongxu Li, Caiming Xiong, and Steven Hoi. BLIP: Bootstrapping language-image pre-training for unified vision-language understanding and generation. In Kamalika Chaudhuri, Stefanie Jegelka, Le Song, Csaba Szepesvari, Gang Niu, and Sivan Sabato (eds.), Proceedings of the 39th International Conference on Machine Learning, volume 162 of Proceedings of Machine Learning Research, pp. 12888–12900. PMLR, 17–23 Jul 2022b. URL https://proceedings.mlr.press/v162/li22n.html.

- Yikai Li, Jiayuan Mao, Xiuming Zhang, Bill Freeman, Josh Tenenbaum, Noah Snavely, and Jiajun Wu. Multi-plane program induction with 3D box priors. In H. Larochelle, M. Ranzato, R. Hadsell, M.F. Balcan, and H. Lin (eds.), Advances in Neural Information Processing Systems, volume 33, pp. 7425—7436. Curran Associates, Inc., 2020b. URL https://proceedings.neurips.cc/paper_files/paper/2020/file/5301c4d888f5204274439e6dcf5fdb54-Paper.pdf.
- Zhuowan Li, Xingrui Wang, Elias Stengel-Eskin, Adam Kortylewski, Wufei Ma, Benjamin Van Durme, and Alan L. Yuille. Super-CLEVR: A virtual benchmark to diagnose domain robustness in visual reasoning. In *Proceedings of the IEEE/CVF Conference on Computer Vision and Pattern Recognition (CVPR)*, pp. 14963–14973, June 2023.
- Joseph J. Lim, Aditya Khosla, and Antonio Torralba. FPM: Fine pose parts-based model with 3D CAD models. In Computer Vision–ECCV 2014: 13th European Conference, Zurich, Switzerland, September 6-12, 2014, Proceedings, Part VI 13, pp. 478–493. Springer, 2014.
- Haolin Liu, Yujian Zheng, Guanying Chen, Shuguang Cui, and Xiaoguang Han. Towards high-fidelity single-view holistic reconstruction of indoor scenes. In *Computer Vision ECCV 2022*, pp. 429–446. Springer Nature Switzerland, 2022.
- Haotian Liu, Chunyuan Li, Qingyang Wu, and Yong Jae Lee. Visual instruction tuning. In A. Oh, T. Neumann, A. Globerson, K. Saenko, M. Hardt, and S. Levine (eds.), Advances in Neural Information Processing Systems, volume 36, pp. 34892-34916. Curran Associates, Inc., 2023. URL https://proceedings.neurips.cc/paper_files/paper/2023/file/6dcf277ea32ce3288914faf369fe6de0-Paper-Conference.pdf.
- Yunchao Liu, Jiajun Wu, Zheng Wu, Daniel Ritchie, William T. Freeman, and Joshua B. Tenenbaum. Learning to describe scenes with programs. In *International Conference on Learning Representations*, 2019. URL https://openreview.net/forum?id=SyNPk2R9K7.
- Wufei Ma, Angtian Wang, Alan Yuille, and Adam Kortylewski. Robust category-level 6D pose estimation with coarse-to-fine rendering of neural features. In *European Conference on Computer Vision*, pp. 492–508. Springer, 2022.
- Arun Mallya and Svetlana Lazebnik. Learning informative edge maps for indoor scene layout prediction. In *Proceedings of the IEEE international conference on computer vision*, pp. 936–944, 2015.
- Vikash K. Mansinghka, Tejas D. Kulkarni, Yura N. Perov, and Josh Tenenbaum. Approximate Bayesian image interpretation using generative probabilistic graphics programs. In C.J. Burges, L. Bottou, M. Welling, Z. Ghahramani, and K.Q. Weinberger (eds.), *Advances in Neural Information Processing Systems*, volume 26. Curran Associates, Inc., 2013. URL https://proceedings.neurips.cc/paper_files/paper/2013/file/fa14d4fe2f19414de3ebd9f63d5c0169-Paper.pdf.
- Jiayuan Mao, Chuang Gan, Pushmeet Kohli, Joshua B. Tenenbaum, and Jiajun Wu. The neuro-symbolic concept learner: Interpreting scenes, words, and sentences from natural supervision. In *International Conference on Learning Representations*, 2019. URL https://openreview.net/forum?id=rJgMlhRctm.
- Lars Mescheder, Michael Oechsle, Michael Niemeyer, Sebastian Nowozin, and Andreas Geiger. Occupancy networks: Learning 3D reconstruction in function space. In *Proceedings of the IEEE/CVF conference on computer vision and pattern recognition*, pp. 4460–4470, 2019.
- Tom Monnier, Jake Austin, Angjoo Kanazawa, Alexei A. Efros, and Mathieu Aubry. Differentiable Blocks World: Qualitative 3D Decomposition by Rendering Primitives. In *NeurIPS*, 2023.
- Yinyu Nie, Xiaoguang Han, Shihui Guo, Yujian Zheng, Jian Chang, and Jian Jun Zhang. Total3DUnderstanding: Joint layout, object pose and mesh reconstruction for indoor scenes from a single image. In *Proceedings of the IEEE/CVF Conference on Computer Vision and Pattern Recognition (CVPR)*, June 2020.

- Yinyu Nie, Angela Dai, Xiaoguang Han, and Matthias Nießner. Learning 3D scene priors with 2D supervision. In *Proceedings of the IEEE/CVF Conference on Computer Vision and Pattern Recognition (CVPR)*, pp. 792–802, June 2023.
- OpenAI. GPT-4 technical report. ArXiv preprint arXiv:2303.08774, 2023.
- Long Ouyang, Jeffrey Wu, Xu Jiang, Diogo Almeida, Carroll Wainwright, Pamela Mishkin, Chong Zhang, Sandhini Agarwal, Katarina Slama, Alex Ray, et al. Training language models to follow instructions with human feedback. *Advances in Neural Information Processing Systems*, 35:27730–27744, 2022.
- Jeong Joon Park, Peter Florence, Julian Straub, Richard Newcombe, and Steven Lovegrove. DeepSDF: Learning continuous signed distance functions for shape representation. In *Proceedings of the IEEE/CVF Conference on Computer Vision and Pattern Recognition (CVPR)*, June 2019.
- Despoina Paschalidou, Ali Osman Ulusoy, and Andreas Geiger. Superquadrics revisited: Learning 3D shape parsing beyond cuboids. In *Proceedings IEEE Conf. on Computer Vision and Pattern Recognition (CVPR)*, June 2019.
- Despoina Paschalidou, Luc Van Gool, and Andreas Geiger. Learning unsupervised hierarchical part decomposition of 3D objects from a single RGB image. In *Proceedings of the IEEE/CVF Conference on Computer Vision and Pattern Recognition*, pp. 1060–1070, 2020.
- Despoina Paschalidou, Angelos Katharopoulos, Andreas Geiger, and Sanja Fidler. Neural parts: Learning expressive 3D shape abstractions with invertible neural networks. In *Proceedings IEEE Conf. on Computer Vision and Pattern Recognition (CVPR)*, June 2021.
- Georgios Pavlakos, Xiaowei Zhou, Aaron Chan, Konstantinos G. Derpanis, and Kostas Daniilidis. 6-DOF object pose from semantic keypoints. In 2017 IEEE international conference on robotics and automation (ICRA), pp. 2011–2018. IEEE, 2017.
- Baolin Peng, Chunyuan Li, Pengcheng He, Michel Galley, and Jianfeng Gao. Instruction tuning with GPT-4, 2023.
- Alec Radford, Jeff Wu, Rewon Child, David Luan, Dario Amodei, and Ilya Sutskever. Language models are unsupervised multitask learners, 2019.
- Alec Radford, Jong Wook Kim, Chris Hallacy, Aditya Ramesh, Gabriel Goh, Sandhini Agarwal, Girish Sastry, Amanda Askell, Pamela Mishkin, Jack Clark, Gretchen Krueger, and Ilya Sutskever. Learning transferable visual models from natural language supervision. In Marina Meila and Tong Zhang (eds.), Proceedings of the 38th International Conference on Machine Learning, volume 139 of Proceedings of Machine Learning Research, pp. 8748–8763, 18–24 Jul 2021.
- Samyam Rajbhandari, Jeff Rasley, Olatunji Ruwase, and Yuxiong He. ZeRO: Memory optimizations toward training trillion parameter models. In *Proceedings of the International Conference for High Performance Computing, Networking, Storage and Analysis*, SC '20. IEEE Press, 2020. ISBN 9781728199986.
- Pradyumna Reddy, Michael Gharbi, Michael Lukac, and Niloy J. Mitra. Im2Vec: Synthesizing vector graphics without vector supervision. In *Proceedings of the IEEE/CVF Conference on Computer Vision and Pattern Recognition (CVPR)*, pp. 7342–7351, June 2021a.
- Pradyumna Reddy, Zhifei Zhang, Zhaowen Wang, Matthew Fisher, Hailin Jin, and Niloy Mitra. A multi-implicit neural representation for fonts. In M. Ranzato, A. Beygelzimer, Y. Dauphin, P.S. Liang, and J. Wortman Vaughan (eds.), Advances in Neural Information Processing Systems, volume 34, pp. 12637—12647. Curran Associates, Inc., 2021b. URL https://proceedings.neurips.cc/paper_files/paper/2021/file/6948bd44c91acd2b54ecdd1b132f10fb-Paper.pdf.
- Daxuan Ren, Jianmin Zheng, Jianfei Cai, Jiatong Li, and Junzhe Zhang. ExtrudeNet: Unsupervised inverse sketch-and-extrude for shape parsing. In *Computer Vision ECCV 2022*, pp. 482–498, Cham, 2022. Springer Nature Switzerland.

- Yuzhuo Ren, Shangwen Li, Chen Chen, and C-C Jay Kuo. A coarse-to-fine indoor layout estimation (CFILE) method. In Computer Vision–ACCV 2016: 13th Asian Conference on Computer Vision, Taipei, Taiwan, November 20-24, 2016, Revised Selected Papers, Part V 13, pp. 36-51. Springer, 2017.
- Marzia Riso, Davide Sforza, and Fabio Pellacini. pOp: Parameter optimization of differentiable vector patterns. Computer Graphics Forum, 41(4):161–168, 2022.
- Daniel Ritchie, Paul Guerrero, R. Kenny Jones, Niloy J. Mitra, Adriana Schulz, Karl D. D. Willis, and Jiajun Wu. Neurosymbolic models for computer graphics. *Computer Graphics Forum*, 42(2):545–568, 2023. doi: https://doi.org/10.1111/cgf.14775.
- Lawrence G. Roberts. *Machine perception of three-dimensional solids*. PhD thesis, Massachusetts Institute of Technology, 1963.
- Renato F. Salas-Moreno, Richard A. Newcombe, Hauke Strasdat, Paul HJ Kelly, and Andrew J. Davison. SLAM++: Simultaneous localisation and mapping at the level of objects. In *Proceedings of the IEEE conference on computer vision and pattern recognition*, pp. 1352–1359, 2013.
- Ari Seff, Wenda Zhou, Nick Richardson, and Ryan P. Adams. Vitruvion: A generative model of parametric CAD sketches. In *International Conference on Learning Representations*, 2022. URL https://openreview.net/forum?id=0w1C7s3UcY.
- Gopal Sharma, Rishabh Goyal, Difan Liu, Evangelos Kalogerakis, and Subhransu Maji. CSGNet: Neural shape parser for constructive solid geometry. In *The IEEE Conference on Computer Vision and Pattern Recognition (CVPR)*, June 2018a.
- Piyush Sharma, Nan Ding, Sebastian Goodman, and Radu Soricut. Conceptual Captions: A cleaned, hypernymed, image alt-text dataset for automatic image captioning. In *Proceedings of the 56th Annual Meeting of the Association for Computational Linguistics (Volume 1: Long Papers)*, pp. 2556–2565. Association for Computational Linguistics, July 2018b. doi: 10.18653/v1/P18-1238.
- Daeyun Shin, Zhile Ren, Erik B. Sudderth, and Charless C Fowlkes. 3D scene reconstruction with multi-layer depth and epipolar transformers. In *Proceedings of the IEEE/CVF international conference on computer vision*, pp. 2172–2182, 2019.
- Ishika Singh, Valts Blukis, Arsalan Mousavian, Ankit Goyal, Danfei Xu, Jonathan Tremblay, Dieter Fox, Jesse Thomason, and Animesh Garg. ProgPrompt: Generating situated robot task plans using large language models. In 2023 IEEE International Conference on Robotics and Automation (ICRA), pp. 11523–11530, 2023. doi: 10.1109/ICRA48891.2023.10161317.
- Vincent Sitzmann, Michael Zollhöfer, and Gordon Wetzstein. Scene representation networks: Continuous 3D-structure-aware neural scene representations. Advances in Neural Information Processing Systems, 32, 2019.
- Chunyi Sun, Junlin Han, Weijian Deng, Xinlong Wang, Zishan Qin, and Stephen Gould. 3D-GPT: Procedural 3D modeling with large language models. arXiv preprint arXiv:2310.12945, 2023.
- Rohan Taori, Ishaan Gulrajani, Tianyi Zhang, Yann Dubois, Xuechen Li, Carlos Guestrin, Percy Liang, and Tatsunori B. Hashimoto. Stanford Alpaca: An instruction-following LLaMA model. https://github.com/tatsu-lab/stanford_alpaca, 2023.
- Alykhan Tejani, Danhang Tang, Rigas Kouskouridas, and Tae-Kyun Kim. Latent-class Hough forests for 3D object detection and pose estimation. In *Computer Vision ECCV 2014*, pp. 462–477. Springer International Publishing, 2014.
- Yonglong Tian, Andrew Luo, Xingyuan Sun, Kevin Ellis, William T. Freeman, Joshua B. Tenenbaum, and Jiajun Wu. Learning to infer and execute 3D shape programs. In *International Conference on Learning Representations*, 2019. URL https://openreview.net/forum?id=rylNH20qFQ.

- Hugo Touvron, Thibaut Lavril, Gautier Izacard, Xavier Martinet, Marie-Anne Lachaux, Timothée Lacroix, Baptiste Rozière, Naman Goyal, Eric Hambro, Faisal Azhar, Aurelien Rodriguez, Armand Joulin, Edouard Grave, and Guillaume Lample. LLaMA: Open and efficient foundation language models, 2023.
- Shubham Tulsiani and Jitendra Malik. Viewpoints and keypoints. In *Proceedings of the IEEE Conference on Computer Vision and Pattern Recognition*, pp. 1510–1519, 2015.
- Shubham Tulsiani, Hao Su, Leonidas J. Guibas, Alexei A. Efros, and Jitendra Malik. Learning shape abstractions by assembling volumetric primitives. In *Proceedings of the IEEE Conference on Computer Vision and Pattern Recognition*, pp. 2635–2643, 2017.
- Anton van den Hengel, Chris Russell, Anthony Dick, John Bastian, Daniel Pooley, Lachlan Fleming, and Lourdes Agapito. Part-based modelling of compound scenes from images. In *Proceedings of the IEEE Conference on Computer Vision and Pattern Recognition*, pp. 878–886, 2015.
- Vaibhav Vavilala and David Forsyth. Convex decomposition of indoor scenes. In *Proceedings of the IEEE/CVF International Conference on Computer Vision*, pp. 9176–9186, 2023.
- O. Št'ava, B. Beneš, R. Měch, D. G. Aliaga, and P. Krištof. Inverse procedural modeling by automatic generation of L-systems. *Computer Graphics Forum*, 29(2):665–674, 2010.
- O. Št'ava, S. Pirk, J. Kratt, B. Chen, R. Měch, O. Deussen, and B. Benes. Inverse procedural modelling of trees. *Computer Graphics Forum*, 33(6):118–131, 2014.
- Angtian Wang, Adam Kortylewski, and Alan L. Yuille. NeMo: Neural mesh models of contrastive features for robust 3D pose estimation. In 9th International Conference on Learning Representations, ICLR 2021, Virtual Event, Austria, May 3-7, 2021. OpenReview.net, 2021a. URL https://openreview.net/forum?id=pmj131uIL9H.
- Gu Wang, Fabian Manhardt, Federico Tombari, and Xiangyang Ji. GDR-Net: Geometry-guided direct regression network for monocular 6D object pose estimation. In *Proceedings of the IEEE/CVF Conference on Computer Vision and Pattern Recognition (CVPR)*, pp. 16611–16621, June 2021b.
- He Wang, Srinath Sridhar, Jingwei Huang, Julien Valentin, Shuran Song, and Leonidas J. Guibas. Normalized object coordinate space for category-level 6D object pose and size estimation. In *Proceedings of the IEEE/CVF Conference on Computer Vision and Pattern Recognition*, pp. 2642–2651, 2019.
- Nanyang Wang, Yinda Zhang, Zhuwen Li, Yanwei Fu, Wei Liu, and Yu-Gang Jiang. Pixel2Mesh: Generating 3D mesh models from single RGB images. In *Proceedings of the European Conference on Computer Vision (ECCV)*, September 2018.
- Yizhong Wang, Yeganeh Kordi, Swaroop Mishra, Alisa Liu, Noah A. Smith, Daniel Khashabi, and Hannaneh Hajishirzi. Self-instruct: Aligning language models with self-generated instructions. In Anna Rogers, Jordan Boyd-Graber, and Naoaki Okazaki (eds.), Proceedings of the 61st Annual Meeting of the Association for Computational Linguistics (Volume 1: Long Papers), pp. 13484–13508, Toronto, Canada, July 2023. Association for Computational Linguistics. doi: 10.18653/v1/2023.acl-long.754. URL https://aclanthology.org/2023.acl-long.754.
- Karl DD Willis, Yewen Pu, Jieliang Luo, Hang Chu, Tao Du, Joseph G. Lambourne, Armando Solar-Lezama, and Wojciech Matusik. Fusion 360 gallery: A dataset and environment for programmatic CAD construction from human design sequences. *ACM Transactions on Graphics (TOG)*, 40(4):1–24, 2021.
- Jiajun Wu, Joshua B. Tenenbaum, and Pushmeet Kohli. Neural scene de-rendering. In *Proceedings of the IEEE Conference on Computer Vision and Pattern Recognition*, pp. 699–707, 2017.
- Yu Xiang, Tanner Schmidt, Venkatraman Narayanan, and Dieter Fox. PoseCNN: A convolutional neural network for 6D object pose estimation in cluttered scenes, 2018.

- Xianghao Xu, Wenzhe Peng, Chin-Yi Cheng, Karl D.D. Willis, and Daniel Ritchie. Inferring CAD modeling sequences using zone graphs. In *Proceedings of the IEEE/CVF Conference on Computer Vision and Pattern Recognition (CVPR)*, pp. 6062–6070, June 2021.
- Le Xue, Mingfei Gao, Chen Xing, Roberto Martín-Martín, Jiajun Wu, Caiming Xiong, Ran Xu, Juan Carlos Niebles, and Silvio Savarese. ULIP: Learning a unified representation of language, images, and point clouds for 3D understanding. In *Proceedings of the IEEE/CVF Conference on Computer Vision and Pattern Recognition*, pp. 1179–1189, 2023.
- Shunyu Yao, Tzu Ming Hsu, Jun-Yan Zhu, Jiajun Wu, Antonio Torralba, Bill Freeman, and Josh Tenenbaum. 3D-aware scene manipulation via inverse graphics. *Advances in Neural Information Processing Systems*, 31, 2018.
- Kexin Yi, Jiajun Wu, Chuang Gan, Antonio Torralba, Pushmeet Kohli, and Josh Tenenbaum. Neural-symbolic VQA: Disentangling reasoning from vision and language understanding. In S. Bengio, H. Wallach, H. Larochelle, K. Grauman, N. Cesa-Bianchi, and R. Garnett (eds.), Advances in Neural Information Processing Systems, volume 31. Curran Associates, Inc., 2018. URL https://proceedings.neurips.cc/paper_files/paper/2018/file/5e388103a391daabe3de1d76a6739ccd-Paper.pdf.
- Fenggen Yu, Zhiqin Chen, Manyi Li, Aditya Sanghi, Hooman Shayani, Ali Mahdavi-Amiri, and Hao Zhang. CAPRI-Net: Learning compact CAD shapes with adaptive primitive assembly. In *Proceedings of the IEEE/CVF Conference on Computer Vision and Pattern Recognition (CVPR)*, pp. 11768–11778, June 2022.
- Alan Yuille and Daniel Kersten. Vision as Bayesian inference: Analysis by synthesis? *Trends in cognitive sciences*, 10(7):301–308, 2006.
- Biao Zhang and Rico Sennrich. Root mean square layer normalization. In H. Wallach, H. Larochelle, A. Beygelzimer, F. d'Alché-Buc, E. Fox, and R. Garnett (eds.), *Advances in Neural Information Processing Systems*, volume 32. Curran Associates, Inc., 2019. URL https://proceedings.neurips.cc/paper_files/paper/2019/file/1e8a19426224ca89e83cef47f1e7f53b-Paper.pdf.
- Cheng Zhang, Zhaopeng Cui, Yinda Zhang, Bing Zeng, Marc Pollefeys, and Shuaicheng Liu. Holistic 3D scene understanding from a single image with implicit representation. In *Proceedings of the IEEE/CVF Conference on Computer Vision and Pattern Recognition (CVPR)*, pp. 8833–8842, June 2021.
- Hongxin Zhang, Weihua Du, Jiaming Shan, Qinhong Zhou, Yilun Du, Joshua B. Tenenbaum, Tianmin Shu, and Chuang Gan. Building cooperative embodied agents modularly with large language models. arXiv preprint arXiv:2307.02485, 2023a.
- Xiang Zhang, Zeyuan Chen, Fangyin Wei, and Zhuowen Tu. Uni-3D: A universal model for panoptic 3D scene reconstruction. In *Proceedings of the IEEE/CVF International Conference on Computer Vision*, pp. 9256–9266, 2023b.
- Yi Zhou, Connelly Barnes, Jingwan Lu, Jimei Yang, and Hao Li. On the continuity of rotation representations in neural networks. In *Proceedings of the IEEE/CVF Conference on Computer Vision and Pattern Recognition (CVPR)*, June 2019.
- Deyao Zhu, Jun Chen, Xiaoqian Shen, Xiang Li, and Mohamed Elhoseiny. MiniGPT-4: Enhancing vision-language understanding with advanced large language models. arXiv preprint arXiv:2304.10592, 2023.

A Further Training Details

We finetune the LLaMA 1-based Vicuna 1.3 model² with LoRA (Hu et al., 2022a). We use the HuggingFace Transformers and PEFT libraries, along with DeepSpeed ZeRO-2 (Rajbhandari et al., 2020). In all experiments, we use a lora_r of 128, a lora_alpha of 256, a LoRA learning rate of 2e-05, a linear projector learning rate of 2e-05, a numeric head learning rate of 2e-04, and a cosine learning-rate schedule. All models are trained with an effective batch size of 32 with bfloat16 mixed-precision training. Both the cross-entropy next-token-prediction and mean-square-error losses are given a weight of 1.

The models for the CLEVR and parameter-space generalization experiments are trained for 40k steps. The 6-DoF pose-estimation models are trained for 200k steps.

We use the frozen CLIP visual tokenizer from ³. This CLIP variant has an input size of 336x336 pixels. For the CLEVR evaluation, we render images at the original size of 480x320 to ensure compatibility with NS-VQA, but pad and resize them for use with our model. For the remaining evaluations we directly render images at a resolution of 336x336.

We employ greedy token sampling across evaluations.

B Further CLEVR Data-Generation Details

The original CLEVR dataset is rendered with random positional jitter in both the lights and camera. This information is not recorded in the public dataset, so we re-render CLEVR-CoGenT with a fixed camera position, but maintain the randomness in the lighting.

C Further Numeric-Head Details

Our numeric head is composed of a tanh layer, followed by a linear layer, a GELU activation, and a final linear projection. The final LLaMA hidden state is passed through an RMS norm (Zhang & Sennrich, 2019) before it is shared between the token head and numeric head, which re-scales but does not re-center the embedding.

During training, the locations of these tokens in the ground-truth sequence are known so they can be masked to apply the MSE loss. During sampling, the position of these tokens is not pre-known and dependent on the generated sequence. We first generate the token-only sequence and then substitute the estimated numbers back in with a second pass.

²https://huggingface.co/lmsys/vicuna-7b-v1.3

³https://huggingface.co/openai/clip-vit-large-patch14-336

Table S.1: Full CLEVR Data-Efficiency Results. (Sec. 4.1)

(a) ID (b) OOD

| ↓L2 、 | Count †Size | ↑Color ↑Mat. | †Shape | | ↓L2 ↓Count | †Size | ↑Color | ↑Mat. | ↑Shape |
|-------------------------------|-------------------|-----------------------|--------|-------|------------------|-------|--------|-------|--------|
| 500 | | | | 500 | | | | | |
| <u>Char</u> 1.15 | 0.30 87.58 | 78.23 87.09 | 83.25 | Char | 1.13 0.36 | 87.21 | 75.51 | 85.57 | 79.50 |
| Float 0.98 | 0.44 91.43 | 85.51 90.73 | 89.29 | Float | 1.01 0.53 | 90.71 | 79.45 | 89.24 | 84.42 |
| 1000 | | | | 1000 | | | | | |
| $\overline{\text{Char}}$ 0.73 | 0.18 97.14 | $94.54 	ext{ } 96.50$ | 95.98 | Char | 0.74 0.21 | 96.25 | 92.19 | 94.87 | 90.45 |
| Float 0.39 | 0.18 98.96 | 98.69 98.53 | 98.40 | Float | 0.41 0.23 | 98.92 | 96.49 | 97.75 | 94.75 |
| 2000 | | | | 2000 | | | | | |
| $\overline{\text{Char}}$ 0.35 | 0.08 99.57 | 99.35 99.09 | 99.30 | Char | 0.36 0.11 | 99.52 | 97.56 | 98.66 | 92.26 |
| Float 0.26 | 0.09 99.55 | 99.28 99.04 | 99.23 | Float | 0.28 0.12 | 99.29 | 97.33 | 98.66 | 94.76 |
| 4000 | | | | 4000 | | | | | |
| $\overline{\text{Char}}$ 0.21 | 0.05 99.71 | 99.58 99.27 | 99.51 | Char | 0.22 0.06 | 99.74 | 98.60 | 99.33 | 93.50 |
| Float 0.16 | 0.05 99.77 | 99.71 99.53 | 99.59 | Float | 0.17 0.05 | 99.80 | 98.14 | 99.21 | 93.14 |

Table S.2: Full SO(3) Range-Gap Results. (Sec. 4.2.2)

(a) ID (b) OOD

| | ↓Geod. | †Size | ↑Color | ↑Mat. | †Shape | | ↓Geod. | †Size | ↑Color | ↑Mat. | ↑Shape |
|-----------|--------|--------|--------|-------|--------|--------------------------|--------|--------|--------|-------|--------|
| Char | | | | | | Char | | | | | |
| Ext-Euler | 67.31 | 99.80 | 100.00 | 97.80 | 98.70 | Ext-Euler | 78.21 | 100.00 | 99.90 | 97.50 | 99.40 |
| Int-Euler | 46.86 | 99.90 | 100.00 | 97.10 | 98.30 | ${\rm Int\text{-}Euler}$ | 68.50 | 100.00 | 100.00 | 97.90 | 99.30 |
| AA | 53.74 | 100.00 | 100.00 | 97.40 | 98.30 | AA | 62.80 | 100.00 | 100.00 | 98.10 | 99.30 |
| 6D | 77.69 | 100.00 | 99.90 | 97.40 | 98.60 | 6D | 104.53 | 100.00 | 99.90 | 97.20 | 99.00 |
| Float | | | | | | Float | | | | | |
| Ext-Euler | 41.25 | 100.00 | 100.00 | 98.00 | 98.60 | Ext-Euler | 42.03 | 100.00 | 100.00 | 97.20 | 99.10 |
| Int-Euler | 27.05 | 99.90 | 100.00 | 97.70 | 99.30 | ${\rm Int\text{-}Euler}$ | 43.49 | 100.00 | 100.00 | 97.30 | 99.40 |
| AA | 26.58 | 100.00 | 100.00 | 97.50 | 99.00 | AA | 24.96 | 100.00 | 100.00 | 97.80 | 99.40 |
| 6D | 17.76 | 100.00 | 100.00 | 97.40 | 99.30 | 6D | 27.12 | 100.00 | 100.00 | 98.10 | 99.50 |



Figure S.1: Real-World ShapeNet 6-DoF Samples. (Sec. 4.3.2) Real-world sample reconstructions from the ShapeNet 6-Dof pose-estimation experiment. We observe that the model is sensitive to OOD camera configurations. During data generation, the camera is assigned a random pitch and radius, with its optical axis fixed passing through the global origin. As such, we find that the model learns the bias and is limited by the expressivity of the training-data-generation framework, and, while it effectively interpolates values, it struggles to extrapolate outside of the camera configurations on which it was trained on. We observe that the model is still, however, often able to identify the first few most-salient objects in the scene and produce meaningful assets (the first two in each of these samples being the rightmost chair then the table) before attempting to explain background features.





Figure S.2: CLEVR-CoGenT Train Sample. (Sec. 4.1)



add(x=0.292, y=0.266)

 $Figure \ S.3: \ \textbf{2D Parameter-Space-Generalization Train Sample.} \ (Sec.\ 4.2.1)$



add(shape='airliner', size='tiny', color='green', material='matte', rotation=(-0.798, 0.124, 0.590, -0.562, -0.507, -0.654))

Figure S.4: SO(3) Range-Gap Train Sample. (Sec. 4.2.2)



```
add(loc=(6.355, -4.600, 4.206), color='Mahogany', shape='jet', material='matte', rotation=(0.941, -0.337, 0.022, -0.303, -0.815, 0.493))
```

Figure S.5: Single-Object 6-DoF Train Sample. (Sec. 4.3.1)



```
add(rotation=(0.999, 0.024, -0.042, 0.024, 0.496, 0.868), color='Olive Green',

→ loc=(2.228, 0.057, -10.362), shape='tables_0010')
add(rotation=(0.934, 0.177, -0.310, 0.163, 0.561, 0.812), loc=(0.032, 1.816, -12.639),

→ color='Melon', shape='chairs_0055')
add(loc=(-3.707, 1.009, -10.332), rotation=(-0.235, 0.481, -0.845, -0.689, -0.696,

→ -0.204), shape='chairs_0008', color='Red Violet')
```

Figure S.6: ShapeNet 6-DoF Train Sample. (Sec. 4.3.2)

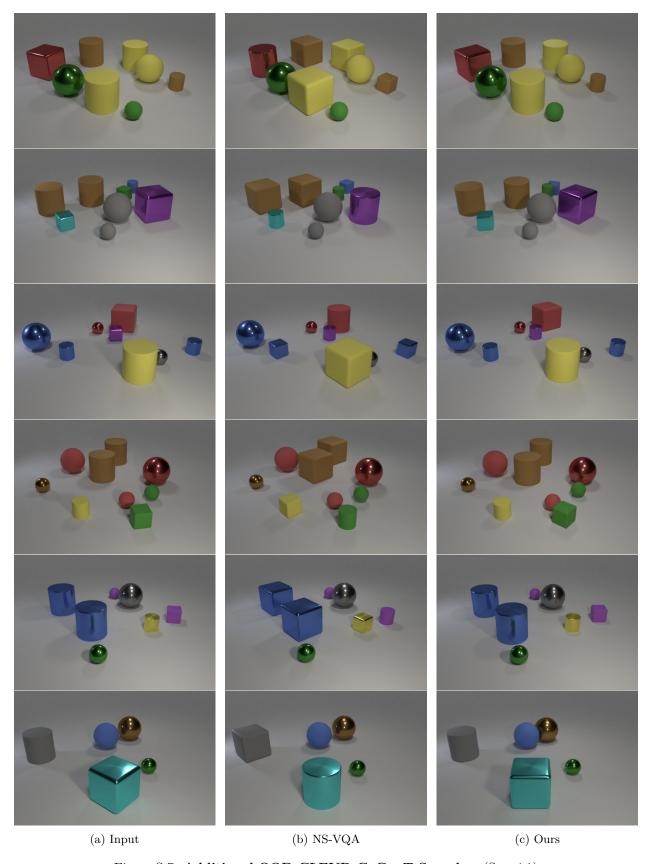


Figure S.7: Additional OOD CLEVR-CoGenT Samples. (Sec. 4.1)




Figure S.8: ID ShapeNet 6-DoF Samples. (Sec. 4.3.2) Input-output pairs are shown left-to-right.




Figure S.9: Additional OOD ShapeNet 6-DoF Samples. (Sec. 4.3.2) Input—output pairs are shown left-to-right.



Figure S.10: Additional OOD Single-Object 6-DoF Samples. (Sec. 4.3.1) Input-output pairs are shown left-to-right.