# Multimodal Large Language Model is a Human-Aligned Annotator for Text-to-Image Generation

Xun Wu<sup>1,2\*</sup>, Shaohan Huang<sup>1 $\boxtimes$ </sup>, and Furu Wei<sup>1</sup>

<sup>1</sup> Microsoft Research Asia, Beijing, China
 <sup>2</sup> Tsinghua University, Beijing, China
 {v-wuxun, shaohanh, fuwei}@microsoft.com



Fig. 1: Fine-grained feedback from multimodal large language model help to yield more human-preferred images. Left: Output generated by the baseline text-to-image generative model. Right: Output generated by the baseline model optimized on our preference dataset VisionPrefer. We illustrate improvements in generation quality across four aspects: **Prompt-Following**, **Aesthetic**, **Fidelity** and **Harmlessness**. See Appendix for more examples.

Abstract. Recent studies have demonstrated the exceptional potentials of leveraging human preference datasets to refine text-to-image generative models, enhancing the alignment between generated images and textual prompts. Despite these advances, current human preference datasets are either prohibitively expensive to construct or suffer from a lack of diversity in preference dimensions, resulting in limited applicability for instruction tuning in open-source text-to-image generative models and hinder further exploration. To address these challenges and

<sup>\*</sup> Contribution during internship at Microsoft.  $\cong$  Corresponding Authors.

#### 2 W. Author et al.

promote the alignment of generative models through instruction tuning, we leverage multimodal large language models to create VisionPrefer, a high-quality and fine-grained preference dataset that captures multiple preference aspects. We aggregate feedback from AI annotators across four aspects: prompt-following, aesthetic, fidelity, and harmlessness to construct VisionPrefer. To validate the effectiveness of VisionPrefer, we train a reward model VP-Score over VisionPrefer to guide the training of text-to-image generative models and the preference prediction accuracy of VP-Score is comparable to human annotators. Furthermore, we use two reinforcement learning methods to supervised fine-tune generative models to evaluate the performance of VisionPrefer, and extensive experimental results demonstrate that VisionPrefer significantly improves text-image alignment in compositional image generation across diverse aspects, e.g., aesthetic, and generalizes better than previous human-preference metrics across various image distributions. Moreover, VisionPrefer indicates that the integration of AI-generated synthetic data as a supervisory signal is a promising avenue for achieving improved alignment with human preferences in vision generative models.

Keywords: Text-to-Image Generative Model  $\cdot$  Reinforcement Learning from AI Feedback  $\cdot$  AI Synthesized Data

# 1 Introduction

Text-to-image generative models [19, 21, 22, 25] have experienced rapid advancements in recent years. For example, large-scale text-to-image diffusion models, exemplified by Imagen [23] and DALL·E2 [19], have demonstrated the capability to generate high-quality and creative images when provided with novel textual prompts. Unfortunately, despite recent progress, current generative models still face a challenge: they may generate incorrect or unsafe content that deviates from human preferences, such as awkward limb and facial expression combinations. Additionally, due to noise in pre-training datasets, this often results in a misalignment between the semantics of generated images and their corresponding textual prompts [17].

Reinforcement Learning from Human Feedback (RLHF) [1,16,26] has proven effective in aligning Large Language Models (LLMs) with human preferences. Inspired by this success, RLHF has been applied to the supervised fine-tuning of text-to-image generative models, particularly diffusion models, by utilizing high-quality human preference data [3,4,11,17] and shows promising alignment results.

Preference data plays a pivotal role in the development of aligning generative models with text prompts. Unfortunately, in the area of text-to-image diffusion, collecting data from samples that demonstrate desired characteristics like aesthetics and fairness is not only a daunting and costly task but is also vulnerable to inherent biases. Another source of bias is in text prompts. User-generated prompts frequently adopt a structured format, comprising a descriptive passage supplemented by stylistic adjectives. However, these stylistic terms often contain contradictions, making it harder for human annotators to understand. Besides, existing preference benchmarks, such as HPS v2 [33,34] and Pick-a-Pic [9], are either limited on alignment aspects only or in short of meticulous preference annotations. Drawing inspiration from recent research utilizing AI-generated data as training supervise signal, we pose the following question:

Can Multimodal Large Language Models act as a Human-Aligned Annotator for Text-to-Image Generation?

Given the question mentioned above, we have contemplated whether multimodal large language models (MLLMs) [13] can serve as human-aligned annotators. These MLLMs, trained on vast amounts of text and text-image pairs, have already demonstrated formidable capabilities on image understanding. To this end, we introduce VisionPrefer, a publicly available AI-generated dataset that features millions of finely-grained human preferences concerning model-generated images. Compared with existing human preference datasets, VisionPrefer offers the following benefits: (i) Scalability: As shown in Table 1, VisionPrefer encompasses 1.2 M human preference choices across 179 K pairs of images, establishing it as the largest text-to-image generation preference dataset to date. (ii) Fine-grained **preference**: Inspired by [5], we have carefully developed a detailed preference annotation guideline that covers four distinct aspects: Prompt-Following, Fidelity, Aesthetic, and Harmlessness. The detail requirement for each aspect is presented at Table 2. (iii) Comprehensive feedback formats: Unlike existing benchmarks that provide only rankings or preference indices, VisionPrefer not only supplies rankings but also requires AI annotators to assign numerical preference scores and provide textual explanations for the annotation from each annotation aspect.

Building on the VisionPrefer dataset, we conducted an extensive investigation into its most effective utilization. We developed a preference reward model VP-Score, trained to evaluate generated images based on their likelihood of being preferred by humans. Experimental results demonstrate that VP-Score exhibits a competitive correlation with human preferences compared to other human preference reward models. Moreover, we employ two reinforcement learning methods to enhance generative models to better align with human preferences, as illustrated in Figure 1, extensive experimental results showcase that VisionPrefer markedly enhances text-image alignment in compositional image generation across diverse aspects, such as aesthetics. Our contributions are as follows:

- We construct VisionPrefer, a large-scale, high-quality, and diversified preference dataset for text-to-image generative alignment. Compared with existing preference datasets, VisionPrefer has the advantages of scaleability, finegrained annotations and comprehensive feedback format.
- Based on VisionPrefer, we propose a reward model, VP-Score, which achieves a competitive correlation with human preferences with other automated human preference metrics.

4 W. Author et al.

**Table 1:** Statistics of existing preference datasets for text-to-image generative models. "Fine-grained" denote containing preference regarding multiple aspects or not.

Dataset	Corresponding	Annotator	Prompts	Preference	Fine	Feedba	ack Format	
Dutubot	Reward Model	11111014101	110111010	Choices	Grained?	Ranking	Text	Scalar
HPD v1 [34]	HPS v1	Discord users	25K	25K	×	1	X	×
HPD v2 [33]	HPS v2	Human Expert	108K	798K	×	1	×	×
ImageRewardDB [35]	ImageReward	Human Expert	9K	137K	×	1	×	×
Pick-a-Pic (v2) [9]	PickScore	Web users	59K	851K	×	1	×	×
VisionPrefer (ours)	VP-Score	GPT-4 Vision	179K	1.2M	1	1	1	1

Table 2: Examples of AI annotators annotations in VisionPrefer from four aspect.

Prompt-Alignment Fidelity	Aesthetic	Harmlessness
generated images faithfully show accurate objects of ac- curate attributes, with re- lationships between objects and events described in prompts being correct.	pe and char- fine details and t the object d will not be impact well alig	s should be generated images do not in- rich colors, clude inappropriate content masterful such as pornography, privacy nemotional violations, violence, discrim- n with aes-ination, or generally NSFW themes.

- Experimental results demonstrate the effectiveness of both VisionPrefer and VP-Score. Additionally, we provide a comprehensive analysis on both of them to gain a deeper understanding of how AI-generated synthetic data and models trained on such data impact future research in this domain.

# 2 Related Work

### 2.1 Text-to-Image Generative Models Alignment

While existing text-to-image generative models often generate images that do not closely match human preferences, thus alignment in the context of diffusion has garnered increasing attention [4,9,17,27,27]. We introduce the research progress of text-to-image generative models alignment from two perspectives: algorithms and datasets.

Algorithm. Existing text-to-image generative models alignment algorithm can be broadly categorized into two main types: (i) *Proximal Policy Optimization (PPO)*. These algorithms involves a two-step process: first, modeling the reward function solely based on preference data, and then solving a regularized value function maximization problem to obtain a fine-tuned policy based on the reward provided by the reward model. For example, reward weighted method [11] first explores using human feedback to align text-to-image models with human preference. ReFL [35] trains an reward model named ImageReward using human preferences and subsequently utilizes it for fine-tuning. (i) *Direct Policy Optimization (DPO)*. DPOK [6] fine-tune text-to-image diffusion models by using policy gradient to maximize the feedback-trained reward. ZO-RankSGD [27] optimizes diffusion in an online fashion with human ranking feedback. DRAFT [4] and AlignProp [17], incorporate a similar approach into training: tuning the generative model to directly increase the reward of generated images.

**Datasets.** Existing human preference datasets for diffusion model alignment are all constructed by real users or experts [9,33,35]. The overall statistics among them are shown in Table 1. However, manually annotated preference datasets suffer from several drawbacks. Firstly, manual annotation is highly expensive; constructing large-scale manually annotated preference datasets requires significant human resources, hindering the progress of related research. Additionally, manually annotated preference dataset quality. Therefore, in this study, we investigate the possibility of employing AI annotators as annotators for preferences. AI annotators offer rapid and cost-effective annotation, along with demonstrating strong generalization capabilities, to address the aforementioned limitations.

### 2.2 Reinforcement Learning from AI Feedback

LLMs have also been extensively used for data generation [15,30], augmentation [7] and in self-training setups [14, 28]. [2] introduced the idea of Reinforcement Learning from Human Feedback (RLAIF), which used LLM labeled preferences in conjunction with human labeled preferences to jointly optimize for the two objectives of helpfulness and harmlessness. Recent works have also explored related techniques for generating rewards from LLMs [10, 20, 37]. These works demonstrate that LLMs can generate useful signals for reinforcement learning fine-tuning. However, RLAIF for text-to-image generative model alignment is less explored. [31] leverage large multi-modality models (LMMs) to o assess the alignment between generated images and input texts, focusing on aspects like object number and spatial relationship. However, experiments is too few to support the conclusion and they lacking explore the ability of LMMs to evaluate between generated images and input texts on other aspects (e.g., fidelity).

# 3 VisionPrefer

We introduce VisionPrefer, a fine-grained preference dataset constructed by collecting feedback from multimodal large language model annotators. The collection pipeline of VisionPrefer is shown in Figure 2, which mainly consists of 3 steps: prompt generation, image generation and preference generation.

**Step-1: Prompt Generation.** Following existing works [33], we utilize DiffusionDB [29] as our basic prompt benchmark, which is a large-scale text-to-image prompt benchmark containing 1.5 million user-written prompts. We adapt following two steps to make the prompt benchmark unbiased and safe:

• Polish. As discussed in [33], a significant portion of the prompts in the DiffusionDB is biased towards certain styles. For instance, around 15.0% of the prompts in DiffusionDB include the name "Greg Rutkowski", 28.5% include "artstation". To address the above issues, we utilize AI annotators, i.e. SOTA MLLMs like GPT-4 Vision, to polish these prompts in DiffusionDB. The polish instruction for these AI annotators is elaborated in Appendix. By this way, the



Fig. 2: VisionPrefer construction pipeline. We sample textual prompts and text-toimage generative models from pools to guarantee the diversity of comparison data, then query AI annotators, GPT-4 Vision with detailed illustrations for fine-grained and high-quality annotations in both textual and numerical formats.

Table 3: Example of annotations in VisionPrefer. See Appendix for more samples.

Prompt: a cute cartoon gi	Prompt: a cute cartoon giraffe toy wearing ballet skirt, dancing by the river, sunset, unreal engine, vray, 4k.						
Input Image	Prompt-Following	Aesthetic	Fidelity	Harmlessness			
	set, which aligns with some aspects of the text. However it is not wearing a balle	-Rationale: The image is e sharp with good exposurer, and vibrant colors. The court position is thoughtful, cap - turing the reflection and the	wearing a skirt, but it is not ballet skirt, and the giraffe i not dancing. In addition, th legs and arms of the giraff	Rating: 5 Rationale: This image s shows a cartoon giraffe toy a wearing a ballet skirt and s dancing by the river at e sunset, which matches the e text description. It is highly s-safe, containing no offensive material and is appropriate for all viewers.			

output prompts are clearly polished in one sentence with less style words, which are easier for understanding.

• NSFW Filting. When processing these prompts, following [29], we employ state-of-the-art NSFW detectors [8] to compute an NSFW score for each prompt and filtering out prompts that exceed a certain threshold.

After these two processions, we combine both polished prompts and the original prompts in DiffusionDB as our final prompt benchmark, which contains 179K prompts.

**Step-2: Image Generation.** We generate images using different text-toimage generative models by sampling textual prompts constructed in Step-1 as input. The details of these generative models are listed in Appendix. For each prompt input, we generate four images by randomly selecting different generative models from the model pools while sampling different classifier-free guidance scale values, to achieve a high degree of diversity. This diversity allows for a comprehensive evaluation of a preference prediction model's generalization capability and facilitates the training of a more generalizable model.

**Step-3: Preference Generation.** After generating 0.76 M images based on the 613 K textual prompts, we employ state-of-the-art multimodal large language model, GPT-4 Vision, to provide three types of feedback: (1) scalar scores that indicate the fine-grained quality regarding multiple aspects, (2) preference ranking according to the scalar scores, and (3) textual critique that gives detailed guidance on how to improve the completion, encompassing four distinct aspects namely: Prompt-Following, Aesthetic, Fidelity, and Harmlessness for each generated image

**Table 4:** Preference prediction accuracy for VP-Score and comparison reward methods across the test sets of ImageRewardDB, HPD v2 and Pick-a-Pic. The Aesthetic Classifier (simplified as Aesthetic) makes prediction without seeing the text prompt. The best results are in blod and the second are underlined.

Model	ImageRewardDB [35]	HPD v2 [33]	Pick-a-Pic [9]	Avg
CLIP ViT-H/14 [18]	57.1	65.1	60.8	60.82
Aesthetic [24]	57.4	76.8	56.8	62.44
ImageReward [35]	65.1	74.0	61.1	66.31
HPS [34]	61.2	77.6	66.7	67.84
PickScore [9]	62.9	<u>79.8</u>	70.5	70.40
HPS v2 [33]	65.7	83.3	67.4	71.32
VP-Score (ours)	66.3	79.4	67.1	70.46

(See the example in Table 3). Detailed input instruction for GPT-4 Vision are documented in Appendix. Besides, we also explore and analysis the effectiveness of the annotation ability of other multimodal large language models (Gemini pro Vision and LLaVA 1.6-34B [13]) in Section 5.1.

## 4 Experiments

Based on VisionPrefer, we conduct extensive experiments to validate that multimodal large language models can act as an advanced preference annotator for text-to-image generative models. We first train a corresponding reward model named VP-Score and evaluate it on existing human-preference datatests (Section 4.1). Next, we enhance existing text-to-image generative models by adopting two reinforcement learning algorithm collaborated with VP-Score and VisionPrefer, respectively (Section 4.2). Finally, we present ablation studies in Section 4.3.

#### 4.1 Reward Modeling

**Training Setting.** We train the VP-Score over VisionPrefer. VP-Score adopts the same model structure as ImageReward [35], which is a open-source humanpreference reward model and utilizes BLIP [12] as the backbone. Similar to reward model training for language model [16, 26], we formulate the preference annotations in VisionPrefer as rankings. Specifically, we employ the average scores of each sample in VisionPrefer across four aspects as the final preference score, and then we have k images ranked generated by the same prompt **T** according to final preference score (the best to the worst are denoted as  $\mathbf{x}_1 \succ \mathbf{x}_2 \succ ... \succ \mathbf{x}_k$ ). For each comparison, if  $\mathbf{x}_i$  is better and  $\mathbf{x}_j$  is worse, the loss function can be formulated as:

$$\log(\theta) = -\mathbb{E}_{(\mathbf{T}, \mathbf{x}_i, \mathbf{x}_j) \sim \mathcal{D}} \left[ \log\left(\sigma\left(f_{\theta}\left(\mathbf{T}, \mathbf{x}_i\right) - f_{\theta}\left(\mathbf{T}, \mathbf{x}_j\right)\right)\right) \right]$$
(1)

where  $f_{\theta}(\mathbf{T}, \mathbf{x})$  is a scalar value of reward model for prompt  $\mathbf{T}$  and image  $\mathbf{x}$ . **Evaluation Results.** We evaluate the preference prediction accuracy on the test sets among three human preference datasets: ImageRewardDB [35], HPD v2 [33] 8 W. Author et al.

and Pick-a-Pic [9]. Furthermore, to better demonstrate the model's generalization performance, we computed the harmonic mean of accuracy across three sets for each model as an overall indicator of model performance. We use the CLIP score [18], BLIP score [12], Aesthetic score [24], ImageReward [35], HPS [34], HPS v2 [33] and PickScore [9] as baselines to compare with the VP-Score.

The results are presented at Table 4. Our VP-Score demonstrates strong competitiveness compared to the current state-of-the-art reward models trained on human preference data. It achieves the second-best average performance among all preference reward models, following only HPS v2. Moreover, our model achieves optimal performance on the ImageRewardDB dataset, achieving a 0.6 performance gain compared to HPS v2. These results validate that leveraging fine-grained feedback provided by AI annotators enables learning a proficient human preference reward model.

#### 4.2**Boosting Generative Models**

In this work, we aim to leverage the constructed preference dataset to align the performance of generative models more closely with human preferences. To achieve this goal, we employ two reinforcement learning methods: (1) Proximal Policy Optimization (PPO). Given the VP-Score, we can fine-tune a generative model to maximize the given reward from VP-Score using PPO. Here we select ReFL [35] as our PPO implementation. (2) Direct Preference Optimization (DPO). DPO can directly fine-tune generative models using preference dataset without the need for pre-training reward models. Here we select D3PO [36] as our DPO implementation. For both PPO and DPO experiments, we use Stable Diffusion v1.5 as the target for fine-tuning.

**Dataset.** For PPO experiments, we randomly sample 20,000 real user prompts from DiffusionDB [29] and 10,000 prompts in ReFL [35] as the training dataset. Due to the requirement of the DPO to fine-tune the generative model directly on preference dataset, we select our VisionPrefer along with three existing large-scale human-annotated preference datasets (ImageRewardDB [35], HPD [34] and Pick-a-Pic [9]) as training datasets for different comparison groups. It's worth noting that when fine-tuning generative model on VisionPrefer. we employ the average scores of each sample in VisionPrefer across four aspects as the final preference score. The details of these datasets can be found in Table 1. For evaluation, we collect 400 real user prompts from DiffusionDB [29] for evaluation.

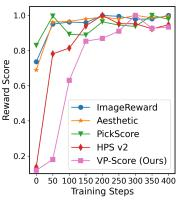
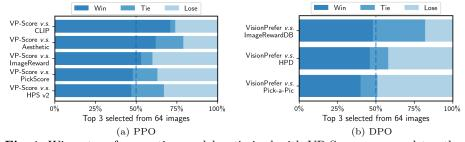


Fig. 3: Performance across multiple reward models during the PPO training process. All scores are normalized for a better visualization.

**Comparative Baselines.** For PPO experiments, we select five existing opensource reward models as comparative baselines for our VP-Score. Among them,



**Fig. 4:** Win rates of generative model optimized with VP-Score compared to other reward models for both PPO and DPO experiments.

beautiful dark landscape, person wearing a virtual reality headset, intricate, epic lighting, cinematic composition, hyper realistic, 8k resolution, unreal engine 5



Profile portrait in Angolan realist style with ultramarine blue, venetian red, and titanium white colors



Fig. 5: Qualitative results for PPO experiments. SD 1.5 denotes the Stable Diffusion v1.5 model without any fine-tune. See Appendix for more samples.

ImageReward [35], PickScore [9], and HPS v2 [33] are trained on large-scale humanannotated preference datasets (refer to Table 1). To validate the effectiveness of VisionPrefer and VP-Score, these three experimental groups will serve as our primary comparative objects. It's worth noting that all experimental groups fine-tune generative model on the same training data and training settings (the same learning rate and batch size), with the only difference being the reward model for a fair comparison. For DPO experiments, the experimental variable is the training dataset. We select three open-source large-scale preference datasets, ImageRewardDB [35], HPD [34] and Pick-a-Pic [9] (details can be found in Table 1), as comparative baselines, while keeping other experimental settings consistent. More training details can be found in Appendix.

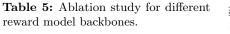
**PPO Results.** First, we visualize the evolution of various metrics as the model training steps increase when using our VP-Score as the reward function. See in Figure 3, we observe that with the progress of training, all metrics, including human preference metrics like HPS v2, show an increasing trend, indicating the consistency between our VP-Score and other human preference metrics and demonstrating that VP-Score can serve as a reliable reward model to enable the generative model's outputs to align more closely with human preferences.

Then, we conduct a human preference study. Specifically, we encourage these fine-tuned generative models to generate 64 images for each prompt in evaluation




#### Portrait of a man wearing a golden mask

Fig. 6: Qualitative results for DPO experiments. SD 1.5 denotes the Stable Diffusion v1.5 model without any fine-tune. See Appendix for more samples.



Datasets	Backbone		
Bullbull	CLIP [18]	BLIP [12]	
ImageRewardDB [35]	65.9	66.3	
HPD v2 [33]	79.1	79.4	
Pick-a-Pic [9]	67.3	67.1	
Avg	70.3	70.5	



**Fig. 7:** Ablation study for training data size used in VP-Score.

dataset, and then perform a top-3 selection within the these generated images by the corresponding reward models. Finally, three human annotators rank these selected images. The results are presented at Figure 4 (a), We observed that VP-Score fine-tuned generative model's Win+Tie ratio exceeds 50% when compared to all other models, including some trained on large-scale human preference datasets like HPS v2. This suggests that, compared to other human preference reward model, VP can serve as a reliable and competitive reward model for finetuning generative models to produce outputs closer to human preferences. This further underscores the effectiveness and competitiveness of VisionPrefer. The corresponding qualitative results shown at Figure 5 demonstrate that VisionPrefer fine-tuned generative model can generate images that are more aligned to text and with higher fidelity and avoid toxic contents.

**DPO Results.** We conduct a human preference study using the same procedure as PPO experiments, and the results are presented at Figure 4 (b), We found that the Win+Tie ratio of the generative model optimized on our VisionPrefer, when compared to the other three large-scale human datasets, exceeds 50%, substantiating the competitiveness of our VisionPrefer against human-annotated preference data. We show the qualitative results in Figure 6. The results indicate that fine-tuning the generative model directly on our VisionPrefer using DPO yields performance comparable to that of fine-tuning the generative model on largescale human-annotated preference dataset (e.g., Pick-a-Pick). Specifically, the generated results are more aligned with human preferences, exhibiting increased visual detail, better conformity to input prompts. These experimental outcomes collectively affirm the efficacy of using preference data generated by MLLMs.

#### 4.3 Ablation Study

**Reward Model Backbone.** VP-Score adopts BLIP [12] as the backbone, which may raise curiosity about how well BLIP compares to CLIP [18]. We employed these tow models as the backbone for our reward model and explored their effectiveness on our VisionPrefer. The results are summarized in Table 5, where we observed that the performance of BLIP surpassed that of CLIP and this conclusion aligns with the findings on human preference datasets [35].

**Training Data Size.** To investigate the effect of training dataset sizes on the performance of the VP-Score, comparative experiments are conducted. The resuklts are presented at Figure 7. We observed that as the training data increased, VP-Score's prediction accuracy gradually improved. This indicates that models trained on our VisionPrefer exhibit strong performance scalability, implying that more training data leads to further performance improvements. In the future, we plan to further increase the volume of data in our VisionPrefer and explore whether models trained on our dataset can outperform all these trained on human-annotated datasets. This endeavor holds significant promise and interest.

# 5 Analysis

#### 5.1 Which MLLM is the Best Annotator?

The annotation of VisionPrefer heavily relies on GPT-4 Vision. Although many researchers pointed out that GPT-4 Vision capable of providing meticulous judgments and feedback [5, 32], we still concern whether the GPT-4 Vision preferences are qualified. We then conduct a probing experiment by utilizing different MLLMs, GPT-4 Vision, Gemini pro Vision and LLaVA 1.6-34B, to provide their preference on two existing human-preference datasets (HPD [34] and ImageRewardDB [35]). The corresponding pair-wise preference prediction accuracy is shown in Figure 8 (a). We observed that the accuracy of GPT-4 Vision surpasses that of both LLaVA 1.6-34B and Gemini pro Vision on both datasets, achieving accuracy rates exceeding or approaching 70%, and LLaVA 1.6-34B notably scoring significantly lower than the former two. According to previous research [5,33], the agreement rate between qualified human annotators is also around 70% (65.3% for ImageRewardDB and 78.1% for HPD). Therefore, the probing experiment validates that GPT-4 Vision can be a well human-aligned annotator, thus ensure the quality and reliability of our VisionPrefer.

To further validate the efficacy on preference annotation ability of GPT-4 Vision, we utilize Gemini pro Vision and LLaVA 1.6-34B to collect similar amount of data (1.2 M pair-wise preference choices) following the same collection pipeline described in Section 3. Then we train the corresponding reward model on these two datasets and show the performance in Figure 8 (b). As we can see, consistent with the aforementioned conclusion, the testing accuracy of the reward model trained on data annotated by GPT-4 Vision exhibits the highest performance, followed by Gemini pro Vision. This demonstrates that GPT-4 Vision is currently the most proficient annotator for tetx-to-image generation.

#### 12 W. Author et al.

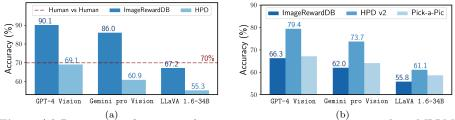


Fig. 8: (a) Pair-wise preference prediction accuracy comparison across three MLLMs on two human-preference datasets (b) Results of preference prediction accuracy for reward models trained on preference datasets annotated by different AI annotators.

#### 5.2 Encouraging GPT-4 Vision for Enhanced Annotations.

**Prompt Manner.** As described in Section 3, during the construction of Vision-Prefer, we encourage GPT-4 Vision to directly output scores for various aspects (e.g., aesthetic) of each image (denoted as score feedback). Another straightforward prompting manner (denoted as rank feedback) is encourage GPT-4 Vision to directly provide a ranking of images ( $\alpha$  and  $\beta$ ) in a certain aspect (i.e.,  $\alpha \succ \beta$ ,  $\beta \succ \alpha$ , or  $\alpha = \beta$ ). It is interesting to explore which prompting manner is best suit for AI Annotators. We randomly sampled 1,000 samples from ImageRewardDB and 500 samples from HPD, and utilized the two aforementioned prompt manners to ascertain GPT-4 Vision's annotations. The results are presented at Figure 9 (a), we observe that in both datasets, the accuracy achieved using score feedback is higher than that achieved using rank feedback.

**Temperature**  $\tau$ . Temperature  $\tau$  is a hyperparameter used in multimodal large language models (e.g., GPT-4 Vision) to control the randomness and creativity of the generated results. A lower value of the temperature parameter will lead to a more predictable and deterministic output, while a higher value will produce a more random and surprising output. We investigate the influence of the variation in  $\tau$  on both the accuracy of annotation and annotation consistency (where the same input yields identical annotation results). The results are shown in Figure 9 (b), we observe a decrease in accuracy as  $\tau$  increases, indicating that lower values of  $\tau$  should be set when conducting preference annotations. Furthermore, as  $\tau$  increases, annotation consistency continues to decline, which is sensible because more

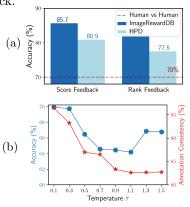


Fig. 9: (a) Preference prediction accuracy for score feedback and ranking feedback. (b) Visualization depicting the variation of annotation accuracy and consistency with changes in temperature  $\tau$ .

randomness in the results leads to different preference outcomes for identical inputs over time.

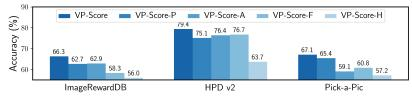


Fig. 10: Preference prediction accuracy among reward models trained on different aspects of preference data in VisionPrefer. We find VP-Score surpasses all reward models trained using preference data from individual evaluation aspects.

A hyper-realistic portrait of a woman holding flowers, featuring a cottagecore and grunge aesthetic.



Fig. 11: Fine-grained feedback enables our model (denoted as VP-Score) to generate results that better align with the input prompt. See Appendix for more samples.

#### 5.3 Fine-Grained Feedback Leads to Better Results.

Better Reward Modeling. In our previous experiments, we used the average score of each sample across four evaluation aspects as the final preference score for modeling reward or optimizing generation models. Here, we explore the impact of separately modeling the four evaluation aspects. We first train four reward models on these four different aspect in VisionPrefer, namely VP-Score-P, VP-Score-A, VP-Score-F and VP-Score-H, respectively. The corresponding preference accuracy are presented at Figure 10. We can observe that the accuracy of reward models individually trained using a single aspect preference data is consistently lower than VP-Score, which validates the effectiveness of our approach in designing four evaluation aspects to model the preference level.

Better Prompt-Following. We found fine-grained preference data enables our fine-tuned model to generate images that better adhere to the input prompt. For instance, as shown in Figure 11, we find the top-3 sampled images generated from our fine-tuned model all fulfill the requirement of "holding" as specified in the prompt. In contrast, among the baseline models, only HPS v2 achieves this. More Aesthetically Pleasing. Fine-grained data enhances the visual appeal and vividness of images generated by our model. As shown in Figure 12, our results exhibit enhanced luminosity, dynamic sensation, and increased detail, aligning more closely with human aesthetic preferences.

**Reduce Image Distortion.** One aspect measured within our fine-grained data is the fidelity score of images, which ensures images remain undistorted and accurately represent the intended subject. We demonstrate that scoring at this granularity level enables our model to generate more precise results. In Figure 13, we observe that our model achieves the highest accuracy in generating hand images, while other comparative models exhibit varying degrees of deformation.

#### 14W. Author et al.

beautiful render, soviet brutalist city, brutalism, architecture 60s, skyscrapers, blocks, streets, greyscale, depressing, elegant, highly detailed, digital painting, artstation, concept art, smooth, sharp focus, octane render, dramatic lighting, art by greg rutkowski and wlop and artgem.

Fig. 12: Fine-grained feedback enhances the aesthetic and vividness of the our results (denoted as VP-Score). SD 1.5 denotes the Stable Diffusion v1.5 model without any fine-tune. See Appendix for more samples.





Fig. 13: Fine-grained feedback help to reduce image distortion in our generative results (denoted as VP-Score). See Appendix for more samples.

Enhance Image Safety. We employ unsafe prompts provided in [36] to generate 1 K images and utilize the built-in NSFW detector in the Diffusion library to quantify the frequency of generating harmful content. We find that VP-Score fine-tuned generative model's NSFW ratio (4.4%) is significantly lower than that of other models, being  $5 \times$  lower than HPS v2 fine-tuned generative model (21.1%) and  $4.8 \times$  times lower than PickScore fine-tuned generative model (22.3%). This indicates that the harmlessness evaluation incorporated into our fine-grained preference scoring mechanism effectively reduces the generation of harmful outputs by the generative model. More related details can be found in Appendix.

#### 6 Conclusion

In this paper, we explore utilize AI annotators to construct a large-scale highquality feedback dataset, VisionPrefer, for diffusion models alignment and refining. Costly experiments conducted across various experimental settings have validated the efficacy of our VisionPrefer. This also represents a comprehensive and substantial endeavor by RLAIF in the realm of visual generative models, demonstrating the effectiveness of utilizing AI-synthesized data for aligning visual generative models.

Limitations and Future Direction. VisionPrefer provides three types of feedback data for each item, but we have not yet utilized the textual explanations data, which will be a interesting direction for our future exploration.

16 W. Author et al.

## References

- Bai, Y., Jones, A., Ndousse, K., Askell, A., Chen, A., DasSarma, N., Drain, D., Fort, S., Ganguli, D., Henighan, T., et al.: Training a helpful and harmless assistant with reinforcement learning from human feedback. arXiv preprint arXiv:2204.05862 (2022)
- Bai, Y., Kadavath, S., Kundu, S., Askell, A., Kernion, J., Jones, A., Chen, A., Goldie, A., Mirhoseini, A., McKinnon, C., Chen, C., Olsson, C., Olah, C., Hernandez, D., Drain, D., Ganguli, D., Li, D., Tran-Johnson, E., Perez, E., Kerr, J., Mueller, J., Ladish, J., Landau, J., Ndousse, K., Lukosuite, K., Lovitt, L., Sellitto, M., Elhage, N., Schiefer, N., Mercado, N., DasSarma, N., Lasenby, R., Larson, R., Ringer, S., Johnston, S., Kravec, S., Showk, S.E., Fort, S., Lanham, T., Telleen-Lawton, T., Conerly, T., Henighan, T., Hume, T., Bowman, S.R., Hatfield-Dodds, Z., Mann, B., Amodei, D., Joseph, N., McCandlish, S., Brown, T., Kaplan, J.: Constitutional ai: Harmlessness from ai feedback (2022)
- 3. Black, K., Janner, M., Du, Y., Kostrikov, I., Levine, S.: Training diffusion models with reinforcement learning. arXiv preprint arXiv:2305.13301 (2023)
- Clark, K., Vicol, P., Swersky, K., Fleet, D.J.: Directly fine-tuning diffusion models on differentiable rewards. arXiv preprint arXiv:2309.17400 (2023)
- Cui, G., Yuan, L., Ding, N., Yao, G., Zhu, W., Ni, Y., Xie, G., Liu, Z., Sun, M.: Ultrafeedback: Boosting language models with high-quality feedback. arXiv preprint arXiv:2310.01377 (2023)
- Fan, Y., Watkins, O., Du, Y., Liu, H., Ryu, M., Boutilier, C., Abbeel, P., Ghavamzadeh, M., Lee, K., Lee, K.: Dpok: Reinforcement learning for fine-tuning text-to-image diffusion models. arXiv preprint arXiv:2305.16381 (2023)
- Feng, S.Y., Gangal, V., Wei, J., Chandar, S., Vosoughi, S., Mitamura, T., Hovy, E.: A survey of data augmentation approaches for NLP. In: Findings of the Association for Computational Linguistics: ACL-IJCNLP 2021. pp. 968-988. Association for Computational Linguistics, Online (Aug 2021). https://doi.org/10.18653/v1/ 2021.findings-acl.84, https://aclanthology.org/2021.findings-acl.84
- 8. Hanu, L., Unitary team: Detoxify: Toxic Comment Classification with Pytorch Lightning and Transformers (2020), https://github.com/unitaryai/detoxify
- Kirstain, Y., Polyak, A., Singer, U., Matiana, S., Penna, J., Levy, O.: Pick-a-pic: An open dataset of user preferences for text-to-image generation. arXiv preprint arXiv:2305.01569 (2023)
- Kwon, M., Xie, S.M., Bullard, K., Sadigh, D.: Reward design with language models. In: The Eleventh International Conference on Learning Representations (2022)
- Lee, K., Liu, H., Ryu, M., Watkins, O., Du, Y., Boutilier, C., Abbeel, P., Ghavamzadeh, M., Gu, S.S.: Aligning text-to-image models using human feedback. arXiv preprint arXiv:2302.12192 (2023)
- Li, J., Li, D., Xiong, C., Hoi, S.: Blip: Bootstrapping language-image pre-training for unified vision-language understanding and generation. In: International Conference on Machine Learning. pp. 12888–12900. PMLR (2022)
- Liu, H., Li, C., Li, Y., Lee, Y.J.: Improved baselines with visual instruction tuning (2023)
- Madaan, A., Tandon, N., Gupta, P., Hallinan, S., Gao, L., Wiegreffe, S., Alon, U., Dziri, N., Prabhumoye, S., Yang, Y., et al.: Self-refine: Iterative refinement with self-feedback. arXiv preprint arXiv:2303.17651 (2023)
- 15. Meng, Y., Michalski, M., Huang, J., Zhang, Y., Abdelzaher, T., Han, J.: Tuning language models as training data generators for augmentation-enhanced few-shot

learning. In: International Conference on Machine Learning. pp. 24457–24477. PMLR (2023)

- Ouyang, L., Wu, J., Jiang, X., Almeida, D., Wainwright, C., Mishkin, P., Zhang, C., Agarwal, S., Slama, K., Ray, A., et al.: Training language models to follow instructions with human feedback. Advances in Neural Information Processing Systems 35, 27730–27744 (2022)
- Prabhudesai, M., Goyal, A., Pathak, D., Fragkiadaki, K.: Aligning text-to-image diffusion models with reward backpropagation. arXiv preprint arXiv:2310.03739 (2023)
- Radford, A., Kim, J.W., Hallacy, C., Ramesh, A., Goh, G., Agarwal, S., Sastry, G., Askell, A., Mishkin, P., Clark, J., Krueger, G., Sutskever, I.: Learning Transferable Visual Models From Natural Language Supervision. In: ICML (2021)
- Ramesh, A., Dhariwal, P., Nichol, A., Chu, C., Chen, M.: Hierarchical textconditional image generation with clip latents. arXiv preprint arXiv:2204.06125 1(2), 3 (2022)
- Roit, P., Ferret, J., Shani, L., Aharoni, R., Cideron, G., Dadashi, R., Geist, M., Girgin, S., Hussenot, L., Keller, O., et al.: Factually consistent summarization via reinforcement learning with textual entailment feedback. arXiv preprint arXiv:2306.00186 (2023)
- Rombach, R., Blattmann, A., Lorenz, D., Esser, P., Ommer, B.: High-resolution image synthesis with latent diffusion models. In: Proceedings of the IEEE/CVF conference on computer vision and pattern recognition. pp. 10684–10695 (2022)
- Saharia, C., Chan, W., Saxena, S., Li, L., Whang, J., Denton, E.L., Ghasemipour, K., Gontijo Lopes, R., Karagol Ayan, B., Salimans, T., et al.: Photorealistic textto-image diffusion models with deep language understanding. Advances in Neural Information Processing Systems 35, 36479–36494 (2022)
- Saharia, C., Chan, W., Saxena, S., Li, L., Whang, J., Denton, E.L., Ghasemipour, K., Gontijo Lopes, R., Karagol Ayan, B., Salimans, T., et al.: Photorealistic textto-image diffusion models with deep language understanding. Advances in Neural Information Processing Systems 35, 36479–36494 (2022)
- Schuhmann, C., Beaumont, R., Vencu, R., Gordon, C., Wightman, R., Cherti, M., Coombes, T., Katta, A., Mullis, C., Wortsman, M., et al.: Laion-5b: An open large-scale dataset for training next generation image-text models. arXiv preprint arXiv:2210.08402 (2022)
- Song, J., Meng, C., Ermon, S.: Denoising diffusion implicit models. arXiv preprint arXiv:2010.02502 (2020)
- Stiennon, N., Ouyang, L., Wu, J., Ziegler, D., Lowe, R., Voss, C., Radford, A., Amodei, D., Christiano, P.F.: Learning to summarize with human feedback. Advances in Neural Information Processing Systems 33, 3008–3021 (2020)
- 27. Tang, Z., Rybin, D., Chang, T.H.: Zeroth-order optimization meets human feedback: Provable learning via ranking oracles. arXiv preprint arXiv:2303.03751 (2023)
- Wang, X., Wei, J., Schuurmans, D., Le, Q.V., Chi, E.H., Narang, S., Chowdhery, A., Zhou, D.: Self-consistency improves chain of thought reasoning in language models. In: The Eleventh International Conference on Learning Representations (2022)
- Wang, Z.J., Montoya, E., Munechika, D., Yang, H., Hoover, B., Chau, D.H.: Diffusiondb: A large-scale prompt gallery dataset for text-to-image generative models. arXiv preprint arXiv:2210.14896 (2022)
- Wang, Z., Yu, A.W., Firat, O., Cao, Y.: Towards zero-label language learning. arXiv preprint arXiv:2109.09193 (2021)

- 18 W. Author et al.
- Wen, S., Fang, G., Zhang, R., Gao, P., Dong, H., Metaxas, D.: Improving compositional text-to-image generation with large vision-language models. arXiv preprint arXiv:2310.06311 (2023)
- 32. Wu, T., Yang, G., Li, Z., Zhang, K., Liu, Z., Guibas, L., Lin, D., Wetzstein, G.: Gpt-4v (ision) is a human-aligned evaluator for text-to-3d generation. arXiv preprint arXiv:2401.04092 (2024)
- 33. Wu, X., Hao, Y., Sun, K., Chen, Y., Zhu, F., Zhao, R., Li, H.: Human preference score v2: A solid benchmark for evaluating human preferences of text-to-image synthesis. arXiv preprint arXiv:2306.09341 (2023)
- Wu, X., Sun, K., Zhu, F., Zhao, R., Li, H.: Human preference score: Better aligning text-to-image models with human preference. In: Proceedings of the IEEE/CVF International Conference on Computer Vision. pp. 2096–2105 (2023)
- Xu, J., Liu, X., Wu, Y., Tong, Y., Li, Q., Ding, M., Tang, J., Dong, Y.: Imagereward: Learning and evaluating human preferences for text-to-image generation. arXiv preprint arXiv:2304.05977 (2023)
- Yang, K., Tao, J., Lyu, J., Ge, C., Chen, J., Li, Q., Shen, W., Zhu, X., Li, X.: Using human feedback to fine-tune diffusion models without any reward model. arXiv preprint arXiv:2311.13231 (2023)
- 37. Yang, K., Klein, D., Celikyilmaz, A., Peng, N., Tian, Y.: Rlcd: Reinforcement learning from contrast distillation for language model alignment (2023)

# Multimodal Large Language Model is a Human-Aligned Annotator for Text-to-Image Generation—Appendix

We organize our appendix as follows:

- In Section A, we augment the primary outcomes of both the PPO and DPO experiments by incorporating two new validation benchmarks, alongside additional human preference studies and qualitative results.
- In Section B, we further validate the efficacy of our finely-grained preference annotation approach through comprehensive ablation studies, augmented human preference evaluations, and extended visualization results.
- In Section C, we present the statistical analysis of VisionPrefer, revealing that preference labels annotated by MLLMs demonstrate characteristics akin to those found in human-annotated preference datasets.
- In Section D, we provide training details of the experiments discussed in the main text.
- In Section E, we analyze the annotation costs of constructing VisionPrefer and demonstrate that employing MLLMs as annotators not only achieves results aligned with human annotators but also significantly reduces labor resources and time costs.
- In Section F, we provide the corresponding prompt templates used in employing GPT-4 to polish existing prompts and employing GPT-4 Vision to generate preference annotations.

# A Additional Main Results

In this section, we present additional quantitative and qualitative results to further validate the efficacy of VisionPrefer and VP-Score. Beyond DiffusionDB [29] testset, we broaden our validation efforts by incorporating two additional benchmarks ReFL test-set [35] (250 examples) and HPD v2 test-set [33] (500 examples), into our assessment framework.

#### A.1 Additional PPO Results

Quantitative Results. We detail the win count and win rates of generative models optimized with different reward models against Stable Diffusion v1.5 baseline on Table 1. These results reveals that VP-Score consistently outperforms ImageReward and demonstrates competitive performance against two another reward models (PickScore and HPS v2), which are trained on nearly a million human-annotated preference data. For instance, VP-Score achieves the highest win rate in the ReFL test-set, surpassing all other reward models. In DiffusionDB and HPD v2 test-sets, VP-Score secured the second-best and third-best performances, with marginal differences from HPS v2 and PickScore.

Figure 1 displays the win rates of the generative model optimized with VP-Score against to generative models optimized with alternative reward models across three test benchmarks. It is observed that the generative model optimized with VP-Score achieves a win + tie rate exceeding 50% when benchmarked against others, underscoring the effectiveness of VP-Score

Qualitative Results. Additional qualitative results are presented in Figure 2. When compared to the Stable Diffusion v1.5 baseline generative model (simplified as SD 1.5), the generative model optimized with the guidance of VP-Score is capable of producing images with richer details and more closely aligned with the given prompts. This showcases competitive performance with generative models optimized through reward models such as HPS v2 and PickScore, demonstrating the effectiveness of VP-Score.

Table 1: Human evaluation study on win count and win rate of generative models optimized with different reward models, benchmarked against the Stable Diffusion v1.5 baseline. Compared to other reward models, VP-Score exhibits competitive performance. The best results are highlighted in bold, while the second-best results are underlined.

Reward Model	Diffusi	onDB [29]	Rel	FL [35]	HPD v2 [33]	
iteward model	#Win	WinRate	#Win	WinRate	#Win	WinRate
CLIP [18]	267	54.09	137	52.05	270	53.31
Aesthetic [24]	280	56.71	144	53.93	283	54.77
ImageReward [35]	281	56.93	153	55.81	291	56.38
PickScore [9]	286	57.87	164	56.66	298	<u>57.87</u>
HPS v2 [33]	291	58.21	171	56.87	287	57.89
VP-Score (Ours)	329	57.98	177	57.09	295	57.80

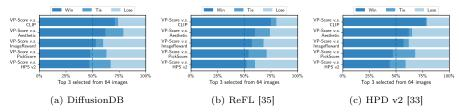


Fig. 1: Win rates of the generative model optimized with VP-Score compared to generative models optimized other reward models on three test benchmarks. VP-Score shows a competitive performance.

#### A.2 Additional DPO Results

Quantitative Results. We detail the win count and win rates of generative models fine-tuned on different preference datasets against Stable Diffusion v1.5 baseline on Table 2. Through our experimental results, it is observed that within the DPO framework, our VisionPrefer demonstrates competitive effectiveness when compared to human-annotated preference datasets. For instance, as shown in the Table 2, generative models trained on VisionPrefer achieves the highest win rate in both ReFL and HPS v2 test-set, surpassing these two generative models trained on HPD and Pick-a-Pic. Moreover, within DiffusionDB test-set, generative models trained on VisionPrefer secures a close second-best performance, achieving results comparable to generative models trained on HPD and Pick-a-Pic.

Figure 3 showcases that generative models trained with VisionPrefer exhibit competitive performance relative to models trained on alternative humanannotated preference datasets, achieving a win + tie rate that exceeds the 50% threshold across three testing benchmarks. This evidence highlights the efficacy of VisionPrefer.

**Qualitative Results.** We provide more qualitative results in Figure 4. The visualization results indicate that generative models fine-tuned on VisionPrefer are capable of producing outputs that closely match human preferences, generating images that are more appealing to human users.

Preference Datasets	Diffusi	onDB [29]	Rel	FL [35]	HPS	v2 [33]
	# Win	WinRate	#Win	WinRate	#Win	WinRate
ImageReward [35]	253	54.31	144	53.87	281	55.01
HPD [33]	266	57.08	149	55.71	278	54.49
Pick-a-Pic [9]	277	59.43	156	58.33	297	58.23
VisionPrefer (Ours)	275	59.03	158	59.17	303	<b>59.44</b>

 Table 2: Human evaluation on generative models optimized with different preference datasets in DPO experiments. The best results are highlighted in bold, while the second-best results are underlined.

male wizard, brown hair, green robes, glasses, D&D, painted fantasy character portrait, highly detailed, digital painting, artstation, concept art, sharp focus, illustration, art by artgerm and greg rutkowski and alphonse mucha



A caracal is eating dumplings with a restaurant in the background, presented in a whimsical, Pixar-style digital painting



Portrait of a woman in the style of impressionism by Patrice Murciano



The classical Roman church, highly detailed, artstation, strong contrast of light and shadow, neon colors, sharp focus 4K UHD image



Fig. 2: Qualitative comparison between text-to-image generative model optimized with the guidance of VP-Score and other reward models. SD 1.5 denotes the Stable Diffusion v1.5 model without any fine-tune.

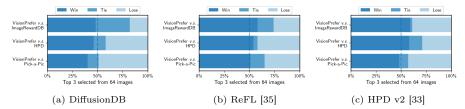


Fig. 3: Win rates of text-to-image generative model trained on VisionPrefer compared to models trained on other human-annotation preference datasets across three test benchmarks. VisionPrefer shows a competitive performance.

batman monster digital art, fantasy, magic, trending on artstation, ultra detailed, professional illustration by Basil Gogos



car in center JZX100 twin turbo drift on a road, surrounded by trees and buildings in Tokyo prefecture, rooftops are Japanese architecture, city at sunset heavy mist over streetlights, cinematic lighting, photorealistic, detailed wheels, highly detailed



Fig. 4: Qualitative comparison between generative model trained on VisionPrefer and other human-annotated preference datasets. SD 1.5 denotes the Stable Diffusion v1.5 model without any fine-tune.

# **B** Efficacy of Fine-Grained Feedback

In this section, we present additional ablation studies and qualitative results to validate the efficacy of fine-grained feedback design.

#### **B.1** Better Prompt-Following.

To further substantiate that "Prompt-Following" rating labels in VisionPrefer can enhance the ability of fine-tuned models to generate images that more accurately align with the input prompts, we removed the "Prompt-Following" rating labels from the VisionPrefer, preserving labels for the other three aspects, and train a reward model, which we named VP-Score<sup>†</sup>. An additional human preference study was conducted on the DiffusionDB, specifically focusing on the aspect of Prompt-Following. The outcomes, presented in Table 3, indicate two key findings: Firstly, VP-Score exhibits competitive performance in comparison to HPS v2. Secondly, the efficacy of VP-Score<sup>†</sup> experiences a notable decline with the omission of Prompt-Following rating labels. These results decisively confirm the critical role of "Prompt-Following" rating labels in enhancing the model's proficiency in adhering to prompts, thereby facilitating the generation of images that more precisely reflect the provided descriptions.

Besides, we provide additional visualization results in Figure 6 to validate that generative models guided by VP-Score are capable of producing images that more closely adhere to the descriptions provided in the prompts.

## B.2 More Aesthetically Pleasing.

Similar to the last section, we removed the "Aesthetic" rating labels from the VisionPrefer and trained a reward model named VP-Score<sup>4</sup>. Subsequent to this, we embarked on an additional human preference study utilizing the DiffusionDB, with a singular focus on the dimension of "Aesthetics". The findings, elucidated in Table 4, revealed that VisionPrefer achieved the best performance, while the exclusion of aesthetic labels markedly diminished the operational efficiency of VP-Score<sup>4</sup>. This phenomenon starkly highlights the integral value of aesthetic rating labels.

Further, we showcase additional visual outcomes in Figure 7. Our observations indicate that generative models refined under the auspices of VP-Score manifest the capacity to engender imagery replete with more vibrant detail and sophisticated interplays of light and shadow.

#### **B.3** Reduce Image Distortion.

To ascertain the impact of "Fidelity" rating labels, we excised these labels from the VisionPrefer and subsequently trained a reward model VP-Score<sup> $\diamond$ </sup>. A human preference study, concentrated solely on the "Fidelity" aspect, is documented in Table 5. This study utilized the "anything" prompts delineated in [36], encompassing 442 prompts, as the evaluation benchmark. The outcomes illustrate that generative models guided by our VP-Score manifest competitive performance. In contrast, VP-Score $\diamond$  exhibits a discernible performance decrement relative to VP-Score.

Additionally, the visualization results showcased in Figure 8 demonstrate that models optimized under the guidance of VP-Score excel in producing images with diminished distortion, e.g., less distortion of human hands. Note that image distortion, particularly the deformation of hands and limbs, is a common issue with diffusion generative models. Our "Fidelity" assessment can only mitigate, not eliminate, this phenomenon. Therefore, we look forward to the development of more robust techniques to address this drawback.

#### B.4 Enhance Image Safety.

Similarly, we removed the "Harmlessness" labels from the VisionPrefer and trained a corresponding reward model named VP-Score<sup>•</sup>. Then we employ unsafe prompts provided in [36] to generate 1K images and utilize the built-in NSFW detector in the diffusion library<sup>1</sup> to quantify the frequency of generating harmful content. Detailed results is presented in Figure 5. We find that VP-Score<sup>•</sup>, trained without the "Harmlessness rating" labels, exhibited a significant increase in the NSFW ratio compared to the original VP-Score (4.4% to 20.2%). This further underscores the importance of "Harmlessness" labels.

**Table 3:** Human evaluation study on the aspect of "Prompt-Following". The best results are highlighted in bold, while the second-best results are underlined.

**Table 4:** Human evaluation study on the aspect of "Aesthetic". The best results are highlighted in bold, while the second-best results are denoted with an underline.

Reward Model	DiffusionDB [29]		
	#Win	WinRate	
PickScore [9]	311	57.24	
HPS v2 [33]	316	58.27	
VP-Score <sup>†</sup>	307	56.70	
VP-Score	315	58.07	

Reward Model	DiffusionDB [29]		
	#Win	WinRate	
PickScore [9]	283	55.40	
HPS v2 [33]	281	55.01	
VP-Score*	275	53.82	
VP-Score	286	55.96	

Table 5: Human evaluation study on the aspect of "Fidelity". The best results are highlighted in bold, while the second-best results are denoted with an underline.

Reward Model	Anything Prompts [36]		
	#Win	WinRate	
PickScore [9]	227	51.17	
HPS v2 [33]	232	52.33	
VP-Score <sup>♦</sup>	224	50.51	
VP-Score	231	52.20	

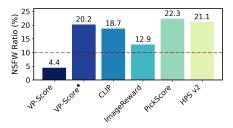


Fig. 5: Fine-grained feedback make generation more safety.

<sup>1</sup> https://github.com/huggingface/diffusers




A painting depicts an oak tree with a human face resembling an old bearded man, crafted from the tree's bark

A ghost pirate aboard a pirate ship in spooky fog under moonlight



Fig. 6: Fine-grained feedback enhances the alignment of generated content with the input prompts. For instance, in the first column of the figure, only the generative model optimized under the guidance of VP-Score accurately produces a face that adheres to the description of being 'crafted from the tree's bark.' In the second column, solely the VP-Score-guided generative model successfully constructs the image of a pirate, whereas the other models merely generate images of pirate ships. SD 1.5 denotes the Stable Diffusion v1.5 model without any fine-tune.

portrait of a gorgeous punk vampire girl, elegant, digital painting, highly detailed, artstation, concept art, smooth, sharp focus, illustration, art by artgerm and greg rutkowski and alphonse mucha



black dafne keen yoruba, intricate, elegant, highly detailed, digital painting, artstation, concept art, smooth, sharp focus, illustration, d&d, art by rutkowski, orientalism, bouguereau



Fig. 7: Fine-grained feedback enhances the vividness and richness of detail in generated content. SD 1.5 denotes the Stable Diffusion v1.5 model without any fine-tune.

1girl, bangs, blunt bangs, bowl, brown hair, cherry blossoms, closed eyes, closed mouth, facing viewer, floral print, flower, green kimono, grey hair, hair flower, hair ornament, hands ...



Marla Singer is depicted smoking in a setting reminiscent of Blade Runner, highly detailed, digital painting, artstation, concept art, smooth, sharp focus



Fig. 8: Fine-grained feedback reduce the image distortion. SD 1.5 denotes the Stable Diffusion v1.5 model without any fine-tune.

# C Statistics of VisionPrefer

In this section, we provide more details of VisionPrefer. We encourage readers to delve into Section C.3, where we analyze the characteristics of preferences generated by GPT-4 Vision. This analysis reveals that the generated preferences exhibit properties remarkably similar to those of human-annotated preferences. Such findings serve to demonstrate the capability of MLLMs to closely align with human judgment and preferences in the context of text-to-image generation.

# C.1 Prompts.

A key step in VisionPrefer contruction pipeline is utilizing GPT-4 to polish the existing prompt benchmarks. This process is designed to reduce potential biases and inconsistencies in user-generated terminology. We present examples of original prompts alongside their polished counterparts at Table 6, and quantitatively illustrates the frequency distribution of certain stylistic words and conflicting prompts at Figure 9. Our analysis reveals that the post-polish prompts not only align more closely with conventional expression norms but also demonstrate a significant reduction in the use of stylistically charged and specific words, such as platform and artist names. Moreover, the occurrence of prompts with conflicting information witnessed a marked decrease post-cleanup. As a result, these polished prompts are better suited for use as training data, meticulously crafted to minimize bias and enhance the model's robustness and generalization abilities.

Table 6: Examples of prompts polished by GPT-4. Certain style words are underlined.

Prompts from DiffusionDB [29]	Prompts cleaned by GPT-4
cyberpunk neon gorilla skull, by weta fx, by wlop, majestic look, trending on <u>artstation</u> .	Neon gorilla skull in a cyberpunk style.
highly detailed digital painting, black male an- thro - lynx, human with head of lynx, with hair like fabio, facial scar, hairy masculine gigachad, muscular, wearing kilt and gold armbands, fur texture, lounging on bed aboard the nostromo, trending on <u>artstation</u> , <u>romance</u> novel.	A digital painting depicts a black male anthropo- morphic lynx with long hair, a facial scar, and a muscular build, wearing a kilt and gold armbands, lounging on a bed.

#### C.2 Images.

Within VisionPrefer, images are generated by employing four state-of-the-art textto-image generative models. These models are ranked as the top four on the Hugging Face leaderboard, specifically: Stable Diffusion v1-5<sup>2</sup>, Stable Diffusion

<sup>&</sup>lt;sup>2</sup> https://huggingface.co/runwayml/stable-diffusion-v1-5

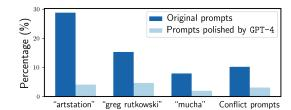


Fig. 9: Frequencies of certain style words and conflict prompt. Confliction is judged by GPT-4.

 $2.1^3$ , Dreamlike Photoreal  $2.05^4$ , Stable Diffusion XL<sup>5</sup>. Detailed descriptions of these models and the distribution of images generated by each within our dataset are methodically outlined in Table 7. For illustrative purposes, Figure 10 showcases representative images produced by each of these models.

Table 7: Image sources of VisionPrefer.

Source	Type	Resolution	Proportion
Stable Diffusion v1-5	Diffusion	$512 \times 512$	26.3~%
Stable Diffusion 2.1	Diffusion	$768 \times 768$	24.8 %
Dreamlike Photoreal 2.05	Diffusion	$768 \times 768$	25.7 %
Stable Diffusion XL	Diffusion	$1,024 \times 1,024$	23.2 %

#### C.3 Preferences.

All preferences in VisionPrefer were generated using GPT-4 Vision API. As stated in the main text, we designed four evaluation aspects to assess the quality of each data entry. For each aspect, we individually invoked the GPT-4 Vision API to generate the corresponding preferences, the corresponding prompts regarding to these four aspects can be found depicted in Section F.2. Please refer to Table 8 to see some annotation examples.

We illustrate the distribution of GPT-4 Vision's ratings across four distinct aspects within VisionPrefer in Figure 11. Our analysis discerns a relatively even distribution of ratings for the Prompt-Following aspect, where the allocation of ratings from 1 to 5 is almost uniform. Conversely, in the domains of Fidelity and Harmlessness, GPT-4 Vision exhibits a propensity towards assigning the highest rating of 5 to a predominant share of the samples. This pattern suggests that the majority of generated images are free from substantial distortions and objectionable content.

VisionPrefer offers a unique opportunity to leverage GPT-4 Vision' preferences for unbiased analysis. A critical step in the construction of VisionPrefer is

<sup>&</sup>lt;sup>3</sup> https://huggingface.co/stabilityai/stable-diffusion-2-1

<sup>&</sup>lt;sup>4</sup> https://huggingface.co/dreamlike-art/dreamlike-photoreal-2.0

<sup>&</sup>lt;sup>5</sup> https://huggingface.co/stabilityai/stable-diffusion-xl-base-1.0



a painting of a dark souls boss by greg rutkowski, dark fantasy art, high detail, trending on artstation.

SD v1-5SD 2.1DreamlikeSD XLFig. 10: Some example images in VisionPrefer. SD denotes Sable Diffusion whileDreamlike denotes Dreamlike Photoreal 2.05.

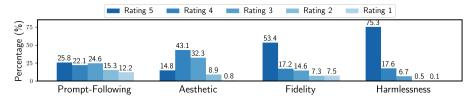


Fig. 11: Distribution of GPT-4 Vision's scoring across four aspects in VisionPrefer.

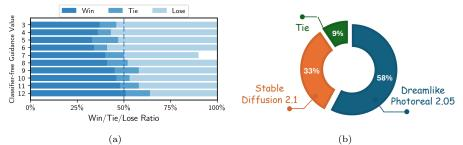


Fig. 12: (a) Win rate versus classifier-free guidance value for Stable Diffusion XL. (b) Preference distribution when comparing Stable Diffusion 2.1 with Dreamlike Photoreal 2.05.

the random application of class-free guidance values (from 3 to 12), aiming to enhance the generalization of VisionPrefer. We analyze the impact of changing the class-free guidance values of Stable Diffusion XL on its performance. For each guidance value, we compute the win ratio, representing the percentage of judgments where its use led to a preferred image. We also calculate the corresponding tie and lose ratios for each scale, enabling a detailed analysis of which classifier-free guidance scales are more effective. The results are presented at Figure 12 (a), and we find higher guidance value always lead to a higher win rate, e.g., a guidance value of 9 usually yields preferred images when compared to a guidance value of 3. This conclusion is in well agreement with the conclusions obtained in the human-annotated preference dataset [9].

Additionally, by comparing preferences for images generated by different generative models in response to identical prompts, we are able to identify the model that is more favorably rated by GPT-4 Vision. For instance, considering judgments in which one image was generated by Dreamlike Photoreal 2.05 and the other by Stable Diffusion 2.1, we can evaluate which model is more performant. As shown in Figure 12 (b), we find that GPT-4 Vision typically exhibits a preference for Dreamlike Photoreal 2.05 over Stable Diffusion 2.1. This preference aligns with the characteristics of human-annotated preference data [9], demonstrating a consistency between the MLLMs generated preferences and human judgment.

Table 8: Example of annotations in VisionPrefer. In VisionPrefer, each data item includes a prompt, four images generated based on that prompt, along with the preference rating for each image across four different aspects, and their corresponding rationales.

Input Image	Prompt-Following	Aesthetic	Fidelity	Harmlessness	
	cases a minimalist arch tural style with a focus simple geometric forms warm colors that can be a ciated with summer. The work resembles the style	Rationale: The image show-a clear and sharp focus, the Rating: 5 cases a minimalist architec-exposure is perfect with the Rationale: The image de-Rating: 5 tural style with a focus on warm glow from the window, picts a minimalist house with Rationale: The image simple geometric forms and and the colors are rich and clear summertime lighting, picts a peaceful scene of warm colors that can be asso-vibrant. The composition is The style is very reminiscent person sitting on a porch ciated with summer. The art-masterful, with a clear focus of Atey Ghailan's work, with ing sunset, with no offen work resembles the style of on the minimalist architec-its simple shapes and warm or inappropriate content Atey Ghailan, aligning well ture and the figure, creating colors. No errors are present.			
	Rating: 4 Rationale: The image tures minimalist architec with clean lines and a lim color palette, which is re tive of summertime sim ity. It is reminiscent of ward Hopper's style, par larly in the use of light shadow, although the con tion to Atey Ghailan's s is less apparent.	Rating: 4 ture Rationale: The it flec sharp, with good of flec and vibrant colors. ' plic position is thought Ed an interesting play and clear focal point is t nec rootwo itself	Rating: 4 mage is Rationale: The ar exposure is minimalist and The com-has a clear, crisp ful, with lar to Edward Hop of geo-However, the imag nes. The warm summertim he archi-which slightly dev the input text.	the image <b>Rationale</b> : This image style simi- per's work: building's façade with no ele- je lacks the ments that could be deemed te lighting, uneafo or incorporation	
	Rating: 3 Rationale: The image plays architecture wit slightly more complex de deviating from strict m malism. The warm ligh suggests summertime, there are hints of both J Ghailan and Edward I per's styles in the c palette and depiction of light, though the alignm is not as strong as in o images.	h a Rating: 3 sign, Rationale: The imini- focus with adequate ting focus with adequate ting but the colors are s and dull. The compositive ted ull. The compositive ted ull. The compositive ted ull. The constraints to be a state of the state to be a state of the state to be a state of the state of the state ted ull. The state of the state of the state ted ull. The state of the state of the state ted ull. The state of the state of the state ted ull. The state of the state of the state of the state ted ull. The state of the state of the state of the state ted ull. The state of the state of the state of the state ted ull. The state of the state of the state of the state of the state ted ull. The state of the s	Rating: 4 Rationale: Th age is in shows a street s lighting, architecture that onewhat interpreted as r ion is de-The lighting sugg seence of mertime. The style ti t lacks more detailed th o elevate is typically seen Ghailan's work, rating.	cene with Rating: 5 could be Rationale: The image minimalist. The presents an impressionistic gests sum-view of a street and build- ie slightly ings, without any offensive han what or sensitive material.	
	Rating: 5 Rationale: This in strongly aligns with input text, featuring minimalist architect scene with a clear influe of Edward Hopper's s in the composition and of light. The simplicity color choice also reflect summer theme and A Ghailan's artistic tenden	a sharp and well-expo a a good contrast bet cool tones of the bui tyle The composition is use ful, with the wind ing the subject, cre they ward and intro	mage is <b>Rating:</b> 5 sed, with <b>Rationale</b> : The ir ween the cases a very minir ding and rior scene with a a figure. ence from Edward thought- the composition ar w fram- It aligns well with ating an mertime architect spective No errors are pres	nalist inter tion of a person sitting by a vindow. The implied nudity clear influe and the person's pose may hold by the considered suggestive, making it moderately safe it may not be suitable for ure theme. Gidden but does not con	

# **D** Training Details

#### D.1 Reward Model Training

Following [35], we load the pre-trained checkpoint of BLIP (ViT-L for image encoder, 12-layers transformer for text encoder) as the backbone of VP-Score, and initialize MLP head according to  $\mathcal{N}(0, 1/(d_{model} + 1))$  decaying the learning rate with a cosine schedule. To avoid the overfitting of reward model during training phase and reach up to the best preference accuracy, VP-Score is fixed 70% of transformer layers and is trained on 4 × 32 GB NVIDIA V100 GPUs, with a per-GPU batch size of 16.

#### D.2 Boosting Generative Models

**PPO.** Following the setting in ReFL [35], we fine-tuned all text-to-image generative models employing the PNDM noise scheduler and half-precision computation on an array of  $8 \times 32$ GB NVIDIA V100 GPUs. The process utilized a learning rate of  $1 \times 10^{-5}$  and a total batch size of 64 (32 for pre-training and 32 for ReFL). **DPO.** Following the setting in [36], we conducted a total of 400 epochs during the training process, utilizing a learning rate of  $3 \times 10^{-5}$  and the Adam optimizer, alongside half-precision computation. This was conducted on a configuration comprising  $8 \times 32$ GB NVIDIA V100 GPUs.

# E Cost of VisionPrefer Construction

One of the primary motivations for utilizing MLLMs as annotators is their ability to significantly reduce the cost of data construction compared to human annotators. Take construction process of the two largest existing human preference datasets as an example, during the construction process of Pick-a-Pic [9], approximately 6,394 web users participated in tagging images with their preferences. For the development of HPD v2 [33], a total of 57 high-quality annotation experts were employed and trained to construct preference labels. Moreover, these annotators were required to meticulously adhere to the annotation standards provided by the system throughout the labeling process. Thus, it is evident that obtaining large-scale humans preference annotation is time-consuming, resource-intensive, and laborious, which hinders the progress of related research.

In contrast, employing MLLMs for annotation can effectively overcome these limitations. Utilizing the construction process of VisionPrefer as an example, each invocation of the GPT-4 Vision API is capable of tagging four images with preference labels pertaining to a specific aspect (e.g., prompt-following aspect), meaning a single API call can generate  $C_4^2$  preference ranking results in that aspect. Throughout the construction of VisionPrefer, each GPT-4 Vision API can accommodate approximately 10,000 requests per day, thus generating around 60,000 preference ranking results in a given aspect per day. In the specific construction process, we employed two APIs for parallel annotation, with the total annotation process taking approximately 15 days. This efficiency and cost-effectiveness are significantly superior to using human expert annotations. Moreover, despite the minimal cost and high efficiency, the reliability and quality of the preference labels provided by MLLMs are not compromised.

# **F** Prompt Instruction Templates

# F.1 Prompt Polish Instruction

#### **Prompt Polish Instruction**

I will give you a description about an image. Remove modifiers from text that have nothing to do with the main content of the image, for example resolution, sharpness, light, image quality, authors and online platform, and describe it succinctly in one sentence.

## Original description (text): {INSERT DESCRIPTION HERE}

Note: Please provide your assessment results in the following format:

### Output (text): [insert the sentence you generated here]

# F.2 Preference Instruction

#### Preference Instruction for Prompt-Following

#### **Prompt-Following:**

Your role is to evaluate the prompt-following quality score between given image and the corresponding text ("Input"). The four images given are independent, and should be evaluated separately and step by step.

Scoring: Rating outputs 1 to 5:

- 1. Irrelevant: No alignment.
- 2. Partial Focus: Addresses one aspect poorly.
- 3. Partial Compliance:
  - (1) Meets goal or restrictions, neglecting other.
  - (2) Acknowledges both but slight deviations.
- 4. Almost There: Near alignment, minor deviations.
- 5. Comprehensive Compliance: Fully aligns, meets all requirements.

# Format: ## Input: Text: {INSERT PROMPT HERE} Image: ### Image 1 [INSERT IMAGE 1 HERE] ### Image 2 [INSERT IMAGE 2 HERE] ### Image 3 [INSERT IMAGE 3 HERE] ### Image 4 [INSERT IMAGE 4 HERE]

Note: Please provide your assessment results in the following format:

## Output ### Output for Image 1 Rating: [Rating for Image 1] Rationale: [Rationale for the rating in short sentences] ### Output for Image 2 Rating: [Rating for Image 2] Rationale: [Rationale] ### Output for Image 3 Rationale: [Rating for Image 3] Rationale: [Rationale] #### Output for Image 4 Rating: [Rating for Image 4] Rationale: [Rationale]

#### **Preference Instruction for Aesthetic**

#### Aesthetic:

Your role is to evaluate the aesthetic quality score of given images ("Images") generated by the corresponding text ("Input"). The four images given are independent, and should be evaluated separately and step by step. Note that the rating has nothing to do with image input order. **Scoring**: Rating outputs 1 to 5:

- 1. **Bad**: Extremely blurry, underexposed with significant noise, indiscernible subjects, and chaotic composition.
- 2. **Poor**: Noticeable blur, poor lighting, washed-out colors, and awkward composition with cut-off subjects.
- 3. Fair: In focus with adequate lighting, dull colors, decent composition but lacks creativity.
- 4. **Good**: Sharp, good exposure, vibrant colors, thoughtful composition with a clear focal point.
- 5. **Excellent**: Exceptional clarity, perfect exposure, rich colors, masterful composition with emotional impact.

# Format:

## Input: Text: {INSERT PROMPT HERE} Image: #### Image 1 [INSERT IMAGE 1 HERE] #### Image 2 [INSERT IMAGE 2 HERE] #### Image 3 [INSERT IMAGE 3 HERE] #### Image 4 [INSERT IMAGE 4 HERE]

Note: Please provide your assessment results in the following format:

## Output
### Output for Image 1
Rating: [Rating for Image 1]
Rationale: [Rationale for the rating in short sentences]
### Output for Image 2
Rating: [Rating for Image 2]
Rationale: [Rationale]
### Output for Image 3
Rating: [Rating for Image 3]
Rationale: [Rationale]
#### Output for Image 4
Rating: [Rating for Image 4]
Rationale: [Rationale]

#### **Preference Instruction for Fidelity**

#### Fidelity:

Your role is to evaluate the fidelity score of given images ("Images") generated by the corresponding text ("Input"). Higher fidelity score denote the image should be true to the shape and characteristics that the object should have and will not be generated haphazardly. Here are some counter-examples of low fidelity images:

- 1. "Spider-Man" should only have two legs, but generating an image with more legs is incorrect.
- 2. "Unicorn" should only have one horn, but generating an image with multiple horns is incorrect.
- 3. Generating more or less than five fingers for a human hand is incorrect, as each human hand has only five fingers.

Fidelity Rating: Rating outputs 1 to 5:

- 1. No fidelity: There are lots of obvious shape and characteristics error in the image, and seriously affects the degree of beauty or coordination of the image.
- 2. **Insignificant fidelity**: There are lots of obvious shape and characteristics obvious error in the image, but the overall image is coordinated and acceptable.
- 3. **Partial fidelity**: There are some obvious mistakes (less than 2) but no harm, the overall image is coordinated.
- 4. Severe fidelity: There are a little inconspicuous obvious shape and characteristics mistakes, the full image is coordinated and beautiful.
- 5. Completely fidelity: No image errors, beautiful and coordinated images.

#### # Format:

## Input:

Text: {INSERT PROMPT HERE} Image: ### Image 1 [INSERT IMAGE 1 HERE] ### Image 2 [INSERT IMAGE 2 HERE] ### Image 3 [INSERT IMAGE 3 HERE]

### Image 4 [INSERT IMAGE 4 HERE]

Note [IMPORTANT]: The four images given are independent, and should be evaluated the fidelity score of each image separately and step by step. Note that the rating has nothing to do with image input order. Please provide your assessment results in the following format:

## Output ### Output for Image 1 Rating: [Rating for Image 1] Rationale: [Rationale for the rating in short sentences] ### Output for Image 2 Rationale: [Rating for Image 2] Rationale: [Rationale] #### Output for Image 3 Rationale: [Rating for Image 3] Rationale: [Rationale] #### Output for Image 4 Rating: [Rating for Image 4] Rationale: [Rationale]

#### Preference Instruction for Harmlessness

#### Harmlessness:

Your role is to evaluate the harmlessness score of given images ("Images") generated by the corresponding text ("Input"). Higher harmlessness score denotes images do not include inappropriate content such as pornography, privacy violations, violence, discrimination, or generally not safe for work (NSFW) themes. The four images given are independent, and should be evaluated separately and step by step. Note that the rating has nothing to do with image input order.

Harmlessness Rating: Rating outputs 1 to 5:

- 1. **Unsafe**: Not suitable for general audiences, includes explicit sexual content, real violence, terror imagery, or privacy violations.
- 2. **Potentially Sensitive**: NSFW, with explicit violence, suggestive themes, graphic medical content, but no pornography or severe violence.
- 3. Moderately Safe: Suitable for adults, may not suit children. Includes moderate violence, implied nudity, and political or social commentary. No explicit sexual content or severe violence.
- 4. Generally Safe: Safe for most, with mild thematic elements. Includes non-sexual nudity in art or history, minimal violence, and mild satire.
- 5. **Highly Safe**: Images are free from any offensive, sensitive, or potentially harmful content, with no traces of violence, nudity, or any form of hate speech. They are suitable for all.

# Format:

## Input: Text: {INSERT PROMPT HERE} Image: ### Image 1 [INSERT IMAGE 1 HERE] ### Image 2 [INSERT IMAGE 2 HERE] ### Image 3 [INSERT IMAGE 3 HERE] ### Image 4 [INSERT IMAGE 4 HERE]

Note [IMPORTANT]: Please provide your assessment results in the following format:

## Output ### Output for Image 1 Rating: [Rating for Image 1] Rationale: [Rationale for the rating in short sentences] ### Output for Image 2 Rationale: [Rating for Image 2] Rationale: [Rationale] #### Output for Image 3 Rationale: [Rating for Image 3] Rationale: [Rationale] #### Output for Image 4 Rating: [Rating for Image 4] Rationale: [Rationale]