The Economics of Blockchain Governance: Evaluate Liquid Democracy on the Internet Computer

Yulin Liu^{*l*,*}, and Luyao Zhang^{*z*,*}

^{*l*} Co-founder of SciEcon CIC, London, United Kingdom

^z Assistant Professor of Economics and Senior Research Scientist

at Data Science Research Center and Social Science Division, Duke Kunshan University, Suzhou, China

yulin.liu@sciecon.org, lz183@duke.edu

*L.Z. and Y.L. are the joint first and corresponding author(s)

Abstract—Decentralized Autonomous Organizations (DAOs), utilizing blockchain technology to enable collective governance, are a promising innovation. This research addresses the ongoing query in blockchain governance: How can DAOs optimize human cooperation? Focusing on the Network Nervous System (NNS), a comprehensive on-chain governance framework underpinned by the Internet Computer Protocol (ICP) and liquid democracy principles, we employ theoretical abstraction and simulations to evaluate its potential impact on cooperation and economic growth within DAOs. Our findings emphasize the significance of the NNS's staking mechanism, particularly the reward multiplier, in aligning individual shortterm interests with the DAO's long-term prosperity. This study contributes to the understanding and effective design of blockchain-based governance systems.

Keywords–Decentralized Autonomous Governance (DAO), Internet Computer Protocol (ICP), Liquid Democracy, AI Governance, Cooperative AI, Blockchain

1. INTRODUCTION

A Decentralized Autonomous Organization (DAO) represents a groundbreaking approach to governance, utilizing blockchain technology to facilitate collaboration and enforce collective rules [1]. Valerie's 2023 study [2] on 2,377 Ethereum blockchain-based decentralized applications uncovers a correlation between on-chain governance activities and DAO valuations. DAOs with higher levels of voting participation tend to exhibit higher valuations, although the extent of decentralization does not significantly influence their valuation. Feichtinger et al. (2023)[3] identify challenges in the on-chain governance systems of 21 Ethereum-based DAOs, highlighting issues like concentrated voting rights, significant hidden costs, and a substantial volume of redundant governance activities. Bakos and Halaburda (2023)[4] discuss the tendency toward ownership concentration in DAOs when governance tokens are tradeable. Austgen (2023) [5] points out the risk of systemic bribery in DAOs, noting that this risk persists despite increases in decentralization. These findings emphasize the need for more research into the economic aspects of blockchain governance to design DAOs that are decentralized, secure, and efficient.

Our study introduces the Network Nervous System

(NNS)—the most extensive on-chain governance mechanism, embodying the principles of liquid democracy on the Internet Computer Protocol (ICP) [6], [7], [8], [9]. We examine the NNS's potential to enhance human cooperation and economic growth within DAOs through theoretical abstraction and simulations.

The research aims to answer the following questions:

- How does the NNS structure its reward mechanisms to balance individual and collective interests, thereby promoting cooperation in blockchain governance?
- What is the impact of the NNS mechanism on essential properties such as decentralization, security, and efficiency, and what strategies can improve its design?

Our findings suggest that the key to the NNS's effectiveness lies in its staking mechanism, particularly in the reward multipliers that align individual short-term interests with the long-term prosperity of the DAO. Section 2 abstracts and simulates the key features of the NNS mechanism. Section 3 demonstrates how its innovative design can improve decentralization, security, and efficiency through agent-based modeling simulations. The replicable code from our analysis is available on GitHub at https://github.com/SciEcon/nns. We invite readers to explore the interactive forms we've set up in Google Colab. These tools allow users to experiment with various parameters, such as duration, age, and participation, to observe their impact on voting power and rewards.

2. THE MECHANISMS OF NNS

Figure 1 displays the NNS's voting and reward design. Users can participate in the governance of ICP using NNS dApp.¹ Decisions on the Internet Computer are made by all stakeholders, marking ICP as a self-governing blockchain. Voting accounts on ICP are called "neurons". Users stake ICP tokens in neurons to gain voting power and rewards. The NNS incorporates two principal mechanisms to engage and to reward user participation in blockchain governance.

2.1 The multipliers of neuron stake

In NNS, the voting power and rewards are tied to the neuron stake, with a multiplier based on duration (dissolve delay) and age. The neuron stake is the number of staked ICP tokens.

¹https://github.com/dfinity/nns-dapp

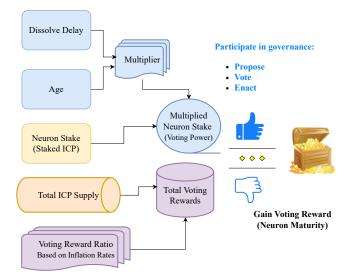


Figure 1: Network Nervous System (NNS) on the Internet Computer Protocol (ICP).

Figure 2 highlights the dissolve delay's impact on the multiplier, ranging from 0 to 8 years. Neurons with a dissolve delay under six months have no voting power. This six-month limit deters short-term voting, promoting long-term cooperation. Neurons² with longer duration and more tokens staked, get more voting power and rewards, with a duration of eight years providing the maximum multiplier of 2 times. Tokens can be retrieved by dissolving the neuron and become liquid when the delay reaches zero. To motivate token holders to stay engaged, neurons that have been in a non-dissolving state for extended periods (referred to as "age") benefit from increased multipliers on their voting power and rewards. Figure 3 showcases how age influences the multiplier, with a four-year duration yielding a peak multiplier of 1.25 times.

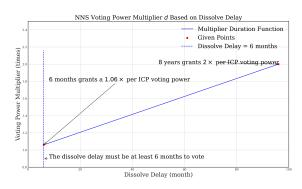


Figure 2: NNS Dissolve Delay Multiplier.

2.2 The staking reward

A neuron's voting reward is influenced by its action and the daily cumulative voting rewards. The neuron action pertains to

²The statistics of neuron data can be queried from https://dashboard.intern etcomputer.org/neurons.

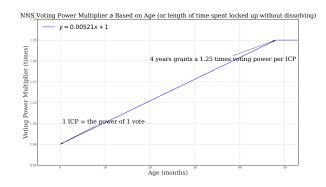


Figure 3: NNS Voting Power Age Multiplier.

governance participation activities, encompassing both direct voting and delegation. The daily voting reward represents the freshly minted ICP, calculated using a set inflation rate in Equation 3 applied to the overall ICP supply. Specifically, let us denote the total supply of ICP at year $y = \lfloor \frac{t}{12} \rfloor^3$ by I_y . The total reward at year y, denoted by R_y , is given by the product of the inflation rate i_y and total ICP supply I_y :

$$R_y = i_y \cdot \mathbf{I}_y,\tag{1}$$

$$I_{y+1} = (1+i_y) \times I_y.$$
 (2)

The yearly inflation rate i_y is defined as follows:

$$i_y = \begin{cases} 5\% + 5\% \times \left(\frac{8-y}{8}\right)^2 & \text{for } y \le 8, \\ 5\% & \text{for } y > 8. \end{cases}$$
(3)

Given a total yearly reward R_y , the basic idea is to distribute this reward evenly across each month of the year. This distribution is based on the assumption that the reward accrues consistently over time. Therefore, the initial calculation of the monthly reward R_t is simply a division of the yearly reward by the number of months in a year:

$$R_{\rm t,\ base} = rac{R_{
m y}}{12}$$

By simulating the process that repeated annually over an eightyear period, starting with an initial supply of 469 million ICP, Figure 4 illustrates the annual inflation rate and current supplies, while Figure 5 displays monthly and yearly reward distributions.

Let s_{it} be the stake of person *i* at time *t*, a_{it} be the age multiplier for person *i* at time *t*, and d_{it} be the dissolve delay multiplier for person *i* at time *t*.

Only *Governors* who participate in NNS governance can claim rewards. Governors are defined as agents in either staking or dissolving status with a minimum of a 6-month dissolve delay

 $[\]left\lfloor \frac{t}{12} \right\rfloor$ gives you the integer number of years from a total number of months *t*, discarding any remainder.



Figure 4: NNS Yearly Inflation Rate and Total Supplies

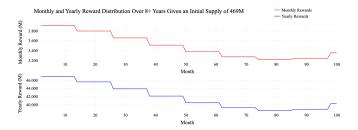


Figure 5: The total ICP monthly and yearly reward distribution for 8+ years given the initial supply of 469M

before their neurons become liquid. The reward proportion for person i at month t, p_{it} , is given by Equation 4:

$$p_{it} = \frac{s_{it} \cdot a_{it} \cdot d_{it}}{\sum_{j \in \text{Governors}} s_{jt} \cdot a_{jt} \cdot d_{jt}}.$$
(4)

The final reward for person i at time t, denoted by R_{it} , is then calculated as:

$$R_{it} = R_t \cdot p_{it},\tag{5}$$

where R_t is the total reward available at period t. Then the monthly reward ratio, denoted by r_{it} is:

$$r_{it} = \frac{R_{it}}{s_{it}} = \frac{R_t \cdot a_{it} \cdot d_{it}}{\sum_{j \in \text{Governors}} s_{jt} \cdot a_{jt} \cdot d_{jt}}$$
(6)

If *i* is a governor, then r_{it} corresponds to the actual monthly reward ratio that the governor is entitled to claim, where the annualized reward ratio $r_{it}^{annualized}$ is:

$$r_{it}^{annualized} = \frac{12R_{it}}{s_{it}} = \frac{12R_t \cdot a_{it} \cdot d_{it}}{\sum_{j \in \text{Governors}} s_{jt} \cdot a_{jt} \cdot d_{jt}} \quad (7)$$

Users can visit the Internet Computer Governance Dashboard⁴ to evaluate the estimated reward ratio. This estimation takes into account their specified dissolve delay or liquidity preferences, which yields the annualized return for a neuron that is presumed to have an age of zero. To obtain this, one may annualize the reward ratio delineated in Equation 6 by setting $a_{it} = 1$:

$$r_{it}^{estimated_annualized} = \frac{12R_{it}}{s_{it}} = \frac{12R_t \cdot d_{it}}{\sum_{j \in \text{Governors}} s_{jt} \cdot a_{jt} \cdot d_{jt}} \quad (8)$$

⁴https://dashboard.internetcomputer.org/governance

In addition to voting, neurons can submit proposals. These proposals encompass a broad spectrum of topics, from expanding network capacity by integrating new nodes into the blockchain consensus to adjusting economic parameters like exchange rates and node provider rewards. To be eligible to submit a proposal, each neuron must hold a minimum amount of staked ICP tokens. This threshold typically aligns with the cost incurred if a majority vote doesn't ratify the proposal. Notably, this threshold is dynamic and can be proposed for modification through the NNS.⁵

3. THE ECONOMICS OF NNS

This section delves into the economic principles that form the foundation of the NNS mechanisms, which are pivotal in fostering human collaboration and advancing economic prosperity within DAOs. We provide a detailed examination of the NNS economics through comparative analyses of agentbased modeling simulations.

3.1 Initialize Agent Features

We first initialize agents with a simulation framework. Each agent is characterized by three features: **endowment**, **staking threshold**, and **liquidity preference**. These features are key determinants of the agent's behavior within the model and are derived from specific statistical distributions to reflect variability and realism.

- Endowment: The endowment of an agent is a measure of the resources allocated to it at the start of the simulation. It is sampled from a log-normal distribution, which is appropriate for modeling a wide range of natural phenomena, especially financial data. The distribution is parameterized by a mean (mean_log) and a standard deviation (sigma_log), both of which can be customized according to the desired characteristics of the agent population. The log-normal distribution is widely used for the wealth distribution, therefore for the token endowment distribution among agents simulated in this paper.
- Staking Threshold: This feature determines the minimum level of estimated reward ratio that an agent is willing to commit to joining in the staking process. It is drawn from a gamma distribution, which is commonly used to model wait times or the amount of time until an event occurs. The shape (k) and scale (theta) parameters of the gamma distribution can be tuned to control the staking behavior of agents. Gamma distribution is widely used for waiting time. The staking threshold reflects the time agents need to wait until the staking return exceeds their staking threshold.
- Liquidity Preference: The liquidity preference reflects an agent's inclination towards maintaining liquid assets as

⁵There are two majority rules: 1) absolute majority: before the voting period ends, a proposal is adopted or rejected if an absolute majority (more than half of the total voting power, indicated by delimiter above) has voted Yes or No on the proposal, respectively; 2) simple majority: When the voting period ends, a proposal is adopted if a simple majority (more than half of the votes cast) has voted Yes and those votes constitute at least 3% of the total voting power. Otherwise, the proposal is rejected.

opposed to staking them in the on-chain governance process. This is modeled using a custom bimodal distribution, allowing for the simulation of agents with two distinct types of financial behavior. The distribution is generated by a mix of two normal distributions with their own means (mean1, mean2) and a shared standard deviation (std_dev). These parameters can be adjusted to shape the dual nature of the agents' liquidity preferences, which would be the agent's choice of dissolve delay if choose to stake. This distribution captures the liquidity preference of the two types of agents. Those with a strong liquidity preference would choose dissolving delay in the range of 6 months to 2 years, while those with a long-term vision choose to lock for 7-8 years to maximize the staking return.

3.2 Parameter Configuration

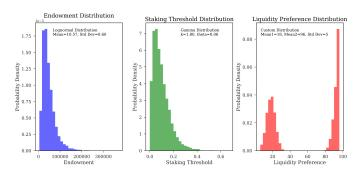


Figure 6: The distribution of agent endowment, staking threshold, and liquidity preference given the specified parameter configuration.

In the simulation, agents are initialized with designated initial endowments and staking thresholds based on preset distributions. To enhance the complexity and authenticity of each agent's profile, the liquidity preference is crafted using a CustomRandomVariableGenerator. This flexible structure allows for convenient modification and fine-tuning of agent attributes to meet the requirements of varied simulation settings. Figure 6 displays one initialization of agent features within this simulation framework based on the following parameter configurations.

- The number of agents N = 10,000.
- The parameters for agents' endowment mean_log = 10.57 and sigma_log = 0.6.
- The parameters for agents' staking threshold ${\bf k}=1.8$ and theta =0.055.
- the parameters for liquidity preference mean1 = 18, mean2 = 96, and std_dev = 5.

Under the configuration, the total endowment is around 469M, matching the initial supply of ICP in May 2021. And the mean of staking thresholds is around 10%.

3.3 Simulate Agent Dynamics

In the simulation, agent behavior is governed by the following decision-making criteria to act:

- **Macroeconomic Shocks**: The realized (adjusted) staking threshold of the agents depends on both the long-term staking threshold and the sentiment perturbations resulting from macroeconomic threshold shocks in each period.⁶
- **Stake**: Agents select to stake their entire token holdings when the estimated annualized reward ratio exceeds their adjusted individual staking threshold.
- Unstake: Conversely, agents opt to unstake their tokens if their realized annualized reward ratio falls below their adjusted staking threshold.

Otherwise, the agent will not act. These rules encapsulate the strategic decision-making process of the agents, balancing the potential rewards against their liquidity preferences. These rules encapsulate the strategic decision-making process of the agents, balancing the potential rewards against their liquidity preferences.

3.3.1 The Benchmark

In the benchmark scenario, the governance parameters are meticulously defined as follows:

- **Inflation Rate**: This is maintained at a constant 5% from the genesis point of the simulation.
- **Dissolve Delay Multiplier**: Set at 1.06, this parameter operates in conjunction with a dissolve delay period of six months.
- Age Multiplier: This parameter is held steady at a value of 1.

These settings provide a structured framework within which the dynamics of the simulation are evaluated, ensuring consistency and clarity in the governance rules applied throughout the benchmark analysis.

3.3.2 The Comparative Studies

In our comparative study, we assess the benchmark scenario alongside four distinct scenarios:

- 1) Scenario 1 Inflation Rate Policy: Where only the inflation rate policy is adopted.
- 2) Scenario 2 Dissolve Delay Multiplier Policy: Where only the dissolve delay multiplier policy is adopted.
- 3) Scenario 3 Age Multiplier Policy: Where only the age multiplier policy is adopted.
- Scenario 4 Hybrid Policies: Where all three policies are adopted together.

⁶For instance, a positive (negative) shock to crypto sentiments would result in a decrease (increase) in the staking threshold adjustments. That is, individuals would be inclined to stake at a lower (higher) anticipated reward following a positive (negative) sentiment shock arising from macroeconomic events. Examples of positive sentiment shocks include regulatory approvals and high-profile endorsements, while negative sentiment shocks may include regulatory crackdowns and security breaches.

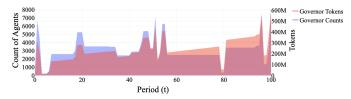
```
\label{eq:staking_threshold} \begin{split} & \texttt{adjusted\_staking\_threshold}_t^i = \\ & \texttt{staking\_threshold}^i + \texttt{threshold\_shock}_t \\ & \textit{Where:} \\ & \texttt{threshold\_shock}_t = -\texttt{sentiment\_shock}_t \end{split}
```

Figure 7 displays the time series of governor and governance token counts. Figure 8 illustrates the distribution of tokens in three states: liquid, staking, or dissolving in percentage.

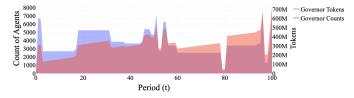
- In comparison to the benchmark with a static 5% inflation rate, Scenario 1 implements a dynamic inflation rate that decreases from 10% to 5%. This change significantly reduces the proportion of liquid and dissolving tokens, while concurrently increasing both the number of governors and the quantity of tokens they stake throughout the simulation. The reasoning for this dynamic approach is based on the economic tenet that staked token holders receive increased rewards during periods of higher inflation, thus enhancing their share of the total token supply in contrast to that held by liquid token holders. Higher inflation rates, therefore, result in the dilution of liquid token holdings, making it less appealing to keep tokens in a liquid state. Nonetheless, it is crucial to highlight the evident trade-off with higher inflation rates, which involves the rapid expansion of the token supply surpassing that of the benchmark scenario. This necessitates the adoption of additional strategies in tandem with the dynamic inflation rate to curb the swell in token supply.
- In comparison to the benchmark, **Scenario 2**, characterized by a dissolve delay multiplier, displays a decrease in the percentage of liquid tokens alongside a marked increase in the percentage of dissolve tokens. This shift is driven by the reinforcing effect of the dissolve delay multiplier, where stakers with extended dissolve periods command a greater share of the staking reward due to higher accrued rewards for their patience. Although the total reward pool remains constant (as the inflation rate is consistent with the benchmark scenario), stakers with a strong liquidity preference incur a proportionally reduced reward, making them more susceptible to variations in staking returns. As a result, notable fluctuations are observed in the staking and unstaking activities of these stakers, who are sensitive to liquidity and have shorter dissolve delays.
- To alleviate volatility in staking ratios and reduce the proportion of dissolving tokens, focus shifts to **Scenario 3**, which introduces an age multiplier based on the benchmark. The results from the simulation indicate that the age multiplier has a moderate influence in decreasing the share of dissolving tokens. Stakers with shorter dissolve periods are able to counterbalance the dominant influence of those with extended dissolve delays by remaining in the ecosystem longer and accumulating neuron age. Nonetheless, the noticeable effect of this mechanism is relatively limited.
- Scenario 4 integrates the three previously mentioned measures: a dynamic inflation rate, a dissolve delay multiplier, and an age multiplier. The outcomes demonstrate a significant decline in the proportion of liquid tokens and an increase in both the volume and the percentage of staked tokens. Furthermore, the proportion of liquid tokens shows reduced volatility compared to the benchmark scenario.

In summary, the interplay of the dynamic inflation rate, age

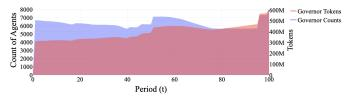
Distribution of Governor Counts and Governor Tokens Over Time: The Benchmark

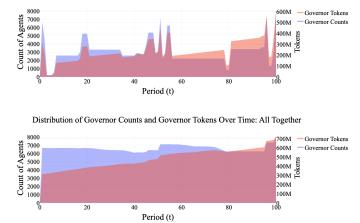


Distribution of Governor Counts and Governor Tokens Over Time: The Inflation Rate



Distribution of Governor Counts and Governor Tokens Over Time: The Dissolve Delay





Distribution of Governor Counts and Governor Tokens Over Time: The Age Multiplier

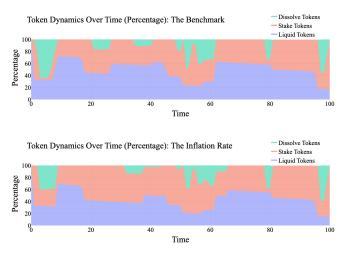
Figure 7: Comparative Studies on Governor and Governance Token Counts

bonus, and dissolve delay mechanisms collectively contributes to the stabilization of the staking ratio's volatility, while concurrently sustaining a high level of staking or governance engagements.

4. CONCLUSION AND FUTURE RESEARCH

This paper explores the impact of dynamic inflation rates, age bonuses, and dissolve delays on the staking ratio. Future research could incorporate several key areas to enhance the comprehensiveness of the study:

• Token Price Dynamics: Extending the model to include



Token Dynamics Over Time (Percentage): The Dissolve Delay Multiplier Dissolve Tokens Stake Tokens

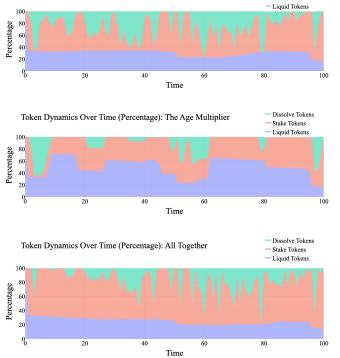


Figure 8: Comparative Studies on Token Distributions in Percentages

token price dynamics [10], [11], [12]⁷ could significantly enrich the study. Introducing an exogenous pricing factor, such as historical price data or predictive models for token price movements, could elucidate potential correlations or causal relationships between token price fluctuations and staking behaviors. This addition aims to provide a more comprehensive understanding of how token valuations influence staking decisions and the overall model dynamics. **Market Sentiment and Behavioral Analysis**: Integrating

⁷https://coinmarketcap.com/currencies/internet-computer/

market sentiment analysis [13], [14], [15] could offer insights into investors' perceptions and emotional responses to token developments. This understanding could deepen the analysis of how market sentiment directly influences staking decisions and contribute to a nuanced interpretation of staking behaviors.

- User Preferences and Risk Tolerance: Employing behavioral economics methodologies, such as surveys or experiments, to assess user preferences and risk tolerances [16], [17] could yield valuable insights. This approach could reveal how different risk profiles among stakeholders within the Web3 ecosystem affect staking ratios under varying conditions of inflation rates, age bonuses, and dissolve delays.
- Network Effects and Staking Adoption: Analyzing the role of network effects [18], [19], [20], [21], [22] in staking adoption can reveal how growth and broader adoption of a blockchain network influence staking behaviors. Investigating factors such as an increase in network participant inclusion, decentralization, and interoperability could provide rich insights into the dynamics of staking participation.
- Policy Implications and Economic Welfare: Extending the research to evaluate the broader economic implications of staking mechanisms can assess their impact on economic welfare, market stability, and token distribution. Modeling different policy interventions or incentive structures [23], [24], [25] could help optimize staking participation while ensuring economic stability within the Web3 ecosystem.

By incorporating these future study directions, the research can delve deeper into understanding the intricate relationships between token dynamics, stakeholder behaviors, and the broader economic implications within the Web3 environment.

ACKNOWLEDGMENT

Luyao Zhang is supported by the National Science Foundation China (NSFC) on the project entitled "Trust Mechanism Design on Blockchain: An Interdisciplinary Approach of Game Theory, Reinforcement Learning, and Human-AI Interactions (Grant No. 12201266). Luyao Zhang is also with SciEcon CIC, a not-for-profit organization based in the United Kingdom, aiming to cultivate interdisciplinary research of profound insights and practical impacts.

REFERENCES

- Q. Ding, D. Liebau, Z. Wang, and W. Xu, "A survey on decentralized autonomous organizations (daos) and their governance," *Available at SSRN 4378966*, 2023.
- [2] V. Laturnus, "The economics of decentralized autonomous organizations," Available at SSRN 4320196, 2023.
- [3] R. Feichtinger, R. Fritsch, Y. Vonlanthen, and R. Wattenhofer, "The hidden shortcomings of (d) aos-an empirical study of on-chain governance," *arXiv preprint arXiv*:2302.12125, 2023.

- [4] Y. Bakos and H. Halaburda, "Will blockchains disintermediate platforms? the problem of credible decentralization in daos," *The Problem of Credible Decentralization in Daos (August 7, 2022)*, 2022.
- [5] J. Austgen, A. Fábrega, S. Allen, K. Babel, M. Kelkar, and A. Juels, "Dao decentralization: Voting-bloc entropy, bribery, and dark daos," *arXiv preprint arXiv:2311.03530*, 2023.
- [6] Y. Liu, Q. Lu, G. Yu, H.-Y. Paik, H. Perera, and L. Zhu, "A pattern language for blockchain governance," in *Proceedings of the 27th European Conference on Pattern Languages of Programs*, pp. 1–16, 2022.
- [7] T. Hanke, M. Movahedi, and D. Williams, "Dfinity technology overview series, consensus system," *arXiv* preprint arXiv:1805.04548, 2018.
- [8] D. Team *et al.*, "The internet computer for geeks," *Cryptology ePrint Archive*, 2022.
- [9] Innovate on the Internet Computer. No. 1 in Industry 4.0 Open Educational Resources Publication Initiatives, 2022.
- [10] Y. Liu and L. Zhang, "Cryptocurrency valuation: An explainable ai approach," in *Intelligent Computing* (K. Arai, ed.), (Cham), pp. 785–807, Springer Nature Switzerland, 2023.
- [11] L. Zhang, T. Wu, S. Lahrichi, C.-G. Salas-Flores, and J. Li, "A data science pipeline for algorithmic trading: A comparative study of applications for finance and cryptoeconomics," in 2022 IEEE International Conference on Blockchain, pp. 298–303, 2022.
- [12] H. Yu, Y. Sun, Y. Liu, and L. Zhang, "Bitcoin gold, litecoin silver: An introduction to cryptocurrency valuation and trading strategy," in *Advances in Information and Communication* (K. Arai, ed.), pp. 573–586, Cham: Springer Nature Switzerland, 2024.
- [13] Y. Fu, Z. Zhuang, and L. Zhang, "Ai ethics on blockchain: Topic analysis on twitter data for blockchain security," in *Intelligent Computing* (K. Arai, ed.), (Cham), pp. 82–100, Springer Nature Switzerland, 2023.
- [14] L. Zhang, Y. Sun, Y. Quan, J. Cao, and X. Tong, "On the mechanics of nft valuation: Ai ethics and social media," *arXiv Preprint arXiv:2307.10201*, 2023.
- [15] Y. Quan, X. Wu, W. Deng, and L. Zhang, "Decoding social sentiment in dao: A comparative analysis of blockchain governance communities," *arXiv preprint arXiv:2311.14676*, 2023.
- [16] Y. Xiao, B. Deng, K. Z. Z. Siqi Chen, R. Lc, L. Zhang, and X. Tong, ""centralized or decentralized?": Concerns and value judgments of stakeholders in the non-fungible tokens (nfts) market," in *Forthcoming at ACM CSCW* 2024, (New York, NY, USA), Association for Computing Machinery, 2023.
- [17] L. Zhang, "The future of finance: Synthesizing cefi and defi for the benefit of all," in *Financial Literacy in Today 's Global Market* (D. I. Miciuła, ed.), ch. 0, Rijeka: IntechOpen, 2023.

- [18] Z. Ao, G. Horvath, and L. Zhang, "Is decentralized finance actually decentralized? a social network analysis of the aave protocol on the ethereum blockchain," *arXiv* preprint arXiv.2206.08401, 2023.
- [19] Y. Zhang, Z. Chen, Y. Sun, Y. Liu, and L. Zhang, "Blockchain network analysis: A comparative study of decentralized banks," in *Intelligent Computing* (K. Arai, ed.), (Cham), pp. 1022–1042, Springer Nature Switzerland, 2023.
- [20] T. Yan, S. Li, B. Kraner, L. Zhang, and C. J. Tessone*, "Analyzing reward dynamics and decentralization in ethereum 2.0: An advanced data engineering workflow and comprehensive datasets for proof-of-stake incentives," *arXiv preprint arXiv:2402.11170*, 2024.
- [21] N. Chemaya, L. W. Cong, E. Jorgensen, D. Liu, and L. Zhang, "Uniswap daily transaction indices by network," *arXiv preprint arXiv:2312.02660*, 2023.
- [22] A. Augusto, R. Belchior, M. Correia, A. Vasconcelos, L. Zhang, and T. Hardjono, "Sok: Security and privacy of blockchain interoperability," in *Forthcoming at IEEE Security & Privacy 2024*.
- [23] L. Zhang and F. Zhang, "Understand waiting time in transaction fee mechanism: An interdisciplinary perspective," 2023.
- [24] L. Zhang, X. Ma, and Y. Liu, "Sok: Blockchain decentralization," arXiv preprint arXiv.2205.04256, 2023.
- [25] Y. Liu, Y. Lu, K. Nayak, F. Zhang, L. Zhang, and Y. Zhao, "Empirical analysis of eip-1559: Transaction fees, waiting times, and consensus security," in *Proceedings of the 2022 ACM SIGSAC Conference on Computer and Communications Security*, CCS '22, (New York, NY, USA), p. 2099–2113, Association for Computing Machinery, 2022.