# DeepFake-O-Meter v2.0: An Open Platform for DeepFake Detection

Shuwei Hou<sup>1\*</sup>, Yan Ju<sup>1\*</sup>, Chengzhe Sun<sup>1</sup>, Shan Jia<sup>1†</sup>, Lipeng Ke<sup>3</sup>, Riky Zhou<sup>1</sup>, Anita Nikolich<sup>2</sup> and Siwei Lyu<sup>1</sup>

<sup>1</sup> University at Buffalo, State University of New York, Buffalo, USA

<sup>2</sup> University of Illinois Urbana-Champaign, Illinois, USA

<sup>3</sup> Amazon Lab126, Sunnyvale, California, USA

Abstract-Deepfakes, as AI-generated media, have increasingly threatened media integrity and personal privacy with realistic yet fake digital content. In this work, we introduce an open-source and user-friendly online platform, DeepFake-O-Meter v2.0, that integrates state-of-the-art methods for detecting Deepfake images, videos, and audio. Built upon DeepFake-O-Meter v1.0, we have made significant upgrades and improvements in platform architecture design, including user interaction, detector integration, job balancing, and security management. The platform aims to offer everyday users a convenient service for analyzing DeepFake media using multiple state-of-the-art detection algorithms. It ensures secure and private delivery of the analysis results. Furthermore, it serves as an evaluation and benchmarking platform for researchers in digital media forensics to compare the performance of multiple algorithms on the same input. We have also conducted detailed usage analysis based on the collected data to gain deeper insights into our platform's statistics. This involves analyzing two-month trends in user activity and evaluating the processing efficiency of each detector.

## I. INTRODUCTION

Generative AI models are creating highly realistic synthetic images [1], [2], [3], videos [4], [5], [6], and audio [7], [8], [9], [10], with both improved quality and faster processing times. The rise of generative media poses a significant threat of impersonation and disinformation. It erodes the public trust in domains such as social media, politics, military, geospatial intelligence, and cyber-security.

Correspondingly, a variety of detection methods have been developed to expose generated image, video, and audio [11], [12], [13], [14]. Current deepfake detection methods typically rely on deep neural networks to automatically learn and extract distinctive features from the media. These features are then fed into a binary classifier to determine whether the media is real or fake. To detect generated images and deepfake videos, existing methods can be categorized based on their approach to extracting features, which include spatial pattern based [15], [16], [17], [18], [19], frequency analysis [20], [21], [22], [23], and spatial-temporal inconsistencies [24], [25], [26], [27]. In fake audio detection, extensive research has focused on speech synthesis and replay attack detection [28], [29]. A variety of discriminative representations have been explored, including bispectral patterns [30], Linear Frequency Cepstral Coefficients (LFCC) [31], RawNet2 features [32], vocoder artifacts [33], and Whisper features [34].

Beyond open-source detection methods, several online platforms and plugin modules have been developed to provide userfriendly tools to analyze digital media. These services make deepfake detection accessible to everyone without requiring coding or research expertise. Most of them are commercial tools with self-designed and closed-source detectors, such as *Deepware* [35], *WeVerify* [36], *AI Voice Detector* [37], *Duck-DuckGoose* [38], *Sensity* [39], *Resemble.AI* [40], undetectable AI [41]. Differently, our DeepFake-O-Meter v2.0 platform provides non-profit services and integrates multiple state-ofthe-art detectors covering Deepfake image, video, and audio detection. A detailed comparison of our platform with existing tools is summarized in Table I.

Our work expands upon the initial version of DeepFake-O-Meter v1.0 presented in [42]. This new version introduces the following three key improvements. First, instead of only targeting deepfake video detection, the DeepFake-O-Meter v2.0 adds multiple algorithms for deepfake images and audio detection. Second, we re-design both the front-end and backend to provide more user-friendly and computation-efficient functions. Third, we emphasize the scalability of the platform by adding user feedback, usage analysis, and third-party docker creation and submission.

Our main contributions can be summarized as follows:

- We design a new front-end architecture with user-friendly functions, including file upload supporting three media modalities, detector selection with 17 detectors, user information input, and authorized data collection.
- In the back-end design, we expand the detectors in DeepFake-O-Meter v1.0 [42] to cover AI-generated image and audio detection with more advanced detection models. We also incorporate a job balancing module to help address conflicts between multiple users and tasks.
- We conduct comprehensive statistical analysis to gain deep insights into the usage of our platform, including twomonth user activity trends, detector processing efficiency, and query popularity.

## **II. PLATFORM DESIGN**

In this section, we describe the architecture design of the DeepFake-O-Meter v2.0 platform, which includes the front-end development of the user interface and back-end design with server-side components for data storage, detection processing, and application functionality.

<sup>\*</sup>Equal Contribution ({shuweiho, yanju}@buffalo.edu)

<sup>&</sup>lt;sup>†</sup>Corresponding Author (shanjia@buffalo.edu)

 TABLE I

 Summary of Existing Platforms for Deepfake Detection. "-" indicates no detectors, and "n/a" indicates unknown information.

Platform	Usage		<b>#</b> Detector			Website	
Flatiorin	Open? Free		Image Video A		Audio	website	
Deepware	1	1	-	4	-	https://scanner.deepware.ai/	
WeVerify	1	1	N/A	N/A	-	https://weverify.eu/verification-plugin/	
AI or Not	X	X	N/A	-	N/A	https://www.aiornot.com/	
Content at Scale	X	1	N/A	-	-	https://contentatscale.ai/ai-image-detector/	
AI Voice Detector	X	X	-	-	N/A	https://aivoicedetector.com/	
DuckDuckGoose	X	X	N/A	N/A	N/A	https://duckduckgoose.ai/	
Sensity	X	X	N/A	N/A	N/A	https://sensity.ai/deepfake-detection/	
Resemble.AI	X	1	-	-	N/A	https://resemble.ai/free-deepfake-detector/	
TrueMedia	1	<b>√</b> ‡	8	5	3	https://truemedia.org/	
FakeCatcher (Intel)	X	X	-	N/A	-	FakeCatcher	
Video Authenticator (Microsoft)	X	X	N/A	N/A	-	VideoAuthenticator	
Sentinel	X	X	N/A	N/A	N/A	https://thesentinel.ai/	
DeepFake-O-Meter v1.0 (Ours)	1	1	2	9	-	-	
DeepFake-O-Meter v2.0 (Ours)	1	1	6	6	5	https://deepfake-o-meter.org/home_login	

#### A. Front-end Design

To interact with users, we built a website as the front end of the DeepFake-O-Meter v2.0 platform, allowing users to submit detection tasks, check the results, and manage user data. Our front end is built on a variety of technologies. The core of our system uses the Python Flask framework for logic processing and the Apache server for hosting and managing web services. The design and layout of the web pages are crafted using HTML and CSS. At the same time, AJAX technology enables asynchronous page updates, allowing for real-time updates for detection results without the need to reload the entire page. User information is stored in a SQLite database and includes encryption algorithms.

In this section, we will describe the whole process and provide details on the implementation of user interaction.

1) Account System: We have developed an account system to safeguard user data and ensure secure usage of our platform. Users must log in before they can submit tasks. First-time users can see the login button on the homepage, click to enter the login page, and click Signup to register an account. Users need to fill in their username, email address, and password and verify the authenticity of their email address with the verification code sent by our system to complete the registration and log in for the first time. Fig. 1 (a) illustrates the logged-in homepage.

2) Task Submission: The homepage serves as the sole interface for users to submit tasks, which comprises three elements: a media file, detector selection, and supplementary information, as shown in Fig. 1 (a).

**File Upload.** To select a file to upload, users can either click on the file upload area and select a local file or drag and drop a file into this area. Users can change the file anytime by clicking or dragging it in again before submission. The format of video, image, and audio that can be uploaded are shown in Table. II. Moreover, we have set up a tiered user system for efficient resource allocation and enhanced server

 TABLE II

 Supported file type for task submission.

Media Modality	Supported File Type			
Video	mp4, bmp, tif, nef, raf, avi, mov			
Image	jpg, png, jpeg			
Audio	flac, wav, mp3			

security, which includes regular, advanced, and super users, each with specific daily task submission limits. Super users, usually administrators, can submit tasks without any restrictions. Advanced users can submit up to 300 daily tasks, while regular users are limited to 30.

**Detector Selection.** Once a file is uploaded, the system will automatically present the available detection methods in the "Detector Selection" module based on the file type. Users can choose one or multiple submission methods. Additionally, they can click the icon next to the method name to access the detector references and publicly available codes for a deep understanding.

**Supplementary Information.** Before finalizing the submission, we designed the supplementary information module for users to provide additional information on the sample, such as data source, ground truth, and background information. Additionally, users can choose whether they want to share their data for academic research purposes only. This module is designed to support the ongoing advancement of the DeepFake-O-Meter v2.0 platform. Gathering user-granted data and background information about uploaded samples is crucial for this purpose. It serves as an effective method for collecting diverse deepfake data, which can be utilized to enhance the detection methods on our platform in the future.

3) Result Display: After submitting the task, users are directed to the results page. Each selected detector displays a progress bar with an estimated average processing time while running on the back end. The front end actively tracks the processing progress in real time and promptly shows the

<sup>&</sup>lt;sup>‡</sup>Access requires a user application

# (a) Homepage

DEEPFAKE-O-METER	the extent to which	re derived from the method indica h the input shares characteristics	with the real or fake data labele		
Open Platform Integrating State-Of-The-Art Algorithms for DeepFake	method, as reported in the original study, supported by correlation statistics. However, it is important to note this score should not be considered as providing deterministic result.				
Image, Video, and Audio Detection	Detector	Res	sult D	Details	
Detector Selection • NoDown • I don't know • Real • Fake	NoDown	Al-Generate	0%	Completed	
Construction     C	GLFF		B% kd Likelihood	Completed	
CLIPPOT     DSP-FWA-IMAGE     NPR	CLIP-VīT		1% Id Likelihood	Completed	
SUBMIT	NPR		ssing ted time: Ds)		
(c) Detailed Result Page WOFFake-O-Meter MDFL at UB	DeepFake-O-A MDFL at UE	HOME ACCOUN Neter	ission Histo It my submission	CONTACT LOG	
HOME ACCOUNT MY SUBMISSION CONTACT LOG C	DeepFake-O-N MDFL at UE	HOME ACCOUN Neter 3			
PFake-O-Meter MDFL at UB	DeepFake-O-N MDFL at UE Submission I	HOME ACCOUN Meter B History	IT MY SUBMISSION	CONTACT LOG	
номе ассоилт му submission contact log of ppFake-O-Meter MDFL at UB Result Details	DeepFake-O-M MDFL at UE Submission I Date 2024-04-15-	HOME ACCOUN Neter 3			
HOME ACCOUNT MY SUBMISSION CONTACT LOG O PFAke-O-Meter MDFL at UB Result Details Task: Synthesized Image Detection Input File: /Media/deepfake-o-meter-sync-received/sakulamayo@gmail.com/2024-04-15-	DeepFake-O-M MDFL at UE Submission I Date	HOME ACCOUN Meter B History	IT MY SUBMISSION	CONTACT LOG	
HOME ACCOUNT MY SUBMISSION CONTACT LOG OR PFFake-O-Meter MDFL at UB Result Details Task: Synthesized Image Detection	DeepFake-O-M MDFL at UE Submission I Date 2024-04-15-	HOME ACCOUN Meter B History	IT MY SUBMISSION	CONTACT LOG	
HOME       ACCOUNT       MY SUBMISSION       CONTACT       LOG C         PFFake-O-Meter       MDFL at UB         Rescult Details         Task: Synthesized Image Detection         Imput File: /Media/deepfake-o-meter-sync-received/sakulamayo@gmail.com/2024-04-15-01:53:36/test2.png	DeepFake-O-M MDFL at UE Submission I Date 2024-04-15- 01:53:36 2024-04-05-	HOME ACCOUN Meter B History	IT MY SUBMISSION	CONTACT LOG O	
HOME       ACCOUNT       MY SUBMISSION       CONTACT       LOG CONTACT         MDFL at UB       B       Contact	DeepFake-O-M MDFL at UE Submission I Date 2024-04-15- 01:53:36 2024-04-05-	HOME ACCOUN Meter B History	IT MY SUBMISSION	CONTACT LOG O	
HOME       ACCOUNT       MY SUBMISSION       CONTACT       LOG CONTACT         MDFL at UB       B         Result Details         Imput File: /Media/deepfake-o-meter-sync-received/sakulamayo@gmail.com/2024-04-15-015336/test2.png         Analytic Name: GLFF         Analysis Date: 2024-04-15 05:54:30.104338         Result: (Real Probability: '0.0717123340815306', 'Fake Probability: '0.02828766591846943',	DeepFake-O-M MDFL at UE Submission I Date 2024-04-15- 01:53:36 2024-04-05- 17:18:01 2024-04-05- 17:17:47	HOME ACCOUN Meter B History	Result       Image:	CONTACT LOG O	
HOME       ACCOUNT       MY SUBMISSION       CONTACT       LOG CONTACT         PFFake-O-Meter       MDFL at UB       Normality       Contact       Log Contact <td>DeepFake-O-M MDFL at UE Submission I Date 2024-04-05- 17:18:01 2024-04-05- 17:17:47 2024-04-05- 17:17:47</td> <td>HOME ACCOUN Meter 3 History File</td> <td>IT     MY SUBMISSION       IT     Result       IT     Result Link       IT     Result Link</td> <td>CONTACT LOG O</td>	DeepFake-O-M MDFL at UE Submission I Date 2024-04-05- 17:18:01 2024-04-05- 17:17:47 2024-04-05- 17:17:47	HOME ACCOUN Meter 3 History File	IT     MY SUBMISSION       IT     Result       IT     Result Link       IT     Result Link	CONTACT LOG O	

Fig. 1. DeepFake-O-Meter v2.0 web pages, (a) Homepage, (b) Result Page, (c) Detailed Result Page, and (d) Submission History Page.

results on the webpage. Each detector will output a likelihood probability of the uploaded sample, as depicted in Fig. 1 (b). The likelihood score derived from the method indicates the probability of the input being fake. This score reflects the extent to which the input shares characteristics with the real or fake data labeled in the training set of the method, as reported in the original study, supported by correlation statistics. However, it is important to note that this score should not be considered as providing a deterministic result. Additionally, we provide result links under the "Completed" tab for users to access a comprehensive detection report, which includes detailed prediction scores, method descriptions, paper references, source codes, and advanced results (if available,

such as intermediate results and frame-level analysis for video detectors). One example is shown in Fig. 1 (c).

4) Submission History: The submission history page, accessible through "My Submissions" in the menu bar upon login, displays users' past submissions (refer to Fig. 1 (d)). It features a four-column table showcasing each task's submission time, sample preview, result link, and processing status.

# B. Back-end Design

Our back-end is a computation server with 8 A5000 GPUs, which is mainly used for performing deepfake detection methods. This section will provide an overview of the backend design, container building, and job balancing module.

# (b) Result Page

1) Overview: Once the user submits a file with selected detectors from the front end, the back end calls corresponding detection methods for the uploaded file. Since different detection methods rely on diverse environment settings and are tailored to different data formats, preprocessing steps, and result analyses, we have developed a unified framework to integrate the state-of-the-art deepfake detection algorithms seamlessly. Specifically, our framework has two major designs: container creation and job balancing. The following steps introduce the logic of our back-end pipeline.

- (1) Check if any new task is submitted by monitoring the back-end task folder.
- (2) Parse the submitted task and extract the required information, such as username, file path, and submission time, for the next job balancing.
- (3) Sort jobs with a pre-defined priority, inversely proportional to the query frequency. This approach ensures fair distribution among users rather than favoring those with the highest query frequency. Jobs are then queued according to their priority.
- (4) Constantly check if there are jobs in the queue and the GPU resources are available. If so, pop out the job and the GPU index.
- (5) Parse the corresponding detection method the user uploaded and run the corresponding docker container.
- (6) After the detection, results will be shared back to the front end.

2) Container Building: Virtual machines [42] were the initial solution to resolve environmental conflicts on a single machine. However, they are resource-intensive, involve redundant operations, and have slow startup times. Differently, containers [42] can isolate the process without simulating an entire operating system. Docker, the most popular container solution, allows developers to package applications and their dependencies into portable containers that can run on any machine. To facilitate the independent execution of each method, we create a separate Docker image for each detection method. Our platform integrates the following deepfake detector, including 6 image detection methods, 6 video detection methods, and 5 audio detection methods. Each detection docker receives an image, video, or audio file as input and outputs detection probabilities and advanced results (if available). These results are then sent to the front-end for users to review. The summary of each detection method is given in Table III.

- Nodown [20]: This work introduces deepfake image detectors without performing down-sampling in the first layer on ResNet50, XceptionNet and Efficient-B4 backbones.
- GLFF [43]: This work introduces a two-branch model to improve the generalization ability of deepfake image detection. It combines global spatial information from the whole image and local informative features from multiple patches selected by a novel patch selection module.
- HIFI [44]: The method contains three components: multibranch feature extractor, localization, and classification modules. Each branch of the feature extractor learns to

classify forgery attributes at one level, while localization and classification modules segment the pixel-level forgery region and detect image-level forgery, respectively.

- DMImageDetection [22]: This work averages the outputs of several GAN image detectors trained on GAN and Diffusion images. To improve the accuracy, a calibration procedure using just two real images and two synthetic ones for each model is used.
- CLIP-ViT [19]: This work proposes to perform real-vsfake image classification without learning, i.e., using a feature space not explicitly trained to distinguish real from fake images. Based on the feature space of a large pre-trained vision-language model (CLIP-ViT), nearest neighbor and linear probing are used for classification. It achieves good generalization ability in detecting fake images from various generative models.
- NPR [45]: This work finds that the local interdependence among image pixels caused by up-sampling operators is significantly demonstrated in synthetic images generated by GAN or diffusion. Based on this, they present Neighboring Pixel Relationships (NPR) to achieve generalized deepfake detection.
- DSP-FWA [46]: This work is designed to detect faceswap deepfake videos. It is based on the observations that commonly-used transform leave certain distinctive artifacts in the resulting DeepFake Videos, which a dedicated deep neural network model can capture.
- WAV2Lip-STA [48]: This work proposes a model attribution method by fusing spatial (frame-level) and temporal (video-level) attention schemes for discriminative feature extraction. ResNet-50 is used as the CNN feature extractor. It is fine-tuned on lip-syncing deepfake videos.
- FTCN [47]: This method proposes a fully temporal convolution network (FTCN) to reduce the spatial convolution kernel size to one while maintaining the temporal convolution kernel size unchanged. It also designs a temporal transformer network to explore long-term temporal coherence.
- SBI [49]: This work presents novel self-blended images (SBIs) as training data to train face-swap deepfake detectors. The idea is that more general and hardly recognizable fake samples encourage classifiers to learn generic and robust representations without overfitting to manipulation-specific artifacts. It adopts the EfficientNet-b4 network pre-trained on ImageNet as the classifier.
- AltFreezing [50]: This work uses 3D ResNet50 as backbone for more general face forgery detection. It trains the model with the proposed AltFreezing strategy that separates the spatial and temporal weights into two groups and alternately freezes one group of weights to encourage the model to capture both the spatial and temporal artifacts.
- LIPINC [51]: This detector targets lip-syncing deepfake detection by identifying temporal inconsistencies in the mouth region. It involves a local and global mouth frame extractor to extract adjacent and similarly posed mouth frames based on mouth openness throughout the video

 TABLE III

 DETAILS OF INTEGRATED OPEN-SOURCE DETECTION METHODS

Methods	Year	Detection Scope	Repositories
Nodown [20]	2021	AI-generated image (trained on StyleGAN2)	https://github.com/grip-unina/GANimageDetection
GLFF [43]	2023	AI-generated image (trained on ProGAN and DALL-E generators)	https://github.com/littlejuyan/FusingGlobalandLocal
HIFI [44]	2023	AI-generated image (trained on GAN and diffusion)	https://github.com/CHELSEA234/HiFi_IFDL
DMimageDetection [22]	2023	AI-generated image (trained on ProGAN and LDM)	https://github.com/grip-unina/DMimageDetection
CLIP-ViT [19]	2023	AI-generated image (trained on ProGAN)	https://github.com/Yuheng-Li/UniversalFakeDetect
NPR [45]	2024	AI-generated image (trained on ProGAN)	https://github.com/chuangchuangtan/NPR-DeepfakeDetection
DSP-FWA [46]	2019	Face-swap deepfake image and video	https://github.com/yuezunli/DSP-FWA
FTCN [47]	2021	Face-swap deepfake video	https://github.com/yinglinzheng/FTCN
Wav2lip-STA [48]	2022	Lip-syncing deepfake video	https://github.com/shanface33/Deepfake_Model_Attribution
SBI [49]	2022	Face-swap deepfake video	https://github.com/mapooon/SelfBlendedImages
AltFreezing [50]	2023	Face-swap deepfake video	https://github.com/ZhendongWang6/AltFreezing
LIPINC [51]	2024	Lip-syncing deepfake video	https://github.com/skrantidatta/LIPINC
RawNet2 [52]	2021	AI-generated audio (trained on ASVspoof 2019 LA subset)	https://github.com/eurecom-asp/rawnet2-antispoofing
LFCC-LCNN [53]	2021	AI-generated audio (trained on ASVspoof 2021 DF subset)	https://github.com/piotrkawa/deepfake-whisper-features
RawNet3 [54]	2022	AI-generated audio (trained on ASVspoof 2021 DF subset)	https://github.com/Jungjee/RawNet
RawNet2-Vocoder [33]	2023	AI-generated audio (trained on LibriSeVoc)	https://github.com/csun22/Synthetic-Voice-Detection-Vocoder-Artifacts
Whisper [34]	2023	AI-generated audio (trained on ASVspoof 2021 DF subset)	https://github.com/piotrkawa/deepfake-whisper-features

sequence and a spatial-temporal inconsistency extractor for encoding and learning distinctive inconsistency features.

- RawNet2 [52]: This method applies the RawNet2 architecture to audio anti-spoofing tasks. It fuses the RawNet2 classifier and the high-spectral resolution Linear Frequency Cepstral Coefficient (LFCC) classifier to enhance the audio anti-spoofing performance.
- RawNet3 [54]: This detector applies a novel speaker recognition model, RawNet3, based on raw waveform inputs for fake audio detection. It incorporates the Res2Net backbone and multi-layer feature aggregation.
- LFCC-LCNN [53]: This method integrates LFCC feature extraction with an LCNN (Light Convolutional Neural Network) classifier for speech deepfake detection.
- RawNet2-Vocoder [33]: This detector proposes a multitask learning framework for identifying synthetic human voices. It uses a binary-class RawNet2 model that shares the feature extractor with a vocoder identification module. By treating vocoder identification as a pretext task, the method constrains the feature extractor from focusing on vocoder artifacts for deepfake voice detection.
- Whisper [34]: This work uses the Whisper encoder as a feature extractor in deepfake audio detection and performs well when combined with the existing detection architectures.

*3) Job Balancing:* We design a monitoring thread that parses username, file location, uploading time information when a new task is submitted. Details of the job balancing module is described in Fig. 2.

# **III. PLATFORM DATA ANALYSIS**

In this section, we dive into usage statistics to reveal insights about our platform. Based on our dataset spanning 61 days of user activity, we first analyze usage trends and then conduct an in-depth detailed analysis of each detector's processing efficiency and query popularity.

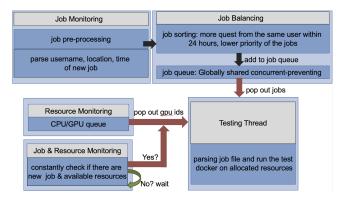


Fig. 2. Pipeline of the job balancing module.

## A. Usage Analysis

On the front end, we collected the platform's usage activities from February 8, 2024, to April 9, 2024. During this period, the platform attracted around 19,000 views from 1,975 users. Of these, 253 registered, and 203 of those registered users actively participated by submitting tasks. In total, there were 4,780 submissions made across various users and modules. In Fig. 3, we provide statistical analysis of user demographics, including their country and region, as well as browsing behavior, such as access sources, and patterns in their registered email domains. Our platform users come from 75 countries, with the largest portion from the United States (44%) and Germany (12%). Regarding access sources, 55% of users reached our platform via Google searches, while the remaining half come through referrals from various websites, including news pages like National Geographic. This suggests that the proliferation and media coverage of deepfake technology have notably impacted our website traffic. Furthermore, 65% of users registered on our platform using Gmail accounts, while 17% were affiliated with specific organizations such as news agencies or educational institutes. Fig. 4 illustrates that user growth on our platform has been consistent since the initial day of data collection. On

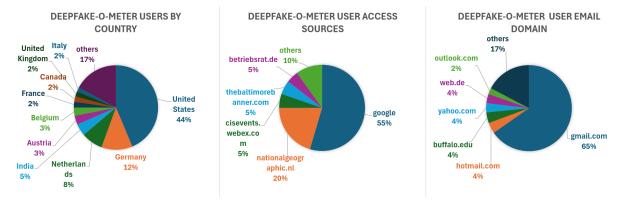


Fig. 3. User pattern statistics based on data from February 8, 2024, to April 9, 2024.

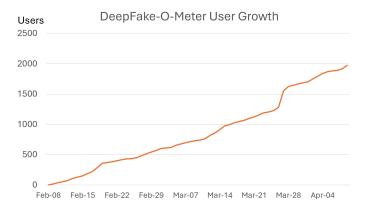


Fig. 4. User growth trend on the Deepfake-O-Meter platform.

average, our platform sees 38 active users and 32 new visitors daily, indicating a growing demand for deepfake detection.

#### B. Detector Analysis

To evaluate the efficiency of the back-end testing, we recorded the running time for each detection task across various modules and presented the average running time for each detection module in Fig. 5. The figure reveals that the average running time for image and audio modules is approximately 20 seconds. For video modules, the average time extends to about 90 seconds, primarily due to the intricate processes involved in face cropping and frame-by-frame prediction. Furthermore, we assess the usage popularity of each detector in Fig. 6. We can see that the image detectors are the most popular, selected approximately 350 times, possibly because fake images are more widespread and easier to generate in real life. Notably, the DSP-FWA-video detector stands out with nearly 1400 queries. This is due to an unusually large number of batch visits from an unknown user, which appears to be for research or comparative experiments.

# IV. CONCLUSION

In this paper, we introduce the DeepFake-O-Meter v2.0, an open platform that integrates multiple state-of-the-art algorithms for detecting deepfake images, videos, and audio. Our platform aims to offer comprehensive, user-friendly, and

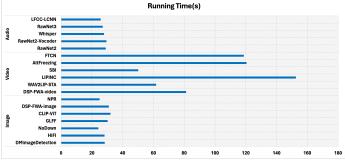


Fig. 5. Running time of each module

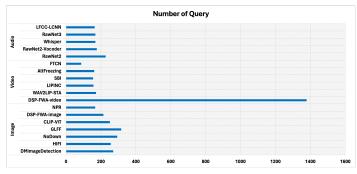


Fig. 6. Number of query of each module

accessible services to a wide audience, including academic researchers and the general public.

There are several directions for us to improve our platform in the future. Firstly, we will focus on continually integrating advanced detectors and enhancing the interface for developers to submit detection algorithms conveniently. We also plan to explore the inclusion of multi-modal detection methods, such as audio-visual deepfake video detectors [55], [56] and text-image inconsistency detectors [57], [58]. Furthermore, enhancing the detection efficiency is also a crucial direction for improvement. We will also conduct thorough performance evaluations of integrated detectors using real-world data and offer detailed insights to assist users in selecting the most suitable detectors for their needs on our platform.

Acknowledgement. This work was supported in part by the

US Defense Advanced Research Projects Agency (DARPA) Semantic Forensic (SemaFor) program, under Contract No. HR001120C0123, National Science Foundation (NSF) Projects under grants SaTC-2153112, No.1822190, and TIP-2137871, and University at Buffalo's Office of Vice President for Research and Economic Development and Center for Information Integrity. The views and conclusions contained herein are those of the authors and should not be interpreted as necessarily representing the official policies, either expressed or implied, of DARPA, NSF, or the U.S. Government.

## REFERENCES

- T. Karras, S. Laine, and T. Aila, "A style-based generator architecture for generative adversarial networks," in CVPR, 2019, pp. 4401–4410.
- [2] J. Ho, A. Jain, and P. Abbeel, "Denoising diffusion probabilistic models," Advances in Neural Information Processing Systems, vol. 33, pp. 6840– 6851, 2020. 1
- [3] R. Rombach, A. Blattmann, D. Lorenz, P. Esser, and B. Ommer, "Highresolution image synthesis with latent diffusion models," in *CVPR*, 2022, pp. 10684–10695. 1
- [4] Y. Zeng, G. Wei *et al.*, "Make pixels dance: High-dynamic video generation," *arXiv:2311.10982*, 2023. 1
- [5] J. Cho, F. D. Puspitasari, S. Zheng, J. Zheng, L.-H. Lee, T.-H. Kim, C. S. Hong, and C. Zhang, "Sora as an agi world model? a complete survey on text-to-video generation," *arXiv preprint arXiv:2403.05131*, 2024. 1
- [6] Y. Liu, X. Cun *et al.*, "Evalcrafter: Benchmarking and evaluating large video generation models," *arXiv:2310.11440*, 2023. 1
- [7] R. Huang, J. Huang *et al.*, "Make-an-audio: Text-to-audio generation with prompt-enhanced diffusion models," in *International Conference* on Machine Learning. PMLR, 2023, pp. 13916–13932.
- [8] H. Liu, Z. Chen et al., "Audioldm: Text-to-audio generation with latent diffusion models," arXiv:2301.12503, 2023. 1
- [9] F. Kreuk, G. Synnaeve et al., "Audiogen: Textually guided audio generation," arXiv preprint arXiv:2209.15352, 2022. 1
- [10] Z. Borsos, R. Marinier, D. Vincent *et al.*, "Audiolm: a language modeling approach to audio generation," *IEEE/ACM Transactions on Audio, Speech, and Language Processing*, 2023. 1
- [11] S. Lyu, "Deepfake detection: Current challenges and next steps," in 2020 IEEE international conference on multimedia & expo workshops (ICMEW). IEEE, 2020, pp. 1–6. 1
- [12] M. Masood, M. Nawaz, K. M. Malik, A. Javed, A. Irtaza, and H. Malik, "Deepfakes generation and detection: State-of-the-art, open challenges, countermeasures, and way forward," *Applied intelligence*, vol. 53, no. 4, pp. 3974–4026, 2023. 1
- [13] Z. Khanjani, G. Watson, and V. P. Janeja, "Audio deepfakes: A survey," *Frontiers in Big Data*, vol. 5, p. 1001063, 2023.
- [14] A. Malik, M. Kuribayashi, S. M. Abdullahi, and A. N. Khan, "Deepfake detection for human face images and videos: A survey," *Ieee Access*, vol. 10, pp. 18757–18775, 2022.
- [15] S.-Y. Wang, O. Wang *et al.*, "Cnn-generated images are surprisingly easy to spot... for now," in *CVPR*, 2020, pp. 8695–8704.
- [16] S. Schwarcz and R. Chellappa, "Finding facial forgery artifacts with parts-based detectors," in CVPR, 2021, pp. 933–942. 1
- [17] Y. Ju, S. Jia, L. Ke, H. Xue, K. Nagano, and S. Lyu, "Fusing global and local features for generalized ai-synthesized image detection," in *ICIP*. IEEE, 2022, pp. 3465–3469. 1
- [18] Z. Wang, J. Bao *et al.*, "Dire for diffusion-generated image detection," in *ICCV*, 2023, pp. 22445–22455. 1
- [19] U. Ojha, Y. Li, and Y. J. Lee, "Towards universal fake image detectors that generalize across generative models," in *CVPR*, 2023, pp. 24480–24489. 1, 4, 5
- [20] D. Gragnaniello, D. Cozzolino, F. Marra, G. Poggi, and L. Verdoliva, "Are gan generated images easy to detect? a critical analysis of the state-of-the-art," in *ICME*. IEEE, 2021, pp. 1–6. 1, 4, 5
- [21] J. Frank, T. Eisenhofer *et al.*, "Leveraging frequency analysis for deep fake image recognition," in *ICML*. PMLR, 2020, pp. 3247–3258. 1
- [22] R. Corvi, D. Cozzolino *et al.*, "On the detection of synthetic images generated by diffusion models," in *ICASSP*. IEEE, 2023, pp. 1–5. 1, 4, 5

- [23] R. Corvi, D. Cozzolino, G. Poggi, K. Nagano, and L. Verdoliva, "Intriguing properties of synthetic images: from generative adversarial networks to diffusion models," in *CVPR*, 2023, pp. 973–982.
- [24] J. Choi, T. Kim, Y. Jeong, S. Baek, and J. Choi, "Exploiting style latent flows for generalizing deepfake detection video detection," *arXiv preprint arXiv:2403.06592*, 2024. 1
- [25] A. Haliassos, R. Mira, S. Petridis, and M. Pantic, "Leveraging real talking faces via self-supervision for robust forgery detection," in *CVPR*, 2022, pp. 14950–14962. 1
- [26] Z. Gu, Y. Chen, T. Yao, S. Ding, J. Li, and L. Ma, "Delving into the local: Dynamic inconsistency learning for deepfake video detection," in *AAAI*, vol. 36, no. 1, 2022, pp. 744–752. 1
- [27] J. Hu, X. Liao, J. Liang, W. Zhou, and Z. Qin, "Finfer: Frame inferencebased deepfake detection for high-visual-quality videos," in AAAI, vol. 36, no. 1, 2022, pp. 951–959. 1
- [28] Z. Wu, N. Evans, T. Kinnunen, J. Yamagishi, F. Alegre, and H. Li, "Spoofing and countermeasures for speaker verification: A survey," *speech communication*, vol. 66, pp. 130–153, 2015. 1
- [29] H. A. Patil and M. R. Kamble, "A survey on replay attack detection for automatic speaker verification (asv) system," in 2018 Asia-Pacific Signal and Information Processing Association Annual Summit and Conference (APSIPA ASC). IEEE, 2018, pp. 1047–1053. 1
- [30] E. A. AlBadawy, S. Lyu, and H. Farid, "Detecting AI-synthesized speech using bispectral analysis." in CVPR Workshops, 2019, pp. 104–109.
- [31] M. Todisco, X. Wang et al., "ASVspoof 2019: Future horizons in spoofed and fake audio detection," arXiv preprint arXiv:1904.05441, 2019. 1
- [32] H. Tak, J. Patino *et al.*, "End-to-end anti-spoofing with rawnet2," in *ICASSP*, 2021, pp. 6369–6373. 1
- [33] C. Sun, S. Jia, S. Hou, and S. Lyu, "Ai-synthesized voice detection using neural vocoder artifacts," in CVPR, 2023, pp. 904–912. 1, 5
- [34] P. Kawa, M. Plata et al., "Improved DeepFake Detection Using Whisper Features," in Proc. INTERSPEECH 2023, 2023, pp. 4009–4013. 1, 5
- [35] Deepware. (2021) Deepware. Available at https://scanner.deepware.ai/. 1
- [36] WeVerify. (2020) WeVerify. Available at https://weverify.eu/ verification-plugin//. 1
- [37] AIVoiceDetector. (2020) AI Voice Detector. Available at https:// aivoicedetector.com//. 1
- [38] DuckDuckGoose. (2023) DuckDuckGoose. Available at https://www. duckduckgoose.ai/. 1
- [39] Sensity.AI. (2023) Sensity. Available at https://sensity.ai/ deepfake-detection//. 1
- [40] Resemble.AI. (2023) Resemble AI. Available at https://www.resemble. ai/free-deepfake-detector//. 1
- [41] undetectable.AI. (2024) undetectable AI. Available at https://undetectable. ai/. 1
- [42] Y. Li, C. Zhang, P. Sun, L. Ke, Y. Ju, H. Qi, and S. Lyu, "Deepfake-ometer: An open platform for deepfake detection," in 2021 IEEE Security and Privacy Workshops (SPW). IEEE, 2021, pp. 277–281. 1, 4
- [43] Y. Ju, S. Jia, J. Cai, H. Guan, and S. Lyu, "Glff: Global and local feature fusion for ai-synthesized image detection," *IEEE Transactions* on *Multimedia*, 2023. 4, 5
- [44] X. Guo, X. Liu *et al.*, "Hierarchical fine-grained image forgery detection and localization," in *CVPR*, 2023, pp. 3155–3165. 4, 5
- [45] C. Tan, Y. Zhao, S. Wei, G. Gu, P. Liu, and Y. Wei, "Rethinking the up-sampling operations in cnn-based generative network for generalizable deepfake detection," *arXiv preprint arXiv:2312.10461*, 2023. 4, 5
- [46] Y. Li and S. Lyu, "Exposing deepfake videos by detecting face warping artifacts," in CVPRW, 2019. 4, 5
- [47] Y. Zheng, J. Bao *et al.*, "Exploring temporal coherence for more general video face forgery detection," in *ICCV*, 2021, pp. 15044–15054. 4, 5
- [48] S. Jia, X. Li, and S. Lyu, "Model attribution of face-swap deepfake videos," in *ICIP*. IEEE, 2022, pp. 2356–2360. 4, 5
- [49] K. Shiohara and T. Yamasaki, "Detecting deepfakes with self-blended images," in CVPR, 2022, pp. 18720–18729. 4, 5
- [50] Z. Wang, J. Bao, W. Zhou, W. Wang, and H. Li, "Altfreezing for more general video face forgery detection," in *CVPR*, June 2023, pp. 4129– 4138. 4, 5
- [51] S. K. Datta, S. Jia, and S. Lyu, "Exposing lip-syncing deepfakes from mouth inconsistencies," *ICME*, 2024. 4, 5
- [52] H. Tak, J. Patino, M. Todisco, A. Nautsch, N. Evans, and A. Larcher, "End-to-end anti-spoofing with rawnet2," in *ICASSP*. IEEE, 2021, pp. 6369–6373. 5

- [53] X. Wang and J. Yamagishi, "A comparative study on recent neural spoofing countermeasures for synthetic speech detection," Interspeech 2021, 2021. 5
- [54] J.-w. Jung, Y. J. Kim, H.-S. Heo, B.-J. Lee, Y. Kwon, and J. S. Chung, "Pushing the limits of raw waveform speaker recognition," Proc. Interspeech, 2022. 5
- [55] S. Muppalla, S. Jia, and S. Lyu, "Integrating audio-visual features for multimodal deepfake detection," *arXiv:2310.03827*, 2023. 6
- [56] D. Cozzolino, A. Pianese, M. Nießner, and L. Verdoliva, "Audio-visual person-of-interest deepfake detection," in CVPR, 2023, pp. 943-952. 6
- [57] S. Abdelnabi, R. Hasan, and M. Fritz, "Open-domain, content-based, multi-modal fact-checking of out-of-context images via online resources," in *CVPR*, 2022, pp. 14940–14949. 6 [58] M. Huang, S. Jia, Z. Zhou, Y. Ju, J. Cai, and S. Lyu, "Exposing text-image
- inconsistency using diffusion models," in ICLR, 2023. 6