TREACLE: Thrifty Reasoning via Context-Aware LLM and Prompt Selection

Xuechen Zhang¹ Zijian Huang² Ege Onur Taga² Carlee Joe-Wong³ Samet Oymak² Jiasi Chen²

Abstract

Recent successes in natural language processing have led to the proliferation of large language models (LLMs) by multiple providers. Each LLM offering has different inference accuracy, monetary cost, and latency, and their accuracy further depends on the exact wording of the question (*i.e.*, the specific prompt). At the same time, users often have a limit on monetary budget and latency to answer all their questions, and they do not know which LLMs to choose for each question to meet their accuracy and long term budget requirements. To navigate this rich design space, we propose TREACLE (Thrifty Reasoning via Context-Aware LLM and Prompt Selection), a reinforcement learning policy that jointly selects the model and prompting scheme while respecting the user's monetary cost and latency constraints. TREACLE uses the problem context, including question text embeddings (reflecting the type or difficulty of a query) and the response history (reflecting the consistency of previous responses) to make smart decisions. Our evaluations on standard reasoning datasets (GSM8K, CSQA, and LLC) with various LLMs and prompts show that TREACLE enables cost savings of up to 85% compared to baselines, while maintaining high accuracy. Importantly, it provides the user with the ability to gracefully trade off accuracy for cost.

1. Introduction

The success of large language models (LLMs) in recent years has led to a explosion of heterogeneous models and providers, including as Meta's Llama, OpenAI's ChatGPT, and Google's Gemini. As LLMs continue to proliferate in the near future, we envisage a generative AI marketplace

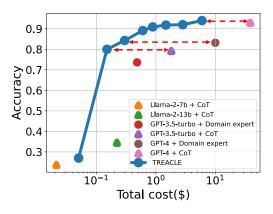


Figure 1: TREACLE chooses between LLMs to achieve high accuracy and \sim 85% cost reduction compared to individual LLMs.

with a large variety of providers, LLMs, and deployments. Notably, LLMs have widely varying capabilities and costs: capabilities in terms of accuracy in responding to different types of queries, and cost in terms of monetary price and query latency. As an illustration, the accuracy versus cost tradeoffs of various Llama and GPT LLMs are shown in Fig. 1 on grade school math word problems (Cobbe et al., 2021). As can be seen, GPT-3.5 tends to have lower accuracy than GPT-4 (79% vs 92% respectively), but costs about 20 times less. This heterogeneous array of LLMs can bewilder users who must choose between them.

Another challenge is that the *specific prompt* included in the question plays a critical role in eliciting accurate responses. This is especially true for reasoning problems where prompting a model to explain its reasoning can produce more accurate, but often more costly, answers. Chain-of-thought (CoT) (Wei et al., 2022) is an example of such a prompting scheme, in which the question includes a few examples of worked out problems, which cost more (due to the additional words included in the question) but also produce more accurate responses. For example, in Figure 1, GPT-4 with CoT (pink triangle) achieves a 92% accuracy, compared to GPT-4 with a domain expert prompt (brown dot, reminding the LLM that it is a "math solver") that achieves 83%. However, using the CoT prompt costs $3.9 \times$ more due to the extra words included in the query. A final challenge is that the optimal choice of LLM and prompt depends on the specific

¹University of California, Riverside ²University of Michigan, Ann Arbor ³Carnegie Mellon University, Pittsburgh. Correspondence to: Xuechen Zhang <xzhan394@ucr.edu>, Zijian Huang <zijianh@umich.edu>, Ege Onur Taga <egetaga@umich.edu>, Carlee Joe-Wong <cjoewong@andrew.cmu.edu>, Samet Oymak <oymak@umich.edu>, Jiasi Chen <jiasi@umich.edu>.

Table 1: Comparison to related works. TREACLE poses the problem of LLM and prompt selection as a policy optimization. This policy seamlessly admits query embedding, long term budget, output statistics/consistency, and more as its input.

	Query embedding	Consistency	Prompt and LLM selection	Long term budget	Robust to new models
FrugalGPT (Chen et al., 2023)	✓	×	X	X	X
AutoMix (Madaan et al., 2023)	1	1	×	X	X
Mixture of Thought (Yue et al., 2023)	×	1	×	X	x
TREACLE (ours)	✓	1	1	✓	1

question being asked; the accuracy of a particular LLM and prompt combination for a particular question is unknown in advance, requiring learning or prediction.

Thus, the heterogeneity of the LLM landscape and the tradeoffs between accuracy and cost make it challenging to determine the optimal strategy of: *Which LLM to select and how to prompt it, in order to answer all questions while respecting cost constraints?* To address this, we propose a Thrifty <u>Reasoning via Context-Aware LLM and Prompt Selection</u> (TREACLE) framework. TREACLE is a learning-based approach that solves reasoning questions by automatically selecting which LLM model and prompt to use for each question. Given a cost budget, including a total monetary price across all questions and an average per-query latency, its goal is to maximize the average accuracy of the responses. As shown in Figure 1, TREACLE achieves the Pareto front of individual LLMs by combining them intelligently.

Several recent works utilize multiple LLMs during inference with a focus on cascade design and accuracy-cost tradeoffs. Most aim to maximize accuracy and lack an explicit way to control long-term costs, as TREACLE has. More broadly, by posing the problem of LLM and prompt selection as a budget-constrained policy optimization, TREACLE provides a unified approach to efficient LLM cascades (see Table 1). TREACLE's policy can make informed decisions based on the full context of the LLM cascade, including the query embedding, answer statistics, and remaining budget.

Overall, this paper makes the following contributions:

- Characterization of the accuracy, monetary cost, and latency of LLMs. To understand the trade-offs between the LLMs, we quantify the accuracy and cost of 5 different LLMs (Llama and GPT variants) with 3 different prompt strategies (standard, domain expert, and CoT) on 3 datasets (GSM8K, CSQA, and LLC).
- An adaptive LLM and prompt selection policy based on reinforcement learning. TREACLE dynamically chooses the right LLM and prompt for each question. It does this by leveraging context about the current question, re-querying the models if needed to verify the consistency of the responses, and thinking ahead about the remaining budget.
- Extensive evaluations. We show that TREACLE substantially saves on cost while maintaining high accu-

racy on challenging mathematical and commonsense reasoning tasks. We demonstrate its robustness to different budgets, time-varying costs, question difficulty, price changes, new LLMs, and new unseen task types.

The paper is organized as follows. We describe related work (§2), the problem statement (§3), and our framework (§4). We then describe our experiments (§5) and conclusions (§6).

2. Related Work

FrugalGPT (Chen et al., 2023) is perhaps the closest to this work, as they considered a similar cost-constrained LLM selection problem with a threshold-based policy to select from a sorted list of LLMs. Our approach differs in several key aspects: we utilize a reinforcement learning policy that chooses both LLMs and prompts, rather than a threshold-based scheme; we utilize the full context of the current question to make decisions, including the text embedding of the current question and the history of past responses; and our method can *re-query* the same LLM and aggregate the responses of previously queried LLMs to estimate the correctness of the current response.

Mixture of Thought (Yue et al., 2023) explored the idea of response consistency in order to choose the right LLMs. The intuition is that higher consistency in the re-queries implies higher confidence in the correctness of the response. TREA-CLE employs response consistency as an input feature, along with other features, for LLM selection. AutoMix (Madaan et al., 2023) introduces a "meta-verifier" to estimate whether a response is correct or a more powerful LLM is needed. Both works measure cost as a by-product of combining multiple LLMs rather than as a core long-term constraint across an entire set of questions, as we do.

Other lines of work include uncertainty estimation or prompt engineering to improve accuracy (Lin et al., 2022; Xiong et al., 2023; Yue et al., 2023; Si et al., 2023; Cai et al., 2023; Naik et al., 2023), which is complementary to our work. The related work is summarized in Table 1.

3. Problem Statement

We study the standard natural language query problem of providing correct responses to a series of questions. We focus on reasoning problems (e.g., grade school math problems) because they are challenging with multiple logical steps required to reach a final correct response. The problem involves answering a sequence of n questions Q with correct responses \mathcal{Y} ; in other words, we have a set of questions and responses $\{(Q_1, Y_1), (Q_2, Y_2), \ldots, (Q_n, Y_n)\}$. We have a set \mathcal{M} of m large language models (LLMs) at our disposal, which can be accessed either locally or remotely through APIs: $\mathcal{M} = \{M_1, M_2, \ldots, M_m\}$. Also, we have a choice between p prompt types, $\mathcal{P} = \{P_1, P_2, \ldots, P_p\}$. These models and prompts have different costs (in terms of latency and monetary price) and accuracy.

The primary goal is to ensure that as many responses as possible are correct, while simultaneously minimizing the associated costs. Thus, we seek to maximize the overall performance $\mathbb{E}_{(Q,Y)}$ reward (Y, \hat{Y}) while ensuring the total cost is bounded by a user-defined budget B, *i.e.*, $\sum_{i=1}^{n} \operatorname{cost}(Q_i) \leq B$. Here, $\operatorname{cost}(\cdot)$ is the cost of processing a question, in terms of latency and monetary price (details below). The reward (\cdot) function measures the correctness of the generated response (*i.e.*, the accuracy). \hat{Y} is the response returned by TREACLE.

Cost functions. We consider two types of costs in this work, monetary price and latency, resulting in two types of cost functions. (1) Pure monetary price. LLMs can run remotely, where the monetary price per token is set by the provider (e.g., OpenAI). LLMs can also run locally, where the monetary price depends on a number of factors such as capital expenditures, server cooling and maintenance, electricity, etc. In our setup, the GPT models run remotely and the Llama models, which are free and open-source, run locally. (2) Monetary price-latency combination. Monetary price is important for some users (e.g., small companies) while latency plays a more crucial role in other settings (e.g., realtime voice assistants). Users who are latency-sensitive may be willing to pay more for lower latency, whereas others might be more patient and prefer lower prices. TREACLE allows users to choose the trade-off between monetary cost and latency by adjusting a trade-off coefficient β , where $cost = latency + \beta * monetary price.$

4. Proposed Framework: TREACLE

To solve this problem, we propose the TREACLE framework, depicted in Figure 2. Let the possible combinations of language models and prompts be denoted by $\{(M+P)_1, (M+P)_2, \ldots, (M+P)_K\}$, where $K \leq mp$. When a new question Q_i arrives, TREACLE starts by selecting a model $M \in \mathcal{M}$ and choosing an associated prompt $P \in \mathcal{P}$ to generate a response, denoted as $\hat{O}_i = M(Q_i, P)$. TREACLE returns this as the final response \hat{Y}_i for this question if it has a high degree of confidence in its correctness, and deducts the cost of the question and its response from the total budget *B*. Otherwise, TREACLE can select another LLM *M* and prompt *P* (whose choice may be informed by the result of all previously chosen models, prompts, and

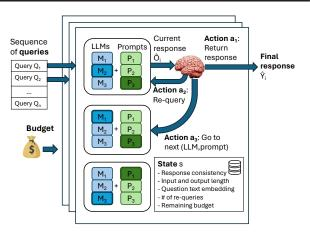


Figure 2: Overview of TREACLE framework. TREACLE decides on the next (LLM, prompt) pair to query in a context-aware fashion which is summarized in the State variable.

their responses) and re-query. This iterative process continues until TREACLE returns a final response (based on its learned policy). TREACLE then proceeds to the next question with the remaining budget and repeats the process, until all questions have been answered or there is no remaining budget. We use the terminology that one "question" may have multiple "re-queries" to different LLMs.

We model the problem as a Markov decision process, consisting of a set of states S and a set of actions A. When a question arrives, the process is in a certain state s, and the decision maker may choose any action a that is available in that state s. After an action is taken, the process responds by moving to a new state s', giving the decision maker a corresponding reward $R_a(s, s')$.

States. The state vector contains the following information:

- **Response consistency:** Records all previous responses and the normalized frequency of their occurrences. The intuition is that the consistency of the previous responses can be used as a measure of confidence in the response correctness (Wang et al., 2022; Madaan et al., 2023).
- **Input and output length:** The number of tokens in the current query and any preceding responses to the same query. This helps TREACLE understand the monetary price of each query and response, which can differ for each query. It also helps capture the difficulty, as question with longer input or output tend to be harder.
- Current question's text embedding: Intuitively, we want to capture the question type or difficulty, which can impact the model and prompt selection decision. TREACLE does this using a text embedding of the query (Greene et al., 2022).

- Number of re-queries: The number of re-queries for each model-prompt pair helps TREACLE decide whether to re-query again or move to the next question.
- Normalized remaining budget: Based on the remaining budget, we compute the estimated number of queries for each model prompt pair as follows: $\mathcal{B}_k = \frac{\text{total remaining budget}}{(\# \text{questions remaining})(\text{avg cost per query of } (M + P)_k)}$. The average cost per query is estimated based on the questions seen so far. If there is a large remaining budget, TREA-CLE may consider re-querying with large models, but when there is less remaining budget, the policy may wish to use a cheaper model or a terse prompt.

Actions. The action space \mathcal{A} consists of the following:

- Action a₁: Return the current response for Q_i and proceed to the next question Q_{i+1}. If no models have been queried yet and this action is chosen, it is equivalent to skipping the question.
- Action a_2 : Re-query the same model-prompt pair (M + P) for Q_i .
- Action a_3 : Select a new model-prompt pair (M + P)' for Q_i .

By allowing re-querying (action a_2), the current action influences the next state, by impacting the question under consideration and thus the relevant state features, making this a non-trivial MDP. For a_3 , we constrained the set of possible model-prompt pairs to a sorted list, which we experimentally found worked better. In other words, instead of allowing TREACLE to select any possible model and prompting scheme, we sort the $(M + P)_k$ in ascending order of model accuracy and cost and only allow TREACLE to select the next element in this list $(M + P)_{k+1}$. The ordering is determined by our experimental characterization of different (M + P) combinations (§5.1.2) with theoretical justification in Appendix B.

Rewards. The reward function assigns a positive reward to correct responses. Specifically, $R_a(s,s') = \mathbb{P}\left[\hat{Y} = Y | a = a_1\right] + \lambda \mathbb{P}\left[\hat{O} = Y | a \in \{a_1, a_2, a_3\}\right]$. For a given question, this combines the accuracy of the final response \hat{Y} with the accuracy of the current response \hat{O} (if there have been re-queries), with a scaling factor λ between the two terms. We introduced the second term because without it, we observed that if TREACLE repeatedly chose action a_2 (re-querying), this would result in multiple state transitions with 0 reward, until the final response was returned. In other words, including the second term avoids the issue of sparse rewards that resulted from the first term alone. Note that the correct response Y is known only when training TREACLE; during test, the policy executes using the expected reward calculated by the trained policy.

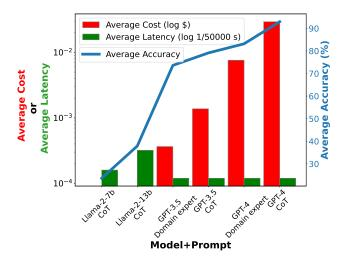


Figure 3: Characterizing accuracy, cost, latency of different model-prompt pairs (M + P) on the GSM8K test dataset. Higher accuracy corresponds to higher price or and lower latency.

5. Experiments

We first describe the experiment setup (§5.1) and then the main results (§5.2). Specifically, we examine robustness to new LLMs and changing API prices (§5.2.1), time-varying API query latency (§5.2.2), shifts in question difficulty (§5.2.3), and different reasoning datasets (§5.2.4).

5.1. Experiment Setup

5.1.1. DATASETS

We use three representative datasets for the experiments.

- GSM8K (Cobbe et al., 2021): The Grade School Math 8K dataset contains 8.5K high quality grade school math problems created by human writers, in which 7.5K are in the training data and 1K are in the testing data. We further split the 7.5K training data into 6K training data and 1.5K validation data for calibration.
- CSQA (Saha et al., 2018): The Complex Sequential Question Answering dataset consists of 12102 multiple choice commonsense reasoning questions encountered in daily life. The training set, validation set, and testing set contain 9741, 1221 and 1140 samples respectively.
- LLC (Wei et al., 2022) The Last Letter Concatenation task is to concatenate the last letters of words in a name (e.g., "Amy Brown" → "yn").

5.1.2. DATA COLLECTION AND TRAINING

To evaluate our methods, we perform two steps: (1) Collect query-response pairs for different combinations of LLMs and prompt, then (2) train TREACLE with these pairs.

(1) Collecting query-response pairs. We collect queryresponse pairs from each dataset for different combinations of LLM, prompt, and LLM temperature. The accuracy, latency, and monetary price of the best combinations are shown in Figure 3, with full results in Table 4 in the Appendix. We selected those combinations at the Pareto frontier of accuracy and cost. Generally, larger models and more sophisticated prompts significantly improve accuracy, but with a higher financial cost.

LLMs. We used 5 different LLMs: Llama-2-7b-chat, Llama-2-13b-chat (Touvron et al., 2023), GPT-3.5-turbo, GPT-4, and GPT-4-turbo (OpenAI, 2023). These models are of varying sizes (7b, 13b, 154b and 1.76t respectively). The Llama models are open-source and run locally on our servers (one A40 GPU for Llama-2-7b and two A40 for Llama-2-13b), while the GPT models rely on commercial APIs.

Prompt types. We employ several prompting schemes to elicit the reasoning abilities of LLMs. The full prompts are shown in Appendix E. A prompt generally consists of two parts: the "content message" containing the question, and the "system message" with additional context. The full prompts are given in Appendix E.

- The **plain text prompt** submits the questions to the LLM as the content message (no system message).
- The **domain expert prompt** feeds information about the question's domain as a system message (*e.g.*, "math solver"), and keeping the user's content message as plain text.
- The standard few-shot prompt includes a system message ("Follow the given examples and answer the question" (Wei et al., 2022)) and the content message, which consists of few-shot examples together with the plain text prompt. It tends to improve response accuracy compared to the plain text prompt.
- The Chain-of-Thought (CoT) few-shot prompt (Wei et al., 2022) adds some intermediate explanations to the few-shot examples.

Temperature. The LLM temperature is a configurable parameter that influences the variety of the responses it generates. With a higher temperature, the model may output more diverse but possibly inaccurate responses. We set the temperature to 0 for a new query, and to 0.8 or 1.0 for a re-query for Llama and GPT, respectively.

(2) **Training** TREACLE. We used Deep Q-Network (DQN) (Mnih et al., 2015) to train the reinforcement learning (RL) policy in TREACLE, consisting of a two-layer

neural network. To generate diverse trajectories consisting of (s_t, a_t, r_t, s_{t+1}) , we use the collected query-response data and employ ϵ -greedy exploration. For the monetary prices, we use the published per-token prices for the GPT models. Since our local Llama deployments do not have API costs, we set the Llama-2-7b's price as α times Llama-2-13b's price, and Llama-2-13b's price as α times GPT-3.5turbo's price. α varies between $\frac{1}{10}$, $\frac{1}{20}$ or $\frac{1}{50}$. Our pricing is grounded in reality and similar to actual market rates, as the offered price for Llama is approximately 15% of GPT-3.5turbo according to current providers (together.ai). For the latency-accuracy tradeoff, we evaluate different trade-off parameters $\beta = [50k, 500k, 1M]$ in the cost function. We set the smallest β to 50k because then the two terms in the cost function have similar order of magnitude. The details of the cost function values are provided in Table 5 in the Appendix. Unless stated otherwise, we set $\lambda = 5$.

5.1.3. BASELINES

We evaluated the following baseline methods, reproducing the methods as faithfully as possible with a common set of LLMs and prompt options.

- **FrugalGPT** (Chen et al., 2023). We reproduce FrugalGPT, which uses a DistilBERT model (Sanh et al., 2019) to estimate the response accuracy. If this estimate is below a threshold, the next LLM in the cascade is queried. This baseline shows how TREACLE compares to the state-of-the-art that lacks re-querying.
- Calibrated cascade. We build on FrugalGPT's response accuracy estimation and develop a 2-layer neural network, whose input is a state vector to TREACLE and whose output is the estimated response accuracy. If this estimate is below a threshold (tuned on the validation set), the next LLM in the cascade is queried. This baseline shows how TREACLE compares to an improved version of FrugalGPT.
- Majority Voting. For each query, we output the final response based on the majority vote from N re-queries, based on (Wang et al., 2022; Yue et al., 2023). We set N = 2 based on the best empirical results. The (LLM, prompt) combinations are progressively queried until their per-question budget runs out. This baseline allows comparison with TREACLE's response consistency feature in the state vector.
- Offline and online knapsack. Given the cost of LLM responses and their accuracy, we formulate a multiple choice knapsack problem where the items are the (M + P) combinations, the values are the correctness probabilities, and the costs are the latency and monetary price functions. Solving this offline knapsack problem gives the optimal solution when re-queries

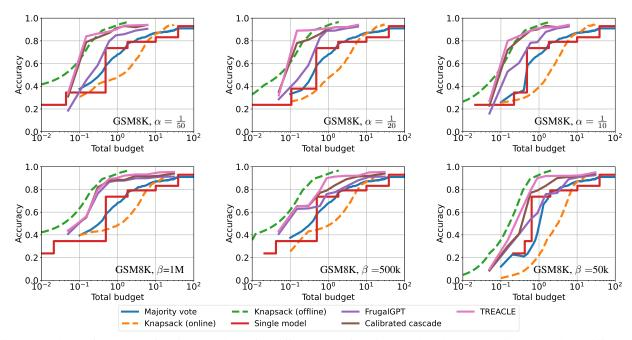


Figure 4: The performance of various methods for different cost functions and budget constraints. The dashed lines are methods that have ground knowledge, which is impractical but illustrates the best achievable performance.

are not allowed. We also implement an online approximation algorithm (Chakrabarty et al., 2008). These baselines show how TREACLE compares to methods with perfect knowledge of question costs and accuracy.

• Single model. The (LLM, prompt) combinations are sorted by increasing cost and accuracy, then the most capable option that fits within the allocated budget is selected for all questions. This baseline shows how TREACLE compares to a fixed single LLM and prompt.

5.2. Results

To evaluate the performance of TREACLE, we conduct experiments for different total budgets and cost functions. The results are presented in Figure 4. (Due to space limitations, we focus on GSM8K here; results on CSQA and LLC are similar and relegated to Appendix C.2.) Across different settings of α , β , and total budget, TREACLE consistently outperforms the baselines and is close to the Offline Knapsack– an approach not feasible in practical deployments. We note that the relatively good performance of the Calibrated Cascade is due to it using the same state vector we designed for TREACLE. To delve deeper into the behavior of TREACLE, we perform additional experiments and make the following observations.

• Observation 1: TREACLE can adapt to different budgets and cost parameters. All the results in Figure 4, with different budgets and α , β parameters were produced after training TREACLE only once (with different parameter

settings during the training). This highlights TREACLE's adaptability to different cost function variations.

• Observation 2: For limited budgets, TREACLE only answers questions that are more likely to produce accurate responses. For example, for GSM8K ($\beta = 50$ k) in Figure 4, when the budget is only \$0.05 and insufficient for all queries, 52.7% of the questions TREACLE chooses to answer are correct. To provide context, the cheapest model (Llama-2-7b) can only answer 23.65% of questions correctly. Thus TREACLE can evaluate question difficulty and opt not to respond to those that are infeasible within the budget.

• Observation 3: For larger budgets, TREACLE intelligently chooses more powerful model-prompt combinations. This is shown in Figure 5a, which shows the average number of times each model-prompt combination is re-queried. As the budget increases, the more powerful models (right side of x-axis) are increasingly selected). Interestingly, we observe that for budgets \$0.3 to \$10, the Llama-2-13b model is queried approximately once per question, despite its suboptimal performance. Even with these larger budgets, it's still beneficial to check Llama before moving onto more powerful models, to see whether its responses are consistent.

• *Observation 4: Re-querying helps.* We conducted an ablation study where we trained both TREACLE and the Calibrated Cascade Algorithm baseline without the ability to requery. The results are shown in Figure 6, where the dashed line represents method variants that permits re-querying. We observed a notable decrease in accuracy when re-querying

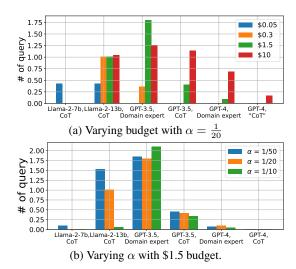


Figure 5: Number of times each model is re-queried.

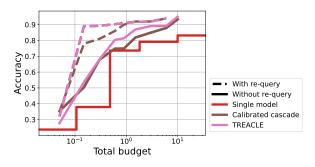


Figure 6: Performance of TREACLE with and without the ability to re-query. The dashed lines represent the methods that allow re-querying. Experiments with $\alpha = 1/20$.

was not allowed. Methods without re-querying eventually achieved comparable accuracy with those with re-querying capability, but with significantly larger budgets. Additional ablation experiments showing that re-querying or prompt selection help are shown in Appendix C.3.

• Observation 5: TREACLE's choice of model and prompt is impacted by relative LLM prices. As the relative cost of Llama models decreases (α decreases), TREACLE increasingly utilizes Llama to answer queries, allowing for cost savings, as shown in Figure 5b. This shift enables use of more expensive models like GPT-4 when tackling complex problems, thereby enhancing overall accuracy. When Llama becomes more expensive, TREACLE no longer chooses it. This aligns with our intuition that using Llama to verify response consistency becomes less economical.

5.2.1. Addition of New LLMs

LLM development is rapid, with better models continuously emerging, and the API prices set by providers can change at any time. TREACLE's ability to react to such changes

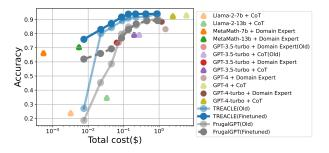


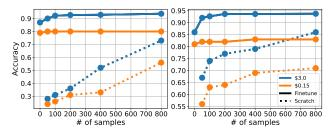
Figure 7: Performance with new LLMs and lowered prices. Lines and dots in light (dark) colors are results with old (new) prices and LLMs.

is thus an important practical consideration. We show that TREACLE can adapt by fine-tuning itself using few samples.

We study two types of changes to the LLMs and their prices. (1) *API price adjustment:* In November 2023, OpenAI released GPT-4-turbo, offering performance on par with GPT-4 but at a more affordable price. Concurrently, the price for GPT-3.5-turbo was lowered. (2) *Fine-tuned open-source LLMs:* Several domain-specific fine-tuned models with higher accuracy have been released. Specifically, we exchanged Llama-2 for MetaMath (Yu et al., 2023), which is fine-tuned specifically for GSM8K. For both scenarios, we partitioned the GSM8K test data into 80% validation and 20% test samples, generated new state-action trajectories from the validation set, then fine-tuned TREACLE on these new trajectories. To create a comparable baseline, we similarly fine-tuned FrugalGPT's DistilBERT.

Firstly, we show the performance of TREACLE with both the API price adjustments and improved LLMs in Figure 7. The individual points on the plot illustrate the changes in the API prices for gpt-3.5-turbo. The lines show the performance of the new TREACLE with new models and prices and the old TREACLE (*i.e.*, from previous subsections). The results shows that the new TREACLE can achieve the peak accuracy with only a \$1 budget, clearly benefiting from the new models and lowered prices. Benefits are also significant for lower budgets, where the improved TREACLE has significantly higher accuracy, because the lowest performing Llama-2 models were replaced by fine-tuned Metamaths. Finally, for a FrugalGPT that relies on a fine-tuned Distil-BERT accuracy estimator, performance didn't improve and can even degrade due to distribution shifts and overfitting.

Secondly, we investigate the sample efficiency of fine-tuning compared to training TREACLE from scratch. The sample efficiency is important it can be expensive to collect queryresponse pairs from new LLMs to further train TREACLE. The results are presented in Figure 8 and indicate that when there are minor changes to the available LLMs, deploying the previously trained TREACLE can be sufficient. For in-



(a) With new GPT models and (b) With new Llama models prices (API price adjustment) (fine-tuned open-source LLMs)

Figure 8: Sample complexity for different budgets.

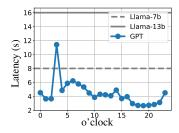


Figure 9: End-to-end latency of querying LLM models over a 24-hour period.

stance, in Figure 8a when there is limited budget (\$0.15) and upgrades to the expensive models, deploying the previously trained TREACLE (# samples = 0) achieves comparable performance to the fine-tuning TREACLE (# samples = 800). On the other hand, when upgrades are introduced to cheaper models (Figure 8b), deploying the old TREACLE may initially result in poor accuracy performance, but TREACLE can quickly adapt to the new LLM options by fine-tuning with a few number of samples (around 300). All experiments with $\alpha = \frac{1}{10}$. The performance of finetuned model with all types of changes are shown in Appendix C.4.

5.2.2. TIME-VARYING API QUERY LATENCY

The latency of querying LLM APIs (such as OpenAI's GPT models) may vary over the short term time based on network congestion or LLM inference time. To showcase this, we recorded traces of the API latency (including communication and communication latency) over a 24-hour period. The measurements are shown in Figure 9. We also modified TREACLE and the experimental setup slightly. Each hour, TREACLE attempts to answer the entire GSM8K test set with a budget of \$0.6, using the historical average latency from the previous hour to update the per-query cost in the

Table 2: Performance with time-varying API query latency.

Method	Accuracy with Time- varying Latency	Accuracy assuming Constant Latency	Update time (s)
TREACLE	86.4	76.1	0.02
Calibrated Cascade	80.1	75.7	617.30

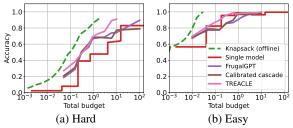


Figure 10: Performance of various methods on "easy" and "hard" partitions of the test set. The models are trained using the original training data, leading to a distribution shift in difficulty on the test set. Experiments with $\alpha = \frac{1}{20}$.

Table 3: Performance on "Easy" and "Hard" partitions of the test set. The total budget is \$1 and $\alpha = \frac{1}{20}$.

	# of ques	tions unar	nswered	Budget spent (\$)		
	All	Easy	Hard	All	Easy	Hard
TREACLE	1/1319	0/500	2/500	0.972	0.841	0.999
Single Model	2/1319	0/500	0/500	0.689	0.688	0.703
Cal. Cascade	2/1319	0/500	26/500	0.931	0.702	0.998
FrugalGPT	3/1319	0/500	31/500	0.955	0.713	0.998

denominator of \mathcal{B}_k . The budget resets every hour. We compare this to the vanilla TREACLE shown previously, which has the same total budget and uses a fixed latency in the denominator of \mathcal{B}_k for the entire 24-h period; for example, for GPT models, it assumes a fixed average latency of 6 s. The results in Table 2 indicate that TREACLE that adapts to time-varying achieves higher accuracy than the version that assumes constant latency. The update time to calculate the new \mathcal{B}_k each hour is also minimal, at 20 ms.

5.2.3. SHIFTS IN QUESTION DIFFICULTY

Thus far in the evaluations, easier and harder questions were evenly mixed throughout the training and test sets. In practice, easier and harder questions may not be uniformly spaced, and we would like TREACLE to be robust to that. In this subsection, we examine two types of non-uniform distributions of query difficulty: harder/easier problems in the training and test sets, and towards the end of the test set.

Difficulty shifts between training and test. We divided the GSM8K test set into "hard" and "easy" subsets based on the question difficulty. The difficulty is defined by the number of LLM models correctly answering the question. Intuitively, more models answering a question correctly means it is easier. Basic performance on the easy and hard questions is shown in Table 3. When the questions are hard, each question ends up consuming too much budget, leaving insufficient budget for subsequent questions that then go unanswered. The single model baseline does well in terms of cost and unanswered questions, but has low accuracy. We plot the performance for variable budgets in Figure 10, and find that TREACLE's accuracy remains stable, no matter whether the test distribution shifts to an easier level or a

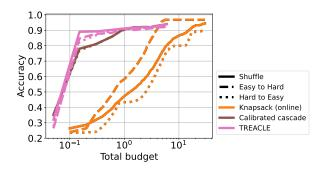


Figure 11: TREACLE is robust to re-ordered question difficulty in the test set. Experiments with $\alpha = \frac{1}{20}$.

harder level. This is because TREACLE can dynamically adjust based on the remaining budget in online fashion.

Difficulty shifts within the test set. To further evaluate the robustness to question difficulty shifts, we test TREACLE with the full test set sorted from easy-to-hard queries or hard-to-easy queries. The hope is that with the help of query text embedding in the state vector (which should capture some estimate of difficulty), TREACLE can remain relatively stable in terms of accuracy even if the ordering of the questions changes. This hypothesis is borne out in Figure 11, while Online Knapsack performs significantly worse than TREACLE if the questions are sorted from hard to easy. This is because much of the budget is wasted on the difficult queries that arrive at the beginning.

5.2.4. DIFFERENT TYPES OF REASONING TASKS

We conducted experiments on various types of reasoning datasets to understand TREACLE's performance, with full results given in the Appendix. To visualize the differences between the three datasets, in Figure 12 we plotted the fraction of questions where the most powerful (LLM, prompt) combination in the sorted list correctly answered the question (the "in order" pie slice), versus those questions where a less powerful combination succeeded and a more powerful combination failed (all other slices of the pie). Interestingly for all datasets, there are minority cases where less powerful LLMs (the smaller pieces of the pie) can answer the question correctly. Such cases are most prevalent in the GSM8K dataset and least prevalent in LLC, possibly because the math questions of GSM8K are more difficult. Despite these dataset differences, TREACLE still chooses the right (LLM, prompt) combination to achieve higher accuracy in all datasets than the baselines.

Mixture of tasks. We also seek to examine whether one model can handle multiple types of tasks under one common budget. This is in contrast to the previous experiments where each task required a specialized model. Specifically, we trained a single model with all 3 datasets and recorded

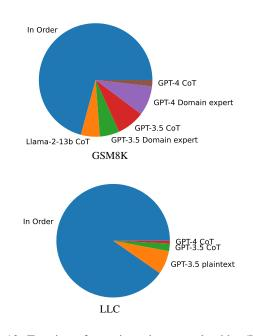


Figure 12: Fraction of questions that are solved by (LLM, prompt) combinations ordered from least to most powerful ("in order"). Minority slices are questions where less powerful combinations correctly answered.

the test accuracy on the same 3 datasets. The results shown in Figure 13 for "TREACLE (all tasks)", offline knapsack, and online knapsack are the test accuracy from an equal mix of CSQA, GSM8K and LLC queries. "TREACLE (individual tasks)" is the test accuracy on the same mix of queries, using the models from previous subsections, where each model (corresponding to a task) is assigned to 1/3 of the common budget. The results show that "TREACLE (all tasks)" can handle a mixture of tasks under a common budget (*e.g.*, outperforming online knapsack), and can significantly outperform the individual tasks baseline ("TREACLE (individual tasks)") by effectively allocating its common budget across queries of different types.

Addition of an unseen new task type. We now consider the scenario where the model has not been trained on certain tasks. To show that TREACLE can adapt to new tasks easily, we performed additional experiments. The base model is trained using the CSQA dataset, and the unseen new tasks are queries from GSM8K. Interestingly, in our design, we decouple "decision making" from the "task embedding": To transfer from CSQA to GSM8K, we freeze the base RL policy of CSQA (the decision making part), and fine-tune the "current question's text embedding" feature in the state vector (the task embedding part) that feeds to this RL policy. The question is how many samples are needed to fine-tune the text embedding.

As shown in Figure 14, with a budget of 0.6, the origi-

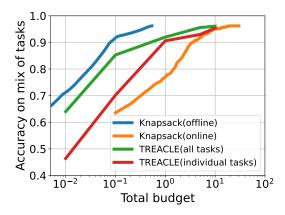
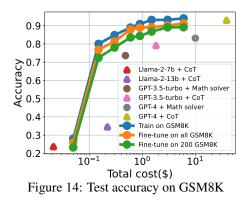


Figure 13: TREACLE can handle a mixture of tasks under a common budget.



nal model fully-trained on GSM8K ("train on GSM8K") achieves a test accuracy of 0.848, compared to 0.78 when trained on CSQA and fine-tuned with only 200 additional samples from GSM8K ("fine-tune on 200 GSM8K"). This highlights a relatively small accuracy loss when transferring to new types of unseen tasks. The results suggest that our method can seamlessly adapt to new tasks with only a small amount of additional training, which is important for overall cost savings.

6. Conclusions

We proposed TREACLE, an learning-based LLM querying framework that intelligently chose between LLM and prompt combinations based on questoin context and past response history. Our experiments showed that TREACLE outperforms other baselines and is robust to different budgets, LLM availability and prices, query latency, etc. For future work, we plan to explore other non-reasoning tasks and incorporate other features such as privacy into the cost function. We hope our framework can help spur research on cost-efficient and robust LLM systems.

Broader impact. The potential broader impact of this work is to make LLMs cheaper to use and more accessible to cost-sensitive users.

References

- Cai, Z., Chang, B., and Han, W. Human-in-the-loop through chain-of-thought, 2023.
- Chakrabarty, D., Zhou, Y., and Lukose, R. Online knapsack problems. In *Workshop on internet and network economics (WINE)*, 2008.
- Chen, L., Zaharia, M., and Zou, J. Frugalgpt: How to use large language models while reducing cost and improving performance. *arXiv preprint arXiv:2305.05176*, 2023.
- Cobbe, K., Kosaraju, V., Bavarian, M., Chen, M., Jun, H., Kaiser, L., Plappert, M., Tworek, J., Hilton, J., Nakano, R., et al. Training verifiers to solve math word problems. *arXiv preprint arXiv:2110.14168*, 2021.
- Greene, R., Sanders, T., Weng, L., and Neelakantan, A. New and improved embedding model, 2022. URL https://openai.com/blog/ new-and-improved-embedding-model. Accessed: 2023-10-27.
- Lin, S., Hilton, J., and Evans, O. Teaching models to express their uncertainty in words, 2022.
- Madaan, A., Aggarwal, P., Anand, A., Potharaju, S. P., Mishra, S., Zhou, P., Gupta, A., Rajagopal, D., Kappaganthu, K., Yang, Y., Upadhyay, S., Mausam, and Faruqui, M. Automix: Automatically mixing language models, 2023.
- Mnih, V., Kavukcuoglu, K., Silver, D., Rusu, A. A., Veness, J., Bellemare, M. G., Graves, A., Riedmiller, M., Fidjeland, A. K., Ostrovski, G., et al. Human-level control through deep reinforcement learning. *nature*, 518(7540): 529–533, 2015.
- Naik, R., Chandrasekaran, V., Yuksekgonul, M., Palangi, H., and Nushi, B. Diversity of thought improves reasoning abilities of large language models. *arXiv preprint arXiv:2310.07088*, 2023.
- OpenAI. Gpt-4 technical report. ArXiv, abs/2303.08774, 2023. URL https://api.semanticscholar.org/CorpusID:257532815.
- Saha, A., Pahuja, V., Khapra, M., Sankaranarayanan, K., and Chandar, S. Complex sequential question answering: Towards learning to converse over linked question answer pairs with a knowledge graph. In *Proceedings of the AAAI conference on artificial intelligence*, volume 32, 2018.
- Sanh, V., Debut, L., Chaumond, J., and Wolf, T. Distilbert, a distilled version of bert: smaller, faster, cheaper and lighter. *arXiv preprint arXiv:1910.01108*, 2019.

- Si, C., Gan, Z., Yang, Z., Wang, S., Wang, J., Boyd-Graber, J., and Wang, L. Prompting gpt-3 to be reliable, 2023.
- together.ai. together pricing. https://www.together. ai/pricing.
- Touvron, H., Martin, L., Stone, K., Albert, P., Almahairi, A., Babaei, Y., Bashlykov, N., Batra, S., Bhargava, P., Bhosale, S., et al. Llama 2: Open foundation and finetuned chat models. *arXiv preprint arXiv:2307.09288*, 2023.
- Wang, X., Wei, J., Schuurmans, D., Le, Q., Chi, E., Narang, S., Chowdhery, A., and Zhou, D. Self-consistency improves chain of thought reasoning in language models. *arXiv preprint arXiv:2203.11171*, 2022.
- Wei, J., Wang, X., Schuurmans, D., Bosma, M., Xia, F., Chi, E., Le, Q. V., Zhou, D., et al. Chain-of-thought prompting elicits reasoning in large language models. *Advances in Neural Information Processing Systems*, 35: 24824–24837, 2022.
- Xiong, M., Hu, Z., Lu, X., Li, Y., Fu, J., He, J., and Hooi,B. Can llms express their uncertainty? an empirical evaluation of confidence elicitation in llms, 2023.
- Yu, L., Jiang, W., Shi, H., Yu, J., Liu, Z., Zhang, Y., Kwok, J. T., Li, Z., Weller, A., and Liu, W. Metamath: Bootstrap your own mathematical questions for large language models. arXiv preprint arXiv:2309.12284, 2023.
- Yue, M., Zhao, J., Zhang, M., Liang, D., and Yao, Z. Large language model cascades with mix-ture of thought representations for cost-efficient reasoning. *arXiv preprint arXiv:2310.03094*, 2023.

A. Implementation Details

During training, we used the Adam optimizer with a learning rate 1×10^{-4} , Huber loss as the loss function, and a batch size of 64. Our DQN has three layers with ReLU and softmax activations, and the size of the hidden layer is 128. We set $\lambda = 5$ in the reward function. For re-queries, we set different temperature settings for Llama and GPT (0.8 and 1, respectively) because their ranges are different ([0, 1] and [0, 2] respectively). The actions are selected according to an ϵ -greedy policy. Simply put, the actions are sometimes chosen by the DQN and sometimes sampled uniformly. The probability of choosing a random action starts at $\epsilon_{\text{START}} = 0.9$ and decays exponentially towards $\epsilon_{\text{END}} = 0.05$.

B. Understanding Optimal Cascade Strategy

Setup: Suppose there are M models each with probability of correct answer p_i and inference $\cot c_i$ for $1 \le i \le M$. During the cascade, we assume access to an oracle that tells when the answer of a model is incorrect so that we can move to the next model. The procedure continues until a correct answer is obtained. The goal is to minimize the expected cost of inference.

Lemma 1. Suppose there are two models with probability of correct answers p_1 and p_2 and inference costs c_1 and c_2 respectively. Then, the optimal cascade rule is to first query the model with larger cost-normalized accuracy p_i/c_i .

Proof. Cascade terminates when the first correct answer is obtained. The expected cost of inference if we query model 1 first is $c_1p_1 + (c_1 + c_2)(1 - p_1)$. Note that accuracy is independent of the cascade order thanks to oracle. From this we wish to minimize $c_ip_i + (c_1 + c_2)(1 - p_i) = c_1 + c_2 - c_1c_2p_i/c_i$. This is minimized when p_i/c_i is larger.

Lemma 2. Suppose there are M models with probability of correct answer and cost pairs (p_i, c_i) and suppose their outputs are independent of each other. Then, the optimal cascade rule is ordering models according to their cost-normalized accuracies p_i/c_i .

Proof. Suppose the models are not ordered in terms of p_i/c_i . We will prove that swapping the order results in a better cascade. Again recall that accuracy is independent of the cost because we stop as soon as oracle confirms the answer. Expected accuracy is equal to the probability of at least one model being correct. To proceed, suppose models are not ordered and there is some k such that $p_k/c_k < p_{k+1}/c_{k+1}$. Let us compute the expected change in inference cost when we flip their order.

The change in cost of inference arises from the scenarios model k will be used but k + 1 will not be and vice versa. Define $q_{k-1} = \prod_{i=1}^{k-1} (1-p_i)$ which is the probability of first k-1 models failing. The probability of the excess cost associated to model k then k + 1 is

$$ec_k = q_k c_k + q_k (1 - p_k) c_{k+1}.$$

This is because if first k - 1 models fail, we definitely pay c_k and only pay c_{k+1} if k fails. This excess cost definition does not reflect the models strictly before k or strictly after k + 1. Because the expected cost of other models arise from the symmetric events with respect to models k and k + 1 (either problem is already solved by the time we reach k or both k, k + 1 failed).

Conversely, excess cost associated to k + 1 is (i.e. using k + 1 first and then k)

$$ec_{k+1} = q_k c_{k+1} + q_k (1 - p_{k+1}) c_k$$

To proceed, observe that if $p_k/c_k < p_{k+1}/c_{k+1}$, then we would be better off by switching the models because

$$ec_{k+1} < ec_k \iff$$
(1)

$$q_k c_{k+1} + q_k (1 - p_{k+1}) c_k < q_k c_k + q_k (1 - p_k) c_{k+1} \iff (2)$$

- $c_{k+1} + (1 p_{k+1})c_k < c_k + (1 p_k)c_{k+1} \iff (3)$
- $p_k c_{k+1} < p_{k+1} c_k \iff p_k / c_k < p_{k+1} / c_{k+1}.$ (4)

(5)

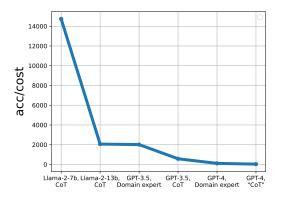


Figure 15: Cost-normalized accuracy

We also verify that our models are sorting following decreasing cost-normalized accuracies. The results for purely monetary pricing with $\alpha = \frac{1}{10}$ are shown in Figure 15. With other α values, Llama-2-13b will be cheaper, so the cost-normalized accuracy will always be decreasing.

C. Additional Results

C.1. Model and Prompt Characterization

We show the model details, prompt strategies, temperature, and various details of each configuration in Table 4 Note that these are the model-prompt combinations chosen in our framework because of the evaluation in Table 5.

Table 4: Characterization of LLM performance in terms of accuracy, latency, and price, for a single query with temperature equal to 0. The Llama models do not have a direct monetary price because they are open-source and we run them locally. (a) GSM8K dataset

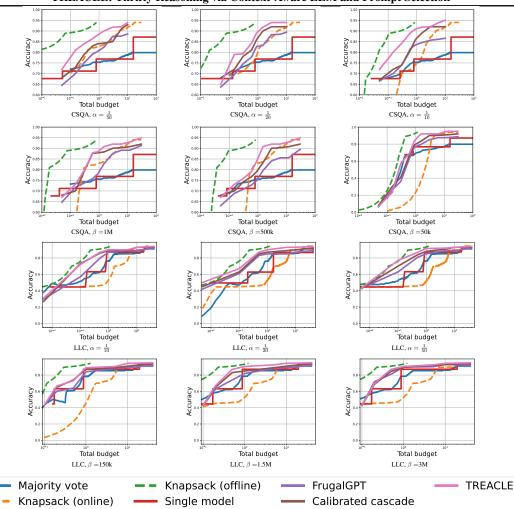
Model	Prompt	Accuracy (%)		Avg Latency (sec/query)	Avg Monetary Price (\$/query)	
	F.	train	test	···s ====; (•••• 4==;)	train	test
Llama-2-7b-chat	CoT few-shot	23.36	23.65	8	n/a	n/a
Llama-2-13b-chat	CoT few-shot	37.90	37.91	16	n/a	n/a
MetaMath-7b	domain expert	92.48	66.19	8	n/a	n/a
MetaMath-13b	domain expert	92.81	70.43	16	n/a	n/a
GPT-3.5-turbo (old)	domain expert	76.60	73.62	6	3.83×10^{-4}	3.66×10^{-4}
OF 1-5.5-turbo (olu)	CoT few-shot	82.00	79.15	6	1.37×10^{-3}	1.38×10^{-3}
GPT-3.5-turbo (new)	domain expert	76.60	73.62	6	3.38×10^{-4}	3.20×10^{-4}
OF 1-5.5-turbo (new)	CoT few-shot	82.00	79.15	6	9.87×10^{-4}	9.90×10^{-4}
GPT-4-turbo	domain expert	88.18	88.48	6	5.88×10^{-3}	5.91×10^{-3}
01 1-4-10100	CoT few-shot	92.61	92.34	6	1.21×10^{-2}	1.22×10^{-2}
GPT-4	domain expert	84.33	83.17	6	7.30×10^{-3}	7.57×10^{-3}
GP 1-4	CoT few-shot	93.59	92.95	6	2.92×10^{-2}	2.94×10^{-2}

(b) CSQA dataset

Model	Prompt Accuracy (%)		Avg Latency (sec/query)	Avg Monetary Price (\$/query)		
widdei	riompi	train	test	Avg Latency (sec/query)	train	test
Llama-2-7b-chat	CoT few-shot	64.72	67.65	16	n/a	n/a
Llama-2-13b-chat	CoT few-shot	68.19	71.17	31	n/a	n/a
GPT-3.5-turbo	standard few-shot	74.09	76.82	0.3	6.02×10^{-4}	6.02×10^{-4}
GPT-4	standard few-shot	84.29	87.14	0.7	1.20×10^{-2}	1.20×10^{-2}

Model	Prompt	Accuracy (%)		Avg Latency (sec/query)	Avg Monetary Price (\$/query)	
Widder	Tompt	train	test	Avg Latency (see/query)	train	test
Llama-2-7b-chat	CoT few-shot	44.23%	44.6%	16	n/a	n/a
GPT-3.5-turbo	plain text	62.71%	63.20%	0.3	1.20×10^{-4}	1.14×10^{-4}
GPT-3.5-turbo	CoT few-shot	86.53%	87.13%	0.3	5.83×10^{-4}	5.82×10^{-4}
GPT-4	CoT few-shot	92.68%	93.2%	0.7	1.29×10^{-2}	1.29×10^{-2}

(c) LLC dataset



TREACLE: Thrifty Reasoning via Context-Aware LLM and Prompt Selection

Figure 16: The performance of various methods for different cost functions and budget constraints. The dashed lines are methods that have ground knowledge, which is impractical but illustrates the best achievable performance.

C.2. Different cost function parameters and datasets

Providers may adjust the per-token API prices, or the user may value latency and monetary price differently. Therefore, we conducted experiments using different settings of the α (defined in Section 5.1.2) and β (defined in Section 3) parameters in the cost function. In Figure 16, the cost ratio α increases from left to right, and hence the cost difference between more powerful (GPT) and weaker (Llama) models gradually decreases according to the definition. Under different pricing policies, TREACLE consistently achieves better performance than the online baselines. In other words, a single TREACLE model can easily accommodate varying budget requirements and cost functions, since it was trained under heterogeneous parameter settings.

Also, we mainly show GSM8K results in the main paper, because of limited space. Across the additional datasets in Figure 16 (CSQA and LLC), the results consistently show good performance.

C.3. Ablation experiments

We also run ablation experiments showing that prompt selection is useful, compared to using a fixed prompt (*e.g.*, CoT). The results are shown in Figure 17, where TREACLE outperforms "TREACLE (CoT only)", indicating that the ability to choose the prompt helps.

Table 5: Overview of average cost (\$) per query for different models and prompting strategies' combinations in different pricing strategies.

Pricing Strategy	Llama-2-7b	Llama-2-13b	GPT-3.5-turbo (old)	GPT-3.5-turbo (old)	GPT-4	GPT-4
Thenig Strategy	CoT	CoT	Domain Expert	CoT	Domain Expert	CoT
Pure monetary, $\alpha = 10$	1.61×10^{-5}	1.67×10^{-4}	3.66×10^{-4}	1.38×10^{-3}	7.57×10^{-3}	2.94×10^{-2}
Pure monetary, $\alpha = 20$	4.01×10^{-6}	8.36×10^{-5}	3.66×10^{-4}	1.38×10^{-3}	7.57×10^{-3}	2.94×10^{-2}
Pure monetary, $\alpha = 50$	6.42×10^{-7}	3.35×10^{-5}	3.66×10^{-4}	1.38×10^{-3}	7.57×10^{-3}	2.94×10^{-2}
Price-latency combo, $\beta = 50K$	1.60×10^{-5}	3.20×10^{-4}	4.86×10^{-4}	1.50×10^{-3}	7.69×10^{-3}	2.95×10^{-2}
Price-latency combo, $\beta = 500K$	1.60×10^{-5}	3.20×10^{-5}	3.78×10^{-4}	1.39×10^{-3}	7.58×10^{-3}	2.94×10^{-2}
Price-latency combo, $\beta = 1000 K$	8.00×10^{-6}	1.60×10^{-5}	3.72×10^{-4}	1.38×10^{-3}	7.58×10^{-3}	2.94×10^{-2}
Pricing Strategy	MetaMath-7b	MetaMath-13b	GPT-3.5-turbo (new)	GPT-3.5-turbo (new)	GPT-4-turbo	GPT-4-turbo
Flicing Strategy	Domain Expert	Domain Expert	Domain Expert	CoT	Domain Expert	CoT
Pure monetary, $\alpha = 10$	4.97×10^{-6}	5.01×10^{-5}	3.20×10^{-4}	9.90×10^{-4}	5.91×10^{-3}	1.22×10^{-2}
Pure monetary, $\alpha = 20$	1.24×10^{-6}	2.50×10^{-5}	3.20×10^{-4}	9.90×10^{-4}	5.91×10^{-3}	1.22×10^{-2}
Pure monetary, $\alpha = 50$	1.99×10^{-7}	1.00×10^{-5}	3.20×10^{-4}	9.90×10^{-4}	5.91×10^{-3}	1.22×10^{-2}
Price-latency combo, $\beta = 50K$	1.60×10^{-4}	3.20×10^{-4}	4.40×10^{-4}	1.11×10^{-3}	6.03×10^{-3}	1.23×10^{-2}
Price-latency combo, $\beta = 500K$	1.60×10^{-5}	3.20×10^{-5}	3.32×10^{-4}	1.00×10^{-3}	5.92×10^{-3}	1.22×10^{-2}
Price-latency combo, $\beta = 1000K$	8.00×10^{-6}	1.60×10^{-5}	3.26×10^{-4}	9.96×10^{-4}	5.92×10^{-3}	1.22×10^{-2}

(a) GSM8K dataset

(b) CSQA dataset

Pricing Strategy	Llama-2-7b CoT	Llama-2-13b CoT	GPT-3.5-turbo Standard	GPT-4 Standard
Pure monetary, $\alpha = 10$	1.98×10^{-5}	1.98×10^{-4}	6.02×10^{-4}	1.20×10^{-2}
Pure monetary, $\alpha = 20$	4.96×10^{-6}	9.92×10^{-5}	6.02×10^{-4}	1.20×10^{-2}
Pure monetary, $\alpha = 50$	7.94×10^{-7}	3.97×10^{-5}	6.02×10^{-4}	1.20×10^{-2}
Price-latency combo, $\beta = 50K$	3.20×10^{-4}	6.20×10^{-4}	6.08×10^{-4}	1.20×10^{-2}
Price-latency combo, $\beta = 500K$	3.20×10^{-5}	6.20×10^{-5}	6.02×10^{-4}	1.20×10^{-2}
Price-latency combo, $\beta = 1000 K$	1.60×10^{-5}	3.10×10^{-5}	6.02×10^{-4}	1.20×10^{-2}

Duising Strategy	Llama-2-7b	GPT-3.5-turbo	GPT-3.5-turbo	GPT-4
Pricing Strategy	CoT	plaintext	CoT	CoT
Pure monetary, $\alpha = 10$	6.60×10^{-6}	1.20×10^{-4}	5.83×10^{-4}	1.29×10^{-2}
Pure monetary, $\alpha = 20$	1.65×10^{-6}	1.20×10^{-4}	5.83×10^{-4}	1.29×10^{-2}
Pure monetary, $\alpha = 50$	2.64×10^{-7}	1.20×10^{-4}	5.83×10^{-4}	1.29×10^{-2}
Price-latency combo, $\beta = 150K$	1.07×10^{-4}	1.22×10^{-4}	5.85×10^{-4}	1.29×10^{-2}
Price-latency combo, $\beta = 1500K$	1.07×10^{-5}	1.20×10^{-4}	5.83×10^{-4}	1.29×10^{-2}
Price-latency combo, $\beta = 3000K$	5.33×10^{-6}	1.20×10^{-4}	5.83×10^{-4}	1.29×10^{-2}

(c) LLC dataset

C.4. Additional new LLM experiments

In this subsection, we report additional results relating to Section 5.2.1. The performance of the fine-tuned models with the API price adjustments or the improved open-source LLM is shown in Figure 18 ("Finetuned:GPT" and "Finetuned:Llama", respectively). The results show that the fine-tuned model with both improvements ("Finetuned:all", same as Figure 7) performs the best. The sample efficiency results for fine-tuning these models with both types of changes (corresponding to "Finetuned:all") are shown in Figure 18.

D. API prices

Table 5 shows further details on the parameters used in the cost functions described in Section 3. Table 7 shows the change of the GPT API's monetary price in different API versions, relating to Section 5.2.1.

E. Full Prompts

In this section, we show our full prompts.

Table 6: Overview of average accuracy of different models and different prompting strategies' combinations. In GSM8K table, simple CoT few-shot and complex CoT few-shot mean CoT few-shot prompts with easy and hard examples.

(a) GSM8K	dataset
-----------	---------

Model	System Prompt	Content Prompt	Training Set Accuracy	Testing Set Accuracy	avg input length	avg output length
WIGGET	System Frompt	Content Frompt	(%)	(%)	(Training/Testing)	(Training/Testing)
Llama-2-7b	"Follow example"	simple CoT few-shot	23.36	23.65	909.81/911.43	120.49/119.14
	NA	simple CoT few-shot	35.65	33.81	827.81/829.43	218.42/214.38
Llama-2-13b	domain Eexpert	plain text	4.47	25.70	90.15/83.43	28.83/130.51
Liama-2-150	"Follow example"	simple CoT few-shot	37.90	37.91	909.81/911.43	128.41/128.29
	"Follow example"	complex CoT few-shot	42.77	44.05	2943.81/2945.43	328.99/326.11
	domain expert	plain text	76.60	73.62	88.31/90.98	125.07/114.58
GPT-3.5-turbo	"Follow example"	simple CoT few-shot	82.00	79.15	772.05/773.70	107.23/108.31
	"Follow example"	complex CoT few-shot	83.30	82.94	2419.00/2416.00	82.00/49.00
GPT-4-turbo	domain expert	plain text	88.18	88.48	87.31/88.98	166.97/167.41
GP1-4-turbo	"Follow example"	simple CoT few-shot	92.61	92.34	770.05/771.70	146.83/149.67
GPT-4	domain expert	plain text	84.33	83.17	87.31/88.98	78.00/81.73
Or 1-4	"Follow example"	simple CoT few-shot	93.95	92.95	770.05/771.70	101.51/103.62
MetaMath-7b	domain expert	plain text	92.48	66.19	109.15/110.80	48.03/54.68
MetaMath-13b	domain expert	plain text	92.81	70.43	109.15/110.80	47.26/56.36
PaLM	"Follow example"	simple CoT few-shot	63.05	62.17	860.04/861.70	115.15/115.51
PaLivi	"Follow example"	complex CoT few-shot	66.95	64.14	1918.04/1919.70	110.68/110.69

(b) CSQA dataset

Model	System Prompting	Content Prompting	Training Set Accuracy	Testing Set Accuracy	avg input length	avg output length
woder	System Prompting	Content Prompting	(%)	(%)	(Training/Testing)	(Training/Testing)
	NA	plain text	33.76	34.23	52.36/52.06	86.44/81.03
Llama-2-7b	"Follow example"	standard few-shot	58.86	63.06	446.36/446.06	512.00/512.00
	"Follow example"	CoT few-shot	64.72	67.65	640.36/640.06	512.00/512.00
	NA	plain text	29.45	32.10	52.36/52.06	287.60/287.34
Llama-2-13b	"Follow example"	standard few-shot	65.29	66.83	446.36/446.06	512.00/511.80
	"Follow example"	CoT few-shot	68.19	71.17	640.30/640.06	512.00/512.00
	NA	plain text	71.37	73.96	56.74/56.44	4.48/4.49
GPT-3.5-turbo	"Follow example"	standard few-shot	74.09	76.82	396.74/396.44	3.50/3.55
	"Follow example"	CoT few-shot	68.31	68.55	575.74/575.44	16.51/16.74
	NA	plain text	79.86	83.46	56.74/56.44	4.71/4.69
GPT-4	"Follow example"	standard few-shot	84.29	87.14	396.74/396.44	2.00/2.00
	"Follow example"	CoT few-shot	82.12	85.83	575.74/575.44	5.05/5.20

(c) LLC dataset

Model	System Prompting	Content Prompting	Training Set Accuracy (%)	Testing Set Accuracy (%)	avg input length (Training/Testing)	avg output length (Training/Testing)
Llama-2-7b	NA	plain text	0.06	0.13	26.25/26.17	51.74/51.61
	"Follow example"	standard few-shot	0.94	1.4	155.25/358.24	155.17/352.73
	"Follow example"	CoT few-shot	44.23	44.60	344.25/344.17	71.77/71.11
	NA	plain text	9.01	9.73	26.25/26.17	55.01/54.55
Llama-2-13b	"Follow example"	standard few-shot	2.41	2.93	155.25/155.17	239.28/243.78
	"Follow example"	CoT few-shot	48.63	48.87	344.25/491.84	71.77/493.51
GPT-3.5-turbo	NA	plain text	62.71	63.20	30.51/30.45	36.93/34.08
	"Follow example"	standard few-shot	8.16	9.47	138.51/138.45	5.54/5.51
	"Follow example"	CoT few-shot	87.13	86.53	304.51/304.45	63.01/62.86
GPT-4	NA	plain text	80.54	81.73	30.51/29.92	36.93/30.24
	"Follow example"	standard few-shot	23.74	24.27	138.51/138.45	5.72/5.72
	"Follow example"	CoT few-shot	92.68	93.2	304.51/304.45	63.00/62.86

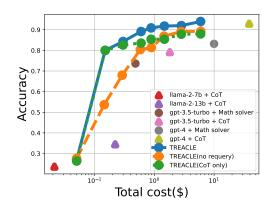


Figure 17: Ablation study. Without TREACLE's re-query and prompt selection, the performance decreases dramatically.

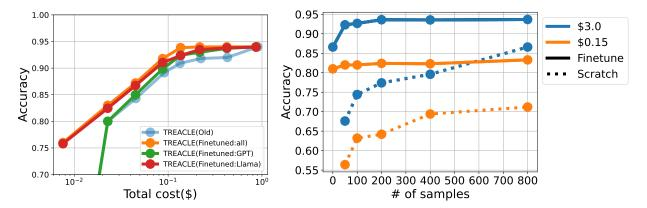


Figure 18: Additional new LLM results. Left: Zoomed in view of the accuracy with new GPT models, new Llama models, or both. Right: Sample efficiency with both new GPT models and new LLama models.

Table 7: API price GPT API price of different versions, where NA means no corresponding model at that version. The price unit is \$/1K tokens. In our experiment setting, old version refers to the version of 0613 and the new version refers to the version 1106.

	0613		1106		0125	
	input	output	input	output	input	output
GPT-3.5-turbo	0.0015	0.002	0.001	0.002	0.0005	0.002
GPT-4-turbo	NA		0.01	0.03	0.01	0.03
GPT-4	0.06	0.12	0.06	0.12	0.06	0.12

Table 8: Domain expert prompting strategy ("Math solver" and "Math assistant") in GSM8K dataset, where {Question} means that original question text.

System Prompt	User Content Prompt
You are a math solver. Give the answer to the following question.	{Question}
### Instruction:	
You are a math assistant. Solve the following problem.	
### Problem:	{Question}
{User Content Prompt}	
### Answer:	
Let's think step by step.	

Table 9: Chain-of-Thought (CoT) few-shot prompting strategy in GSM8K dataset, where $\{Question\}$ means that original question text.

System Prompt	User Content Prompt
Follow the given examples and	Question: There are 15 trees in the grove. Grove workers will plant trees in the grove today. After they are done, there will be
answer the question.	trees. How many trees did the grove workers plant today?
	Let's think step by step
	There are 15 trees originally.
	Then there were 21 trees after some more were planted.
	So there must have been $21 \cdot 15 = 6$.
	The answer is 6.
	The answer is 0.
	Question: If there are 3 cars in the parking lot and 2 more cars arrive, how many cars are in the parking lot?
	Let's think step by step
	There are originally 3 cars.
	2 more cars arrive.
	3 + 2 = 5.
	The answer is 5.
	Question: Leah had 32 chocolates and her sister had 42. If they are 35, how many pieces do they have left in total?
	Let's think step by step
	Originally, Leah had 32 chocolates.
	Her sister had 42.
	So in total they had $32 + 42 = 74$.
	After eating 35, they had $74 - 35 = 39$.
	The answer is 39.
	Question: Jason had 20 lollipops. He gave Denny some lollipops. Now Jason has 12 lollipops. How many lollipops did Jas
	give to Denny?
	Let's think step by step
	Jason started with 20 lollipops.
	Then he had 12 after giving some to Denny.
	So he gave Denny 20 - $12 = 8$.
	The answer is 8.
	Question: Shawn has five toys. For Christmas, he got two toys each from his mom and dad. How many toys does he have not
	Let's think step by step
	Shawn started with 5 toys.
	If he got 2 toys each from his mom and dad, then that is 4 more toys.
	5 + 4 = 9.
	The answer is 9.
	Question: There were nine computers in the server room. Five more computers were installed each day, from monday to thursd
	How many computers are now in the server room?
	Let's think step by step
	There were originally 9 computers.
	For each of 4 days, 5 more computers were added.
	So $5 * 4 = 20$ computers were added.
	9 + 20 is 29.
	The answer is 29.
	Question: Michael had 58 golf balls. On tuesday, he lost 23 golf balls. On wednesday, he lost 2 more. How many golf balls of
	he have at the end of wednesday?
	Let's think step by step
	Michael started with 58 golf balls.
	After losing 23 on tues- day, he had $58 - 23 = 35$.
	After losing 2 more, he had $35 - 2 = 33$ golf balls.
	The answer is 33.
	Our strang Olivia has \$22. She have be for her als for \$2 and 11 are much many she as the horn 1.80.
	Question: Olivia has \$23. She bought five bagels for \$3 each. How much money does she have left?
	Let's think step by step
	Olivia had 23 dollars.
	5 bagels for 3 dollars each will be 5 x $3 = 15$ dollars.
	5 bagels for 3 dollars each will be 5 x $3 = 15$ dollars. So she has $23 - 15$ dollars left.
	5 bagels for 3 dollars each will be 5 x 3 = 15 dollars. So she has 23 - 15 dollars left. 23 - 15 is 8.
	5 bagels for 3 dollars each will be 5 x $3 = 15$ dollars. So she has $23 - 15$ dollars left.
	5 bagels for 3 dollars each will be 5 x 3 = 15 dollars. So she has 23 - 15 dollars left. 23 - 15 is 8.

Table 10: Standard few-shot prompting strategy in CSQA dataset, where {Question} means that original question text.

User Content Prompt

- Q: What do people use to absorb extra ink from a fountain pen? Answer Choices: (A) shirt pocket (B) calligrapher's hand (C) inkwell (D) desk drawer (E) blotter A: The answer is E.
- Q: What home entertainment equipment requires cable? Answer Choices: (A) radio shack (B) substation (C) television (D) cabinet A: The answer is C.
- Q: The fox walked from the city into the forest, what was it looking for? Answer Choices: (A) pretty flowers (B) hen house (C) natural habitat (D) storybook A: The answer is B.

Q: Sammy wanted to go to where the people were. Where might he go? Answer Choices: (A) populated areas (B) race track (C) desert (D) apartment (E) roadblock A: The answer is A.

Q: Where do you put your grapes just before checking out? Answer Choices: (A) mouth (B) grocery cart (C)supermarket (D) fruit basket (E) fruit market A: The answer is B.

Q: Google Maps and other highway and street GPS services have replaced what? Answer Choices: (A) united states (B) mexico (C) countryside (D) atlas A: The answer is D.

Q: Before getting a divorce, what did the wife feel who was doing all the work? Answer Choices: (A) harder (B) anguish (C) bitterness (D) tears (E) sadness A: The answer is C.

Q: {Question }

A: The answer is

Table 11: Chain-of-Thought (CoT) few-shot prompting strategy in CSQA dataset, where {Question} means that original question text.

User Content Prompt

Q: What do people use to absorb extra ink from a fountain pen? Answer Choices: (A) shirt pocket (B) calligrapher's hand (C) inkwell (D) desk drawer (E) blotter A: The answer must be an item that can absorb ink. Of the above choices, only blotters are used to absorb ink. The answer is E.

Q: What home entertainment equipment requires cable? Answer Choices: (A) radio shack (B) substation (C) television (D) cabinet A: The answer must require cable. Of the above choices, only television requires cable. The answer is C.

Q: The fox walked from the city into the forest, what was it looking for? Answer Choices: (A) pretty flowers (B) hen house (C) natural habitat (D) storybook A: The answer must be something in the forest. Of the above choices, only natural habitat is in the forest. The answer is B.

Q: Sammy wanted to go to where the people were. Where might he go? Answer Choices: (A) populated areas (B) race track (C) desert (D) apartment (E) roadblock A: The answer must be a place with a lot of people. Of the above choices, only populated areas have a lot of people. The answer is A.

Q: Where do you put your grapes just before checking out? Answer Choices: (A) mouth (B) grocery cart (C)supermarket (D) fruit basket (E) fruit market A: The answer should be the place where grocery items are placed before checking out. Of the above choices, grocery cart makes the most sense for holding grocery items. The answer is B.

Q: Google Maps and other highway and street GPS services have replaced what? Answer Choices: (A) united states (B) mexico (C) countryside (D) atlas A: The answer must be something that used to do what Google Maps and GPS services do, which is to give directions. Of the above choices, only atlases are used to give directions. The answer is D.

Q: Before getting a divorce, what did the wife feel who was doing all the work? Answer Choices: (A) harder (B) anguish (C) bitterness (D) tears (E) sadness A: The answer should be the feeling of someone getting divorced who was doing all the work. Of the above choices, the closest feeling is bitterness. The answer is C.

Q: {Question } A:

Table 12: Standard few-shot prompting strategy in LLC dataset, where {Question} means that original question text.

 User Content Prompt

 Question: Take the last letters of the words in "Elon Musk" and concatenate them.

 The answer is nk.

 Question: Take the last letters of the words in "Larry Page" and concatenate them.

 The answer is ye.

 Question: Take the last letters of the words in "Sergey Brin" and concatenate them.

 The answer is yn.

 Question: Take the last letters of the words in "Bill Gates" and concatenate them.

 The answer is ls.

Question: {Question}

Table 13: Chain-of-Thought (CoT) few-shot prompting strategy in LLC dataset, where $\{Question\}$ means that original question text.

User Content Prompt	
Question: Take the last letters of the words in "Elon Musk" and concatenate them.	
Let's think step by step.	
The last letter of "Elon" is "n".	
The last letter of "Musk" is "k".	
Concatenating them is "nk".	
The answer is nk.	
Question: Take the last letters of the words in "Larry Page" and concatenate them.	
Let's think step by step.	
The last letter of "Larry" is "y".	
The last letter of "Page" is "e".	
Concatenating them is "ye".	
The answer is ye.	
Question: Take the last letters of the words in "Sergey Brin" and concatenate them.	
Let's think step by step.	
The last letter of "Sergey" is "y".	
The last letter of "Brin" is "n".	
Concatenating them is "yn".	
The answer is yn.	
Question: Take the last letters of the words in "Bill Gates" and concatenate them.	
Let's think step by step.	
The last letter of "Bill" is "I".	
The last letter of "Gates" is "s".	
Concatenating them is "ls".	
The answer is ls.	
Question: {Question}	
Let's think step by step.	