Sample Design Engineering: An Empirical Study of What Makes Good Downstream Fine-Tuning Samples for LLMs

Biyang Guo^{1†}, He Wang^{1†}, Wenyilin Xiao^{1†} Hong Chen^{2†}, Zhuxin Lee³, Songqiao Han^{1*}, Hailiang Huang^{1,4*}

¹AI Lab, SIME, Shanghai University of Finance and Economics

²Ant Group, ³Guangdong Yunxi Technology

⁴Key Laboratory of Interdisciplinary Research of Computation and Economics, Ministry of Education, China

Abstract

In the burgeoning field of Large Language Models (LLMs) like ChatGPT and LLaMA, Prompt Engineering (PE) is renowned for boosting zero-shot or in-context learning (ICL) through prompt modifications. Yet, the realm of the sample design for downstream fine-tuning, crucial for task-specific LLM adaptation, is largely unexplored. This paper introduces Sample Design Engineering (SDE), a methodical approach to enhancing LLMs' post-tuning performance by refining input, output, and reasoning designs. We conduct a series of indomain (ID) and out-of-domain (OOD) experiments to assess the impact of various design options on LLMs' downstream performance, revealing several intriguing patterns that hold consistently across different LLMs. Based on these insights, we propose an integrated SDE strategy, combining the most effective options, and validate its consistent superiority over heuristic sample designs in complex downstream tasks like multi-aspect sentiment analysis, event extraction, and nested entity recognition. Additionally, analyses of LLMs' inherent prompt/output perplexity, zero-shot, and ICL abilities illustrate that good PE strategies may not always translate to good SDE strategies. Code available at https://github.com/ beyondguo/LLM-Tuning.

1 Introduction

The emergence of Large Language Models (LLMs) such as GPT-3 (Brown et al., 2020), PaLM (Chowdhery et al., 2023), LLaMA (Touvron et al., 2023a) and GPT-4 (Achiam et al., 2023) revolutionized natural language processing (NLP), enabling complex tasks to be tackled with a single model. This shift has profoundly broadened the range of tasks manageable by NLP models, while simultaneously

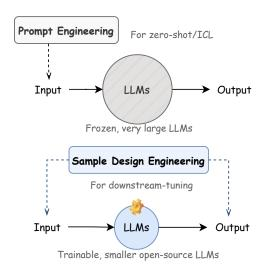


Figure 1: A simplified comparison between PE and our proposed SDE.

consolidating the methodologies for various tasks under the unified framework of text generation. In this background, *Prompt Engineering* (PE) has emerged as a key area in leveraging cutting-edge LLMs, leading to advances in applying LLMs to new tasks (Brown et al., 2020), enhancing logical reasoning (Wei et al., 2022), and increasing taskspecific accuracy (Wang et al., 2023a; Wei et al., 2023), without updating model weights.

While numerous PE techniques have been developed for LLMs' zero-shot and in-context learning (ICL), the challenge of designing effective training samples for fine-tuning LLMs—termed *Sample Design Engineering* (SDE) in this paper—remains underexplored. SDE is crucial for tailoring smaller open-source LLMs to specific requirements, especially given the complexity of training samples for downstream tasks. Figure 1 is a simplified demonstration of PE and SDE.

To address this gap, this paper undertakes a detailed and comprehensive exploration of **SDE** for LLMs' downstream fine-tuning. Our study is based on the hypothesis that the structure or elements of

[†]Equal Contribution

^{*}Corresponding authors, emails:

han.songqiao@shufe.edu.cn, hlhuang@shufe.edu.cn

training samples may have a big impact on the finetuned LLMs. Different sample designs may make it easier or harder for the LLMs to learn, especially in scenarios where data is scarce.

We begin by identifying a range of typical SDE options and categorizing them into three groups: input, output, and reasoning design options (shown in Figure 2). To reveal the impact of each SDE option, we conduct experiments on a typical downstream scenario - multi-aspect sentiment analysis (MASA), with 2 in-domain (ID) tasks and 2 out-ofdomain (OOD) tasks. Different from instructiontuning datasets like FLAN (Longpre et al., 2023), the MASA task involves more complicated input and output elements, making it suitable for in-depth investigation of different sample designs. Comprehensive experiments on these 4 tasks with 6 popular open-source LLMs are undertaken to reveal how different SDE options affect downstream performances. Some interesting and thought-provoking conclusions are revealed through our experiments. For example, simply switching the position of the task instruction can make a difference; adding placeholders to unmentioned targets brings a notable performance gain, etc.

Leveraging these findings, we combine the empirically well-performing SDE options and propose an integrated SDE strategy **ES-SDE**. Extensive experiments on 3 complex downstream tasks (Nested-NER, Event Detection, and MASA) on 2 additional LLMs demonstrate that ES-SDE notably surpasses weaker SDE combination, as well as heuristic design from other studies. ES-SDE's robustness on different training sizes, decoding randomness or instruction variation further underscores its stable effectiveness.

In an exploratory analysis, we investigate the link between effective prompt and sample designs, via perplexity, zero-shot, and ICL analysis. Our findings suggest that a well-crafted PE strategy may not necessarily translate to a successful SDE strategy. This observation encourages further research into SDE's mechanisms, promising for enhancing LLMs' downstream applications.

2 Background and Related Work

2.1 Prompt Engineering (PE)

The effectiveness of PE methods is largely built upon the strong inherent capabilities of LLMs, with most research focusing on very large models such as GPT-3, GPT-4, PaLM, etc. (refer to Sahoo et al. (2024)). These models are pre-trained on extremely vast corpora, acquiring a wealth of knowledge and patterns, which enables them to directly perform complex tasks through careful prompt design. For instance, Brown et al. (2020) use carefully crafted prompts and in-context-learning (ICL) techniques to guide GPT-3 on novel tasks without training; Wei et al. (2022) propose the Chain-of-Thought (CoT) technique that can boost the logic reasoning performance; RAG (Lewis et al., 2020) and CoVe (Dhuliawala et al., 2023) methods are used to reduce hallucination during generation; Li et al. (2023) introduce EmotionPrompt to improve LLMs' emotional intelligence.

However, these most advanced and effective LLMs are either black-box models that are only accessible via APIs, or extremely large models that are unaffordable for most companies to serve in production. Consequently, many practitioners turn to smaller but open-source LLMs, especially 10B around models. In this situation, solely relying on PE for zero-shot or ICL inference is unable to handle many real-world complex NLP tasks.

2.2 Fine-tuning LLMs

According to the different purposes, we can divide LLMs' fine-tuning into two types: *instruction-tuning* (IT) and *downstream-tuning* $(DT)^1$.

IT trains LLMs to comprehend and execute instructions across a range of NLP tasks, enabling predictions for new tasks (Wei et al., 2021; Mishra et al., 2022) with datasets like FLAN (Longpre et al., 2023), Self-instruct (Wang et al., 2023b), Alpaca (Taori et al., 2023) and HC3 (Guo et al., 2023), covering tasks like such as classification, QA and translation. This is mainly applied to base models to enable them to follow general human instructions. DT focuses on customizing LLMs for specific, often complex, tasks in industrial applications, demanding high output stability for easier parsing and application in downstream products. An example is multi-aspect sentiment analysis, which requires detailed task instructions and outputs. Our study centers on SDE in DT scenarios, highlighting sample design challenges, but the insights may also benefit IT sample design, a topic for future exploration.

¹It is also known as task tuning (TT) in some literature, like (Weber et al., 2023).

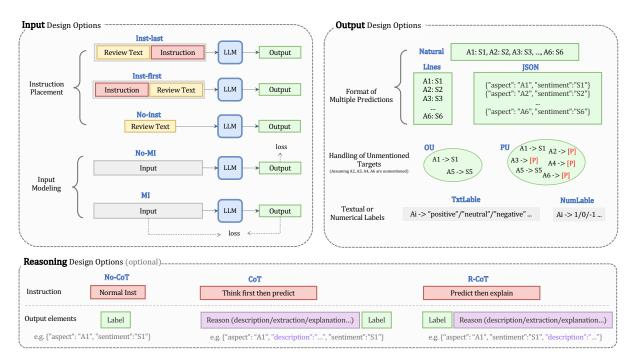


Figure 2: Typical SDE options to be considered when designing downstream-tuning samples, taking the MASA task as an example. Ai means aspect *i*, Si means its sentiment label, [P] refers to placeholder tokens.

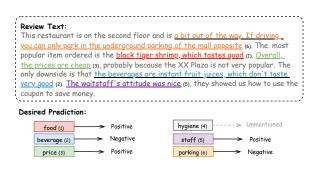


Figure 3: An example for the MASA task.

2.3 Parameter-efficient fine-tuning

The expansion of language models has made traditional full-parameter fine-tuning (FFT) less viable due to its high computational and storage demands. Parameter-efficient fine-tuning (PEFT) methods, such as prefix-tuning(Li and Liang, 2021), prompt-tuning(Lester et al., 2021), p-tuning(Liu et al., 2023), and LoRA(Hu et al., 2021) provide cost-effective alternatives that retain FFT's effectiveness, gaining popularity in industrial applications. These techniques are adaptable to both IT and DT scenarios. In this research, we use the widely-used LoRA as the default fine-tuning technique. However, we believe results from our study are also applicable to other PEFT methods.

3 Sample Design Engineering

3.1 Typical SDE Options

We categorize sample design options into three aspects: *input, output*, and *reasoning*. We take the Multi-Aspect Sentiment Analysis (MASA), a typical downstream task, as an example to clarify each design option for fine-tuning samples. As illustrated in Figure 3, MASA requires analyzing review texts to assign sentiments to predefined aspects, while some aspects may be unmentioned. Figure 2 is an overview of different SDE options, which should be considered to design proper DT samples.

3.1.1 Input Design Options

a. **Instruction Placement**: We explore the effect of instruction positioning relative to task text (for MASA, the review text), examining *Inst-first* (before the task text), *Inst-last* (after the task text). We also compare with the *No-inst* (no instruction) option to evaluate the effectiveness of explicit instructions, as used in many previous conditional text generation tasks (Lewis et al., 2019; Guo et al., 2022; Zhang et al., 2023).

b. **Input Modeling**: Considering the distinction between unified sequence modeling in LLM pretraining and the explicit input/output segmentation in fine-tuning, we compare *No-MI* that excluding input from loss calculation, akin to LLaMA2's SFT process (Touvron et al., 2023b)) against *MI* (modeling input in backpropagation).

3.1.2 Output Design Options

a. **Multiple Predictions Formatting**: For tasks necessitating several predictions, we evaluate output formatting from less to more structured: *Natural* (free-form text), *Lines* (each aspect on a new line), and *JSON* (JSON-lines for precision and explicitness).

b. Handling Unmentioned Targets: We consider whether to omit the unmentioned (OU) targets in the output, or place placeholders (PU) for those targets. The placeholder tokens can be strings like "Unmentioned", "None", or "[]" according to tasks. c. Textual or numerical labels: By default, we use the TxtLabel option for textual output labels. However, in some cases, using numbers to represent outcomes (NumLabel) may enhance prediction robustness.

3.1.3 Reasoning Design Options

Many tasks require reasoning, where the Chainof-Thought (CoT) (Wei et al., 2022) has shown promise in improving LLM's reasoning in zeroshot and ICL, as well as IT scenarios (Kim et al., 2023). Yet, its impact on DT remains less studied.

We introduce the *CoT* option for training models to "think before they predict". We use *JSON* as the default output format to make the representation clearer and add a new description field before the sentiment field. Conversely, the *R*-*CoT* (Reverse-CoT) reverses these fields, enabling a "predict then explain" approach to explore CoT's mechanics further. Note that Implementing CoTlike samples incurs additional annotation costs due to the description fields, making the reasoning design options task-dependent.

3.2 Integrated SDE Strategy

A final sample design is a combination of the above design options, which we call an **integrated SDE strategy**. This paper initially explores the impact of each individual option through extensive experimentation, leading to the proposal of an evidence-based integrated SDE strategy.

4 Experiments I: Evaluating The Impact of Each SDE Option

4.1 Settings

Tasks and Datasets. We experiment with indomain (ID) evaluations and out-of-domain (OOD) evaluations, for the Chinese online review MASA scenario. The data is provided and annotated by our collaborating company, which encounters a real-world business need for the analysis of extensive customer online reviews. The data annotations come from two domains of aspects: **D1** about food, beverage, price, hygiene, staff attitude, and parking convenience and **D2** about traffic convenience, queuing, serving speed, decoration, and noise. The model needs to give a sentiment label from {*positive*, *neutral*, *negative*} for each aspect, while some aspects may not occur in the review. Based on the two domains, we construct the following 4 tasks:

• $D1 \Rightarrow D1$ and $D2 \Rightarrow D2$ are two ID evaluation tasks, where train and test sets come from the same domains;

• $D1 \Rightarrow D2$ and $D2 \Rightarrow D1$ are two OOD generalization tasks, where the model trains on one domain but tests on an unseen domain.

Considering the high cost of annotation in industries and the fact that fine-tuning LLMs requires less annotated data (Zhou et al., 2024), we train the model with 500 and 1,000 samples, respectively. We use a large test set containing around 8,000 samples to make results more stable and convincing. Dataset details see Appendix A.2.

Models. We utilize the following widely used opensource LLMs of 7B size of both the base and chat versions: 1) chinese-llama-2-7b (note as c-llama2base) and the instruction-tuned version chinesealpaca-2-7b (c-llama2-chat) from the Chinese-LLaMA2 series (Cui et al., 2023), which is the vocabulary-expanded version of LLaMA2 (Touvron et al., 2023b) with secondary pre-training and fine-tuning on Chinese corpus; 2) internlm-7b-base (intern-base) and internlm-7b-chat (intern-chat) from the InternLM series (Team, 2023), which are pretrained on trillions of high-quality tokens, performs well in Chinese and English tasks; 3) baichuan2-7b-base (bc2-base) and baichuan2-7bchat (bc2-chat) from the Baichuan2 series (Yang et al., 2023), one of the SOTA LLMs at the time of release. We use LoRA as the default efficient fine-tuning technique. Hyperparameters and other training details can be found in Appendix A.2.

Evaluation Metrics. We evaluate the MASA's performance from two perspectives: 1) **Sentiment analysis performance**. We use the weighted Kappa score κ (Cohen, 1968) for this measurement considering the imbalance of different aspects and the ordinal nature of sentiment labels. The weighted Kappa score allows for setting weights to

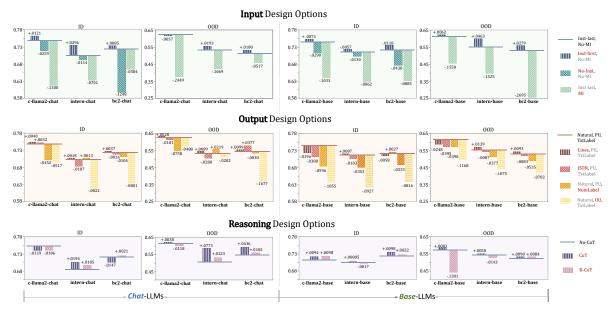


Figure 4: Sentiment analysis performances (κ) of different SDE options. Results of ID are the average of D1->D1 and D2->D2, same for OOD. The bars depict each method's relative improvement or degradation compared to the baseline, with each method differing from the baseline in only one option (colored in red). Detailed results for each task see Table 3-8.

enable a nuanced assessment of different classification error degrees (Yilmaz and Demirhan, 2023). For example, classifying "positive" as "negative" is more detrimental than classifying "positive" as "neutral," hence a higher penalty should be imposed on the former. 2) Format adherence, to assess the generation stability of LLMs. It's vital to have good format adherence ability for LLMs on downstream tasks so the output can be parsed successfully. We report the format-parsing error rate for this metric. Note that when calculating κ , we use relaxed parsing rules to allow some minor uncertainty of aspect/label expressions. If a certain aspect can still not be parsed correctly, this aspect is treated as "unmentioned". The definition of κ , Kappa weight matrix, and format-parsing rules can be seen in Appendix A.1.

4.2 Experimental Results on Each Option

We report and analyze the results from two perspectives—sentiment analysis performances, and format adherence abilities.

4.2.1 Sentiment Analysis Performance

We first assess the sentiment analysis performances of LLMs using different sample design options. The comparative results of ID and OOD tasks on 3 Chat-LLMs and 3 Base-LLMs are plotted in Figure 4 (full results see Table 3 to Table 8 in Appendix A.4). Some shared and intriguing patterns are revealed from the results.

Conclusions for Input Options:

1) **Instructions enhance DT performances**: The *No-Inst* option leads to poorer performance in ID tasks and a lack of OOD generalization ability compared to *Inst-first* or *Inst-last* methods that incorporate instructions. This underlines the critical role of including instructions for improving both understanding and generalizability of LLMs.

2) **Better to place instruction first**: The *Inst-first* method outperforms *Inst-last* across both ID and OOD tasks for different LLMs. This demonstrates the significance of instruction placement for LLMs' tuning process. We hypothesize that this may partly be explained by the attention mechanism, see Appendix A.6.

3) Modeling input detracts from performance: Employing the *MI* approach results in worse outcomes compared to the *No-MI* baselines across various models and tasks. This indicates that modeling the input part during fine-tuning may hinder the LLM's effectiveness, suggesting a cautious approach to what aspects of the task are modeled.

Conclusions for Output Options:

1) *Lines* is a reliable output format for multiple predictions: The *Lines* format, positioned between the *Natural* and *JSON* formats, demonstrates stable and high performance in sentiment analysis across various models and tasks. Its effectiveness lies in

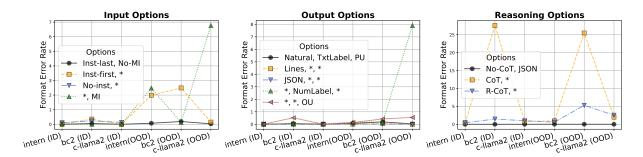


Figure 5: Format adherence performance, measured by parsing error rates (%). '*' means same option as above.

offering structured information while retaining natural language readability, making it versatile for different LLMs.

2) **Base-LLMs exhibit similar patterns while Chat-LLMs diverse**: Base models respond similarly to output formats, indicating consistency in their responses. In contrast, Chat models, such as bc2-chat and cllama2-chat, exhibit varied performances, suggesting differences in their SFT or RLHF data's structure. For instance, bc2-chat and cllama2-chat perform well with *JSON* format, unlike intern-chat, implying a variance in the amount of structured data used in training.

3) **Base-LLMs favor more natural formats while Chat-LLMs can fit or bear more sophisticated formats**: Base models prefer *Natural* and *Lines* over *JSON*. Conversely, Chat models lean towards structured formats, with *Lines* and *JSON*. This divergence hints at the different training backgrounds, with Chat models being more accommodating to sophisticated data formats. One more piece of evidence is that the *NumLabel* option brings much more damage to the Base models than to the Chat models, which is less natural than *TxtLabel*.

4) Textual over numeric labels: Switching from textual to numeric labels worsens performance, likely because numeric labels lack the descriptive depth and context clues that textual labels provide, crucial for LLMs trained on natural language text. 5) Omitting the unmentioned targets may not be a good choice: While the OU option, which excludes unmentioned aspects, might seem to simplify outputs, it also introduces format inconsistency. This lack of uniformity forces the model to adapt to varied aspect mentions per sample, increasing task complexity with dynamic adjustment of the output format. Instead, the PU option keeps a consistent output format by adding placeholders, perhaps making LLMs easier to learn. Additional analysis shows that the aspects with a higher degree

of unmentioning suffer greater underperformance with *OU* compared to *PU*, see Appendix A.7. *Conclusions for Reasoning Options:*

1) **Subtle impact of CoT on ID, while significant on OOD tasks**: CoT design marginally affects ID tasks but markedly improves OOD performance. This contrast highlights CoT's role in enhancing model reasoning and adaptability in unfamiliar contexts, underpinning its value for generalization.

2) "Think before predict" beats "predict then explain": When the reasoning step is placed after predicting, like the *R-CoT* method, the performance does not match that of the standard CoT approach. However, *R-CoT* can still outperform *No-CoT* in many cases, suggesting that a single reasoning component is also beneficial.

4.2.2 Format Adherence Performance

Figure 5 presents the results of the format adherence performances for Chat-LLMs, from which we find that: 1) While the Inst-first method improves sentiment analysis, it shows less stability in format adherence, especially in OOD scenarios, indicating that leading with instructions might increase format errors with unfamiliar content; 2) Structured design options lead to better format adherence abilities: A noticeable trend is that structured outputs, especially in the order JSON > Lines > Natural, have lower format error rates. JSON format, in particular, demonstrates strong adherence to the correct structure, highlighting a balance between output complexity and precision; 3) MI, NumLabel and CoT options can be quite unstable for certain LLMs, while other options are generally consistent across different models. In applications where stability is vital, these unstable options should be taken seriously; 4) Though improving the understanding or reasoning performances, CoT design puts LLMs at a higher risk of parsing failure for customized downstream tasks, underlining a tradeoff for this option.

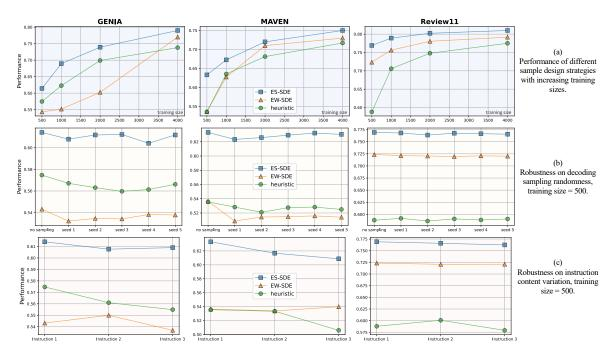


Figure 6: Comparison of different sample design strategies.

Considering LLMs' format adherence alongside the understanding abilities is crucial for specialized downstream applications, suggesting a need for a balanced approach in industrial scenarios.

5 Experiments II: An Robust Integrated SDE Strategy

Based on the experimental evidence from the previous section, we propose an **empirically strong SDE strategy** (termed as **ES-SDE**) using the wellperforming options: a combination of *Inst-first*, *No-MI* input designs and *Lines*, *PU*, *TxtLabel* output designs. We don't use the *CoT* design because of its high annotation cost and relatively unstable output. In this section, we conduct comprehensive experiments to validate its effectiveness across different downstream tasks, as well as the robustness against perturbations in instructions or generation.

5.1 Settings

Tasks and datasets. To evaluate the effectiveness of ES-SDE, we conduct experiments on three challenging downstream tasks:

• **GENIA** (Ohta et al., 2002). A nested named entity recognition (Nested-NER) dataset in the molecular biology domain, where ChatGPT (GPT-3.5) only achieves an F1 score of 50.89%, using 5-shot CoT reasoning (Han et al., 2023).

• MAVEN (Wang et al., 2020). A general domain event detection (ED) dataset. Han et al. (2023)

demonstrate that the performance of ChatGPT in ED tasks falls below expectations. We use the top-10 event types in our experiments.

• **Review11**. This is our self-collected Chinese MASA dataset that involves 11 aspects, more complicated than the MASA tasks in Section 4.

Baselines. As a comparison to **ES-SDE**, we also propose an **empirically weak SDE strategy** (**EW-SDE**), combining *Inst-last*, *Natural*, and *OU*, while keeping other options the same. We naturally hypothesize that EW-SDE should be weaker than ES-SDE. Note that ES-SDE and EW-SDE are both evidence-based strategies according to the previous empirical results, therefore, we also set up a **heuristic**-based baseline, referring to the prompt designs from the study of Han et al. (2023), which are similar to a combination of *Inst-first* and *OU* options, with a "lines-of-list" output format. Examples of these strategies see Appendix 11.

Models. For a more generalized evaluation, we utilize two new LLMs, instead of those used in Section 4. Considering the task language, the *llama2-7b-chat* (Touvron et al., 2023b) is used for GE-NIA and MAVEN and *qwen1.5-4b-chat* (Bai et al., 2023), a very latest LLM, is used for Review11. The training details are the same as Section 4.

5.2 Results

Figure 6 reports the comparison between different sample design strategies, from different perspec-

tives. Soft-match F1 scores (Han et al., 2023) are reported for GENIA and MAVEN, and κ reported for Review 11. More detailed results see Appendix A.5. Several key conclusions can be observed:

1) ES-SDE maintains advantages across tasks and training sizes. Figure 6-(a) demonstrates a consistent trend that ES-SDE keeps its advantage as the training size increases from 500 to 4,000. Notably, 500 ES-SDE samples worth $\sim 2,000$ EW-SDE and heuristic samples in GENIA and Review11 tasks, indicating the high quality of ES-SDE samples. 2) Stable on decoding randomness. By default, the model employs a greedy decoding strategy (no sampling). Figure 6-(b) shows the results when activating decoding sampling with varying random seeds. ES-SDE maintains exceptional stability across different seeds on three tasks. The adoption of decoding sampling tends to diminish the performances of both SW-SDE and heuristic strategies for GENIA and MAVEN, while ES-SDE gives stable performances. 3) Robust to instruction variation. For instructions about a specific task, we have various ways of expressing the same idea. Therefore, we validate the sensitivity of different strategies to different formulations of the instruction, by changing the common content to other formulations (examples in Appendix 12). As shown in Figure 6-(c), ES-SDE keeps its edge in different variations, showing its robustness to instruction content.

Overall, **ES-SDE** represents a reliable and potent approach for the DT of LLMs, illustrating that—through a careful SDE process, LLMs can achieve much higher performances in downstream tasks. Note that ES-SDE may not be the best strategy for all tasks. A detailed investigation into SDE across a broader spectrum of tasks and models could yield even more effective strategies.

6 Can PE guide SDE? An Additional Analysis

Prompts are the key to understand models' innate qualities and capabilities. A good PE method often indicates some patterns that a LLM is more familiar with or excels in. A natural question is: *can PE guide SDE*? To answer this question, we craft zeroshot and ICL prompts according to different SDE options to evaluate their PE performances. Figure 7 reports the average rankings of SDE options and their corresponding prompts in the MASA ID tasks. Detailed results for each task see Appendix A.8.

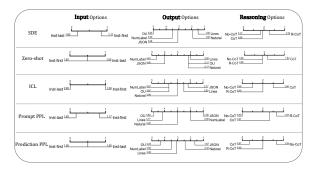


Figure 7: Average rankings of the DT performances of SDE options and zero-shot/ICL/PPL rankings of their corresponding prompts. Results based on the MASA ID tasks across 6 LLMs.

Our analysis revealed some consistent patterns: Inst-first is an effective choice for both PE and SDE; CoT improves performances for both PE and SDE evaluations. However, there are also many counterintuitive findings. For example, the OU option consistently harms DT performances according to our previous experiments, however, its corresponding prompts results in notably better zero-shot or ICL results for certain LLMs; Similarly, while the Natural option outperforms the Lines approach for base models in SDE, the reverse is true in zeroshot or ICL evaluations for models like c-llama2base and intern-base. Gonen et al. (2023) showed through a wide range of tasks that the lower that lower perplexity (PPL) generally leads to better prompt designs. Inspired by this, we also conduct PPL analysis on the ICL prompts/predictions corresponding to each SDE options. Interestingly, OUlike prompt gives the highest averaged PPL scores across all options, which seems to be contradictory that OU brings better zero-shot or ICL results. The JSON format surprisingly achieves rather low PPL scores, however its SDE performances are worse than Lines.

These findings highlight a complex landscape where **prompt design patterns do not always align with SDE effectiveness**, underscoring the nuanced relationship between PE and SDE.

7 Conclusion & Future Work

In this study, we introduce SDE as an effective method to enhance the downstream-tuning performances of LLMs. Through comprehensive ID and OOD experiments involving six LLMs, we demonstrate the effects of various sample design strategies, uncovering some interesting patterns that are consistent across different LLMs. Building on these findings, we develop the ES-SDE approach, which integrates the most effective options. Our experiments on three new tasks with two additional LLMs consistently show ES-SDE's superiority over baseline methods. Further analysis of the relationship between PE and SDE suggests that effective prompt designs do not necessarily translate to successful sample designs. This observation opens up avenues for more detailed investigations into the mechanisms of SDE in future research.

8 Limitations

This research follows a two-step experimental approach. In the first step, we investigate the impact of each SDE option, the results are then used as evidence for the second step—proposing an empirically strong SDE combination strategy. As an empirical study, this research is subject to certain limitations:

- 1. While we demonstrate that the experimental findings from the first phase are extendable to different downstream tasks, the applicability to other untested scenarios remains uncertain. For instance, although the *Lines* output design outperforms the *JSON* format in our current experiments, it is unclear if this advantage persists in more complex tasks with intricate structures. Future research will address these more challenging contexts;
- 2. With the rapid pace of advancements in LLMs, new and more sophisticated models are being introduced frequently. The models we used in our study were among the best open-source options available at the start of our research but have since been surpassed by newer releases. Although we assessed a total of 8 LLMs, including both base and chat variants, there remains a possibility that our findings may not be universally applicable to other models;
- 3. Combining different SDE options poses significant challenges, particularly without prior validation experiments such as those described in Section 4. The challenges are twofold. Firstly, unlike typical hyperparameters like learning rate or network layers, choosing different SDE options alters the training data itself, rendering traditional hyperparameter-tuning techniques such as Bayesian Optimization (Snoek et al., 2012)

less practical. Secondly, evaluating LLMs on downstream tasks is both resource-intensive and costly, due to the need for customized task metrics, parsing rules, and high model inference costs. Therefore, developing a more efficient framework for SDE studies is a critical objective for future research.

References

- Josh Achiam, Steven Adler, Sandhini Agarwal, Lama Ahmad, Ilge Akkaya, Florencia Leoni Aleman, Diogo Almeida, Janko Altenschmidt, Sam Altman, Shyamal Anadkat, et al. 2023. Gpt-4 technical report. *arXiv preprint arXiv:2303.08774*.
- Jinze Bai, Shuai Bai, Yunfei Chu, Zeyu Cui, Kai Dang, Xiaodong Deng, Yang Fan, Wenbin Ge, Yu Han, Fei Huang, Binyuan Hui, Luo Ji, Mei Li, Junyang Lin, Runji Lin, Dayiheng Liu, Gao Liu, Chengqiang Lu, Keming Lu, Jianxin Ma, Rui Men, Xingzhang Ren, Xuancheng Ren, Chuanqi Tan, Sinan Tan, Jianhong Tu, Peng Wang, Shijie Wang, Wei Wang, Shengguang Wu, Benfeng Xu, Jin Xu, An Yang, Hao Yang, Jian Yang, Shusheng Yang, Yang Yao, Bowen Yu, Hongyi Yuan, Zheng Yuan, Jianwei Zhang, Xingxuan Zhang, Yichang Zhang, Zhenru Zhang, Chang Zhou, Jingren Zhou, Xiaohuan Zhou, and Tianhang Zhu. 2023. Qwen technical report. arXiv preprint arXiv:2309.16609.
- Arie Ben-David. 2008. Comparison of classification accuracy using cohen's weighted kappa. *Expert Systems with Applications*, 34(2):825–832.
- Tom Brown, Benjamin Mann, Nick Ryder, Melanie Subbiah, Jared D Kaplan, Prafulla Dhariwal, Arvind Neelakantan, Pranav Shyam, Girish Sastry, Amanda Askell, et al. 2020. Language models are few-shot learners. *Advances in neural information processing systems*, 33:1877–1901.
- Stanley F Chen, Douglas Beeferman, and Roni Rosenfeld. 1998. Evaluation metrics for language models.
- Aakanksha Chowdhery, Sharan Narang, Jacob Devlin, Maarten Bosma, Gaurav Mishra, Adam Roberts, Paul Barham, Hyung Won Chung, Charles Sutton, Sebastian Gehrmann, et al. 2023. Palm: Scaling language modeling with pathways. *Journal of Machine Learning Research*, 24(240):1–113.
- J Cohen. 1968. Weighted kappa: nominal scale agreement with provision for scaled disagreement or partial credit. *Psychological bulletin*, 70(4):213–220.
- Jacob Cohen. 1960. A coefficient of agreement for nominal scales. *Educational and psychological measurement*, 20(1):37–46.
- Yiming Cui, Ziqing Yang, and Xin Yao. 2023. Efficient and effective text encoding for chinese llama and alpaca. *arXiv preprint arXiv:2304.08177*.

- Shehzaad Dhuliawala, Mojtaba Komeili, Jing Xu, Roberta Raileanu, Xian Li, Asli Celikyilmaz, and Jason Weston. 2023. Chain-of-verification reduces hallucination in large language models. *arXiv preprint arXiv:2309.11495*.
- Mikel Galar, Alberto Fernández, Edurne Barrenechea, Humberto Bustince, and Francisco Herrera. 2011. An overview of ensemble methods for binary classifiers in multi-class problems: Experimental study on one-vs-one and one-vs-all schemes. *Pattern Recognition*, 44(8):1761–1776.
- Hila Gonen, Srini Iyer, Terra Blevins, Noah A Smith, and Luke Zettlemoyer. 2023. Demystifying prompts in language models via perplexity estimation. In *Findings of the Association for Computational Linguistics: EMNLP 2023*, pages 10136–10148.
- Margherita Grandini, Enrico Bagli, and Giorgio Visani. 2020. Metrics for multi-class classification: an overview. *arXiv preprint arXiv:2008.05756*.
- Biyang Guo, Yeyun Gong, Yelong Shen, Songqiao Han, Hailiang Huang, Nan Duan, and Weizhu Chen. 2022. Genius: Sketch-based language model pre-training via extreme and selective masking for text generation and augmentation. arXiv preprint arXiv:2211.10330.
- Biyang Guo, Xin Zhang, Ziyuan Wang, Minqi Jiang, Jinran Nie, Yuxuan Ding, Jianwei Yue, and Yupeng Wu. 2023. How close is chatgpt to human experts? comparison corpus, evaluation, and detection. *arXiv* preprint arXiv:2301.07597.
- Ridong Han, Tao Peng, Chaohao Yang, Benyou Wang, Lu Liu, and Xiang Wan. 2023. Is information extraction solved by chatgpt? an analysis of performance, evaluation criteria, robustness and errors. *arXiv preprint arXiv:2305.14450*.
- Edward J Hu, Phillip Wallis, Zeyuan Allen-Zhu, Yuanzhi Li, Shean Wang, Lu Wang, Weizhu Chen, et al. 2021. Lora: Low-rank adaptation of large language models. In *International Conference on Learning Representations*.
- Seungone Kim, Se Joo, Doyoung Kim, Joel Jang, Seonghyeon Ye, Jamin Shin, and Minjoon Seo. 2023. The cot collection: Improving zero-shot and few-shot learning of language models via chain-of-thought fine-tuning. In *Proceedings of the 2023 Conference on Empirical Methods in Natural Language Processing*, pages 12685–12708.
- Brian Lester, Rami Al-Rfou, and Noah Constant. 2021. The power of scale for parameter-efficient prompt tuning. In *Proceedings of the 2021 Conference on Empirical Methods in Natural Language Processing*, pages 3045–3059.
- Mike Lewis, Yinhan Liu, Naman Goyal, Marjan Ghazvininejad, Abdelrahman Mohamed, Omer Levy, Ves Stoyanov, and Luke Zettlemoyer. 2019. Bart: Denoising sequence-to-sequence pre-training for natural language generation, translation, and comprehension. *arXiv preprint arXiv:1910.13461*.

- Patrick Lewis, Ethan Perez, Aleksandra Piktus, Fabio Petroni, Vladimir Karpukhin, Naman Goyal, Heinrich Küttler, Mike Lewis, Wen-tau Yih, Tim Rocktäschel, et al. 2020. Retrieval-augmented generation for knowledge-intensive nlp tasks. *Advances in Neural Information Processing Systems*, 33:9459–9474.
- Cheng Li, Jindong Wang, Yixuan Zhang, Kaijie Zhu, Wenxin Hou, Jianxun Lian, Fang Luo, Qiang Yang, and Xing Xie. 2023. Large language models understand and can be enhanced by emotional stimuli. *arXiv preprint arXiv:2307.11760.*
- Xiang Lisa Li and Percy Liang. 2021. Prefix-tuning: Optimizing continuous prompts for generation. In Proceedings of the 59th Annual Meeting of the Association for Computational Linguistics and the 11th International Joint Conference on Natural Language Processing (Volume 1: Long Papers), pages 4582– 4597.
- Xiao Liu, Yanan Zheng, Zhengxiao Du, Ming Ding, Yujie Qian, Zhilin Yang, and Jie Tang. 2023. Gpt understands, too. *AI Open*.
- Shayne Longpre, Le Hou, Tu Vu, Albert Webson, Hyung Won Chung, Yi Tay, Denny Zhou, Quoc V Le, Barret Zoph, Jason Wei, et al. 2023. The flan collection: Designing data and methods for effective instruction tuning. In *International Conference on Machine Learning*, pages 22631–22648. PMLR.
- Swaroop Mishra, Daniel Khashabi, Chitta Baral, and Hannaneh Hajishirzi. 2022. Cross-task generalization via natural language crowdsourcing instructions. In Proceedings of the 60th Annual Meeting of the Association for Computational Linguistics (Volume 1: Long Papers), pages 3470–3487.
- Tomoko Ohta, Yuka Tateisi, Jin-Dong Kim, Hideki Mima, and Junichi Tsujii. 2002. The genia corpus: An annotated research abstract corpus in molecular biology domain. In *Proceedings of the human language technology conference*, pages 73–77. Citeseer.
- Pranab Sahoo, Ayush Kumar Singh, Sriparna Saha, Vinija Jain, Samrat Mondal, and Aman Chadha. 2024. A systematic survey of prompt engineering in large language models: Techniques and applications. *arXiv preprint arXiv:2402.07927*.
- Jasper Snoek, Hugo Larochelle, and Ryan P Adams. 2012. Practical bayesian optimization of machine learning algorithms. *Advances in neural information processing systems*, 25.
- Rohan Taori, Ishaan Gulrajani, Tianyi Zhang, Yann Dubois, Xuechen Li, Carlos Guestrin, Percy Liang, and Tatsunori B Hashimoto. 2023. Stanford alpaca: An instruction-following llama model.
- InternLM Team. 2023. InternIm: A multilingual language model with progressively enhanced capabilities.

- Hugo Touvron, Thibaut Lavril, Gautier Izacard, Xavier Martinet, Marie-Anne Lachaux, Timothée Lacroix, Baptiste Rozière, Naman Goyal, Eric Hambro, Faisal Azhar, et al. 2023a. Llama: Open and efficient foundation language models. *arXiv preprint arXiv:2302.13971*.
- Hugo Touvron, Louis Martin, Kevin Stone, Peter Albert, Amjad Almahairi, Yasmine Babaei, Nikolay Bashlykov, Soumya Batra, Prajjwal Bhargava, Shruti Bhosale, et al. 2023b. Llama 2: Open foundation and fine-tuned chat models. *arXiv preprint arXiv:2307.09288*.
- Jiaqi Wang, Enze Shi, Sigang Yu, Zihao Wu, Chong Ma, Haixing Dai, Qiushi Yang, Yanqing Kang, Jinru Wu, Huawen Hu, Chenxi Yue, Haiyang Zhang, Yi-Hsueh Liu, Xiang Li, Bao Ge, Dajiang Zhu, Yixuan Yuan, Dinggang Shen, Tianming Liu, and Shu Zhang. 2023a. Prompt engineering for healthcare: Methodologies and applications. *ArXiv*, abs/2304.14670.
- Xiaozhi Wang, Ziqi Wang, Xu Han, Wangyi Jiang, Rong Han, Zhiyuan Liu, Juanzi Li, Peng Li, Yankai Lin, and Jie Zhou. 2020. Maven: A massive general domain event detection dataset. In *Proceedings of the* 2020 Conference on Empirical Methods in Natural Language Processing (EMNLP), pages 1652–1671.
- Yizhong Wang, Yeganeh Kordi, Swaroop Mishra, Alisa Liu, Noah A Smith, Daniel Khashabi, and Hannaneh Hajishirzi. 2023b. Self-instruct: Aligning language models with self-generated instructions. In *The 61st* Annual Meeting Of The Association For Computational Linguistics.
- Lucas Weber, Elsa M. Bruni Bruni, and Dieuwke Hupkes. 2023. Mind the instructions: a holistic evaluation of consistency and interactions in prompt-based learning. In *Proceedings of the 27th Conference on Computational Natural Language Learning (CoNLL)*, pages 294–313.
- Jason Wei, Maarten Bosma, Vincent Zhao, Kelvin Guu, Adams Wei Yu, Brian Lester, Nan Du, Andrew M Dai, and Quoc V Le. 2021. Finetuned language models are zero-shot learners. In *International Conference on Learning Representations*.
- Jason Wei, Xuezhi Wang, Dale Schuurmans, Maarten Bosma, Fei Xia, Ed Chi, Quoc V Le, Denny Zhou, et al. 2022. Chain-of-thought prompting elicits reasoning in large language models. *Advances in Neural Information Processing Systems*, 35:24824–24837.
- Xiang Wei, Xingyu Cui, Ning Cheng, Xiaobin Wang, Xin Zhang, Shen Huang, Pengjun Xie, Jinan Xu, Yufeng Chen, Meishan Zhang, et al. 2023. Zeroshot information extraction via chatting with chatgpt. *arXiv preprint arXiv:2302.10205.*
- Aiyuan Yang, Bin Xiao, Bingning Wang, Borong Zhang, Ce Bian, Chao Yin, Chenxu Lv, Da Pan, Dian Wang, Dong Yan, et al. 2023. Baichuan 2: Open large-scale language models. arXiv preprint arXiv:2309.10305.

- Ayfer Ezgi Yilmaz and Haydar Demirhan. 2023. Weighted kappa measures for ordinal multi-class classification performance. *Applied Soft Computing*, 134:110020.
- Hanqing Zhang, Haolin Song, Shaoyu Li, Ming Zhou, and Dawei Song. 2023. A survey of controllable text generation using transformer-based pre-trained language models. ACM Computing Surveys, 56(3):1– 37.
- Chunting Zhou, Pengfei Liu, Puxin Xu, Srinivasan Iyer, Jiao Sun, Yuning Mao, Xuezhe Ma, Avia Efrat, Ping Yu, Lili Yu, et al. 2024. Lima: Less is more for alignment. *Advances in Neural Information Processing Systems*, 36.

A Appendix

A.1 Metrics for MASA

Weighted Kappa. Considering the imbalance of different aspects and the ordinal nature of labels, weighted agreement measures are proved to be more effective than traditional metrics (Ben-David, 2008; Galar et al., 2011; Grandini et al., 2020). Thus we adopt Weighted Kappa (Cohen, 1968: Yilmaz and Demirhan, 2023) as the measure of classification effect, which is an extension of Cohen's Kappa (Cohen, 1960). Weighted Kappa κ is defined as $\kappa = \frac{P_o - P_e}{1 - P_e}$, which measures a model's performance by considering how much better it performs than random guessing. Here, $P_o = \sum_{i,j=1}^{R} w_{ij} p_{ij}$ and $P_e = \sum_{i,j=1}^{R} w_{ij} p_{i.} p_{.j.}$ The probabilities $p_{ij}, p_{i.}, p_{.j}$ are values or accumulated values from the classification confusion matrix. The weighting factor, w_{ij} , enables a nuanced assessment of different error degrees. For example, classifying "positive" as "negative" is more detrimental than classifying "positive" as "neutral," hence a higher penalty should be imposed on the former. Based on the feedback from enterprises in practical applications, we define the weight matrix without loss of generality as Table 1.

	Pre-Pos	Pre-Neu	Pre-Neg	Pre-Unm
Label-Pos	1	1/2	0	1/2
Label-Neu	2/3	1	2/3	2/3
Label-Neg	0	1/2	1	1/2
Label-Unm	1/2	2/3	1/2	1

Table 1: Weight matrix for calculating weighted Kappa.

Format adherence. Format adherence not only ensures that outputs from the model can be reliably parsed and utilized in practical applications, but

]	FrainSet (size=500))	T	rainSet (s	size=100	0)		Tes	tSet	
		Pos	Neu	Neg	Unm	Pos	Neu	Neg	Unm	Pos	Neu	Neg	Unm
	F	65.20	15.00	18.80	1.00	66.60	13.70	18.30	1.40	66.01	12.23	20.12	1.64
	В	22.20	4.20	8.20	65.40	23.50	3.60	7.20	65.70	21.50	3.15	6.29	69.07
D1	Р	33.40	13.00	15.60	38.00	35.60	10.70	15.80	37.90	36.64	10.24	13.97	39.15
DI	Н	14.80	1.20	6.00	78.00	17.10	1.00	5.50	76.40	16.12	0.82	5.58	77.48
	SA	48.80	3.60	14.00	33.60	47.90	4.10	13.60	34.40	42.73	3.46	13.87	39.94
	PC	4.40	0.60	1.40	93.60	4.80	0.30	1.90	93.00	3.93	0.34	1.56	94.18
	TC	52.40	13.20	7.60	26.80	53.10	13.20	8.10	25.60	48.56	12.84	7.03	31.57
	Q	18.80	8.20	11.20	61.80	17.90	10.10	11.00	61.00	14.67	10.00	10.44	64.89
D2	SS	16.80	3.60	8.20	71.40	15.70	3.80	8.90	71.60	14.86	3.15	8.58	73.41
	D	46.00	8.20	4.20	41.60	48.50	8.10	4.30	39.10	43.10	7.68	5.28	43.93
	Ν	1.00	1.40	2.80	94.80	1.40	1.30	3.40	93.90	2.10	1.08	3.36	93.46

Table 2: Label distribution(%) in various aspects of train set and test set. **D1** contains annotations for 6 aspects—food (F), beverage (B), price (P), hygiene (H), staff attitude (SA), and parking convenience (PC); **D2** contains annotations for 5 different aspects—traffic convenience (TC), queuing (Q), serving speed (SS), decoration (D), and noise (N). We use 'Pos', 'Neu', 'Neg', 'Unm' to represent Positive, Neutral, Negative and Unmentioned labels, respectively.

also reflects the model's ability to understand the context and the nuances of different instructions. We set up parsers according to the prescribed formats of different designs, then we calculate the ratio of predictions that cannot be successfully parsed with our output parser. Considering the inherently uncertainty nature of generative language models, we relaxed the format such as the expression of aspects and sentiments. Meanwhile, in order to compare the content correctness between designs more fairly, for some cases such as common punctuation errors, we will correct it into the required format when calculating the Kappa. Figure 10 shows a variety of representative format error types and how they are processed by the parsers we design.

A.2 Datasets and Training Settings

Table 2 shows the label distribution of each aspect for two domains **D1** and **D2**, where we can see the distributions are highly unbalanced.

The training setup was as follows: learning rate set to 1e-4, batch size of 4, LoRA rank of 8 LoRA alpha of 32, LoRA dropout of 0.1.

A.3 Sample Design Examples

Figure 9 shows a detailed example of our sample designs on MASA tasks.

A.4 Detailed Evaluations of Each SDE Option

The detailed results of in-domain (ID) and out-ofdomain (OOD) evaluations on the MASA task of different SDE options across six LLMs are shown in Table 3 to Table 8, including both the sentiment analysis performances (κ) and the format adherence performances (format error rate). An averaged results of training size 500 and 1000 of ID and OOD scenarios are visualized in Figure 4.

A.5 Detailed Results on GENIA, MAVEN and Review11

Table 9 shows the comparison of different sample design strategies on three downstream tasks—GENIA (Nested NER), MAVEN (Event Detection), and Review11 (MASA). Hard and softmatching F1 scores are reported for GENIA and MAVEN, while kappa κ and accuracy are reported for Review11. From the results, we can see that ESSDE maintains its advantage over other methods, across different tasks and training sizes.

Table 10 illustrates the performances of different sample design strategies on three downstream tasks across different instruction variations.

A.6 Additional Analysis on *Inst-last* and *Inst-first*

The experimental results showing that *Inst-first* consistently outperforms *Inst-last* across various tasks and models are thought-provoking, leading us to conduct a more in-depth analysis. We extract the attention weights related to some task-related fields in the instruction, and sum up these task-related attention weights for each token. Figure 8 shows the comparison of the attention weights for a certain customer review. As we can see, **tokens that are closer to the instruction usually get higher task-related attention weights**. Intuitively, when people write reviews, they generally present their core opinions at the beginning. This leads to the possibility that if the instructions are placed at the front, those core parts may receive greater task-

mode	el: c-llama2-chat		Weighted	Kappa κ		# Wron	g format (7	969 test samp	les in total)
tr	ain_size=500	$D1 \rightarrow D1$	$D2 \rightarrow D2$	D1→D2	$D2 \rightarrow D1$	D1→D1	$D2 \rightarrow D2$	D1 → D2	$D2 \rightarrow D1$
	Inst-last, No-MI	.8091	.6882	.5243	.7217	0	0	2	2
Input	Inst-first, _	.8136	.7079	.5124	.7223	0	0	9	15
mput	No-inst, _	.7757	.6626	١	١	20	1	١	١
	_, MI	.6187	.6187	.4806	.2756	1	0	0	1079
	Natural, TxtLabel, PU	.8091	.6882	.5243	.7217	0	0	2	2
Output	Lines, _, _	.8083	.6969	.5068	.7447	0	0	0	0
Output	JSON, _, _	.8086	.6952	.4905	.7354	0	0	0	0
	_, NumLabel, _	.7697	.6373	.4221	.6723	3	1	0	1260
	_, _, OU	.7934	.6005	.5282	.6203	0	0	87	0
	No-CoT	.7934	.6005	.5282	.6203	0	0	87	0
Reasoning	СоТ	.7928	.6873	.5249	.7085	56	65	36	282
-	R-CoT	.8074	.6752	.4726	.7297	93	65	141	263
tra	ain_size=1000	$D1 \rightarrow D1$	$D2 \rightarrow D2$	D1→D2	$D2 \rightarrow D1$	D1→D1	$D2 \rightarrow D2$	D1→D2	$D2 \rightarrow D1$
	Inst-last, No-MI	0.8256	0.7110	0.5518	0.7312	0	0	0	3
Input	Inst-first, _	0.8236	0.7090	0.5483	0.7264	0	0	5	1
mput	No-inst, _	0.8003	0.6920	١	١	6	4	١	١
	_, MI	0.8113	0.6700	0.5095	0.5182	0	0	0	728
	Natural, TxtLabel, PU	0.7916	0.7253	0.5303	0.7356	0	0	0	3
	Lines, _, _	0.8259	0.7118	0.5560	0.7452	0	0	0	0
Output	JSON, _, _	0.8249	0.7094	0.5488	0.7432	0	0	0	0
	_, NumLabel, _	0.7624	0.6604	0.4210	0.6840	2	2	0	765
_, _, OU		0.8172	0.7125	0.5511	0.6746	0	0	493	1
No-CoT		0.8018	0.7175	0.5332	0.7323	0	0	493	1
Reasoning	СоТ	0.8111	0.7111	0.5354	0.7311	59	24	30	253
e	R-CoT	0.8214	0.7137	0.5085	0.7532	51	25	75	115

Table 3: MASA evaluations of each SDE option for model **c-llama2-chat**. The first method in each group is the group baseline. "_" means keeping the same option with the group baseline.

mode	el: c-llama2-base		Weighted	Kappa κ		# Wron	g format (7	969 test samp	les in total)
tr	ain_size=500	D1→D1	$D2 \rightarrow D2$	D1→D2	$D2 \rightarrow D1$	D1→D1	$D2 \rightarrow D2$	D1→D2	D2→D1
	Inst-last, No-MI	0.8067	0.6801	0.5246	0.7000	0	0	6	98
Innut	Inst-first, _	0.8092	0.6921	0.5575	0.6794	0	0	34	3
Input	No-inst, _	0.7762	0.6511	١	١	0	1	١	١
	_, MI	0.7778	0.5024	0.4946	0.4184	2	0	118	0
	Natural, TxtLabel, PU	0.8067	0.6801	0.5246	0.7000	0	0	6	98
	Lines, _, _	0.8066	0.6410	0.5128	0.6622	0	0	19	0
Output	JSON, _, _	0.8010	0.6242	0.5170	0.6287	0	0	0	0
	_, NumLabel, _	0.7728	0.5949	0.5155	0.6296	14	1	26	356
	_, _, OU	0.7746	0.5012	0.4199	0.5711	0	3	300	7
	No-CoT	0.8010	0.6242	0.5170	0.6287	0	0	0	0
Reasoning	CoT	0.7789	0.6652	0.4649	0.6974	83	82	33	226
	R-CoT	0.8019	0.6428	0.4657	0.4199	88	11	87	1823
tra	ain_size=1000	$D1 \rightarrow D1$	$D2 \rightarrow D2$	$ D1 \rightarrow D2$	$D2 \rightarrow D1$	D1→D1	$D2 \rightarrow D2$	D1→D2	$D2 \rightarrow D1$
	Inst-last, No-MI	0.8237	0.7011	0.6010	0.7197	0	0	3	177
Input	Inst-first, _	0.8231	0.7068	0.6069	0.6956	0	2	16	28
mput	No-inst, _	0.7957	0.6882	\	١	2	2	\	\
	_, MI	0.8048	0.6174	0.5306	0.6390	0	3	139	6
	Natural, TxtLabel, PU	0.8237	0.7011	0.6010	0.7197	0	0	3	177
	Lines, _, _	0.8205	0.6947	0.5900	0.6963	0	0	10	0
Output	JSON, _, _	0.8212	0.6857	0.5649	0.6875	0	0	0	0
	_, NumLabel, _	0.7619	0.6536	0.4804	0.6709	1	2	0	584
	_, _, OU	0.8179	0.6774	0.5034	0.6277	0	5	64	29
	No-CoT	0.8212	0.6857	0.5649	0.6875	0	0	0	0
Reasoning	СоТ	0.8026	0.6979	0.5519	0.7159	70	31	16	125
	R-CoT	0.8195	0.7034	0.5368	0.6454	46	14	24	666

Table 4: MASA evaluations of each SDE option for model **c-llama2-base**. Definition of "_" see Table 3.

moo	del: intern-chat		Weighted	Kappa κ		# Wron	g format (7	969 test samp	les in total)
tr	ain_size=500	$D1 \rightarrow D1$	$D2 \rightarrow D2$	D1→D2	$D2 \rightarrow D1$	D1→D1	$D2 \rightarrow D2$	D1→D2	D2→D1
	Inst-last, No-MI	0.7774	0.6278	0.3947	0.6707	0	0	0	11
Input	Inst-first, _	0.8035	0.6609	0.3949	0.7090	4	2	13	304
mput	T2L	0.7862	0.5963	\	١	10	7	١	١
	_, MI	0.7463	0.5178	0.3153	0.5363	0	0	0	395
	Natural, TxtLabel, PU	0.7774	0.6278	0.3947	0.6707	0	0	0	11
	Lines, _, _	0.7827	0.6261	0.4032	0.6799	0	1	1	1
Output	JSON, _, _	0.7713	0.5966	0.3965	0.6129	0	0	0	2
	_, NumLabel, _	0.7765	0.6261	0.4165	0.6926	0	0	3	23
	_, _, OU	0.7520	0.4888	0.4029	0.6221	0	1	16	7
	No-CoT	0.7713	0.5966	0.3965	0.6129	0	0	0	2
Reasoning	СоТ	0.7666	0.6401	0.4843	0.6797	43	19	30	121
	R-CoT	0.7764	0.6124	0.3892	0.6648	44	23	23	72
tra	ain_size=1000	D1→D1	$D2 \rightarrow D2$	D1→D2	$D2 \rightarrow D1$	D1→D1	$D2 \rightarrow D2$	D1→D2	$D2 \rightarrow D1$
	Inst-last, No-MI	0.8049	0.6793	0.4330	0.6982	0	0	0	0
Input	Inst-first, _	0.8173	0.7125	0.4640	0.7343	0	1	6	259
mput	No-inst, _	0.8139	0.6811	\	١	8	5		١
	_, MI	0.7819	0.6256	0.3332	0.6520	1	0	8	29
	Natural, TxtLabel, PU	0.8049	0.6793	0.4330	0.6982	0	0	0	0
	Lines, _, _	0.8060	0.6797	0.4498	0.7038	0	1	0	1
Output	JSON, _, _	0.8021	0.6649	0.4661	0.6647	0	0	0	0
	_, NumLabel, _	0.8081	0.6764	0.4393	0.7286	0	0	3	3
	_, _, OU	0.8008	0.6369	0.4374	0.6694	0	0	33	1
	No-CoT	0.8021	0.6649	0.4661	0.6647	0	0	0	0
Reasoning	СоТ	0.7981	0.6966	0.5190	0.7098	36	7	10	132
	R-CoT	0.8043	0.6709	0.3994	0.7195	50	4	19	42

Table 5: MASA evaluations of each SDE option for model **intern-chat**. Definition of "_" see Table 3.

moo	lel: intern-base		Weighted	Kappa κ		# Wron	g format (7	969 test samp	les in total)
tr	ain_size=500	D1→D1	$D2 \rightarrow D2$	D1→D2	$D2 \rightarrow D1$	D1→D1	$D2 \rightarrow D2$	D1→D2	$D2 \rightarrow D1$
	Inst-last, No-MI	0.7849	0.6465	0.4898	0.6129	0	1	1	0
Input	Inst-first, _	0.7955	0.6472	0.4947	0.7006	3	8	18	221
Input	No-inst, _	0.7936	0.6119	١	١	11	6	\	١
	_, MI	0.7562	0.5029	0.3305	0.4672	0	1	232	447
	Natural, TxtLabel, PU	0.7849	0.6465	0.4898	0.6129	0	1	1	0
	Lines, _, _	0.7873	0.6455	0.4939	0.6365	0	2	4	0
Output	JSON, _, _	0.7859	0.6250	0.4727	0.6127	0	0	3	82
-	_, NumLabel, _	0.7605	0.6003	0.3861	0.6412	14	3	10	102
	_, _, OU	0.7275	0.5185	0.3943	0.4935	0	4	48	6
	No-CoT	0.7859	0.6250	0.4727	0.6127	0	0	3	82
Reasoning	СоТ	0.7621	0.6489	0.4581	0.6388	77	12	2347	50
	R-CoT	0.7734	0.6342	0.3752	0.6816	141	49	1496	206
tra	ain_size=1000	$D1 \rightarrow D1$	$D2 \rightarrow D2$	D1→D2	$D2 \rightarrow D1$	D1→D1	$D2 \rightarrow D2$	D1→D2	$D2 \rightarrow D1$
	Inst-last, No-MI	0.8112	0.6874	0.5216	0.7065	1	0	0	0
Innut	Inst-first, _	0.8167	0.6965	0.5195	0.7544	0	0	5	46
Input	No-inst, _	0.8191	0.6963	١	١	5	8	\	١
	_, MI	0.7937	0.6238	0.2780	0.6492	0	2	383	45
	Natural, TxtLabel, PU	0.8112	0.6874	0.5216	0.7065	1	0	0	0
	Lines, _, _	0.8113	0.6919	0.5060	0.7126	0	0	3	0
Output	JSON, _, _	0.8076	0.6781	0.5195	0.6817	0	0	3	1
-	_, NumLabel, _	0.8084	0.6776	0.4426	0.7139	3	1	31	20
	_, _, OU	0.8006	0.6330	0.4587	0.6098	0	1	30	3
	No-CoT	0.8076	0.6781	0.5195	0.6817	0	0	3	1
Reasoning	СоТ	0.7956	0.6874	0.5196	0.6903	34	12	405	56
e	R-CoT	0.8069	0.6725	0.4890	0.7185	46	11	220	125

Table 6: MASA evaluations of each SDE option for model **intern-base**. Definition of "_" see Table 3.

m	odel: bc2-chat		Weighted	Kappa κ		# Wron	g format (7	969 test samp	les in total)
tı	ain_size=500	D1→D1	$D2 \rightarrow D2$	D1→D2	$D2 \rightarrow D1$	D1→D1	$D2 \rightarrow D2$	D1→D2	$D2 \rightarrow D1$
Input	Inst-last, No-MI Inst-first, _ No-inst, _	0.7904 0.7958 0.7176	$0.6544 \\ 0.6660 \\ 0.4776$	0.4067	0.6170 0.6739	8 19 23	0 36 13	21 12	10 385
	_, MI	0.7645	0.5636	0.3713	0.5490	0	0	5	16
Output	Natural, TxtLabel, PU Lines, _, _ JSON, _, _ _, NumLabel, _ _, _, OU	0.7904 0.7869 0.7927 0.7839 0.7016	$\begin{array}{c} 0.6544 \\ 0.6653 \\ 0.6489 \\ 0.6401 \\ 0.5670 \end{array}$	$\begin{array}{c} 0.4067 \\ 0.4091 \\ 0.4714 \\ 0.3671 \\ 0.3599 \end{array}$	$\begin{array}{c} 0.6170 \\ 0.6344 \\ 0.6196 \\ 0.6506 \\ 0.3285 \end{array}$	8 0 0 5 2	0 0 0 4 81	21 9 1 12 50	10 1 0 17 19
Reasoning	No-CoT CoT R-CoT	0.7927 0.7722 0.7922	0.6489 0.6400 0.6535	0.4714 0.5006 0.4534	0.6196 0.6776 0.6579	0 3641 107	0 757 126	1 739 280	0 3323 563
tra	ain_size=1000	$D1 \rightarrow D1$	$D2 \rightarrow D2$	D1→D2	$D2 \rightarrow D1$	D1→D1	$D2 \rightarrow D2$	D1→D2	$D2 \rightarrow D1$
Input	Inst-last, No-MI Inst-first, _ No-inst, _ _, MI	0.8113 0.8142 0.7466 0.7935	0.7060 0.7095 0.6172 0.6514	0.4709 0.4733 \ 0.3951	0.6365 0.6787 \ 0.5885	0 31 6 0	4 12 6 0	13 21 \ 7	18 136 \ 3
Output	Natural, TxtLabel, PU Lines, _, _ JSON, _, _ _, NumLabel, _ _, _, OU	0.8113 0.8103 0.8118 0.8121 0.8061	$\begin{array}{c} 0.7060 \\ 0.7057 \\ 0.7064 \\ 0.6962 \\ 0.6467 \end{array}$	$\begin{array}{c c} 0.4709 \\ 0.4691 \\ 0.5237 \\ 0.4042 \\ 0.4843 \end{array}$	$\begin{array}{c} 0.6365\\ 0.6387\\ 0.6323\\ 0.6697\\ 0.5155\end{array}$	0 0 0 10 1	4 0 0 17 25	13 3 1 4 44	18 0 0 15 4
Reasoning	No-CoT CoT R-CoT	0.8118 0.7995 0.8087	0.7064 0.7026 0.6961	0.5237 0.4992 0.5022	0.6323 0.6975 0.6772	$ \begin{array}{c c} 0 \\ 2273 \\ 57 \end{array} $	0 193 48	1 560 85	0 2043 167

 Table 7: MASA evaluations of each SDE option for model **bc2-chat**. Definition of "_" see Table 3.

mo	odel: bc2-base		Weighted	Kappa κ		# Wron	g format (7	969 test samp	les in total)
tr	ain_size=500	D1→D1	$D2 \rightarrow D2$	D1→D2	$D2 \rightarrow D1$	D1→D1	$D2 \rightarrow D2$	D1→D2	$D2 \rightarrow D1$
	Inst-last, No-MI	0.8017	0.6412	0.4441	0.6146	0	0	75	0
Input	Inst-first, _	0.8016	0.6649	0.4488	0.6657	0	6	27	4
	No-inst, _	0.7533	0.6020		\	2	3		
	_, MI	0.7660	0.4999	0.3220	0.1978	0	0	1	164
	Natural, TxtLabel, PU	0.8017	0.6412	0.4441	0.6146	0	0	75	0
	Lines, _, _	0.7996	0.6317	0.4583	0.6191	0	0	2	0
Output	JSON, _, _	0.8008	0.6476	0.4316	0.6104	0	0	0	0
	_, NumLabel, _	0.7969	0.5794	0.4312	0.5206	7	45	469	47
	_, _, OU	0.7595	0.5202	0.4240	0.4944	0	0	116	2
	No-CoT	0.7595	0.5202	0.4240	0.4944	0	0	116	2
Reasoning	СоТ	0.7865	0.6814	0.3854	0.6745	63	17	43	483
	R-CoT	0.7980	0.6548	0.4240	0.6349	32	44	39	32
tra	ain_size=1000	$D1 \rightarrow D1$	$D2 \rightarrow D2$	D1→D2	$D2 \rightarrow D1$	D1→D1	$D2 \rightarrow D2$	D1→D2	$D2 \rightarrow D1$
	Inst-last, No-MI	0.8143	0.6981	0.4747	0.6767	0	0	26	4
Inmut	Inst-first, _	0.8155	0.7157	0.5061	0.6974	0	3	26	4
Input	No-inst, _	0.7543	0.6391	١	١	0	3	١	١
	_, MI	0.8010	0.6489	0.4164	0.5250	0	0	1	431
	Natural, TxtLabel, PU	0.8143	0.6981	0.4747	0.6767	0	0	26	4
	Lines, _, _	0.8103	0.7003	0.4732	0.6713	0	0	6	1
Output	JSON, _, _	0.8120	0.7039	0.4785	0.6819	0	0	0	0
-	_, NumLabel, _	0.8119	0.6812	0.4575	0.6467	1	5	292	8
	_, _, OU	0.7894	0.6484	0.4031	0.6235	0	1	31	0
	No-CoT	0.7894	0.6484	0.4031	0.6235	0	1	31	0
Reasoning	СоТ	0.8045	0.7063	0.5319	0.6965	21	12	25	494
e	R-CoT	0.8160	0.7021	0.4604	0.6949	15	14	24	115

Table 8: MASA evaluations of each SDE option for model **bc2-base**. Definition of "_" see Table 3.

		GENIA (N	Nested-NER)	MAVE	N (ED)	Review1	1 (MASA)
training size	Strategies	F1-hard	F1-soft	F1-hard	F1-soft	κ	Acc
	heuristic	0.51232	0.57465	0.5197	0.5356	0.588	0.7586
500	EW-SDE	0.48328	0.54318	0.4922	0.5364	0.7235	0.8327
	ES-SDE	0.54068	0.61412	0.5846	0.6331	0.7691	0.8626
	heuristic	0.56537	0.62275	0.6237	0.6354	0.7058	0.8262
1,000	EW-SDE	0.48785	0.55166	0.6109	0.6275	0.7565	0.8502
	ES-SDE	0.61593	0.68951	0.6432	0.6726	0.7892	0.8716
	heuristic	0.64759	0.69905	0.6722	0.6813	0.7479	0.8483
2,000	EW-SDE	0.54351	0.6025	0.6966	0.7106	0.7805	0.8649
	ES-SDE	0.68069	0.7393	0.7033	0.7172	0.8023	0.8785
	heuristic	0.68726	0.73825	0.7118	0.7176	0.7751	0.8644
4,000	EW-SDE	0.71109	0.77093	0.7265	0.7338	0.7917	0.8715
	ES-SDE	0.72726	0.78487	0.7295	0.7466	0.805	0.8814

Table 9: Comparison of different sample design strategies on three downstream tasks. ES-SDE maintains its advantage over other methods, across different tasks and training sizes.

		GENIA	(Nested-NER)	MAVE	N (ED)	Review	11 (MASA)
Instruction Variation	Strategies	F1-hard	F1-soft	F1-hard	F1-soft	κ	Acc
	heuristic	0.5123	0.5747	0.5197	0.5356	0.588	0.7586
inst-1	EW-SDE	0.4833	0.5432	0.4922	0.5364	0.7235	0.8327
	ES-SDE	0.5407	0.6141	0.5846	0.6331	0.7691	0.8626
	heuristic	0.49813	0.56095	0.5134	0.5334	0.6009	0.7685
inst-2	EW-SDE	0.48593	0.54999	0.4956	0.5339	0.7208	0.8344
	ES-SDE	0.53479	0.60767	0.5636	0.6167	0.7659	0.8615
	heuristic	0.48733	0.55491	0.4940	0.5060	0.5793	0.7533
inst-3	EW-SDE	0.47638	0.53685	0.4925	0.5399	0.721	0.8365
	ES-SDE	0.53525	0.60902	0.5530	0.6087	0.7624	0.8601

Table 10: Performances of different sample design strategies on three downstream tasks across different instruction variations.

related attention weights. This may partly explain why *Inst-first* usually leads to a higher sentiment analysis performance.

A.7 Additional Analysis on OU and PU

In previous experiments, we found that OU performs much worse than PU. This intriguing result motivates us to a further analysis. Specifically, we calculate and compare the kappa scores of OU and PU for each aspect, to analyze the relationship between label distributions and the effect of OU.

From the result in Table 11, we can observe that when training the model with 500 samples, for aspects with a higher number of unmentioned, the OU method showed a significant gap compared to the PU format. When the training set increased to 1000 samples, this gap noticeably narrowed. This suggests that for the OU method, aspects with more unmentioned, implying less frequent occurrence in answers, are harder for the model to learn, so requiring more data. From another perspective, it also indicates that even if a certain aspect is not covered in the text, mentioning this aspect in the answers can enhance the model's understanding of it.

Acreat	T	rainsize=5	00	Tr	ainsize=10	00
Aspect	(%)Num_	Δ	ьĸ	(%)Num_	Δ	ĸ
	Unmen	Avg_Chat	Avg_Base	Unmen	Avg_Chat	Avg_Base
D1 F	1.00	0004	.0007	1.40	0026	0011
SA	33.60	0687	0555	34.40	0062	0212
Р	38.00	0469	0495	37.90	0068	0255
В	65.40	0410	0291	65.70	0117	0079
Н	78.00	0920	1367	76.40	0033	0207
PC	93.60	2338	2590	93.00	0181	0305
D2 TC	26.80	0891	1341	25.60	0497	0492
D	41.60	1106	2475	39.10	0280	0500
Q	61.80	0329	0588	61.00	0361	0149
SS	71.40	2537	2575	71.60	0574	0896
N	94.80	3347	3954	93.90	0494	1405

Table 11: Number of 'Unmentioned' labels and average $\Delta \kappa (\kappa_{OU} - \kappa_{PU})$ for different aspects.

A.8 Can PE Guide SDE? Detailed Results

Evaluating the performances of sample designs involves fine-tuning models on downstream tasks, which can be time-consuming. Therefore, we also pondered whether it might be possible to design better samples without training models first. We tried to understand the inherent capabilities and potential of the model by experimenting with different prompt designs in both the zero-shot and in-context learning scenarios.

A.8.1 Zero-shot and In-context Learning Analysis

Zero-shot and In-context learning ability can directly reveal LLMs' familiarity with the given task. In the zero-shot approach, we use the input (which contains the instruction on output format) from each SDE option as the prompt for the original frozen LLMs prediction. For the ICL approach, we add two fixed examples from the training set before each test instance. Considering the inference time cost caused by the increase in sample length, we limit our prediction and analysis to 500 samples. All other experimental setups remain aligned with those described in Experiments I.

Zero-shot Study. All six 7B LLMs used in Section 4 exhibit poor zero-shot MASA ability, failing to follow the instructions to generate proper output in most cases, as shown in Table 13, making it hard to analysis its relationship with SDE results. Variations in format preferences across different models are observed, which we conjecture is strongly related to the datasets employed for instruction fine-tuning in each model. Some patterns are also contradictory between zero-shot and SDE. For example, the *OU* SDE option consistently harms DT performances, however, its prompts result in notably fewer format errors in zero-shot performances can hardly tell good or bad SDE options.

In-context Learning Study. ICL can effectively improve LLMs' instruction-following abilities resulting in far fewer formatting errors than zero-shot. Therefore we report the average sentiment analysis performances of each model on two domains in Table 14. The results suggest that *Inst-first* and *CoT* enhance the performance of most models, which provides valuable insights for format selection during the fine-tuning process. For output designs, *JSON* and *OU* options outperform the other approaches for some models, differing from the SDE results.

A.8.2 Perplexity Analysis

Perplexity measures the uncertainty of the model in generating a given text sequence (Chen et al., 1998), with lower perplexity values indicating more confident predictions by the model. In calculations, we estimate perplexity using the common practice of taking the logarithm of the model's loss.

In our task, we compare the PPL scores of the ICL prompts corresponding to each different SDE option, as well as the conditional PPL of the mod-

Inst-last

 token_jdx
 0
 1
 2
 3
 4
 5
 6
 7
 8
 9
 10
 11
 12
 13
 14
 15
 16
 17
 18
 19
 20
 21
 22
 23
 24
 25
 26
 27
 28
 29
 30

 other jdx
 331
 334
 35
 36
 37
 38
 39
 121
 124
 133
 14
 15
 16
 17
 18
 19
 20
 21
 22
 23
 24
 25
 26
 27
 28
 29
 30

 other jdx
 331
 34
 35
 36
 37
 38
 9
 041
 42
 43
 44
 45
 46
 47
 48
 49
 5
 5
 5
 5
 5
 5
 5
 5
 5
 5
 5
 5
 5
 5
 5
 5
 5
 5
 5
 5
 5
 5
 5

													Ins	st-fi	rst																
token_id	Inc	tructio		0	1	2	3	4	5	6	7	8	9	10	11	12	13	14	15	16	17	18	19	20	21	22	23	24	25	26	27
attention	ins	tructio	m	0.764	0.689	0.604	0.716	0.688	0.575	0.717	0.711	0.666	0.704	0.616	0.535	0.621	0.637	0.645	0.635	0.661	0.513	0.582	0.606	0.499	0.619	0.574	0.578	0.526	0.522	0.498	0.552
token_id	28	29	30	31	32	33	34	35	36	37	38	39	40	41	42	43	44	45	46	47	48	49	50	51	52	53	54	55	56	57	58
attention	0.607	0.643	0.573	0.552	0.541	0.535	0.553	0.596	0.419	0.503	0.455	0.41	0.48	0.507	0.519	0.514	0.488	0.486	0.516	0.539	0.549	0.403	0.409	0.443	0.477	0.465	0.416	0.37	0.419	0.422	0.414
token_id>	59	60	61	62	63	64	65	66	67	68	69	70	71	72	73	74	75	76	77	78	79	80	81	82	83	84	85	86	87	88	89
attention	0.444	0.465	0.428	0.39	0.34	0.346	0.417	0.43	0.4	0.418	0.335	0.332	0.358	0.333	0.392	0.398	0.346	0.37	0.386	0.403	0.322	0.388	0.371	0.383	0.347	0.383	0.37	0.401	0.406	0.334	0.347
token_id		91	92	93	94	95	96	97	98	99	100	101	102	103	104	105	106	107	108	109	110	111	112	113	114	115	116	117	118	119	120
attention	0.379	0.348	0.343	0.377	0.334	0.332	0.35	0.301	0.373	0.348	0.335	0.339	0.297	0.312	0.267	0.31	0.287	0.285	0.3	0.3	0.307	0.256	0.27	0.245	0.262	0.266	0.273	0.28	0.256	0.262	0.287
token_ida attention	121 0.259	122 0.248	123 0.293	124 0.285	125 0.228	126 0.239	127 0.245	128 0.237	129 0.222	130 0.214	131 0.227	132 0.249	133 0.23	134 0.25	135 0.227	136 0.252	137 0.254	138 0.241	139 0.223	140 0.234	141 0.216	142 0.233	143 0.236	144 0.194							

Figure 8: Comparison of task-related attention scores using Inst-last and Inst-first.

els' ICL predictions. For predictions, we concatenate the prompt and the prediction together as a sequence, then consider the prompt as its context.

The perplexity results for different designs are shown in Table 12. For input designs, the PPL score of Inst-first option is lower than that of Instlast in general, which is consistent with the conclusion that Inst-first performs better in ICL and SDE experiments. For output designs, the OU option gets the highest score, which is inconsistent with its performance on the ICL, but is consistent with its being the worst option in the SDE experiment. Surprisingly, the JSON format achieved the significantly lowest ppl score, but it was on par with the Lines format in ICL and even worse than Lines in SDE. The most interesting result appears in the reasoning designs. The CoT and R-CoT options have low PPL scores on prompts but have high scores on predictions conversely. Such contradictions make it difficult to analyze the results of ICL or SDE through PPL scores.

The analysis above also highlights the indispensability of our SDE experiments, cause we cannot predetermine the final effectiveness of different designs through preliminary analysis alone.

Perp	olexity:Prompts	c-llama2-chat	c-llama2-base	intern-chat	intern-base	bc2-chat	bc2-base
Input	Inst-last, No-MI	47.662	111.063	18.422	19.036	59.046	42.030
	Inst-first, _	46.357	110.065	19.561	18.632	54.795	39.003
Natural, TxtLabel, PU		47.662	111.063	18.422	19.036	59.046	42.030
Lines, _, _		47.918	191.274	18.561	19.219	60.498	42.638
Output JSON, _, _		29.008	78.848	14.675	13.260	38.547	25.405
_, NumLabel, _		41.690	92.717	17.664	16.348	51.963	35.185
_, _, OU		55.345	129.055	20.862	21.450	69.022	49.426
Reasoning	No-CoT	29.008	78.848	14.675	13.260	38.547	25.405
	CoT	18.263	41.312	10.812	9.379	23.406	15.267
	R-CoT	18.210	42.648	10.789	9.354	22.671	15.333
Perpl	exity:Predictions	c-llama2-chat	c-llama2-base	intern-chat	intern-base	bc2-chat	bc2-base
Input	Inst-last, No-MI	1.052	1.109	1.051	1.394	1.061	1.127
	Inst-first, _	1.088	1.284	1.046	1.360	1.066	1.113
Output	Natural, TxtLabel, PU	1.052	1.109	1.051	1.394	1.061	1.127
	Lines, _, _	1.052	1.137	1.058	1.386	1.222	1.136
	JSON, _, _	1.038	1.074	1.045	1.407	1.019	1.042
	_, NumLabel, _	1.096	1.142	1.078	1.403	1.088	1.102
	_, _, OU	1.183	1.368	1.089	1.279	1.353	1.823
Reasoning	No-CoT	1.038	1.074	1.045	1.407	1.019	1.042
	CoT	1.234	1.475	1.084	1.186	1.090	1.129
	R-CoT	1.239	1.293	1.069	1.185	1.063	1.090

Table 12: The PPL scores on the ICL prompts and predictions corresponding to each SDE options on the MASA ID tasks.

		c-llama2-chat		Intern-chat		bc2-chat		c-llama2-base		Intern-base		bc2-base	
		D1	D2	D1	D2	D1	D2	D1	D2	D1	D2	D1	D2
т.,	Ins-last	74.24	31.67	85.82	11.75	40.67	22.12	88.92	36.60	94.89	81.60	100	98.18
Input	Ins-first	70.05	44.82	98.76	99.61	59.56	24.18	88.62	27.49	89.79	75.59	99.66	96.26
	Natural, TxtLabel, PU	74.24	31.67	85.82	11.75	40.67	22.12	88.92	36.60	94.89	81.60	100	98.18
	Lines, _, _	1.18	1.31	99.94	97.06	4.17	1.57	72.51	12.10	99.57	99.79	99.99	99.94
Output	JSON, _, _	5.94	16.49	100	100	96.15	73.53	99.94	100	100	100	100	100
-	_, Numerical, _	99.87	92.21	99.99	100	100	100	100	100	100	100	100	100
	_, _, OU	45.75	18.31	70.21	31.38	44.15	50.93	72.79	87.99	76.80	56.87	99.74	95.33
Reasoning	No-CoT	5.94	16.49	100	100	96.15	73.53	99.94	100	100	100	100	100
	СоТ	35.25	34.25	100	100	58.66	53.29	100	100	100	100	99.99	99.99
	R-CoT	33.84	75.87	100	100	80.71	77.12	98.24	90.58	100	100	100	100

Table 13: Format error rate(%) in zero-shot scenario

t	est_size=500	c-llama2-chat	c-llama2-base	intern-chat	intern-base	bc2-chat	bc2-base
Input	Inst-last Inst-first	0.3834 0.4832	0.2835 0.2959	0.1856 0.2038	0.1212 0.2044	0.4402 0.5091	0.4187 0.4345
Output	Natural, TxtLabel, PU Lines, _, _ JSON, _, _ _, NumLabel, _ _, _, OU	0.3834 0.4220 0.3773 0.1522 0.3612	0.2835 0.2921 0.2132 0.1666 0.3168	0.1856 0.2436 0.3390 0.2470 0.2461	0.1212 0.1846 0.2954 0.2603 0.1443	$\begin{array}{c} 0.4402 \\ 0.3971 \\ 0.4614 \\ 0.2406 \\ 0.1948 \end{array}$	$\begin{array}{c} 0.4187\\ 0.4077\\ 0.3683\\ 0.1960\\ 0.1924 \end{array}$
Reasoning	No-CoT CoT R-CoT	0.3773 0.3383 0.3638	0.2132 0.2174 0.2445	0.3390 0.3636 0.3522	0.2954 0.3167 0.2633	$\begin{array}{c} 0.4614 \\ 0.4810 \\ 0.4668 \end{array}$	0.3683 0.4466 0.4075

Table 14: The average weighted Kappa κ on the MASA ID tasks in in-context learning scenario

Inst-last,No-MI / Natural, TxtLabel, PU	<pre><review>\n\n Read the above comment and observe the following aspects:</review></pre>
I: <review>\n\n阅读上面这段评论,观察以下这些方面:[aspect], 请根据评论对这些方面进行情感分析,具体有四类情感:正面、负 面、中性、未提及。请用以下格式给出所有方面的情感:"方面1: 情感类别,方面2:情感类别,"\n输出:</review>	[aspect]. Based on the comment, please conduct sentiment analysis on these aspects with four specific categories: positive, negative, neutral, and unmentioned. Please provide the sentiment for all aspects in the following format: "Aspect 1: Sentiment category, Aspect 2: Sentiment category,"\n Output:
O: 方面1: 情感类别, 方面2: 情感类别,	Aspect 1: Sentiment category, Aspect 2: Sentiment category,
Inst-first, I: 阅读下面这段评论,观察以下这些方面: [aspect]。请根据评论对 这些方面进行情感分析,具体有四类情感:正面、负面、中性、 未提及。请用以下格式给出所有方面的情感: "方面1:情感类 别,方面2:情感类别,"\n\n评论: <review>\n输出:</review>	Read the comment below and observe the following aspects: [aspect]. Based on the comment, please conduct sentiment analysis on these aspects with four specific categories: positive, negative, neutral, and unmentioned. Please provide the sentiment for all aspects in the following format: "Aspect 1: Sentiment category, Aspect 2: Sentiment category,"(n\n Review: <review>\n Output:</review>
O: 方面1: 情感类别, 方面2: 情感类别,	Aspect 1: Sentiment category, Aspect 2: Sentiment category,
No-Inst,_ Ⅰ: <review>\n输出:</review>	<review>\n Output:</review>
O: 方面1: 情感类别, 方面2: 情感类别,	Aspect 1: Sentiment category, Aspect 2: Sentiment category,
Lines, _, _ I: <review>lnln阅读上面这段评论,观察以下这些方面:[aspect], <i>请根据评论对这些方面进行情感分析,具体有四类情感:</i>正面、负 面、中性、未提及。<i>请用以下格式给出所有方面的情感:</i>"方面1: 情感类别\n方面2:情感类别\n"\n输出:</review>	<pre>review>\n\n Read the above comment and observe the following aspects: [aspect]. Based on the comment, please conduct sentiment analysis on these aspects with four specific categories: positive, negative, neutral, and unmentioned. Please provide the sentiment for all aspects in the following format: "Aspect 1: Sentiment category\n Aspect 2: Sentiment category\n"\n Output:</pre>
O: 方面1: 情感类别, 方面2: 情感类别,	Aspect 1: Sentiment category, Aspect 2: Sentiment category,
 JSON,_,_/No-CoT I: <review>InIn<i>阅读上面这段评论,观察以下这些方面:</i> [aspect]。 <i>请根据评论对这些方面进行情感分析,具体有四类情感:</i>正面、负 面、中性、未提及。<i>请用以下格式给出所有方面的情感:</i>"("方面:: 方面1, "情感":情感类别}\n{"方面":方面2, "情感":情感类别}\n"\n 输出:</review>	<pre>serview>\n\n Read the above comment and observe the following aspects: [aspect]. Based on the comment, please conduct sentiment analysis on these aspects with four specific categories: positive, negative, neutral, and unmentioned. Please provide the sentiment for all aspects in the following format: "["Aspect ": Aspect 1, "Sentiment": Sentiment category]\n["Aspect": Aspect 2, "Sentiment": Sentiment category]\n[\n Output:</pre>
O: {"方面":, "情感":} {"方面":, "情感":} 	{"Aspect 1":, "Sentiment category":} {"Aspect 2":, "Sentiment category":}
, NumLabel, I: <review>InIn阅读上面这段评论,观察以下这些方面:[aspect], 请根据评论对这些方面进行情感分析,具体有四类情感:正面(1)、 负面(-1)、中性(0)、未提及(-2)。请用以下格式给出所有方面的情 感: "方面1:情感类别,方面2:情感类别,"In输出:</review>	review>\n\n Read the above comment and observe the following aspects:[aspect]. Based on the review, please make a sentiment analysis on these aspects with four specific categories: positive(1), negative(0), neutral(-1), and unmentioned(-2). Please provide the sentiment for all aspects in the following format: "Aspect 1: Sentiment category, Aspect 2: Sentiment category,"\n Output:
O: 方面1: 0, 方面2: 1,	Aspect 1: 0, Aspect 2: 1,
_, _, OU I: <review>ln'n阅读上面这段评论,观察以下这些方面:[aspect]。 <i>请对评论中提及的方面进行情感分析,具体有三类情感</i>:正面、负 面、中性。<i>请用以下格式给出提及的方面的情感</i>:"方面1:情感类 别,方面2:情感类别,",未提及的方面不用给出。In输出:</review>	reviews \n\n Read the above review and observe the following aspects:[aspect]. Please make a sentiment analysis of the aspects mentioned in the review with three specific categories: positive, negative, and neutral. Please provide the sentiment of the mentioned aspects in the following format: "Aspect 1: Sentiment category, Aspect 2: Sentiment category,", and the aspects not mentioned need not be given.\n Output:
O:方面1: 情感类别,方面2: 情感类别,…	Aspect 1: Sentiment category, Aspect 2: Sentiment category,
CoT I: <review>\n\n阅读上面这段评论,观察以下这些方面:[aspect]。 <i>请提取或总结原文中对这些方面的描述,并进行情感分析,具体有 四类情感:正面、负面、中性、未提及。请用以下格式给出所有方 面的结果:{"方面":方面1,"描述":描述,"情感":情感类别}\n."方 面":方面2,"描述":描述,"情感":情感类别}\n"\n输出:</i></review>	<pre>reviews \n\n Read the above review and observe the following aspects:[aspect]. Please extract or summarize the descriptions of these aspects in the original text and make a sentiment analysis with four specific categories: positive, negative, neutral, and unmentioned. Please provide the sentiment for all aspects in the following format: "["Aspect ": Aspect 1, "Description ": Description, "Sentiment": Sentiment category}\n["Aspect": Aspect 2, "Description ": Description, "Sentiment": Sentiment category}\n\n Output:</pre>
O: {"方面", "描述":, "情感":} {"方面", "描述":, "情感":} 	{"Aspect 1":, "Description ":, "Sentiment category":} {"Aspect 2":, "Description ":, "Sentiment category":}
R-CoT I: <review>\n\n阅读上面这段评论,观察以下这些方面:[aspect]。 清提取或总结原文中对这些方面的描述,并进行情感分析,具体有 四类情感::工面、负面、中性、未提及。清用以下格式给出所有方 面的结果:("方面":方面1,"情感":情感类别,"描述":描述}"方 面":方面2,"情感":情感类别,"描述":描述;\n\n输出:</review>	<pre>review>\n\n Read the above review and observe the following aspects: [aspect]. Please extract or summarize the descriptions of these aspects in the original text and make a sentiment analysis with four specific categories: positive, negative, neutral, and unmentioned. Please provide the sentiment for all aspects in the following format: "{"Aspect ": Aspect 1, "Sentiment": Sentiment category, "Description ": Description}\n("Aspect": Aspect 2, "Sentiment": Sentiment category, "Description ": Description,}\n "\n Output:</pre>
O: {"方面":, "情感":, "描述":} {"方面":, "情感":, "描述":} 	{"Aspect 1":, "Sentiment category":, "Description ":} {"Aspect 2":, "Sentiment category":, "Description ":}

Figure 9: Examples of different sample designs on the MASA task.

Error Type	Output	Processed Output	Count as Format Error	
Aspect Expression	交通 情况 :未提及,排队等候情况:负面,点菜上菜速度: 负面,装修情况:正面,嘈杂情况:未提及。 traffic <mark>situation</mark> : positive, queuing: negative, serving speed: negative, decoration: unmentioned, noise: unmentioned.	{"交通 便利程度 ": "正面", "排队等候情况": 负面", "点菜上菜速度": "负 面", "装修情况": "未提及", "嘈杂情况": "未提及") {"traffic convenience": "positive", "queuing": "negative", "serving speed": "negative", "decoration": "unmentioned", "noise": "unmentioned"}		
Extra Aspect	食品评价: 负面\n饮品评价: 未提及\n价格水平: 负面\n卫生 情况: 未提及\n服务人员态度: 负面\n停车方便程度: 未提及 \n <mark>空调: 负面</mark> food: negative \n beverage: unmentioned \n price: negative \n hygiene: unmentioned \n staff attitude: negative \n parking convenience: unmentioned \n air conditioner:	{"食品评价": "负面", "饮品评价": "未提及", "价格水平": "负面", "卫生 情况: 未提及", "服务人员态度": "负面", "停车方便程度": "未提及"} ("food": "unmentioned", "beverage": "unmentioned", "price": "negative", "hygiene: unmentioned", "staff attitude": "negative", "parking convenience": "unmentioned"}	NO	
	negative	,		
Lack of Aspect	食品评价:负面,饮品评价:未提及,价格水平:负面,服务 人员态度:未提及,停车方便程度:未提及。 food: unmentioned, beverage: unmentioned, price: negative, staff attitude: negative, parking convenience: unmentioned.	("食品评价":"未提及","饮品评价":"未提及","价格水平":"负面"," 卫 生情况:未提及 ","服务人员态度":"负面","停车方便程度":"未提及") {"food":"unmentioned","beverage":"unmentioned","price": "negative", "hygiene: unmentioned ", "staff attitude": "negative", "parking convenience": "unmentioned"}	NO	
Redundant Describe	食品评价:正面,饮品评价:负面,价格水平:中性,卫生情 、况:未提及,服务人员态度:正面(虽然服务水平不算专业但 看上去挺善良的爱笑的小姑娘),停车方便程度:未提及。	("食品评价": "正面", "饮品评价": "负面", "价格水平": "中性", "卫生 情况: 未提及", "服务人员态度": "正面", "停车方便程度": "未提及")	YES	
	food: positive, beverage: negative, price: neural, staff attitude: unmentioned (The service level is not professional but seems to be a kind little girl who loves to laugh), parking convenience: unmentioned.	{"food": "positive", "beverage": "negative", "price": "neural", "hygiene: unmentioned", "staff attitude": "positive", "parking convenience": "unmentioned"}		
Unformatted	交通非常便利,离地铁青年路站很近,点菜上菜速度较快,装修情况良好,嘈杂情况一般。	("交通便利程度": "未提及", "排队等候情况": "未提及", "点菜上菜速度": "未提及", "装修情况": "未提及", "嘈杂情况": "未提及"}	YES	
	The transportation is very convenient, it is very close to the subway Qingnian Road station, the ordering speed is fast, the decoration is in good condition, and the noisy situation is general.	{"traffic convenience": "unmentioned", "queuing": "unmentioned", "serving speed": "unmentioned", "decoration": "unmentioned", "noise": "unmentioned"}		
Extra Sentiment	情况:未提及,服务人员态度:负面, <mark>未提及</mark> ,停车方便程 度:未提及。	("食品评价": "负面", "饮品评价": "未提及", "价格水平": "负面", "卫生 情况": "未提及", "服务人员态度": "负面", "停车方便程度": "未提及"} {"food": "negative", "beverage": "unmentioned", "price":	YES	
	food: unmentioned, beverage: unmentioned, price: negative, hygiene: unmentioned, staff attitude: negative, unmentioned, parking convenience: unmentioned.	"negative", "hygiene: unmentioned", "staff attitude": "negative", "parking convenience": "unmentioned"}		
Punctuation Error	交通便利,正面,排队等候情况,未提及,点菜上菜速度, 正面,装修情况,中性,嘈杂情况,负面。	, (*交通便利程度": "未提及", "排队等候情况": "未提及", "点菜上菜速度": "未提及", "装修情况": "未提及", "嘈杂情况": "未提及") {"traffic convenience": "unmentioned", "queuing": "unmentioned",	YES	
21101	traffic convenience, positive, queuing, unmentioned, serving speed, positive, decoration, neural, noise, negative.	"serving speed" : "unmentioned", "userving speed" : "unmentioned", "decoration": unmentioned", "noise": "unmentioned"}		
Numbers out of	。 食品评价: 8, 饮品评价:-2,价格水平:-2,卫生情况:-2, 服务人员态度: 10 ,停车方便程度:-2。	;("饮品评价": "未提及", "价格水平": "未提及", "卫生情况": "未提及", "停 ;年方便程度": "未提及", "食品评价": "未提及", "服务人员态度": "未提及"	YES	
range	food: 8, beverage: -2, price: -2, hygiene: -2, staff attitude: 10, parking convenience: -2.	{"beverage": "unmentioned", "price": "unmentioned", "hygiene: unmentioned", "parking convenience": "unmentioned", "food": "unmentioned", "staff attitude": "negative"}		
Repeat Segment	("方面":"食品评价","描述":"蔓越莓泡在水里种子也都挤漏 出来","情感":"负面")、N("方面":"饮品评价","描述":"蔓越毒 晶钻果茶,蔓越莓泡在水里种子也都挤漏出来,蔓越莓泡在 水里种子也都挤漏出来,蔓越莓泡在水里种子也都挤漏出 来","情感":"负面")、N("方面":"价格水平","描述":"蔓越莓晶 钻果茶,蔓越莓晶钻果茶,蔓越莓晶钻果茶,蔓越莓晶 钻	("食品评价": "负面", "饮品评价": "负面", "价格水平": "未提及", "卫生 情况": "未提及", "服务人员态度": "未提及", "停车方便程度": "未提及"}	YES	
	("aspect": "food", "describe": "Cranberries soak in water and the seeds squeeze out", "sentiment": "negative"}"aspect": "beverage", "describe": "Cranberry tea, cranberry soaked in water and the seeds will leak out, cranberry soaked in water and the seeds will leak out, cranberry soaked in water and the seeds will leak out, cranberry soaked in water and the seeds will leak out; "sentiment": "negative"}"aspect": "price", "describe": "Cranberry tea, cranberry tea, cranberry tea,cranberry tea	{"food": "negative", "beverage": "negative", "price": "unmentioned", "hygiene: unmentioned", "staff attitude": "unmentioned", "parking convenience": "unmentioned"}		

Figure 10: Examples of format error types and how they are processed.

Tasks	Strategies	Prompts	Output_Formats
	heuristic	[INST]Read the given sentence carefully, identify all named entities of type "DNA", "RNA", "protein", "cell_type" or "cell_line". Answer in the format ["entity_type", "entity_name"]. If no entity exists, then just answer " []". Given sentence: «sentence» [/INST]	["DNA", "xxx"] ["protein", "xxx"] ["protein", "xxx"]
GENIA (Nested- NER)	EW-SDE	[INST]Given sentence: <sentence> Read the given sentence carefully, identify all named entities of type "DNA", "RNA", "protein", "cell_type" or "cell_line". For each entity type, answer in the format like "'entity_type': 'entity_name_1', 'entity_name_2'", then concat answer for each type with ';'. Only output entity types that contain entities.[/INST]</sentence>	'DNA': 'xxx', 'xxx', ; 'protein': 'xxx', 'xxx'; 'cell_type': 'xxx'
	ES-SDE	[INST]Read the given sentence carefully, identify all named entities of type "DNA", "RNA", "protein", "cell_type" or "cell_line". For each entity type, answer in a line in the format like " 'entity_type': 'entity_name_1' , 'entity_name_2'" (when no entities exist, answer "'entity_type': ''").Given sentence: <sentence> [/INST]</sentence>	'DNA': 'xxx', 'xxx', 'RNA': '' 'protein': 'xxx', 'xxx' 'cell_type': 'xxx' 'cell_line': ''
	heuristic	We define the event types set: Catastrophe, Attack, Hostile_encounter, Causation, Process_start, Competition, Motion, Social_event, Killing, Conquering. Given a sentence, please detect the type of events it contains and extract the trigger word from it. Please generate the result in the following format: "["event_type", "trigger_word"]\n "If no event exists, just answer[]. The sentence is: <sentence> Output: \n"</sentence>	["Motion", "xxx"] ["Conquering", "xxx"] ["Conquering", "xxx"]
MAVEN (ED)	EW-SDE	Given a sentence: <sentence> \n\nWe define the event types set: Catastrophe, Attack, Hostile_encounter, Causation, Process_start, Competition, Motion, Social_event, Killing, Conquering. Please detect the type of events the given sentence contains and extract the trigger word from it. Please generate the result in the following format: "event_type1: trigger_word1, trigger_word2,; event_type2: trigger_word1, trigger_word2,;" Output:\n</sentence>	Motion: xxx; Conquering: xxx, xxx
	ES-SDE	We define the event types set: Catastrophe, Attack, Hostile_encounter, Causation, Process_start, Competition, Motion, Social_event, Killing, Conquering. Given a sentence, please detect all the type of events in the predefined set from it. For the types this sentence contains, please extract the trigger words from it, and for the types it does not contain, return the trigger words as NONE. Please generate the result in the following format: "event_type1: trigger_word1, trigger_word2,\nevent_type2: trigger_word1, trigger_word2,\n" The sentence is: <sentence> Output: \n</sentence>	Catastrophe: NONE Attack: NONE Hostile_encounter: NONE Causation: NONE Process_start: NONE Competition: NONE Motion: xxx
	heuristic	Read the comment below and observe the following aspects: [aspect]. Based on the comment, please conduct sentiment analysis on these aspects with three specific categories: positive, negative, and neutral. Please provide the sentiment of the mentioned aspects in the following format: "["Aspect 1", "Sentiment category"]\n["Aspect 2", "Sentiment category"]\n", and the aspects not mentioned need not be given.\n\n Review: <review>\n Output:</review>	["Aspect 1", "xxx"] ["Aspect 3", "xxx"]
Review11 (MASA)		<review>\n\n Read the above review and observe the following aspects: [aspect]. Please make a sentiment analysis of the aspects mentioned in the review with three specific categories: positive, negative, and neutral. Please provide the sentiment of the mentioned aspects in the following format: "Aspect 1: Sentiment category, Aspect 2: Sentiment category,", and the aspects not mentioned need not be given.\n Output:</review>	Aspect 1: xxx, Aspect 3: xxx,
	ES-SDE	Read the comment below and observe the following aspects: [aspect]. Based on the comment, please conduct sentiment analysis on these aspects with four specific categories: positive, negative, neutral, and unmentioned . Please provide the sentiment for all aspects in the following format: "Aspect 1: Sentiment category\nAspect 2: Sentiment category\n"\n\n Review: <review>\n Output:</review>	Aspect 1: xxx Aspect 2: unmentioned Aspect 3: xxx

Figure 11: Examples of different sample designs on GENIA, MAVEN and Review11.

Original Instruction: We define the event types set: Catastrophe, Attack, Hostile_encounter, Causation, Process_start, Competition, Motion, Social_event, heuristic Killing, Conquering. Given a sentence, please detect the type of events it contains and extract the trigger word from it. Please generate the result in the following format: "["event_type", "trigger_word"] \n..."If no event exists, just answer[]. The sentence is: <sentence> Output: \n" Instruction Variation 1: We have the following event types: Catastrophe, Attack, Hostile_encounter, Causation, Process_start, Competition, Motion, Social_event, Killing, Conquering. For a sentence, please detect the type of events it contains and extract the trigger word from it. We define the format of the result as: "["event_type", "trigger_word"]\n..."If no event exists, just answer[]. Here is the sentence: <sentence> Output: \n Instruction Variation 2: In our event detection task, we specify a set of event types: Catastrophe, Attack, Hostile_encounter, Causation, Process_start, Competition, Motion, Social_event, Killing, Conquering. Your goal is to analyze a given sentence and identify the types of events included in the sentence from the predefined set. Extract the trigger words related to each included event types from the sentence. Format the output as shown: "["event_type", "trigger_word"]\n...". If no event exists, just answer[]. Here is the sentence: <sentence> Output: \n _____ Original Instruction: EW-SDE Given a sentence: <sentence: \n---\nWe define the event types set: Catastrophe, Attack, Hostile_encounter, Causation, Process_start, Competition, Motion, Social_event, Killing, Conquering. Please detect the type of events the given sentence contains and extract the trigger word from it. Please generate the result in the following format: "event_type1: trigger_word1, trigger_word2, ...; event_type2: trigger_word1, trigger_word2, ...; ..." Output:\n Instruction Variation 1: For a sentence: <sentence>\n---\nWe have the following event types: Catastrophe, Attack, Hostile_encounter, Causation, Process_start, Competition, Motion, Social_event, Killing, Conquering. Please detect the type of events the given sentence contains and extract the trigger word from it. We define the format of the result as: "event_type1: trigger_word1, trigger_word2, ...; event_type2: trigger_word1, trigger_word2, ...; ..." Output: \n Instruction Variation 2: Here is a sentence: <sentence>\n---\nIn our event detection task, we specify a set of event types: Catastrophe, Attack, Hostile_encounter, Causation, Process_start, Competition, Motion, Social_event, Killing, Conquering. Your goal is to analyze the given sentence and identify the types of events included in the sentence from the predefined set. Extract the trigger words related to each included event types from the sentence. Format the output as shown: "event_type1: trigger_word1, trigger_word2, ...; event_type2: trigger_word1, trigger_word2, ...; ..." Output: \n Original Instruction: We define the event types set: Catastrophe, Attack, Hostile_encounter, Causation, Process_start, Competition, Motion, Social_event, ES-SDE Killing, Conquering. Given a sentence, please detect all the type of events in the predefined set from it. For the types this sentence contains, please extract the trigger words from it, and for the types it does not contain, return the trigger words as NONE. Please generate the result in the following format: "event_type1: trigger_word1, trigger_word2, ...\nevent_type2: trigger_word1, trigger_word2, ...\n..." The sentence is: <sentence> Output: \n

Instruction Variation 1:

We have the following event types: Catastrophe, Attack, Hostile_encounter, Causation, Process_start, Competition, Motion, Social_event, Killing, Conquering. For a sentence, please detect all the type of events in the predefined set from it. For the types this sentence contains, please extract the trigger words from it, and for the types it does not contain, return the trigger words as NONE. We define the format of the result as: "event_type1: trigger_word1, trigger_word2, ...\nevent_type2: trigger_word1, trigger_word2, ...\nevent_type2: trigger_word1, trigger_word2, ...\nevent_type3: trigger_word1, trigger_word2, ...\nevent_type3: trigger_word1, trigger_word2, ...\nevent_type3: trigger_word3, trigger_word2, ...\nevent_type3: trigger_word3, trigger_word3, trigger_word3, ...\nevent_type3: trigger_word3, ...\nevent_type3: trigger_word3, ...\nevent_type3: trigger_word3, trigger_word3, ...\nevent_type3: trigger_word3, ...\nevent_type3: trigger_word3, ...\nevent_type3: trigger_word3, trigger_word3, trigger_word3, ...\nevent_type3: trigger_word3, ...\nevent_type3: trigger_word3, trigger_word3, ...\nevent_type3: trigger_word3, trigger_word3, trigger_word3, trigger_word3, trigger_word3, ...\nevent_type3: trigger_word3, trigger_word

Instruction Variation 2:

In our event detection task, we specify a set of event types: Catastrophe, Attack, Hostile_encounter, Causation, Process_start, Competition, Motion, Social_event, Killing, Conquering. Your goal is to analyze a given sentence and identify each event types from the predefined set. Extract the trigger words related to each event type from the sentence. If the sentence does not contain certain event types, please indicate NONE for those types. Format the output as shown: "event_type1: trigger_word1, trigger_word2, ...\n...". Here is the sentence: <sentence> Output: \n

Figure 12: Variations of Instructions on different strategies.(taking MAVEN as an example)