Ring-a-Pose: A Ring for Continuous Hand Pose Tracking

TIANHONG CATHERINE YU, Cornell University, USA
GUILIN HU, Cornell University, USA
RUIDONG ZHANG, Cornell University, USA
HYUNCHUL LIM, Cornell University, USA
SAIF MAHMUD, Cornell University, USA
CHI-JUNG LEE, Cornell University, USA
KE LI, Cornell University, USA
DEVANSH AGARWAL, Cornell University, USA
SHUYANG NIE, Cornell University, USA
JINSEOK OH, Cornell University, USA
FRANÇOIS GUIMBRETIÈRE, Cornell University, USA
CHENG ZHANG, Cornell University, USA



Fig. 1. Ring-a-Pose is an untethered ring that tracks hand poses continuously. With active acoustic sensing, we analyze the reflection strengths at different distances from the ring to reconstruct hand poses. (a) shows an example reflection profile. (b) shows examples of Ring-a-Pose's real-time inferences at different wrist and forearm orientations.

We present Ring-a-Pose, a single untethered ring that tracks continuous 3D hand poses. Located in the center of the hand, the ring emits an inaudible acoustic signal that each hand pose reflects differently. Ring-a-Pose imposes minimal obtrusions on the hand, unlike multi-ring or glove systems. It is not affected by the choice of clothing that may cover wrist-worn systems. In a series of three user studies with a total of 30 participants, we evaluate Ring-a-Pose's performance on pose tracking and micro-finger gesture recognition. Without collecting any training data from a user, Ring-a-Pose tracks continuous hand poses with a joint error of 14.1mm. The joint error decreases to 10.3mm for fine-tuned user-dependent models. Ring-a-Pose recognizes 7-class micro-gestures with a 90.60% and 99.27% accuracy for user-independent and user-dependent models, respectively. Furthermore, the ring exhibits promising performance when worn on any finger. Ring-a-Pose enables the future of smart rings to track and recognize hand poses using relatively low-power acoustic sensing.

Permission to make digital or hard copies of all or part of this work for personal or classroom use is granted without fee provided that copies are not made or distributed for profit or commercial advantage and that copies bear this notice and the full citation on the first page. Copyrights for components of this work owned by others than ACM must be honored. Abstracting with credit is permitted. To copy otherwise, or republish, to post on servers or to redistribute to lists, requires prior specific permission and/or a fee. Request permissions from permissions@acm.org.

Conference acronym 'XX, June 03–05, 2018, Woodstock, NY © 2024 ACM.
ACM ISBN 978-1-4503-XXXX-X/18/06
https://doi.org/XXXXXXXXXXXXXX

ACM Reference Format:

1 INTRODUCTION

The smart ring is a promising and rising wearable for everyday use [42]. However, due to the spatial constraint, the sensing capability of the ring has been limited: commodity rings only integrate miniaturized and low-power sensors (*e.g.*, heart rate sensors, IMUs). Despite being worn on the finger, the current smart ring, on its own, can not track hand poses continuously, which is crucial in understanding the user's actions and intentions (e.g., VR/AR interaction, human activity recognition). To address this problem, prior work has explored different sensing modalities to recognize hand/finger gestures on a ring [7, 17, 24, 41, 52, 60, 70–72], but multiple rings along with a wristband [77, 78], not desirable for everyday uses, are required to track full hand poses. This task is particularly difficult as hand joint movements have 21 degrees of freedom involving finger flexions/extensions and abductions/adductions [77]. The key challenge of tracking full-hand poses on a ring is to sense enough information on the pose and movement on each finger from a single ring-worn position, which is challenging to capture using traditional motion sensors like IMUs. In this paper, we seek to answer the research question of whether we can continuously track hand poses with just a single untethered ring.

To this end, we present Ring-a-Pose (Fig. 1), a single untethered ring that tracks full hand poses continuously. We are the first to explore embedding active acoustic sensing on a ring as a "SONAR" for continuous hand pose tracking. It only requires a microphone and a speaker embedded into the ring, which already (partially) exist in commodity smart rings (e.g., [42]). The speaker emits inaudible frequency-modulated continuous waves (FMCW) around the finger, which are reflected by the palm and fingers with unique patterns. The microphone on the same ring receives the reflected sound waves and transmits the signals to a nearby computing device (e.g., smartphones or computers) for processing using a Bluetooth Low Energy (BLE) module. Then, a lightweight customized data processing and deep-learning pipeline (as shown in Fig. 1) processes the acoustic data to estimate the relative (to the wrist) positions of 20 finger joints in 3D or recognize the micro finger gestures. Ring-a-Pose is low-cost (~US\$30) with a low profile, comparable with that of commercial smart rings [42]. Furthermore, the battery consumption is relatively low power (148.0 mW) with the possibility of further optimization.

To thoroughly evaluate the performance of Ring-a-Pose, we conducted three studies. In the first study with 10 participants, we compared the performance when the ring was worn on different fingers. The results showed that Ring-a-Pose can track the hand poses well on any worn finger, which was underexplored in prior ring-based sensing systems [58]. In the second study with 12 participants, we showed that Ring-a-Pose achieves a mean per-joint position error (MPJPE) of 14.1 mm and 10.3 mm in user-independent and user-dependent evaluations, respectively. In the third user study with 10 participants, Ring-a-Pose was able to recognize 7 micro-finger gestures with accuracies of 90.60% and 99.27% in user-independent and user-dependent evaluation respectively.

Unlike most data-driven hand pose tracking systems that have significant performance degradation when the sensor is remounted, Ring-a-Pose is independent of wearing sessions. Additionally, Ring-a-Pose exhibits exciting performance even when used out-of-the-box, i.e. no calibration data from the new user, further highlighting the practicality of ring-based hand pose tracking systems. In summary, the main contributions of this paper are:

- To the best of our knowledge, Ring-a-Pose is the first single-ring system to demonstrate continuous hand pose tracking.
- We validated that the ring effectively tracks the hand pose when worn on any finger with 10 participants.
- We evaluated Ring-a-Pose's performance in continuous hand pose tracking and micro-finger gesture recognition with user studies.

 We further discuss the opportunities and challenges of integrating Ring-a-Pose to the future commodity ring platforms.

2 RELATED WORK

Motivated by attractive applications of hand pose tracking in natural interaction, rehabilitation, immersive AR/VR experiences, sign language translation, etc., the computer vision community has explored various robust optical sensing approaches off-the-body: multi-camera systems [59], monocular RGB cameras [36, 73], and depth cameras [45, 56]. However, sensor instrumentation in the environment lacks portability and the occlusion issue limits the users' movements. Thus, there is a need for reliable wearable approaches that are portable and suffer less from occlusions from the environment. Here, we focus on reviewing wearable approaches that are pertinent to our contribution. In the rest of the section, we divide related works into three key areas: (1) hand pose sensing, the functionality of Ring-a-Pose, (2) acoustic sensing, the sensing technique of Ring-a-Pose, and (3) sensing rings, the form factor of Ring-a-Pose.

2.1 Hand Pose Sensing on Wearables

Mounting the sensor directly on the user allows mobile hand sensing. Cameras mounted on the heads are suitable for VR uses [1, 35], but are not practical for day-to-day uses. Wrist is a popular instrumentation site. Wrist-worn devices have low proximity to the hand and do not fully cover the hand like data gloves [10, 14] which are unrealistic to be worn at all times. Cameras mounted on the wrists [21, 66, 68] and other range-finding sensors [12, 22, 27, 52] can reconstruct hand poses or recognize hand gestures from limited viewpoints, but they require a clear line-of-sight from the wrist that cannot be covered by long-sleeve clothing. Other hand pose tracking sensing principles that do not suffer from sensor occlusion include impedance characteristics [26, 61] that do not generalize across users and electromyography (EMG) [32] with a bulky form factor. Our ring is not affected by clothing choices, generalizes well across users, and is low-profile.

Hand gesture recognition is an easier sensing task than hand pose tracking but is crucial to gestural controls. Prior systems of full-hand gesture recognition are implemented with impedance [76], wrist pressure [11], ultrasonic beamforming [22], capacitive sensing [55], etc. To enable more discrete and acceptable natural interactive contorl [20], micro-finger gesture recognition that requires fine-grained sensing is gaining traction [4, 15, 39, 50, 63, 71, 72]. In our work, we demonstrate that Ring-a-Pose effectively recognizes both full-hand gestures and micro-finger gestures.

2.2 Acoustic Sensing on Wearables

On-body acoustic sensing has emerged as a reliable approach for tracking contexts and movements due to its robustness to noise factors like lighting conditions and electric fields. The applications span hand gesture sensing [18, 22, 27, 72], motion tracking [5, 34, 62], pose tracking[33], activity recognition [67], food intake recognition [3], facial expression tracking [29, 30], teeth and tongue gesture recognition [53, 75], gaze Tracking[28], silent speech recognition [23, 51, 74, 75], etc.

The most recent work, EchoWrist [27] is the closest to our system. It used two pairs of microphones and speakers on a wristband to track hand poses and recognize hand-object interactions. For the similar sensing task, designing a sensing system for a ring exhibits much greater challenges than for a wristband as the ring has a smaller physical space. For example, a ring can not afford two pairs of microphones and speakers due to spatial constraints and energy consumption considerations. Although both systems employ acoustic sensing, EchoWrist and Ring-a-Pose adapt different sensing principles to infer hand poses: EchoWrist infers hand poses and hand-object interaction from the contour shape around the wrist captured by acoustic sensors, while Ring-a-Pose infers hand poses and recognizes hand gestures from the acoustic reflection from the fingers directly. The

Table 1. A High-Level Overview of Hand Sensing Rings. Ring-a-Pose is the first to track continuous hand poses with just a single ring. In the labels, "UI" stands for user-independence and "UD" stands for user-dependence.

System	Tracking Output	Sensor	Power Consumption	# of Components	Un- tethered	UI	UD
ElectroRing, 2021 [25]	Discrete Tap	Electric Field	220mW	1 Ring	✓	×	✓
ThumbTrak, 2018 [52]	Discrete Gesture	Proximity	120mW	1 Ring	×	×	✓
FingerPing, 2018 [72]	Discrete Gesture	Active Acoustic	-	1 Ring, Wristband	×	×	✓
Boldu et al., 2018 [4]	Discrete Gesture	Capacitive	475mW	1 Ring, Wristband	✓	✓	✓
CyclopsRing, 2015 [7]	Discrete Gesture	Camera	-	1 Ring	×	✓	✓
EFRing, 2022 [9]	Discrete Gesture 1D Continuous	Electric Field	-	1 Ring	×	✓	✓
Z-Ring, 2023 [60]	Discrete Gesture 2D Continuous	Bio-Impedance	2.4W	1 Ring, Wristband	×	✓	✓
Zhou et al., 2023 [78]	Continuous Pose	IMU and PPG	44mW/ring	2-5 Rings, Wristband	✓	✓	✓
ssLOTR, 2022 [77]	Continuous Pose	IMU	198mW	2-5 Rings, Wristband	✓	√	√
Ring-a-Pose	Continuous Pose	Active Acoustic	148mW	1 Ring	✓	✓	✓

ring benefits from its unique worn location. Long-sleeved clothing easily covers the wristband but not the ring The ring's closer proximity to the fingers allows stronger acoustic reflections from the fingers and enables (a) fine-grained tracking like micro-finger gestures, which is hard to capture information from the wristband[27] and (b) similar tracking performance with only half the number of the speaker and the microphone. Last, unlike EchoWrist, Ring-a-Pose does not necessitate returning to a neutral hand pose between transitioning between poses (further detailed in Sec. 8.1.1). We are the first to explore active acoustic sensing on the form factor of a ring to enable accurate continuous hand pose tracking and micro-finger gesture recognition.

2.3 Sensing Rings

Commodity smart rings today specialize in fitness & wellness [42, 46] and contactless payment [47], missing the hand-related interaction space unveiled uniquely by the ring form factor. Researchers tried to fill the gap with IMUs [13, 57, 77], proximity sensors [52], electric field sensing [9, 54, 60], capacitive sensing [4, 25], electromagnetic sensing [43], infrared sensor [41], minature cameras [7, 37], acoustic signals [17, 69], etc. Sensing rings applications span text input [16, 40, 54], health sensing [44, 78], authentication [49, 60], and gestural inputs [7, 8, 43, 58, 79]. Vatavu and Bilius [58] reviewed hand gesture inputs with rings, ring-like, and ringready devices. Ring-a-Pose falls in the "rings" category: finger-worn device with a ring form factor. In past literature, only multi-ring systems [77, 78] can track hand pose continuously. ssLLOR [77] tracks hand poses with a wristband and 2-5 rings, each embedded with an IMU unit. As shown in Table 1, Ring-a-Pose presents the first untethered ring that tracks 20 DoF hand poses with just a single ring, extending practical everyday smart ring capabilities. Note the sensing principle is not the only factor determining energy consumption. Other factors like microcontroller and communication method choices make the direct comparison unfair, but we include the overall power signature to better situate our relatively low-power system. One benefit of our active acoustic sensing approach is that the ring senses all finger movements well (unlike IMUs), no matter which finger the ring is instrumented on. Thumb-In-Motion [4] employs capacitive sensing on an index finger ring to sense thumb-to-index micro gestures. Ring-a-Pose recognizes thumb-to-index micro gestures with the ring on the middle finger and demonstrates the system's potential to detect fine-grain movements even when the moving fingers are not instrumented. Furthermore, it is important to acknowledge that the ring has a limited space for electronics (especially the battery), which makes it challenging to prototype an untethered device.

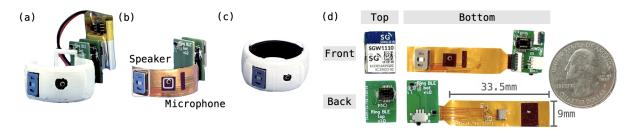


Fig. 2. (a) The untethered Ring-a-Pose prototype used in the user studies. (b) The Ring-a-Pose prototype electronics without the case. (c) A physical mockup of future Ring-a-Pose. We replaced the battery with an arc battery and removed the MCU. (d) Details of Ring-a-Pose's PCBs.

3 IMPLEMENTATION: THE RING PROTOTYPE

The sensing ring, a novel form factor for continuous hand pose tracking, places the sensors on the finger, inside the hand. This affords unique opportunities to simplify the hand reconstruction task: maintaining great visibility of the hand and consistency between the orientations of the wrist and the sensor. Wearable active acoustic sensing has been shown as a promising low-power sensing technique to track fine-grained body postures [27, 29, 30, 38, 75]. They are low-power compared with vision-based systems. In this work, we adopt the active acoustic sensing technique for the ring, detailed in Sec. 4. Ring-a-Pose's implementation consists of a physical ring prototype and a software stack that processes the inaudible acoustic signals captured by the ring for hand pose tracking and gesture recognition.

3.1 Design Objective

Our design aims to preserve the slim and miniaturized form factor of a ring for comfortable prolonged wear while achieving promising sensing performance. The complex sensing task that predicts 3D coordinates of 20 hand joints requires information about the thumb and all other 4 fingers. Thus, working with the space constraint, we experiment with only one speaker and one microphone instead of multiple speakers and microphones [22, 27, 30, 75]. We believe that the nature of acoustic signal propagation enables us to capture the shape and movements of fingers through intricate sound wave reflections. Furthermore, to minimize the width of the ring, the speaker and microphone are placed side by side horizontally, instead of vertically.

3.2 Form Factor Design

We started the prototype process with rigid PCB islands but we moved to the flexible printed circuit board (FPCB) for a slimmer ring body and a better fit to the ring curvature. The speaker and the microphone should be as close to each other as possible for accurate round-trip propagation time [64], but due to the ring curvature and thickness of the components, they are placed 5.4mm away from each other. Our ring has a width of 11 mm. The ring body's thickest part, containing the speaker and microphone, is 3.58 mm thick, and the rest is 2 mm thick, comparable with that of the commercial Oura Ring [42]. The ring is also lightweight, weighing 4.3 grams including the battery (1.8g). Finally, to fit the finger sizes of all user study participants, we opted for a 3/4 circle ring and used yarn to adjust the ring size with a sliding knot.

3.3 Hardware

The ring includes (a) a ring body, a customized FPCB enclosed in a 3D-printed PLA case, and (b) a customized capturing and processing PCB. Fig. 2(b) shows the assembled hardware. The top PCB (left in Fig. 2(d)) houses the SGW1110 module, featuring the nRF52840 microcontroller unit (MCU). The low-power MCU implements

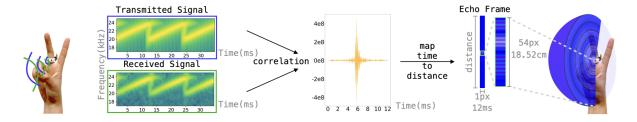


Fig. 3. Echo Frame Calculation. The cross-correlation (orange line) between the transmitted FMCW signal (blue) and the received signal (green) is mapped from the time domain to the distance domain as an echo profile. Ring-a-Pose crops 54 pixels, equivalent to 18.52cm, of the echo frame to analyze hand poses. The black lines in the 3D visualization overlayed on the hand denote a 3cm distance increment. The color of each sphere denotes the summation of reflection strengths from that radius.

Bluetooth 5 and provides Bluetooth Low Energy (BLE) functions with a built-in PCB-mounted antenna. The bottom PCB, right in Fig. 2(d), contains an audio amplifier (MAX98357A), a voltage regulator (TPS62743) that provides a constant 3.3V source, a switch that turns ON/OFF the ring, a Flexible Printed Circuit (FPC) connector that connects to the ring body, and a battery connector. The ring body FPCB features a speaker (USound UT-P2019) and a microphone (TDK ICS-43434). The total cost of the prototype is about US\$30 and could be decreased when mass manufactured. With the 3.7V 70mAh Lipo Battery, we measured (using a CurrentRanger) the energy consumption of the ring to be 148.0 mW. The energy consumption breaks down into the MCU consuming 24.0 mW, the speaker and the microphone consuming 120.0 mW, and the BLE transmission consuming 4.0 mW on average. We will further discuss the energy consumption in Sec. 10. Similar to [30], the speaker emits FMCW signals (detailed in Sec. 4.1.1) in the range of 20-24KHz, outside of the commonly stated range of human hearing. The 16-bit sampled signals are transmitted to a nearby device (smartphone or computer) using BLE UART communication at 800 Kbps.

4 SENSING PRINCIPLE

We use active acoustic sensing as the sensing principle for the ring to track continuous hand poses. The ring emits inaudible sound waves, which are then reflected and refracted by the surrounding fingers and the palm. As a result, the sound waves are received by the microphone with unique patterns. As shown in Fig. 4, different hand geometries yield distinct reflected signals which we later process to reconstruct hand poses. For the rest of the section, we briefly cover how we calculate our deep learning model inputs: echo frames and echo profile (please refer to Wang et al. [64] and Li et al. [30] for more detailed explanations) and how Ring-a-Pose utilizes echo profiles.

4.1 Echo Profile Calculation

The echo profiles (bottom 2 rows in Fig. 4) are made up of 1-pixel wide echo frames (Fig.3) stacked along the time axis. The original echo profile captures the absolute hand geometries, and the differential echo profile captures the hand geometry movements.

4.1.1 Echo Frame Calculation. As shown in Fig.3, the ring's speaker emits a Frequency-Modulated Continuous-Wave (FMCW) signal. By applying cross-correlation [64] between the transmitted and band-pass filtered (20-24KHz, the same as emitted signals) received signals (orange line in Fig.3), we acquire the strengths of the signals at different return/reflection times. The value of the pixel represents the strength of correlation. The strongest correlation (near 6ms in the correlation graph) at the timestamp t_0 denotes the direct path between the speaker

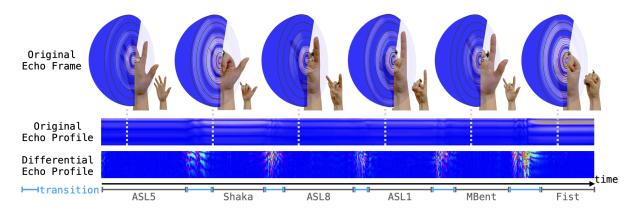


Fig. 4. Original and Differential Echo Profile for a sequence of Hand Poses. The black lines in the 3D echo frames visualization overlayed on the hand denote a 3cm distance increment. The color of each sphere denotes the summation of reflection strengths from the travel path lengths of the radius of the sphere.

and the microphone. The delay from t_0 , τ is equivalent to $f_s\tau$ pixels in the echo frame, where $f_s=50 \text{KHz}$ is the sampling rate. Meanwhile, $\tau=\frac{2d}{c}$, where d is the distance between the ring and the reflected object, i.e. the hand, and c is the speed of sound, 343m/s. Thus with the C-FMCW method [64] (differs in range resolution from conventional FMCW), a single pixel is equivalent to $\frac{c}{2f_s}=\frac{343m/s}{2\times50 \text{KHz}}=3.43 \text{mm}$ in distance along the y axis and 12ms in time along the x axis. The hand is small compared to the theoretical sensing range of C-FMCW (3.43mm/pixel × 600 pixels = 2.06m). To remove reflections from the environment and focus on sensing the hand, we only use 54 pixels starting from t_0 , equivalent to 18.52cm, large enough to cover full-hand movements.

4.1.2 Original & Differential Echo Profile Calculation. When we stack echo frames along the time (x-axis), we acquire continuous reflection strengths at different distances. The stacked echo frames the original echo profile is called the original echo profile, as shown in Fig. 4 middle row. To capture the changes between echo frames, we calculate the differential echo profile by subtracting the previous echo frame from the current echo frame. The bottom row in Fig. 4 shows a high-pass filtered differential echo profile for visualization purposes.

4.2 Echo Profiles for Ring-a-Pose

Similar sensing approaches have been used for tracking facial movements from earables [30] and hand poses from a wristband [27], but additional challenges surface when adapting the technique to hand pose tracking with a ring: (1) the limited physical space allows fewer electronics, reducing the amount of sensed information; and (2) the moving fingers can partially block the sensors, occluding the line-of-sight. We experimented with different sizes of microphones and speakers to minimize the obstruction.

Though there are only two input arrays of information, they complement each other efficiently: the original echo profile encodes the positions of fingers related to poses, and the differential echo profile encodes the movement of hand geometry (between poses). Every finger's position and its movements affect the original and differential echo profile, respectively. Together, they allow us to track 3D hand poses from a single point of instrumentation. With the omnidirectional speaker, we can abstract the echo frame to be half spheres of various radii centered at the ring (Fig. 4). The color of the sphere denotes the total strength of reflection from the travel path lengths of the radius of the sphere. Note, that the echo frame only contains reflection strengths information from different distances, not exact points. In figure 4, we see that for the "ASL5" pose, the flat hand yields little

reflection beyond the inner spheres. "ASL8" and "MBent" are two similar hand poses that only vary in the pose of the thumb, so they share echo frames that are visually similar but distinct to the deep learning model.

Line of sight sensors, that require a clear line between the sensor and the observed object, face the common sensor occlusion issue. Though our active acoustic sensing approach shares the obstacle, we found that the ring affords unique placement that turns hand geometrical occlusions (where fingers fully or partially block the ring) into useful and repeatable information. "Shaka" and "Fist" are two hand poses where the ring is mostly blocked, so they both have very strong reflections. However, interestingly, the slight differences in the thumb and pinky finger positions lead to echo frame differences: "Fist" has stronger reflections than "Shaka". Later in the evaluation, we investigate the effect of sensor occlusion quantitatively.

Different from many prior data-driven hand pose tracking systems[12, 21, 26], one notable strength of our system is that our sensing system is relatively independent of the user (detailed results shown in Sec. 8.3.1), because our sensing systems rely on the multipath echos reflected by the hands, which are largely determined by the anatomical structure of hands. Because human hands are similar anatomically with minor variations in size and shape, they lead to similar echo profiles for the same hand pose across users.

5 IMPLEMENTATION: DEEP LEARNING PIPELINE

As described above, echo profiles encode temporal (x-axis) and spatial (y-axis) information of reflection & diffraction strengths. With the calculated echo profiles as inputs, our deep learning pipeline predicts the hand pose/gesture with data augmentation techniques.

5.1 Labels for Training/Testing Hand Poses: Ground Truth Acquisition & Normalization

To capture ground truth for training and evaluation, we use MediaPipe Hands [73] that acquire the 3-dimensional (3D) coordinates of 21 key points, shown in Fig. 9. We subtract the wrist key point from the other 20 key points to acquire the relative ground truth joint position with respect to the wrist. MediaPipe Hands is also used as the ground truth method in [12, 26] to infer 3D coordinates based on RGB images. We notice the depth prediction of MediaPipe is not precise, but it is consistent under the same lighting conditions. Compared with a depth camera-based ground truth acquisition method, like Leap Motion [56], MediaPipe tracks occluded joints better.

To account for hand position and orientation differences across sessions and participants, we normalize the hand orientation. For each detected hand pose, we find the plane defined by vectors (a) starting from the wrist (joint 0 in Fig. 9) and ending at the index finger metacarpophalangeal (MCP) joint (joint 5 in Fig. 9), and (b) starting from the wrist (joint 0 in Fig. 9) and ending at the little finger MCP joint (joint 17 in Fig. 9). We then re-align the hand by rotating the palm plane to that of a reference image. Furthermore, to ensure the same hand size for the same participant, we normalize the hand size based on the physical length measured between the wrist (joint 0 in Fig. 9) and ending at the little finger MCP joint (joint 17 in Fig. 9).

The camera (built-in of Apple Macbook Air 2022) we use with MediaPipe samples at 30 fps, and our ring samples at 83 fps, a much higher frequency. We synchronize the ground truth with our sensor signals based on timestamps. To minimize real-time inference lagging, we pick the last sensor reading's corresponding hand coordinates as the ground truth for the echo profile window.

5.2 Model Framework

The trained deep learning model takes echo profiles as input and outputs either 3D hand joint coordinates or classification labels, depending on the sensing task. The regression and classification models share similar architectures. We present detailed comparison results of different algorithms in the Sec. 10.2.

Input: The differential echo profile (capturing hand movements) and original echo profile (capturing static hand poses) are stacked as 2-channel input. The dimensions of the inputs are $[2 \times 54 \times 100]$ and $[2 \times 54 \times 160]$,

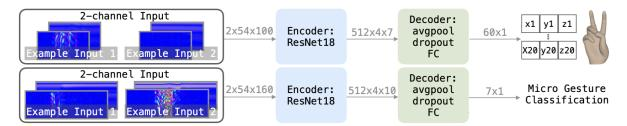


Fig. 5. Encoder-decoder Architecture for Hand Pose Tracking and Gesture Classification. Example visualized inputs have the differential echo profile channel in the front and the original echo profile channel in the back.

equivalent to a 1.2-second (100 pixels) window and a 1.92-second (160 pixels) window for the regression and classification models, respectively. Note, for the hand pose tracking study data collection, each pose lasts 2 seconds, so some input instances capture the transition between poses (pose tracking example 1 in Fig. 5), while other inputs capture static poses without movements (pose tracking example 2 in Fig. 5). Thus, the pose tracking model learns both the static poses and dynamic transitions. For hand gesture classification data collection, each gesture is performed within a 2-second window, slightly longer than the training instance. Every collected gesture has its own unique input instance. The input echo profiles are normalized per channel to account for inconsistent magnitudes.

Encoder-Decoder Architecture: We adopt ResNet18 [19] as the encoder backbone that outputs a feature vector of size $[512 \times 4 \times 10]$. The decoder consists of an average pooling layer (pool size=[1, 1]), a dropout layer (p = 0.8), and a fully connected layer. The final fully connected layer either outputs 20 joints x 3 coordinates = 60 coordinates for the hand pose tracking model, or outputs the predicted label for gesture classification models.

5.3 Training Scheme

Our models are implemented in PyTorch and trained on an NVIDIA GeForce RTX 2080 Ti.

Hand Pose Tracking Model. We use the Adam Optimizer with a learning rate scheduler starting at 0.002. We train the regression model to predict the 20×3 hand joint coordinates using the mean-square error (MSE) loss. We train the user-independent model with 10 epochs and a batch size of 256. We fine-tune the model with another 15 epochs and a batch size of 32.

Gesture Classification Model. We use the Adam Optimizer with a learning rate scheduler starting at 0.0002. We train the classification model to predict the gesture label using the cross entropy loss. The batch size is 32. We train the user-independent model with 120 epochs and fine-tune the model with another 120 epochs.

5.4 Data Augmentation

To improve the model's robustness against worn locations, ring orientations, and hand dimension variations, we apply the following in-place data augmentation techniques:

- Randomness: Applied in both pose tracking and classification models, random [-5%, 5%] increases at 80% chance in each pixel of the echo profile that introduces noise to hand geometry.
- Vertical Shift: Applied in both pose tracking and classification models, vertical shifts account for the
 different ring positions relative to the hand. All input echo profiles are randomly vertically shifted by ±3
 pixels, equivalent to ±10.02mm.

Horizontal Shift: Applied only in the classification models, horizontal shifts account for inconsistent reaction times that the participants take to start performing the gesture when requested. The input echo profiles are randomly horizontally shifted by [−13%, 13%] pixels at 80% chance, equivalent to ±0.15s. Horizontal shifts are not needed for hand pose tracking because the movements are continuous.

6 EVALUATION OVERVIEW

To extensively evaluate Ring-a-Pose's continuous hand pose tracking and recognition performance, we conducted three user studies approved by the Institutional Review Board (IRB): (1) **the comparison on the performance of different worn fingers**, detailed in Sec. 7, (2) **continuous hand pose tracking**, detailed in Sec. 8, and (3) **micro gesture recognition**, detailed in Sec. 9.

The first user study aims to assess the **impacts of worn finger choice** on tracking performance. Because the deep learning models are finger-dependent, we selected a finger, the middle finger, for in-depth evaluation. The sensing tasks were separately evaluated to avoid uncomfortably long studies for the participants and each study had a US\$15 or US\$20 compensation, depending on the study lengths. The goals of the latter two studies are to assess:

- Ring-a-Pose's stability within a participant so that as the user removes the ring and puts it back on, no
 additional training data is needed: We address this by asking the participant to remount the ring before
 each session:
- Ring-a-Pose's generalizability across participants with different hand shapes and hand movement
 patterns so that no or little training data is needed from a new participant: we address this by evaluating
 user-independent and fine-tuned models performance; and
- Ring-a-Pose's robustness to noise factors for real-world uses: we address this by testing scenarios with various wrist & forearm orientations, sounds, and movements.

At the end of each study, the participant completed a survey inquiring about their age, height, weight, and experience with the ring. The researcher also measured the length and size of their fingers. In total, we conducted a series of 3 studies with a total of 30 different participants (14 self-identified as male, 16 female, mean age=23.1, std age=3.5), including a variety of hand dimensions, detailed in Table 2. Two of the third study participants participated in the first and second studies, respectively. Note the hand length is the measurement between the tip of the middle finger and the center of the wrist.

	Middle Finger Ring Size	Hand Length (cm)	Height (cm)	Weight (kg)
mean	6.2	17.9	169.7	62.0
std	1.4	2.1	9.5	10.4
max	10.0	22.0	189.0	93.0
min	4.0	14.0	153.0	44.0

Table 2. Statistical details of participants' hand dimensions.

Overall, across all 3 studies, the participants felt comfortable with wearing the ring (Median=4 on the 5-point Likert scale; 1=very uncomfortable, 5=very comfortable). 46% of the participants could hear the sounds when they performed the gestures, mostly when the hand was near the fist pose, but the sound did not bother them: Median = 4 on the 5-point Likert scale (1=very uncomfortable, 5=very comfortable).

7 USER STUDY 1: WORN FINGER COMPARISON

As an accessory, a ring can be worn on different fingers based on aesthetic preferences and/or to indicate marital status. Thus, when designing a sensing ring for wide adoption, it is crucial to investigate the performance of the

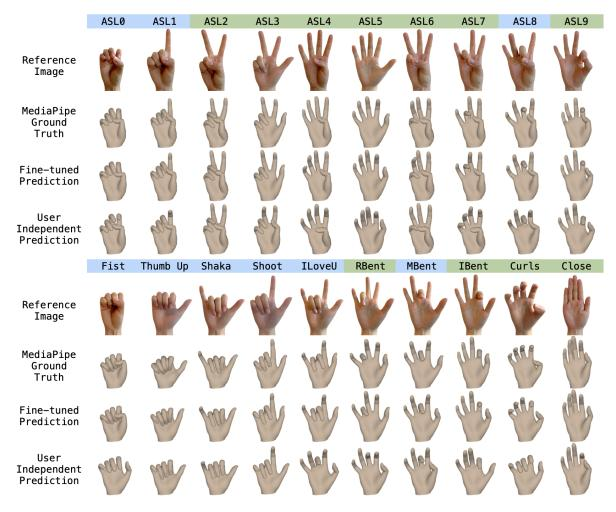


Fig. 6. The twenty terminal hand poses evaluated in our hand pose tracking study. Poses are labeled blue or green based on whether the hand geometries occlude the sensor when the ring is worn on the middle finger. The four rows show (1) reference images displayed during the user study, (2) example MediaPipe ground truths of a participant, visualized using MANO [48], (3) example predictions using the fine-tuned model, and (4) example predictions using the user-independent model. (3) and (4) share the same timestamps as (2).

ring sensing system on various worn fingers. It's worth noting that the majority of previous single-ring sensing systems only tested the system on one finger [58]. To evaluate Ring-a-Pose's performance on all possible worn fingers, we conducted a user study with 10 participants, where we investigated Ring-a-Pose's user-independent and fine-tuned user-dependent tracking performance on each finger.

7.1 Pose Set

Because we tested all five fingers on each participant, to ensure a comfortable study duration, we limited to a small pose set. We selected (a) 4 isolated individual finger movements: "ASL4" (equivalent to bending the thumb),

"RBent", "MBent", and "IBent" in Fig. 6; and (b) 5 compound finger movements: odd ASL digits between 0 and 9. Between each 2 poses, the hand returns to a neutral position ("ASL5").

7.2 Procedure

7.2.1 Study setup. We conducted a user study with 10 participants. The user study was conducted in an experimental room on a university campus. At the beginning of the study, one researcher explained the study task and the user interface, which was displayed on a laptop monitor placed on the desk. Participants sat in desk chairs during the study with their elbows on the table to ensure that the camera could capture their hands for ground-truth purposes.

A smartphone (Xiaomi Redmi Note 10 Pro) was used to receive and save BLE-transmitted acoustic data from the ring. Participants were instructed to independently wear the ring on their right middle finger before each session, following the experimenter's guidance for alignment. Ground truth data for hand pose was collected using the built-in laptop camera (Apple Macbook Air, 2022) positioned about 55 cm away from the hand on the table and powered by MediaPipe. The experimenter adjusted the camera angle to ensure that the palms stayed parallel to the camera for reliable ground truths. The study lasted about 90 minutes.

7.2.2 Data Collection Sessions. Each participant underwent 21 sessions: 1 practice session followed by 4 sessions for each finger in a randomized order (1 practice + 4 sessions * 5 fingers = 21 sessions). Participants were instructed to independently wear the ring on the selected finger before each session, following the experimenter's guidance for alignment: centering the inner edge of the speaker with respect to the selected finger. Within each session (2.7min), each pose is performed 9 times in a randomized order: $9 \times 9 = 81$ terminal poses. A reference pose image was displayed on the monitor for 2 seconds for each pose as the visual stimuli. Within 2 seconds, the participant's hand leaves the neutral ("ASL5") position to the referenced pose and returns to the neutral position. For each finger, we collect 4 sessions \times 2.7 min = 10.8 min of data containing 4 sessions \times 81 terminal poses = 324 terminal pose instances.

7.3 Results

Evaluation Metrics. We adopt the mean per-joint position error MPJPE to be our quantitative evaluation metric: the mean Euclidean distance errors of all 20 relative (to the wrist) joint positions. Note, MPJPE measures distance errors so it depends on the hand size. For example, in the case where the ground truth is an open palm and the prediction is a closed fist, a larger hand has a larger MPJPE than that of a smaller hand. An alternative evaluation metric is the mean angular error, invariant to the hand size, but due to MediaPipe Hands' unreliable depth predictions, we chose MPJPE. To account for MPJPE's dependency on the hand size in the user-independent models, we normalize the predicted hand with the participant's physical hand size: a single measurement made from the wrist (joint 0 in Fig. 9) to the little finger MCP joint (joint 17 in Fig. 9). In real-world uses, it is an additional step a new user needs to do when receiving the device. For fine-tuned user-dependent models, such information is no longer needed as the model easily and quickly learns the hand dimension as shown in the convergence of MPJPE with only 2.67 min of data in Fig. 8(c).

We compare Ring-a-Pose's performance on each finger with user-independent models and the fine-tuned user-dependent models. For each finger, to evaluate the user-independent performance, we use the leave-one-participant-out (LOPO) cross-validation (97.2min of training data from other participants); and to evaluate the fine-tuned user-dependent performance, we fine-tune the user-independent model with data from the first three sessions (8.1min of fine-tuning data) and test on the last session. In addition to the MPJPE of the entire hand, we

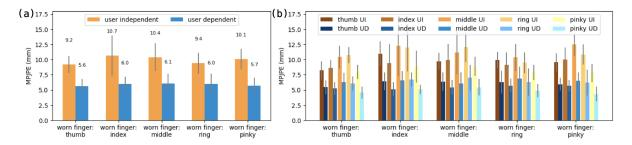


Fig. 7. Worn Finger Comparison Study Results. (a) Ring-a-Pose's tracking performance when worn on different fingers. (b) Tracking performance breakdown on each tracked finger when worn on different fingers. The legend denotes the tracked finger and model type. For example, "thumb UI" and "thumb UD" are the user-independent and the user-dependent tracking errors on the thumb, respectively. Error bars in this figure represent the standard deviation.

further break down the results into the MPJPEs of each finger to analyze whether the worn finger affects the tracking accuracies of individual fingers.

Ring-a-Pose has similar performances when worn on all five fingers. The results are detailed in Fig. 7(a). For user-independent models, the results range from 9.2mm (thumb) to 10.7mm (index finger). For user-dependent models, the results range from 5.6mm (thumb) to 6.1 mm (middle finger). We further break down the individual tracked finger's performance, shown in Fig. 7(b): the worn finger generally tracks itself better than other fingers do. The multivariate analysis of variance (MANOVA) with model type and worn fingers as independent variables and individual tracked finger errors as dependent variables showed that the worn finger has a significant effect (p=0.008<0.05) on individual tracked finger errors. We then follow up the MANOVA test with individual ANOVA tests for each tracked finger, we find the thumb (p=0.001<0.05), ring finger (p=0.020<0.05), and the pinky finger (p=0.015<0.05) depend on the worn finger, and the other tracked fingers do not. But in most practical cases, we track the hand as a whole. A two-way repeated ANOVA test on model types and worn fingers showed that the worn finger factor is not statistically significant (p = 0.08).

In summary, while Ring-a-Pose has comparable performance across all worn fingers for full-hand tracking, it tracks individual fingers differently based on the worn finger.

7.4 Discussion

The result implies that for a general-purpose hand-pose tracking solution, the worn finger location does not matter: unlike most prior works [58], users are free to choose which finger to wear the ring based on their own preferences without performance limitation. However, if the application demands higher tracking accuracies on certain fingers (e.g., thumb and index finger for pinch detections), the worn finger location can alter the performance.

8 USER STUDY 2: CONTINUOUS HAND POSE TRACKING

In this section, we detail the procedures and findings from the continuous hand pose tracking study.

8.1 Pose Set

To capture a wide range of hand poses and movements, we select a set of 20 terminal poses, shown in Fig. 6. Informed by prior works [12, 21, 26, 68], our pose set includes all 10 American Sign Language (ASL) digits evaluated in Opisthenar[68] and all 11 poses evaluated in prior work [26].

8.1.1 Natural Transition between Poses. Just like our first user study, many prior works related to continuous hand pose tracking, such as those cited in [21, 31, 66], necessitate that participants revert to a neutral hand pose between transitioning to different poses. However, this requirement deviates from many real-world scenarios where individuals seamlessly move from one pose to another without returning to a neutral position.

Tracking poses continuously without the need to return to a neutral pose poses significantly greater challenges for data-driven pose-sensing systems. This is primarily because it exponentially increases the number of potential hand shapes and poses between two target poses, demanding a much larger volume of training data. To illustrate, if there are 20 target hand poses, there will be a total of $20 \times 19 = 380$ transition paths if individuals do not return to a neutral pose, in contrast to only 20 transition paths when returning to a neutral pose. Additionally, based on preliminary studies conducted by researchers, it was observed that including the neutral pose between two requested poses substantially reduces reconstruction complexity, resulting in a smaller set of transition paths, and cuts the mean per-joint position error (MPJPE) in half due to the significantly fewer unique transition pose paths.

To closely replicate the real-world process of performing hand poses and showcase the remarkable performance of our pose-tracking system, we deliberately opted for the more challenging task of instructing users to perform hand poses without reverting to the neutral pose.

8.1.2 The impact of Sensor Occlusion by Fingers. To investigate the impact of sensor occlusion by the fingers, we divide the pose set based on whether the ring, worn on the middle finger, is partially (e.g. "ASL8") or even fully (e.g. "Fist") occluded by the hand geometry: (a) NO-poses, no-occlusion poses colored in green, and (b) WO-poses, with-occlusion poses colored in blue in Fig. 6. Further, we purposely include terminal poses with similar occlusions (e.g. "Shaka" v.s. "Thumb Up" and "Shoot" v.s. "ILoveU") to probe Ring-a-Pose's performance with occlusions.

8.2 Study Procedure

- 8.2.1 Study setup. We recruited 12 participants on the university campus for this study. The study setup is similar to that in the first study, except all data are collected with the ring worn on the middle finger.
- 8.2.2 Data Collection Sessions. Each participant underwent 25 sessions, and within each session, they were tasked with performing three sets of gestures: 1) all 20 poses; 2) 11 No-poses; and 3) 9 WO-poses. The order of these terminal poses, within each set of poses, was randomized. Between two terminal poses, transition poses are also recorded for evaluation. To assist participants in performing the target poses, a reference pose image was displayed on the monitor for 2 seconds for each pose, accompanied by a progress bar as a visual stimulus. These 25 sessions can be categorized into three sections.
- 1) Practice Section (Sessions 1-2, 2.56 min each): The first two sessions were designed as practice sessions to help the participants get familiar with the target poses and the data collection interface. The data from practice sessions were not used in the evaluation.
- 2) Major Testing Section (Sessions 3-14, 2.56 min each): During the subsequent 12 sessions, the procedure closely mirrored that of the practice sessions. In each of these sessions, each participant performed $2\times(20+11+9)$ = 80 poses. In total, one participant performed $12\times2\times(20+11+9)$ = 960 terminal poses in the major testing section.
- 3) Robustness Testing Section (Sessions 15-25, 1.28 min each): In the robustness testing section, we sought to evaluate our system under 11 distinct conditions that could potentially affect its performance in real-world settings. Each session was specifically designed to assess one condition. Unlike the previous sessions, the participant only performs the three sets of gestures once per session, leading to $1\times(20+11+9) = 40$ terminal pose instances per session. These 11 sessions represent the following scenarios:
 - (1) Pose-Neutral-Pose: Between each prompted pose, the hand returns to a neutral position ("ASL5").

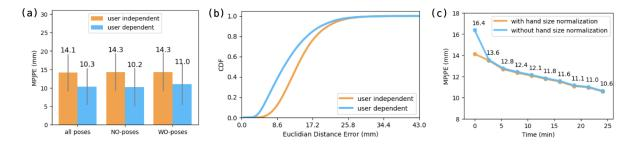


Fig. 8. User Inpendent and User-Dependent Fine-Tuned Hand Pose Tracking Results. (a): Ring-a-Pose's performs well on both poses that fully/partially occlude the sensor (WO-poses) and those that do not (NO-poses). (b): Overall Per-Joint Error distribution. (c): With more training data from a new user, the sensing performance increases. The model quickly learns the physical dimension of the hand in just 2.5 min. Error bars in this figure represent the standard deviation.

- (2) Uncontrolled Hand Movement: Participants moved their hands freely in front of the screen while performing the poses, as long as their hands stayed parallel and inside the camera view for ground truth acquisition.
- (3) Environmental Acoustic Noise (Music Playing): Participants played music of their choice using their phone's speaker at a volume they typically listen to music at.
- (4) Talking: Participants chose to talk either with the experimenter or monologue throughout the session.
- (5) Radial Deviation: Wrist stayed in the radial deviation orientation.
- (6) Ulnar Deviation: Wrist stayed in the ulnar deviation orientation.
- (7) Flexion: Wrist stayed in the flexion orientation.
- (8) Extension: Wrist stayed in the extension orientation.
- (9) Neutral: The forearm stayed in the neutral orientation.
- (10) Supination: The forearm stayed in the supination orientation.
- (11) Hand-Down: The right hand pointed downwards next to the participants' legs.

In the end, we collected 11 sessions \times 40 terminal poses per session = 440 terminal pose instances in this robustness testing section. Due to a hardware malfunction, 1 participant's data was damaged and this participant was invited to participate in the user study again. In total, we collected 531 mins of pose (each participant 44.25 min x 12 participants) containing 22080 (12 participants x (960+440) = 22080) terminal pose instances, which are saved to evaluate the performance as detailed in later sections.

8.3 Results

Using the data collected from the user study, we evaluate Ring-a-Pose's performance with (a) user-independent models simulating an out-of-the-box use case, (b) fine-tuned user-dependent models simulating providing some calibration data from the user, and (c) noise factors like wrist & forearm orientations, sounds, and movements simulating real-world uses. The evaluation metric is the same as the first study: mean per-joint position error MPJPE. For the noise factors, we first fit a linear mixed-effects model with the model type and the robustness testing condition as independent variables, and then we follow with a post-hoc Dunnett's test for comparisons with a control (i.e., the major testing condition). Note we do not evaluate within-session performance because Ring-a-Pose generalizes well with remounting. As we described earlier, each session during the data collection lasts about 2.67 and 1.33 minutes. The ring is remounted before each session.

8.3.1 User-Independent Performance. We use a leave-one-participant-out (LOPO) cross-validation to simulate when the new user does not provide any calibration data. For each participant, in addition to the data from the

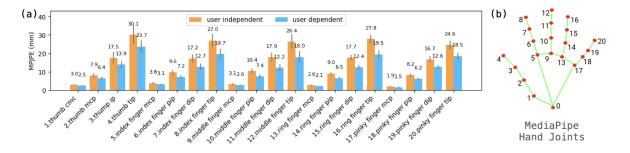


Fig. 9. Joint errors Breakdown. The label indices in (a) map to the mediapipe joint labels in (b) that show MediaPipe hand joint labels. Error bars in this figure represent the standard deviation.

other 11 participants (43.97 min x 11 = 8.06h), we also add data collected from 5 researchers (9.96h). In total, 18.02 hours of training data from 16 hands are used.

Overall, we achieved a mean MPJPE of 14.1 mm (SD=5 mm) across 12 participants. The impact of sensor occlusion is shown in Fig. 8(a). The error distribution of joint distance errors is shown as the orange line in Fig. 8(b). We further break down the result into individual joints as shown in orange bars in Fig. 9 (a). Not surprisingly, The joints that are further away from the wrist exhibit larger errors.

- 8.3.2 Fine-tuned User-Dependent Performance. Human hands vary in size, shape, and movement patterns across different people. Based on the user-independent models trained above, we fine-tune the models with different amounts of training data from the new participant. The additional training data were not seen in the base model. Additional training data from a new participant improves the tracking performance, as shown in Fig. 8(c). With 26.7 min of additional fine-tuning data, the overall MPJPE decreases to 10.3 mm, 3.8 mm smaller than the user-independent model. Example hand predictions are included in the 3rd rows of Fig. 6. In Fig. 8(b), the blue line shows the error distribution of joint distance errors. The blue bars in Fig. 9(b) show the per-joint improvement: the performance increases more for the joints that are further away from the wrist. As illustrated in Fig. 8(c), the quick MPJPE convergence between with and without normalization shows that the model quickly learns the physical hand dimension with just 2.67 min of data. Further, the slopes in Fig. 8(c) decreases as more data is added, but they do not yet flat out. This indicates that with more fine-tuning data, there is still room for improvement.
- 8.3.3 The impact of Sensor Occlusion by Fingers. As mentioned above, to investigate the impact of sensor occlusion by the fingers, we divide the pose sets NO-poses (No occlusion) and WO-poses (fully/partially occlude the sensor) based on whether the ring is partially or fully occluded by the hand geometry. Fig. 8(a) shows the tracking performance on the two pose sets. We performed a two-way repeated ANOVA test, with the model type and occlusion conditions as the independent variables, and did not find statistically significant effects (p=0.33) of the pose type on the tracking performance, and there were no interactions (p=0.27) between the user-independent/dependent models and NO-/WO-poses.
- 8.3.4 Robustness to Wrist & Forearm Orientations. A clear benefit of using the ring to track hand poses, compared with wrist-worn devices, is the minimized discrepancy between the hand orientation and the sensor orientation. The user-independent model is trained with both neutral wrist position data and all other wrist orientation data from other users. The user-dependent model is only fine-tuned with data collected in the neutral wrist orientation. We then test the models with data collected from sessions with the 6 extreme orientations as shown in Fig 10(b). The wrist orientation columns in Fig. 10(a) show that, except for supination (p=0.003<0.05 from the Dunnett's test), the user-independent model performs similarly across all orientations: 0.55mm decrease

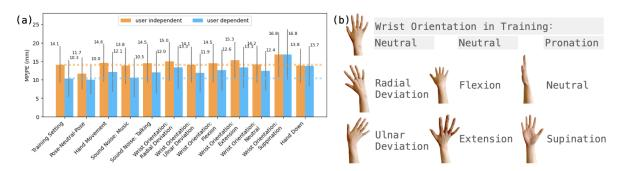


Fig. 10. Ring-a-Pose's Robustness to Noise Factors. (a) Using models trained with data collected in the same setting, the testing results on data collected in various settings show that Ring-a-Pose is robust to many noise factors. (b) Wrist Orientations. Error bars in this figure represent the standard deviation.

in performance without statistical significance (p-value range: 0.36-0.99). The user-dependent models have small decreases (mean=2.4 mm) in performance and all but the ulnar wrist orientation (p=0.10) have statistical significance (p-value range: 0.000-0.001). For the supination orientation, MPJPE has big increases for both the user-independent model and the fine-tuned models. During the user studies, this orientation was hard to perform to keep the palm parallel to the screen. In the detected ground truths, we also noticed many frames with visually incorrect hand poses. Thus, the increase in errors may not accurately depict our system's performance.

Furthermore, we tested the performance when the hand is down on the side of the body ("Hand Down" column in Fig. 10(a)), a more natural interaction site. The user-independent model performed similarly (p=0.97) to that in the training orientation, but the fine-tuned model (p<0.001) performance degraded to that of the user-independent model.

In summary, we conclude that the wrist&forearm orientations have little impact on the more generic user-independent model, but have a performance degradation for the fine-tuned model.

8.3.5 Robustness to Sounds. Because Ring-a-Pose leverages active acoustic sensing, it is necessary to evaluate the performance with environmental sounds. The two selected sound noise scenarios are visualized in the "Music" and "Talking" columns in Fig 10(a). With the participant's choice of music played at their preferred volume, we do not see performance degradation for both the user-independent (p=0.94) and -dependent (p=1) models when compared to the result in the training setting shown in Fig 10(a). However, when the participant talks as they perform the gestures, we see a small degradation without statistical significance: 0.4mm and 1.7mm increase in MPJPEs for the user-dependent (p=1) and user-independent (p=0.08) models, respectively. We are unsure about the cause of the different effects brought by music and talking, but regardless, the system still performs well with environmental sounds.

8.3.6 Robustness to Movement. Since people's hands move when they speak, gesture, and interact with spatial interfaces, we evaluate our system under these scenarios. The "Hand Movement" column in Fig. 10(a) shows that the movements slightly harm the performance by 0.5mm for a user-independent model (p=0.99) but yields an additional 1.8mm increase for the user-dependent model (p=0.03<0.05).

8.4 Discussion

To situate Ring-a-Pose's continuous hand pose tracking performance with other wearable solutions, we compare its performance with that of prior works in Table 3. Because Ring-a-Pose is the first single-ring system that tracks continuous hand pose across sessions and users, we compare the performance with multi-ring systems [77],

Table 3. Continuous hand pose tracking performance comparison. In the "Pose/Gesture Set" column, "gestures" refer to when a neutral hand pose is required between transitioning to different poses, and "poses" refer to such neutral pose is not required between transitions. In the error columns, "SD" stands for session dependence, "UD" stands for user dependence, and "UI" stands for user independence. All errors refer to mean per-joint position error (MPJPE).

			SD	UD	UI
System	Devices	Pose/Gesture Set	Error	Error	Error
			(mm)	(mm)	(mm)
ssLOTR, 2022 [77]	5 rings and a wristband	free movements	_	6.55	_
WR-Hand, 2021 [31]	an armband	11 gestures + 3 free motions	_	_	18.57
FingerTrak, 2020 [21]	a wristband	19 gestures	12	27.2	_
EchoWrist, 2024 [27]	a wristband	18 gestures	_	4.81	12.2
DiscoBand, 2022 [26]	a wristband	10 poses	11.69	17.87	19.98
Z-pose, 2023 [61]	a ring	10 poses	8.5	_	_
Ring-a-Pose	a ring	20 poses	_	10.3	14.1

armbands [31] and wristbands [12, 21], in addition to single-ring systems [61]. Although we can directly compare the MPJPEs, they are heavily affected by the pose/gesture sets (detailed in Sec. 8.1.1), the evaluation condition, and the amount of training data. Regardless, Ring-a-Pose demonstrates promising session-independent and user-independent performances when compared with other single-device systems. Ring-a-Pose falls short of the multi-device system that contains 5 rings and a wristband but greatly alleviates the burden of wearing a sensing ring on every finger.

Our user-independent model generalizes well across different hand sizes/shapes and is robust to noise factors. The fine-tuned model indeed benefits from user-specific data. Both models show resilience to the noise factors, but compared with the user-independent model, the fine-tuned model is more vulnerable to noise factors. One reason for this is that the user-independent model is trained with some "noise" (using both 12 long sessions and 11 short sessions), but the fine-tuned model is not fine-tuned with "noise" (only using the 12 long sessions), so including more diverse training data for training fine-tuned models will be helpful. In this evaluation, we isolate the "noise" factors for controlled evaluation. Future works on in-the-wild studies will help us understand the system better, but it is challenging to acquire ground truth data in the wild.

9 USER STUDY 3: THUMB-TO-INDEX MICRO-GESTURE RECOGNITION

The previous showed Ring-a-Pose continuously track the hand poses effectively. In this study, we further evaluate Ring-a-Pose's performance on tracking fine-grained micro-gestures which are more discreet, intuitive, and natural [13].

9.1 Thumb-to-Index Micro-Gesture Set

Among various micro gesture sets [26, 39, 52], we chose thumb-to-index micro-gestures [4, 9, 15] due to their ease of performance and social acceptance [6]. Shown in Fig. 11, we chose 7 gestures, including a "Rest" no-gesture class. Similar to that in the previous study, each gesture started from the "Rest", moved the thumb and index finger, and returned to the "Rest" position.

9.2 Procedure

We conducted a user study with 10 participants, in which 2 participants each participated in 1 of the 2 previous studies. The study lasted about 60 minutes with a similar procedure as the third study. Each participant performed

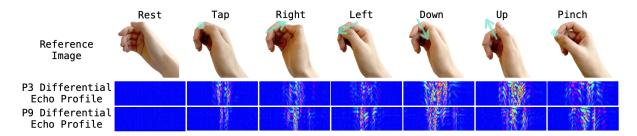


Fig. 11. The seven micro thumb-to-index gestures evaluated in our user study. Top row: reference images similar to those displayed during the user study. Middle row: Example differential echo profiles from participant 3. Bottom row: Example differential echo profiles from participant 9.

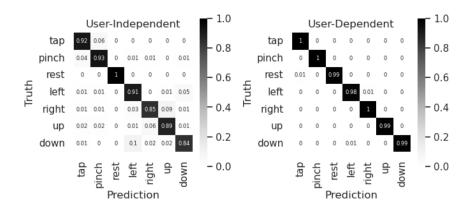


Fig. 12. Micro-Finger Gesture Recognition Study Results. For the 7-class classification task, the user-independent model achieves an accuracy of 90.60%. The user-dependent model achieves an accuracy of 99.27% with 9.3 min of training data.

10 sessions of gestures, and the first session was discarded as a practice session. Before each session, the participants remounted the ring by themselves. From each participant, we collected: 7 gestures \times 10 repetitions \times 9 sessions = 630 instances. The participants were seated throughout the study with their hands naturally placed on the table.

9.3 Results

Similar to that in the previous study, we use LOPO cross-validation (with 3.15h of training data) to evaluate the user-independent performance for the 7-class classification. Across 10 participants, Ring-a-Pose has a mean accuracy of 90.60% (confusion matrix depicted in left in Fig. 12). We then fine-tune the user-independent models with the participant's data. The mean accuracy quickly increases to 96.6% with 2.3 min of training data and 99.27% with 9.3 min of training data (confusion matrix depicted in right in Fig. 12). We further compare the results with prior ring systems that recognize thumb-index micro-gestures in Table 4. The promising results demonstrate that Ring-a-Pose detects fine-grain movements effectively.

10 DISCUSSION, LIMITATIONS AND FUTURE WORK

While our system effectively tracks hand positions continuously and recognizes discrete gestures, showcasing advantages such as resilience to varying noise factors and wrist orientations, etc., it still has shortcomings that

Table 4. Thumb-to-index micro-gesture recognition performance comparison. "UD" stands for user dependence and "UI" stands for user independence.

System	Gesture Set	UD Accuracy	UI Accuracy		
Thumb-in-Motion, 2018 [4]	5 gestures	_	89 %F1		
Z-ring, 2023 [60]	9 gestures	88 %	83.67%		
EF-ring, 2023 [9]	9 gestures	89.5 %	85.2 %		
Ring-a-Pose	7 gestures	99.27%	90.60% 90.58%F1		

must be resolved before large-scale deployment in real-world settings. In this section, we discuss the limitations of Ring-a-Pose and the challenges and opportunities of broader smart ring systems.

10.1 Real-Time Tracking Delay.

Our current system is deployed on a smartphone for real-time inference. However, as the demo video shows, we observe a noticeable delay. Though we already alleviated the delay by using the last frame in the sliding window as ground truth, the transmission and computing times are not negligible. We measured the averaged delay using (a) the ring that captures and sends the acoustic signals to a smartphone via Bluetooth; (b) a smartphone (Redmi Note 12 Pro) that receives the signals, decodes the echo profiles, makes inferences with PyTorch Mobile ¹, and sends the prediction to a computer via WiFi; and (c) a computer (Apple Macbook Air, 2022) that receives and processes the predictions for visualization or control purposes.

Table 5. Real-time Tracking Delay Time Breakdown.

Step	BLE transmission	Echo Profile Calculation	Inference	WiFi Transmission	Hand Visualization
Time (ms)	200.0	14.7	54.6-70.4	16.7	126.9-190.5

We report in Table 5 the time for each step. For hand pose tracking, we found a total delay time of 413-492 ms depending on the processing availability of the phone and the computer, in which 126.9-190.5 ms attributed to the hand visualization. The visualization time is long because it uses an inverse kinematic solver and renders a high-fidelity hand in 3-dimensions. The visualization time can be omitted if the joint coordinates are directly used. While the echo-profile calculation and inference times, 69.3-85.1 ms, are short, the unavoidable BLE transmission takes 200 ms. The selected Android phone has high Bluetooth latency as a result of the tradeoff with reliable high bandwidth. In the future, this delay time can be further reduced with direct hardware control (e.g. nRF52840 Dongle) or advanced BLE hardware/protocols, or compressing data for a much smaller transmission package.

10.2 Model and Model Input Selection.

Using the user-independent and user-dependent evaluation data collected and similar training schemes in the first user study, we compare our current approach with the alternatives.

10.2.1 Model Comparison Study. In addition to the adopted ResNet backbone model, we experimented with (a) more complex models, such as adding RNN (GRU/LSTM) layers at the end of ResNet encoder and replacing the ResNet encoder with a transformer encoder; and (b) simpler models, like a 3-layer CNN. We show the results in Fig. 10.2(a): ResNet (13.99mm for user-independent, 10.05mm for user-dependent) and ResNet+RNN (13.89mm, 10.08mm) similar performance. The simple 2D CNN has equally good user-independent performance (13.99mm)

¹https://pytorch.org/mobile/home/

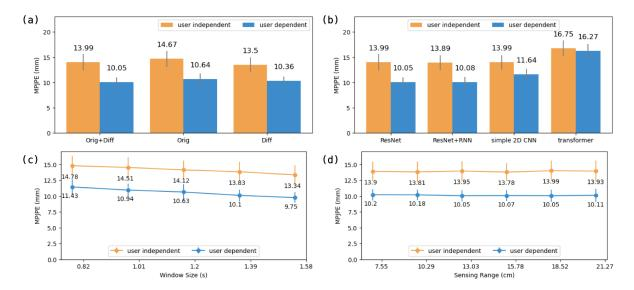


Fig. 13. Comparative studies on the deep learning model and model inputs. (a): Echo profile ablation study: "Orig" denotes the original echo profile and "Diff" denotes the differential echo profile. (b): Model comparison study: Resnet, our current approach, and ResNet+RNN have better performances than simple 2D CNN and transformer. (c) Sliding window length comparison study: a reasonable increase in the window size increases the performance. (d) Sensing range comparison study: sensing range has little impact on the sensing performance.

but much worse user-dependent performance (11.64mm). The transformer model has the worst performance for both independent (16.75mm) and dependent (16.17mm) evaluations. We conjecture ResNet's good performance is a result of echo profiles' efficient 2D representation of time and distance, so the additional temporal learning is unnecessary. ResNet was picked for the smallest errors and the lower computational costs, compared with ResNet+RNN.

10.2.2 Echo Profile Ablation Study. We used the combination of original and differential echo profiles to capture absolute hand shapes and finger movements. In this ablation study (Fig. 13(b)), we train and test with only the original or differential echo profiles. The two-way repeated ANOVA test with model type and input types as independent variables further shows statistical significance (p=0.000<0.5). For user-independent models, only the original echo profile (14.67mm) has a larger error than the original+differential echo profiles (13.99mm), but the differential echo profile itself has even smaller errors. This is attributed to the relatively large individual hand shape differences, in comparison to finger movements. However, for the user-dependent model, both the original echo profile (10.64mm) and the differential echo profile (10.36mm) contribute heavily to the prediction. This is because the additional fine-tuned data contains hand shape and movement information tailored to the user.

10.2.3 Window Size Comparison Study. In our current system implementation, we chose a window length of 1.2 seconds. However, the window size can potentially impact the performance. The experiment results on different window sizes are shown in Fig. 13(c), his showed the performance improved as the window size increased: the user-independent and dependent errors decreased from 14.78mm and 11.43mm to 13.34mm and 9.75mm when the window size increased from 0.82s to 1.58s. The two-way repeated ANOVA test with model type and window size as independent variables further shows statistical significance (p=0.000<0.5).

10.2.4 Sensing Range Comparison Study. The selection of sensing range affects the balance between captured noise and information. In our experiment comparing sensing ranges (Fig. 13(d)), we observed minimal impact (p=0.56 in two-way repeated ANOVA test with model type and sensing range as independent variables) on performance based on varying sensing ranges: errors of user-independent models range from 13.78mm to 13.99mm, and errors for user-dependent models range from 10.05 and 10.20. Our choice of sensing range was determined by the average hand size.

10.3 Evaluation in Unconstrained Settings.

Our hand pose tracking study, capturing a wide range of noise factors, evaluates the system in a relatively controlled setting to demonstrate the feasibility of the proposed sensing system. Our pose set of size 20 is large when compared among literature (e.g., 11 in [26] and 16 in [68]), but does not exhaust all possible human hand poses. It remains important for future work to evaluate the system's performance without any pre-defined pose set. Furthermore, in terms of location, our indoor studies do not account for outdoor settings where there could be ultrasonic interference. Because Ring-a-Pose leverages reflection strengths information from within 18.52 cm, objects and other body parts (e.g., legs and hands) within the range alter the signals. This is a limitation shared by many existing wearable hand pose sensing systems. Theoretically, the differential echo profiles cancel out such noise, but the original echo profiles will be inevitably impacted. More rigorous studies on such blockage interferences are needed. Conversely, this "noise" might be seen as information regarding adjacent objects [27] and the hand status. For instance, when an object is detected and moves closer to the hand, the reflected acoustic signal could possess a unique pattern that not only indicates the object's shape but also provides insights into the hand pose. It would be interesting to see other sensing tasks the ring can accomplish, such as object detection and activity recognition.

10.4 Integration into Smart Ring Platforms.

Energy Consumption. From the hardware perspective, the simplicity of our sensor setup allows easy integration of the hand pose tracking solution into an existing smart ring. In Fig. 2(c), we show a modification of our prototype with an arc battery (Gepow GRP1507028) and without the microcontroller unit. For instance, to integrate our solution into a commercial product like the Oura Ring [42], which already features a speaker and Bluetooth capability, the addition of just a microphone would be enough. However, there are other obstacles. Though relatively low-power for a wearable hand-pose tracking solution (Table. 1), active acoustic sensing, while effective, does not present the absolute best energy efficiency for a ring. The current power consumption of the device still only lasts about 1.75h with our Lipo battery due to the (relatively) high energy consumption of our selected flat speaker. This speaker was a tradeoff between a slim form factor and a lower efficiency (we experimented with thicker speakers with much lower energy consumption). Future works on alternative hardware will make the device more energy efficient.

Multimodal Sensing. In this paper, we solely employed active acoustic sensing. When integrated into a smart ring platform like [42, 78], multimodal sensing, using existing inertial measurement units (IMUs) and Photoplethysmography (PPG), can further enrich Ring-a-Pose's hand sensing capabilities [2, 78]. Other sensing principles will surely complement some of Ring-a-Pose's limitations: electric field sensing may correct the blockage interference within the ring's sensing range [9]; IMUs/capacitive proximity sensor can provide additional movement information on the instrumented finger [77] and on additional two neighboring fingers [65]. Additional sensors bring additional energy consumption and space constraints, posing challenges and opportunities for low-power and miniaturized sensor solutions.

Wearable Ecosystem. As we revisit the research question stated in the introduction, a single untethered ring succeeds in continuously tracking hand poses. However, as an accessory, it is not uncommon for one to wear multiple rings on one hand and even on one finger. Current multi-ring systems [54, 77] contain a wristband in addition to multiple rings. Building on top of Ring-a-Pose, it would be interesting to explore the design and technical space of multiple rings where users choose their number of rings and placements. Further, we envision that in the future, the ring will work together with other wearables as part of the ecosystem to provide users with the optimal always-available interaction experience.

11 CONCLUSION

In this paper, we present, Ring-a-Pose, the first smart ring that tracks hand poses continuously and recognizes hand postures using inaudible active acoustic sensing. A series of 3 user studies with 30 participants showed that it can achieve 14.1 mm accuracy in inferring the relative (to the wrist) positions of 20 finger joints without the need to collect training data from a new user. The joint error decreases to 10.3 mm with additional calibration data from the user. The promising results pave the way for ring-based hand pose sensing systems.

REFERENCES

- [1] Apple. 2023. Apple Vision Pro. https://www.apple.com/apple-vision-pro/.
- [2] Apple. 2023. Apple Watch Series 9. https://www.apple.com/shop/buy-watch/apple-watch.
- [3] Yin Bi, Mingsong Lv, Chen Song, Wenyao Xu, Nan Guan, and Wang Yi. 2015. AutoDietary: A wearable acoustic sensor system for food intake recognition in daily life. *IEEE Sensors Journal* 16, 3 (2015), 806–816.
- [4] Roger Boldu, Alexandru Dancu, Denys JC Matthies, Pablo Gallego Cascón, Shanaka Ransir, and Suranga Nanayakkara. 2018. Thumb-In-Motion: Evaluating Thumb-to-Ring Microgestures for Athletic Activity. In Proceedings of the 2018 ACM Symposium on Spatial User Interaction. 150–157.
- [5] Gaoshuai Cao, Kuang Yuan, Jie Xiong, Panlong Yang, Yubo Yan, Hao Zhou, and Xiang-Yang Li. 2020. Earphonetrack: involving earphones into the ecosystem of acoustic motion tracking. In *Proceedings of the 18th Conference on Embedded Networked Sensor Systems*. 95–108.
- [6] Edwin Chan, Teddy Seyed, Wolfgang Stuerzlinger, Xing-Dong Yang, and Frank Maurer. 2016. User elicitation on single-hand microgestures. In Proceedings of the 2016 CHI Conference on Human Factors in Computing Systems. 3403–3414.
- [7] Liwei Chan, Yi-Ling Chen, Chi-Hao Hsieh, Rong-Hao Liang, and Bing-Yu Chen. 2015. Cyclopsring: Enabling whole-hand and context-aware interactions through a fisheye ring. In Proceedings of the 28th Annual ACM Symposium on User Interface Software & Technology.
 549–556
- [8] Liwei Chan, Rong-Hao Liang, Ming-Chang Tsai, Kai-Yin Cheng, Chao-Huai Su, Mike Y Chen, Wen-Huang Cheng, and Bing-Yu Chen. 2013. FingerPad: private and subtle interaction using fingertips. In *Proceedings of the 26th annual ACM symposium on User interface software and technology*. 255–260.
- [9] Taizhou Chen, Tianpei Li, Xingyu Yang, and Kening Zhu. 2023. EFRing: Enabling Thumb-to-Index-Finger Microgesture Interaction through Electric Field Sensing Using Single Smart Ring. *Proceedings of the ACM on Interactive, Mobile, Wearable and Ubiquitous Technologies* 6, 4 (2023), 1–31.
- [10] James Connolly, Joan Condell, Brendan O'Flynn, Javier Torres Sanchez, and Philip Gardiner. 2017. IMU sensor-based electronic goniometric glove for clinical finger movement analysis. IEEE Sensors Journal 18, 3 (2017), 1273–1281.
- [11] Artem Dementyev and Joseph A. Paradiso. 2014. WristFlex: Low-Power Gesture Input with Wrist-Worn Pressure Sensors. In Proceedings of the 27th Annual ACM Symposium on User Interface Software and Technology (Honolulu, Hawaii, USA) (UIST '14). Association for Computing Machinery, New York, NY, USA, 161–166. https://doi.org/10.1145/2642918.2647396
- [12] Nathan Devrio and Chris Harrison. 2022. DiscoBand: Multiview Depth-Sensing Smartwatch Strap for Hand, Body and Environment Tracking. In *Proceedings of the 35th Annual ACM Symposium on User Interface Software and Technology*. 1–13.
- [13] Bogdan-Florin Gheran, Jean Vanderdonckt, and Radu-Daniel Vatavu. 2018. Gestures for smart rings: Empirical results, insights, and design implications. In Proceedings of the 2018 Designing Interactive Systems Conference. 623–635.
- [14] Oliver Glauser, Shihao Wu, Daniele Panozzo, Otmar Hilliges, and Olga Sorkine-Hornung. 2019. Interactive hand pose estimation using a stretch-sensing soft glove. *ACM Transactions on Graphics (ToG)* 38, 4 (2019), 1–15.
- [15] Jun Gong, Yang Zhang, Xia Zhou, and Xing-Dong Yang. 2017. Pyro: Thumb-tip gesture recognition using pyroelectric infrared sensing. In Proceedings of the 30th Annual ACM Symposium on User Interface Software and Technology. 553-563.
- [16] Yizheng Gu, Chun Yu, Zhipeng Li, Zhaoheng Li, Xiaoying Wei, and Yuanchun Shi. 2020. Qwertyring: Text entry on physical surfaces using a ring. Proceedings of the ACM on Interactive, Mobile, Wearable and Ubiquitous Technologies 4, 4 (2020), 1–29.

- [17] Jeremy Gummeson, Bodhi Priyantha, and Jie Liu. 2014. An energy harvesting wearable ring platform for gestureinput on surfaces. In *Proceedings of the 12th annual international conference on Mobile systems, applications, and services.* 162–175.
- [18] Chris Harrison, Desney Tan, and Dan Morris. 2010. Skinput: appropriating the body as an input surface. In *Proceedings of the SIGCHI conference on human factors in computing systems*. 453–462.
- [19] Kaiming He, Xiangyu Zhang, Shaoqing Ren, and Jian Sun. 2016. Deep residual learning for image recognition. In *Proceedings of the IEEE conference on computer vision and pattern recognition*. 770–778.
- [20] Masoumehsadat Hosseini, Tjado Ihmels, Ziqian Chen, Marion Koelle, Heiko Müller, and Susanne Boll. 2023. Towards a Consensus Gesture Set: A Survey of Mid-Air Gestures in HCI for Maximized Agreement Across Domains. In *Proceedings of the 2023 CHI Conference on Human Factors in Computing Systems*. 1–24.
- [21] Fang Hu, Peng He, Songlin Xu, Yin Li, and Cheng Zhang. 2020. FingerTrak: Continuous 3D hand pose tracking by deep learning hand silhouettes captured by miniature thermal cameras on wrist. *Proceedings of the ACM on Interactive, Mobile, Wearable and Ubiquitous Technologies* 4, 2 (2020), 1–24.
- [22] Yasha Iravantchi, Mayank Goel, and Chris Harrison. 2019. BeamBand: Hand gesture sensing with ultrasonic beamforming. In Proceedings of the 2019 CHI Conference on Human Factors in Computing Systems. 1–10.
- [23] Yincheng Jin, Yang Gao, Xuhai Xu, Seokmin Choi, Jiyang Li, Feng Liu, Zhengxiong Li, and Zhanpeng Jin. 2022. EarCommand: "Hearing" Your Silent Speech Commands In Ear. Proc. ACM Interact. Mob. Wearable Ubiquitous Technol. 6, 2, Article 57 (jul 2022), 28 pages. https://doi.org/10.1145/3534613
- [24] Lei Jing, Zixue Cheng, Yinghui Zhou, Junbo Wang, and Tongjun Huang. 2013. Magic ring: A self-contained gesture input device on finger. In *Proceedings of the 12th International Conference on Mobile and Ubiquitous Multimedia*. 1–4.
- [25] Wolf Kienzle, Eric Whitmire, Chris Rittaler, and Hrvoje Benko. 2021. ElectroRing: Subtle Pinch and Touch Detection with a Ring. In Proceedings of the 2021 CHI Conference on Human Factors in Computing Systems (Yokohama, Japan) (CHI '21). Association for Computing Machinery, New York, NY, USA, Article 3, 12 pages. https://doi.org/10.1145/3411764.3445094
- [26] Daehwa Kim and Chris Harrison. 2022. EtherPose: Continuous Hand Pose Tracking with Wrist-Worn Antenna Impedance Characteristic Sensing. In *Proceedings of the 35th Annual ACM Symposium on User Interface Software and Technology*. 1–12.
- [27] Chi-Jung Lee, Ruidong Zhang, Devansh Agarwal, Tianhong Catherine Yu, Vipin Gunda, Oliver Lopez, James Kim, Sicheng Yin, Boao Deng, Ke Li, Mose Sakashita, Francois Guimbretiere, and Cheng Zhang. 2024. EchoWrist: Continuous Hand Pose Tracking and Hand-Object Interaction Recognition Using Low-Power Active Acoustic Sensing On a Wristband. arXiv:2401.17409 [cs.HC]
- [28] Ke Li, Ruidong Zhang, Boao Chen, Siyuan Chen, Sicheng Yin, Saif Mahmud, Qikang Liang, François Guimbretière, and Cheng Zhang. 2024. GazeTrak: Exploring Acoustic-based Eye Tracking on a Glass Frame. arXiv preprint arXiv:2402.14634 (2024).
- [29] Ke Li, Ruidong Zhang, Siyuan Chen, Boao Chen Mose Sakashita, Francois Guimbretiere, and Cheng Zhang. 2024. EyeEcho: Continuous and Low-power Facial Expression Tracking on Glasses. In To Appear in Proceedings of the 2024 CHI Conference on Human Factors in Computing Systems. NA.
- [30] Ke Li, Ruidong Zhang, Bo Liang, François Guimbretière, and Cheng Zhang. 2022. Eario: A low-power acoustic sensing earable for continuously tracking detailed facial movements. Proceedings of the ACM on Interactive, Mobile, Wearable and Ubiquitous Technologies 6, 2 (2022), 1–24.
- [31] Yang Liu, Chengdong Lin, and Zhenjiang Li. 2021. WR-Hand: Wearable armband can track user's hand. *Proceedings of the ACM on Interactive, Mobile, Wearable and Ubiquitous Technologies* 5, 3 (2021), 1–27.
- [32] Yilin Liu, Shijia Zhang, and Mahanth Gowda. 2021. NeuroPose: 3D hand pose tracking using EMG wearables. In *Proceedings of the Web Conference* 2021. 1471–1482.
- [33] Saif Mahmud, Ke Li, Guilin Hu, Hao Chen, Richard Jin, Ruidong Zhang, François Guimbretière, and Cheng Zhang. 2023. PoseSonic: 3D Upper Body Pose Estimation Through Egocentric Acoustic Sensing on Smartglasses. Proceedings of the ACM on Interactive, Mobile, Wearable and Ubiquitous Technologies 7, 3 (2023), 1–28.
- [34] Wenguang Mao, Jian He, and Lili Qiu. 2016. CAT: High-Precision Acoustic Motion Tracking. In Proceedings of the 22nd Annual International Conference on Mobile Computing and Networking (New York City, New York) (MobiCom '16). Association for Computing Machinery, New York, NY, USA, 69–81. https://doi.org/10.1145/2973750.2973755
- [35] Meta. 2023. Meta Quest VR Headsets, Accessories & Equipment: Meta Quest. https://www.meta.com/quest/.
- [36] Franziska Mueller, Florian Bernard, Oleksandr Sotnychenko, Dushyant Mehta, Srinath Sridhar, Dan Casas, and Christian Theobalt. 2018. Ganerated hands for real-time 3d hand tracking from monocular rgb. In Proceedings of the IEEE conference on computer vision and pattern recognition. 49–59.
- [37] Suranga Nanayakkara, Roy Shilkrot, Kian Peen Yeo, and Pattie Maes. 2013. EyeRing: a finger-worn input device for seamless interactions with our surroundings. In *Proceedings of the 4th Augmented Human International Conference*. 13–20.
- [38] Rajalakshmi Nandakumar, Vikram Iyer, Desney Tan, and Shyamnath Gollakota. 2016. Fingerio: Using active sonar for fine-grained finger tracking. In Proceedings of the 2016 CHI Conference on Human Factors in Computing Systems. 1515–1525.
- [39] Viet Nguyen, Siddharth Rupavatharam, Luyang Liu, Richard Howard, and Marco Gruteser. 2019. HandSense: capacitive coupling-based dynamic, micro finger gesture recognition. In *Proceedings of the 17th Conference on Embedded Networked Sensor Systems*. 285–297.

- [40] Shahriar Nirjon, Jeremy Gummeson, Dan Gelb, and Kyu-Han Kim. 2015. Typingring: A wearable ring platform for text input. In *Proceedings of the 13th Annual International Conference on Mobile Systems, Applications, and Services.* 227–239.
- [41] Masa Ogata, Yuta Sugiura, Hirotaka Osawa, and Michita Imai. 2012. iRing: intelligent ring using infrared reflection. In *Proceedings of the 25th annual ACM symposium on User interface software and technology.* 131–136.
- [42] OuraRing. 2023. Oura Ring, Oura Health Oy. https://ouraring.com.
- [43] Farshid Salemi Parizi, Eric Whitmire, and Shwetak Patel. 2019. Auraring: Precise electromagnetic finger tracking. *Proceedings of the ACM on Interactive, Mobile, Wearable and Ubiquitous Technologies* 3, 4 (2019), 1–28.
- [44] M Poongodi, Mounir Hamdi, Mohit Malviya, Ashutosh Sharma, Gaurav Dhiman, and S Vimal. 2022. Diagnosis and combating COVID-19 using wearable Oura smart ring with deep learning methods. *Personal and ubiquitous computing* (2022), 1–11.
- [45] Chen Qian, Xiao Sun, Yichen Wei, Xiaoou Tang, and Jian Sun. 2014. Realtime and Robust Hand Tracking from Depth. In 2014 IEEE Conference on Computer Vision and Pattern Recognition. 1106–1113. https://doi.org/10.1109/CVPR.2014.145
- [46] Ringly. 2023. Smart Jewelry and Accessories. https://ringly.com/.
- [47] RingPay. 2023. RingPay, McLEAR. https://mclear.com/product/payment-ring/.
- [48] Javier Romero, Dimitrios Tzionas, and Michael J Black. 2022. Embodied hands: Modeling and capturing hands and bodies together. arXiv preprint arXiv:2201.02610 (2022).
- [49] Sougata Sen and David Kotz. 2020. VibeRing: Using vibrations from a smart ring as an out-of-band channel for sharing secret keys. In *Proceedings of the 10th International Conference on the Internet of Things.* 1–8.
- [50] Adwait Sharma, Christina Salchow-Hömmen, Vimal Suresh Mollyn, Aditya Shekhar Nittala, Michael A Hedderich, Marion Koelle, Thomas Seel, and Jürgen Steimle. 2022. SparseIMU: Computational Design of Sparse IMU Layouts for Sensing Fine-Grained Finger Microgestures. ACM Transactions on Computer-Human Interaction (2022).
- [51] Rujia Sun, Xiaohe Zhou, Benjamin Steeper, Ruidong Zhang, Sicheng Yin, Ke Li, Shengzhang Wu, Sam Tilsen, Francois Guimbretiere, and Cheng Zhang. 2023. EchoNose: Sensing Mouth, Breathing and Tongue Gestures inside Oral Cavity using a Non-contact Nose Interface. In Proceedings of the 2023 ACM International Symposium on Wearable Computers. 22–26.
- [52] Wei Sun, Franklin Mingzhe Li, Congshu Huang, Zhenyu Lei, Benjamin Steeper, Songyun Tao, Feng Tian, and Cheng Zhang. 2021. Thumbtrak: Recognizing micro-finger poses using a ring with proximity sensing. In *Proceedings of the 23rd International Conference on Mobile Human-Computer Interaction*. 1–9.
- [53] Wei Sun, Franklin Mingzhe Li, Benjamin Steeper, Songlin Xu, Feng Tian, and Cheng Zhang. 2021. Teethtap: Recognizing discrete teeth gestures using motion and acoustic sensing on an earpiece. In 26th International Conference on Intelligent User Interfaces. 161–169.
- [54] Ryo Takahashi, Masaaki Fukumoto, Changyo Han, Takuya Sasatani, Yoshiaki Narusue, and Yoshihiro Kawahara. 2020. TelemetRing: A Batteryless and Wireless Ring-Shaped Keyboard Using Passive Inductive Telemetry. In Proceedings of the 33rd Annual ACM Symposium on User Interface Software and Technology (Virtual Event, USA) (UIST '20). Association for Computing Machinery, New York, NY, USA, 1161–1168. https://doi.org/10.1145/3379337.3415873
- [55] Hoang Truong, Shuo Zhang, Ufuk Muncuk, Phuc Nguyen, Nam Bui, Anh Nguyen, Qin Lv, Kaushik Chowdhury, Thang Dinh, and Tam Vu. 2018. Capband: Battery-free successive capacitance sensing wristband for hand gesture recognition. In *Proceedings of the 16th ACM Conference on Embedded Networked Sensor Systems*. 54–67.
- [56] UltraLeap. 2023. World-leading Hand Tracking Products: Small. Fast. Accurate. | Ultraleap. Retrieved Sep 12, 2023 from https://www.ultraleap.com/product/
- [57] Radu-Daniel Vatavu. 2023. iFAD gestures: understanding users' gesture input performance with index-finger augmentation devices. In *Proceedings of the 2023 CHI Conference on Human Factors in Computing Systems*. 1–17.
- [58] Radu-Daniel Vatavu and Laura-Bianca Bilius. 2021. GestuRING: A web-based tool for designing gesture input with rings, ring-like, and ring-ready devices. In The 34th Annual ACM Symposium on User Interface Software and Technology. 710–723.
- [59] Vicon. 2023. Vicon | Award Winning Motion Capture Systems. https://www.vicon.com/.
- [60] Anandghan Waghmare, Youssef Ben Taleb, Ishan Chatterjee, Arjun Narendra, and Shwetak Patel. 2023. Z-Ring: Single-Point Bio-Impedance Sensing for Gesture, Touch, Object and User Recognition. In Proceedings of the 2023 CHI Conference on Human Factors in Computing Systems. 1–18.
- [61] Anandghan Waghmare, Ishan Chatterjee, and Shwetak Patel. 2023. Z-Pose: Continuous 3D Hand Pose Tracking Using Single-Point Bio-Impedance Sensing on a Ring. In *Proceedings of the 2nd Workshop on Smart Wearable Systems and Applications.* 1–6.
- [62] Anran Wang and Shyamnath Gollakota. 2019. Millisonic: Pushing the limits of acoustic motion tracking. In Proceedings of the 2019 CHI Conference on Human Factors in Computing Systems. 1–11.
- [63] Saiwen Wang, Jie Song, Jaime Lien, Ivan Poupyrev, and Otmar Hilliges. 2016. Interacting with soli: Exploring fine-grained dynamic gesture recognition in the radio-frequency spectrum. In Proceedings of the 29th Annual Symposium on User Interface Software and Technology. 851–860.
- [64] Tianben Wang, Daqing Zhang, Yuanqing Zheng, Tao Gu, Xingshe Zhou, and Bernadette Dorizzi. 2018. C-FMCW based contactless respiration detection using acoustic signal. Proceedings of the ACM on Interactive, Mobile, Wearable and Ubiquitous Technologies 1, 4 (2018), 1–20.

- [65] Mathias Wilhelm, Daniel Krakowczyk, and Sahin Albayrak. 2020. PeriSense: Ring-based multi-finger gesture interaction utilizing capacitive proximity sensing. Sensors 20, 14 (2020), 3990.
- [66] Erwin Wu, Ye Yuan, Hui-Shyong Yeo, Aaron Quigley, Hideki Koike, and Kris M Kitani. 2020. Back-hand-pose: 3d hand pose estimation for a wrist-worn camera via dorsum deformation network. In Proceedings of the 33rd Annual ACM Symposium on User Interface Software and Technology. 1147–1160.
- [67] Koji Yatani and Khai N Truong. 2012. Bodyscope: a wearable acoustic sensor for activity recognition. In *Proceedings of the 2012 ACM Conference on Ubiquitous Computing*. 341–350.
- [68] Hui-Shyong Yeo, Erwin Wu, Juyoung Lee, Aaron Quigley, and Hideki Koike. 2019. Opisthenar: Hand poses and finger tapping recognition by observing back of hand using embedded wrist camera. In Proceedings of the 32nd Annual ACM Symposium on User Interface Software and Technology. 963–971.
- [69] Boning Zhang, Yiqiang Chen, Yueliang Qian, and Xiangdong Wang. 2011. A Ring-Shaped Interactive Device for Large Remote Display and Mobile Device Control. In Proceedings of the 13th International Conference on Ubiquitous Computing (Beijing, China) (UbiComp '11). Association for Computing Machinery, New York, NY, USA, 473–474. https://doi.org/10.1145/2030112.2030177
- [70] Cheng Zhang, Anandghan Waghmare, Pranav Kundra, Yiming Pu, Scott Gilliland, Thomas Ploetz, Thad E Starner, Omer T Inan, and Gregory D Abowd. 2017. FingerSound: Recognizing unistroke thumb gestures using a ring. *Proceedings of the ACM on Interactive, Mobile, Wearable and Ubiquitous Technologies* 1, 3 (2017), 1–19.
- [71] Cheng Zhang, Xiaoxuan Wang, Anandghan Waghmare, Sumeet Jain, Thomas Ploetz, Omer T Inan, Thad E Starner, and Gregory D Abowd. 2017. FingOrbits: interaction with wearables using synchronized thumb movements. In Proceedings of the 2017 ACM International Symposium on Wearable Computers. 62–65.
- [72] Cheng Zhang, Qiuyue Xue, Anandghan Waghmare, Ruichen Meng, Sumeet Jain, Yizeng Han, Xinyu Li, Kenneth Cunefare, Thomas Ploetz, Thad Starner, et al. 2018. FingerPing: Recognizing fine-grained hand poses using active acoustic on-body sensing. In *Proceedings of the 2018 CHI Conference on Human Factors in Computing Systems*. 1–10.
- [73] Fan Zhang, Valentin Bazarevsky, Andrey Vakunov, Andrei Tkachenka, George Sung, Chuo-Ling Chang, and Matthias Grundmann. 2020. Mediapipe hands: On-device real-time hand tracking. arXiv preprint arXiv:2006.10214 (2020).
- [74] Ruidong Zhang, Hao Chen, Devansh Agarwal, Richard Jin, Ke Li, François Guimbretière, and Cheng Zhang. 2023. HPSpeech: Silent Speech Interface for Commodity Headphones. In Proceedings of the 2023 ACM International Symposium on Wearable Computers. 60–65.
- [75] Ruidong Zhang, Ke Li, Yihong Hao, Yufan Wang, Zhengnan Lai, François Guimbretière, and Cheng Zhang. 2023. EchoSpeech: Continuous Silent Speech Recognition on Minimally-obtrusive Eyewear Powered by Acoustic Sensing. In *Proceedings of the 2023 CHI Conference on Human Factors in Computing Systems.* 1–18.
- [76] Yang Zhang and Chris Harrison. 2015. Tomo: Wearable, low-cost electrical impedance tomography for hand gesture recognition. In Proceedings of the 28th Annual ACM Symposium on User Interface Software & Technology. 167–173.
- [77] Hao Zhou, Taiting Lu, Yilin Liu, Shijia Zhang, and Mahanth Gowda. 2022. Learning on the Rings: Self-Supervised 3D Finger Motion Tracking Using Wearable Sensors. Proceedings of the ACM on Interactive, Mobile, Wearable and Ubiquitous Technologies 6, 2 (2022), 1–31.
- [78] Hao Zhou, Taiting Lu, Yilin Liu, Shijia Zhang, Runze Liu, and Mahanth Gowda. 2023. One Ring to Rule Them All: An Open Source Smartring Platform for Finger Motion Analytics and Healthcare Applications. In Proceedings of the 8th ACM/IEEE Conference on Internet of Things Design and Implementation. 27–38.
- [79] Alexandru-Ionut SIEAN. 2022. A Set of Smart Ring Gestures for Drone Control. (2022).