FENGYI FU, University of Science and Technology of China, China SHANCHENG FANG<sup>\*</sup>, University of Science and Technology of China, China WEIDONG CHEN, University of Science and Technology of China, China ZHENDONG MAO, University of Science and Technology of China, China

Automatic live video commenting is with increasing attention due to its significance in narration generation, topic explanation, etc. However, the diverse sentiment consideration of the generated comments is missing from the current methods. Sentimental factors are critical in interactive commenting, and lack of research so far. Thus, in this paper, we propose a Sentiment-oriented Transformer-based Variational Autoencoder (So-TVAE) network which consists of a sentiment-oriented diversity encoder module and a batch attention module, to achieve diverse video commenting with multiple sentiments and multiple semantics. Specifically, our sentiment-oriented diversity encoder elegantly combines VAE and random mask mechanism to achieve semantic diversity under sentiment guidance, which is then fused with cross-modal features to generate live video comments. Furthermore, a batch attention module is also proposed in this paper to alleviate the problem of missing sentimental samples, caused by the data imbalance, which is common in live videos as the popularity of videos varies. Extensive experiments on Livebot and VideoIC datasets demonstrate that the proposed So-TVAE outperforms the state-of-the-art methods in terms of the quality and diversity of generated comments. Related code is available at https://github.com/fufy1024/So-TVAE.

#### $\label{eq:ccs} \text{CCS Concepts:} \bullet \textbf{Computing methodologies} \rightarrow \textbf{Computer vision tasks; Natural language generation.}$

Additional Key Words and Phrases: Automatic live video commenting, Multi-modal Learning, Variational Autoencoder, Batch attention mechanism

#### **ACM Reference Format:**

# **1 INTRODUCTION**

Live video commenting, commonly known as "danmaku" or "bullet screen", is a new interactive mode on online video websites that allows viewers to write real-time comments to interact with others. Recently, the automatic live video commenting (ALVC) task, which aims to generate real-time video comments for viewers, is increasingly used for narration generation, topic explanation, and video science popularization as it can assist in attracting the attention and discussion of viewers.

\*Corresponding authors. This work is supported by the National Science Fund for Excellent Young Scholars under Grant No.62222212, and the National Natural Science Foundation of China under Grant, No.62102384, No.62302474. Authors' addresses: Fengyi Fu, University of Science and Technology of China, Hefei, Anhui, China, 43017-6221, ff142536f@ mail.ustc.edu.cn; Shancheng Fang\*, University of Science and Technology of China, Beijing, China, fangsc@ustc.edu.cn; Weidong Chen, University of Science and Technology of China, Hefei, Anhui, China, chenweidong@ustc.edu.cn; Zhendong Mao, University of Science and Technology of China, Hefei, Anhui, China, zdmao@ustc.edu.cn.

Permission to make digital or hard copies of all or part of this work for personal or classroom use is granted without fee provided that copies are not made or distributed for profit or commercial advantage and that copies bear this notice and the full citation on the first page. Copyrights for components of this work owned by others than ACM must be honored. Abstracting with credit is permitted. To copy otherwise, or republish, to post on servers or to redistribute to lists, requires prior specific permission and/or a fee. Request permissions from permissions@acm.org.

https://doi.org/XXXXXXXXXXXXXXX

111

<sup>© 2023</sup> Association for Computing Machinery.

<sup>1551-6857/2023/8-</sup>ART111 \$15.00

F. Fu et al.

Title:一把可以收缩折叠的迷你折纸小伞,和真伞一样,不过更加好玩可爱 "A miniature origami umbrella that can shrink and fold. It's the same as a real umbrella, but it's more fun and lovely



Fig. 1. A live video commenting example in Livebot with selected video frames and live comments. Green: Positive comments. Black: neutral comments. Blue: Negative comments.

The preceding works [19, 58, 85] simply transfer the methods from similar tasks (*e.g.*, video captioning [74, 78, 94]) to the ALVC task, which typically follow an encoder-decoder paradigm that first converts the input to a *fixed* latent vector and thus reconstructs it into natural language text. Despite success in context-aware commenting, these traditional encode-decode frameworks intrinsically perform a one-to-one mapping, resulting in single and objective comments.

However, the ALVC is a more challenging task with the diverse and subjective characteristics of the comments. Figure 1 presents a real-life chatting scenario of video danmaku. Although the viewers discuss a common theme: origami umbrella, different viewers may make diverse comments from individual perspectives and sentiments, even at a single video frame. On the one hand, in real-world applications, it is difficult for comments with a single sentiment to resonate with everyone [88, 95]. On the other hand, diverse sentiment-guided comments would help video labeling and distribution, and further encourage human-interacted comment generation. Thus, in this paper, we first treat the ALVC task as a one-to-many generation task with sentimental distinction, to achieve diverse video commenting with multiple sentiments and multiple semantics.

Two major difficulties make this work extremely challenging. Firstly, sentiment, comment, and video are heterogeneous modalities, and they are both important for diverse video commenting. Previous works take their effort on sentiment-guided text generation [34, 46, 68] or video comment generation [58, 85], but cannot apply to the complex situation that needs considering all three modalities simultaneously. Secondly, the imbalance of video data [91] hinders the generation of comments with the desired sentiment. The imbalance in video data lies in two aspects: the popularity of videos and the sentimental tendency of videos, which together result in a lack of comment samples of certain sentimental types in some videos.

To this end, in this paper, we propose a Sentiment-oriented Transformer-based Variational Autoencoder (So-TVAE) network, which consists of a sentiment-oriented diversity encoder module and a batch attention module, to deal with the above two challenges. The proposed sentiment-oriented diversity encoder elegantly combines VAE and random mask mechanism to achieve semantic diversity under sentiment guidance. Specifically, we first leverage a Gaussian mixture distribution mapping guided by sentimental information to learn diverse comments with different sentiments. In addition, to effectively avoid VAE ignoring the context information and directly learning the mapping of the latent space, we propose a novel sentiment-oriented random mask encoding mechanism, balancing the learning ability of the model to various modalities, which further improves the performance.

Moreover, a batch attention module is proposed in this paper to alleviate the data imbalance problem existing in live video. We leverage batch-level attention along with multi-modal attention in a parallel way to simultaneously deal with the multi-modal features in batch dimension and spatial dimension. In this way, the proposed batch-level attention module can explore the sample relationships in a mini-batch, introduce the virtual samples to assist the learning of missing sentiment samples, and further improve the quality and diversity of generated comments. In addition, to measure the diversity of generated comments, we also propose a novel evaluation protocol for the automatic live video commenting task. The extensive experiments conducted on two datasets Livebot [58] and VideoIC [85] ) verify that So-TVAE outperforms the state-of-the-art models by **26.4**% in all metrics at average. In order to verify the generalization ability of the proposed model for cross-modal automatic commenting, we further conduct expansion experiments on the image news commenting task, which also achieves state-of-the-art performance.

The main contributions of this work are as follows:

- We propose a Sentiment-oriented Transformer-based Variational Autoencoder (So-TVAE) network, which successfully achieves diverse video commenting with multiple sentiments and multiple semantics. To the best of our knowledge, we are the first to focus on the diversity of comments in the automatic live video commenting task.
- We propose a sentiment-oriented diversity encoder module, which elegantly combines VAE and random mask mechanism to achieve semantic diversity and further align semantic features with language and video modalities under sentiment guidance. Meanwhile, we propose a batch-attention module for sample relationship learning, to alleviate the problem of missing sentimental samples caused by the data imbalance.
- We provide an evaluation protocol for the ALVC task which can measure both the quality and diversity of generated comments simultaneously, further assisting future research.
- We perform extensive experiments on two public datasets. The experimental results based on all evaluation metrics prove that our model outperforms the state-of-the-art models in terms of quality and diversity.

### 2 RELATED WORK

### 2.1 Image Captioning and Video Captioning

A task similar to live comment generation is caption generation, such as image captioning or video captioning, which aims to convert visual information into natural language descriptions. The early work of image captioning mainly adopted template-based methods [20, 41, 45] and retrieval-based methods [23, 27, 73]. Then the methods based on deep neural network to generate caption [38, 80, 82] became mainstream. [94] proposed an attention mechanism to capture meaningful information in images for the first time. [16, 53–55, 96, 103] improved and proposed different variants of the attention mechanism. Some classical attention mechanisms have been proposed successively, such as [3] proposed bottom-up and top-down attention to selectively focus on spatial image features; and [31] proposed an additional attention module to measure the correlation between attention, Transformer-based methods [8, 32, 102, 104] are also widely used recently. [102] was the first to introduce Transformer into image captioning and established a multimodal Transformer model. In addition, the methods based on generative adversarial networks [113, 114] and the methods based on reinforcement learning [22, 52, 66, 89] have been widely used in image captioning.

Video captioning [2] aims to generate natural language sentences describing video content. [39, 40] adopted template-based methods to generate captions, which are hard to generate flexible descriptions. With the development of deep neural networks, the encoder-decoder framework is widely used to generate descriptions with flexible syntax structure [18, 60, 72, 79, 81]. [100] proposed a temporal attention mechanism to model the global temporal structure of videos. [93] exploited audio features to enrich video representation. [1, 63, 107] introduced target detection to generate more accurate descriptions. Video captioning can also be divided into some subcategories according to specific tasks, such as dense video captioning [9, 84, 108], sports video captioning [64, 101], etc.

There are also some style captioning works [11, 21, 24, 61, 112]. [61] proposed a model consisting of two parallel RNNs to capture and combine the background language and sentimental description. [11] devised a style-factual LSTM, using two groups of matrices to capture the factual and stylized knowledge and adaptively weighted fusion. These works mostly rely on well-annotated stylized corpora, and use an encoder-decoder framework guided by stylized factors to generate fixed style descriptions. Compared with these captioning tasks, ALVC based on complex and unannotated live videos, aims to generate diverse comments with subjective sentiments, which brings more challenges in data imbalance, multi-modal interaction, and diversity generation. Our model proposes a novel one-to-many mapping framework to parallel capture the multi-modal interacted features in both batch dimension and spatial dimension, to address the challenges.

# 2.2 Article Commenting, Image Commenting, and Image News Commenting

Other tasks similar to our work include article commenting and image commenting. For article commenting, [65] formally proposed the task and contribute a high-quality corpus for further research. [51] proposed a novel framework combining retrieval and generation methods to generate news comments. [105] proposed a personalized comment generation network, commenting on social media instead of news articles. [47] introduced a graph-to-sequence mapping to model the input news as a topic interaction graph. For image commenting, [10] formally proposed the task and contributed a large-scale image comment dataset, as well as a pre-training approach to simulate human commenting, which encouraged further work. Compared with these single-modal commenting tasks, *i.e.*, article commenting and image commenting, ALVC as a cross-modal commenting task, needs to simulate the interaction between text and video. The dynamic and multimodal information contained in videos and comments presents greater challenges.

Another similar task in the field of cross-modal commenting is image news commenting, which aims to generate a reasonable and fluent comment with respect to the news image and text. [97] proposed the task for the first time and constructed a related news comments dataset. They also presented a novel co-attention model to capture the internal interaction between multiple modal contents, and explored several representative methods based on the classical neural network and Transformer model. Different from the simple news scenario in this task, ALVC is directly oriented to real-time interaction based on video content, which is a more complex social media scenario.

# 2.3 Automatic Live Video Commenting

Most early works on real-time video comments focused on extracting user preference information from danmaku to help recommendation and tagging, such as keyframe prediction [13, 92], video tagging [4, 56, 99], recommendation [57, 98], and viewer behavior [12, 44, 87]. Different from these tasks, automatic live video commenting aims to generate human-like live comments, which is more suitable to explore the natural language structure and interactivity of comments. Early work [48] proposed a retrieval-based method, which searches and selects the most similar video comment as the response, achieving the related commenting, but weak in semantic understanding. Then autoregressive generation-based work [58] was proposed, which devised two basic neural networks: Fusion RNN model and Unified Transformer model to jointly encode the visual and textual information into video comments. [19, 109] further explored the interaction between multiple modal information. [85] proposed a new dataset "VideoIC" based on the consideration of higher comment density and more diverse video types, they also proposed a multimodal and multitask generation model to achieve effective comments generation and temporal relation prediction. [106] introduced the post time and video type labels to further consider the temporal interaction between video and comments. [91] modeled a single unified framework to jointly implement comment generation and highlight detection. However, these works ignore the diversity of comments and only generate a single video comment, resulting in the underutilization of context information.

# 2.4 One-to-Many Generation

Some well-known one-to-many generation works are achieved by changing the decoding scheme during inference, such as using a search algorithm as a post-processing step like beam search [15, 42], or reframing generation as a reinforcement learning problem [6]. These methods do not make full use of the diversity of target sentences in training, which usually generate similar sentences differed only by a punctuation or a word. More directly, there are many ways to model a one-to-many generation from paired data, such as the mixture of experts [70], discrete domain encoding [21, 43] or Variational Autoencoder [7, 37, 67]. Among these, Variational Autoencoders were proposed by [37] and [67], and were initially applied in the computer vision task. [7] introduced VAEs into natural language processing for text generation for the first time, then VAEs have been extended by many following works in various language generation tasks [90, 110, 111]. [90] and [110] proposed a discrete latent vector modeling to generate interpretable sentences. [30, 36, 115] proposed and developed the semi-VAE for semi-supervised learning. [69, 71, 116] made improvements to address the mode collapse problem widely existing in VAEs. To date, Conditional Variable Autoencoders (CVAEs) have been used in text summarization [86], image caption [83], dialog model [111] and other tasks, our work is the first to apply them to the ALVC task. By addressing the problem of multi-modal learning and sentiment information fusion, our model achieves the generation of diverse comments.

# 2.5 Data Imbalance Learning

Imbalanced training data brings challenges to model learning, and existing works have explored a lot, by re-weighting [14, 17], data generalization [117], compositional learning [62], and so on. Among them, [14] adopted a batch loss re-weighting strategy to enhance hard-sample learning; [62] enhanced the generalization by exploiting the joint compatibility of concepts semantics encoding. One effective method is to enhance the generalization ability by sample relationship learning [28, 29, 49, 50]. [50] utilized the hyper-graph to model multilateral sample-relation and class-relation. [49] proposed an intra-neighbor sampling method to construct the batches. [29] first proposed utilizing the Transformer attention mechanism to explore sample relationships through batch interaction. However, these works on sample relationship learning are mostly applied in the image classification task, with only single-modal input. In this work, we proposed a novel batch attention module that effectively combines multi-modal interaction and batch interaction, capturing the sample relationship to alleviate data imbalance for the video commenting task.

# 3 APPROACH

### 3.1 Problem Formulation and Multi-modal Encoder

Given the video clip  $V_t$  with k frames  $I_t = \{I_1, ..., I_t, ..., I_k\}$  and m surrounding comments  $S_t = \{s_1, s_2, ..., s_m\}$  which are firstly concatenated into a word sequence  $\mathbf{x}_t = \{x_1, x_2, ..., x_p\}$ , where p represents the total number of words of  $S_t$ , automatic live video commenting aims to generate human-like comments at timestamp t. The overview of the framework is illustrated in Figure 2.

Specifically, the input frames and surrounding comments are first represented as the initial features with a pre-trained convolution neural network (ResNet) [25] and Long short-term memory network (LSTM) [26], respectively. Then we employ a co-attention module to further enhance feature encoding, and generate the attended visual representations  $\hat{\mathbf{V}}_{\mathbf{I}}$  and the attended textual representations  $\hat{\mathbf{V}}_{\mathbf{e}}$ :

$$V_i = \operatorname{ResNet}(I_i), \quad E_i = \operatorname{LSTM}(e(x_i), E_{i-1}), \tag{1}$$

$$\hat{\mathbf{V}}_{\mathbf{e}}, \hat{\mathbf{V}}_{\mathbf{I}} = \text{Co-Attention}(\mathbf{V}_{\mathbf{e}}, \mathbf{V}_{\mathbf{I}}),$$
 (2)

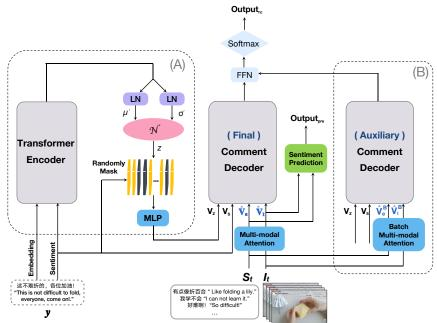


Fig. 2. Overview of our proposed Sentiment-oriented Transformer-based Variational Autoencoder (So-TVAE) network. Firstly, the multi-modal encoder and sentiment-oriented diversity encoder (Part A) are used to extract the context features and the diverse sentimental features respectively, then all features are entered into the comment decoder for generation, which is the backbone of So-TVAE. Moreover, a batch attention module (Part B) is used to extract the batch-level context features and paired with the sentimental features to input into a parameter-shared decoder for generation during the training stage. Besides, the sentiment prediction module is used for single comment generation at inference.

where  $e(\cdot)$  is the word embedding processing. Co-attention acts on the initial frame features  $\mathbf{V}_{\mathbf{I}} = \{V_1, V_2, \dots, V_k\} \in \mathbb{R}^{B \times k \times d}$  and text feature  $\mathbf{V}_{\mathbf{e}} = \{E_1, E_2, \dots, E_p\} \in \mathbb{R}^{B \times p \times d}$  for modeling multi-modal interaction.

### 3.2 Sentiment-oriented Diversity Encoder

The previous methods of the ALVC task can only achieve one-to-one generation as they encode the source input to a *fixed* feature vector to guide the reconstruction of comments. Therefore, based on the principle of Variational Autoencoder, we propose a diversity encoder that can explicitly model a one-to-many mapping between the latent space and the target comments. By sampling multiple latent vectors **z** from the trained latent space, our model can generate diverse comments.

3.2.1 Sentimental Diversity. To make up for the lack of sentiment annotation in the original datasets, a pre-trained sentiment analysis model SKEP [75] is introduced to evaluate the sentiment of target comment **y**, producing a sentiment label s ( $s \in \{0, 1, ..., N - 1\}$ , N is the number of sentiment categories). We use one-hot encoding on the sentiment label to obtain sentiment weight vector **s**, followed by an embedding layer to generate the direct sentiment feature representations  $\mathbf{V}_s$ :

$$\mathbf{s} = \text{one-hot}(s), \tag{3}$$

$$\mathbf{V}_{\mathbf{s}} = \text{Embedding}_{\mathbf{s}}(\mathbf{s}). \tag{4}$$

*3.2.2 Semantic Diversity.* Furthermore, we model a one-to-many mapping to learn the diverse semantic information of different sentiments. In the training stage, the semantic diversity module samples a sentiment-oriented latent vector **z** from the latent space with the guidance of target

comment **y**. By making **z** obey a prior probability distribution, our model can learn the diversity mapping relationship from the latent space to the reconstructed comments. Thus, in the inference stage, our model can generate diverse comments by sampling different sentiment-oriented latent vectors **z** from the prior distribution.

To effectively integrate the sentimental information and the semantic information, our model explicitly structures the latent space with the guidance of sentimental information. As the prior distribution of the latent vector  $\mathbf{z}$  determines how the learned latent space is structured, which is crucial to the model performance, we construct it as a sentiment-based Gaussian mixture model:

$$p(\mathbf{z} \mid \mathbf{s}) = \sum_{j=1}^{N} s_j \mathcal{N}(\mathbf{z} \mid \mu_j, \sigma_j^2 \mathbf{I}),$$
(5)

$$\mathbf{z}_{\text{prior}} \sim \mathcal{N}(\mu, \sigma^2; \mathbf{s}),$$
 (6)

where **I** is the identity matrix, **s** is the sentiment weight mentioned before,  $\mu_j$  and  $\sigma_j$  represent the mean vector and standard deviation of the *j*-th Gaussian distribution. **z**<sub>prior</sub> is the prior latent vector, obtained by following the Gaussian mixture sampling of the prior distribution, as defined in Equation 5. In practice, for all components, we use the same standard deviation  $\sigma$ .

Concretely, we leverage a Transformer encoder layer to map the target comment **y** and sentiment weight **s** to a sampling region of latent space for training. The last hidden state  $h_T$  of the Transformer layer is mapped into N mean vectors  $\mu'_i$  and N log variances log  $\sigma_i^{2'}$ , using linear network for each:

$$\mathbf{H} = \mathrm{Transformer}(s_i, \mathbf{s}, \mathbf{y}),\tag{7}$$

$$\mu'_{j}, \log \sigma_{j}^{2'} = LN_{j}(h_{T}), \text{ for } j = 1, ..., N$$
 (8)

$$\mathbf{z}_{\text{post}} \sim \mathcal{N}(\mu', \sigma^{2'}; \mathbf{s}),$$
 (9)

where  $\mathbf{z}_{\text{post}}$  is the posterior latent vector, obtained by following the Gaussian mixture sampling mode of prior distribution in Equation 5. We adopt the reparameterization trick [71, 83] to ensure gradient continuity in the Gaussian mixture sampling, as detailed in Appendix A.

3.2.3 Sentiment-oriented Random Mask. Contrary to the posterior collapse problem of VAE existing in other tasks, our model confronts a new mode imbalance problem where the model tends to rely heavily on the latent vector rather than the source input. Different from other tasks, the sentiment-guided ALVC is more difficult to reconstruct the target comments from the source input. As the latent space is infinite, the model tends to ignore the input information and directly learns the mapping between the encoding region of latent space and the reconstructed comments, which is useful in training, but meaningless at inference. Therefore, we propose a masked encoding mechanism to balance the learning ability of the model to various features by sentimental masking the posterior latent vector  $\mathbf{z}_{post}$  on the random mask region  $m_{\lambda}$ . With a linear network to encode the latent vector, the multi-semantic sentiment feature representation is calculated as:

$$\mathbf{V}_{\mathbf{z}} = \text{Encoding}_{\mathbf{z}}((1 - m_{\lambda}) \odot \mathbf{z}_{\text{post}} + m_{\lambda} \odot \mathbf{z}_{\text{prior}}), \tag{10}$$

where  $m_{\lambda}$  is a binary mask region, which regional proportion is determined by the mask ratio  $\lambda$ ,  $\odot$  is element-wise multiplication.  $\mathbf{z}_{\text{prior}}$  and  $\mathbf{z}_{\text{post}}$  correspond to the prior and posterior hidden vectors obtained above.

#### 3.3 Batch attention Module

To address the problem of sentimental sample missing caused by *data imbalance*, inspired by the batch interaction thought of [29], we devise a novel batch attention module to explore the sample relationship to introduce virtual samples assisting the learning of missing sentiments. The proposed

batch attention module makes a targeted improvement toward to the input characteristics of video commenting task, both on algorithm structure and attention mechanism, to achieve a comprehensive utilization of the input information with multi-modal and multi-sample. By parallelly leveraging the batch multi-modal attention and the original multi-modal attention based on textual-visual co-attention, the model achieves the processing of multi-modal features in both batch dimension and spatial dimension. In this manner, the proposed module can mitigate the gap between samples and model their relations.

Given a batch sample  $\mathbf{X} = (X_1, X_2, ..., X_B)$  with size *B*, the batch attention module implicitly augments B - 1 virtual samples for each sample  $X_i$  by modeling the relationship among samples in the mini-batch, resulting in an improvement on data scarcity. Specifically, we adopt a co-attention module acting on the input features to obtain the batch-attended textual and visual features:

$$\hat{\mathbf{V}}_{\mathbf{e}}^{\mathbf{B}}, \hat{\mathbf{V}}_{\mathbf{I}}^{\mathbf{B}} = (\text{Co-Attention}_{\mathrm{B}}(\mathbf{V}_{\mathbf{e}}^{\mathbf{B}}, \mathbf{V}_{\mathbf{I}}^{\mathbf{B}}))^{\mathrm{T}},$$
(11)

where  $\mathbf{V}_{\mathbf{e}}^{\mathbf{B}} \in \mathbb{R}^{p \times B \times d}$  and  $\mathbf{V}_{\mathbf{I}}^{\mathbf{B}} \in \mathbb{R}^{k \times B \times d}$  are reshaped from the original frame feature and text feature, to enable the co-attention module working on the batch dimension. Then the batch-attended features are inputted into the auxiliary decoder for decoding, playing the same role as the multi-modal attended features which are inputted into the final decoder. In the training stage, the batch attention module directly encodes and utilizes the sample relationship to enhance decoding.

In the inference stage, considering the single-sample input, the batch attention module cannot be used directly. Directly removing the batch attention will result in the loss of the learned sample relationship. Therefore, we propose a simple but effective method, by sharing the parameters/weights between the auxiliary decoder and the final decoder, which not only helps to partly keep the consistency of the decoding features with and without batch attention, but also transfers the sample relationship learned by batch attention into the model backbone. In this case, the model can always benefit from the learned sample relationship, whether with or without batch attention.

#### 3.4 Decoder

*3.4.1 Sentiment-Prediction.* To predict the sentiment most expected by the viewers for a video clip, we design a sentiment-prediction module to predict the most likely comment sentimental types based on the visual and textual context. The predicted sentiment label  $\hat{s}$  is calculated as:

$$\mathbf{V_{pre}} = \text{LayerNorm}(\mathbf{W_I}\hat{\mathbf{V}_I} + \mathbf{W_e}\hat{\mathbf{V}_e}), \tag{12}$$

$$p(\hat{s} \mid \mathbf{I}_t, \mathbf{x}_t) = \text{Sigmoid}(\mathbf{W}_{\mathbf{pre}} \mathbf{V}_{\mathbf{pre}}), \tag{13}$$

where  $\mathbf{W}_{\mathbf{I}}, \mathbf{W}_{\mathbf{e}} \in \mathbb{R}^{d \times d_{pre}}$  and  $\mathbf{W}_{\mathbf{pre}} \in \mathbb{R}^{d_{pre} \times N}$  are learnable weight matrixes. To compare with the previous single-generation works, the sentiment label  $\hat{s}$  predicted based on context can be used for generation at inference, replacing the sentiment label *s* from target comments.

*3.4.2 Comment Decoder.* The goal of the comment decoder is to generate comments for the target timestamp based on context information and diverse semantic and sentimental information. More specifically, we decode the word  $\hat{y}_t$  at every timestep *t* with a Transformer decoder layer followed by a softmax layer:

$$w_t = \text{Transformer}(y_t, \mathbf{y}_{< t}, \hat{\mathbf{V}}_{\mathbf{I}}, \hat{\mathbf{V}}_{\mathbf{e}}, \mathbf{V}_{\mathbf{s}}, \mathbf{V}_{\mathbf{z}}), \tag{14}$$

$$p(\hat{y}_t \mid y_0, \dots, y_{t-1}, \mathbf{I}_t, \mathbf{x}_t, s, \mathbf{z}) = \operatorname{Softmax}(\mathbf{W}w_t),$$
(15)

where  $y_t$  indicates the *t*-th token in comments **y** and  $\mathbf{y}_{<\mathbf{t}} = \{y_0, \dots, y_{t-1}\}$  denotes the masked comment. Inside the comment decoder, there are five multi-head attention blocks, using  $y_t$  as the query to attend to  $\mathbf{y}_{<\mathbf{t}}, \hat{\mathbf{V}}_{\mathbf{I}}, \hat{\mathbf{V}}_{\mathbf{e}}, \mathbf{V}_{\mathbf{s}}$  and  $\mathbf{V}_{\mathbf{z}}$ , respectively. The auxiliary comment decoder has the same structure, but using  $y_t$  as the query to attend to  $\mathbf{y}_{<\mathbf{t}}, \hat{\mathbf{V}}_{\mathbf{I}}^{\mathbf{B}}, \hat{\mathbf{V}}_{\mathbf{e}}^{\mathbf{B}}, \mathbf{V}_{\mathbf{s}}$  and  $\mathbf{V}_{\mathbf{z}}$ , respectively.

### 3.5 Loss function

The traditional encoder-decoder model is realized by maximizing the log-likelihood function of generated comment  $\hat{\mathbf{y}}$ . As our generation model is controlled by latent vector  $\mathbf{z}$ , the objective is changed to maximize:

$$p(\hat{\mathbf{y}}) = \int_{\mathbf{z}} p(\hat{\mathbf{y}} \mid \mathbf{z}) p(\mathbf{z}) d\mathbf{z}.$$
 (16)

As it is impossible to traverse all latent vectors  $\mathbf{z}$  for integration, by referring to the mathematical derivation in the Variational Autoencoder [37], we use the Evidence Lower Bound (ELBO) to approximate the log-likelihood function of generated comment  $\hat{\mathbf{y}}$ :

$$\log p(\hat{\mathbf{y}}) \ge E_{q(\mathbf{z}|\hat{\mathbf{y}})} [\log p(\hat{\mathbf{y}} \mid \mathbf{z})] - D_{KL} [q(\mathbf{z} \mid \hat{\mathbf{y}}), p(\mathbf{z})],$$
(17)

where  $q(\mathbf{z} \mid \hat{\mathbf{y}})$  corresponds to the probability distribution obtained by the diversity encoder and is used to approximate the posterior probability distribution  $p(\mathbf{z} \mid \hat{\mathbf{y}})$  of the decoder.

Since the model is also affected by the video frames  $I_t$ , surrounding comments  $x_t$ , and generated or selected sentiment type *s*, the objective function is changed to:

$$\log p(\hat{\mathbf{y}} \mid \mathbf{I}_t, \mathbf{x}_t, s) \ge E_{q(\mathbf{z} \mid \hat{\mathbf{y}}, \mathbf{I}_t, \mathbf{x}_t, s)} [\log p(\hat{\mathbf{y}} \mid \mathbf{z}, \mathbf{I}_t, \mathbf{x}_t, s)] - D_{KL} [q(\mathbf{z} \mid \hat{\mathbf{y}}, \mathbf{I}_t, \mathbf{x}_t, s), p(\mathbf{z} \mid \mathbf{I}_t, \mathbf{x}_t, s)].$$
(18)

The first item encourages the model to generate higher quality comments, which is the loss of model reconstruction, named as  $loss_{rc}$ . The second item encourages the latent vector distribution obtained by training to be as close as possible to the prior distribution  $p(\mathbf{z} | \mathbf{I}_t, \mathbf{x}_t, s)$ , i.e.,  $p(\mathbf{z} | s)$ , which is the KL distance between them:

$$loss_{z} = D_{KL}[q(\mathbf{z} \mid \hat{\mathbf{y}}, \mathbf{I}_{t}, \mathbf{x}_{t}, s), p(\mathbf{z} \mid s)]$$
  
=  $\sum_{j=1}^{N} \log(\frac{\sigma_{j}}{\sigma_{j}'}) + \frac{{\sigma_{j}'}^{2} + || \mu_{j}' - \mu_{j} ||_{2}^{2}}{2\sigma_{j}^{2}} - \frac{1}{2}.$  (19)

Moreover, considering the sentiment-prediction module, we adopt cross-entropy loss to optimize:

$$loss_{pre} = -\log p_{\theta}(\hat{s} \mid s), \tag{20}$$

where  $\theta$  corresponds to model parameters,  $\hat{s}$  and s are the predicted sentiment and ground truth sentiment respectively.

In short, the total loss function of the model is defined as:

$$\mathcal{L} = loss_{rc} + \beta \cdot loss_{z} + \gamma \cdot loss_{pre}, \tag{21}$$

where  $\beta$  and  $\gamma$  are hyper-parameters.

### 4 EXPERIMENT

### 4.1 Experiment Setting

The experiments are performed on two live video commenting datasets Livebot [58] and VideoIC [85] which are all collected from a popular online video website, BiliBili<sup>1</sup>. In all experiments, we consider the Transformer layers with 6 blocks, 8 attention heads, and set the hidden size of the multi-head attention layers and the feed-forward layers to 512 and 2, 048. Our model is optimized by Adam optimizer [35] with the base learning rate set to 1e - 4 and 3e - 5 on datasets Livebot and VideoIC respectively, and decayed by 1/4 every 2 epochs after 4 epochs. The batch size is 128 and dropout rate is 0.1. The number of selected video frames and surrounding comments *k* and *m* are both set

<sup>&</sup>lt;sup>1</sup>https://www.bilibili.com. More details for the dataset are provided in Appendix B

to 5. For the joint loss function, the corresponding parameters are set as:  $\beta = 2$  and  $\gamma = 0.3$ . We adopt 3 as the number of layers of the co-attention module. The standard deviation of each prior distribution is fixed at 0.2. Unless otherwise stated, the sentiment category *N* is set to 3, as N = 3 exactly corresponds to the three sentiments of negative, neutral, and positive.

# 4.2 Evaluation Metrics.

On the one hand, following the previous work, we use the retrieval-based evaluation metrics proposed by [58] for the quality evaluation of single comment generation. Since a time stamp contains multiple various comments, which makes the reference-based metrics not applicable, the evaluation is formulated as a ranking problem. The model is asked to rank a set of candidate comments based on the log-likelihood score. We provide a candidate comment set that consists of diverse ground-truth comments and three types of improper comments as follows:

- **Correct**: the ground-truth comments of the corresponding video and corresponding moment provided by human.
- **Plausible**: 50 comments most similar to the video title which are measured based on the cosine similarity of their TF-IDF values.
- **Popular**: 20 most popular comments from the dataset which carry less information, such as "Great", "hahaha".
- **Random**: after selecting the correct, plausible, and popular comments, randomly select some comments to make sure the number of the candidate set contains 100 comments.

The model ranks the ground-truth comments higher with a higher generation probability, reflecting better model performance. We measure the ranking results with the following metrics:

- **Recall@k**: the proportion of ground-truth comments in the top-k sorted comments, higher is better.
- Mean Rank: the mean rank of the ground-truth comments, lower is better.
- Mean Reciprocal Rank: the mean reciprocal rank of the ground-truth comments, higher is better.

On the other hand, inspired by some one-to-many generation works [43, 118], we propose an evaluation protocol for ALVC to measure both the quality and diversity of our generations. For the *i*-th sample which contains multiple ground-truth comments  $[r_i^1, r_i^2, ..., r_i^K]$ , our model can generate corresponding N comments  $[h_i^1, h_i^2, ..., h_i^N]$ . To measure the quality and diversity of our generations, we define:

$$\mathbf{BLEU}_{\mathbf{ref}} = \mathrm{BLEU}(\{h_i^j, [r_i^1, \dots, r_i^K]\}, \ _{1 \le j \le N, \ 1 \le i \le P}),$$
(22)

$$\mathbf{BLEU}_{\mathbf{self}} = \mathrm{BLEU}(\{h_i^J, h_i^k\}, \ _{1 \le k \le N} \ and \ _{k \ne j, \ 1 \le i \le P}),$$
(23)

where P is the total number of test samples.

As  $BLEU_{ref}$  and  $BLEU_{self}$  compute the correlation between generations and references, and the correlation between generations respectively, a model that has a low  $BLEU_{self}$  score with a high  $BLEU_{ref}$  score performs well in generative diversity and quality. Different from the previous quality metrics,  $BLEU_{ref}$  measures the average quality of multiple generated comments, and  $BLEU_{self}$  corresponds to the generative diversity. For comparison, the previous one-to-one generation models are paired with beam search to generate multiple comments with beam size set to 3, 5 and 10, displaying the best results.

# 4.3 Comparison with State-of-the-Art

In order to verify the effectiveness of the proposed model, we conduct experiments to compare our So-TVAE with the state-of-the-art methods on two datasets. The strong baselines are as follows:

111:11

Table 1. Performance comparisons with the state-of-the-art methods, where R@k, MR, MRR, Br@k, Bs@k are short for Recall@k, Mean Rank, Mean Reciprocal Rank, BLEU<sub>ref</sub> and BLEU<sub>self</sub>. R@k, Br@k and Bs@k are reported as percentage (%).  $\downarrow$  indicates that the performance is better with a lower score. <sub>3,5,10</sub> annotates the results when setting N = 3, 5, 10.

				Livebot							VideoIC			
Model	R@1	R@5	R@10	MR↓	MRR	Br@1	Bs@1↓	R@1	R@5	R@10	MR↓	MRR	Br@1	Bs@1↓
S2S [76]	10.70	25.53	32.14	20.33	0.196	9.705	88.90	25.65	54.08	63.85	12.80	0.384	7.056	84.23
F-RNN [58]	17.25	3796	56.10	16.14	0.271	3.549	94.72	25.38	51.02	64.36	11.73	0.400	13.09	93.81
U-Trans [58]	18.01	38.12	55.78	16.01	0.275	6.760	92.19	26.34	54.66	64.37	12.66	0.390	15.07	91.43
MML-CG [85]	18.57	43.80	54.09	15.37	0.312	9.027	91.21	27.50	56.12	65.68	12.21	0.402	17.73	91.17
M-Trans [19]	22.71	46.71	62.87	11.19	0.352	-	-	-	-	-	-	-	-	-
So-TVAE <sub>3</sub>	25.88	50.64	65.68	11.10	0.384	15.13	31.33	29.13	54.91	69.37	9.712	0.419	23.15	18.90
So-TVAE <sub>5</sub>	27.07	52.97	67.44	10.54	0.397	16.26	29.24	27.50	54.73	69.93	9.632	0.407	20.61	14.30
So-TVAE <sub>10</sub>	24.04	51.46	66.83	10.73	0.374	14.57	27.45	29.59	56.39	70.34	9.431	0.425	19.87	11.88

- **S2S**: the model includes two encoders and one decoder, which is similar to [76]. Two encoders encode the video frames and surrounding comments respectively, and the decoder generates comments based on the concatenated outputs of the encoders.
- Fusional RNN (F-RNN) [58]: the model uses LSTMs and attention mechanism to construct encoder and decoder.
- Unified Transformer (U-Trans) [58]: the model employs multiple Transformer modules to construct encoder and decoder.
- **MML-CG** [85]: the model is based on multimodal multitasking learning to capture the temporal relation and interaction between multiple modalities for comments generation.
- Matching Transformer (M-Trans) [19]: the model constructs a multimodal matching network based on the Transformer framework to capture the relationship among text, vision, and audio.

For our sentiment-oriented model, to further explore the impact of sentiment, we conduct experiments with different sentiment categories (3, 5, and 10). Tabel 1 shows the comparison results of the baseline models and our proposed model. Our proposed So-TVAE exhibits better performances on both two datasets, showing an average improvement of **26.4**% in all metrics, which verifies the superiority of diversity learning on live video commenting. It is worth noting that our sentiment-oriented model does not simply improve with the increase of sentiment categories. The model achieves the best performances on Livebot dataset with N = 5 and VideoIC dataset with N = 10, meaning that the best effects will be obtained when the fine granularity of sentiment is matching the sentimental distribution of the dataset.

# 4.4 Human Evaluation

Human evaluation helps to test the ability of models to generate human-like comments. The generated comments are evaluated from the following four aspects:

- Fluency: the fluency of comments.
- Relevance: the relevance of comments to video content.
- Correctness: the confidence that the comments are made by humans.
- Diversity: the diversity of multiple generated comments.

We randomly select 200 video clips, which include 1,000 comments from three baseline models, our So-TVAE, and ground-truth. Three human annotators are asked to score the selected instances on four metrics in the range of [1, 5], with the higher the better. Finally, we take the average score of all annotators as the human evaluation results. As can be seen from Table 2, our proposed So-TVAE achieves better performance in all aspects, especially in correctness and diversity. The great

F. Fu et al.

Model Flu. Rel. Cor. Div. 2.40 F-RNN 2.44 2.52 1.32 **U-Trans** 3.44 3.28 3.52 1.48 MML-CG 3.82 3.44 3.84 1.42 So-TVAE 4.06 3.72 4.32 3.88 Human 4.64 4.12 4.52 4.24

Table 2. Human evaluation result on the Livebot




Fig. 3. Quantity distribution curve of meaningful generated comments.

improvement in correctness and diversity indicates that our model can generate more human-style comments with diversity learning.

# 4.5 Ablations Study

To fully examine the contribution of each design in our model, we conduct ablation studies to compare different variants of So-TVAE. The variants of each module are shown below:

- **Diversity Encoding**: 1) the base model without any diversity components; 2) SMD: the base model with **SeM**antic **D**iversity, which uses the standard normal distribution as the prior distribution without sentimental distinction; 3) SEND: the base model with **SEN**timental **D**iversity, which simply encodes the sentimental information as the input to the decoder.
- **Mask**: the models with different mask radio  $\lambda$  ( $\lambda = \%30$  for Full model), where  $\lambda = 0$  means without masked encoding.
- **Batch Attention Module**: 1) the base model without any batch attention module; 2) the model which uses the original BatchFormer module proposed in [29] to model the sample relationship; 3) the models which use the batch attention module with different batch size (Batch-size=128 for Full model).
- **Co-attention**: the model without co-attention. More comparative details are in Appendix C.
- Loss function : the model with different hyper-parameters  $\beta$  and  $\gamma$  in the loss function ( $\beta = 2, \gamma = 0.3$  for Full model). More comparative details are in Appendix D.

According to the results shown in Table 3, we have the following observations.

4.5.1 Contribution of Diversity Encoding. Obviously, the semantic diversity module and the sentimental diversity module already respectively bring an improvement with respect to the base model. It is worth noting that it is not feasible to directly use sentimental information to improve generation diversity (SEND). The model tends to ignore sentimental information and degenerate into a one-to-one generation model without sentimental distinction, resulting in exactly the same comments of different sentiments (Bs@1 = 100.0). By fusing the sentimental information with our semantic diversity module, our model can achieve better performance with more fine-grained comment generation. This also proves the rationality of our sentiment-oriented Gaussian mixture distribution modeling for the latent space, which makes full use of sentimental diversity.

4.5.2 Contribution of Random Mask Module. From Table 3, we can observe that the model shows better generation diversity (Bs@k) with a lower mask ratio  $\lambda$ , and shows better average quality (Br@k) with a higher mask ratio  $\lambda$  for multiple generated comments, which is consistent with our conjecture that the mask encoding module can effectively balance the learning ability of the model for source input feature and diversity feature. By setting the appropriate mask ratio to capture a balance between diversity and average quality, the model achieves the best overall performance with  $\lambda = 30\%$  (Full model).

4.5.3 *Contribution of Batch Attention Module.* The models with batch interaction substantially outperform the model without it, indicating the effectiveness of sample relationship learning for

### 111:12

test split.

Table 3. Ablation Study on datasets Livebot and VideoIC, where R@k, MR, MRR, Br@k, Bs@k are short for
Recall@k, Mean Rank, Mean Reciprocal Rank, BLEU <sub>ref</sub> and BLEU <sub>self</sub> . R@k, Br@k and Bs@k are reported
as percentage (%). $\downarrow$ indicates that the performance is better with a lower score.

Dataset	Module	Variant	R@1	R@5	R@10	MR↓	MRR	Br@1	Bs@1↓
		w/o	24.34	47.21	62.47	12.36	0.363	8.166	93.04
	Diversity	SEND	24.39	47.24	62.83	12.61	0.362	14.85	100.0
		SMD	25.22	50.50	64.76	11.65	0.382	15.97	89.39
		λ=0%	24.50	49.18	63.96	11.97	0.370	14.88	28.53
	Mask	λ=15%	25.21	50.42	64.76	11.48	0.379	15.02	30.48
		λ=45%	24.84	50.61	65.60	11.28	0.378	16.78	35.16
Livebot		w/o	21.39	45.12	59.66	12.83	0.336	12.66	30.51
LIVEDOL	Batch-attention	BatchFormer	22.93	47.64	61.94	12.33	0.354	12.66	31.55
	Baten attention	Batch-size =64	24.84	50.58	64.30	11.53	0.376	16.59	34.20
		Batch-size =256	26.04	51.99	67.04	10.67	0.389	14.05	32.67
	Co-attention	w/o	8.678	20.04	34.34	22.12	0.171	7.321	-
		$\beta = 0.5, \gamma = 1.0$	24.74	49.30	65.04	11.30	0.380	13.87	32.95
		$\beta = 1.0, \gamma = 1.0$	25.06	50.16	65.17	11.18	0.381	14.05	32.63
		$\beta = 1.5, \gamma = 1.0$	25.42	50.23	65.23	11.15	0.382	14.73	31.48
	Loss function	$\beta$ =2.0, $\gamma$ =1.0	25.59	50.28	65.36	11.16	0.382	14.82	31.40
	Loss function	$\beta$ =2.5, $\gamma$ =1.0	25.29	50.08	65.22	11.13	0.381	14.68	31.61
		$\beta$ =2.0, $\gamma$ =0.1	25.23	50.56	65.03	11.11	0.382	14.79	32.24
		$\beta$ =2.0, $\gamma$ =0.5	25.74	50.53	65.39	11.13	0.383	15.03	31.42
		$\beta$ =2.0, $\gamma$ =1.5	24.81	49.71	64.23	11.50	0.367	14.35	32.51
	Full model	So-TVAE	25.88	50.64	65.68	11.10	0.384	15.13	31.33
		w/o	28.44	52.10	66.39	10.73	0.399	10.79	96.51
	Diversity	SEND	28.73	53.48	67.70	10.30	0.412	23.54	100.0
		SMD	29.20	54.47	68.41	10.10	0.418	24.73	87.14
		λ=0%	28.48	54.44	67.87	9.964	0.403	23.07	17.58
	Mask	λ=15%	29.22	55.27	68.89	9.798	0.421	23.48	18.18
		λ=45%	29.05	55.08	69.40	9.614	0.419	25.15	18.88
VideoIC	Batch-attention	w/o	21.39	45.12	59.66	12.83	0.336	12.66	30.51
viacore	Baten attention	BatchFormer	29.00	53.42	67.43	10.55	0.412	22.75	20.35
		Batch-size =64	28.06	53.26	68.86	9.900	0.410	24.58	24.74
		Batch-size =256	29.58	55.35	69.67	9.538	0.423	23.66	18.79
	Co-attention	w/o	16.98	38.08	53.26	15.69	0.284	14.38	-
		$\beta = 0.5, \gamma = 1.0$	28.02	53.04	68.02	10.32	0.384	21.83	20.31
		$\beta = 1.0, \gamma = 1.0$	28.24	53.31	68.17	10.18	0.386	22.08	19.96
		$\beta = 1.5, \gamma = 1.0$	28.33	53.76	68.34	10.13	0.393	22.21	19.75
	Loss function	$\beta$ =2.0, $\gamma$ =1.0	28.46	53.84	68.46	10.01	0.398	22.39	19.52
	Loss function	$\beta$ =2.5, $\gamma$ =1.0	28.42	53.62	68.12	10.04	0.395	22.17	19.81
		$\beta$ =2.0, $\gamma$ =0.1	28.92	54.77	69.03	9.815	0.401	22.86	19.23
		$\beta$ =2.0, $\gamma$ =0.5	28.74	54.42	68.88	9.974	0.410	22.75	19.16
		$\beta$ =2.0, $\gamma$ =1.5	27.92	53.65	68.05	10.12	0.392	21.87	19.79

reconstruction. Compared with the original BatchFormer module, the batch attention shows an average improvement of 9.12% in all metrics, which proves the superiority of the proposed batch attention in video commenting tasks. In addition, Table 3 also shows a tendency that the batch attention module exhibits better performance with the larger batch size (Batch-size=256).

Furthermore, to further demonstrate the effectiveness of the proposed batch-attention module on data imbalance problems, we carry out extensive experiments. For sentiment-guided live video

F. Fu et al.

		Liv	vebot			Vide	eoIC	
Model	Br@1	Br@4	Bs@1↓	Bs@4↓	Br@1	Br@4	Bs@1↓	Bs@4↓
S2S	9.705	4.210	88.90	88.21	7.056	5.698	84.23	83.17
F-RNN [58]	3.549	5.088	94.72	88.97	13.09	9.896	93.81	90.53
U-Trans [58]	6.759	2.566	92.19	91.18	15.07	12.05	91.43	90.80
MML-CG [85]	9.027	5.256	91.21	90.04	17.73	13.66	91.17	90.11
So-TVAE <sub>3</sub>	15.13	5.159	31.33	25.38	23.15	16.57	18.90	16.13
So-TVAE <sub>5</sub>	16.26	5.618	29.24	24.30	20.61	14.44	14.30	12.17
So-TVAE <sub>10</sub>	14.57	4.806	27.45	22.94	19.87	14.20	11.88	10.22

Table 4. Comparison of comment generative diversity, where Br@k and Bs@k are short for  $BLEU_{ref}$  and  $BLEU_{self}$ . 3,5,10 annotates the results when setting N = 3, 5, 10. All values are reported as percentage (%).  $\downarrow$  indicates that the performance is better with a lower score.

commenting, an unfavorable situation of data imbalance is that with the absence of comment samples of corresponding sentiment, the model is difficult to learn this type of comment information and tends to generate an empty sentence. Thus, we use the model with and without batch attention module to generate N (3, 5, and 10) comments for all 3, 768 samples in the Livebot test split, exploring the distribution of meaningful (not empty) comment numbers.

Figure 3 shows the distribution results. Obviously, we can observe that the model with batch attention module can generate more meaningful comments than without it. Taking the 10 sentiments situation as an example, 3, 094 samples can generate comments for each sentiment using the full model, while only 2, 084 samples can generate all sentimental comments without batch attention. These results further prove that our proposed batch-attention module can effectively alleviate the problem of data imbalance in sentiment-guided live video commenting.

4.5.4 *Contribution of Co-attention Module*. Compared with the model without co-attention, the full model shows a huge improvement in performance, validating the effectiveness of the co-attention module for multi-modal interaction.

4.5.5 Contribution of hyper-parameters in loss function. By implementing the control variable method on hyper-parameters  $\beta$  and  $\gamma$  in sequence, we obtain a suitable setting for hyper-parameters of  $\beta = 2$  and  $\gamma = 0.3$ . This conclusion holds for both datasets. In addition, within a wide range of hyper-parameters ( $\beta$  in [1, 2],  $\gamma$  in [0.3, 1]), the model exhibits roughly the same performance, indicating the strong robustness of our model on hyper-parameters.

# 4.6 Diversity Analysis

Based on the diversity evaluation protocol mentioned before, we evaluate the generation diversity and quality of our So-TVAE and previous models. To explore the impact of sentimental categories on generative diversity, we consider more fine-grained experiments with setting sentimental categories N to 3, 5 and 10. The comparison results are shown in Tabel 4. Clearly, our model obtains a significant improvement compared with the previous methods especially in diversity (Bs@1 from **88.90** to **27.45**), indicating that our model can effectively improve the generation diversity, further promoting the quality of generated comments. In addition, for fine-grained sentimental classification, our model achieves the best generation diversity with N = 10, but the best generation quality with N = 5 or N = 3. This is because with the refinement of sentimental classification, generation diversity simply increases. However, due to the sample limitation and increased training difficulty, the model is difficult to ensure the quality of generated comments of all sentiments, which may lead to a decline of the average generation quality. Thus, the model achieves the best average quality when the sentimental category corresponds to the sample category of the dataset.

### 111:14

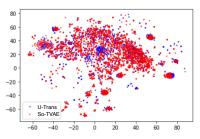


Fig. 4. Visualization of generated comments representation in 2D space with using t-SNE. We plot the scatter diagrams for 8,000 samples.

Table 5. Comparison of average points distance after dimension reduction. Random: the ideal result for reference, corresponding to uniform diversity.

Model	So-TVAE	U-Trans	Random
Distance		52.12	72.63
Normalized Distance	0.806	0.718	1.00

Further, to demonstrate the effectiveness of diversity modeling, we use the t-distributed stochastic neighbor embedding (t-SNE) [59] visualization technique to analyze the discriminability of generated comments. Specifically, we use the proposed model and baseline model U-Trans to generate comments for 8, 000 samples in the VideoIC test set, and extract a 768-dimension representation vector for each generated comment using the pre-trained text encoder BERT [33]. Figure 4 shows the visualization results of comment representation distribution after vector dimension reduction using the t-SNE [59] tool. Intuitively, we can observe the comment representation cluster produced by So-TVAE is a wider coverage compared with the baseline model, indicating that So-TVAE can generate richer content representation. In addition, we further obtain a more intuitive comparison by calculating the mean point distance of 8,000 comments after dimension reduction, with the smaller distance corresponding to less diversity. The calculation of random distribution is used as the ideal result for reference, which is the average distance of 8,000 points randomly generated in this region, representing uniform diversity. The results shown in Tabel 5 further prove that the comments provided by our So-TVAE are more discriminative and diverse.

# 4.7 Controllability Analysis

Considering the application scenarios of live video commenting, the model may be asked to generate comments of the required sentimental types. Therefore, we conduct experiments to verify the performance of the model while directly generating comments according to the sentimental types of target comments. The results are reported in Table 6. The results show that our So-TVAE exhibits excellent performance with the guidance of the required sentiment, indicating that our model can effectively generate comments of the required sentimental types. This innovation further improves the applicability of live video commenting task for social media.

# 4.8 Extensive Experiments for Cross-modal Automatic Commenting

To further demonstrate the superiority of our model in the field of cross-modal automatic commenting, we carry out some expansion experiments on another similar task image news commenting [97]. Image news commenting, which aims to generate a reasonable and fluent comment with respect to the news body and images, is a novel task proposed in response to the interaction in online news.

- **Dataset**: The Cross-Modal Comments Dataset which is collected from a popular Chinese news website called Netease News <sup>2</sup>, consists of 24,134 news and 930,656 related comments. Each news sample contains an average of 5.80 images, 54.77 words of news body and 12.19 words of news comments.
- **Metrics**: We first adopt the evaluation protocol of [97] for comparison. Then we further report the common text evaluation metrics METEOR [5] and CIDEr [77], and our proposed

<sup>2</sup>https://news.163.com

Table 6. Measurement of comment generation controllability, where R@k, MR and MRR are short for Recall@k, Mean Rank and Mean Reciprocal Rank.  $_{3,5,10}$  annotates the results when setting N = 3, 5, 10. <sup>†</sup> annotates the results generated according to the corresponding sentiments. R@k is reported as percentage (%). <sup>↓</sup> indicates that the performance is better with a lower score.

			Livebot					VideoIC		
Model	R@1	R@5	R@10	MR↓	MRR	R@1	R@5	R@10	MR↓	MRR
So-TVAE $_{3}^{\dagger}$ So-TVAE $_{5}^{\dagger}$	27.47	53.57	67.68	10.17	0.403	28.21	55.33	69.95	9.455	0.415
So-TVAE $_{5}^{\dagger}$	27.83	53.66	68.52	10.13	0.405	28.45	55.67	70.71	9.297	0.417
$\text{So-TVAE}_{10}^{\dagger}$	25.08	53.26	67.83	10.18	0.388	29.53	56.53	71.21	9.121	0.426

Table 7. Performance comparisons with the state-of-the-art methods for image news commenting. B@K, Br@k and Bs@k are short for BLEU@K, BLEU<sub>ref</sub> and BLEU<sub>self</sub>, which are all reported as percentage (%).  $\downarrow$  indicates that the performance is better with a lower score.  $\dagger$  annotates the results we reproduce on the baseline model. <sub>3,5,10</sub> annotates the results when setting N = 3, 5, 10.

Model	B@1	Rouge-L	CIDEr	Meteor	Br@1	Br@4	Bs@1↓	Bs@4↓
CMAC-S2S [97]	7.1	9.1	-	_	-	_	_	-
CMAC-Trans [97]	7.7	9.4	_	_	_	_	_	_
CMAC-S2S <sup>†</sup> [97]	7.12	8.41	3.92	3.19	26.03	3.128	98.81	97.72
CMAC-Trans <sup>†</sup> [97]	7.34	9.06	3.41	3.43	29.08	4.588	97.69	96.95
So-TVAE <sub>3</sub>	8.47	9.77	7.69	4.46	40.30	4.827	23.04	17.87
So-TVAE <sub>5</sub>	8.38	9.56	7.41	4.19	36.15	4.410	21.02	17.01
So-TVAE <sub>10</sub>	7.96	9.34	9.14	3.74	35.12.	4.376	20.66	15.18

diversity metrics. For the diversity evaluation metrics, the baseline models are paired with beam search to generate multiple comments to compare.

• **Details**: We use the following two baseline methods: CMAC-S2S and CMAC-Trans [97]. For our So-TVAE, we conduct experiments based on different sentimental categories for comparison. The network parameters, optimizer and learning rate are fully similar to the above settings on dataset Livebot.

Table 7 summarizes the performance comparisons between the state-of-the-art models and our So-TVAE. In general, our So-TVAE outperforms the baseline models in all metrics and achieves the new SOTA. Similarly, So-TVAE brings significant improvements in diversity metrics (Br@1 from **29.08** to **40.30** and Bs@1 from **97.69** to **20.66**), again demonstrating the superiority of our diversity encoding. Moreover, the improvement of our model in the CIDEr score reached **133.2%** compared with the baseline models, as the CIDEr metric is more similar to the human judging mechanism, indicating that our model can generate more human-like comments for the image news commenting task.

# 4.9 Qualitative Analysis

To provide a more direct qualitative comparison, we further visualize some representative results. Firstly, to more intuitively exhibit the benefits of batch attention module for data imbalance problem, we visualize a generation case of the model variants with or without batch attention, with fine-grain sentimental category N = 5. As shown in Figure 6, in the context of a significant lack of negative and neutral comments, our So-TVAE with batch attention can generate diverse and related comments of all sentiments, indicating that the batch attention module based on sample relationship learning effectively introduces virtual samples to assist the learning of missing sentiments (sentiment type 4 and 5). Secondly, Figure 5 exhibits several live video commenting results of the baseline models and our So-TVAE, coupled with the video frames and contextual comments. We report the comments generated by So-TVAE under the guidance of three different sentimental types: positive

#### 111:16



Fig. 5. Examples of generated comments by the baseline and So-TVAE for live video commenting. Green: positive comments. Red: neutral comments. Blue: negative comments. Context: human posted comments in context. The underline marks the generated comments of predicted sentimental type.

Title: 【钢琴】打上花火! "[Piano] Let off fireworks!"	Context	W/o batch attention	Full model
A Charges	曲子太美了 (What a beautiful song) 好听啊啊啊啊啊! (That sounds great! Ahahahahah) 太好听了 (That sounds great) 太棒了 (That's great)	0: <u>太好听了! !</u> (That sounds great! !) 1: 很棒 (good) 2: 哨哨哨哨啊啊 (Ahahahahah) 3: 4:	0: <u>太好听了!!</u> <u>That sounds great!!</u> ) 1: 音色很好 (The sound is good) 2: 我想学钢琴了 (I want to learn piano now) 3: 很难吧 (It's difficult) 4: 現日 (Moyed to tears)

Fig. 6. Example of generated comments by the model variants with or without batch attention for N = 5. 0, 1, 2, 3, and 4 respectively correspond to positive, slightly positive, neutral, slightly negative, and negative.

(green), neutral (red), and negative (blue), where the predicted sentimental type is underlined. Generally, compared with the baseline model, our So-TVAE produces more accurate and detailed comments in the single generation case. Taking the image of Figure 5 (b) as an example, our model generates a more detailed and accurate phrase "tired", while the baseline models only predict a high-frequency phrase "the first day". On the one hand, as we can see from Figure 5, by choosing different sentimental types, the current model can successfully generate comments of different sentiments for a single video frame. On the other hand, after selecting the same sentimental type, our model can generate comments of different semantics with the same sentiment, such as "Really good" and "The harmony is so great" in Part (d) of Figure 5. These results collectively verify the effectiveness of the sentimental diversity module and the semantic diversity module.

We also investigate the generation effect of image news commenting with qualitative results. As is shown in Figure 7, So-TVAE tends to generate more detailed and relevant comments than the baseline model, while the baseline models occasionally generate meaningless general comments. In addition, our model successfully generates relevant comments of different sentimental types, such as "Boy, you're gonna be all right" and "Poor baby" in part (b), indicating that the one-to-many modeling can make better use of the diversity information in target comments. 111:18



Fig. 7. Examples of generated comments by the baseline and So-TVAE for image news commenting. Green: positive comments. Red: neutral comments. Blue: negative comments.The underline marks the generated comments of predicted sentimental type.

In general, compared with the previous models, the sentiment-oriented multi-semantic comment generation method is more in line with human thinking habits, resulting in more humanized comments with the language characteristics of multiple perspectives and multiple sentiments.

### **5 LIMITATION ANALYSIS**

In the experiment, we observe some limitations of the model. Firstly, although our proposed batch attention module has improved the issue of data imbalance, in some samples, due to the significant lack of comments of corresponding sentiment, the model still finds it difficult to learn this type of comment information and tends to generate an empty sentence, such as the case of neutral comment in Part (d) of Figure 5. Secondly, in a more complex chatting scenario, the model learns knowledge, but may still generate incorrect comments, such as the comment "My youth, my youth, my youth, my youth, my youth, in Part (c) of Figure 5. Finally, although our model has effectively implemented the multi-modal information encoding for the ALVC task, the rich multi-modal information on video frames which can be obtained through optical character recognition, and so on. Therefore, further solving the issue of data imbalance, enhancing the learning of hard samples, and fully utilizing the multi-modal information, all are feasible developing directions of the ALVC tasks.

# 6 CONCLUSION

In this paper, we propose a Sentiment-oriented Transformer-based Variational Autoencoder (So-TVAE) for the ALVC task which can achieve diverse video commenting with multiple sentiments and multiple semantics. Specifically, we propose a sentiment-oriented diversity encoder to model the rich semantic diversity information and the sentimental diversity information in the target comments. To alleviate the mode imbalance problem, we propose a novel sentiment-oriented random mask mechanism to ensure the quality and diversity of the generation model. In addition, we also propose a batch attention module to model the sample relationship, which is useful to address the problem of missing sentimental samples caused by data imbalance. Extensive experiments verify the effectiveness of our proposed So-TVAE in both quality and diversity. In the future, our work can inspire other approaches to explore the sentiment-oriented live video commenting task and further encourage human-interacted comment generation.

### ACKNOWLEDGMENTS

### REFERENCES

- Nayyer Aafaq, Naveed Akhtar, Wei Liu, Syed Zulqarnain Gilani, and Ajmal Mian. 2019. Spatio-temporal dynamics and semantic attribute enriched visual encoding for video captioning. In Proceedings of the IEEE/CVF conference on computer vision and pattern recognition. 12487–12496.
- [2] Nayyer Aafaq, Ajmal Mian, Wei Liu, Syed Zulqarnain Gilani, and Mubarak Shah. 2019. Video description: A survey of methods, datasets, and evaluation metrics. ACM Computing Surveys (CSUR) 52, 6 (2019), 1–37.
- [3] Peter Anderson, Xiaodong He, Chris Buehler, Damien Teney, Mark Johnson, Stephen Gould, and Lei Zhang. 2018. Bottom-up and top-down attention for image captioning and visual question answering. In *Proceedings of the IEEE conference on computer vision and pattern recognition*. 6077–6086.
- [4] Qingchun Bai, Qinmin Vivian Hu, Linhui Ge, and Liang He. 2019. Stories that big danmaku data can tell as a new media. IEEE Access 7 (2019), 53509–53519.
- [5] Satanjeev Banerjee and Alon Lavie. 2007. METEOR: An automatic metric for MT evaluation with improved correlation with human judgments. In Association for Computational Linguistics, ACL, 2007. 65–72.
- [6] Samy Bengio, Oriol Vinyals, Navdeep Jaitly, and Noam Shazeer. 2015. Scheduled sampling for sequence prediction with recurrent neural networks. *Advances in neural information processing systems* 28 (2015).
- [7] S. R. Bowman, L. Vilnis, O. Vinyals, A. M. Dai, and S. Bengio. 2015. Generating Sentences from a Continuous Space. Computer Science (2015).
- [8] Shan Cao, Gaoyun An, Zhenxing Zheng, and Zhiyong Wang. 2022. Vision-Enhanced and Consensus-Aware Transformer for Image Captioning. *IEEE Transactions on Circuits and Systems for Video Technology* 32, 10 (2022), 7005–7018.
- [9] Jingwen Chen, Yingwei Pan, Yehao Li, Ting Yao, Hongyang Chao, and Tao Mei. 2023. Retrieval Augmented Convolutional Encoder-Decoder Networks for Video Captioning. ACM Transactions on Multimedia Computing, Communications and Applications 19, 1s (2023), 1–24.
- [10] Kezhen Chen, Qiuyuan Huang, Daniel McDuff, Xiang Gao, Hamid Palangi, Jianfeng Wang, Kenneth Forbus, and Jianfeng Gao. 2021. Nice: Neural image commenting with empathy. In *Findings of the Association for Computational Linguistics: EMNLP 2021.* 4456–4472.
- [11] Tianlang Chen, Zhongping Zhang, Quanzeng You, Chen Fang, Zhaowen Wang, Hailin Jin, and Jiebo Luo. 2018. "Factual"or"Emotional": Stylized Image Captioning with Adaptive Learning and Attention. In Proceedings of the european conference on computer vision (ECCV). 519–535.
- [12] Weidong Chen, Guorong Li, Xinfeng Zhang, Shuhui Wang, Liang Li, and Qingming Huang. 2023. Weakly Supervised Text-based Actor-Action Video Segmentation by Clip-level Multi-instance Learning. ACM Transactions on Multimedia Computing, Communications and Applications 19, 1 (2023), 1–22.
- [13] Xu Chen, Yongfeng Zhang, Qingyao Ai, Hongteng Xu, Junchi Yan, and Zheng Qin. 2017. Personalized key frame recommendation. In Proceedings of the 40th international ACM SIGIR conference on research and development in information retrieval. 315–324.
- [14] Qishang Cheng, Hongliang Li, Qingbo Wu, and King Ngi Ngan. 2021. BA<sup>^</sup> 2M: A Batch Aware Attention Module for Image Classification. arXiv preprint arXiv:2103.15099 (2021).
- [15] Ronan Collobert, Awni Hannun, and Gabriel Synnaeve. 2019. A fully differentiable beam search decoder. In International Conference on Machine Learning. PMLR, 1341–1350.
- [16] Marcella Cornia, Lorenzo Baraldi, Giuseppe Serra, and Rita Cucchiara. 2018. Paying more attention to saliency: Image captioning with saliency and context attention. ACM Transactions on Multimedia Computing, Communications, and Applications (TOMM) 14, 2 (2018), 1–21.
- [17] Yin Cui, Menglin Jia, Tsung-Yi Lin, Yang Song, and Serge Belongie. 2019. Class-balanced loss based on effective number of samples. In Proceedings of the IEEE/CVF conference on computer vision and pattern recognition. 9268–9277.
- [18] Shanshan Dong, Tianzi Niu, Xin Luo, Wu Liu, and Xinshun Xu. 2023. Semantic Embedding Guided Attention with Explicit Visual Feature Fusion for Video Captioning. ACM Transactions on Multimedia Computing, Communications and Applications 19, 2 (2023), 1–18.
- [19] Chaoqun Duan, Lei Cui, Shuming Ma, Furu Wei, Conghui Zhu, and Tiejun Zhao. 2020. Multimodal matching transformer for live commenting. ECAI, (2020).
- [20] Ali Farhadi, Mohsen Hejrati, Mohammad Amin Sadeghi, Peter Young, Cyrus Rashtchian, Julia Hockenmaier, and David Forsyth. 2010. Every picture tells a story: Generating sentences from images. In Computer Vision–ECCV 2010: 11th European Conference on Computer Vision, September 5-11, 2010, Proceedings, Part IV 11. Springer, 15–29.
- [21] Chuang Gan, Zhe Gan, Xiaodong He, Jianfeng Gao, and Li Deng. 2017. Stylenet: Generating attractive visual captions with styles. In *Proceedings of the IEEE conference on computer vision and pattern recognition*. 3137–3146.
- [22] Junlong Gao, Shiqi Wang, Shanshe Wang, Siwei Ma, and Wen Gao. 2019. Self-critical n-step training for image captioning. In *Proceedings of the IEEE/CVF Conference on Computer Vision and Pattern Recognition*. 6300–6308.

- [23] Yunchao Gong, Liwei Wang, Micah Hodosh, Julia Hockenmaier, and Svetlana Lazebnik. 2014. Improving imagesentence embeddings using large weakly annotated photo collections. In Computer Vision–ECCV 2014. 529–545.
- [24] Longteng Guo, Jing Liu, Peng Yao, Jiangwei Li, and Hanqing Lu. 2019. Mscap: Multi-style image captioning with unpaired stylized text. In Proceedings of the IEEE/CVF Conference on Computer Vision & Pattern Recognition. 4204–4213.
- [25] Kaiming He, Xiangyu Zhang, Shaoqing Ren, and Jian Sun. 2016. Deep Residual Learning for Image Recognition. In Conference on Computer Vision and Pattern Recognition (CVPR).
- [26] Sepp Hochreiter and Jürgen Schmidhuber. 1997. Long short-term memory. Neural computation 9, 8 (1997), 1735–1780.
- [27] Micah Hodosh, Peter Young, and Julia Hockenmaier. 2015. Framing Image Description as a Ranking Task: Data, Models and Evaluation Metrics. *Journal of Artificial Intelligence Research* 47, 1 (2015), 853–899.
- [28] Ruibing Hou, Hong Chang, Bingpeng Ma, Shiguang Shan, and Xilin Chen. 2019. Cross attention network for few-shot classification. Advances in neural information processing systems 32 (2019).
- [29] Zhi Hou, Baosheng Yu, and Dacheng Tao. 2022. Batchformer: Learning to explore sample relationships for robust representation learning. In *Proceedings of the IEEE/CVF Conference on Computer Vision and Pattern Recognition*.
- [30] Zhiting Hu, Zichao Yang, Xiaodan Liang, Ruslan Salakhutdinov, and Eric P Xing. 2017. Toward controlled generation of text. In *International conference on machine learning*. PMLR, 1587–1596.
- [31] Lun Huang, Wenmin Wang, Jie Chen, and Xiao-Yong Wei. 2019. Attention on attention for image captioning. In Proceedings of the IEEE/CVF international conference on computer vision. 4634–4643.
- [32] Weitao Jiang, Weixuan Wang, and Haifeng Hu. 2021. Bi-directional co-attention network for image captioning. ACM Transactions on Multimedia Computing, Communications, and Applications (TOMM) 17, 4 (2021), 1–20.
- [33] Jacob Devlin Ming-Wei Chang Kenton and Lee Kristina Toutanova. 2019. Bert: Pre-training of deep bidirectional transformers for language understanding. In Proceedings of naacL-HLT, Vol. 1. 2.
- [34] W. Kim, Y. Ahn, D. Kim, and K. H. Lee. 2022. Emp-RFT: Empathetic Response Generation via Recognizing Feature Transitions between Utterances. In Proceedings of the 2022 Conference of the North American Chapter of the Association for Computational Linguistics: Human Language Technologies, NAACL 2022.
- [35] Diederik P Kingma and Jimmy Ba. 2014. Adam: A method for stochastic optimization. Computer Science (2014).
- [36] Durk P Kingma, Shakir Mohamed, Danilo Jimenez Rezende, and Max Welling. 2014. Semi-supervised learning with deep generative models. Advances in neural information processing systems 27 (2014).
- [37] Diederik P Kingma and Max Welling. 2014. Auto-encoding variational bayes. In International Conference on Learning Representations (ICLR) (2014).
- [38] Ryan Kiros, Ruslan Salakhutdinov, and Rich Zemel. 2014. Multimodal neural language models. In International conference on machine learning. PMLR, 595–603.
- [39] Atsuhiro Kojima, Takeshi Tamura, and Kunio Fukunaga. 2002. Natural Language Description of Human Activities from Video Images Based on Concept Hierarchy of Actions. *International Journal of Computer Vision* 50, 2 (2002), 171–184.
- [40] N. Krishnamoorthy, G. Malkarnenkar, R. J. Mooney, K. Saenko, and S. Guadarrama. 2013. Generating natural-language video descriptions using text-mined knowledge. AAAI Press (2013).
- [41] Girish Kulkarni, Visruth Premraj, Vicente Ordonez, Sagnik Dhar, Siming Li, Yejin Choi, Alexander C Berg, and Tamara L Berg. 2013. Babytalk: Understanding and generating simple image descriptions. *IEEE transactions on pattern* analysis and machine intelligence 35, 12 (2013), 2891–2903.
- [42] Shankar Kumar and Bill Byrne. 2004. Minimum bayes-risk decoding for statistical machine translation. In Proceedings of the Human Language Technology Conference of the North American Chapter of the Association for Computational Linguistics: HLT-NAACL 2004. 169–176.
- [43] Marie-Anne Lachaux, Armand Joulin, and Guillaume Lample. 2020. Target conditioning for one-to-many generation. In Conference on Empirical Methods in Natural Language Processing (EMNLP).
- [44] Chenchen Li, Jialin Wang, Hongwei Wang, Miao Zhao, Wenjie Li, and Xiaotie Deng. 2019. Visual-texual emotion analysis with deep coupled video and dammu neural networks. *IEEE Transactions on Multimedia* 22, 6 (2019), 1634–1646.
- [45] Siming Li, Girish Kulkarni, Tamara L Berg, Alexander C Berg, and Yejin Choi. 2011. Composing simple image descriptions using web-scale n-grams. *Association for Computational Linguistics* (2011).
- [46] Shimin Li, Hang Yan, and Xipeng Qiu. 2022. Contrast and generation make bart a good dialogue emotion recognizer. In Proceedings of the AAAI Conference on Artificial Intelligence, Vol. 36. 11002–11010.
- [47] Wei Li, Jingjing Xu, Yancheng He, Shengli Yan, Yunfang Wu, et al. 2019. Coherent comment generation for chinese articles with a graph-to-sequence model. In Proceedings of the 57th Conference of the Association for Computational Linguistics, ACL 2019.
- [48] Yehao Li, Ting Yao, Rui Hu, Tao Mei, and Yong Rui. 2016. Video ChatBot: Triggering Live Social Interactions by Automatic Video Commenting. In Proceedings of the 24th ACM international conference on Multimedia. 757–758.
- [49] Shengcai Liao and Ling Shao. 2022. Graph sampling based deep metric learning for generalizable person reidentification. In Proceedings of the IEEE/CVF Conference on Computer Vision and Pattern Recognition. 7359–7368.

- [50] Jongin Lim, Sangdoo Yun, Seulki Park, and Jin Young Choi. 2022. Hypergraph-induced semantic tuplet loss for deep metric learning. In Proceedings of the IEEE/CVF Conference on Computer Vision and Pattern Recognition. 212–222.
- [51] Zhaojiang Lin, Genta Indra Winata, and Pascale Fung. 2019. Learning comment generation by leveraging usergenerated data. In ICASSP 2019-2019 IEEE International Conference on Acoustics, Speech and Signal Processing (ICASSP). IEEE, 7225–7229.
- [52] S. Liu, Z. Zhu, Y. Ning, S. Guadarrama, and K. Murphy. 2017. Improved Image Captioning via Policy Gradient optimization of SPIDEr, In IEEE International Conference on Computer Vision, ICCV. IEEE (2017).
- [53] Xihui Liu, Hongsheng Li, Jing Shao, Dapeng Chen, and Xiaogang Wang. 2018. Show, tell and discriminate: Image captioning by self-retrieval with partially labeled data. In Proceedings of the European conference on computer vision (ECCV). 338–354.
- [54] Huimin Lu, Rui Yang, Zhenrong Deng, Yonglin Zhang, Guangwei Gao, and Rushi Lan. 2021. Chinese image captioning via fuzzy attention-based DenseNet-BiLSTM. ACM Transactions on Multimedia Computing, Communications, and Applications (TOMM) 17, 1s (2021), 1–18.
- [55] Jiasen Lu, Caiming Xiong, Devi Parikh, and Richard Socher. 2017. Knowing when to look: Adaptive attention via a visual sentinel for image captioning. In Proceedings of the IEEE conference on computer vision and pattern recognition.
- [56] Guangyi Lv, Tong Xu, Enhong Chen, Qi Liu, and Yi Zheng. 2016. Reading the Videos: Temporal Labeling for Crowdsourced Time-Sync Videos Based on Semantic Embedding. AAAI Press (2016).
- [57] Guangyi Lv, Kun Zhang, Le Wu, Enhong Chen, Tong Xu, Qi Liu, and Weidong He. 2019. Understanding the users and videos by mining a novel danmu dataset. *IEEE Transactions on Big Data* 8, 2 (2019), 535–551.
- [58] Shuming Ma, Lei Cui, Damai Dai, Furu Wei, and Xu Sun. 2019. Livebot: Generating live video comments based on visual and textual contexts. In Proceedings of the AAAI Conference on Artificial Intelligence, Vol. 33. 6810–6817.
- [59] Laurens. Van Der Maaten. and Hinton Geoffrey. 2008. Visualizing Data using t-SNE. Journal of Machine Learning Research 9, 2605 (2008), 2579–2605.
- [60] Xin Man, Deqiang Ouyang, Xiangpeng Li, Jingkuan Song, and Jie Shao. 2022. Scenario-aware recurrent transformer for goal-directed video captioning. ACM Transactions on Multimedia Computing, Communications, and Applications (TOMM) 18, 4 (2022), 1–17.
- [61] Alexander Mathews, Lexing Xie, and Xuming He. 2016. Senticap: Generating image descriptions with sentiments. In Proceedings of the AAAI conference on artificial intelligence, Vol. 30.
- [62] Muhammad Ferjad Naeem, Yongqin Xian, Federico Tombari, and Zeynep Akata. 2021. Learning graph embeddings for compositional zero-shot learning. In Proceedings of the IEEE/CVF Conference on Computer Vision and Pattern Recognition. 953–962.
- [63] Boxiao Pan, Haoye Cai, De-An Huang, Kuan-Hui Lee, Adrien Gaidon, Ehsan Adeli, and Juan Carlos Niebles. 2020. Spatio-temporal graph for video captioning with knowledge distillation. In Proceedings of the IEEE/CVF Conference on Computer Vision and Pattern Recognition. 10870–10879.
- [64] Mengshi Qi, Yunhong Wang, Annan Li, and Jiebo Luo. 2020. Sports Video Captioning via Attentive Motion Representation and Group Relationship Modeling. *IEEE Transactions on Circuits and Systems for Video Technology* 30, 8 (2020), 2617–2633. https://doi.org/10.1109/TCSVT.2019.2921655
- [65] Lianhui Qin, Lemao Liu, Victoria Bi, Yan Wang, Xiaojiang Liu, Zhiting Hu, Hai Zhao, and Shuming Shi. 2018. Automatic article commenting: the task and dataset. In ACL.
- [66] S. J. Rennie, E. Marcheret, Y. Mroueh, J. Ross, and V. Goel. 2017. Self-critical Sequence Training for Image Captioning, In IEEE Conference on Computer Vision and Pattern Recognition, CVPR, . IEEE (2017).
- [67] Danilo Jimenez Rezende, Shakir Mohamed, and Daan Wierstra. 2014. Stochastic backpropagation and approximate inference in deep generative models. In *International conference on machine learning*. PMLR, 1278–1286.
- [68] Sahand Sabour, Chujie Zheng, and Minlie Huang. 2022. Cem: Commonsense-aware empathetic response generation. In Proceedings of the AAAI Conference on Artificial Intelligence, Vol. 36. 11229–11237.
- [69] Huajie Shao, Shuochao Yao, Dachun Sun, Aston Zhang, Shengzhong Liu, Dongxin Liu, Jun Wang, and Tarek Abdelzaher. 2020. Controlvae: Controllable variational autoencoder. In *International Conference on Machine Learning*. PMLR.
- [70] Tianxiao Shen, Myle Ott, Michael Auli, and Marc'Aurelio Ranzato. 2019. Mixture models for diverse machine translation: Tricks of the trade. In *International conference on machine learning*. PMLR, 5719–5728.
- [71] Wenxian Shi, Hao Zhou, Ning Miao, and Lei Li. 2020. Dispersed Exponential Family Mixture VAEs for Interpretable Text Generation. In International Conference on Machine Learning. PMLR, 8840–8851.
- [72] Yaya Shi, Haiyang Xu, Chunfeng Yuan, Bing Li, Weiming Hu, and Zheng-Jun Zha. 2023. Learning Video-Text Aligned Representations for Video Captioning. ACM Transactions on Multimedia Computing, Communications and Applications 19, 2 (2023), 1–21.
- [73] Chen Sun, Chuang Gan, and Ram Nevatia. 2015. Automatic concept discovery from parallel text and visual corpora. In Proceedings of the IEEE international conference on computer vision. 2596–2604.

- [74] Ganchao Tan, Daqing Liu, Meng Wang, and Zheng-Jun Zha. 2020. Learning to discretely compose reasoning module networks for video captioning. In Proceedings of the Twenty-Ninth International Joint Conference on Artificial Intelligence, IJCAI.
- [75] Hao Tian, Can Gao, Xinyan Xiao, Hao Liu, Bolei He, Hua Wu, Haifeng Wang, and Feng Wu. 2020. SKEP: Sentiment knowledge enhanced pre-training for sentiment analysis. Association for Computational Linguistics, ACL (2020).
- [76] Ashish Vaswani, Noam Shazeer, Niki Parmar, Jakob Uszkoreit, Llion Jones, Aidan N Gomez, Łukasz Kaiser, and Illia Polosukhin. 2017. Attention is all you need. Advances in neural information processing systems 30 (2017).
- [77] R. Vedantam, C. L. Zitnick, and D. Parikh. 2015. CIDEr: Consensus-based Image Description Evaluation. In 2015 IEEE Conference on Computer Vision and Pattern Recognition (CVPR).
- [78] Subhashini Venugopalan, Marcus Rohrbach, Jeffrey Donahue, Raymond Mooney, Trevor Darrell, and Kate Saenko. 2015. Sequence to sequence-video to text. In *Proceedings of the IEEE international conference on computer vision*.
- [79] S. Venugopalan, H. Xu, J. Donahue, M. Rohrbach, and K. Saenko. 2014. Translating Videos to Natural Language Using Deep Recurrent Neural Networks. *Computer Science* (2014).
- [80] Oriol Vinyals, Alexander Toshev, Samy Bengio, and Dumitru Erhan. 2015. Show and tell: A neural image caption generator. In Proceedings of the IEEE conference on computer vision and pattern recognition. 3156–3164.
- [81] Bairui Wang, Lin Ma, Wei Zhang, and Wei Liu. 2018. Reconstruction network for video captioning. In Proceedings of the IEEE conference on computer vision and pattern recognition. 7622–7631.
- [82] Cheng Wang, Haojin Yang, and Christoph Meinel. 2018. Image captioning with deep bidirectional LSTMs and multi-task learning. ACM Transactions on Multimedia Computing, Communications, and Applications (TOMM) 14, 2s (2018), 1–20.
- [83] Liwei Wang, Alexander G. Schwing, and Svetlana Lazebnik. 2017. Diverse and Accurate Image Description Using a Variational Auto-Encoder with an Additive Gaussian Encoding Space. Advances in Neural Information Processing Systems (NIPS) (2017).
- [84] Teng Wang, Huicheng Zheng, Mingjing Yu, Qian Tian, and Haifeng Hu. 2021. Event-Centric Hierarchical Representation for Dense Video Captioning. IEEE Transactions on Circuits and Systems for Video Technology (2021).
- [85] Weiying Wang, Jieting Chen, and Qin Jin. 2020. VideoIC: A Video Interactive Comments Dataset and Multimodal Multitask Learning for Comments Generation. In *The 28th ACM International Conference on Multimedia*.
- [86] Wenlin Wang, Zhe Gan, Hongteng Xu, Ruiyi Zhang, Guoyin Wang, Dinghan Shen, Changyou Chen, and Lawrence Carin. 2019. Topic-guided variational autoencoders for text generation. *CoRR* abs/1903.07137 (2019).
- [87] Xiaodong Wang, Ye Tian, Rongheng Lan, Wen Yang, and Xinming Zhang. 2019. Beyond the Watching: Understanding Viewer Interactions in Crowdsourced Live Video Broadcasting Services. *IEEE Transactions on Circuits and Systems for Video Technology* 29, 11 (2019), 3454–3468.
- [88] Xiangyu Wang and Chengqing Zong. 2021. Distributed representations of emotion categories in emotion space. In Proceedings of the 59th Annual Meeting of the Association for Computational Linguistics and the 11th International Joint Conference on Natural Language Processing (Volume 1: Long Papers). 2364–2375.
- [89] Haiyang Wei, Zhixin Li, Feicheng Huang, Canlong Zhang, Huifang Ma, and Zhongzhi Shi. 2021. Integrating scene semantic knowledge into image captioning. ACM Transactions on Multimedia Computing, Communications, and Applications (TOMM) 17, 2 (2021), 1–22.
- [90] Tsung Hsien Wen, Yishu Miao, Phil Blunsom, and Steve Young. 2017. Latent Intention Dialogue Models. In International Conference on Machine Learning (ICML).
- [91] Hao Wu, Gareth James F Jones, and Franois Pitié. 2021. Knowing Where and What to Write in Automated Live Video Comments: A Unified Multi-Task Approach. In International Conference on Multimodal Interaction (ICMI).
- [92] Le Wu, Lei Chen, Yonghui Yang, Richang Hong, Yong Ge, Xing Xie, and Meng Wang. 2019. Personalized multimedia item and key frame recommendation. In *IJCAI*.
- [93] Jun Xu, Ting Yao, Yongdong Zhang, and Tao Mei. 2017. Learning multimodal attention LSTM networks for video captioning. In Proceedings of the 25th ACM international conference on Multimedia. 537–545.
- [94] Kelvin Xu, Jimmy Ba, Ryan Kiros, Kyunghyun Cho, Aaron Courville, Ruslan Salakhudinov, Rich Zemel, and Yoshua Bengio. 2015. Show, attend and tell: Neural image caption generation with visual attention. In *International conference* on machine learning. PMLR, 2048–2057.
- [95] Hanqi Yan, Lin Gui, Gabriele Pergola, and Yulan He. 2021. Position bias mitigation: A knowledge-aware graph model for emotion cause extraction. In Proceedings of the 59th Annual Meeting of the Association for Computational Linguistics and the 11th International Joint Conference on Natural Language Processing (Volume 1: Long Papers).
- [96] Liang Yang, Haifeng Hu, Songlong Xing, and Xinlong Lu. 2020. Constrained lstm and residual attention for image captioning. ACM Transactions on Multimedia Computing, Communications, and Applications (TOMM) 16, 3 (2020), 1–18.
- [97] Pengcheng Yang, Zhihan Zhang, Fuli Luo, Lei Li, Chengyang Huang, and Xu Sun. 2019. Cross-modal commentator: Automatic machine commenting based on cross-modal information. In Proceedings of the 57th Annual Meeting of the

ACM Trans. Multimedia Comput. Commun. Appl., Vol. 37, No. 4, Article 111. Publication date: August 2023.

Association for Computational Linguistics. 2680–2686.

- [98] Wenmian Yang, Wenyuan Gao, Xiaojie Zhou, Weijia Jia, Shaohua Zhang, and Yutao Luo. 2019. Herding effect based attention for personalized time-sync video recommendation. In 2019 IEEE International Conference on Multimedia and Expo (ICME). IEEE, 454–459.
- [99] Wenmain Yang, Kun Wang, Na Ruan, Wenyuan Gao, and Yunyong Zhang. 2019. Time-Sync Video Tag Extraction Using Semantic Association Graph. ACM Transactions on Knowledge Discovery from Data 13, 4 (2019), 1–24.
- [100] Li Yao, Atousa Torabi, Kyunghyun Cho, Nicolas Ballas, Christopher Pal, Hugo Larochelle, and Aaron Courville. 2015. Describing videos by exploiting temporal structure. In *Proceedings of the IEEE international conference on computer vision*. 4507–4515.
- [101] Huanyu Yu, Shuo Cheng, Bingbing Ni, Minsi Wang, Jian Zhang, and Xiaokang Yang. 2018. Fine-grained video captioning for sports narrative. In Proceedings of the IEEE Conference on Computer Vision and Pattern Recognition.
- [102] Jun Yu, Jing Li, Zhou Yu, and Qingming Huang. 2020. Multimodal Transformer With Multi-View Visual Representation for Image Captioning. *IEEE Transactions on Circuits and Systems for Video Technology* 30, 12 (2020), 4467–4480. https://doi.org/10.1109/TCSVT.2019.2947482
- [103] Jin Yuan, Lei Zhang, Songrui Guo, Yi Xiao, and Zhiyong Li. 2020. Image captioning with a joint attention mechanism by visual concept samples. ACM Transactions on Multimedia Computing, Communications, and Applications (TOMM) 16, 3 (2020), 1–22.
- [104] Mengqi Yuan, Bing-Kun Bao, Zhiyi Tan, and Changsheng Xu. 2023. Adaptive Text Denoising Network for Image Caption Editing. ACM Transactions on Multimedia Computing, Communications and Applications 19, 1s (2023), 1–18.
- [105] W. Zeng, A. Abuduweili, L. Li, and P. Yang. 2019. Automatic Generation of Personalized Comment Based on User Profile. In Proceedings of the 57th Conference of the Association for Computational Linguistics, ACL 2019.
- [106] Zehua Zeng, Neng Gao, Cong Xue, and Chenyang Tu. 2021. PLVCG: A Pretraining Based Model for Live Video Comment Generation. In Advances in Knowledge Discovery and Data Mining: 25th Pacific-Asia Conference, PAKDD 2021, Virtual Event, May 11–14, 2021, Proceedings, Part II. Springer, 690–702.
- [107] Ziqi Zhang, Yaya Shi, Chunfeng Yuan, Bing Li, Peijin Wang, Weiming Hu, and Zheng-Jun Zha. 2020. Object relational graph with teacher-recommended learning for video captioning. In Proceedings of the IEEE/CVF conference on computer vision and pattern recognition. 13278–13288.
- [108] Zhiwang Zhang, Dong Xu, Wanli Ouyang, and Chuanqi Tan. 2020. Show, Tell and Summarize: Dense Video Captioning Using Visual Cue Aided Sentence Summarization. *IEEE Transactions on Circuits and Systems for Video Technology* 30, 9 (2020), 3130–3139. https://doi.org/10.1109/TCSVT.2019.2936526
- [109] Zhihan Zhang, Zhiyi Yin, Shuhuai Ren, Xinhang Li, and Shicheng Li. 2020. Dca: Diversified co-attention towards informative live video commenting. In Natural Language Processing and Chinese Computing: 9th CCF International Conference, NLPCC 2020, Zhengzhou, China, October 14–18, 2020, Proceedings, Part II 9. Springer, 3–15.
- [110] Tiancheng Zhao, Kyusong Lee, and Maxine Eskenazi. 2018. Unsupervised discrete sentence representation learning for interpretable neural dialog generation. In Association for Computational Linguistics, ACL(1).
- [111] Tiancheng Zhao, Ran Zhao, and Maxine Eskenazi. 2017. Learning discourse-level diversity for neural dialog models using conditional variational autoencoders. In Association for Computational Linguistics, ACL(1).
- [112] Wentian Zhao, Xinxiao Wu, and Xiaoxun Zhang. 2020. Memcap: Memorizing style knowledge for image captioning. In Proceedings of the AAAI Conference on Artificial Intelligence, Vol. 34. 12984–12992.
- [113] ZS Zhao, HX Gao, and Q Sun. 2018. Latest development of the theory framework, derivative model and application of genera-tive adversarial nets. J Chin Comput Syst 39, 12 (2018), 2602–2606.
- [114] Zengshun Zhao, Qian Sun, Haoran Yang, Heng Qiao, Zhigang Wang, and Dapeng Oliver Wu. 2019. Compression artifacts reduction by improved generative adversarial networks. *EURASIP Journal on Image and Video Processing* 2019, 1 (2019), 1–7.
- [115] Chunting Zhou and Graham Neubig. 2017. Multi-space variational encoder-decoders for semi-supervised labeled sequence transduction. Proceedings of the 55th Annual Meeting of the Association for Computational Linguistics (2017).
- [116] Qile Zhu, Jianlin Su, Wei Bi, Xiaojiang Liu, Xiyao Ma, Xiaolin Li, and Dapeng Wu. 2020. A batch normalized inference network keeps the KL vanishing away. In Proceedings of the 58th Annual Meeting of the Association for Computational Linguistics, ACL 2020.
- [117] Yizhe Zhu, Mohamed Elhoseiny, Bingchen Liu, Xi Peng, and Ahmed Elgammal. 2018. A generative adversarial approach for zero-shot learning from noisy texts. In *Proceedings of the IEEE conference on computer vision and pattern recognition*. 1004–1013.
- [118] Yaoming Zhu, Sidi Lu, Lei Zheng, Jiaxian Guo, Weinan Zhang, Jun Wang, and Yong Yu. 2018. Texygen: A benchmarking platform for text generation models. In *The 41st International ACM SIGIR Conference on Research & Development in Information Retrieval*. 1097–1100.

### A REPARAMETERIZATION TRICK

We adopt the reparameterization trick [71, 83] to solve the gradient discontinuity problem in Gaussian mixture sampling. In the sentiment-oriented diversity encoder module, our model defines the Gaussian distribution with the mean vectors and the variances vector, then obtains the latent vector through Gaussian distribution sampling. As the non-differentiability of the sampling process leads to gradient discontinuity, we adopt the reparameterization trick to enable the training and updating of the parameters of the Gaussian distribution.

The core concept is to separate the random variable sampling process from the network, to enable the gradient directly propagated to the network parameters. Specifically, based on the conversion principle between a general Gaussian distribution and a standard normal distribution, i.e.:

$$\mathcal{N}(\mu, \sigma^2) \sim \mu + \sigma \mathcal{N}(0, 1), \tag{24}$$

reparameterization transfers the randomness of the Gaussian sampling process to an independent random variable  $\epsilon$ . Taking the Gaussian mixture sampling process of equation 5 as an example, a simple and effective reparameterization function can be set as:

$$p(\mathbf{z} \mid \mathbf{s}) = \sum_{j=1}^{N} s_j(\mu_j + \sigma_j \epsilon_j), \quad \epsilon_j \sim \mathcal{N}(0, 1)$$
(25)

In this way, **z** still satisfies the Gaussian mixture distribution with the mean  $\mu$  and the variance  $\sigma^2$ , and the gradient can naturally propagate to the mean and variance, without being affected by the sampling process.

# **B** DATASETS

In this section, we provide a detailed explanation of the two live video commenting datasets Livebot [58] and VideoIC [85], which are all collected from a popular online video website, BiliBili.

- Livebot: Livebot consists of 2, 361 videos with a total duration of 114 hours and 895, 929 comments with an average words count of 9.08, forming 727, 406 samples. The dataset is split into 716, 607, 7, 031 and 3, 768 samples in the traning, testing and validating sets, respectively.
- **VideoIC**: VideoIC is a large-scale dataset which consists of 4, 951 videos with a total duration of 557 hours and 5, 330, 393 comments with an average words count of 9.14, forming 3, 364, 444 samples. The dataset is split into 3, 063, 031, 149, 021 and 152, 392 samples in the traning, testing and validating sets, respectively.

# C CO-ATTENTION MODULE

### C.1 Definition

The co-attention module adopts L Transformer encoding layers follow by a weighting layer to achieve multi-modal interaction.

$$\hat{\mathbf{X}}, \hat{\mathbf{Y}} = \text{Co-Attention}(\mathbf{X}, \mathbf{Y}),$$
 (26)

Taking *X*, *Y* as the input, and the detailed implementation is:

$$\mathbf{X}^{l} = \operatorname{Transformer}_{x}^{l}(\mathbf{X}^{l-1}, \mathbf{X}^{l-1}, \mathbf{X}^{l-1}), \quad \mathbf{Y}^{l} = \operatorname{Transformer}_{y}^{l}(\mathbf{Y}^{l-1}, \mathbf{X}^{l}, \mathbf{X}^{l}).$$
(27)

$$\hat{\mathbf{X}} = \sum_{i=1}^{\kappa} \alpha_i X_i^L, \text{ for } \{\alpha_i\}_1^k = \text{softmax}(\text{MLP}(\mathbf{X}^L)),$$
(28)

where  $\mathbf{X}^0 = \mathbf{X}$  and  $\mathbf{Y}^0 = \mathbf{Y}$ .  $\hat{\mathbf{Y}}$  is obtained with a similar processing as Equation 28.

			]	Livebot				VideoIC		
Variant	R@1	R@5	R@10	MR↓	MRR	R@1	R@5	R@10	$\mathbf{MR}^{\downarrow}$	MRR
L=2	24.10	48.86	63.35	11.90	0.366	27.99	53.98	67.29	9.900	0.402
L=4	25.58	50.12	65.40	11.20	0.384	29.25	55.17	69.77	9.530	0.420
CoA1	24.73	50.33	64.95	11.19	0.379	27.33	53.29	68.15	10.22	0.402
CoA2	22.72	48.89	63.56	11.88	0.358	22.23	49.19	64.67	11.23	0.356
So-TVAE	25.88	50.64	65.68	11.10	0.384	29.58	55.35	69.67	9.538	0.413

Table 8. More ablation results for co-attention module.

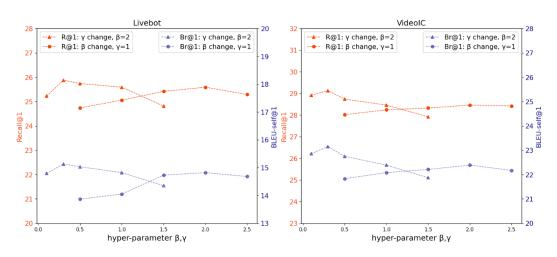


Fig. 8. The variation curves of model performance with respect to hyper-parameters  $\beta$  and  $\gamma$  in metrics Recall@1 and  $BLEU_{self}@1$ .

### C.2 More Ablation Results for Co-attention

To further explore the structural rationality of co-attention module, we compared the following variants: (1) the models with different number L of Transformer encoding layers cascaded in depth. (2) CoA1: the model with co-attention acting on  $(V_I, V_e)$ . (3) CoA2: the model with two co-attention acting on  $(V_e, V_I)$  and  $(V_I, V_e)$  respectively. The results shown in Table 8 verified the effectiveness of the co-attention module for the full model.

### D MORE ABLATION RESULTS FOR LOSS FUNCTION

We adopt the control variable method to find a suitable setting of hyper-parameters. First fixing the hyper-parameter  $\gamma = 1$ , by changing  $\beta$  with different values 0.5, 1, 1.5, the results indicate that the model achieved better performance with a higher  $\beta$ . Thus, through fine-grained hyper-parameter settings with  $\beta = 2$ , 2.5, we can obtain a suitable setting of  $\beta = 2$ . Then, by fixing  $\beta$  and following the same steps, we can obtain a suitable setting for hyper-parameters of  $\beta = 2$  and  $\gamma = 0.3$ . This conclusion holds for both datasets.

A more intuitive comparison for the ablation studies of the hyper-parameters  $\beta$  and  $\gamma$  in the loss function is provided, to illustrate the trend of model performance relative to hyper-parameters. As shown in Figure 8, obviously, our model tends to have a better performance with the higher  $\beta$  and lower  $\gamma$ , and achieves the best performance with  $\beta = 2$  and  $\gamma = 0.3$ .

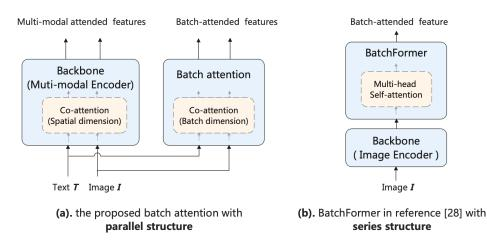


Fig. 9. A structural comparison diagram between our batch attention module and the BatchFormer module.

Table 9. More ablation studies on the improvements of our batch attention module compared with the BatchFormer module, in algorithm structure (BatchFormer & parallel structure) and attention mechanism (BatchFormer & co-attention).

Dataset	Module	Variant	R@1	R@5	R@10	MR↓	MRR	Br@1	Bs@1↓
		BatchFormer	22.93	47.64	61.94	12.33	0.354	12.66	31.55
	Batch-attention	BatchFormer & co-attention	24.54	48.75	63.29	11.73	0.366	14.84	31.46
Livebot		BatchFormer & parallel structure	24.29	48.37	63.13	11.57	0.372	14.71	31.42
	Full model	So-TVAE	25.88	50.64	65.68	11.10	0.384	15.13	31.33
		BatchFormer	29.00	53.42	67.43	10.55	0.412	22.75	20.35
	Batch-attention	BatchFormer & co-attention	29.04	54.28	68.95	10.23	0.416	23.03	19.42
VideoIC		BatchFormer & parallel structure	29.02	54.07	68.39	10.07	0.412	22.84	19.68
	Full model	So-TVAE	29.13	54.91	69.37	9.712	0.419	23.15	18.90

# E BATCH ATTENTION MODULE

# E.1 More comparison with the BatchFormer

In this section, we provide a detailed comparison of the proposed batch attention with the Batch-Former [29] module, in terms of the structural comparison diagram and ablation studies. Figure 9 exhibits a structural comparison diagram between two modules, which more intuitively demonstrates the differences of batch attention in multi-modal input, algorithm structure, and attention mechanism.

More ablation studies on the improvements of our batch attention module compared with the BatchFormer module are also conducted. As shown in Table 9, the improvements in algorithm structure (BatchFormer & parallel structure) and attention mechanism (BatchFormer & co-attention) both contribute to the model performance, validating the benefits of our improvements in structure and attention mechanism for video commenting task. Furthermore, our proposed batch attention shows an average improvement of 9.12% in all metrics compared with BatchFormer, proving the superiority of our proposed batch attention in video commenting tasks, which effectively combines the multi-modal interaction and batch interaction.

(a) Title: 【折纸】一朵小花!	Context	W/o batch attention	Full model
"[Origani] A flower!"	这花我做过 (I have fold this flower before) 太复杂了, 学不会 (That is too complicated to learn) 太难了 (It is so difficult) 好难 (It is difficult)	0: 1: 2: 我做过这个 (1 have fold it before) 3: 有点难 (It's a bit difficult) 4: <u>太复來了</u> (That is too complicated)	0: 好厉害呀 (Sogreat) 1: 我学会了 (I learned it) 2: 我做过 (I have fold it) 3: 好难 (It's difficult) 4: <u>太复杂了</u> (That is too complicated)
(b) Title: 口红试色合集! " Lipstick Color Testing!"	Context	W/o batch attention	Full model
	这支好好看 (This one is so pretty) 同款嗎 (The same type of mouth) 丰满的嗎, 这么好看 (A plump mouth, so pretty) 啊, 这支很漂亮谈 (Ah, this one is very pretty)	<ul> <li>0: 啊,太好看了 (Ah, it's so pretty)</li> <li>1: <u>咄唇好看</u> (The mouth is pretty)</li> <li>2: 啊啊啊啊 (Ahahahahahah)</li> <li>3:</li> <li>4:</li> </ul>	<ul> <li>0: 这个颜色太好看了 (That color is so pretty)</li> <li>1: <u>啡唇好看</u> (The mouth is pretty)</li> <li>2: 一般 (Just so so)</li> <li>3: 啸巴好怪呀 (The mouth is weird)</li> <li>4:</li> </ul>

Fig. 10. More examples of generated comments by the model variants with or without batch attention for N = 5.0, 1, 2, 3, 4 respectively correspond to positive, slightly positive, neutral, slightly negative, and negative.

# E.2 More Case Studies

Besides, more generation cases of the model variants with or without batch attention are provided, with a fine-grain sentimental category N = 5. All the results in Figure 10 demonstrate that our So-TVAE with batch attention module effectively alleviates the data imbalance problem, yielding diverse comments even in the context of missing sentimental samples.

Received 20 February 2007; revised 12 March 2009; accepted 5 June 2009