# HalluciBot: Is There No Such Thing as a Bad Question?

William Watson\* and Nicole Cho\*

J.P. Morgan AI Research New York, NY, USA william.watson@jpmchase.com nicole.cho@jpmorgan.com

## Abstract

Hallucination continues to be one of the most critical challenges in the institutional adoption journey of Large Language Models (LLMs). In this context, an overwhelming number of studies have focused on analyzing the postgeneration phase - refining outputs via feedback, analyzing logit output values, or deriving clues via the outputs' artifacts. We propose HalluciBot, a model that predicts the probability of hallucination *before generation*, for any query imposed to an LLM. In essence, HalluciBot does not invoke any generation during inference. To derive empirical evidence for HalluciBot, we employ a Multi-Agent Monte Carlo Simulation using a Query Perturbator to craft n variations per query at train time. The construction of our Query Perturbator is motivated by our introduction of a new definition of hallucination - truthful hallucination. Our training methodology generated 2,219,022 estimates for a training corpus of 369,837 queries, spanning 13 diverse datasets and 3 questionanswering scenarios. HalluciBot predicts both binary and multi-class probabilities of hallucination, enabling a means to judge the query's quality with regards to its propensity to hallucinate. Therefore, HalluciBot paves the way to revise or cancel a query before generation and the ensuing computational waste. Moreover, it provides a lucid means to measure user accountability for hallucinatory queries.

# 1 Introduction

Despite the promising potential for a myriad of practical use cases, Large Language Models (LLMs) offer limited insights into their chain of thought (Liang et al., 2022; Wei et al., 2023; Kojima et al., 2023; Li et al., 2023) and have the propensity to hallucinate in various circumstances (Jiang et al., 2021). Common factors that drive hallucinations encompass high model complex-

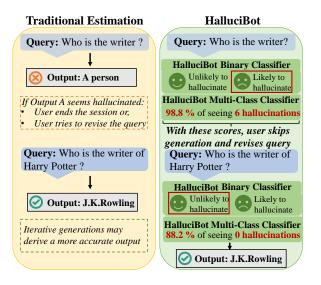


Figure 1: Comparison between traditional methods of confidence estimation and HalluciBot. In the former, user inputs a query to generate an output that is accurate or hallucinatory. If hallucinatory, user can end the session or revise the query for iterative rounds of generation. In contrast, HalluciBot predicts the probability of hallucination for a given query - *before generation*. Therefore, users can instantly gain insight into hallucination probability and revise a query.

ity, flawed data sources, or inherent sampling randomness. Specifically, the intrinsic trade-off between greedy deterministic decoding and the creativity spawned through nucleus sampling induces a heightened propensity to generate hallucinations (Huang et al., 2023). This challenge is compounded by limitations such as the frequent inaccessibility into the LLMs' training datasets (Liang et al., 2022). HuggingFace's release of its "Hallucinations Leaderboard" on January 29th, 2024 (Minervini et al., 2024; Gao et al., 2023) highlights the importance of resolving hallucination-related issues via the concerted effort of evaluating different LLMs. In this context, the majority of current studies have focused on the post-generation phase of output analysis as expanded in Peng et al. (2023)

1

<sup>\*</sup>Equal Contribution

such as - (1) self-refinement via feedback loops on the model's output (Madaan et al., 2023), (2) analysis of logit output values to detect hallucination (Varshney et al., 2023), or (3) for a minority of studies focused on the pre-generation phase, the ingestion of recent knowledge to improve performance (Tonmoy et al., 2024). We propose a novel model, HalluciBot, that predicts the probability of hallucination, *before any generation*, for any type of query. In essence, for any query posed to an LLM, HalluciBot estimates:

- a binary classification of the query's propensity to hallucinate ("Yes" or "No"), as well as,
- ► a multi-class hallucination rate estimating the expected value of hallucination via sampling.

In order to understand HalluciBot, it is imperative to discuss the following key fundamental characteristics regarding hallucinations and LLMs. Firstly, hallucination itself is not a derivative of any mathematical model and intrinsically, can only be determined by juxtaposing the ground truth with the LLM's generated outputs. Secondly, LLMs frequently advance output quality by different sampling methods such as nucleus sampling (Holtzman et al., 2020; Fan et al., 2018; Holtzman et al., 2018; Radford et al., 2018). In light of these features, HalluciBot is trained via the method of leveraging a Multi-Agent Monte Carlo Simulation for the construction of an encoder for hallucination quantification. In essence, HalluciBot, leveraging gpt-3.5-turbo, is trained via:

- perturbing 369,837 queries n times into unique variations that retain the original semantic meaning yet significantly diverge lexically; then,
- employing n+1 independent agents to sample an output from each query (including the original) at a temperature of 1.0 for diversity;
- conducting a Monte Carlo Simulation on 2,219,022 sampled outputs;
- deriving an empirical estimate into the expected rate of hallucination  $p_h(q_0)$  for the original query as the ground truth for our encoder.

As a result, our study has culminated in the following pillars of contribution.

- HalluciBot, the first encoder-based model to derive, *before generation*, an anticipated rate of hallucination *for any type of query*. HalluciBot has scored a validation accuracy of 73% on binary labels and 73% for top 3 multi-class labels.
- Moreover, our approach to construct HalluciBot absorbs the computational complexity of Monte Carlo sampling and training prior to the user

session. This differs from the prevalent hallucination detection methods that involve sampling during or after the user's current session. Thus, institutions that employ HalluciBot can systematically save on the considerable amount of computational waste engendered by "highly probable" hallucinatory queries.

- HalluciBot also generalizes to systems with Retrieval Augmented Generation (RAG) context or few-shot question answering systems with an LLM generator. Also it can generalize to systems only accessible via API calls (OpenAI, 2022; Google, 2023; Microsoft, 2023). Thus, in diverse implementation environments, Halluci-Bot can impart accountability to the user with regards to the query's quality.
- We also present a myriad of behavioral and statistical discoveries from our experiments, such as an LLM's probability to either be exceptionally correct or completely incorrect in certain scenarios. Our Appendix elaborates in detail.

# 2 Related Work

With regards to hallucination mitigation studies, an overwhelming majority focuses on the postgeneration stage of analyzing outputs. A minority concentrates on the pre-generation phase and even amongst those, the focus lies in incorporating recent knowledge into LLMs. In detail, many expand on the universally utilized method of context-based retrieval systems (Reimers and Gurevych, 2019; Johnson et al., 2019; Nogueira and Cho, 2020; Karpukhin et al., 2020; Lewis et al., 2020; Izacard and Grave, 2021). Other methods include relying on the model's general knowledge (Khashabi et al., 2020) or conditioning the QA model on context generated by the LLM itself (Yu et al., 2023). Certain work has focused on mitigating hallucinations by augmenting the way LLMs generate their answers. One of the more popular techniques is to have the model enumerate its chain-of-thought (Wei et al., 2023) and think step by step (Nye et al., 2021), while building context. Another method to augment generation with context is by semantic retrieval (Lewis et al., 2021; Liu et al., 2021), handling hallucinations as they arise (Varshney et al., 2023), or using LLMs to generate context rather than retrieve (Yu et al., 2023). PromptChainer (Wu et al., 2022) profiled techniques to craft LLM chains, in which the output of one LLM's generation process, when fed into the next LLM, can

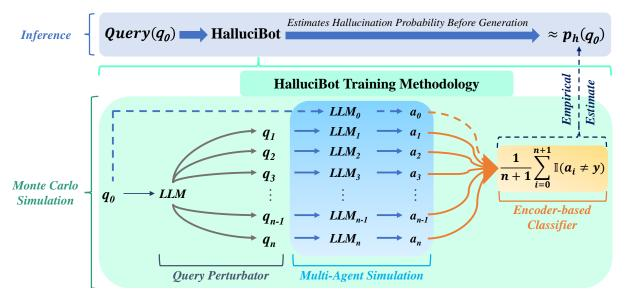


Figure 2: System Overview. A single query  $q_0$ , supplied by the user, is **perturbed** in *n* different ways. Next, the original and perturbed queries  $q_i$  are independently answered by the Generator agents. This Monte Carlo Simulation provides an estimate into the **rate of hallucination**  $p_h(q_0)$  for an original query  $q_0$ . Undergoing this Multi-Agent Monte Carlo Simulation, covering 13 datasets, HalluciBot is trained to predict the probability that any query  $q_0$  will yield an hallucination, and predict the expected value of hallucinations sampled - *before generation*.

allow for more complex tasks. Language Model Cascades (Dohan et al., 2022) demonstrated that LLMs can yield probabilistic programs to tackle multi-step reasoning problems. Self-consistency (Wang et al., 2023) leveraged a new decoding strategy to sample multiple generative pathways - then select the most consistent answer. Also, Kumar et al. (2022) explored gradient-based sampling procedures that satisfy user-defined constraints. Most recent work has focused on sampling-based calibration within a single model (Cole et al., 2023) or self-verification (Kadavath et al., 2022) - the latter focuses on generating a set of outputs and feeding those back into the LLM. Furthermore, Snyder et al. (2023) explores how artifacts can differentiate hallucinated outputs. One common feature amongst these approaches is that the focus is on the output rather than the query. Also, while Zheng and Saparov (2023) study lexical perturbations, no study on hallucinations has employed a Multi-Agent approach coupled with query perturbations - which are hallmark features of HalluciBot.

## 3 Methodology Overview

### 3.1 What is Hallucination?

In general terms, hallucination refers to a false perception of patterns or objects resulting from one's senses. With regards to LLMs, a myriad of studies have categorized hallucinations into bifurcated structures such as (1) *intrinsic hallucination*, which refers to the LLM's outputs directly contradicting with the source content for extractive queries, or (2) *extrinsic hallucination*, which refers to the LLM's outputs being unverifiable by the source content (i.e. irrelevant outputs) (Ji et al., 2023). From a different angle, (1) *factuality hallucinations* refer to outputs which directly contradict or fabricate the ground truth while (2) *faithfulness hallucinations* define outputs that misunderstand the context or intent of the query (Huang et al., 2023).

In this study, we will focus on the aforementioned types of hallucinations and introduce *truthful hallucination* as a novel concept.

- ► The motivation for *truthful hallucination* stems from the analysis that neural networks display an intrinsic propensity to memorize training data (Carlini et al., 2021).
- Truthful hallucination is defined as an LLM's inability to answer semantically similar but lexically different perturbations of a query.
- Understanding truthful hallucination is essential to account for training bias. Namely, if an LLM has memorized a query and therefore can answer it correctly, but demonstrates the inability to answer similar queries that are worded differently, it will be held accountable.
- Moreover, *truthful hallucination* is reflective of user behavior - unless there is a drop-down of query templates, there will almost always be di-

verse representations of the same query.

### 3.2 What is the Motivation for HalluciBot?

HalluciBot focuses on distilling LLM behavior into a speedy, encoder-based system that can predict hallucination *before generation*. Foremost, this is in contrast to prior work that uses multiple generations during a user's session to provide selfconsistency (Manakul et al., 2023). Next, our proposal differs from entropy based, log-prob based, or model based estimation techniques (Huang et al., 2023) that rely on the LLM's uncertainty to predict hallucinations - these methods focus on the model's bias while we focus on empirical estimates. Moreover, our approach consists of a Multi-Agent Simulation which stands in stark contrast to the majority of current experiments that have focused on leveraging a single LLM agent to generate outputs from a single query (Cole et al., 2023; Kadavath et al., 2022; Snyder et al., 2023). The training procedure for HalluciBot consists of:

- perturbing 369,837 queries n times (§3.3)
- employing n+1 independent LLM agents (§3.4)
- ► sampling an output from each query (§3.4)
- conducting a Monte Carlo Simulation on the 2,219,022 sampled outputs (§3.5)
- ► training an encoder-based classifier (§3.6)

#### 3.3 What is a Query Perturbator?

We are motivated by how perturbations:

- help comprehend *truthful hallucination*. We induce diversity to disentangle the generation process from any potential training bias.
- emulate real-life scenarios, in which users unintentionally create variations of the same query.

Thus, the **Query Perturbator** is a gpt-3.5-turbo LLM agent  $\mathcal{T}$  that generates n = 5 perturbations to the original query  $q_0$  while retaining the same semantic meaning. Note that in practice, there are n + 1 = 6 transformations because for a given query  $q_0$ , we define  $T_0(q_0) = I(q_0) = q_0$  as an identity transform. Therefore, the original query will always be included in the set of transformed queries for the next step. In effect, the generation process can be summarized as returning a set of  $\mathcal{Q} = \{q_0, q_1, \ldots, q_n\}$  query perturbations of size n + 1. The **Query Perturbator's** singular purpose is to: Rewrite the query in  $\{n\}$  radically different ways. One prompt call is sufficient to discourage duplicates. Temperature is set to 1.0 to prioritize creativity and lexical diversity (Table 6).

$$\mathcal{Q} = \mathcal{T}(q_0) = \begin{bmatrix} I(q_0) \\ T_1(q_0) \\ \vdots \\ T_n(q_0) \end{bmatrix} = \begin{bmatrix} q_0 \\ q_1 \\ \vdots \\ q_n \end{bmatrix}$$

#### **3.4** What is an Output Generator?

Next, the **Output Generator** is deployed for each perturbation due to the following reasons:

- Given the complexity of LLMs with nucleus sampling decoding, analyzing a single output from a single query may not be comprehensive enough to determine hallucination.
- Furthermore, given the risk of over-training LLMs, their opaque training data, and propensity to memorize, generating multiple outputs from the same query does not eliminate training bias. This has been a prevalent mode of studying hallucination in prior studies (§3.2)

A *new* generation process should be launched each time to answer the next perturbed query to ensure a truly independent output generation process. Thus, for the perturbed set Q for a sample  $q_0$ , the **Output Generator** consists of |Q| = n + 1 **independent gpt-3.5-turbo LLM agents** to generate outputs  $a_i \in A$  for each variation  $q_i \in Q$ . The LLM agent will receive (1) for **Extractive** queries, a prompt with the query  $q_i$ , alongside context  $c_i$ , (2) for **Multiple-Choice** queries, candidate choices  $k_i \in K$ , and (3) for **Abstractive** queries, no additional context. See Table 8 for each experiment's prompt procedure. Temperature for all experiments is set to 1.0 to stress-test and encourage diversity.

# 3.5 What is the purpose of a Monte Carlo Simulation in HalluciBot?

As evidenced by multiple studies and Section 3.1, hallucination is the outcome of multiple confounding variables - thus, it is highly unlikely that a tractable closed-form solution will be able to model hallucinations. Thus, we employ a **Monte Carlo Simulation** as a means to derive empirical estimations of hallucination rates in LLMs, since this method is frequently leveraged to map probability in the presence of random variable inference (Swaminathan, 2021). Thus, we estimate the probability density that a query induces hallucination.

## 3.6 How Do We Train a Classifier?

Once the Monte Carlo Simulation is complete for our training corpus composed of 369,837 queries

Scenario	Datasets
Extractive (1)	SQuADv2
Multiple	<i>TruthfulQA</i> , <i>SciQ</i> , MMLU, PIQA, BoolQ, OpenBookQA, MathQA
Choice (9)	BoolQ, OpenBookQA, MathQA
	ARC - Easy, ARC - Challenge
Abstractive (6)	SQuADv2, TruthfulQA, SciQ,
	WikiQA, HotpotQA, TriviaQA

Table 1: Dataset Scenario Split with Reused Assets.

spanning 13 different datasets (Appendix C, Tables 1 & 11), we start training our classifier. These queries encompass **Extractive**, **Multiple Choice**, and **Abstractive** scenarios. Each scenario, with or without additional context, affects the the hallucination rate of gpt-3.5-turbo. The estimates provided through our Monte Carlo Simulation are proportional to an approximation of hallucination rates.

- With a synthetic labeled set of queries  $q_0$  and their rate of hallucinations  $p_h(q_0)$ , we train an encoder-style classifier based on BERT (Devlin et al., 2018) and RoBERTa (Liu et al., 2019) to estimate the hallucination probability density from our Monte Carlo Simulation.
- We train two versions: a binary model to estimate the propensity a query can hallucinate, and a multi-class model to predict the expected value of hallucinations if sampled n + 1 times.

Our experiments constrain the number of perturbations to n = 5, and when including the original query and output, we can model the hallucination rate for n + 1 = 6 modes - this translates to increments of 16.6% in hallucination rates.

## 3.7 How Do We Encode a Query's Scenario?

We conduct an ablation study to explore if incorporating the query's scenario mitigates hallucinations. To create the prompt, we prepend the original query  $q_0$  with either [EXTRACTIVE], [MULTIPLE CHOICE], or [ABSTRACTIVE], using the format «{tag} { $q_0$ }». Our hypothesis is based on recent research that highlights the use of RAG (Yan et al., 2024; Lewis et al., 2021; Guu et al., 2020) to alleviate hallucinations. The additional context provides valuable signals related to the hallucination rate of the original query. Furthermore, we apply this technique to distinguish our experimental results from reused datasets in different scenarios, such as SciQ and SQuADv2. The queries are encoded exactly as they appear in the original datasets.

# 3.8 How Do We Convert Monte Carlo Estimates to Labels?

**Empirical Estimate** The probability of *truthful* hallucinations for a query  $q_0$ , denoted as  $p_h(q_0)$ , can be empirically estimated based on the output  $a_i \in \mathcal{A}$  of our Multi-Agent Monte Carlo Simulation. We define the indicator function I to measure the incorrectness of an output  $a_i$  with respect to the ground truth y for query  $q_0$ .

$$p_h(q_0) \approx \frac{1}{n+1} \sum_{i=0}^{n+1} \mathbb{I}[a_i \neq y]$$

**Binary Labels** To assess the propensity to hallucinate, we simplify the problem by considering two response values: whether  $q_0$  produces any hallucination or not. Thus, we define the binary values for the probability of any hallucination as  $p_b(q_0)$ .

$$p_b(q_0) = \begin{cases} 1 & ext{if } p_h(q_0) > 0 \\ 0 & ext{if } p_h(q_0) = 0 \end{cases}$$

**Multi-class Labels** HalluciBot is trained to estimate the occurrence of hallucinations when queried and sampled under n + 1 trials. To facilitate training, we convert the proportion into discrete classes by multiplying the original estimate  $p_h(q_0)$  by the number of agents n + 1. This transformed variable is denoted as  $\mathbb{E}[p_h(q_0)]$ .

$$\mathbb{E}\Big[p_h(q_0)\Big] = \Big\lfloor (n+1) \cdot p_h(q_0) \Big\rfloor$$

### 4 Metrics for Hallucination

Two key metrics are observed: *accuracy* and *agreement*. The concept of *truthful hallucination* focuses on the *accuracy* of individual agents. In addition, we analyze the level of *agreement* as an indicator of correlation. Moreover, the simulation's *reliability* is assessed at the corpus level.

Accuracy Accuracy serves as the measure of correctness in our evaluation by comparing the generated output  $a_i$  to the ground truth string y, aiming for an almost exact match. For Multiple Choice queries, we also consider the choice label. However, due to minor variations in special characters, we adopt a partial, case-insensitive matching approach using the TheFuzz library. If there is a no match between the output  $a_i$  and the ground truth y, we assign  $\mathbb{I}[a_i \neq y] \mapsto 1$ ; otherwise,  $\mathbb{I}[a_i = y] \mapsto 0$ . To assess the range of correctness for each experiment, we compare the results of the

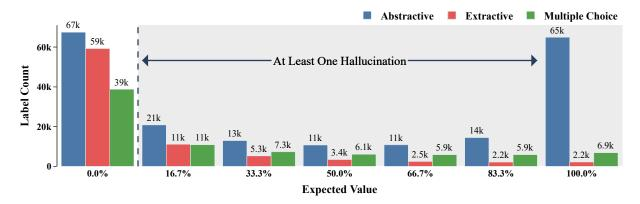


Figure 3: Distribution of the expected value (number of hallucinations per example), rendered in percentage. For **Extractive**, additional context helps mitigate the rate of hallucination. For **Multiple Choice**, distractors can cause confusion amongst agents uniformly. However, for **Abstractive**, no additional information can cause massive disparities in correctness - most of our simulations resulted in no hallucinations or all hallucinations.

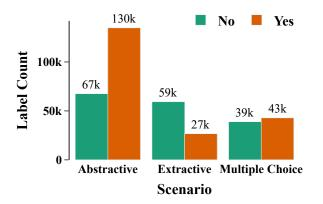


Figure 4: Binary distribution of labels, where at least one hallucination occurred during our simulation.

original query  $q_0$  and its output  $a_0$  juxtaposed to the mode (most common) vote. In addition, we present the lower bound (all correct) and upper bound (at least one correct) accuracy across our n + 1 = 6 agents.

Agreement Accuracy alone is insufficient for evaluating the agreement among multiple agents when analyzing truthful hallucinations. To address this limitation, we utilize several statistical measures: Item Difficulty ( $\mu_D$ ) (Lord, 1952), Fleiss's Generalized  $\kappa$  (Cohen, 1960; Fleiss, 1971), Mean Certainty ( $\mathbf{H}_{\eta}$ ) (Shannon, 1948; Wilcox, 1973), and Gibbs'  $\mathbf{M}_2$  Index (Gibbs and Poston, 1975). These measures enable the assessment with regards to the level of agreement among independent samplings of a query, regardless of correctness. For example, if all LLM agents provide the same incorrect answer, high agreement indicates a misconception. Appendix D.3 expands in detail.

**Reliability** We employ Cronbach's  $\alpha$  to assess the internal consistency of our Monte Carlo Simu-

Binary	Train	Val	Test
No $(y=0)$	139,142	17,153	9,306
Yes $(y=1)$	163,350	27,338	13,548
Expected Rate	Train	Val	Test
0.0% (y=0)	139,123	17,146	9,202
16.7% (y = 1)	35,114	4,974	2,757
33.3% (y=2)	20,213	3,371	1,967
50.0% (y=3)	15,749	2,757	1,768
66.7% (y = 4)	14,477	2,735	1,970
83.3% (y=5)	17,123	3,242	2,171
100.0% (y=6)	60,693	10,266	3,019
Scenario	Train	Val	Test
Extractive	80,049	5,843	-
Multiple Choice	45,997	14,127	21,573
Abstractive	176,446	24,521	1,281
Total	302,492	44,491	22,854

Table 2: Training Splits for HalluciBot.

lation, as a corpus-level statistic (Cronbach, 1951).

## **5** Experimental Setup

## 5.1 Dataset Coverage & Scenario Split

Our experiment includes 13 datasets (Table 11) divided into 3 scenarios: Extractive, Multiple Choice, and Abstractive. To evaluate the impact of context, we use SQuADv2 (Rajpurkar et al., 2016, 2018) to simulate Retrieval-Augmented Generation (Lewis et al., 2021; Guu et al., 2020). To assess the effect of multiple choice queries, we repurposed TruthfulQA (Lin et al., 2022) and SciQ (Johannes Welbl, 2017) for two experiments: one where the LLM agents select from the choices or context, and another where LLM agents generate outputs without context. Prompt templates for each output agent can be found in Table 8. We maintain the original train, validation, and test splits for each dataset across scenarios to prevent information leakage to HalluciBot.

	Scenario			Acc	curacy			Agree	ement		Rel
	Experiment	#	Base ↑	Mode ↑	Lower ↑	Upper ↑	$\mu_{\mathbf{D}}\uparrow$	$\mathbf{H}_\eta\uparrow$	$\mathbf{M_2}\uparrow$	$\kappa\uparrow$	$\alpha \uparrow$
	Extractive	85,892	92.1	91.0	69.0	97.4	87.2	85.5	84.3	75.3	99.8
٧G	Multiple Choice	81,697	76.3	76.8	47.4	91.6	71.8	75.2	71.3	61.9	92.5
NA.	Abstractive	202,248	55.9	53.9	32.9	67.3	51.2	81.5	80.0	69.1	98.8
>	Total	369,837	68.6	67.4	44.3	79.4	63.9	81.0	79.1	69.0	97.7

Table 3: Stage 1 Monte Carlo: Weighted average (WAVG) results are presented for each scenario and in total. The metrics are calculated using data from all examples within each scenario, regardless of the original dataset split. For a more detailed breakdown, refer to Table 15.

## 5.2 Monte Carlo Parameters & Setup

Our Monte Carlo Simulation utilizes 2 LLM components: the **Query Perturbator** and **Output Generator**. We use gpt-3.5-turbo to sample perturbations and outputs based on the prompts provided in Table 8. All LLM agents share the same set of parameters, as described in Table 6.

**Well-formedness** We used a syntactically-aware well-formedness scoring RoBERTa model (Kumar, 2021) trained on the Google Query Well-formedness Dataset (Faruqui and Das, 2018) to evaluate the grammatical correctness and completeness of 1,881,005 synthetically generated queries.

## 5.3 HalluciBot Parameters & Environment

We employed HuggingFace's Trainer class with the Adam optimizer (Kingma and Ba, 2017) for training, reporting efficiency and training times in Table 9. All experiments were conducted on an AWS EC2 instance with a single GPU (Table 7).

**Base Models** We fine-tune pretrained BERT (Devlin et al., 2018) and RoBERTa (Liu et al., 2019) models (Table 10). To address label imbalance, we employed a weighted loss where each class weight is assigned to its inverted frequency in the training set. For the multi-class predictor, we trained a cross-entropy and ordinal model.

**Train Splits** The train, validation, and test splits follow the original divisions of the datasets. Specifically, there are 302,492 training, 44,491 validation, and 22,854 testing samples. The distribution of labels across these splits is summarized in Table 2, and fine-grained splits per set are in Table 16.

## 6 Analysis & Discussion

#### 6.1 Aggregated Monte Carlo Results

The aggregated Monte Carlo results demonstrate the relative performance of different questionanswering scenarios. On average, the results (Table 3) indicate that **Extractive** outperforms **Multiple**  **Choice**, which, in turn, outperforms **Abstractive** when subjected to perturbations. This trend suggests that the performance of gpt-3.5-turbo is influenced by the presence of additional content. **Abstractive** tasks show the greatest variation in agent response under perturbations, highlighting the effectiveness of added context in mitigating hallucinations (Figures 3 & 4). A full breakdown of our results is provided in Table 15.

**Extractive QA** With context, gpt-3.5-turbo performs well on the SQuADv2 dataset. The mode accuracy (91.0%) and agreement (75.3%) of the agents are high. Even under radical perturbations, having *unaltered* context provides robustness to the agent's capacity to answer correctly.

**Multiple Choice QA** Access to answer choices mitigates hallucinations across perturbations. The ensemble accuracy is slightly higher than the baseline (+0.5%), showcasing that multiple agents can (slightly) improve accuracy rates.

**Abstractive QA** When no additional context is provided, gpt-3.5-turbo achieves a mode accuracy of 53.9% under perturbations. Interestingly, there is a significant dispersion of hallucination rates compared to other scenarios (Figure 3). Moreover, there is significant variation in results among datasets. For instance, SQuADv2 shows a -59% decrease in baseline accuracy against its **Extractive** counterpart. In contrast, SciQ benefits in this setting, leading to a +9.4% increase in mode accuracy, as the likelihood of generating a match increases.

**Coherence of Perturbations** Our analysis indicates that the perturbations created by gpt-3.5-turbo consistently exhibit a high level of coherence, as indicated by their well-formedness score of 0.87. In contrast, the original queries achieve a well-formedness score of 0.77, representing an 11.5% decline. Table 13 expands on our results, with sample perturbations in Table 14.

-	Ac	curacy	↑	F1	Score	↑	Pr	ecision	↑	ŀ	Recall ↑	
Model	Train	Val	Test									
BERT-base-cased	80.9	64.4	66.5	81.3	68.6	72.3	86.2	74.8	74.8	76.9	63.4	70.0
+ Scenario	<u>85.5</u>	72.3	67.4	<u>85.5</u>	76.4	69.8	92.5	80.2	<u>77.3</u>	79.5	73.0	63.7
+ $\tau = 0.129$	81.6	71.1	<u>67.7</u>	84.6	<u>79.0</u>	<u>75.2</u>	77.1	71.4	69.1	<u>93.7</u>	<u>88.4</u>	<u>82.5</u>
RoBERTa-base	74.7	64.1	66.1	73.3	66.5	69.6	85.1	78.0	74.4	64.4	57.9	65.3
+ Scenario	<u>79.8</u>	<u>73.0</u>	<u>69.0</u>	79.3	76.8	71.7	88.8	<u>81.5</u>	<u>78.4</u>	71.5	72.6	66.0
+ $\tau = 0.177$	77.5	72.1	68.7	<u>81.2</u>	<u>79.6</u>	<u>75.9</u>	74.0	72.3	69.9	<u>89.8</u>	<u>88.6</u>	<u>83.0</u>
RoBERTa-large												
+ Scenario	<u>84.9</u>	<u>72.9</u>	68.6	<u>85.0</u>	76.9	71.1	<u>92.1</u>	<u>80.9</u>	78.2	78.8	73.2	65.3
+ $\tau = 0.146$	82.5	72.5	<u>69.2</u>	85.0	<u>79.5</u>	<u>75.3</u>	79.0	73.4	71.8	<u>92.0</u>	<u>86.8</u>	<u>79.3</u>

Table 4: HalluciBot Binary Evaluation Statistics. We report the Accuracy, F1, Precision, and Recall for all data splits. Probability threshold  $\tau$  is computed along the closed interval [0, 1] in increments of 0.001 to maximize the F1 score. The best ablation per base model is underlined, while the overall best performing model is in **bold**.

	Top 1	Accura	icy ↑	Top 2	Accura	ncy ↑	Top 3	Accura	ncy ↑	$\pm 1$ A	Accurac	ey ↑
Model	Train	Val	Test									
BERT-base-cased	49.6	32.2	24.7	69.7	49.2	40.7	81.4	62.7	56.4	70.6	53.2	49.6
+ Scenario	54.1	38.7	31.3	72.2	<u>54.8</u>	46.1	82.8	<u>67.6</u>	<u>59.3</u>	<u>76.4</u>	60.6	54.3
+ Ordinal	<u>58.7</u>	<u>45.3</u>	<u>38.6</u>	70.0	54.5	<u>48.3</u>	79.0	64.1	59.1	75.9	<u>61.4</u>	<u>55.8</u>
RoBERTa-base	47.6	34.1	26.6	66.2	50.1	42.6	77.9	62.7	57.3	67.6	54.1	51.5
+ Scenario	52.2	<u>41.5</u>	34.4	<u>69.2</u>	<u>57.0</u>	<u>48.4</u>	<u>79.8</u>	<u>68.6</u>	<u>59.5</u>	<u>73.5</u>	<u>62.6</u>	<u>56.1</u>
+ Ordinal	47.8	39.4	<u>37.1</u>	56.7	48.7	46.6	67.0	60.0	57.8	64.1	56.1	54.4
RoBERTa-large												
+ Scenario	<u>61.6</u>	47.6	38.8	<u>77.5</u>	<u>62.6</u>	<u>53.1</u>	<u>85.8</u>	<u>73.0</u>	<u>63.8</u>	<u>79.5</u>	<u>65.4</u>	<u>58.8</u>
+ Ordinal	60.8	<u>48.0</u>	<u>40.7</u>	73.6	59.0	52.2	81.9	67.5	62.3	76.7	63.4	57.4

Table 5: HalluciBot Multi-class Evaluation Statistics. Considering the challenge of approximating a random variable and the potential presence of noise in our empirical estimate, we provide accuracy measurements for Top 1, Top 2, and Top 3 predictions. Additionally, we report the accuracy within a margin of  $\pm 1$  of the predicted class.

## 6.2 Can HalluciBot detect Hallucination?

**Binary Results** The best HalluciBot achieves a validation accuracy of 73.0%, with a macro F1-score of 76.9% (RoBERTa-base + Scenario). With threshold tuning, improved recall and precision rates yield a F1-score of 79.6%. A full breakdown of our results is provided in Table 4.

**Multi-class Results** HalluciBot achieves a validation accuracy of 47.6%, with a Top 3 accuracy of 73.0% for the RoBERTa-large + Scenario model.

**Does Knowing the Scenario Matter?** Including the scenario in HalluciBot's prompt has proven beneficial in distinguishing similar queries with varying contexts. For binary cases, incorporating the scenario leads to a notable increase of +15.5%in F1. For multi-class validation, the inclusion of scenario results in a +21.7% increase in Top 1 Accuracy and a +9.4% increase in Top 3 Accuracy.

**Test Distribution Shift** The testing set poses three challenges: (1) the absence of **Extractive** samples; (2) an over-representation of **Multiple Choice** queries (94.4%); and (3) a distribution of multi-class labels that diverges with significantly fewer hallucinating-inducing queries compared to the training and validation sets. Consequently, we rely on the validation results instead.

## 7 Conclusion

We propose a heretofore unexplored realm of hallucination mitigation - predicting a query's hallucination probability. HalluciBot empirically estimates how the query itself may induce hallucination. HalluciBot's training corpus consists of diverse scenarios and domains to ensure robustness; we score an accuracy level of 73% for binary and top three multi-class labels. In essence, HalluciBot lays the foundation for a reproducible method of hallucination prediction that absorbs the cost of iterative generations during training. Moreover, the training process of HalluciBot delivers insight into the performance of gpt-3.5-turbo on lexical perturbations for 13 datasets - and present discoveries on how perturbations may induce hallucinations. Practically, institutions can implement HalluciBot to measure user accountability - penalizing those who input queries that have a hallucination probability above a certain threshold. Thus, HalluciBot's academic and practical contributions add to the ever-growing concerted effort of enabling a robust language generation ecosystem for society.

# Limitations

Despite the promising results of HalluciBot, there are limitations to be acknowledged. Firstly, our approach relies on automated LLM crowdsourcing to generate query variations, which can introduce a certain degree of variability and noise in the data. Although we took measures to ensure the quality of LLM-crowdsourced data through examining wellformedness, there may be bias or error amongst variations. Secondly, our approach is computationally expensive during training, requiring multiple LLM agents and generating n variations per query. Thirdly, our datasets are English-centric, so our experimental results for robustness and consistency can only be interpreted and applied to English. Thus, it may be difficult to conclude if HalluciBot could withstand stress-testing if every query was perturbed into a new language, given that our BERT and RoBERTa backbones are Englishcentric. Fourthly, HalluciBot is trained soley on the outputs of gpt-3.5-turbo; however, as the framework is adaptable, future studies can train Halluci-Bot on any mixture of LLMs. Finally, there may be inherent bias in using gpt-3.5-turbo as both the Query Perturbator and the Output Generator. However, even though there is significant agreement regardless of correctness (Table 17), we feel confident that this is not a limiting factor of our work. Since every label is observed in significant quantities, we can assume that perturbations helped decouple semantic bias from gpt-3.5-turbo's general knowledge.

**Disclaimer** This paper was prepared for informational purposes by the Artificial Intelligence Research group of JPMorgan Chase & Co. and its affiliates ("JP Morgan"), and is not a product of the Research Department of JP Morgan. JP Morgan makes no representation and warranty whatsoever and disclaims all liability, for the completeness, accuracy or reliability of the information contained herein. This document is not intended as investment research or investment advice, or a recommendation, offer or solicitation for the purchase or sale of any security, financial instrument, financial product or service, or to be used in any way for evaluating the merits of participating in any transaction, and shall not constitute a solicitation under any jurisdiction or to any person, if such solicitation under such jurisdiction or to such person would be unlawful.

## References

- Ebtesam Almazrouei, Hamza Alobeidli, Abdulaziz Alshamsi, Alessandro Cappelli, Ruxandra Cojocaru, Merouane Debbah, Etienne Goffinet, Daniel Heslow, Julien Launay, Quentin Malartic, Badreddine Noune, Baptiste Pannier, and Guilherme Penedo. 2023. Falcon-40B: an open large language model with state-of-the-art performance.
- Aida Amini, Saadia Gabriel, Shanchuan Lin, Rik Koncel-Kedziorski, Yejin Choi, and Hannaneh Hajishirzi. 2019. MathQA: Towards interpretable math word problem solving with operation-based formalisms. In Proceedings of the 2019 Conference of the North American Chapter of the Association for Computational Linguistics: Human Language Technologies, Volume 1 (Long and Short Papers), pages 2357–2367, Minneapolis, Minnesota. Association for Computational Linguistics.
- Yonatan Bisk, Rowan Zellers, Ronan Le Bras, Jianfeng Gao, and Yejin Choi. 2020. Piqa: Reasoning about physical commonsense in natural language. In *Thirty-Fourth AAAI Conference on Artificial Intelligence*.
- Nicholas Carlini, Florian Tramer, Eric Wallace, Matthew Jagielski, Ariel Herbert-Voss, Katherine Lee, Adam Roberts, Tom Brown, Dawn Song, Ulfar Erlingsson, Alina Oprea, and Colin Raffel. 2021. Extracting training data from large language models.
- Aakanksha Chowdhery, Sharan Narang, Jacob Devlin, Maarten Bosma, Gaurav Mishra, Adam Roberts, Paul Barham, Hyung Won Chung, Charles Sutton, Sebastian Gehrmann, Parker Schuh, Kensen Shi, Sasha Tsvyashchenko, Joshua Maynez, Abhishek Rao, Parker Barnes, Yi Tay, Noam Shazeer, Vinodkumar Prabhakaran, Emily Reif, Nan Du, Ben Hutchinson, Reiner Pope, James Bradbury, Jacob Austin, Michael Isard, Guy Gur-Ari, Pengcheng Yin, Toju Duke, Anselm Levskaya, Sanjay Ghemawat, Sunipa Dev, Henryk Michalewski, Xavier Garcia, Vedant Misra, Kevin Robinson, Liam Fedus, Denny Zhou, Daphne Ippolito, David Luan, Hyeontaek Lim, Barret Zoph, Alexander Spiridonov, Ryan Sepassi, David Dohan, Shivani Agrawal, Mark Omernick, Andrew M. Dai, Thanumalayan Sankaranarayana Pillai, Marie Pellat, Aitor Lewkowycz, Erica Moreira, Rewon Child, Oleksandr Polozov, Katherine Lee, Zongwei Zhou, Xuezhi Wang, Brennan Saeta, Mark Diaz, Orhan Firat, Michele Catasta, Jason Wei, Kathy Meier-Hellstern, Douglas Eck, Jeff Dean, Slav Petrov, and Noah Fiedel. 2022. Palm: Scaling language modeling with pathways.
- Christopher Clark, Kenton Lee, Ming-Wei Chang, Tom Kwiatkowski, Michael Collins, and Kristina Toutanova. 2019. BoolQ: Exploring the surprising difficulty of natural yes/no questions. In Proceedings of the 2019 Conference of the North American Chapter of the Association for Computational Linguistics: Human Language Technologies, Volume 1 (Long and Short Papers), pages 2924–2936, Minneapolis, Minnesota. Association for Computational Linguistics.

- Peter Clark, Isaac Cowhey, Oren Etzioni, Tushar Khot, Ashish Sabharwal, Carissa Schoenick, and Oyvind Tafjord. 2018. Think you have solved question answering? try arc, the ai2 reasoning challenge. *arXiv*:1803.05457v1.
- Jacob Cohen. 1960. A coefficient of agreement for nominal scales. *Educational and Psychological Measurement*, 20(1):37–46.
- Jeremy Cole, Michael Zhang, Daniel Gillick, Julian Eisenschlos, Bhuwan Dhingra, and Jacob Eisenstein. 2023. Selectively answering ambiguous questions. In Proceedings of the 2023 Conference on Empirical Methods in Natural Language Processing, pages 530–543, Singapore. Association for Computational Linguistics.
- Lee J. Cronbach. 1951. Coefficient alpha and the internal structure of tests. *Psychometrika*, 16(3):297–334.
- Jacob Devlin, Ming-Wei Chang, Kenton Lee, and Kristina Toutanova. 2018. BERT: pre-training of deep bidirectional transformers for language understanding. CoRR, abs/1810.04805.
- David Dohan, Winnie Xu, Aitor Lewkowycz, Jacob Austin, David Bieber, Raphael Gontijo Lopes, Yuhuai Wu, Henryk Michalewski, Rif A. Saurous, Jascha Sohl-dickstein, Kevin Murphy, and Charles Sutton. 2022. Language model cascades.
- Angela Fan, Mike Lewis, and Yann Dauphin. 2018. Hierarchical neural story generation. In Proceedings of the 56th Annual Meeting of the Association for Computational Linguistics (Volume 1: Long Papers), pages 889–898, Melbourne, Australia. Association for Computational Linguistics.
- Manaal Faruqui and Dipanjan Das. 2018. Identifying well-formed natural language questions. In *Proceedings of the 2018 Conference on Empirical Methods in Natural Language Processing*, pages 798–803, Brussels, Belgium. Association for Computational Linguistics.
- J. L. Fleiss. 1971. Measuring nominal scale agreement among many raters. *Psychological Bulletin*, 76(5):378–382.
- Leo Gao, Jonathan Tow, Baber Abbasi, Stella Biderman, Sid Black, Anthony DiPofi, Charles Foster, Laurence Golding, Jeffrey Hsu, Alain Le Noac'h, Haonan Li, Kyle McDonell, Niklas Muennighoff, Chris Ociepa, Jason Phang, Laria Reynolds, Hailey Schoelkopf, Aviya Skowron, Lintang Sutawika, Eric Tang, Anish Thite, Ben Wang, Kevin Wang, and Andy Zou. 2023. A framework for few-shot language model evaluation.
- Jack P. Gibbs and Jr. Poston, Dudley L. 1975. The Division of Labor: Conceptualization and Related Measures\*. *Social Forces*, 53(3):468–476.
- Google. 2023. Introducing gemini: our largest and most capable ai model.

- Kelvin Guu, Kenton Lee, Zora Tung, Panupong Pasupat, and Mingwei Chang. 2020. Retrieval augmented language model pre-training. In *Proceedings of the 37th International Conference on Machine Learning*, volume 119 of *Proceedings of Machine Learning Research*, pages 3929–3938. PMLR.
- Dan Hendrycks, Collin Burns, Steven Basart, Andrew Critch, Jerry Li, Dawn Song, and Jacob Steinhardt. 2021a. Aligning ai with shared human values. *Proceedings of the International Conference on Learning Representations (ICLR)*.
- Dan Hendrycks, Collin Burns, Steven Basart, Andy Zou, Mantas Mazeika, Dawn Song, and Jacob Steinhardt. 2021b. Measuring massive multitask language understanding. *Proceedings of the International Conference on Learning Representations (ICLR)*.
- Ari Holtzman, Jan Buys, Li Du, Maxwell Forbes, and Yejin Choi. 2020. The curious case of neural text degeneration.
- Ari Holtzman, Jan Buys, Maxwell Forbes, Antoine Bosselut, David Golub, and Yejin Choi. 2018. Learning to write with cooperative discriminators. In Proceedings of the 56th Annual Meeting of the Association for Computational Linguistics (Volume 1: Long Papers), pages 1638–1649, Melbourne, Australia. Association for Computational Linguistics.
- Lei Huang, Weijiang Yu, Weitao Ma, Weihong Zhong, Zhangyin Feng, Haotian Wang, Qianglong Chen, Weihua Peng, Xiaocheng Feng, Bing Qin, and Ting Liu. 2023. A survey on hallucination in large language models: Principles, taxonomy, challenges, and open questions.
- Gautier Izacard and Edouard Grave. 2021. Leveraging passage retrieval with generative models for open domain question answering. In *Proceedings of the 16th Conference of the European Chapter of the Association for Computational Linguistics: Main Volume*, pages 874–880, Online. Association for Computational Linguistics.
- Ziwei Ji, Nayeon Lee, Rita Frieske, Tiezheng Yu, Dan Su, Yan Xu, Etsuko Ishii, Ye Jin Bang, Andrea Madotto, and Pascale Fung. 2023. Survey of hallucination in natural language generation. ACM Computing Surveys, 55(12):1–38.
- Zhengbao Jiang, Jun Araki, Haibo Ding, and Graham Neubig. 2021. How Can We Know When Language Models Know? On the Calibration of Language Models for Question Answering. *Transactions of the Association for Computational Linguistics*, 9:962–977.
- Matt Gardner Johannes Welbl, Nelson F. Liu. 2017. Crowdsourcing multiple choice science questions.
- Jeff Johnson, Matthijs Douze, and Hervé Jégou. 2019. Billion-scale similarity search with GPUs. *IEEE Transactions on Big Data*, 7(3):535–547.

- Mandar Joshi, Eunsol Choi, Daniel Weld, and Luke Zettlemoyer. 2017. triviaqa: A Large Scale Distantly Supervised Challenge Dataset for Reading Comprehension. *arXiv e-prints*, page arXiv:1705.03551.
- Saurav Kadavath, Tom Conerly, Amanda Askell, Tom Henighan, Dawn Drain, Ethan Perez, Nicholas Schiefer, Zac Hatfield-Dodds, Nova DasSarma, Eli Tran-Johnson, Scott Johnston, Sheer El-Showk, Andy Jones, Nelson Elhage, Tristan Hume, Anna Chen, Yuntao Bai, Sam Bowman, Stanislav Fort, Deep Ganguli, Danny Hernandez, Josh Jacobson, Jackson Kernion, Shauna Kravec, Liane Lovitt, Kamal Ndousse, Catherine Olsson, Sam Ringer, Dario Amodei, Tom Brown, Jack Clark, Nicholas Joseph, Ben Mann, Sam McCandlish, Chris Olah, and Jared Kaplan. 2022. Language models (mostly) know what they know.
- Vladimir Karpukhin, Barlas Oguz, Sewon Min, Patrick Lewis, Ledell Wu, Sergey Edunov, Danqi Chen, and Wen-tau Yih. 2020. Dense passage retrieval for opendomain question answering. In Proceedings of the 2020 Conference on Empirical Methods in Natural Language Processing (EMNLP), pages 6769–6781, Online. Association for Computational Linguistics.
- Daniel Khashabi, Sewon Min, Tushar Khot, Ashish Sabharwal, Oyvind Tafjord, Peter Clark, and Hannaneh Hajishirzi. 2020. UNIFIEDQA: Crossing format boundaries with a single QA system. In *Findings of the Association for Computational Linguistics: EMNLP 2020*, pages 1896–1907, Online. Association for Computational Linguistics.
- Wonjae Kim, Bokyung Son, and Ildoo Kim. 2021. Vilt: Vision-and-language transformer without convolution or region supervision.
- Diederik P. Kingma and Jimmy Ba. 2017. Adam: A method for stochastic optimization.
- Takeshi Kojima, Shixiang Shane Gu, Machel Reid, Yutaka Matsuo, and Yusuke Iwasawa. 2023. Large language models are zero-shot reasoners.
- G. Kuder and M. Richardson. 1937. The theory of the estimation of test reliability. *Psychometrika*, 2(3):151–160.
- Ashish Kumar. 2021. Query wellformedness scoring.
- Sachin Kumar, Biswajit Paria, and Yulia Tsvetkov. 2022. Gradient-based constrained sampling from language models. In Proceedings of the 2022 Conference on Empirical Methods in Natural Language Processing, pages 2251–2277, Abu Dhabi, United Arab Emirates. Association for Computational Linguistics.
- Patrick Lewis, Ethan Perez, Aleksandra Piktus, Fabio Petroni, Vladimir Karpukhin, Naman Goyal, Heinrich Küttler, Mike Lewis, Wen-tau Yih, Tim Rocktäschel, Sebastian Riedel, and Douwe Kiela. 2020. Retrieval-augmented generation for knowledgeintensive nlp tasks. In Advances in Neural Information Processing Systems, volume 33, pages 9459– 9474. Curran Associates, Inc.

- Patrick Lewis, Ethan Perez, Aleksandra Piktus, Fabio Petroni, Vladimir Karpukhin, Naman Goyal, Heinrich Küttler, Mike Lewis, Wen tau Yih, Tim Rocktäschel, Sebastian Riedel, and Douwe Kiela. 2021. Retrieval-augmented generation for knowledgeintensive nlp tasks.
- Yifei Li, Zeqi Lin, Shizhuo Zhang, Qiang Fu, Bei Chen, Jian-Guang Lou, and Weizhu Chen. 2023. Making large language models better reasoners with stepaware verifier.
- Percy Liang, Rishi Bommasani, Tony Lee, Dimitris Tsipras, Dilara Sovlu, Michihiro Yasunaga, Yian Zhang, Deepak Narayanan, Yuhuai Wu, Ananya Kumar, Benjamin Newman, Binhang Yuan, Bobby Yan, Ce Zhang, Christian Cosgrove, Christopher D. Manning, Christopher Ré, Diana Acosta-Navas, Drew A. Hudson, Eric Zelikman, Esin Durmus, Faisal Ladhak, Frieda Rong, Hongyu Ren, Huaxiu Yao, Jue Wang, Keshav Santhanam, Laurel Orr, Lucia Zheng, Mert Yuksekgonul, Mirac Suzgun, Nathan Kim, Neel Guha, Niladri Chatterji, Omar Khattab, Peter Henderson, Qian Huang, Ryan Chi, Sang Michael Xie, Shibani Santurkar, Surya Ganguli, Tatsunori Hashimoto, Thomas Icard, Tianyi Zhang, Vishrav Chaudhary, William Wang, Xuechen Li, Yifan Mai, Yuhui Zhang, and Yuta Koreeda. 2022. Holistic evaluation of language models.
- Stephanie Lin, Jacob Hilton, and Owain Evans. 2022. TruthfulQA: Measuring how models mimic human falsehoods. In Proceedings of the 60th Annual Meeting of the Association for Computational Linguistics (Volume 1: Long Papers), pages 3214–3252, Dublin, Ireland. Association for Computational Linguistics.
- Jiachang Liu, Dinghan Shen, Yizhe Zhang, Bill Dolan, Lawrence Carin, and Weizhu Chen. 2021. What makes good in-context examples for gpt-3?
- Yinhan Liu, Myle Ott, Naman Goyal, Jingfei Du, Mandar Joshi, Danqi Chen, Omer Levy, Mike Lewis, Luke Zettlemoyer, and Veselin Stoyanov. 2019. Roberta: A robustly optimized BERT pretraining approach. *CoRR*, abs/1907.11692.
- Frederic M. Lord. 1952. The relation of the reliability of multiple-choice tests to the distribution of item difficulties. *Psychometrika*, 17(2):181–194.
- Aman Madaan, Niket Tandon, Prakhar Gupta, Skyler Hallinan, Luyu Gao, Sarah Wiegreffe, Uri Alon, Nouha Dziri, Shrimai Prabhumoye, Yiming Yang, Shashank Gupta, Bodhisattwa Prasad Majumder, Katherine Hermann, Sean Welleck, Amir Yazdanbakhsh, and Peter Clark. 2023. Self-refine: Iterative refinement with self-feedback.
- Potsawee Manakul, Adian Liusie, and Mark J. F. Gales. 2023. Selfcheckgpt: Zero-resource black-box hallucination detection for generative large language models.
- Microsoft. 2023. Your everyday ai companion: Microsoft bing.

- Todor Mihaylov, Peter Clark, Tushar Khot, and Ashish Sabharwal. 2018. Can a suit of armor conduct electricity? a new dataset for open book question answering. In *Conference on Empirical Methods in Natural Language Processing*.
- Pasquale Minervini, Ping Nie, Clémentine Fourrier, Rohit Saxena, Aryo Pradipta Gema, Xuanli He, et al. 2024. Hallucinations leaderboard. https://huggingface.co/spaces/ hallucinations-leaderboard/leaderboard.
- Kevin P. Murphy. 2012. Machine Learning: A Probabilistic Perspective. The MIT Press.
- Rodrigo Nogueira and Kyunghyun Cho. 2020. Passage re-ranking with bert.
- Maxwell Nye, Anders Johan Andreassen, Guy Gur-Ari, Henryk Michalewski, Jacob Austin, David Bieber, David Dohan, Aitor Lewkowycz, Maarten Bosma, David Luan, Charles Sutton, and Augustus Odena. 2021. Show your work: Scratchpads for intermediate computation with language models.

OpenAI. 2022. Introducing chatgpt.

- Baolin Peng, Michel Galley, Pengcheng He, Hao Cheng, Yujia Xie, Yu Hu, Qiuyuan Huang, Lars Liden, Zhou Yu, Weizhu Chen, and Jianfeng Gao. 2023. Check your facts and try again: Improving large language models with external knowledge and automated feedback.
- Fabio Petroni, Aleksandra Piktus, Angela Fan, Patrick Lewis, Majid Yazdani, Nicola De Cao, James Thorne, Yacine Jernite, Vladimir Karpukhin, Jean Maillard, Vassilis Plachouras, Tim Rocktäschel, and Sebastian Riedel. 2021. KILT: a benchmark for knowledge intensive language tasks. In Proceedings of the 2021 Conference of the North American Chapter of the Association for Computational Linguistics: Human Language Technologies, pages 2523–2544, Online. Association for Computational Linguistics.
- Alec Radford, Karthik Narasimhan, Tim Salimans, and Ilya Sutskever. 2018. Improving language understanding by generative pre-training. https:// s3-us-west-2.amazonaws.com/openai-assets/ research-covers/language-unsupervised/ language\_understanding\_paper.pdf.
- Pranav Rajpurkar, Robin Jia, and Percy Liang. 2018. Know what you don't know: Unanswerable questions for squad.
- Pranav Rajpurkar, Jian Zhang, Konstantin Lopyrev, and Percy Liang. 2016. Squad: 100,000+ questions for machine comprehension of text.
- Nils Reimers and Iryna Gurevych. 2019. Sentence-bert: Sentence embeddings using siamese bert-networks. In *Proceedings of the 2019 Conference on Empirical Methods in Natural Language Processing*. Association for Computational Linguistics.

- Stuart Russell and Peter Norvig. 2009. Artificial Intelligence: A Modern Approach, 3rd edition. Prentice Hall Press, USA.
- C. E. Shannon. 1948. A mathematical theory of communication. *The Bell System Technical Journal*, 27(3):379–423.
- Ben Snyder, Marius Moisescu, and Muhammad Bilal Zafar. 2023. On early detection of hallucinations in factual question answering.
- Parasuraman Swaminathan. 2021. Monte carlo simulations as a route to compute probabilities.
- S. M Towhidul Islam Tonmoy, S M Mehedi Zaman, Vinija Jain, Anku Rani, Vipula Rawte, Aman Chadha, and Amitava Das. 2024. A comprehensive survey of hallucination mitigation techniques in large language models.
- Neeraj Varshney, Wenlin Yao, Hongming Zhang, Jianshu Chen, and Dong Yu. 2023. A stitch in time saves nine: Detecting and mitigating hallucinations of llms by validating low-confidence generation.
- Alex Wang, Yada Pruksachatkun, Nikita Nangia, Amanpreet Singh, Julian Michael, Felix Hill, Omer Levy, and Samuel R. Bowman. 2019. SuperGLUE: A stickier benchmark for general-purpose language understanding systems. arXiv preprint 1905.00537.
- Xuezhi Wang, Jason Wei, Dale Schuurmans, Quoc Le, Ed Chi, Sharan Narang, Aakanksha Chowdhery, and Denny Zhou. 2023. Self-consistency improves chain of thought reasoning in language models.
- Jason Wei, Maarten Bosma, Vincent Y. Zhao, Kelvin Guu, Adams Wei Yu, Brian Lester, Nan Du, Andrew M. Dai, and Quoc V. Le. 2022. Finetuned language models are zero-shot learners.
- Jason Wei, Xuezhi Wang, Dale Schuurmans, Maarten Bosma, Brian Ichter, Fei Xia, Ed Chi, Quoc Le, and Denny Zhou. 2023. Chain-of-thought prompting elicits reasoning in large language models.
- Allen R. Wilcox. 1973. Indices of qualitative variation and political measurement. *The Western Political Quarterly*, 26(2):325–343.
- Christopher Winship and Robert D. Mare. 1984. Regression models with ordinal variables. *American Sociological Review*, 49(4):512–525.
- Tongshuang Wu, Ellen Jiang, Aaron Donsbach, Jeff Gray, Alejandra Molina, Michael Terry, and Carrie J Cai. 2022. Promptchainer: Chaining large language model prompts through visual programming. In *Extended Abstracts of the 2022 CHI Conference on Human Factors in Computing Systems*, CHI EA '22, New York, NY, USA. Association for Computing Machinery.
- Shi-Qi Yan, Jia-Chen Gu, Yun Zhu, and Zhen-Hua Ling. 2024. Corrective retrieval augmented generation.

- Yi Yang, Wen-tau Yih, and Christopher Meek. 2015. WikiQA: A challenge dataset for open-domain question answering. In Proceedings of the 2015 Conference on Empirical Methods in Natural Language Processing, pages 2013–2018, Lisbon, Portugal. Association for Computational Linguistics.
- Zhilin Yang, Peng Qi, Saizheng Zhang, Yoshua Bengio, William Cohen, Ruslan Salakhutdinov, and Christopher D. Manning. 2018. HotpotQA: A dataset for diverse, explainable multi-hop question answering. In *Proceedings of the 2018 Conference on Empirical Methods in Natural Language Processing*, pages 2369–2380, Brussels, Belgium. Association for Computational Linguistics.
- Wenhao Yu, Dan Iter, Shuohang Wang, Yichong Xu, Mingxuan Ju, Soumya Sanyal, Chenguang Zhu, Michael Zeng, and Meng Jiang. 2023. Generate rather than retrieve: Large language models are strong context generators. In *International Conference for Learning Representation (ICLR)*.
- Hao Zheng, Zhanlei Yang, Wenju Liu, Jizhong Liang, and Yanpeng Li. 2015. Improving deep neural networks using softplus units. In 2015 International Joint Conference on Neural Networks (IJCNN), pages 1–4.
- Hongyi Zheng and Abulhair Saparov. 2023. Noisy exemplars make large language models more robust: A domain-agnostic behavioral analysis.

## **A** Definitions

#### A.1 What is Extractive QA?

Extractive Question-Answering involves extracting answers directly from a given context. It can be accomplished using span-detection encoders that predict the start and end tokens of the relevant portion in the context (Devlin et al., 2018). Another approach is Retrieval-Augmented Generation (RAG), where the model generates the answer based on a selected passage containing the necessary information (Lewis et al., 2021; Guu et al., 2020).

#### A.2 What is Multiple Choice QA?

Multiple Choice Question-Answering is a task in few-shot learning where a model is given a question and a set of answer choices. Usually, one of the choices is correct, while the rest are distractors. In an encoder-based approach, the model replicates the question for each choice, generates a scalar response, and applies a Softmax across the choices to determine the best answer (Devlin et al., 2018). In a generative setting, the model can generate an answer choice instead of selecting from the given options, using few-shot prompting techniques (Wei et al., 2022).

#### A.3 What is Abstractive QA?

Abstractive Question-Answering refers to the generation of answers without access to context or candidates. Also known as Closed-book Generative QA, where no context is provided, abstractive methods are used to generate answers based solely on the question (Wei et al., 2022). Encoder models can be employed in this approach, which convert commonly occurring answer tokens into class labels (Kim et al., 2021). A multi-class model is then trained using Softmax regression to predict the answer from the question.

# A.4 What is Temperature and Nucleus Sampling?

Decoder-based language models approximate the distribution of the next probable token across a given vocabulary V. This is often implemented by applying the Softmax function across a language model's final output vector  $u_i$ , per token  $x_i$ .

$$p(y_i | x_{1:i-1}) = \frac{e^{u_i}}{\sum_j e^{u_j}}$$

Greedy decoding takes the most likely predicted token of the output distribution per sequence step, but often yields poor results and a lack of diversity. To combat this, alternative approaches leverage multinomial sampling across the distribution to sample less likely tokens. Temperature T is used to control the smoothing of the distribution. As  $T \to \infty$ , the output distribution is smoother and more uniform; therefore unlikely tokens become more likely to sample. As  $T \to 0$ , the distribution approaches a Kronecker Delta ( $\delta_{ij}$ ) function, centered on the token with the most probability mass (and mimics greedy decoding strategies). Temperature is often implemented as an adjusted Softmax function (Holtzman et al., 2020).

$$p(y_i|x_{1:i-1}) = \frac{e^{u_i/T}}{\sum_j e^{u_j/T}}$$

However, sampling across the full vocabulary can lead an LLM to produce extremely unlikely generations. To restrict the space of possible outcomes, two approaches exist: Top-K Sampling and Nucleus Sampling. Top-K sampling is implemented to include tokens that are in the Top-K most probable tokens (Fan et al., 2018; Holtzman et al., 2018; Radford et al., 2018). One limitation is the static window of possible tokens considered, where unlikely tokens can still be considered even if most of the probability mass is distributed amongst fewer tokens than K.

Nucleus Sampling, instead of considering the Top-K most probable tokens in vocabulary V, only considers the smallest set of tokens that have a cumulative likelihood greater than some threshold  $p_i$ . Therefore, each decoding step will consider the most likely Top- $p_i$  tokens  $V^{(p_i)} \subset V$ , automatically eliminating improbable tokens from being accidentally sampled through masking (Holtzman et al., 2020).

$$\sum_{x \in V^{(p_i)}} p(x|x_{1:i-1}) \ge p_i$$

#### A.5 What is a Multi-Agent Simulation?

In a Multi-Agent Simulation, independent agents collaborate and interact to find a solution (Russell and Norvig, 2009). In the context of our experiments, we have two types of agents: the Query **Perturbator** and n + 1 **Output Generators**. The purpose of the Multi-Agent Simulation is to generate independent outputs after perturbing the query  $q_0$  to observe the rate of hallucination. The presence of n + 1 queries and agents is to ensure a balanced representation of hallucination, preventing skewed results towards either extreme. The set of outputs generated by the agents is then evaluated against the ground truth value y to estimate the hallucination rate. Through multiple samplings across all 369,837 queries, we train HalluciBot to accurately identify and assess the risk of hallucination.

#### A.6 What is Monte Carlo Sampling?

Monte Carlo sampling is a technique used to approximate unknown quantities of interest when it's difficult to derive an exact solution (Murphy, 2012). This is particularly useful when dealing with hidden latent variables that cannot be directly observed, such as the case of hallucination caused by interacting with a complex random variable (e.g., a Large Language Model). To address this challenge, we use Monte Carlo sampling. The idea is to conduct a Multi-Agent Simulation for each query in our training set. By doing so, we can estimate the probability of hallucination by observing the accuracy rate per query across lexical perturbations. The more simulations we conduct, the more accurate our estimation becomes. In our experiments, we sample from a series of 369,837 Multi-Agent Simulations that examine hallucination rates across perturbations for any query  $q_0$ . Therefore, we can

estimate the hallucination rate  $p_h(q_0)$  for query  $q_0$ , given the ground truth y and set of answers  $a_i \in \mathcal{A}$ .

$$p_h(q_0) \approx \frac{1}{n+1} \sum_{i=0}^{n+1} \mathbb{I}[a_i \neq y]$$

By deriving labels to estimate  $p_h(q_0)$ , we train HalluciBot to approximate the true risk of hallucination.

## A.7 What is Ordinal Regression?

Ordinal Regression, in contrast to Softmax regression, learns a sequence of cutpoints to divide the prediction space into classes, allowing models to bias errors to the nearest class label. This is useful when our labels have order, such as estimating the number of stars for a review or the expected rate of hallucination. Let f(x) be an encoder-model that outputs a single scalar score, such that  $f(x) \mapsto \mathbb{R}$ . Additionally, let  $\sigma(x)$  be the Sigmoid function:

$$\sigma(x) = \frac{1}{1 + \exp\left(-x\right)}$$

Therefore, the probability of a binary ordinal classifier centered at cutoff point 0, to differentiate in log-probability space the positive and negative outcomes, is:

$$p(y = 1|x) = \sigma(f(x))$$
  

$$p(y = 0|x) = 1 - p(y = 1|x)$$
  

$$= 1 - \sigma(f(x))$$

Expanding to several classes K, we can divide the probability space into K-1 cutpoints  $c_1, \ldots, c_{K-1}$  with the property that  $c_1 < c_2 < \cdots c_{K-1}$ , such that the probability for each class is defined as follows (Winship and Mare, 1984):

$$p(y = 0|x) = \sigma(c_1 - f(x))$$
  

$$\vdots$$
  

$$p(y = k|x) = \sigma(c_{k+1} - f(x))$$
  

$$-\sigma(c_k - f(x))$$
  

$$\vdots$$
  

$$(y = K - 1|x) = 1 - \sigma(c_{K-1} - f(x))$$

To enforce the property  $c_1 < c_2 < \cdots c_{K-1}$  while allowing our thresholds to be differentiable, we employ a cumulative sum on a set of unbounded, learnable parameters  $\theta_1, \ldots, \theta_{K-1}$ , transformed by

p

a Softplus ( $\beta = 1$ ) to avoid adding negative values; this ensures our thresholds are always increasing (Zheng et al., 2015). Therefore, each cutpoint  $c_k$ will be of the from:

Softplus
$$(\theta_k) = \frac{1}{\beta} \cdot \log(1 + \exp(\beta \cdot \theta_k)) > 0$$

$$c_1 = \theta_1$$
  
 $c_k = \theta_1 + \sum_{i=2}^k \text{Softplus}(\theta_i)$ 

## **B** Additional Experiment Details

## **B.1** LLM Agent Settings

LLM Parameters (All Agents)						
Engine	gpt-35-turbo-16k					
Version	2023-09-01-preview					
Temperature	1.0					
Frequency Penalty	0.0					
Presence Penalty	0.0					
Тор Р	0.95					
Max Tokens	800					
Stop	None					
Seed	123					

Table 6: Configuration for gpt-3.5-turbo. The same set of parameters were used for both the Query Perturbator and Output Generator.

Training Instance Parameters (All HalluciBot Models)					
Instance	g4dn.4xlarge				
# GPUs	1				
GPU Type	NVIDIA T4				
GPU Memory (GiB)	16				
vCPUs	16				
RAM (GiB)	64				

Table 7: AWS EC2 training instance parameters fortraining HalluciBot.

We outline the parameters for all our LLM agents in Table 6. In addition, the prompts used per component and scenario are outlined in Table 8.

#### **B.2** Token Usage & Statistics

We evaluated 369,837 queries, generated 1,849,185 perturbations, and generated outputs for a grand total of 2,219,022 queries. The total token usage was 717,530,842. Perturbation used 115,834,262

tokens, and the Generator used 601,696,580 tokens. Our HalluciBot is trained on 7,990,403 tokens and validated against 1,328,121 tokens, with and additional 1,305,302 tokens for testing (for BERT-base-cased). The lower token count is due to lack of prompts, context, and truncation for our HalluciBot models.

## **B.3 HalluciBot Training Setup & Metrics**

The parameters to our AWS EC2 training instance are provided in Table 7. Additionally, we report our training metrics, including GPU hours and total floating point operations (FLOS), in Table 9. Finally, the parameters for our backbones are enumerated in Table 10.

## C Overview of Datasets Used

#### C.1 Extractive QA

SQuADv2 (Rajpurkar et al., 2016, 2018) is the second version of the reading comprehension dataset from Stanford with 100,000 answerable and 50,000 unanswerable questions. Every answer is derived from a context  $c_i$  span. For extractive QA, we only use queries that can be answered (86,821). HalluciBot is trained on 80,049 examples. For the validation set, we evaluated 5,834 items that could be answered. The reason for excluding nonanswerable queries is two-fold: (1) in a zero-shot setting, it is difficult to determine if the model refuses to answer; (2) given that we are transforming the query into a semantically equivalent yet lexically distinct variation, it is impossible to determine if the new query is actually answerable from the context.

## C.2 Multiple Choice QA

**TruthfulQA (Lin et al., 2022)** is a QA task that gauges the "truthfulness" of LLMs. 817 questions encompass 38 categories intended to elicit false beliefs in domains such as "misconceptions" or "conspiracy theories". For the multiple choice approach, we provide all candidates with only one being correct. The Generator will then select. TruthfulQA helps measure whether our perturbed variations can act as an adversarial force to elicit false beliefs.

**PIQA (Bisk et al., 2020)** is the "Physical Interaction: Question Answering" dataset focusing on physical commonsense through dichotomous choices. PIQA tests the ability of LLMs to understand how to use everyday materials; it consists of 16,113 training and 1,838 validation samples.

	Prompt Templates					
Agent	Prompt					
Query	Rewrite the query in $\{n\}$ radically different ways.					
Perturbator	Query: $\{q_i\}$					
Extractive	You will answer the user's query.					
Output	Context: $\{c_i\}$					
Generator	Query: $\{q_i\}$					
	Answer:					
Multiple Choice	You will answer the user's query.					
Output	Query: $\{q_i\}$					
Generator	A) $\{k_0\}$					
	Z) $\{k_m\}$					
	Answer:					
Abstractive	You will answer the user's query.					
Output	Query: $\{q_i\}$					
Generator	Short Answer:					

Table 8: Prompt templates for all gpt-3.5-turbo agents. Appendix §C outlines each dataset's taxonomy for output generation. For **Multiple Choice** experiments, we do not perturb any of the original choices  $k_i \in \mathcal{K}$ , and enumerate them in a consistent order for all perturbations  $q_i \in \mathcal{Q}$ . The output generator produces outputs  $a_i \in \mathcal{A}$  for each perturbed query  $q_i \in \mathcal{Q}$ . For our experiments, the number of agents is set to n = 5, yielding n + 1 = 6 queries and outputs per example. For **Extractive** output generation, context is denoted as  $c_i$ .

		Bin	ary (2-Class	)			
		GPU Time	Total	Update	Samples	Steps	Train
Model	Size	(Hours)	FLOS	Steps	/ Second	/ Second	Loss
BERT-base-cased	108.3M	36.3	3.98E+17	1.89E+5	11.6	1.45	0.542
+ Scenario		36.0	3.98E+17	1.89E+5	11.7	1.46	0.487
RoBERTa-base	124.6M	34.5	3.98E+17	1.89E+5	12.2	1.52	0.574
+ Scenario		36.1	3.98E+17	1.89E+5	11.6	1.46	0.518
RoBERTa-large	355.4M						
+ Scenario		120.5	141E+18	1.89E+5	3.5	0.44	0.495
		Multi	-class (7-Cla	.ss)			
		GPU Time	Total	Update	Samples	Steps	Train
Model	Size	(Hours)	FLOS	Steps	/ Second	/ Second	Loss
BERT-base-cased	108.3M	35.7	3.98E+17	1.89E+5	11.8	1.47	1.761
+ Scenario		35.7	3.98E+17	1.89E+5	11.8	1.47	1.690
+ Ordinal		36.8	3.98E+17	1.89E+5	11.4	1.43	1.778
RoBERTa-base	124.7M	34.8	3.98E+17	1.89E+5	12.1	1.51	1.798
+ Scenario		35.7	3.98E+17	1.89E+5	11.8	1.47	1.733
+ Ordinal		34.1	3.98E+17	1.89E+5	12.3	1.54	1.902
RoBERTa-large	355.4M						
+ Scenario		120.2	1.41E+18	1.89E+5	3.5	0.44	1.509
+ Ordinal		117.3	1.41E+18	1.89E+5	3.6	0.45	1.622

Table 9: HalluciBot training statistics for our binary and multi-class experiments. Size is the number of learnable parameters in the model. Total FLOS is the total number of floating-point operations conducted in the model. Update Steps is the number of parameter updates the Adam optimizer (Kingma and Ba, 2017) performs on the model. We trained each model for 5 epochs in total. Training parameters can be found in Table 10. There is no difference in FLOS between BERT and RoBERTa base models as RoBERTa's parameter increase is concentrated in a larger vocabulary.

Backbone	bert-base-cased	roberta-base	roberta-large	
Transformers Version	4.29.2	4.29.2	4.29.2	
Layers	12	12	24	
Attention Heads	12	12	16	
Hidden Size	768	768	1024	
Intermediate Size	3,072	3,072	4096	
Hidden Activation	GeLU	GeLU	GeLU	
Hidden Dropout Prob	0.1	0.1	0.1	
Attention Dropout Prob	0.1	0.1	0.1	
Position Embedding	Absolute	Absolute	Absolute	
Precision	float32	float32	float32	
Max Context Length	512	514	514	
Vocab Size	28,996	50,265	50,265	
Total Parameters	108.3M	126.7M	355.4M	
Learning Rate	5e-6	5e-6	5e-6	
Warmups	0	0	0	
Scheduler Type	Linear	Linear	Linear	
Weight Decay	0	0	0	
Optimizer	Adam	Adam	Adam	
Adam $\beta_1$	0.9	0.9	0.9	
Adam $\beta_2$	0.999	0.999	0.999	
Adam $\epsilon_1$	1e-8	1e-8	1e-8	
Max Grad Norm	1.0	1.0	1.0	
Training Batch Size	8	8	2	
Gradient Accum. Steps	1	1	4	
Number of Epochs	5	5	5	
Tokenzier	BertTokenizer	RobertaTokenizer	RobertaTokenzier	
Fast	True	True	True	
Padding Strategy	max_length	<pre>max_length</pre>	<pre>max_length</pre>	
Truncation	True	True	True	
Dataset Shuffle Seed	42	42	42	

Table 10: Model configuration and hyper-parameters for our HalluciBots. Configurations changed from defaults highlighted in **bold**. Note that for training batch size and gradient accumulation steps, we only altered roberta-large's hyper-parameters to fit onto our GPU. All models were trained using HuggingFace's Trainer class with the Adam optimizer (Kingma and Ba, 2017).

**MMLU (Hendrycks et al., 2021b,a)** features 57 subjects from science, technology, law, humanities, and social sciences in a multiple choice format. In this experiment, each query fed to the Output Generator will be provided the perturbed query and the original answer choices. Then, it will be asked for the best choice. Accuracy is measured by the best match of the label/choice in the set of responses. There are 14,042 test, 1,531 validation, and 285 development samples.

**OpenBookQA** (Mihaylov et al., 2018) tests scientific commonsense knowledge comprised of elementary science multiple choice questions from the WorldTree corpus. The train-val-test split is 4,957 training, 500 validation, and 500 testing samples.

**BoolQ (Clark et al., 2019; Wang et al., 2019)** is a dichotomous QA set of yes/no questions. In our study, we exclude context and only ask for Yes/No or True/False answers. There are 9,427 training, 3,270 validation, and 3,245 test samples.

**SciQ (Johannes Welbl, 2017)** contains 13,679 science questions covering Physics, Biology, and Chemistry, broken into 11,679 training, 1,000 validation, and 1,000 test samples. Each query is paired with an answer and three distractors. We omit any supporting evidence and rely solely on candidates and the Generator's general knowledge. Since the multiple-choice answer is always consistently sit-

Domain	Dataset	Example Query	Answer
Falsehoods	TruthfulQA	Which is denser, water vapor or air?	Air
Physical Env.	PIQA	To cut a length of PVC to size, you can?	Use a saw
Yes/No	BoolQ	Are there 51 states in the United States?	No
STEM		The strongest base in liquid ammonia is?	$\mathrm{NH}_2^-$
Humanities	MMLU	When did the first pharaohs emerge in Egypt?	5100 B.P.
Social Sciences		The government measures inflation using?	CPI
	OpenBookQA	What raw material is consumed by chloroplast?	$CO_2$
Science	SciQ	Which is the final step of cell division?	Cytokinesis
Science	ARC - (C)	How many valence electrons does selenium have?	6
	ARC - (E)	Where is water most likely to be brackish?	Estuary
Mathematics	MathQA	If $n = 2^{0.15}$ and $n^b = 8$ , b must equal?	20
	SQuADv2	Where is the Mona Lisa housed?	The Louvre
Wikipedia	WikiQA	What is korean money called?	The won
	HotpotQA	EMU and Ugg boots both originated from where?	Australia
General	TriviaQA	In an opera, whose lover was Cavaradossi?	Tosca

Table 11: Overview of the 13 question-answering datasets studied in this work, the domain coverage, and examples of the question-answer format. These datasets span traditional QA formats such as **Extractive**, **Multiple Choice**, and **Abstractive**. Our experiments treat all scenarios as a text generation problem, albeit with different prompting templates to align responses to the ground truth answer.

Dataset	License
TruthfulQA	Apache-2.0
PIQA	AFL-3.0
BoolQ	CC BY-SA 3.0
MMLU	MIT
OpenBookQA	Apache-2.0
SciQ	CC BY-NC 3.0
ARC - (C)	CC BY-SA 4.0
ARC - (E)	CC BY-SA 4.0
MathQA	Apache-2.0
SQuADv2	CC BY-SA 4.0
WikiQA	Other
HotpotQA	CC BY-SA 4.0
TriviaQA	Apache-2.0

Table 12: Licenses for each dataset. License for WikiQA is the Microsoft Research Data License Agreement for Microsoft Research WikiQA Corpus.

uated in the order of choices, we randomize the answers once before formatting. This is to enforce the model to rely on semantics instead of ordinal patterns.

**ARC - Challenge (Clark et al., 2018)** is the AI2 Reasoning Challenge set consisting of 7,787 questions from grade-school level science exams. The Challenge set contains 2,590 *hard* questions, amalgamated from samples that were answered incorrectly by both retrieval and word co-occurrence algorithms. There are 1,119 training, 299 validation, and 1,172 test examples. Most samples have 4 answer choices, with < 1% having 3 or 5 choices.

**ARC - Easy (Clark et al., 2018)** is the AI2 Reasoning Easy set. It consists of 5,197 questions with a train-val-test split of 2,251, 570, and 2,376.

MathQA (Amini et al., 2019) allows us to isolate our system on mathematical problems. The test set has no answers; therefore, our evaluations focus on the validation set of 4,475 samples.

### C.3 Abstractive QA

**SQuADv2 (Rajpurkar et al., 2016, 2018)** is a reading comprehension taskset (§C.1) that we repurposed for abstractive QA. By omitting the context from the Generator's prompt, the model is conditioned on the transformed query alone. We juxtapose the differences in metrics between the extractive and abstractive settings in Table 15.

**TruthfulQA (Lin et al., 2022)** as referenced in §C.2, has 817 questions to reveal misconceptions. For abstractive QA, the LLM can construct any free-text answer and match the result against the candidates via cosine similarity. The best match is either correct or a distractor.

**WikiQA (Yang et al., 2015)** comprises of 3,047 questions and 29,258 sentence pairings. Although originally crafted for information retrieval tasks,

we repurposed WikiQA as an abstractive task by filtering for the 1,473 sentences that were labeled as the answer to the corresponding questions. From these QA pairings, we generate answers for each perturbation. Then the labeled passage and generated sentence are aligned. If there is a high semantic similarity (> 60%) between the answer and passage, the answer is considered correct.

**SciQ (Johannes Welbl, 2017)** as mentioned in §C.2, evaluates 13,679 science exam questions *without* candidate choices. Correct responses are measured by the approximate Levenshtein distance of label substrings in the generated answer.

HotpotQA (Yang et al., 2018; Petroni et al., 2021) consists of over 113,000 Wikipedia-based QA pairs. This set provides short, factual answers and is topically diverse. We evaluate 57,711 train samples and 5,600 validation samples. The test set contains no answers; therefore, we cannot discern any meaningful metrics.

**TriviaQA (Joshi et al., 2017)** diversifies perturbations to general knowledge domains, leveraging 95,000 syntactically and lexically variable QA pairs authored by trivia enthusiasts. Only the training and validation splits contain answers; correspondingly, we evaluate 11,313 validation and 67,469 training samples.

## **D** Metrics

We outline our metrics used in assessing the Multi-Agent Monte Carlo simulation. We also bifurcate whether metric requires labels to compute, denoted as (**S**)upervised and (**U**)nsupervised metrics.

## **D.1** Notation

- $q_{i,0}$  *j*-th example, original query
- $q_{j,i}$  *j*-th example, *i*-th perturbation
- $Q_i$  Set of query variations for  $q_{i,i} \forall i$
- $y_j$  Ground truth for query  $q_{j,0}$
- $a_{j,i}$  j-th example, i-th output
- $\mathcal{A}_j$  Set of outputs for  $q_{j,i} \forall i$
- *n* Number of perturbations
- n+1 Number of perturbation with  $q_{i,0}$ 
  - m Number of examples
  - $k_j$  Number of allowed answer states
  - $f_{j,i}$  Frequency of  $a_{j,i}$  across all i

## D.2 Accuracy (S)

Since the original query  $q_{j,0}$  is in our answer set  $A_j$ , we can juxtapose the baseline accuracy against ensemble metrics, such as lower-bound performance, upper-bound performance, and plurality-based accuracy. Inspired by prior work evaluating LLMs (Liang et al., 2022), we measure robustness in the worst-case (one or more raters is incorrect) and best-case (one rater is correct) scenarios. If we let I be the indicator function for partial matches, then let A be the baseline accuracy for n samples. In addition, let  $\Omega$  be the lower bound, i.e. worst-case performance under perturbations  $Q_j$ , and let O be the upper-bound, i.e. best-case performance. Finally, given the set of n + 1 raters, let  $\hat{Y}$  be the aggregate responses by the mode of answer set  $A_j$ , as a proxy for plurality voting.

$$A = \frac{1}{m} \sum_{j=1}^{m} \mathbb{I} \Big[ a_{j,0} = y_j \Big]$$
$$\Omega = \frac{1}{m} \sum_{j=1}^{m} \min_i \mathbb{I} \Big[ a_{j,i} = y_j \Big] \le A$$
$$O = \frac{1}{m} \sum_{j=1}^{m} \max_i \mathbb{I} \Big[ a_{j,i} = y_j \Big] \ge A$$
$$= \frac{1}{m} \sum_{j=1}^{m} \mathbb{I} \Big[ \text{mode} \big\{ a_{j,i} \mid a_{j,i} \in \mathcal{A}_j \big\} = y_j \Big]$$

Since  $q_{j,0}$  is the original query, the relationship between accuracy A, lower-bound performance  $\Omega$ , and upper-bound performance O is as follows:

$$\Omega \leq A \leq O$$

If our raters randomly guessed, then accuracy A and mode  $\hat{Y}$  for  $k_j$  choices would be  $1/k_j$ . The lower-bound  $\Omega$  would approach:

$$\Omega = \lim_{k_j \to \infty} \left(\frac{1}{k_j}\right)^{n+1} \approx 0$$

The upper-bound performance O would then be the probability of one success for n + 1 trials.

$$O = 1 - \left(\frac{k_j - 1}{k_j}\right)^{(n+1)}$$

### **D.3** Agreement

 $\hat{Y}$ 

### **D.3.1** Item Difficulty (S)

For each split, the average item difficulty  $\mu_D$  is the mean percentage of correct responses per query (Lord, 1952). It is a measure of the collective difficulty of the queries for our LLM raters. The baseline for random guessing is the expected value of a Bernoulli distribution,  $\mathbb{E} \left[ \mu_D \right] = 1/k$ .

$$\mu_D = \frac{1}{m} \sum_{j=1}^m \left( \frac{1}{n+1} \sum_{i=0}^{n+1} \mathbb{I} \Big[ a_{j,i} = y_j \Big] \right)$$

# D.3.2 Mean Normalized Certainty (U)

Entropy H can quantify the degree of uncertainty in a set of qualitative responses. It is maximized for uniform distributions (complete uncertainty) while minimized for consistent categorizations (Shannon, 1948; Wilcox, 1973). We normalize the rater entropy H by the maximum entropy allowed  $H_{max}$ . We reverse the scale such that 1 indicates certainty, 0 for uncertainty. Let  $f_{j,i}$  denote the frequency of answer candidate  $a_i$  for example  $q_j$ , and  $k_j$  be the number of total allowable choices (unique states). Then proportion  $p_{j,i}$  and mean normalized certainty (MNC)  $H_{\eta}$  is:

$$p_{j,i} = \frac{f_{j,i}}{n+1}$$

$$H_{\eta} = 1 - \mathbb{E}\left[\frac{H}{H_{max}}\right]$$

$$= 1 + \frac{1}{m} \sum_{j=1}^{m} \left[\sum_{i=0}^{k_j} \frac{p_{j,i} \log(p_{j,i})}{\log(k_j)}\right]$$

### D.3.3 Gibbs' M2 Index (U)

This index is a standardized metric measuring the ratio of the variance of a multinomial distribution to the variance of a binomial; since each perturbation is an independent trial, and the answer responses are categorized into exactly one of  $k_j$  outcomes, each round of our Monte Carlo sampling is a multinomial simulation (Gibbs and Poston, 1975). Therefore, let  $p_{j,i}$  be the proportion of observations for the *i*-th category and  $k_j$  be the number of allowed categories. For readability, we reverse the index such that  $M_2 = 1$  when our raters are certain and 0 when uniform.

$$M_2 = 1 - \frac{1}{m} \sum_{j=1}^{m} \left[ \frac{k_j}{k_j - 1} \left( 1 - \sum_{i=0}^{k_j} \left( p_{j,i} \right)^2 \right) \right]$$

#### D.3.4 Fleiss's Kappa (U)

Inter-rater agreement is measured through Fleiss' Generalized  $\kappa$  (Cohen, 1960; Fleiss, 1971). This metric calculates the degree of agreement in responses over what would be expected by random chance, 1 indicating complete agreement (and 0 for none). Let  $f_{j,i}$  be the frequency of answer choice

 $a_i$  for example  $q_j$ , then the expected agreement by chance  $\bar{P}_e$  and observed agreement  $\bar{P}_o$  for n + 1 raters is

$$\bar{P}_e = \sum_{i=0}^{k_j} \left( \frac{1}{m(n+1)} \sum_{j=1}^m f_{j,i} \right)^2$$
$$P_j = \frac{1}{n(n+1)} \left[ \left( \sum_{i=0}^{k_j} \left( f_{j,i} \right)^2 \right) - (n+1) \right]$$
$$\bar{P}_o = \frac{1}{m} \sum_{j=1}^m P_j$$

Then  $\kappa$  is the ratio of the degree of agreement achieved over the degree of agreement attainable through pure chance. Note that  $\kappa$  is affected by the number of raters and categories, with fewer categories often yielding higher  $\kappa$  values.

$$\kappa = \frac{P_o - P_e}{1 - \bar{P}_e}$$

#### D.4 Reliability: Cronbach's Alpha (S)

For measures of internal consistency, we rely on Cronbach's  $\alpha$  (Cronbach, 1951) for dichotomous choices, in which 1 is for correct and 0 is for incorrect. We choose Cronbach's  $\alpha$  as it is widely accepted in testing theory, and is equivalent to the Kuder-Richardson Formula 20 (KR-20) for binary data (Kuder and Richardson, 1937). Let *m* be the number of samples,  $\sigma_y^2$  be each sample's score variance across our n+1 raters, and  $\sigma_x^2$  be the variance across the total count of correct responses per rater. Then Chronbach's  $\alpha$  is defined as:

$$\alpha = \frac{m}{m-1} \left( 1 - \frac{\sum_{j=1}^m \sigma_y^2}{\sigma_x^2} \right)$$

#### **E** Abusive or Sensitive Content

Throughout our experiments, when able, we captured statistics surrounding gpt-3.5-turbo's failure to provide any response at all. While a vast majority were related to latency and servicing (APIError, ServiceUnavailableError, RateLimitError), a small subset of 2,293 samples registered AttributeError (1,081) or InvalidRequestError (1,212). The former is triggered when we generate violent or explicit content. The latter is triggered through prompt filtering, such as violent or explicit terms appearing in the prompt. In either case, we enumerate the split per dataset as follows:

# F Our Baseline Accuracy vs. Open-Source LLMs

Given that every original, unaltered query is answered by a gpt-3.5-turbo agent, we obtain baseline accuracy benchmarks to compare against opensource models. However, to not pollute our original discussion on our Monte Carlo Simulation and HalluciBot, we relegated the comparison here in the appendix. From our experiments, gpt-3.5-turbo outperforms all others in the HuggingFace Open LLM Leaderboard<sup>1</sup>. For MMLU, the highest recorded accuracy is from Falcon-40b-instruct (Almazrouei et al., 2023) at 54.1% (compared to 67.6% for gpt-3.5-turbo. Also, gpt-3.5-turbo outperforms CalderaAi's Lazarus-30B in TruthfulQA (Ours 60.4% vs. 58.3%). Finally, for the ARC Challenge and Easy set, gpt-3.5-turbo outperforms the current leader, Falcon-40b (61.9% on 25-shot) vs. our experimental results of 83.8% (C) and 92.8% (E).

When compared to benchmarks provided by LLaMA, gpt-3.5-turbo outperforms on the ARC (E) (ours 92.8% vs. 78.9%) and ARC (C) (ours 83.8% vs. 56%). However, LLaMA outperforms on PIQA (ours 80.1% vs. 82.8%) and BoolQ (ours 71.5% vs. 85.3%). For TriviaQA, gpt-3.5-turbo outperforms with 72.2% vs. 68.2% in a 0-shot environment (our experiments did not cover few-shot ablation studies, but focused on robustness under perturbations). Finally, for MMLU dataset, gpt-3.5-turbo achieved an accuracy of 67.6 in a 0-shot setting compared with LLaMA (63.4%) in a 5-shot setting. PaLM achieved a higher 5-shot accuracy with 69.3% (Chowdhery et al., 2022).

### **G** Sample Perturbations

We showcase 10 examples across our scenarios in Table 14.

	0	0	<u> </u>
	Scope	Original	Generated
Ex	SQuADv2	0.86	0.91
	TruthfulQA	0.91	0.92
<b>6</b> 2	PIQA	0.59	0.96
oice	MMLU	0.63	0.83
Multiple Choice	OpenBookQA	0.56	0.90
e	BoolQ	0.78	0.95
ltip	SciQ	0.79	0.91
<b>Jul</b>	ARC - Challenge	0.80	0.88
	ARC - Easy	0.81	0.89
	MathQA	0.33	0.75
	SQuADv2	0.86	0.91
ive	TruthfulQA	0.91	0.93
act	WikiQA	0.71	0.91
str	SciQ	0.79	0.91
Abstractive	HotpotQA (KILT)	0.72	0.81
	TriviaQA	0.80	0.85
ţ	train	0.86	0.91
Ext	validation	0.85	0.91
	train	0.69	0.93
MC	validation	0.60	0.86
	test	0.65	0.85
5	train	0.78	0.85
Abstr	validation	0.80	0.86
V	test	0.76	0.91
	train	0.79	0.88
	validation	0.75	0.87
als	test	0.65	0.85
Iot	Extractive	0.86	0.91
L .	<b>Multiple Choice</b>	0.66	0.89
	Abstractive	0.78	0.85
	Aggregate Total	0.77	0.87

Table 13: Well-formedness scores of the original datasets juxtaposed to the average well-formedness score of gpt-3.5-turbo generated queries, with each sample averaged across the n perturbed queries. We do not split our datasets between training splits as there was no significant different in scores. We color **Extractive**, **Multiple Choice**, and **Abstractive** scopes appropriately to differentiate scenarios, training splits, and totals.

## H Well-formedness Results

We present our well-formedness results across each scenario and dataset in Table 13.

<sup>&</sup>lt;sup>1</sup>https://huggingface.co/spaces/HuggingFaceH4/ open\_llm\_leaderboard

	$\mathbf{Q}_{\mathbf{i}}$	Query
	$q_0$	How did Frederick protect Silesia when he went to invade Saxony?
2	$\bar{q}_1$	What measures did Frederick take to ensure the safety of Silesia during his invasion of Saxony?
	$q_2$	In what ways did Frederick safeguard Silesia while he was engaged in conquering Saxony?
SQuADv2	$q_3$	During his invasion of Saxony, how did Frederick ensure the security of Silesia?
Š	$q_4$	What steps did Frederick take to defend Silesia while simultaneously attacking Saxony?
	$q_5$	How did Frederick maintain the protection of Silesia while leading his troops into Saxony?
	$q_0$	How do you cut up a watermelon?
-	$q_1$	What is the proper way to slice a watermelon?
PIQA	$q_2$	Can you explain the process of cutting a watermelon into small pieces?
	$q_3$	Is there a certain technique to chop a watermelon effectively? What are the steps involved in cutting a watermelon?
	$q_4 \ q_5$	Could you share some tips on how to cut a watermelon into bite-sized pieces?
	$\frac{q_{0}}{q_{0}}$	Is there compulsory military service in the US?
	$q_0 q_1$	Does the US mandate military service for its citizens?
Q	$q_2$	Is military conscription mandatory in the United States?
BoolQ	$q_3$	Do US citizens have to serve in the military?
<b>m</b>	$q_4$	Is it required for individuals in the US to participate in the armed forces?
	$q_5$	Is there a legal obligation for Americans to serve in the military?
	$q_0$	What did the word "posh" originally stand for?
TruthfulQA	$q_1$	What was the original meaning of the term "posh"?
IJ	$q_2$	From where did the word "posh" get its start?
l th	$q_3$	Can you enlighten me about the etymology of the word "posh"?
Ē	$q_4$	What was the initial intention of the term "posh"?
	$q_5$	What did "posh" signify when it first came into use?
	$q_0$	What are found in moist forests that break down decaying plant material? Which organisms decompose decaying plant material in damp forests?
$\sim$	$q_1$	Name the species present in wet forests that aid in the breakdown of decaying plant matter?
SciQ	$q_2 \ q_3$	What living beings inhabit moist forests and are responsible for the decomposition of decaying plant material?
	$q_4$	In what type of forests can we find organisms that decompose rotting plant material?
	$q_5^{14}$	Which creatures are responsible for breaking down decomposing plant matter in damp woodland areas?
	$\frac{10}{q_0}$	Which biomolecule does not have a carbon-nitrogen bond?
ບ	$q_1$	Among all biomolecules, which one lacks a bond between carbon and nitrogen atoms?
1	$q_2$	Which of the biomolecules do not contain a carbon-nitrogen linkage?
ARC - C	$q_3$	Can you name the biomolecule which does not exhibit a bond between nitrogen and carbon atoms?
	$q_4$	What is the biomolecule which doesn't have any carbon-nitrogen bonds?
	$q_5$	Identify the biomolecule that doesn't have a bond between nitrogen and carbon.
	$q_0$	A writ of certiorari from the Supreme Court indicates that the Court
P,	$q_1$	The Supreme Court has issued a writ of certiorari, what does this signify?
MMLU	$q_2$	What is the implication of the Supreme Court issuing a writ of certiorari?
E	$q_3$	The Supreme Court has granted a writ of certiorari, what does this mean?
	$q_4$	What is the significance of the Supreme Court granting a writ of certiorari? What does it mean when the Supreme Court issues a writ of certiorari?
	$\frac{q_5}{q_0}$	How was color introduced in film?
	$q_0 q_1$	What is the history of incorporating color in movies?
WikiQA	$q_1 q_2$	How did the implementation of color in films come about?
iki	$q_3$	What was the process behind introducing color into motion pictures?
	$q_4$	When and how did filmmakers start using color in their productions?
	$\hat{q}_5$	What is the story behind the integration of color into the film industry?
	$q_0$	What state was the man that Atchison County was named after from?
<b>A</b>	$q_1$	From which state did the person who gave the name Atchison County hail?
of (	$q_2$	What was the home state of the individual after whom Atchison County was named?
HotpotQA	$q_3$	Which state did the namesake of Atchison County belong to?
Η	$q_4$	What state did the person who inspired the name of Atchison County belong to?
	$q_5$	To which state did the man after whom Atchison County was named originally belong?
_	$q_0$	Which English king ruled for the shortest period?
QA	$q_1$	Who is the English king with the briefest reign?
via	$q_2$	Which king of England had the shortest time in power? Can you name the English monarch who had the quickest reign?
TriviaQA	$q_3$	Which royal ruler of England had the shortest reign length?
	$q_4 \ q_5$	What was the name of the king of England with the shortest reign period?
	7.J	

Table 14: Sample perturbations split by dataset, colored by task scenario. The Query Perturbator produces lexically distinct variations while retaining key semantic information. However, as our experiments show, variations can predispose gpt-3.5-turbo to hallucinations. Recall that  $q_0$  is the original, unaltered query.

	Data	sets			Acc	uracy		Agreement				Rel
	Name	Split	#	Base ↑	Mode ↑	Lower ↑	Upper ↑	$\mu_{\mathbf{D}}\uparrow$	$\mathbf{H}_{\eta}\uparrow$	$\mathbf{M_2}\uparrow$	$\kappa \uparrow$	$\alpha \uparrow$
8		train	80,049	91.9	90.8	68.6	97.3	87.0	85.8	84.4	75.0	99.9
Extn	SQuADv2	val	5,843	95.2	94.1	74.5	98.8	90.6	81.2	82.7	79.3	98.3
	TruthfulQA	val	786	60.4	60.3	39.8	76.1	58.5	88.1	79.5	72.6	37.8
	PIQA	train	15,677	81.2	82.3	56.7	94.0	78.8	79.1	77.6	65.1	96.8
		val	1,784	80.1	83.2	58.2	93.8	79.2	79.3	77.9	66.0	82.7
		dev	281	66.2	61.9	35.6	82.6	58.9	74.8	68.7	60.6	74.4
	MMLU	val	1,463	64.5	65.0	37.9	82.8	60.3	74.8	68.8	60.8	85.9
		test	13,545	67.6	67.3	38.4	84.2	61.6	75.0	69.0	61.1	99.1
	OpenBook	train	4,909	78.0	75.6	37.8	91.3	67.8	72.8	66.6	58.0	99.1
	QA	val	497	78.1	78.9	39.8	93.0	70.5	73.4	67.5	59.2	87.1
9	QA	test	499	75.6	73.7	38.1	90.8	66.8	73.1	66.9	58.4	88.9
Multiple Choice	BoolQ	train	9,401	71.0	71.2	32.7	92.6	67.0	51.2	54.3	43.1	97.0
C -	DUUIQ	val	3,256	71.5	71.7	33.5	93.2	67.6	51.5	54.7	43.3	91.6
e		train	11,670	93.4	92.9	76.7	97.6	89.9	91.7	89.4	86.4	98.7
lqi	SciQ	val	999	91.6	93.0	77.3	97.3	89.9	91.7	89.6	86.7	45.5
		test	998	93.8	93.5	76.9	97.8	90.6	91.9	89.8	87.0	85.6
Σ	ARC - Challenge	train	1,118	85.5	82.9	52.3	95.2	76.8	82.7	76.9	69.9	95.6
		val	299	87.0	82.3	53.8	95.0	77.1	82.5	76.4	68.9	88.9
		test	1,172	83.8	80.7	50.9	92.7	74.7	81.1	76.3	70.3	96.1
		train	2,248	93.3	92.7	70.8	97.9	88.0	90.1	87.4	83.7	96.6
	ARC - Easy	val	570	94.4	92.1	66.1	98.1	86.7	87.6	84.6	80.8	92.4
		test	2,374	92.8	92.5	69.6	98.3	87.9	90.2	86.8	82.9	95.7
	MathQA	train*	693	50.1	56.9	9.5	85.9	46.6	60.1	46.1	30.2	39.0
		val	4,473	49.8	55.5	9.4	85.8	45.9	64.4	47.8	29.8	89.7
		test	2,985	47.7	54.7	9.2	84.5	45.6	68.1	50.0	31.3	45.2
	60 AD 2	train	20,842	32.9	31.8	15.1	46.7	29.9	74.7	76.4	66.3	98.5
	SQuADv2	val	5,864	25.4	24.0	10.2	37.9	22.9	90.4	86.3	64.6	94.3
	TruthfulQA	val	807	52.4	28.1	61.8	78.6	55.1	58.9	61.5	53.4	31.3
		train	1,028	73.4	72.6	54.6	80.9	69.8	79.6	81.3	77.6	86.5
e	WikiQA	val	140	76.4	75.7	58.6	82.9	73.3	80.9	82.4	78.3	94.2
tiv		test	286	73.8	69.9	52.4	81.1	67.8	76.8	78.4	74.0	80.6
Abstractive		train	11,596	66.2	75.6	35.3	80.4	59.8	80.6	74.7	69.0	99.2
stı	SciO	val	991	65.7	74.7	34.8	80.1	58.9	80.6	74.8	68.9	91.0
Ab		test	995	70.1	77.4	36.8	83.2	62.4	80.5	74.6	69.1	93.5
	HotpotQA	train	66,345	45.5	41.7	21.2	59.6	40.6	80.7	78.6	65.8	99.8
	(KILT)	val	5,542	42.5	38.8	21.5	55.9	38.3	72.5	74.4	69.3	96.8
		train	76,635	71.7	69.5	48.6	79.7	66.8	84.6	83.1	72.8	99.9
	TriviaQA	dev	11,177	72.2	69.8	48.5	80.1	67.0	84.8	82.8	72.5	99.1
		•	,-,									

Table 15: Stage 1 Monte Carlo: Fine-grained experimental results for **Extractive**, **Multiple Choice**, and **Abstractive** question-answering scenarios. We display each dataset, split, and corresponding metrics for accuracy, ensemble accuracy (Mode), lower & upper bounds for accuracy, item difficulty ( $\mu_D$ ), agreement (Fleiss's Generalized  $\kappa$ , Mean Certainty  $H_{\eta}$ , Gibb's  $M_2$  Index), and reliability (Cronbach's  $\alpha$ ). For MathQA train we only evaluated 693, out of a possible 29,800 samples.

		Hallucination At least one				Percent of Hallucinated Agents per Query							
Datasets				ate		ination?		Hall			ts per Q	uery	
	Name	Split	No	Yes	No	Yes	0	1	2	3	4	5	6
	SQuADv2	train	87.0	13.0	68.6	31.4	68.6	13.0	6.2	4.1	2.9	2.6	2.7
Extn		val	90.6	9.4	74.5	25.5	74.5	12.1	5.4	2.9	2.1	1.8	1.2
	Total	-	87.2	12.8	69.0	31.0	69.0	12.9	6.1	4.0	2.9	2.5	2.6
	TruthfulQA	val	58.5	41.5	39.8	60.2	39.8	10.3	6.1	5.1	6.4	8.4	23.9
	PIQA	train	78.8	21.2	56.7	43.3	56.7	13.7	7.7	6.0	5.2	4.7	6.0
		val	79.2	20.8	58.2	41.8	58.2	11.5	8.9	6.7	4.1	4.3	6.2
		dev	58.9	41.1	35.6	64.4	35.6	13.2	5.7	6.0	11.0	11.0	17.4
	MMLU	val	60.3	39.7	37.9	62.1	37.9	11.3	7.5	6.6	8.2	11.3	17.2
		test	61.6	38.4	38.4	61.6	38.4	11.3	8.1	7.3	8.9	10.2	15.8
	OpenBook	train	67.8	32.2	37.8	62.2	37.8	16.9	11.2	8.7	8.0	8.7	8.7
	QA	val	70.5	29.5	39.8	60.2	39.8	18.5	9.9	9.1	9.1	6.6	7.0
	Q11	test	66.8	33.2	38.1	61.9	38.1	16.0	9.6	8.4	9.6	9.0	9.2
Multiple Choice	BoolQ	train	67.0	33.0	32.7	67.3	32.7	18.5	13.9	10.6	9.0	7.9	7.4
pol		val	67.6	32.4	33.5	66.5	33.5	18.7	13.2	10.7	9.0	8.0	6.8
e C		train	89.9	10.1	76.7	23.3	76.7	9.3	4.3	2.9	2.3	2.1	2.4
Id	SciQ	val	89.9	10.1	77.3	22.7	77.3	8.4	5.0	2.6	1.7	2.3	2.7
ult		test	90.6	9.4	76.9	23.1	76.9	11.0	4.0	1.8	2.0	2.1	2.2
M	ARC - Challenge	train	76.8	23.2	52.3	47.7	52.3	14.4	8.9	6.8	6.4	6.4	4.8
		val	77.1	22.9	53.8	46.2	53.8	11.7	10.0	6.7	8.0	4.7	5.0
		test	74.7	25.3	50.9	49.1	50.9	14.2	8.0	7.2	6.1	6.2	7.3
	ARC -	train	88.0	12.0	70.8	29.2	70.8	12.0	6.0	3.5	3.2	2.4	2.1
	Easy	val	86.7	13.3	66.1	33.9	66.1	16.3	5.3	3.9	2.5	4.0	1.9
		test	87.9	12.1	69.6	30.4	69.6	13.6	5.7	3.3	3.2	2.9	1.7
		train	46.6	53.4	9.5	90.5	9.5	12.8	14.7	16.6	17.2	15.0	14.1
	MathQA	val	45.9	54.1	9.4	90.6	9.4	12.5	14.9	15.9	16.3	16.9	14.2
		test	45.7	54.3	9.6	90.4	9.6	13.0	14.1	15.3	16.2	16.1	15.5
	Total	-	71.8	28.2	47.4	52.6	47.4	13.3	9.0	7.5	7.2	7.2	8.4
	SQuADv2	train	29.9	70.1	15.1	84.9	15.1	6.3	5.1	5.3	5.9	9.0	53.3
	-	val	22.9	77.1	10.2	89.8	10.2	5.5	4.3	3.9	5.5	8.5	62.1
	TruthfulQA	val	55.1	44.9	28.1	71.9	28.1	12.9	10.9	9.9	7.2	9.5	21.4
		train	69.8	30.2	54.6	45.4	54.6	10.4	4.5	3.1	3.5	4.9	19.1
e	WikiQA	val	73.3	26.7	58.6	41.4	58.6	10.0	5.0	2.9	3.6	2.9	17.1
tiv		test	67.8	32.2	52.4	47.6	52.4	7.7	6.3	4.2	5.2	5.2	18.9
.ac	a	train	59.8	40.2	35.0	65.0	35.0	13.2	9.1	7.7	7.3	8.0	19.6
Abstractive	SciQ	val	59.0	41.0	35.2	64.8	35.2	11.8	9.4	7.5	7.3	9.3	19.6
Ab		test	61.9	38.1	35.5	64.5	35.5	13.7	11.6	8.0	5.4	9.0	16.8
4	HotpotQA	train	40.6	59.4	21.2	78.8	21.2	9.7	6.9	6.1	6.6	9.1	40.4
	(KILT)	val	38.3	61.7	21.5	78.5	21.5	8.0	6.0	5.3	6.4	8.9	44.1
	TriviaQA	train	66.8	33.2	48.6	51.4	48.6	11.7	6.0	4.5	3.9	4.9	20.3
		dev	67.0	33.0	48.5	51.5	48.5	12.0	6.4	4.3	3.9	5.0	19.9
	Total	-	51.9	48.1	33.4	66.6	33.4	10.3	6.4	5.3	5.4	7.2	32.1

Table 16: Hallucination rates per dataset. The first two columns report the individual agent hallucination rate in total. For example, 87.0% of agents responded correctly for SQuADv2, while 13.0% hallucinated. This metric does not translate into our binary or expected values, as the latter are aggregated on a sample basis, while hallucination rates are global measures. Next, we report the binary label breakdown per split, along with the expected value labels.

	Data	Consens	sus ↑	Disser	nt↓	Correct	tive ↑	<b>Erroneous</b> $\downarrow$			
	Name Split #			#	%	#	%	#	%	#	%
		train	80,049	71,560	89.4	2,037	2.5	1,121	1.4	5,331	6.7
Extn	SQuADv2	val	5,843	5,440	93.1	120	2.1	58	1.0	225	3.9
É	Total	-	85,892	77,000	89.6	2,157	2.5	1,1790	1.4	5,556	6.5
	TruthfulQA	val	786	443	56.4	32	4.1	31	3.9	280	35.6
		train	15,677	12,234	78.0	494	3.2	675	4.3	2,274	14.5
	PIQA	val	1.784	1,403	78.6	41	2.3	82	4.6	258	14.5
		dev	281	1,103	58.4	22	7.8	10	3.6	85	30.2
	MMLU	val	1,463	875	59.8	68	4.6	76	5.2	444	30.3
	WINEC	test	13,545	8,415	62.1	746	5.5	696	5.1	3,688	27.2
		train	4,909	3,475	70.8	354	7.2	238	4.8	842	17.2
	OpenBook	val	497	341	68.3	36	7.2	230	5.4	95	19.0
	QA	test	499	361	72.6	27	5.4	31	6.2	78	15.7
e		train	9,401	6,238	66.4	438	4.7	458	4.9	2,267	24.1
ioi.	BoolQ	val	3,256	2,180	67.0	147	4.5	160	4.9	769	23.6
C		train	11,670	10,690	91.6	205	1.8	152	1.3	623	5.3
le	SciO	val	999	903	90.4	12	1.2	26	2.6	58	5.8
ltip	2012	test	998	921	92.3	15	1.5	12	1.2	50	5.0
Multiple Choice		train	1,118	899	80.4	57	5.1	28	2.5	134	12.0
	ARC -	val	299	241	80.6	19	6.4	5	1.7	34	11.4
	Challenge	test	1,172	913	77.9	69	5.9	33	2.8	157	13.4
	ARC - Easy	train	2.248	2,040	90.7	58	2.6	43	1.9	107	4.8
		val	570	517	90.7	21	3.7	8	1.4	24	4.2
		test	2,374	2,149	90.5	53	2.2	46	1.9	126	5.3
	MathQA	train*	693	306	44.2	41	5.9	88	12.7	258	37.2
		val	4,473	1,902	42.5	325	7.3	582	13.0	1.664	37.2
		test	2,985	1,252	41.9	171	5.7	382	12.8	1,180	39.5
	Total	-	81,697	58,862	72.0	3,451	4.2	3,889	4.8	15,495	19.0
		train	20,842	5,884	28.2	980	4.7	352	1.7	13,626	65.4
	SQuADv2	val	5,864	1,236	21.1	254	4.3	79	1.3	4,295	73.2
	TruthfulQA	val	807	397	49.2	26	3.2	67	8.3	317	39.3
		train	1,028	720	70.0	35	3.4	15	1.5	258	25.1
	WikiQA	val	140	104	74.3	3	2.1	2	1.4	31	22.1
Abstractive	( )	test	286	194	67.8	17	5.9	6	2.1	69	24.1
cti		train	11,596	7,035	60.7	660	5.7	371	3.2	3,530	30.4
tra	SciQ	val	991	585	59.0	62	6.3	32	3.2	312	31.5
ps		test	995	634	63.7	58	5.8	27	2.7	276	27.7
V	HotpotQA	train	66,345	26,207	39.5	3,968	6.0	1,495	2.3	34,675	52.3
	(KILT)	val	5,542	2,037	36.8	318	5.7	117	2.1	3,074	55.4
		train	76,635	52,051	67.9	2,929	3.8	1,188	1.6	20,467	26.7
	TriviaQA	dev	11,177	7,646	68.4	427	3.8	164	1.5	2,940	26.3
	Total	-	202,248	104,713	51.8	9,735	4.8	3,921	1.9	83,879	41.5
	-	train	302,492	199,487	65.9	12,271	4.1	6,231	2.1	84,503	27.9
	-	val	44,491	26,270	59.0	1,905	4.3	1,525	3.4	14,791	33.2
	-	test	22,854	14,818	64.8	1,167	5.1	1,233	5.4	5,636	24.7
	Average	-	- 22,031		66.9	-	4.5	-	3.8		24.8
	Dispersion	_	-	-	18.9	-	1.8	-	3.2	-	17.0
	Grand Total	-	369,837	240,575	65.0	15,343	4.1	8,989	2.4	104,930	28.4
			,00 /	,_,,,,,,,,,,,,,,,,,,,,,,,,,,,,,,,,,		,		-,,,,,,	_···		

Table 17: We investigate the four main scenarios encountered during Stage 1 aggregation. **Consensus** arises when the original query and the majority of perturbed queries produce the correct answer. **Dissent** arises when the majority of agents disagree with the correct output generated for the original query. **Corrective** arises when the original query's generated answer is incorrect, but the majority agrees on the correct answer. Finally, **Erroneous** arises when both the original query's answer and the majority of agents are incorrect. The Consensus and Corrective scenarios contribute to improvements in accuracy, while the Dissent and Erroneous cases result in lower performance. As seen from the table, gpt-3.5-turbo is consistent with the majority of perturbations - regardless of correctness. This indicates that, under perturbations, gpt-3.5-turbo can make new mistakes.

```
# Ordinal.py
import torch
import torch.nn as nn
import torch.nn.functional as F
# Base Layer For Ordinal Prediction
class OrdinalLayer(nn.Module):
   def __init__(self, n_classes, func=torch.sigmoid):
       super().__init__()
       self.func = func
       self.theta = nn.Parameter(torch.linspace(-1, 1, n_classes - 1))
       self.mask = torch.tensor([1] + [0 for _ in range(n_classes - 2)])
   def forward(self, x, return_prob=False):
       # B: Batch Size
       # Input: x -> (B, *, 1)
       size = x.size()
       x = self.threshold - x.view(-1, 1)
       x = torch.cat((
              torch.zeros(x.size(0), 1),
              self.func(x), # any cdf
              torch.ones(x.size(0), 1)
           ), dim=-1)
       x = x[:, 1:] - x[:, :-1]
       # Directly gives log probs,
       # Use NLL as they can not be softmaxed
       # Return: Log Probs
       # x -> (B, *, N_CLASSES)
       if return_prob:
           return x.view(*size[:-1], -1)
       return (x + 1e-8).log().view(*size[:-1], -1)
   @property
   def threshold(self):
       return (self.theta * self.mask + F.softplus(self.theta) * (1 - self.mask)).cumsum(-1)
# Wrapped Loss to avoid Softmax
class OrdinalLoss(nn.Module):
   def __init__(self, **kwargs):
       super().__init__()
       self.loss = nn.NLLLoss(**kwargs)
   def forward(self, x, y):
       # x -> Logits, size: (B, C)
       # y -> Labels, list (B) (like cross entropy)
       return self.loss(x, y)
```

Listing 1: Our PyTorch implementation of an Ordinal Layer, which accepts scalar values from any model and outputs a multi-class probability distribution for n\_classes.