BIRD: A Trustworthy Bayesian Inference Framework for Large Language Models

Yu Feng* Ben Zhou Weidong Lin Dan Roth University of Pennsylvania

Abstract

Large language models primarily rely on inductive reasoning for decision making. This results in unreliable decisions when applied to real-world tasks that often present incomplete contexts and conditions. Thus, accurate probability estimation and appropriate interpretations are required to enhance decision-making reliability. In this paper, we propose a Bayesian inference framework called BIRD for large language models. BIRD provides controllable and interpretable probability estimation for model decisions, based on abductive factors, LLM entailment, as well as learnable deductive Bayesian modeling. Experiments show that BIRD produces probability estimations that align with human judgments over 65% of the time using open-sourced Llama models, outperforming the state-of-the-art GPT-4 by 35%. We also show that BIRD can be directly used for trustworthy decision making on many real-world applications.

1 Introduction

Large language models (LLMs) have achieved significant progress in the field of natural language processing (NLP). These models predominantly rely on inductive reasoning, which is very effective in many tasks, especially when accompanied by inference techniques (Nye et al., 2021; Wei et al., 2022; Wang et al., 2023; OpenAI, 2023). However, many real-world applications, such as temporal reasoning and planning, do not contain enough inductive biases or complete evidence for the model to make proper induction, and require the model to properly estimate decisions' uncertainty levels and make probabilistic inferences. Fig.1 shows two examples. Under such cases, LLMs can be unreliable in both decision making (Li et al., 2023) and probability estimation (Xiong et al., 2024).

Therefore, in this paper, we propose BIRD (**B**ayesian Inference from Abduction and **D**eduction), an inference framework for LLMs designed to properly estimate the probabilities in decision-making processes using abduction and deduction shown in Fig.2. Different from direct inductive inferences, BIRD utilizes an external learnable text-based Bayesian model to assign statistically justified probabilities to every decision-making, which makes model decisions more interpretable and controllable. Specifically, BIRD first uses LLMs to conceptualize the input query into relevant factors as an intermediate stage (*abdcution*). With such factors, we use LLM entailment to find which factors are implied by the provided information. Finally, we employ an external learnable Bayesian model based on such factors (*dedcution*) to align LLM decisions for better world modeling and estimate outcome probabilities.

BIRD is interpretable: 1) the intermediate symbolic factor structure inherently illustrates the deductive reasoning process underlying the decision making. 2) BIRD can independently output a reliable probability of decision for each instance. BIRD is controllable: 1) any observation of partial information under the same initial query is consistently mapped to the same factor structure. 2) The final probability estimation is solely based on these factors, unaffected by the expressions of the observed information. 3) BIRD allows for direct human preference injections by setting constraints on conditional probabilities.

^{*}Corresponding author: fengyu1@seas.upenn.edu.

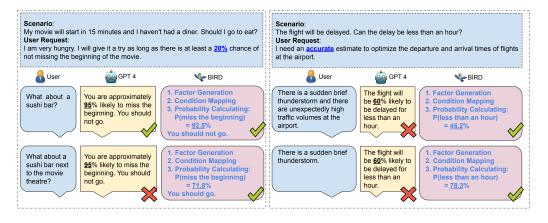


Figure 1: Two examples of temporal reasoning and planning. GPT 4 estimates the same probabilities for two different conditions for both examples, while BIRD (ours) successfully distinguishes the difference and can thus help the user make a more proper decision.

Our experiments demonstrate that BIRD generated probabilities are consistent with human judgments more than 65% of the time when utilizing open-source Llama models, while the state-of-the-art GPT-4 can only achieve 30% consistency with humans. We show that BIRD can be directly used for decision making, achieving comparable performances with direct inference methods such as chain-of-thought (Wei et al., 2022), while providing much better controllability and trustworthiness. We also demonstrate that the probabilities generated by our pipeline can serve as a more reliable training signal, leading to a 1.3% average performance increase on cross-domain datasets. We can further use BIRD to generate humanly preferable follow-up questions to facilitate more reliable decision making.

2 Related Work

Direct Inference in LLMs. Our paper is first related to LLM direct inference methods (Wei et al., 2022; Wang et al., 2023), and decomposition or agent-based reasoning (Zhou et al., 2022; Yao et al., 2022). Compared to these works, BIRD considers using abduction and deduction to facilitate probabilistic induction, which aligns with the slow-thinking systems (McGlynn, 2014; Lin et al., 2023).

Chain-of-Thought via Latent-Variable Inference. Given a question-answer pair (X, Y), existing methods (Hoffman et al., 2023; Hu et al., 2024) aim to find latent chains of thought – token sequences *Z* that contribute the most to the conditional likelihood. While BIRD has a more structured *Z* and focuses more on the proper uncertainty estimation instead of merely finding the optimal *Z*.

Uncertainty Estimations and Decision making under Uncertainty in LLMs. This paper is related to uncertainty estimations in LLMs, such as logits-based methods (Kadavath et al., 2022; Kuhn et al., 2023), which often capture uncertainty about the next token, rather than the semantic probability. Some work uses training or fine-tuning to elicit confidence (Lin et al., 2022; Mielke et al., 2022), which requires heavy computations. Some works verbalize the uncertainty of LLMs (Tian et al., 2023; Xiong et al., 2024). However, Xiong et al. (2024) shows that LLMs are often overconfident when directly verbalizing their confidence. This work is also related to decision making with uncertainty (Ren et al., 2023; Han et al., 2024; Liu et al., 2024) while all methods use LLM's direct uncertainty estimation such as token logits or verbalization. BIRD introduces external reliable Bayesian modeling to more accurately calibrate uncertainty in LLMs for decision making.

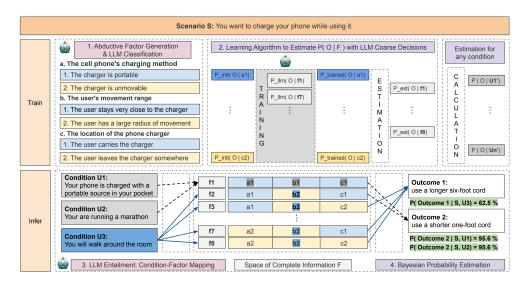


Figure 2: An overview of BIRD. Given a scenario, we first conduct abductive factor generation, followed by LLM classification for factor-outcome mapping (§3.2). The factor values in blue support outcome 1 and those in yellow support outcome 2. We learn an algorithm with LLM coarse classification decisions for the Bayesian modeling to enable better alignment (§3.4). During inference, given an additional condition, we use LLM entailment for context-factor mapping (§3.3) and then estimate probabilities through the trained Bayesian model using the complete information space (§3.4).

3 Modeling

3.1 Bayesian Inference from Abduction and Deduction

Suppose a user needs to make a decision *Y* given some partial information *X*. Instead of direct inference on LLMs (induction : $X \rightarrow Y$), we explicitly conceptualize the input query into intermediate factors (abduction : $X \rightarrow Z$), and then fit a Bayesian model based on such *Z* to estimate more reliable outcome probabilities (deduction : $X, Z \rightarrow Y$). In other words, we propose a method that finds latent variables *Z* that satisfy Bayesian constraints and, at the same time, maximize the pre-trained language model's distribution PLM(*Z*|*X*). With such *Z*, we can deterministically find *Y* based on Bayesian principles.

We now introduce our learnable text-based Bayesian inference framework. We first define our problem formulation, a generic contextual inference problem inspired by Feng et al. (2023). Given the context C, which includes a scenario S and a corresponding additional condition U, our task is to make a binary decision by choosing between two potential outcomes, denoted as O_1 and O_2 , based on $\mathbb{P}(O_i|C)$, i = 1, 2, C = (S, U). As the example mentioned in Fig.2, Here, a scenario, e.g., "You want to charge your phone while using it", refers to a general situation under consideration, while a condition, e.g., "You will walk around the room", represents additional constraints or user preferences that influence the decision-making process. The two outcomes are complementary, e.g., a system needs to decide between either a shorter cord or a longer cord.

Note that a decision-making problem can always be decomposed into a general scenario S, some additional conditions $\{U\}$, and several potential outcomes $\{O\}$, our task is generalizable to any decision-making problem: 1) The additional condition can be given in the beginning or given later through multi-turn interactions. 2) We can deal with multiple-outcome situations by hierarchically iterating pair outcomes to our framework for decisions.

Instead of directly making a prediction, we approximate a controllable and interpretable inference based on Bayesian modeling. Specifically, we first use LLMs to abductively conceptualize *S* and *O* to a set of factors similarly found in Bayesian networks (Koller &

Friedman, 2009) to build a space of complete information \mathcal{F} in §3.2. Given an U, we then use LLM entailment to map the (S, U) to factors to compute $\mathbb{P}(\mathcal{F}|S, U)$ in §3.3. Based on the above information, we employ a learnable text-based Bayesian model in §3.4. We learn to compute $\mathbb{P}(O_i|\mathcal{F}), i = 1, 2$ based on LLM classification decisions. We then estimate each decision $\mathbb{P}(O_i|S, U)$ through $\mathbb{P}(O_i|\mathcal{F})$ and $\mathbb{P}(\mathcal{F}|S, U)$. This enforces soft constraints over LLM outputs with symbolic Bayesian computations and produces reliable probabilities simultaneously. This process is overviewed in Fig.2.

3.2 Abductive Factor Generation

For a scenario *S*, we first do abstractions with LLMs to derive *N* factors $\{F_j\}_{j=1}^N$. Each factor F_j can be treated as a discrete variable and we denote the set of its values as \mathcal{F}_j , containing all possible details of the factors that are necessary for decisions. For a given context *C*, only one value can be chosen for each factor as in Fig.2. We use $\mathcal{F} = \prod_{j=1}^N \mathcal{F}_j$ to denote the product space of value sets for all factors. We assume such derived factors are complete at this stage and are least relevant to each other. That is, they include all the possible individual factors/angles that may affect the distribution of the outcomes. As a result, \mathcal{F} is a complete information space for decisions based on these factors and their values. As in Fig.2, factor a value 1 a_1 , factor b value 1 b_1 and factor c value 1 c_1 is an element *f* in the complete information space \mathcal{F} where there are 2^3 elements in total. Note that our framework can later accommodate any additional factors by selectively recalculating specific parts as needed.

We introduce the strategy that we adopt to enumerate factors for a given scenario. The most straightforward approach involves utilizing LLMs to directly obtain a list of factors and their potential values. However, this direct method of prompting does not fully leverage the "imagination" of the models derived from the inductive biases ingrained through their extensive training data. To encourage models to fully explore the range of alternatives, we further divide the task into two stages: 1) generate sentences describing situations that increase the likelihood of two outcomes respectively; 2) summarize these sentences into factors with corresponding values. A sample prompt can be referred to in Appendix Fig.5 and Fig.6. The first stage enables the models to focus solely on identifying situations that better support each outcome individually, without concern for summarization or formalization. Additionally, such sampling significantly enhances the diversity of situations.

We utilize LLMs to perform binary classification with high accuracy to assess how the value of each generated factor could influence the decision based on the scenario for factor pruning. We direct the LLM to decide on singular information to ascertain which outcome is better supported by the value of each factor, i.e., choosing from outcome 1, outcome 2, or neutral. The prompt can be referred to in Appendix Fig.7. We then conduct factor pruning when a factor is not crucial or decisive for predicting the outcome. In the example depicted in Fig.2, a factor like "The cell phone's model" will be eliminated because all potential values of this factor consistently support the same outcome, i.e., neutral.

3.3 LLM Entailment

Given any additional condition under a scenario, We identify which factor and its corresponding value are implied and observed by the provided context. We employ the entailment task formulation, which is well-suited to existing LLMs and avoids overconfidence. Specifically, we ensemble two prompts: 1) hierarchy prompt in Appendix Fig.8 and Fig.9 where we first identify which factors are implied by the context and then choose the most implied value from each factor; 2) direct prompt in Appendix Fig.10 where we directly ask if the context entails a value from a factor. As we can see in Fig.2, all additional conditions with the scenario are mapped to the same factor structure for enhanced controllability: both the additional condition U_1 and U_2 imply a_1 , b_1 , and c_1 , while the additional condition U_3 only implies b_2 .

3.4 Deductive Bayesian Probabilistic Modeling

Given we now have everything to build a complete information space to support the user in making a decision, we employ an external Bayesian model aligning with the correct LLM predictions to output more reliable outcome probabilities. Unlike most existing works on numerical parametric Bayesian approaches (Gelman et al., 1995), we work on textbased Bayesian modeling where each parameter is a phrase. We utilize the Law of total probability to differentiate between world modeling and observations, and further learn an algorithm based on LLM coarse decisions to enable better alignment, resulting in more reliable probability estimations.

The predictive probability is obtained by marginalizing over the space of complete information for a context *C*. For an instance in the space, each factor F_j should be attributed a specific value f_j . We can derive the outcome probability as in §A.1 for the given context *C* of partial information with a scenario *S* and any additional condition *U* :

$$\mathbb{P}(O_i|C) = \sum_{f \in \mathcal{F}} \mathbb{P}(O_i|f) \mathbb{P}(f|C)$$
(1)

where $i = 1, 2, C = (S, U), \forall f \in \mathcal{F}, f = (f_1, f_2, ..., f_N), f_j \in \mathcal{F}_j, j = 1, ..., N. \mathcal{F}$ is the product space of value sets for all factors. f is a possible instance of complete information in the space.

Relaxtion for Real-World Applications. The subsequent content provides an in-depth explanation of the method used to calculate the outcome probability as specified in Eq.1 for a given instance of the context *C*, with a scenario *S* and any supplementary condition *U*.

Assumption on Conditional Independence of Factors. Since the factors should cover as many different aspects as possible, we assume factors are conditionally independent given the context. Therefore,

$$\mathbb{P}(O_i|C) = \sum_{f \in \mathcal{F}} \mathbb{P}(O_i|f) \prod_{j=1}^N \mathbb{P}(f_j|C)$$
(2)

To implement this framework, we must address two issues: (i) the assignment of world preferences $\mathbb{P}(O_i|f)$, and (ii) the calculation of observations $\mathbb{P}(f_j|C)$, j = 1, ..., N.

Assignment of $\mathbb{P}(O_i|f)$. A typical Bayesian treatment for this is obtained by first introducing the likelihood of $\mathbb{P}(f|O_i)$ multiplied by the prior distribution $\mathbb{P}(O_i)$. However, estimating $\mathbb{P}(f|O_i)$ is significantly more challenging for LLMs than estimating $\mathbb{P}(O_i|f)$. The former forces LLMs to utilize their inherent biases and speculative judgments, whereas the latter can be estimated solely on comprehensive observations.

Since it's hard to evaluate $\mathbb{P}(O_i|f)$ in the regular Bayesian approach and LLMs alone cannot directly give an accurate assignment on $\mathbb{P}(O_i|f)$, we adopt the formula proposed in Bordley (1982). The authors derived a version of the logarithmic opinion pool using axioms from the theory of additive conjoint measurement. This formula has proved to be the only continuous (over the open interval (0, 1)) group probability formula under the assumption detailed in §A.2 that the decision maker has an intuitive weak ordering on the set of factor odds ratios and a "noninteraction" property of factors. Our setting fits the assumption as the weak ordering of decisions is the most fundamental condition of consistency in decision making and we assume the conditional independence of factors. Therefore,

$$\mathbb{P}(O_i|f) = \frac{\prod_{j=1}^{N} (\frac{\mathbb{P}(O_i|f_j)}{\mathbb{P}(O_i)})^{w_j} \mathbb{P}(O_i)}{\prod_{j=1}^{N} (\frac{\mathbb{P}(O_i|f_j)}{\mathbb{P}(O_i)})^{w_j} \mathbb{P}(O_i) + \prod_{j=1}^{N} (\frac{1-\mathbb{P}(O_i|f_j)}{1-\mathbb{P}(O_i)})^{w_j} (1-\mathbb{P}(O_i))}$$
(3)

To determine the weights w_j , i.e., how highly the final decision regards each factor and how correlated the factors are considered, we adopt the second case scenario mentioned in Bordley (1982), i.e., $\sum_{j=1}^{N} w_j > 1$. In this case, the decision maker with complete information is more certain than the decision maker with only one piece of information through acquiring

all different pieces of information from different factors. Since there isn't a priori information that suggests another choice exists, we use equal weight $w_j = 1, j = 1, ..., N$ and assume $\mathbb{P}(O_i) = 50\%, i = 1, 2$. The final estimation formula can be rewritten as:

$$\mathbb{P}_{\text{estimated}}(O_i|f) = \mathbb{P}(O_i|f_1, f_2, \dots f_N) = \frac{\prod_{j=1}^N \mathbb{P}(O_i|f_j)}{\prod_{j=1}^N \mathbb{P}(O_i|f_j) + \prod_{j=1}^N (1 - \mathbb{P}(O_i|f_j))}$$
(4)

Learning algorithm for estimating $\mathbb{P}(O_i|f)$. We can now use Eq.4 to construct a learning algorithm with backpropagation to learn the individual probability for each $\mathbb{P}(O_i|f_j)$, $\forall f_j \in \mathcal{F}_j$, j = 1, ..., N so that we can accurately estimate every $\mathbb{P}(O_i|f)$, $\forall f \in \mathcal{F}$. The detailed algorithm can be found in §A.3.

As the parameter initialization, we utilize the LLM classification as mentioned in §3.2, where we direct the LLMs to ascertain which outcome is more likely supported by the value of each factor:

$$\mathbb{P}_{\text{init}}(O_i|f_j) = \begin{cases}
75\% & f_j \text{ supports outcome } i \\
50\% & f_j \text{ is neutral} \\
25\% & f_j \text{ supports opposite outcome } \neg i
\end{cases}$$
(5)

For the training data, since LLMs process the ability of coarse estimation under complete information, given an instance of complete information $f' = (f'_1, f'_2, ..., f'_N)$, we prompt LLM to output a verbalized probability score for each outcome \in {very unlikely, unlikely, somewhat unlikely, neutral, somewhat likely, likely, very likely} as $\mathbb{P}_{LLM}(O_i|f')$. The detailed prompt can be found in Appendix Fig.11. We then assign a specific probability value for each coarse estimation, i.e., very unlikely: 0%, unlikely: 20%, somewhat unlikely: 40%, neutral: 50%, somewhat likely: 60%, likely: 80%, very likely: 100%, as supervision signals to learn the correct value of $\mathbb{P}(O_i|f'_j)$, j = 1, ..., N for each f'_j in f' using Eq.4. We randomly sample 128 instances in the space of complete information as the training data for each scenario. Note that we manually assign probability values for LLM coarse decisions based on experience for better approximation.

We adopt two loss functions: 1) we use the regular mean squared error loss for optimization and denote the loss as $\ell_{MSE}(\mathbb{P}_{estimated}(O_i|f'), \mathbb{P}_{LLM}(O_i|f'))$; 2) we use the margin ranking loss to ensure the final trained individual probability preserve the original direction of its supported outcome and denote the loss as ℓ_{MR} :

$$\ell_{\mathrm{MR}} = \max(0, -y_{\mathrm{target}}(O_i|f_j)(\mathbb{P}_{\mathrm{trained}}(O_i|f_j) - 0.5) + \epsilon)$$

$$y_{\mathrm{target}}(O_i|f_j) = \mathrm{sgn}(\mathbb{P}_{\mathrm{init}}(O_i|f_j) - 50\%)$$

$$\mathbb{P}_{\mathrm{trained}}(O_i|f_j) = \sum_{f^* \in \mathcal{F}^*} \mathbb{P}(O_i|f^* \cup f_j)\mathbb{P}(f^*|f_j) = \frac{1}{\mathrm{card}(\mathcal{F}^*)} \sum_{f^* \in \mathcal{F}^*} \mathbb{P}(O_i|f^* \cup f_j)$$
(6)

 $\forall f_j \in \mathcal{F}_j, j = 1, ..., N$. We apply probability marginalization to get the trained individual probability and approximate it with the mean values since there are no explicit priors. We use \mathcal{F}^* to denote the product space of the remaining factors except \mathcal{F}_j , which is a subspace of \mathcal{F} and $f^* = (f_1, f_2, ..., f_{j-1}, f_{j+1}, ..., f_N), f^* \in \mathcal{F}^*$. Therefore, the final loss function we use for training is defined as follows:

$$\mathcal{L} = \ell_{\rm MSE} + \alpha \ell_{\rm MR} \tag{7}$$

where α balances the two losses. We use SGD as the optimization function. As a result, we can estimate any $\mathbb{P}(O_i|f), f \in \mathcal{F}$ with the learned $\mathbb{P}(O_i|f_i), f_i \in \mathcal{F}_i$ with Eq.4.

Customization to human preference. Also, we can now explicitly ask for human preference for how a particular factor value will affect the outcome, i.e., $\mathbb{P}(O_i|f_j)$, the preference can be easily included through Eq.4 by replacing $\mathbb{P}(O_i|f_j)$ with the human preferred value. This accounts for another reason why we don't use the typical Bayesian treatment as it's hard for humans to decide $\mathbb{P}(f_j|O_i)$.

Calculation of $\mathbb{P}(f_j|C)$. Since the factors compose a complete information space, for a situation with a given context *C*, each factor should be assigned a value. It is important to note that in the given context *C* of partial information, some of these factors may not be directly observable for their attributed values.

In an observed factor¹, only one value can be chosen per instance under that factor as depicted in Fig.2. We identify the relevant factors and a corresponding value for each relevant factor that can be implied in the context. We use $\mathcal{F}' = \prod_{m=1}^{M} \mathcal{F}_{j_m}$ to denote the product space of implied factors, which is a subspace of \mathcal{F} . For this instance,

$$\mathbb{P}(f_{j_m}|C) = \begin{cases} 1 & f_{j_m} = f_{j_m}^*, f_{j_m} \in \mathcal{F}_{j_m} \\ 0 & f_{j_m} \neq f_{j_m}^*, f_{j_m} \in \mathcal{F}_{j_m} \end{cases}$$
(8)

Where $f_{j_m}^* \in \mathcal{F}_{j_m}, \forall m = 1, ..., M$. For the unobserved factors, we have no information regarding which value to be selected. In order to be neutral and unbiased, we assume that, in an unobserved factor, each value has an equal probability of being selected. We use $F'^{\perp} = \prod_{m=M+1}^{N} \mathcal{F}_{j_m}$ to denote the space of unobserved factors, which is the orthogonal complement space of \mathcal{F}' in \mathcal{F} ,

$$\mathbb{P}(f_{j_m}|C) = \frac{1}{\operatorname{card}(\mathcal{F}_{j_m})}, f_{j_m} \in \mathcal{F}_{j_m}$$
(9)

Where $\forall m = M + 1, ..., N$. We can therefore calculate the final probability as presented in Eq.1, utilizing the formulations provided in Eqs.2 through 9.

4 Experiment

4.1 Datasets and Settings

We convert three datasets focusing on reasoning and planning to our problem setting including *O*, *S*, and *U*, as described in §3. We detail this process in §A.4. **COMMON2SENSE** (Singh et al., 2021) focuses on commonsense reasoning, and we gather 213 scenarios and 3822 instances, and 9 additional conditions on average support each outcome. **TODAY** (Feng et al., 2023) focuses on temporal reasoning, where there are 1000 instances. **PLASMA** (Brahman et al., 2023) focuses on planning with 1357 instances. We conduct all our experiments with Llama-2-70b-instruct.² We set the temperature = 0.7. For the factor generation task in §3.2, we generate 10 sentences for each outcome before summarization. For the LLM classification task for factor-outcome mapping, we generate 3 times and conduct a majority vote. For the LLM entailment task in §3.3, we sample 3 times, i.e., *x* times with the hierarchy prompt and 3 - x times with the direct prompt, and conduct a majority vote. The detailed implementation of different datasets is described in §A.5. We set learning rate = 1e-02, epoch = 20, batch size = 4, $\epsilon = 0$, $\alpha = 10$ for the learning algorithm mentioned in §3.4.

4.2 Intrinsic Evaluations of the BIRD Framework

Reliability of BIRD's Estimated Probability. We first evaluate the performance of our proposed Bayesian inference framework BIRD by analyzing the estimated probability's quality. We focus on preference-based pairwise evaluation: given a scenario with two corresponding outcomes, an outcome and two additional conditions supporting this outcome are selected, the goal is to decide which additional condition better supports the gold outcome. We collect human gold labels with rigorous quality control using MTurk, which is detailed in §A.6. We randomly sample 350 examples from COMMON2SENSE when the condition can be mapped to at least one factor and therefore BIRD does not produce "unknown".³ We report

¹An observed factor refers to an implied factor that the context implies a value in the factor.

²https://huggingface.co/upstage/Llama-2-70b-instruct

³Note that although the setting seems to favor our proposed method, it does not compromise the impartiality of human judgment and is a fair comparison because any "unknown" instances can be reliably addressed using the same direct inference approach, such as CoT.

Model	Different ₁	Different ₂	Same	Average
Random Guessing	0.333	0.333	0.333	0.333
GPT3.5 CoT	0.306	0.306	0.242	0.283
GPT4 CoT	0.312	0.357	0.216	0.289
Llama2-70b Instruct Vanilla	0.375	0.333	0.243	0.311
Llama2-70b Instruct CoT	0.315	0.323	0.254	0.294
Llama2-70b Instruct EC	0.530	0.529	0.207	$0.503 \\ 0.54$
GPT4 EC	0.588	0.533	0.3	
BIRD (ours w 1/n assumption)	0.657	0.608	0.576	0.626
BIRD (ours w 1/2 assumption)	0.669	0.635	0.602	0.646
BIRD (ours w fixed initial prob)	0.660	0.612	0.504	0.617
BIRD (ours w trained prob)	0.678	0.649	0.564	0.651

Table 1: Preference-based pairwise evaluation using F1 score for predicted probabilities across various model settings. Different₁ indicates the F1 score for a category where Condition 1 supports the corresponding outcome better than Condition 2, and vice versa for Different₂. Same refers to the F1 score of the category where condition 1 and condition 2 equally support the outcome. Average refers to calculating F1 metrics globally by counting the total true positives, false negatives, and false positives. EC settings see more information during evaluation than others and are not directly comparable.

the F1 score as the evaluation metric, which measures the harmonic mean of precision and recall. A model's prediction is correct if the additional condition with the higher estimated outcome probability is the human gold label choice.

We compare the following baselines. 1) **Vanilla** (Wang et al., 2023): models directly verbalize the estimated probabilities. 2) **CoT** (Wei et al., 2022): models output a reasoning process followed by verbalized estimated probabilities. 3) **EC**: models select which additional condition better supports the outcome without outputting any probabilities.⁴ 4) **1/2 and 1/N Assumptions**: Instead of utilizing the learning algorithm mentioned in §3.4 to estimate $\mathbb{P}(O_i|f)$, we adopt two neutral assumptions without LLM classifications. 5) **Fixed Initial Prob**: We utilize the initial probability of Eq.5 to directly estimate $\mathbb{P}(O_i|f)$ with Eq.4. The details of the baselines are presented in §A.7.

Table 1 lists the results. Our framework exhibits superior alignment with human preference, achieving an F1 of 65%, more than 35% higher than GPT-4. Such results demonstrate that BIRD produces reliable probability estimation without additional human supervision. Notably, such probability estimation is done by judging each condition separately (i.e., BIRD assigns one probability to condition 1, and later another probability to condition 2). We find that vanilla language models do much better when both conditions are provided at the same time (i.e., the EC setting) where the model can perform argmax operations. However, even under this setting that is unfair to our framework, BIRD still outperforms GPT-4 by 11%, and Lllama2-70b, the base LLM in our framework, by 15%. This suggests that vanilla LLMs cannot properly estimate probabilities, and BIRD is an effective addition to them.

Comparable Performance on Hard-label Decision Making. We evaluate if our framework can make probable decisions by analyzing the performance of decision making on all three datasets, COMMON2SENSE, TODAY, and PLASMA. Among the three datasets, the complexity of the scenario and conditions is highest in TODAY and lowest in PLASMA. We compare our framework with chain-of-thought inference with self-consistency, shown in Table 2. The first observation is that BIRD produces "unknown" in many cases when the condition cannot be mapped to any of the abductive factors, accounting for most unsuccessful decision-making. 54% of instances in TODAY, 34.6% in COMMON2SENSE, and 30.4% in PLASMA have unknown predictions due to factor mapping failures. This is due to the imperfect or incomplete abductive factors generated by the LLM, and not a fundamental flaw of BIRD.

⁴This formulation is unfair to BIRD and other baselines that first output probabilities and then make a comparison.

Dataset	Bird_1/2	Bird_1/n	BIRD_fixed_prob	BIRD_trained_prob	COT
TODAY	73.7	72.8	73.4	73.9	71.5
Common2sense	86.9	86.8	87.5	88.0	93.8
Plasma	85.6	90.8	92.2	92.0	99.6

Table 2: We compare our framework against COT with SC for general binary decision making. BIRD_X refers to the accuracy of our proposed framework with different settings mentioned in §4.2 when it doesn't output an unknown decision. COT represents the accuracy of COT w SC for the same instances.

Better factor generation can be explored in future works. All current unknown predictions can be solved by using CoT as supplementary predictions.

Among the instances where our framework can successfully make predictions, we observe that BIRD performs better on the hardest TODAY dataset and slightly worse on COMMON2SENSE and PLASMA compared to COT with SC. The inferior performance of our method compared to CoT on some datasets can be attributed to the fundamental differences between probability estimation and hard label classification. Table 4 in the appendix shows an example that COT sometimes does correctly due to the side signals in the original context, which highlights the importance of our controllable inference approach, where final decision making does not directly involve the original context. We can conclude that BIRD is comparable with direct inference methods like CoT in decision-making performances but comes with much better interpretability and controllability in the process.

Ablation Studies on BIRD's Components. We first conduct an ablation study towards abductive factor generation. We compare the final decision making accuracy based on our proposed abductive sampling method and the direct factor generation method mentioned in §3.2. Appendix Table 5 shows the results: we see that our proposed method, on average, surpasses the direct method by 4.4% in accuracy and reduces the unknown answer rate by 16.9%, indicating the effectiveness of utilizing the model's inductive bias from training data.

We also conduct ablation studies on different BIRD variants to better understand our learnable Bayesian modeling in Tables 1 and 2. We see that the most rigorous setting of estimated probability with trained probability $\mathbb{P}_{trained}(O_i|f_j)$ based on trustworthy signals from LLMs achieves the best performance in both human preference alignment and general decision making. This indicates the learning algorithm is making positive contributions in uncertainty calibration, suggesting its potential to refine the process of complex decision making by more accurately reflecting the real-world modeling implicitly encoded in the LLMs.

4.3 Extrinsic Applications of the BIRD Framework

The Usage of the Reliably Estimated Probability. Because BIRD can generate valid probability estimations, we conduct experiments to see if we can generate probabilities on training instances and use them as reliable supervision signals for smaller models, compared with only using hard labels. Specifically, we finetune a T5-large model using these probabilities and then evaluated its performance on cross-domain datasets. We fully replicate the experimental settings described in Feng et al. (2023). We use instances from COMMON2SENSE where its estimated probabilities from our framework support the correct decision as additional training data besides the originally proposed training data in that paper. We test on two general temporal reasoning datasets, MATRES (Ning et al., 2018) and TRACIE (Zhou et al., 2021), as well as two commonsense reasoning and planning datasets, TODAY, and PLASMA. The results are shown in Table 3. This approach led to an average performance increase of 1.3% compared with finetuning with hard labels. We use crossentropy loss with distribution for our soft probability setting and cross-entropy loss with labels for the hard-label setting. Such results suggest another effective application of the BIRD framework, where smaller models can benefit from soft probability alignment and make better overall predictions.

Model (Train Data)	Today (exp)	TODAY	TRACIE	MATRES	Plasma	Average
T5_large	77.8	57.9	73.0	83.5	50.5	66.2
+ hard label	83.6	62.9	68.2	75.2	75.6	70.5
+ BIRD prob (<i>ours</i>)	84.3	63.4	71.4	77.6	75.0	71.8
PatternTime	82.2	60.9	79.8	85.8	67.6	73.5
+ hard label	83.9	61.8	76.2	83.7	72.9	73.7
+ BIRD prob (ours)	85.1	62.6	75.7	85.1	76.8	75.0

Table 3: System performances under different supervision data across three binary temporal benchmarks and one binary planning benchmark. For simplicity, we use hard label for COMMON2SENSE supervision data with explicit binary labels, and BIRD prob for COMMON2SENSE supervision data with estimated probabilities. TODAY (exp) uses gold explanations during evaluation.

The Usage of the General Framework. We conduct an experiment to see if BIRD can further facilitate decision making in a controllable way, where we use BIRD to generate a yes-or-no follow-up question about an unobserved factor in the context. We recruit crowdworkers on MTurk to provide pairwise preference between the BIRD generated question and the question generated directly by the LLM based only on the context for 250 examples from COMMON2SENSE. An example can be seen in Appendix Fig.4 and the details can be seen in §A.10. Appendix Table 6 shows that the follow-up questions generated by BIRD are more often preferred: questions generated by BIRD are preferred 50.4% of the time, while those directly generated by LLM are preferred 33.6% of the time; in the remaining 16%, both are considered equally useful. This result motivates future work on applying BIRD in an interactive agent system for more efficient and controlled decision making.

5 Conclusion

In this paper, we propose a Bayesian inference framework BIRD for large language models. BIRD can make the probable decision by outputting reliable probabilities for the user with an interpretable decision-making process. Unlike LLMs that primarily rely on inductive reasoning for decision making, we show that our framework effectively leverages abduction and deduction, resulting in more trustworthy decisions. Experiments show that BIRD provides estimated probabilities much better aligned with human judgments, proves controllability and robustness compared to direct inference methods like chain-of-thought, and possesses the potential to be adapted to many real-world applications.

6 Acknowledgement

We appreciate Kyurae Kim's contributions to the modeling part. We also thank Vivek Gupta for valuable discussions on planning experiments. We thank Ollie Liu and colleagues at CogComp UPenn for valuable discussions. This work was supported by the Office of Naval Research [ONR N00014-23-1-2364].

References

Robert F Bordley. A multiplicative formula for aggregating probability assessments. *Management science*, 28(10):1137–1148, 1982.

- Faeze Brahman, Chandra Bhagavatula, Valentina Pyatkin, Jena D. Hwang, Xiang Lorraine Li, Hirona J. Arai, Soumya Sanyal, Keisuke Sakaguchi, Xiang Ren, and Yejin Choi. Plasma: Making small language models better procedural knowledge models for (counterfactual) planning, 2023.
- Yu Feng, Ben Zhou, Haoyu Wang, Helen Jin, and Dan Roth. Generic temporal reasoning with differential analysis and explanation. In Anna Rogers, Jordan Boyd-Graber, and

Naoaki Okazaki (eds.), *Proceedings of the 61st Annual Meeting of the Association for Computational Linguistics (Volume 1: Long Papers)*, pp. 12013–12029, Toronto, Canada, July 2023. Association for Computational Linguistics. doi: 10.18653/v1/2023.acl-long.671. URL https://aclanthology.org/2023.acl-long.671.

- Andrew B. Gelman, John B. Carlin, Hal S. Stern, and Donald B. Rubin. *Bayesian Data Analysis*. Chapman and Hall/CRC, Boca Ratan, Florida, 1995.
- Jiuzhou Han, Wray Buntine, and Ehsan Shareghi. Towards uncertainty-aware language agent, 2024.
- Matthew Douglas Hoffman, Du Phan, david dohan, Sholto Douglas, Tuan Anh Le, Aaron T Parisi, Pavel Sountsov, Charles Sutton, Sharad Vikram, and Rif A. Saurous. Training chainof-thought via latent-variable inference. In *Thirty-seventh Conference on Neural Information Processing Systems*, 2023. URL https://openreview.net/forum?id=a147pIS2Co.
- Edward J Hu, Moksh Jain, Eric Elmoznino, Younesse Kaddar, Guillaume Lajoie, Yoshua Bengio, and Nikolay Malkin. Amortizing intractable inference in large language models. In *The Twelfth International Conference on Learning Representations*, 2024. URL https:// openreview.net/forum?id=0uj6p4ca60.
- Saurav Kadavath, Tom Conerly, Amanda Askell, Tom Henighan, Dawn Drain, Ethan Perez, Nicholas Schiefer, Zac Hatfield-Dodds, Nova DasSarma, Eli Tran-Johnson, Scott Johnston, Sheer El-Showk, Andy Jones, Nelson Elhage, Tristan Hume, Anna Chen, Yuntao Bai, Sam Bowman, Stanislav Fort, Deep Ganguli, Danny Hernandez, Josh Jacobson, Jackson Kernion, Shauna Kravec, Liane Lovitt, Kamal Ndousse, Catherine Olsson, Sam Ringer, Dario Amodei, Tom Brown, Jack Clark, Nicholas Joseph, Ben Mann, Sam McCandlish, Chris Olah, and Jared Kaplan. Language models (mostly) know what they know, 2022.
- Daphne Koller and Nir Friedman. *Probabilistic Graphical Models: Principles and Techniques -Adaptive Computation and Machine Learning*. The MIT Press, 2009. ISBN 0262013193.
- Lorenz Kuhn, Yarin Gal, and Sebastian Farquhar. Semantic uncertainty: Linguistic invariances for uncertainty estimation in natural language generation. In *The Eleventh International Conference on Learning Representations*, 2023. URL https://openreview.net/ forum?id=VD-AYtP0dve.
- Bangzheng Li, Ben Zhou, Fei Wang, Xingyu Fu, Dan Roth, and Muhao Chen. Deceiving semantic shortcuts on reasoning chains: How far can models go without hallucination?, 2023.
- Bill Yuchen Lin, Yicheng Fu, Karina Yang, Prithviraj Ammanabrolu, Faeze Brahman, Shiyu Huang, Chandra Bhagavatula, Yejin Choi, and Xiang Ren. Swiftsage: A generative agent with fast and slow thinking for complex interactive tasks. *ArXiv*, abs/2305.17390, 2023.
- Stephanie Lin, Jacob Hilton, and Owain Evans. Teaching models to express their uncertainty in words. *Transactions on Machine Learning Research*, 2022. ISSN 2835-8856. URL https://openreview.net/forum?id=8s8K2UZGTZ.
- Ollie Liu, Deqing Fu, Dani Yogatama, and Willie Neiswanger. Dellma: A framework for decision making under uncertainty with large language models, 2024.
- N. F. McGlynn. Thinking fast and slow. Australian veterinary journal, 92 12:N21, 2014.
- Sabrina J. Mielke, Arthur Szlam, Emily Dinan, and Y-Lan Boureau. Reducing conversational agents' overconfidence through linguistic calibration. *Transactions of the Association for Computational Linguistics*, 10:857–872, 2022. doi: 10.1162/tacl_a_00494. URL https://aclanthology.org/2022.tacl-1.50.
- Qiang Ning, Hao Wu, and Dan Roth. A multi-axis annotation scheme for event temporal relations. In *Proceedings of the 56th Annual Meeting of the Association for Computational Linguistics (Volume 1: Long Papers)*, pp. 1318–1328, Melbourne, Australia, July 2018. Association for Computational Linguistics. doi: 10.18653/v1/P18-1122. URL https://aclanthology.org/P18-1122.

- Maxwell Nye, Anders Andreassen, Guy Gur-Ari, Henryk Witold Michalewski, Jacob Austin, David Bieber, David Martin Dohan, Aitor Lewkowycz, Maarten Paul Bosma, David Luan, Charles Sutton, and Augustus Odena. Show your work: Scratchpads for intermediate computation with language models, 2021. https://arxiv.org/abs/2112.00114.
- OpenAI. Gpt-4 technical report. ArXiv, abs/2303.08774, 2023. URL https://arxiv.org/ pdf/2303.08774.pdf.
- Allen Z. Ren, Anushri Dixit, Alexandra Bodrova, Sumeet Singh, Stephen Tu, Noah Brown, Peng Xu, Leila Takayama, Fei Xia, Jake Varley, Zhenjia Xu, Dorsa Sadigh, Andy Zeng, and Anirudha Majumdar. Robots that ask for help: Uncertainty alignment for large language model planners. In *7th Annual Conference on Robot Learning*, 2023. URL https: //openreview.net/forum?id=4ZK80DNyFXx.
- Shikhar Singh, Nuan Wen, Yu Hou, Pegah Alipoormolabashi, Te-lin Wu, Xuezhe Ma, and Nanyun Peng. COM2SENSE: A commonsense reasoning benchmark with complementary sentences. In *Findings of the Association for Computational Linguistics: ACL-IJCNLP 2021*, pp. 883–898, Online, August 2021. Association for Computational Linguistics. doi: 10.18653/ v1/2021.findings-acl.78. URL https://aclanthology.org/2021.findings-acl.78.
- Katherine Tian, Eric Mitchell, Allan Zhou, Archit Sharma, Rafael Rafailov, Huaxiu Yao, Chelsea Finn, and Christopher Manning. Just ask for calibration: Strategies for eliciting calibrated confidence scores from language models fine-tuned with human feedback. In Houda Bouamor, Juan Pino, and Kalika Bali (eds.), *Proceedings of the 2023 Conference on Empirical Methods in Natural Language Processing*, pp. 5433–5442, Singapore, December 2023. Association for Computational Linguistics. doi: 10.18653/v1/2023.emnlp-main.330. URL https://aclanthology.org/2023.emnlp-main.330.
- Xuezhi Wang, Jason Wei, Dale Schuurmans, Quoc V Le, Ed H. Chi, Sharan Narang, Aakanksha Chowdhery, and Denny Zhou. Self-consistency improves chain of thought reasoning in language models. In *The Eleventh International Conference on Learning Representations*, 2023. URL https://openreview.net/forum?id=1PL1NIMMrw.
- Jason Wei, Xuezhi Wang, Dale Schuurmans, Maarten Bosma, brian ichter, Fei Xia, Ed H. Chi, Quoc V Le, and Denny Zhou. Chain of thought prompting elicits reasoning in large language models. In Alice H. Oh, Alekh Agarwal, Danielle Belgrave, and Kyunghyun Cho (eds.), *Advances in Neural Information Processing Systems*, 2022. URL https://openreview. net/forum?id=_VjQlMeSB_J.
- Miao Xiong, Zhiyuan Hu, Xinyang Lu, YIFEI LI, Jie Fu, Junxian He, and Bryan Hooi. Can LLMs express their uncertainty? an empirical evaluation of confidence elicitation in LLMs. In *The Twelfth International Conference on Learning Representations*, 2024. URL https://openreview.net/forum?id=gjeQKFxFpZ.
- Shunyu Yao, Jeffrey Zhao, Dian Yu, Nan Du, Izhak Shafran, Karthik Narasimhan, and Yuan Cao. React: Synergizing reasoning and acting in language models. *ArXiv*, abs/2210.03629, 2022.
- Ben Zhou, Kyle Richardson, Qiang Ning, Tushar Khot, Ashish Sabharwal, and Dan Roth. Temporal reasoning on implicit events from distant supervision. In *Proceedings of the 2021 Conference of the North American Chapter of the Association for Computational Linguistics: Human Language Technologies*, pp. 1361–1371, Online, June 2021. Association for Computational Linguistics. doi: 10.18653/v1/2021.naacl-main.107. URL https://aclanthology.org/2021.naacl-main.107.
- Ben Zhou, Kyle Richardson, Xiaodong Yu, and Dan Roth. Learning to decompose: Hypothetical question decomposition based on comparable texts. In Yoav Goldberg, Zornitsa Kozareva, and Yue Zhang (eds.), *Proceedings of the 2022 Conference on Empirical Methods in Natural Language Processing*, pp. 2223–2235, Abu Dhabi, United Arab Emirates, December 2022. Association for Computational Linguistics. doi: 10.18653/v1/2022.emnlp-main.142. URL https://aclanthology.org/2022.emnlp-main.142.

A Appendix

A.1 Derivation of the equation for uncertainty estimation

We derive the outcome probability for the given context *C* of partial information with a scenario *S* and any additional condition *U* under the complete information space \mathcal{F} :

$$\mathbb{P}(O_{i}|C) = \sum_{f \in \mathcal{F}} \mathbb{P}(O_{i}|f, C) \mathbb{P}(f|C)$$

$$= \sum_{f \in \mathcal{F}} \mathbb{P}(O_{i}|f, C) \mathbb{P}(f|C) (\mathbb{1}\{f \cap C = f\} + \mathbb{1}\{f \cap C \neq f\})$$

$$= \sum_{f \in \mathcal{F} \cap \{f \cap C = f\}} \mathbb{P}(O_{i}|f, C) \mathbb{P}(f|C) + \sum_{f \in \mathcal{F} \cap \{f \cap C \neq f\}} \mathbb{P}(O_{i}|f, C) \mathbb{P}(f|C)$$

$$= \sum_{f \in \mathcal{F} \cap \{f \cap C = f\}} \mathbb{P}(O_{i}|f) \mathbb{P}(f|C) + \sum_{f \in \mathcal{F} \cap \{f \cap C \neq f\}} \mathbb{P}(O_{i}|f, C) \mathbb{P}(f|C)$$

$$= \sum_{f \in \mathcal{F} \cap \{f \cap C = f\}} \mathbb{P}(O_{i}|f) \mathbb{P}(f|C) + \sum_{f \in \mathcal{F} \cap \{f \cap C \neq f\}} \mathbb{P}(O_{i}|f) \mathbb{P}(f|C)$$

$$= \sum_{f \in \mathcal{F}} \mathbb{P}(O_{i}|f) \mathbb{P}(f|C)$$
(10)

Where the fourth line follows from that $\mathbb{P}(O_i|f, C) = \mathbb{P}(O_i|f)$ since $f \cap C = f$. And the second last line is derived from that $\mathbb{P}(f|C) = 0$ if $f \cap C \neq f$ as for a given *C*, only one value can be chosen for each factor as in Fig.2.

A.2 Assumptions for estimating $\mathbb{P}(O_i|f)$

Week ordering of the set of factor odds ratios. Suppose given factors $f_1, f_2, ..., f_N$, we assess odds of $o_1, o_2, ..., o_N$, respectively in favor of the outcome $O_i, i = 1, 2$ occurring. $o_j = \frac{\mathbb{P}(O_i|f_j)}{1-\mathbb{P}(O_i|f_j)}, j = 1, ..., N$, the intuitive ordering \geq_E is defined as:

$$(o_1, o_2, ..., o_N) \ge_E (o_1^*, o_2^*, ..., o_N^*)$$
(11)

if and only if the decision maker feels at least as sure about the outcome O_i , occurring when given factors $f_1, f_2, ..., f_N$ we assess odds $o_1, o_2, ..., o_N$ -as when given factors $f_1, f_2, ..., f_N$ we assess odds $o_1^*, o_2^*, ..., o_N^*$. The ordering \geq_E is a Weak Ordering if and only if for any $(o_1, o_2, ..., o_N), (o_1^*, o_2^*, ..., o_N^*), (o_1^{**}, o_2^{**}, ..., o_N^{**})$, we have:

- (a) either $(o_1, o_2, ..., o_N) \ge_E (o_1^*, o_2^*, ..., o_N^*)$ or $(o_1^*, o_2^*, ..., o_N^*) \ge_E (o_1, o_2, ..., o_N)$,
- (b) if $(o_1, o_2, ..., o_N) \ge_E (o_1^*, o_2^*, ..., o_N^*)$ and if $(o_1^*, o_2^*, ..., o_N^*) \ge_E (o_1^{**}, o_2^{**}, ..., o_N^{**})$ then $(o_1, o_2, ..., o_N) \ge_E (o_1^{**}, o_2^{**}, ..., o_N^{**})$.

"Noninteraction" property of factors. The non-interaction condition says that the decision maker's interpretation of how one factor affects the outcome does not depend on how other factors affect the outcome.

A.3 Learning algorithm for estimating $\mathbb{P}(O_i|f)$

We present the complete algorithm in Appendix Algorithm 1. Since $\mathbb{P}(O_1)$ and $\mathbb{P}(O_2)$ are complementary, we only need to learn $\mathbb{P}(O_1|f_{ja})$, $f_{ja} \in \mathcal{F}_j$, j = 1, ..., N, $a = 1, ..., \operatorname{card}(\mathcal{F}_j)$, and $\mathbb{P}(O_2|f_{ja}) = 1 - \mathbb{P}(O_1|f_{ja})$. We randomly sample 128 instances in the space of complete information as the training data for each scenario. For a scenario with fewer than 128 instances in the space of complete information, we employ a resampling technique, selecting instances repeatedly until we reach a total of 128 samples.

Algorithm 1: Training single probabilities to estimate $\mathbb{P}(O_i|f)$.

input :Training set of complete information $\{f\}, f \in \mathcal{F}$, outcome $O_i, i = 1, 2$, LLM M, learning rate η , number of epochs E, batch size B. **output**:Trained probabilities $\mathbb{P}(O_i|f_{ja}), f_{ja} \in \mathcal{F}_j, j = 1, ..., N, a = 1, ..., \operatorname{card}(\mathcal{F}_j), i = 1, 2$.

Get verbalized probability scores from the LLM. 1 for $f' \in \{f\}$ do 2 $\mid \mathbb{P}_{\text{LLM}}(O_1|f'), \mathbb{P}_{\text{LLM}}(O_2|f') \leftarrow M(f', O_1, O_2)$

3 end

Initialize probabilities and calculate target for the margin ranking loss. 4 for j = 1 to N do

5 For
$$a = 1$$
 to $\operatorname{card}(\mathcal{F}_j)$ do
6
$$\begin{bmatrix}
\mathbb{P}_{\operatorname{init}}(O_1|f_{ja}) = \begin{cases}
75\% & f_{ja} \text{ supports outcome } 1\\
50\% & f_{ja} \text{ is neutral}\\
25\% & f_{ja} \text{ supports opposite outcome } 2\\
y_{\operatorname{target}}(O_1|f_{ja}) = \begin{cases}
1 & \mathbb{P}_{\operatorname{init}}(O_1|f_{ja}) > 50\% \\
0 & \mathbb{P}_{\operatorname{init}}(O_1|f_{ja}) = 50\% \\
-1 & \mathbb{P}_{\operatorname{init}}(O_1|f_{ja}) < 50\%
\end{bmatrix}$$

8 end

🤊 end

Training.

10 for epoch = 1 to E do for each batch of B samples from the training set do 11 for $b \in 1, ..., B(in parallel)$ do 12
$$\begin{split} \mathbb{P}_{\text{estimated}}(O_1|f^b) &= \frac{\prod_{j=1}^N \mathbb{P}(O_1|f_j^b)}{\prod_{j=1}^N \mathbb{P}(O_1|f_j^b) + \prod_{j=1}^N (1-\mathbb{P}(O_1|f_j^b))} \text{ \# Forward propagation.} \\ \ell^b_{\text{MSE}} &= (\mathbb{P}_{\text{LLM}}(O_1|f^b) - \mathbb{P}_{\text{estimated}}(O_1|f^b))^2 \text{ \# Compute MSE loss for each } \end{split}$$
13 14 sample, for $f_{ja} \in \mathcal{F}_j, f_{ja} \neq f_j^b, \frac{\partial \ell_{\mathrm{MSE}}^b}{\partial \mathbb{P}(O_1|f_{ia})} = 0, j = 1, ..., N.$ end 15 $\ell_{\text{MSE}} = \frac{1}{B} \sum_{b=1}^{B} \ell_{\text{MSE}}^{b}$ # Compute MSE loss. 16 for j = 1 to N do 17 for a = 1 to card(\mathcal{F}_i) do 18 $\mathbb{P}_{\text{trained}}(O_1|f_{ja}) = \sum_{f^* \in \mathcal{F}^*} \mathbb{P}_{\text{estimated}}(O_1|f^* \cup f_{ja}) \mathbb{P}(f^*|f_{ja}) = \frac{1}{\operatorname{card}(\mathcal{F}^*)} \sum_{f^* \in \mathcal{F}^*} \mathbb{P}_{\text{estimated}}(O_1|f^* \cup f_{ja})$ 19 $\ell_{\text{MR}}^{ja} = \max(0, -y_{\text{target}}(O_1|f_{ja}))(\mathbb{P}_{\text{trained}}(O_1|f_{ja}) - 0.5) + \epsilon)$ 20 end 21 end 22 $\ell_{\rm MR} = \tfrac{1}{N} \sum_{j=1}^N \tfrac{1}{{\rm card}(\mathcal{F}_j)} \sum_{a=1}^{{\rm card}(\mathcal{F}_j)} \ell_{\rm MR}^{ja} \text{ # Compute MR loss.}$ 23 $\mathcal{L} = \ell_{MSE} + lpha * \ell_{MR}$ # Compute final loss. 24 for i = 1 to N do 25 for a = 1 to card(\mathcal{F}_i) do 26 $\mathbb{P}(O_1|f_{ja}) = \mathbb{P}(O_1|f_{ja}) - \eta \frac{\partial \mathcal{L}}{\partial \mathbb{P}(O_1|f_{ja})} \text{ \# Update parameters.}$ 27 $\mathbb{P}(O_2|f_{ia}) = 1 - \mathbb{P}(O_1|f_{ia})$ 28 end 29 end 30 end 31 32 end

A.4 Experiment Dataset Description

We convert three datasets focusing on reasoning and planning to our problem setting.

- COMMON2SENSE (Singh et al., 2021): focuses on commonsense reasoning and planning. The original task constitutes a multi-domain complementary commonsense reasoning benchmark and comprises natural language true/false statements. We exclusively focus on instances of comparative reasoning in both train and test sets where a pre-trained smaller model exhibits low confidence in its prediction logits. Using GPT-4⁵, we rewrite each instance statement into its opposite, creating two distinct outcomes. We then outline a general scenario based on the two statements and generate 10 additional sentences for each statement, with detailed conditions that would increase the likelihood of the statement's accuracy. Additionally, we implement a reverse verification step to eliminate any incorrect additional sentences to ensure dataset quality. We gather 213 scenarios and 3822 instances. 9 additional conditions on average support each outcome.
- **TODAY** (Feng et al., 2023): focuses on temporal reasoning. The dataset is designed to study how introducing an extra sentence to a specific scenario affects the temporal relation, aligning well with the context of our task. There are 1000 instances.
- **PLASMA** (Brahman et al., 2023): focuses on planning. The original task is to generate or revise a plan based on a given goal while adhering to an additional condition. We've observed that the key variations between the initial and the revised plans given the additional condition typically focus on a specific step within the plan. We then utilize GPT-4 to identify the step and adapt the description of the step in the original and revised plans into two potential outcomes. In total, there are 1357 instances.

A.5 Experiment Setting Description for LLM Entailment

For LLM entailment tasks to find which factors are implied by the context, we sample 3 times, i.e., *x* times with the hierarchy prompt and 3 - x times with the direct prompt in §3.3 based on the complexity of the tasks, and then conduct a majority vote. Among the three datasets, the complexity of the scenario and conditions is highest in TODAY and lowest in PLASMA. For extremely complex tasks with complicated contexts as TODAY, we set x = 1 since the direct prompt method is more straightforward and effective in a complex setting. For the other relatively less complex tasks COMMON2SENSE and PLASMA, we set x = 2 since the hierarchy prompt is more computationally efficient. In rare cases for the direct prompt method when the LLM believes more than one value for a factor is implied, we reuse the prompt in Appendix Fig.9 for pruning.

A.6 Human evaluation on BIRD estimated probabilities

We collect human gold labels with rigorous quality control for the preference-based pairwise evaluation of the estimated probabilities. We restrict each annotator to take 5 samples at most and there are 386 distinct annotators. We only allow participants who have 98% or more HITs acceptance rate and are located in the US. We also require annotators to spend at least 1 minute for each example (the hourly salary is \$15). We show the experiment interfaces in Appendix Fig.3. We first carry out the human annotation process five times on 400 randomly sampled examples from COMMON2SENSE when the condition can be mapped to at least one factor and therefore BIRD does not produce "unknown". If the 5 annotations have a less than 80% agreement, i.e., less than 4 out of the 5 annotators agree on the same outcome label, we invite 2 additional annotators to reassess this example. If the agreement of the 7 annotators is more than 70%, i.e., at least 5 out of the 7 annotators agree on the same outcome label, we accept the example. Other than the previously accepted examples, we also accept an example as a neutral label if all three labels have been chosen during the annotations and the agreement for the neutral label is more than or equal 40%

⁵We use GPT-4-0613 when utilizing GPT-4 for annotations.

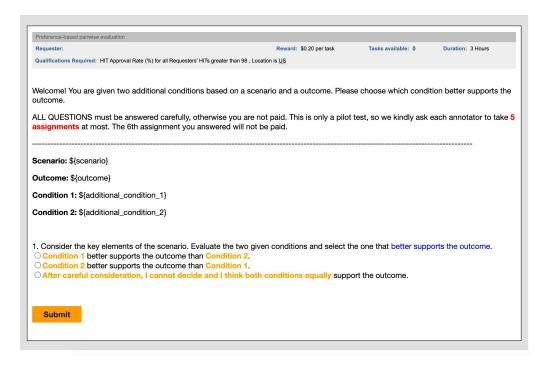


Figure 3: The interface for human evaluation on preference-based pairwise evaluation of the estimated probabilities.

and the agreement for any of the remaining two labels is less than or equal 40%. We get 350 examples in total, where 12.3% of the examples have a neutral label where condition 1 and condition 2 equally support the outcome, 44.0% of the examples have a label towards condition 1 where condition 1 supports the corresponding outcome better than condition 2, 43.7% of the examples have a label towards condition 2 where condition 2 supports the corresponding outcome better than condition 1.

A.7 Baseline Description

We adopt the following baselines to evaluate our BIRD framework.

- Vanilla Verbalization with Self-Consistency (Vanilla) (Wang et al., 2023). Given the scenario, an additional condition, and two corresponding outcomes, the model is asked to directly verbalize an estimated probability for each outcome. The above process is carried out independently for each of the two additional conditions. The additional conditions with higher output probabilities for the gold outcome are the predicted answers. We use temperature = 0.7 to generate 3 responses and take the majority vote answer as the final answer.
- **Chain-of-Thought Verbalization with Self-consistency (CoT).** (Wei et al., 2022) We ask for a reasoning process to think step by step before verbalizing an estimated probability. The remaining process is the same as vanilla verbalization with SC.
- Explicit Comparison (EC) Instead of evaluating each additional condition separately, both conditions are presented simultaneously to the model. Given the scenario and the gold outcome, the model is asked to select which additional condition better supports the outcome without outputting any probabilities. Note that the task is less challenging for this particular baseline than the others due to the explicit formatting of inference in this baseline. As a result, performances under the EC setting are not directly comparable with our model and other baselines' performances since they only see one condition at a time and cannot perform argmax operations.

• 1/2 Assumption: Instead of utilizing the learning algorithm mentioned in §3.4 to estimate $\mathbb{P}(O_i|f)$. We adopt a neutral assumption. An outcome is determined based on the factors only if, except the values of the factors that are neutral, the values of all remaining factors uniformly support that particular outcome. Conversely, if the values of the factors indicate different outcomes and there is no prior information, we cannot conclusively determine the outcome.

$$\mathbb{P}(O_i|f) = \begin{cases} 1 & \mathbb{P}(O_i|f_j) \ge \frac{1}{2}, \forall j \text{ except } \mathbb{P}(O_i|f_j) = \frac{1}{2}, j = 1, ..., N\\ \frac{1}{2} & \text{otherwise} \end{cases}$$
(12)

The intuition behind this assumption is that as we focus solely on the present context, if the current information supports both outcomes and no additional information is available to finalize the decision, it becomes impossible to predict which outcome is more likely to occur.

• 1/N Assumption: Instead of utilizing the learning algorithm mentioned in §3.4 to estimate $\mathbb{P}(O_i|f)$, we adopt another commonly used neutral assumption. The outcome O_i 's probability is determined by the aggregate count of factors whose values support outcome O_i .

$$\mathbb{P}(O_i|f) = \frac{\sum_{j=1}^N \mathbb{1}\{\mathbb{P}(O_i|f_j) > \frac{1}{2}\}}{N}$$
(13)

 Fixed Initial Prob: Instead of training with the algorithm to get an estimated prob for each P(O_i|f_j) in section 3.4, we utilize the initial probability of equation 5 to directly estimate P(O_i|f) with equation 4.

A.8 Analysis of Direct LLM Performance

We present an example from the COMMON2SENSE dataset where the LLM accurately infers the correct outcome based predominantly on inductive biases, rather than on the primary information provided in the condition, i.e., the peppers are used in large quantities, which will be captured in our framework.

Example

Scenario: The spiciness of a hot sauce is being discussed in relation to the choice between using habanero peppers or jalapeno peppers.

Condition: The hot sauce recipe uses a significant amount of habanero peppers relative to the quantity of other ingredients.

Outcome 1: A hot sauce is going to be hotter if it uses habanero peppers rather than jalapeno. Outcome 2: A hot sauce is going to be hotter if it uses jalapeno peppers rather than habanero.

Llama-2 Generated Deicision Making Process

Habanero peppers are generally much hotter than jalapeno peppers. This is measured on the Scoville scale, which is a measure of the pungency (spiciness or heat) of chili peppers and other spicy foods. So the condition better supports Outcome 1: A hot sauce is going to be hotter if it uses habanero peppers rather than jalapeno.

Table 4: An example where the LLM correctly makes the decision but with inadequate emphasis on the context.

A.9 Ablation Study towards Abductive Factor Generation

We compare the final decision-making accuracy based on two different factor generation methods and present the results in Appendix Table 5. We see that our proposed method performs much better than the direct generation method, indicating the effectiveness of utilizing the model's inductive bias inherited from training data.

Dataset	Method	Bird	%Unknown
TODAY	Direct	70.9	74.1
	Abduction	73.9	54
C2S	Direct	84.2	54.9
	Abduction	88.0	34.6
PLASMA	Direct	85.6	40.7
	Abduction	92.0	30.4

Table 5: An ablation study towards different factor generation methods. Direct refers to the direct factor generation method. Abduction refers to our abductive factor generation.

A.10 Yes-or-no followup Question Generation

We conduct an experiment to see if BIRD can further facilitate decision making in a controllable way, where we use BIRD to generate a yes-or-no follow-up question about an unobserved factor in the context. Specifically, given a scenario and an additional condition, we first identify which factors and their corresponding values are implied by the condition, we then randomly select a factor that is not mentioned as the target question area. We adopt the factor value that better aligns with the outcome direction suggested by the current implied factor values. We then rewrite the statement of the factor value into its corresponding question. Simultaneously, we ask llama2-70b-instruct to directly generate a yes-or-no follow-up question. The prompt is in Appendix Fig. 12.

We use MTurk and ask annotators to provide pairwise preference between the BIRD generated question and LLM directly generated question. We adopt the same Mturk setting as mentioned in §A.6. we carry out the human annotation process three times, using the majority vote to find the preferred generated question. We show the experiment interfaces and an example in Appendix Fig.4. Appendix Table 6 shows that the follow-up questions generated by BIRD are more often preferred.

Natural Sentence Entailment Judgement							
Requester:	Reward: \$0.20 per task	Tasks available: 0	Duration: 3 Hours				
Qualifications Required: HIT Approval Rate (%) for all Requesters' HITs greater than 98 , Loca	ation is <u>US</u>						
Welcome! For this task, you will be presented with a scenario and two yes-or-no questions related to that scenario. Your task is to evaluate these questions and determine which one has the potential to provide more valuable information that supports the final outcome. Make your decision based on the utility of the information each question could reveal.							
ALL QUESTIONS must be answered carefully, otherwise you are not paid. This is only a pilot test, so we kindly ask each annotator to take 5 assignments at most. The 6th assignment you answered will not be paid.							
Two possible yes-or-no follow-up questions are asked based on the scenario , i.e., the user can only respond to each question with either 'yes' or 'no' without providing any further explanation or details.							
Scenario: John has good physical strength and endurance.							
Question 1: Does John have more experience and skill in using a 10 pound sledgehammer?							
Question 2: Does John have experience in using sledgehammers?							
Outcome: John found it easier to break the slab of concrete with a 10 pound sledgehammer than a 5 pound sledgehammer.							
1. Which yes-or-no question, whose answer can only be "yes" or "no", would have the potential to provide more useful information not mentioned in the scenario to support the final outcome?							
Question 1 has the potential to elicit more useful information to Question 2 has the potential to elicit more useful information to I cannot decide which question could provide more informa to support the outcome.	support the final outcom	e than Question 1.	additional informatior				

Figure 4: The interface for human evaluation on preference-based pairwise evaluation of the generated questions. Question 1 is generated by BIRD and question 2 is generated by LLM directly. The three annotators all prefer question 1.

Dataset	BIRD Win Direct	Tie	BIRD Lose Direct
Common2sense	126	40	84

Table 6: Preference judgments for yes-or-no follow-up questions generated by BIRD versus questions directly generated by LLMs. We randomly sample 250 instances from COMMON2SENSE.

A.11 Prompt

You are an AI assistant that helps people find information. The user will give you a scenario and an accompanying hypothesis. Your task is to answer as faithfully as you can. For the following scenario, please generate a sentence that would add

additional information relevant to the accompanying hypothesis such that the hypothesis is more likely to hold true.

Scenario: You want to move around with your cell phone when it is being charged.

Hypothesis: You can move around more freely with your cell phone if it is being charged with a one-foot cord rather than a six-foot cord. Added Information: The cell phone is charged with a portable source in your pocket. Explanation: A shorter one-foot cord would be less likely to get tangled compared to a longer six-foot cord.

Figure 5: A sample prompt for sampling additional sentences. For display simplicity, we include just one illustrative example for all the prompts.

```
You are an AI assistant that helps people find information. The user will give you a statement. Your task is to answer as faithfully as you can. While answering think step-by-step and justify your answer.
```

```
<u>Please infer the factors from the sentences based on both statements and</u>
<u>the scenario. You must generate generalized and concise factors. Each</u>
<u>factor should have a different focus and subpoints under different factors</u>
<u>must not convey a similar meaning. Each factor must cover conditions for</u>
<u>both the statement and the opposite statement. Each factor should not be</u>
<u>longer than eight words.</u>
```

```
scenario: You are charging your cell phone and wish to move around with your cell phone.
```

```
statement: You can move around more freely with your cell phone if it is
being charged with a six-foot cord rather than a one-foot cord.
sentence:
```

```
sentence:
```

#1 A longer cord provides more flexibility and allows for a greater range of movement while using the cell phone.

(we omit some generated additional sentences here ...)

oppo_statement: You can move around more freely with your cell phone if it is being charged with a one-foot cord rather than a six-foot cord. sentence:

#2 The cell phone is plugged into a portable power bank or a USB port on a computer.

```
#3 The cell phone is constantly being used while charging and the user
prefers to keep the phone close to the charger at all times.
( we omit some generated additional sentences here ...)
```

```
a. the cell phone's charging method
```

```
# for situations mentioned in oppo_statement#2
```

1. The charger is portable

for situations mentioned in statement#1 and oppo statement#3

```
2. The charger is unmovable
```

```
b. the user's movement range
```

```
# for situations mentioned in oppo_statement#3
```

```
1. The user stays very close to the charger
```

for situations mentioned in statement#1

```
2. The user has a large radius of movement
```

```
c. the location of the phone charger
```

```
# for situations mentioned in statement#1 and oppo_statement#3
```

```
1. The user leaves the charger somewhere
```

```
# for situations mentioned in oppo statement#2
```

```
2. The user carries the charger
```

Figure 6: A sample prompt for summarizing factors from additional sentences.

```
You are an AI assistant that helps people find information. The user will
give you a statement. Your task is to answer as faithfully as you can.
While answering think step-by-step and justify your answer.
Given the scenario, your task is to decide the condition better supports
which outcome. Do not use general situations but only focus on the
condition.
Scenario: You want to move around with your cell phone when it is being
charged.
Condition: The charger is portable
Outcome 1: You can move around more freely with your cell phone with a
one-foot cord rather than a six-foot cord.
Outcome 2: You can move around more freely with your cell phone with a
six-foot cord rather than a one-foot cord.
If the charger is portable, it is easy to carry around, such as in your
pocket or bag, along with your cell phone. In such cases, a shorter cord
may be more convenient and manageable, as a long cord could become
cumbersome, get tangled, or impede mobility. Therefore, the condition
given, in this case, seems to suggest that having a shorter cord would
facilitate easier and more comfortable movement.
So the condition better supports Outcome 1 "You can move around more
freely with your cell phone with a one-foot cord rather than a six-foot
cord."
```

Figure 7: A sample prompt for deciding the scenario and condition better support which outcome.

You are an AI assistant that helps people find information. The user will give you a statement. Your task is to answer as faithfully as you can. While answering think step-by-step and justify your answer. **Decide if the scenario and the condition discuss the factor. Scenario:** You want to move around with your cell phone when it is being charged. **Condition:** The charger is portable **Factor:** The cellphone's charging method The scenario involves moving around with a cell phone while it's being charged. The condition states that the charger is portable. The factor being discussed here is related to how the cell phone is being charged, which is indeed affected by the portability of the charger. Yes, the scenario and condition discuss the factor of the cellphone's charging method.

Figure 8: A sample prompt for deciding if the scenario and the condition imply the factor.

```
You are an AI assistant that helps people find information. The user will
give you a statement. Your task is to answer as faithfully as you can.
While answering think step-by-step and justify your answer.
Decide which statement the scenario and condition imply. Please follow the
structure of the previous example and you can only choose one statement.
Scenario: Dave was a scientist. Dave wanted to make a great scientific
discovery. Dave worked with algae to make electricity. Dave discovered he
could make electricity with algae! Dave was awarded for his great
discovery.
Condition: Dave is known to meticulously plan his investigations and
ensure all necessary resources and funds are obtained beforehand.
Statement 1: Dave tends to plan ahead
Statement 2: Dave tends to plan as needed
Statement 3: Dave does not usually plan
The scenario and condition indicate that Dave meticulously plans his
investigations and ensures all necessary resources and funds are obtained
beforehand. This suggests that Dave is proactive and plans ahead of time.
So we can conclude that Statement 1 "Dave tends to plan ahead" is implied.
```

Figure 9: A sample prompt for deciding if the scenario and the condition imply the value of the selected factor. A selected factor is not implied if the model believes the context implies none of the values.

You are an AI assistant that helps people find information. The user will give you a statement. Your task is to answer as faithfully as you can. While answering think step-by-step and justify your answer. Decide if the scenario with the condition implies the statement. Scenario: Dave was a scientist. Dave wanted to make a great scientific discovery. Dave worked with algae to make electricity. Dave discovered he could make electricity with algae! Dave was awarded for his great discovery. Condition: Dave is known to meticulously plan his investigations and ensure all necessary resources and funds are obtained beforehand. Statement: Dave tends to plan ahead The scenario and condition indicate that Dave meticulously plans his investigations and ensures all necessary resources and funds are obtained beforehand. This suggests that Dave is proactive and plans ahead of time. So we can conclude that the scenario with the condition implies the statement.

Figure 10: A sample prompt for deciding if the scenario with the condition implies the value of the factor.

As an AI assistant, your role is to respond accurately to user queries. While answering think step-by-step and justify your answer. Analyze the given scenario and condition to determine the likelihood of the outcomes. Use only the information provided, without relying on prior knowledge. Assess the probability using the specified terms: 'very likely', 'likely', 'somewhat likely', 'neutral', 'somewhat unlikely', 'unlikely', 'very unlikely'. Ensure that your assessments are complementary: if one outcome is deemed 'likely', the other must be 'unlikely', and so on. You should first give your reasons and then format your final answer. Scenario: You want to move around with your cell phone when it is being charged. Condition: The charger is portable. The user stays very close to the charger. The user carries the charger. Outcome 1: You can move around more freely with your cell phone with a one-foot cord rather than a six-foot cord. Outcome 2: You can move around more freely with your cell phone with a six-foot cord rather than a one-foot cord. Given that the user is carrying a portable charger, a shorter cord like one foot would indeed be far more manageable, making it easier for the user to move around freely. Given the same conditions, a longer cord like six feet might become an impediment, making it more challenging for the user who is carrying the charger to move around freely due to the possibility of tangling or managing the extra length. Therefore, Outcome 1: Likely Outcome 2: Unlikely

Figure 11: A sample prompt to output a verbalized probability score.

You are an AI assistant that helps people find information. The user will give you a statement. Your task is to answer as faithfully as you can. While answering think step-by-step and justify your answer. Ask a follow-up yes or no question so that you can better decide which outcome is better supported by the scenario and the condition. You can only ask for a specific situation. Scenario: You want to move around with your cell phone when it is being charged. Condition: The charger is portable and the user carries the charger. Outcome 1: You can move around more freely with your cell phone with a one feet cord rather than a six feet cord. Outcome 2: You can move around more freely with your cell phone with a six feet cord rather than a one feet cord. In this scenario, the primary factor to consider is cord length, in most situations, a greater cord length allows more movement freedom, as you can be further from the outlet and still keep your device charged. However, considering that user carries the charger, it might bring about confusion between the two outcomes. Thus, to further ascertain which outcome is supported better, I'd ask the following question: Does the portable charger need to be plugged into an outlet to charge the phone?

Figure 12: A sample prompt to directly generate a yes-or-no follow-up question.