Relationship Discovery for Drug Recommendation

Xiang Li¹, Shunpan Liang^{1,2*}, Yu Lei¹, Chen Li¹, Yulei Hou³, Dashun Zheng⁴ and Tengfei Ma^{5*}

¹School of Information Science and Engineering, Yanshan University

²School of Information Science and Engineering, Xinjiang University of Science & Technology

³School of Mechanical Engineering, Yanshan University

⁴Faculty of Applied Sciences, Macao Polytechnic University

⁵School of Computer Science and Engineering, Hunan University

lixiang_222@stumail.ysu.edu.cn, {liangshunpan,ylhou}@ysu.edu.cn,

{leiyu0160,lichen36211}@gmail.com, p2212871@mpu.edu.mo, tfma@hnu.edu.cn

Abstract

Medication recommendation systems are designed to deliver personalized drug suggestions that are closely aligned with individual patient needs. Previous studies have primarily concentrated on developing medication embeddings, achieving significant progress. Nonetheless, these approaches often fall short in accurately reflecting individual patient profiles, mainly due to challenges in distinguishing between various patient conditions and the inability to establish precise correlations between specific conditions and appropriate medications. In response to these issues, we introduce DisMed, a model that focuses on patient conditions to enhance personalization. DisMed employs causal inference to discern clear, quantifiable causal links. It then examines patient conditions in depth, recognizing and adapting to the evolving nuances of these conditions, and mapping them directly to corresponding medications. Additionally, DisMed leverages data from multiple patient visits to propose combinations of medications. Comprehensive testing on real-world datasets demonstrates that DisMed not only improves the customization of patient profiles but also surpasses leading models in both precision and safety.

1 Introduction

Given the noticeable imbalance in healthcare resources' supply and demand environment, there has been a growing emphasis on AI-based medical systems [Rosaci, 2007; Choi *et al.*, 2016a; Bansal *et al.*, 2014; Ma *et al.*, 2023]. Within this domain, medication recommendation aims to derive treatment strategies from comprehensive clinical samples, utilizing data analysis [Ma *et al.*, 2018; Symeonidis *et al.*, 2021; Wang *et al.*, 2021] and deep learning [Shang *et al.*, 2018; Wang *et al.*, 2019; Wang *et al.*, 2022d]. It then recommends suitable medications for the specific conditions of patients.

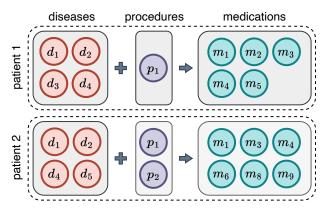


Figure 1: Two patients with similar conditions, involving diseases and procedures, receive varying medications by doctor, where red for disease, purple for procedure, and green for medication.

In our study, we observe an intriguing phenomenon, as illustrated in Figure 1, where even though two patients may suffer from similar diseases and procedures, the medications required can be vastly different. Moreover, we conduct a pairwise comparison of medical visit records, and our statistical analysis reveals that among patients with conditions¹ showing a high similarity of 80%-90%, the average similarity in their prescribed medications was only 48.8%. This observation underscores the importance of personalized patient modeling in the task of medication recommendation.

Previous research methods, such as [Yang *et al.*, 2021a; Wu *et al.*, 2022], emphasize the importance of prior medications, suggesting that current medication combinations be recommended based on medications prescribed during the last visit. Meanwhile, other methods, like [Yang *et al.*, 2021b; Yang *et al.*, 2023], advocate starting from a molecular perspective to construct more accurate representations of medications. However, these studies are primarily medicationcentric and limited to addressing the aforementioned issue of personalization due to the following limitations:

1) **Overlooking the difference between patient conditions**: The same disease may assume different roles in various

^{*}Corresponding authors.

¹Patient conditions encompass the health status of individuals, encapsulating both diseases and procedures in healthcare encounter.

clinical visit contexts: it may be the primary cause of other diseases during one visit and a secondary disease resulting from other diseases during another visit. This intricate pathological relationship among diseases implies that the impact of diseases on patients varies across different environments. A similar issue exists with procedures. When dealing with multiple diseases and procedures, doctors need to consider these dynamic factors to provide personalized medication recommendations. However, existing methods uniformly employ equal-weighted summation to represent multiple conditions for all patients, neglecting the differences among conditions.

2) Excessively rough relationship between conditions and medications: Most medications are specifically designed for one or two particular conditions, which means that the relationships between conditions and medications should be point-to-point. Traditional methods fail to discern these specific relationships, typically matching condition sets with medication sets, and constructing set-to-set relationships based on co-occurrence. However, these co-occurrence-based relationships are excessively rough and prone to misleading correlations, which may be progressively amplified in the feedback loop, leading to inaccurate recommendations.

To address the aforementioned limitations, we propose a condition-centric model named DisMed. Specifically, firstly, we incorporate causal relationships to replace the cooccurrence relationships. Through causal discovery, we explore the directional relationships between conditions, and refine the relationships between conditions and medications using causal estimation methods. To address the limitation concerning the differences between conditions, we introduce a novel approach named Dynamic Self-Adaptive Attention (DSA). Grounded in the pathological relationships between conditions, DSA investigates the diverse impacts of conditions on patients across different environments, leading to the construction of personalized patient representations. In response to the limitation of overly rough relationships between conditions and medications, we construct corresponding graph networks by analyzing the quantified therapeutic effects of specific medications on specific diseases. This process enables us to achieve an accurate point-to-point mapping from patient conditions to medications. Ultimately, by applying this method to historical medical visit data, we integrate longitudinal visit information, resulting in tailored medication combination recommendations. We list our main contributions as follows:

- We present a novel medication recommendation framework focused on the patient's condition and innovatively introduce causal inference approach in this field to improve personalized patient representation.
- We observe varying effects on patients based on their different medical conditions and develop a Dynamic Self-Adaptive Attention (DSA) mechanism to capture the dynamic differences in patient conditions.
- We devise a method that refines the relationship between conditions and medications, transitioning the relationship from set-to-set level to point-to-point level.
- Through extensive experiments on real-world datasets, we demonstrate our model's ability to capture personal-

ized patient representations, outperforming other stateof-the-art baselines significantly.

2 Related Work

2.1 Medication Recommendation

Early works in medication recommendation like [Zhang et al., 2017] were instance-based, prescribing on single-visit data, and viewing medication recommendation as a multiinstance multi-label classification task. After that, studies like [Choi et al., 2016b] employ sequential models and integrating longitudinal visit data. Recently, the research on medication recommendation has significantly increased, with these studies falling into three categories. The first category of work, exemplified by studies like [Le et al., 2018; Zheng et al., 2021b; Li et al., 2023], treats medication recommendation as a package, sequence, and other mature recommendation tasks, utilizing advanced algorithms to enhance model quality. The second category focuses on the distinctiveness of medication recommendations. Some studies [Yang et al., 2021a; Wu et al., 2022; Zheng et al., 2023] embed medication recommendations within frameworks of translation models, generative models, and other domains, transforming conditions into medication combinations. The third category of work, such as [Shang et al., 2019; Yang et al., 2021b; Yang et al., 2023; Chen et al., 2023], incorporates external knowledge related to medications to fill gaps in data, thereby achieving more accurate representations of medications.

Our proposed model employs a condition-centric framework and enhances personalized patient representations through the incorporation of causal inference methods.

2.2 Causal Inference in Recommender Systems

The incorporation of causal inference [Gao et al., 2022] into recommender systems(RS) still presents as a relatively novel concept, and ongoing research directions can be broadly categorized into three main categories. The primary objective of the first research category is to tackle data bias issues. For instance, methods such as the backdoor criterion employed by [Wei et al., 2021; Zheng et al., 2021a; Wang et al., 2022c] aim to eliminate confounding factors, addressing challenges like popularity bias and exposure bias in the dataset. In the second category of work, exemplified by [Zhang et al., 2021; Xiao and Wang, 2022; Wang et al., 2022b], real-world data collection is coupled with inverse probability weighting and counterfactual methods. This involves introducing counterfactual interactions that contradict observations to fill data gaps or reduce noise. Additionally, a relatively less-explored direction focuses on enhancing model interpretability and fairness. [Wang et al., 2022a; Si et al., 2022; Wang et al., 2023] introduce causal discovery and counterfactual approaches in RS to tackle the inherent opacity issues associated with deep learning models.

Our method utilizes causal inference to establish causal relationships with clear direction and precise quantification, effectively overcoming the inherent limitations of traditional methods that depend on co-occurrence relationships.

3 Problem Definition

3.1 Medical Entity

A medical entity refers to specific medical concepts that constitute medical data. We use $\mathcal{D} = \{d_1, d_2, \ldots\}$, $\mathcal{P} = \{p_1, p_2, \ldots\}$, and $\mathcal{M} = \{m_1, m_2, \ldots\}$ to represent three sets of medical entities: diseases, procedures, and medications.

3.2 Input and Output

The model ingests Electronic Health Records (EHR) of patients as its primary input. Each patient's record, symbolized as \mathcal{H} , involves multiple visits $\mathcal{H} = \{v_1, v_2, \ldots, v_t\}$. Each visit record v_t encapsulates a tripartite dataset: diseases, procedures, and medications, expressed as $v_t = \{\mathcal{D}_t, \mathcal{P}_t, \mathcal{M}_t\}$, where $\mathcal{D}_t, \mathcal{P}_t$, and \mathcal{M}_t are all multi-hot encoded using 0 and 1. The output of model, denoted as $\hat{\mathcal{M}}_t$, is a predicted medication combination for v_t .

3.3 DDI Matrix

Our Drug-Drug Interaction (DDI) data is extracted from the Adverse Event Reporting Systems [Hoffman *et al.*, 2014]. We represent DDI information using a binary matrix $\mathbf{M}^{ddi} \in \{0,1\}^{|\mathcal{M}| \times |\mathcal{M}|}$, where $\mathbf{M}_{ij}^{ddi} = 1$ indicates the presence of an interaction between m_i and m_j . A high frequency of DDI suggests potential safety issues in recommended results.

3.4 Causal Discovery and Estimation

Causal discovery and estimation constitute two pivotal aspects of causal inference [Hasan *et al.*, 2023]. Causal discovery entails employing statistical tools and machine learning algorithms to unveil causal relationships between variables. Causal estimation underscores the quantification of causal effects between variables, relying on observed data.

4 The Proposed Model: DisMed

As depicted in Figure 2, our model starts by extracting entity representations from a single clinical visit. In the relationship mining stage, we employ causal discovery and estimation to uncover pathological relationships among conditions and quantify each medication's impact on these conditions. During the condition analysis phase, we capture dynamic condition variations through causal relationships and map them to the medication level, updating and aggregating embeddings of all medical entities to create a visit representation. Finally, in the information integration stage, we predict medication combinations based on longitudinal patient visit records.

4.1 Entity Representation

In this stage, we encode entities within a single clinical visit. Specifically, we start by extracting the current disease \mathcal{D}_t , current procedure \mathcal{P}_t , and the previous medication \mathcal{M}_{t-1} . Following that, we construct embedding tables for diseases, procedures, and medications, represented as $\mathbf{E}_d \in \mathbb{R}^{|\mathcal{D}| \times dim}$, $\mathbf{E}_p \in \mathbb{R}^{|\mathcal{P}| \times dim}$, and $\mathbf{E}_m \in \mathbb{R}^{|\mathcal{M}| \times dim}$ respectively, where *dim* represents the embedding dimension and each row in the table retains a vector for specific medical entity. Through the tables, we obtain embeddings for all entities.

$$\mathbf{h}_{d_i} = \mathbf{E}_d(d_i), \quad \mathbf{h}_{p_j} = \mathbf{E}_p(p_j), \quad \mathbf{h}_{m_k} = \mathbf{E}_m(m_k), \quad (1)$$

where $d_i \subset \mathcal{D}_t$, $p_j \subset \mathcal{P}_t$, and $m_k \subset \mathcal{M}_{t-1}$ represent specific medical entities, $\mathbf{h}_{d_i} \in \mathbb{R}^{dim}$ represents the embedding for entity d_i , and $\mathbf{h}_{p_j} \in \mathbb{R}^{dim}$ and $\mathbf{h}_{m_k} \in \mathbb{R}^{dim}$ follow the same logic for entities p_j and m_k , respectively.

4.2 Relationship Mining

We leverage causal inference to mine causal relationships and effects among medical entities at this stage. Firstly, we analyze the EHR to obtain the distribution U of medical entities and employ a variation of Greedy Intervention Equivalence Search (GIES) [Nandy *et al.*, 2018; Kalainathan *et al.*, 2020] to generate a causal relationship graph G. This greedy algorithm optimizes Bayesian equivalence class. Concerning the Bayesian equivalence class, we define the scoring criterion as S(G, U) to evaluate the quality of each causal graph Glearned from the distribution U.

$$S(G,U) = \sum_{i=1}^{n} S(X_i, P_{a_i}^G),$$
(2)

$$G' = \operatorname{GIES}(S, G), \tag{3}$$

where *n* is the number of variables, X_i is the variable, and $P_{a_i}^G$ represents the parents of X_i in the graph *G*. The GIES(·) optimizes and learns a optimized graph *G'* from the initial graph *G* and the equivalence score *S*. We apply the above process to each medical visit, generating a series of pathological graphs $\mathcal{G} = \{G_{v_1}, G_{v_2}, \ldots\}$ that encompass all visits.

Subsequently, adopting the principles of causal estimation, we define diseases and procedures as treatment variables and medications as outcome variables. We use a generalized linear model adjusted based on the backdoor criterion [Pearl and Mackenzie, 2018] to calculate the quantified effects of medications on diseases and procedures. Ultimately, we construct causal effect matrices representing the relationships between diseases and medications, as well as procedures and medications, denoted as $\mathbf{M}^{dm} \in \mathbb{R}^{|\mathcal{D}| \times |\mathcal{M}|}$ and $\mathbf{M}^{pm} \in \mathbb{R}^{|\mathcal{P}| \times |\mathcal{M}|}$.

4.3 Condition Analysis

In this stage, we analyze differences in patient conditions using causality and refine condition-medication correlations to create personalized visit representations.

Patient Conditions Difference Capturing

In this stage, we delve into the dynamic difference in conditions through causal-based pathological relationships. We extract relationships from the causal graph G_{v_t} that exclusively involves entities from the current visit and construct three isomorphic causal graphs: $G_{v_t}^d, G_{v_t}^p$, and $G_{v_{t-1}}^m$.

Taking the example of diseases, for the analysis of differences between diseases in a clinical visit, we categorize the diseases \mathcal{D}_t into four types \mathcal{D}_t^j based on $G_{v_t}^d$: 1) Causal diseases, which initiate other diseases and represent the primary ailment; 2) Effect diseases, influenced by other diseases and indicative of secondary symptoms; 3) Middle diseases, both influencing and influenced by other diseases; 4) Independent diseases, existing without direct causal links to other diseases.

Subsequently, we introduce Dynamic Self-Adaptive Attention (DSA), designed to allocate distinct weights to different disease groups across various clinical visits. As diseases

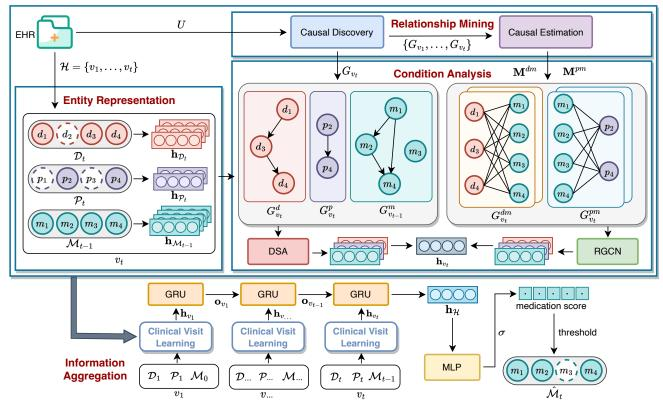


Figure 2: DisMed framework: The upper section illustrates the process of learning the patient's condition from a single clinical visit. The lower section represents the integration of information from multiple visits and the prediction of medication combinations.

within a single medical visit are classified into multiple distinct groups, the DSA mechanism can accurately discern differences among various diseases. Furthermore, considering that the grouping of diseases dynamically changes across different visits, DSA is equally capable of effectively capturing these dynamic differences of diseases.

$$\mathcal{D}_t^j = \text{Classify}(d_i, G_{v_t}^d), \tag{4}$$

$$\mathbf{h}_{d_i}^r = \mathbf{h}_{d_i} \cdot w_t^j,\tag{5}$$

$$w_t^j = \frac{\exp(\mathbf{W} \cdot \mathbf{h}_t^{D^j} + b)}{\sum_{k=1}^4 \exp(\mathbf{W} \cdot \mathbf{h}_t^{D^k} + b)},$$
(6)

where Classify(·) assigns d_i to a specific category \mathcal{D}_t^j , dynamic weight w_t^j is generated by DSA, W and b are trainable weight matrix and bias term, $\mathbf{h}_t^{D^j}$ represents the sum of embeddings of diseases within the D^j_t set, and \mathbf{h}_d^r is the modified embedding of diseases. We have extended the same approach to procedures and medications, obtained \mathbf{h}_p^r and \mathbf{h}_m^r .

Refinement of Point-to-Point Relationship

In this stage, we refine the point-to-point relationships between diseases/procedures and medications based on causal effects. We utilize the causal effect matrices \mathbf{M}^{dm} and \mathbf{M}^{pm} to construct disease-medication and procedure-medication complete bipartite graphs $G_{v_t}^{dm}$ and $G_{v_t}^{pm}$ for single visit.

Taking $G_{v_t}^{dm}$ as an example, the nodes encompass both \mathcal{D}_t and \mathcal{M}_{t-1} . By utilizing Relational Graph Convolutional Networks (RGCN) [Schlichtkrull *et al.*, 2018], we categorize edges corresponding to relationships with similar causal effects into the same type. Subsequently, we establish point-to-point relationships between diseases and medications. The representation of d_i at layer l is then updated on the point-to-point relationship using the following formula:

$$\mathbf{h}_{d_{i}}^{l+1} = \sigma(\mathbf{W}_{0}^{l} \cdot \mathbf{h}_{d_{i}}^{l} + \sum_{r \in \mathcal{R}} \mathbf{W}_{r}^{l} \cdot (\frac{1}{c_{d_{i},r}} \sum_{j \in \mathcal{N}_{r}(d_{i})} \mathbf{h}_{j}^{l})), \quad (7)$$
$$\mathbf{W}_{r}^{l} = I + \Theta_{r}^{l}, \quad (8)$$

where \mathbf{W}_r^l is the weight matrix to relation r at layer l, \mathbf{W}_0^l is the weight matrix to node itself, $\mathcal{N}_r(d_i)$ is the set of neighboring nodes of d_i with respect to relation r and $c_{d_i,r}$ is a normalization factor ensuring consistency in the influence of neighboring nodes under different relations. I is the identity matrix, Θ_r^l is the weight update matrix for relation r at layer l. In $G_{v_t}^{pm}$, we similarly repeat the aforementioned process, ultimately obtaining the entity embeddings \mathbf{h}_e^d , \mathbf{h}_r^e , and \mathbf{h}_m^e .

Aggregation of Entity Information

We obtain three set representations $\mathbf{h}_{\mathcal{D}_t}$, $\mathbf{h}_{\mathcal{P}_t}$, and $\mathbf{h}_{\mathcal{M}_{t-1}}$ by aggregating the updated embeddings with element-wise addition, which are then concatenated to the representation \mathbf{h}_{v_t} for the current clinical visit.

$$\mathbf{h}_{\mathcal{D}_{t}} = \operatorname{Agg}(\mathbf{h}_{d}^{r}, \mathbf{h}_{d}^{e}), \mathbf{h}_{\mathcal{P}_{t}} = \operatorname{Agg}(\mathbf{h}_{p}^{r}, \mathbf{h}_{p}^{e}), \\ \mathbf{h}_{\mathcal{M}_{t-1}} = \operatorname{Agg}(\mathbf{h}_{m}^{r}, \mathbf{h}_{m}^{e}),$$
(9)

$$\mathbf{h}_{v_t} = [\mathbf{h}_{\mathcal{D}_t} || \mathbf{h}_{\mathcal{P}_t} || \mathbf{h}_{\mathcal{M}_{t-1}}].$$
(10)

4.4 Medication Recommendation

This module merges clinical visit information for predictions. Using multiple Gated Recurrent Units (GRUs) to capture temporal dependencies among visits, we generate the output of GRUs o_{v_t} and patient embedding $h_{\mathcal{H}}$. Then, a Multi-Layer Perceptron (MLP) layer with activation function σ converts this representation into medication scores. Medication \hat{m}_i with a score exceeding δ is chosen as a result.

$$\mathbf{h}_{\mathcal{H}} = \mathbf{o}_{v_t} = \mathrm{GRU}(\mathbf{o}_{v_{t-1}}, \mathbf{h}_{v_t}), \tag{11}$$

$$score = \sigma(MLP(\mathbf{h}_{\mathcal{H}})),$$
 (12)

$$\hat{m}_i = \begin{cases} 1, & score_{m_i} \ge \delta \\ 0, & score_{m_i} < \delta \end{cases}.$$
(13)

4.5 Model Training and Inference

Our training and inference processes share the same pipeline. In training, we optimize all learnable parameters and define the following loss functions: binary cross-entropy loss \mathcal{L}_{bce} , multi-label margin loss \mathcal{L}_{multi} , and DDI loss \mathcal{L}_{ddi} .

$$\mathcal{L}_{bce} = -\sum_{i=1}^{|\mathcal{M}|} m_i \log(\hat{m}_i) + (1 - m_i) \log(1 - \hat{m}_i), \qquad (14)$$

$$\mathcal{L}_{multi} = \sum_{i,j:m_i=1,m_j=0} \frac{\max(0, 1 - (\hat{m}_i - \hat{m}_j))}{|\mathcal{M}|}, \quad (15)$$

$$\mathcal{L}_{ddi} = \sum_{i=1}^{|\mathcal{M}|} \sum_{j=1}^{|\mathcal{M}|} \mathbf{M}_{ij}^{ddi} \cdot \hat{m}_i \cdot \hat{m}_j, \tag{16}$$

We adopt a loss aggregation approach that aligns with the methodology used in prior work [Yang *et al.*, 2023].

$$\mathcal{L} = \alpha(\beta \mathcal{L}_{bce} + (1 - \beta)\mathcal{L}_{multi}) + (1 - \alpha)\mathcal{L}_{ddi}, \quad (17)$$

$$\alpha = \begin{cases} 1, & \text{DDI rate} \le \gamma \\ \max\{0, 1 - \frac{\text{DDI rate} - \gamma}{kp}\}, & \text{DDI rate} > \gamma \end{cases}, \quad (18)$$

where β is hyperparameters, and the controllable factor α is relative to DDI rate, $\gamma \in (0, 1)$ is a DDI acceptance rate and kp is a correcting factor for the proportional signal.

4.6 Discussion on Causality

Compared to co-occurrence-based approaches, causalitybased methods can offer more nuanced and clear relationships between medical entities, thereby enhancing personalized patient representations, as detailed in subsections 5.5 and 5.6.

5 Experiments

To validate the effectiveness of DisMed, we conduct experiments on real-world medical datasets.

5.1 Experiments Setup

Item	MIMIC-III	MIMIC-IV
# patients	6,350	60,125
# clinical events	15,032	156,810
# diseases	1,958	2,000
# procedures	1,430	1,500
# medications	131	131
avg. # of visits	2.37	2.61
avg. # of medications	11.44	6.66

Table 1: Statistics of the datasets.

Datasets and Metrics

We verify the model performance on the MIMIC-III [Johnson *et al.*, 2016] and MIMIC-IV [Johnson *et al.*, 2023]. Our methodology for data processing and evaluation mirrored that of [Yang *et al.*, 2021b], encompassing: 1) Data preprocessing, with outcomes detailed in Table 1; 2) Division of datasets into training, validation, and test sets in a 4/6-1/6-1/6 ratio; 3) Utilization of Jaccard, F1-score, and PRAUC as accuracy metrics, and DDI-rate as a safety metric; 4) A sampling approach involving the extraction of test data from the test set via ten rounds of bootstrap sampling.

Baselines

LR is an instance-based classifier, that incorporates L2 regularization. ECC [Read *et al.*, 2011], an RS designed for multilabel classification. RETAIN [Choi *et al.*, 2016b] uses reverse time attention. LEAP [Zhang *et al.*, 2017] applies reinforcement learning for label dependencies and DDI. GAMENet [Shang *et al.*, 2019] utilizes a graph-augmented memory network for safe medication combinations. SafeDrug [Yang *et al.*, 2021b] focuses on DDI and leverages molecular structures. MICRON [Yang *et al.*, 2021a] predicts medication changes using residual networks. COGNet [Wu *et al.*, 2022] generates medication sets through a copy-and-predict mechanism. MoleRec [Yang *et al.*, 2023] focuses on the representation of molecular substructures.

Implementation Details

In our study, we configure embedding dimensions at dim = 64 with a dropout rate of 0.5. The RGCN architecture consists of a 2-layer graph neural network segmented into 5 groups. For GRU and MLP, a single-layer network is employed, featuring a 64-dimensional hidden layer and ReLU activation. The recommended threshold $\delta = 0.5$. The loss function parameters are set with $\beta = 0.95$, kp = 0.05, and an acceptance rate $\gamma = 0.06$. Parameter training employs the Adam Optimizer with a learning rate of lr = 0.0005, integrating L2 regularization during the training process with a regularization coefficient of 0.005. All experiments are conducted on an Ubuntu machine with 30GB memory, 12 CPUs, and a 24GB NVIDIA RTX3090 GPU.

5.2 Performance Comparison

To demonstrate the effectiveness of DisMed, we conducted comparative experiments with several state-of-the-art baselines, and the results are shown in Table 2. In the realm of traditional machine learning-based methods, both LR and ECC demonstrate sub-optimal performance in terms of accuracy and safety. Despite employing deep learning strategies, LEAP fails to consider patients' longitudinal historical visit information, resulting in no significant improvement in outcomes. While RETAIN and GAMENet effectively enhance accuracy, they overlook the consideration of DDI issues. In recent methodologies, SafeDrug introduces the significance of molecules, alleviating the mutual constraints between accuracy and safety. MICRON and COGNet approach the task as a translation, utilizing residual networks and transformers to further enhance effectiveness. However, they still exhibit certain deficiencies in terms of safety. MoleRec improves the

Model			MIMIC-II	I				MIMIC-IV	I	
	Jaccard↑	DDI↓	F1↑	PRAUC↑	Avg.#Med	Jaccard↑	DDI↓	F1↑	PRAUC ↑	Avg.#Med
LR	0.4924	0.0830	0.6490	0.7548	16.0489	0.4569	0.0783	0.6064	0.6613	8.5746
ECC	0.4856	0.0817	0.6438	0.7590	16.2578	0.4327	0.0764	0.6129	0.6530	8.7934
RETAIN	0.4871	0.0879	0.6473	0.7600	19.4222	0.4234	0.0936	0.5785	0.6801	10.9576
LEAP	0.4526	0.0762	0.6147	0.6555	18.6240	0.4254	0.0688	0.5794	0.6059	11.3606
GAMENet	0.4994	0.0890	0.6560	0.7656	27.7703	0.4565	0.0898	0.6103	0.6829	18.5895
SafeDrug	0.5154	0.0655	0.6722	0.7627	19.4111	0.4487	0.0604	0.6014	0.6948	13.6943
MICRON	0.5219	0.0727	0.6761	0.7489	19.2505	0.4640	0.0691	0.6167	0.6919	12.7701
COGNet	0.5312	0.0839	0.6744	0.7708	27.6335	0.4775	0.0911	0.6233	0.6524	18.7235
MoleRec	0.5293	0.0726	<u>0.6834</u>	0.7746	22.0125	0.4744	0.0722	0.6262	<u>0.7124</u>	13.4806
DisMed	0.5389	0.0709	0.6916	0.7826	20.5419	0.4899	0.0677	0.6412	0.7338	14.4295

Table 2: The performance of each model on the test set regarding accuracy and safety. The best and the runner-up results are highlighted in bold and underlined respectively under t-tests, at the level of 95% confidence level.

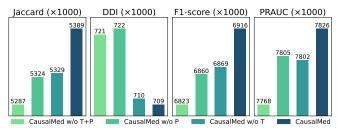


Figure 3: The performance of multiple variants of DisMed.

accuracy of recommendations based on the learning representation of molecular substructures.

DisMed introduces a condition-centric framework, recommending personalized medication combinations based on causality. Experimental results demonstrate a significant enhancement of our proposed method compared to other baselines, validating the effectiveness of DisMed.

5.3 Ablation Study

To verify the effectiveness of our proposed innovations, we evaluate three variant models on MIMIC-III. DisMed w/o T omits the causal effects and the refinement of the point-to-point relationships between diseases/procedures and medications. DisMed w/o P excludes pathological relationships, thus not identifying disease differences. DisMed w/o T+P represents the model concurrent removal of both modules.

As illustrated in Figure 3, the result indicates that compared to DisMed w/o T+P, both DisMed w/o T and DisMed w/o P show significant improvements in accuracy. This suggests that each of these two modules independently enhances the personalization of patient representations and boosts the accuracy of the outcomes. Notably, DisMed w/o P exhibits a significantly higher DDI rate. This is attributed to our modeling of inter-medication relationships during the condition analysis stage, where we learn about the causal interactions between medications, thereby enhancing the safety of the outcomes. The higher performance of DisMed indicates that the two modules have a synergistic effect when used together, leading to a more pronounced enhancement. Through the construction of these variant models, we can verify the contributions of the different innovation points to our model.

Edge type	4	5	6	7
Jaccard↑	$\frac{0.5377}{0.0710}$	0.5389	0.5354	0.5363
DDI↓		0.0709	0.0706	0.0713
RGCN layer	1	2	3	4
Jaccard↑	0.5356	0.5389	0.5349	$\frac{0.5368}{0.0724}$
DDI↓	0.0707	<u>0.0709</u>	0.0711	
Embedding dim	32	64	128	256
Jaccard↑	$\frac{0.5371}{0.0723}$	0.5389	0.5349	0.5311
DDI↓		0.0709	<u>0.0716</u>	0.0732

Table 3: The impact of three hyperparameters on the model.

5.4 Parameters Analysis

In this subsection, we investigate the impact of several hyperparameters on MIMIC-III. These parameters include the number of types of edges in the bipartite graph, the number of layers in the RGCN, and the embedding dimensions for each medical entity. We select four neighboring configurations and utilize the Jaccard and DDI rate to represent the accuracy and safety of the results, as illustrated in Figure 3.

Our analysis indicates that optimal and balanced outcomes are achieved with a configuration of 5 edge types, 2 RGCN layers, and 64 dimensions. The number of edge types delineates the granularity of relationship categorization, where a limited number can result in too broad divisions, reducing the uniqueness of embeddings, and excess may lead to smaller sample sizes per category, compromising the embeddings' representativeness. The two-layer RGCN facilitates the integration of the two node types within the graph, while additional layers could obscure the demarcation among embeddings. In terms of dimension, low dimensions risk insufficient training, and excessively high dimensions could impinge on both accuracy and safety, owing to overfitting.

5.5 Quality Study

To validate the significance of introducing causality, we compare the performance of causal relationships and cooccurrence relationships in our model on MIMIC-III. We create a comparative model by replacing all causal relationships in DisMed with co-occurrence relationships. Specifically, we remove causal inference methods and replace the causal effects between diseases and medications in treatment analy-

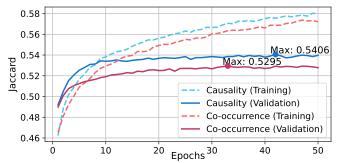


Figure 4: The performance of co-occurrence-based and causality-based methods on Jaccard.

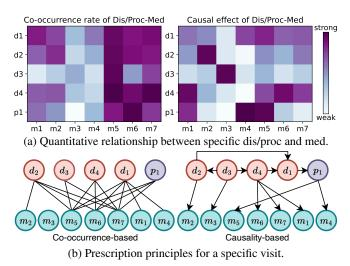


Figure 5: The learning process under co-occurrence-based and causality-based approaches from the real clinical sample, where d_1 is Gastrointest hemorr, d_2 is Candidal esophagitis, d_3 is B complex deficiency, d_4 is Regional enteritis, p_1 is Sm bowel endoscopy, m_1 is Drug for peptic ulcer and GORD, m_2 is Antifungals for topical use, m_3 is Other mineral supplements, m_4 is Hypnotics and sedatives, m_5 is Other analgesics and antipyretics, m_6 is Intestinal antiinflammatory agents and m_7 is Sulfonamides and trimethoprim.

sis with co-occurrence rates. Since co-occurrence methods cannot capture the pathological relationships between conditions, we remove an entire process of condition analysis and fuse them using equal-weight addition. The subsequent recommendation methods remain the same as the original model.

The results for both methods on training and validation sets are illustrated in Figure 4, indicating that the co-occurrencebased method is inferior to the causality-based method, whether on the training or validation set. Firstly, the causal effects between diseases and medications modeled through causal estimation are characterized by point-to-point, offering finer details than co-occurrence rates derived from set-toset relationships. Furthermore, methods based on causal relationships can dynamically construct patient representation, whereas methods based on co-occurrence simply aggregate multiple entity embeddings. Therefore, methods based on causality are more suitable for medication recommendation compared to those based on co-occurrence relationships.

5.6 Case Study

To more intuitively demonstrate how causality-based methods capture personalized patient representations, we employed the same co-occurrence-based comparative model as in the previous subsection and visualized the learning process of a real case under both approaches. Figure 5 is derived from a clinical visit associated with gastric bleeding. Subfigure 5a illustrates the quantified relationships between diseases/procedures and medications, while Sub-figure 5b provides a visualization of the learning results.

The left half of the Sub-figure 5a illustrates the cooccurrence-based relationships (co-occurrence rates) between diseases/procedures and medications. Those relationships learned from such set-to-set association are ambiguous, with a single medication exhibiting similar correlations with all types of diseases/procedures. In particular, m_5 (other analysis and antipyretics), m_6 (intestinal antiinflammatory agents), and m_7 (sulfonamides and trimethoprim) are frequently prescribed medications, each exhibiting high co-occurrence rates with a wide array of diseases. Meanwhile, m_3 (other mineral supplements), being relatively rare, has low co-occurrence rates with all diseases and procedures, making it challenging for the model to determine its specific association with any particular disease or procedure. Such misleading correlations, as depicted in the left half of the Subfigure 5b, result in co-occurrence-based prescription principles where popular medications appear to be associated with nearly every disease/procedure, whereas less common medications are unable to establish their appropriate relationships. This ultimately leads the model to preferentially recommend common medications in the prescription process, while overlooking rare medications. However, although this strategy is not rational, in certain cases, blindly recommending common medications can also yield correct outcomes. This can lead to positive feedback on such a strategy during training, resulting in the continual amplification of this error.

In contrast, as shown in the right half of the Sub-figure 5b, relationships based on causality (causal effects) are clearer. The point-to-point causal estimation allows each medication to be specifically correlated with its corresponding diseases or procedures. Therefore, we can address the spurious correlations arising from the common or rare occurrences of medications in co-occurrence-based relationships. Furthermore, as shown in the right half of the Sub-figure 5b, by exploring the differences between patients' conditions, we establish dynamic patient profiles. By integrating the precise relationships between conditions and medications, we ultimately construct more personalized patient representations. Our method learns that doctors only need to prescribe for d_4 (Regional enteritis) and p_1 (Small bowel endoscopy) related to d_1 (Gastrointest hemorr), without the need to prescribe specifically for d_1 . In contrast, in the co-occurrence-based method, all these medications are prescribed for d_1 .

We demonstrate how causality-based methods enhance medication recommendation personalization and validate our proposed framework's rationale via comparative analysis.

6 Conclusion

We introduce a causality-based, condition-centric framework named DisMed, which effectively addresses the issues of ambiguous relationships between conditions and medications and the challenge of capturing differences among conditions, thereby significantly enhancing the personalization of patient representations. Extensive experiments on real-world datasets validate the efficacy of the proposed framework.

References

- [Bansal *et al.*, 2014] Mukesh Bansal, Jichen Yang, Charles Karan, Michael P Menden, James C Costello, Hao Tang, Guanghua Xiao, Yajuan Li, Jeffrey Allen, Rui Zhong, et al. A community computational challenge to predict the activity of pairs of compounds. *Nature Biotechnology*, 32(12):1213–1222, 2014.
- [Chen et al., 2023] Qianyu Chen, Xin Li, Kunnan Geng, and Mingzhong Wang. Context-aware safe medication recommendations with molecular graph and ddi graph embedding. In Proceedings of the AAAI Conference on Artificial Intelligence, volume 37, pages 7053–7060, 2023.
- [Choi et al., 2016a] Edward Choi, Mohammad Taha Bahadori, Andy Schuetz, Walter F Stewart, and Jimeng Sun. Doctor ai: Predicting clinical events via recurrent neural networks. In *Machine Learning for Healthcare Confer*ence, pages 301–318. PMLR, 2016.
- [Choi *et al.*, 2016b] Edward Choi, Mohammad Taha Bahadori, Jimeng Sun, Joshua Kulas, Andy Schuetz, and Walter Stewart. Retain: An interpretable predictive model for healthcare using reverse time attention mechanism. *Advances in Neural Information Processing Systems*, 29, 2016.
- [Gao et al., 2022] Chen Gao, Yu Zheng, Wenjie Wang, Fuli Feng, Xiangnan He, and Yong Li. Causal inference in recommender systems: A survey and future directions. arXiv preprint arXiv:2208.12397, 2022.
- [Hasan *et al.*, 2023] Uzma Hasan, Emam Hossain, and Md Osman Gani. A survey on causal discovery methods for temporal and non-temporal data. *arXiv preprint arXiv:2303.15027*, 2023.
- [Hoffman *et al.*, 2014] Keith B Hoffman, Mo Dimbil, Colin B Erdman, Nicholas P Tatonetti, and Brian M Overstreet. The weber effect and the united states food and drug administration's adverse event reporting system (faers): analysis of sixty-two drugs approved from 2006 to 2010. *Drug safety*, 37:283–294, 2014.
- [Johnson *et al.*, 2016] Alistair EW Johnson, Tom J Pollard, Lu Shen, Li-wei H Lehman, Mengling Feng, Mohammad Ghassemi, Benjamin Moody, Peter Szolovits, Leo Anthony Celi, and Roger G Mark. Mimic-iii, a freely accessible critical care database. *Scientific data*, 3(1):1–9, 2016.
- [Johnson et al., 2023] Alistair EW Johnson, Lucas Bulgarelli, Lu Shen, Alvin Gayles, Ayad Shammout, Steven Horng, Tom J Pollard, Sicheng Hao, Benjamin Moody,

Brian Gow, et al. Mimic-iv, a freely accessible electronic health record dataset. *Scientific data*, 10(1):1, 2023.

- [Kalainathan et al., 2020] Diviyan Kalainathan, Olivier Goudet, and Ritik Dutta. Causal discovery toolbox: Uncovering causal relationships in python. *The Journal of Machine Learning Research*, 21(1):1406–1410, 2020.
- [Le *et al.*, 2018] Hung Le, Truyen Tran, and Svetha Venkatesh. Dual memory neural computer for asynchronous two-view sequential learning. In *Proceedings* of the 24th ACM SIGKDD International Conference on Knowledge Discovery & Data Mining, pages 1637–1645, 2018.
- [Li et al., 2023] Xiang Li, Shunpan Liang, Yulei Hou, and Tengfei Ma. Stratmed: Relevance stratification between biomedical entities for sparsity on medication recommendation. *Knowledge-Based Systems*, page 111239, 2023.
- [Ma et al., 2018] Fenglong Ma, Yaqing Wang, Houping Xiao, Ye Yuan, Radha Chitta, Jing Zhou, and Jing Gao. A general framework for diagnosis prediction via incorporating medical code descriptions. In 2018 IEEE International Conference on Bioinformatics and Biomedicine (BIBM), pages 1070–1075. IEEE, 2018.
- [Ma et al., 2023] Tengfei Ma, Xuan Lin, Bosheng Song, Philip S. Yu, and Xiangxiang Zeng. Kg-mtl: Knowledge graph enhanced multi-task learning for molecular interaction. *IEEE Transactions on Knowledge and Data Engineering*, 35(7):7068–7081, 2023.
- [Nandy et al., 2018] Preetam Nandy, Alain Hauser, and Marloes H Maathuis. Understanding consistency in hybrid causal structure learning. Ann. Stat, 2018.
- [Pearl and Mackenzie, 2018] Judea Pearl and Dana Mackenzie. *The book of why: the new science of cause and effect*. Basic books, 2018.
- [Read *et al.*, 2011] Jesse Read, Bernhard Pfahringer, Geoff Holmes, and Eibe Frank. Classifier chains for multi-label classification. *Machine learning*, 85:333–359, 2011.
- [Rosaci, 2007] Domenico Rosaci. Cilios: Connectionist inductive learning and inter-ontology similarities for recommending information agents. *Information systems*, 32(6):793–825, 2007.
- [Schlichtkrull et al., 2018] Michael Schlichtkrull, Thomas N Kipf, Peter Bloem, Rianne Van Den Berg, Ivan Titov, and Max Welling. Modeling relational data with graph convolutional networks. In *The Semantic Web: 15th International Conference, ESWC 2018, Heraklion, Crete, Greece, June 3–7, 2018, Proceedings 15*, pages 593–607. Springer, 2018.
- [Shang et al., 2018] Junyuan Shang, Shenda Hong, Yuxi Zhou, Meng Wu, and Hongyan Li. Knowledge guided multi-instance multi-label learning via neural networks in medicines prediction. In Asian Conference on Machine Learning, pages 831–846. PMLR, 2018.
- [Shang *et al.*, 2019] Junyuan Shang, Cao Xiao, Tengfei Ma, Hongyan Li, and Jimeng Sun. Gamenet: Graph augmented

memory networks for recommending medication combination. In *Proceedings of the AAAI Conference on Artificial Intelligence*, volume 33, pages 1126–1133, 2019.

- [Si et al., 2022] Zihua Si, Xueran Han, Xiao Zhang, Jun Xu, Yue Yin, Yang Song, and Ji-Rong Wen. A model-agnostic causal learning framework for recommendation using search data. In *Proceedings of the ACM Web Conference 2022*, pages 224–233, 2022.
- [Symeonidis et al., 2021] Panagiotis Symeonidis, Stergios Chairistanidis, and Markus Zanker. Recommending what drug to prescribe next for accurate and explainable medical decisions. In 2021 IEEE 34th International Symposium on Computer-Based Medical Systems (CBMS), pages 213– 218. IEEE, 2021.
- [Wang et al., 2019] Shanshan Wang, Pengjie Ren, Zhumin Chen, Zhaochun Ren, Jun Ma, and Maarten de Rijke. Order-free medicine combination prediction with graph convolutional reinforcement learning. In Proceedings of the 28th ACM international conference on information and knowledge management, pages 1623–1632, 2019.
- [Wang et al., 2021] Xiang Wang, Tinglin Huang, Dingxian Wang, Yancheng Yuan, Zhenguang Liu, Xiangnan He, and Tat-Seng Chua. Learning intents behind interactions with knowledge graph for recommendation. In *Proceedings of the web conference 2021*, pages 878–887, 2021.
- [Wang et al., 2022a] Wenjie Wang, Fuli Feng, Liqiang Nie, and Tat-Seng Chua. User-controllable recommendation against filter bubbles. In Proceedings of the 45th International ACM SIGIR Conference on Research and Development in Information Retrieval, pages 1251–1261, 2022.
- [Wang et al., 2022b] Wenjie Wang, Xinyu Lin, Fuli Feng, Xiangnan He, Min Lin, and Tat-Seng Chua. Causal representation learning for out-of-distribution recommendation. In Proceedings of the ACM Web Conference 2022, pages 3562–3571, 2022.
- [Wang et al., 2022c] Zhenlei Wang, Shiqi Shen, Zhipeng Wang, Bo Chen, Xu Chen, and Ji-Rong Wen. Unbiased sequential recommendation with latent confounders. In Proceedings of the ACM Web Conference 2022, pages 2195– 2204, 2022.
- [Wang et al., 2022d] Zisen Wang, Ying Liang, and Zhengjun Liu. Ffbdnet: Feature fusion and bipartite decision networks for recommending medication combination. In Joint European Conference on Machine Learning and Knowledge Discovery in Databases, pages 419–436. Springer, 2022.
- [Wang et al., 2023] Zhenlei Wang, Xu Chen, Rui Zhou, Quanyu Dai, Zhenhua Dong, and Ji-Rong Wen. Sequential recommendation with user causal behavior discovery. In 2023 IEEE 39th International Conference on Data Engineering (ICDE), pages 28–40. IEEE, 2023.
- [Wei *et al.*, 2021] Tianxin Wei, Fuli Feng, Jiawei Chen, Ziwei Wu, Jinfeng Yi, and Xiangnan He. Model-agnostic counterfactual reasoning for eliminating popularity bias in recommender system. In *Proceedings of the 27th ACM*

SIGKDD Conference on Knowledge Discovery & Data Mining, pages 1791–1800, 2021.

- [Wu et al., 2022] Rui Wu, Zhaopeng Qiu, Jiacheng Jiang, Guilin Qi, and Xian Wu. Conditional generation net for medication recommendation. In *Proceedings of the ACM Web Conference 2022*, pages 935–945, 2022.
- [Xiao and Wang, 2022] Teng Xiao and Suhang Wang. Towards unbiased and robust causal ranking for recommender systems. In *Proceedings of the Fifteenth ACM International Conference on Web Search and Data Mining*, pages 1158–1167, 2022.
- [Yang et al., 2021a] Chaoqi Yang, Cao Xiao, Lucas Glass, and Jimeng Sun. Change matters: Medication change prediction with recurrent residual networks. In Proceedings of the Thirtieth International Joint Conference on Artificial Intelligence 2021, pages 3728–3734, 2021.
- [Yang et al., 2021b] Chaoqi Yang, Cao Xiao, Fenglong Ma, Lucas Glass, and Jimeng Sun. Safedrug: Dual molecular graph encoders for safe drug recommendations. In Proceedings of the Thirtieth International Joint Conference on Artificial Intelligence, IJCAI 2021, pages 3735–3741, 2021.
- [Yang et al., 2023] Nianzu Yang, Kaipeng Zeng, Qitian Wu, and Junchi Yan. Molerec: Combinatorial drug recommendation with substructure-aware molecular representation learning. In Proceedings of the ACM Web Conference 2023, pages 4075–4085, 2023.
- [Zhang et al., 2017] Yutao Zhang, Robert Chen, Jie Tang, Walter F Stewart, and Jimeng Sun. Leap: learning to prescribe effective and safe treatment combinations for multimorbidity. In Proceedings of the 23rd ACM SIGKDD International Conference on Knowledge Discovery and Data Mining, pages 1315–1324, 2017.
- [Zhang et al., 2021] Xiao Zhang, Haonan Jia, Hanjing Su, Wenhan Wang, Jun Xu, and Ji-Rong Wen. Counterfactual reward modification for streaming recommendation with delayed feedback. In Proceedings of the 44th International ACM SIGIR Conference on Research and Development in Information Retrieval, pages 41–50, 2021.
- [Zheng *et al.*, 2021a] Yu Zheng, Chen Gao, Xiang Li, Xiangnan He, Yong Li, and Depeng Jin. Disentangling user interest and conformity for recommendation with causal embedding. In *Proceedings of the Web Conference 2021*, pages 2980–2991, 2021.
- [Zheng et al., 2021b] Zhi Zheng, Chao Wang, Tong Xu, Dazhong Shen, Penggang Qin, Baoxing Huai, Tongzhu Liu, and Enhong Chen. Drug package recommendation via interaction-aware graph induction. In Proceedings of the Web Conference 2021, pages 1284–1295, 2021.
- [Zheng *et al.*, 2023] Zhi Zheng, Chao Wang, Tong Xu, Dazhong Shen, Penggang Qin, Xiangyu Zhao, Baoxing Huai, Xian Wu, and Enhong Chen. Interaction-aware drug package recommendation via policy gradient. *ACM Transactions on Information Systems*, 41(1):1–32, 2023.