Constituents Correspond to Word Sequence Patterns among Sentences with Equivalent Predicate-Argument Structures: Unsupervised Constituency Parsing by Span Matching

Junjie Chen The University of Tokyo junjiechen@g.ecc.u-tokyo.ac.jp

Danushka Bollegala

The University of Liverpool danushka@liverpool.ac.uk

Abstract

Unsupervised constituency parsing is about identifying word sequences that form a syntactic unit (i.e., constituents) in a target sentence. Linguists identify the constituent by evaluating a set of Predicate-Argument Structure (PAS) equivalent sentences where we find the constituent corresponds to frequent word sequences. However, such information is unavailable to previous parsing methods which identify the constituent by observing sentences with diverse PAS. In this study, we empirically verify that constituents correspond to word sequence patterns in the PAS-equivalent sentence set. We propose a frequency-based method span-overlap, applying the word sequence pattern to computational unsupervised parsing for the first time. Parsing experiments show that the span-overlap parser outperforms state-of-the-art parsers in eight out of ten languages. Further discrimination analysis confirms that the span-overlap method can non-trivially separate constituents from nonconstituents. This result highlights the utility of the word sequence pattern. Additionally, we discover a multilingual phenomenon: participant-denoting constituents are more frequent than event-denoting constituents. The phenomenon indicates a behavioral difference between the two constituent types, laying the foundation for future labeled unsupervised parsing.

1 Introduction

Unsupervised constituency parsing aims to identify the constituent structure of a target sentence. The constituent structure comprises several word sequences, commonly known as constituents. A constituent acts as a single unit in the constituent structure and often encompasses a semantic unit in the target sentence's semantic structure (Carnie, 2007; Fasold and Connor-Linton, 2014). The constituent is one of the few word sequences that describe the semantic unit. As a result, we would Xiangheng He Imperial College London x.he20@imperial.ac.uk

Yusuke Miyao

The University of Tokyo yusuke@is.s.u-tokyo.ac.jp

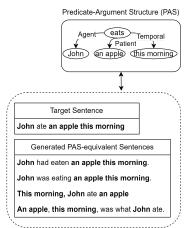


Figure 1: A target sentence and a set of PAS-equivalent sentences. We highlight in bold constituents that are frequent in the PAS-equivalent sentence set.

have a higher chance of repeatedly observing the constituent than random word sequences in a set of sentences that are semantically equivalent to the target sentence. In other words, the constituent would correspond to a frequent word sequence in the semantically equivalent sentence set. We refer to the frequent word sequence as a *word sequence pattern*.

In this paper, we empirically verify a hypothesis: constituents correspond to word sequence patterns in the set of sentences with equivalent Predicate-Argument Structures (PAS). We also show the applicability and effectiveness of the word sequence pattern in unsupervised parsing. PAS abstracts the sentence semantics as an event with three elements: (1) predicates of the event; (2) participants of the event (i.e., arguments); (3) the semantic relationship between the predicates and arguments (i.e., thematic relations) (Palmer et al., 2005) (Figure 1). We refer to two sentences as Predicate-Argument Structure (PAS) equivalent when they have the same PAS elements. Controlling the PAS provides a good approximation to controlling the semantic structure. Figure 1 exemplifies our hypothesis with a target sentence, "John

Treebank (w/o PAS control)	Results were released after the market closed. Markets stopped trading in many securities. Mr. Bandow is a Cato Institute fellow.
Constituency Test (w/ PAS control)	It's an apple that John eats this morning. What John eats this morning is an apple. An apple, John eats this morning

Table 1: A comparison of data in Penn Treebank and data produced by constituency tests. The constituency test data are byproducts of testing the constituency of "an apple".

ate an apple this morning". Word sequences like "an apple" are constituents in the target sentence, whereas word sequences like "John ate" are nonconstituents. Compared to the non-constituent, the constituents occur more frequently in the target sentence's PAS-equivalent sentence set, manifesting as a word sequence pattern.

However, such information was not available to computational unsupervised parsing methods. Previous methods focused on uncovering the constituent structure by either inducing a complex grammar (Kim et al., 2019; Yang et al., 2021) or evaluating whether a word sequence can withstand syntactic transformations (Cao et al., 2020; Wu et al., 2020; Li and Lu, 2023). Both methods operate upon sentences with diverse PAS, as shown in the upper half of Table 1. These sentences provide little information about the constituent structure, as evidenced by the low frequency of word sequences corresponding to constituents. Linguistic researchers perform constituency tests (e.g., movement) (Carnie, 2007) using handcrafted sentences with equivalent PAS, as shown in the lower half of Table 1. These PAS-equivalent sentences, as discussed above, provide significantly more information about the constituent structure, as evidenced by the high frequency of word sequences corresponding to constituents. The gap in data characteristics motivates our research on unsupervised parsing using PAS-equivalent sentences.

We propose a frequency-based method *span*overlap, applying the word sequence pattern to computational unsupervised parsing for the first time. Given a target sentence, the span-overlap method discovers the word sequence pattern in a set of PAS-equivalent sentences that are generated by a Large Language Model (LLM). Parsing experiments verify our hypothesis and highlight the utility and applicability of the word sequence pattern to unsupervised parsing.¹. Our span-overlap parser

¹Applying the PAS-equivalent sentences to grammar induction significantly improves the grammar's parsing perforoutperforms state-of-the-art unsupervised parsers in eight out of ten languages evaluated, usually by a large margin. Our method can separate significantly more constituents from non-constituents than a random baseline. In addition to the hypothesis, we discover a multilingual phenomenon: **participant-denoting constituents are more frequent than event-denoting constituents**. The phenomenon indicates a behavioral difference between the two constituent types, laying the foundation for future unsupervised parsing with labels.

2 Background

Unsupervised constituency parsers seek to identify unlabelled constituents for any given sentence. A constituent in a sentence w := (w[1], ..., w[n]) is a consecutive word sequence $w^{i,j} := (w[i], ..., w[j])$ that functions as an independent unit in the structure. The word sequence can be represented as a two-tuple (i, j), referred to as a span. We measure the parsing accuracy by the F1 score between the set of predicted spans and the set of gold spans (Klein and Manning, 2002).

Unsupervised parsers make predictions by (1) evaluating a span score for each word sequence and (2) finding a tree optimizing the span score. Grammar-based unsupervised parsers (Yang et al., 2021; Zhao and Titov, 2020) compute the span score as the posterior span probability $p_{\mathcal{G}}((i, j)|w)$ with respect to a probabilistic grammar \mathcal{G} (i.e., how likely the grammar selects (i, j) as a constituent). The grammar-based parsers predict constituents by maximizing the span score, seeking to maximize the probability of the prediction containing gold constituents. Language model-based parsers (Cao et al., 2020; Wu et al., 2020; Li and Lu, 2023) compute the span score by whether the language model reacts to syntactic transformations involving the span. The language model-based parsers predict constituents by minimizing the span score, searching for constituents most independent of the remainder of the sentence.

The language model-based unsupervised parsing methods have attracted much attention lately due to the language model's applicability in various syntactic (Hu et al., 2020; Futrell et al., 2019) and semantic tasks (Huang and Chang, 2023). Given a word sequence $w^{i,j}$, the method evaluates the span score as the distance shown in Equation 1. Cao et al. (2020) measures the distance by the change in

mance. Please refer to Appendix A.4 for more details.

the acceptability between w and f(w, (i, j)) using an external acceptability model trained with synthetic data. Wu et al. (2020) and Li and Lu (2023) measure the difference by the distance in language model embeddings between w and f(w, (i, j)).

$$score((i,j)) := d(w, f(w, (i,j)))$$
(1)

Recent advances in Large Language Models (LLM) have led to a surge in the application of LLM-enhanced data(Yang et al., 2023; Perez et al., 2023; Liu et al., 2022). Given an instruction (typically in the form of prompts), the LLM iteratively generates its answer based on the instruction and partially generated answers. Recent studies (Zhou et al., 2023; Chia et al., 2023) point out that state-of-the-art LLMs can follow difficult instructions and generate the correct answer with over 90% accuracy. The excellent instruction-following capability enables us to sample PAS-equivalent sentences from the LLM.

3 Related Works

Grammar-based unsupervised parsers learn probabilistic grammar by maximizing the likelihood of sentences observed in a corpus. However, these sentences have diverse PAS to the degree that constituents can only be observed a limited number of times. This means the corpus cannot provide sufficient positive evidence on whether a word sequence is a constituent through the sequence's frequency. Additionally, the grammar also has to reject non-constituent but frequent word sequences tied to certain expressions. For example, the word sequence "it is" is a non-constituent word sequence pattern in sentences like "(it (is (a book)))". The lack of positive evidence and the abundance of false-positive evidence constitute the main difficulty in unsupervised constituency parsing. The two issues contribute to the low performance of the grammar-based method in non-English languages (see Table 4 and Table 3). Our span-overlap method is immune to the two issues. Our method detects the constituent-related word sequence pattern, utilizing the positive evidence revealed in the PAS-equivalent sentences. The PASequivalent sentences express the same PAS in diverse ways, effectively suppressing the frequency of the expression-tied non-constituent word sequences (i.e., false-positive evidence). Our method achieves significantly higher parsing performance than the grammar-based methods in non-English languages.

Previous language model-based methods conduct constituency tests by applying handcrafted templates to word sequences. However, different languages implement the syntactic transformation differently, requiring templates tailored to each language. To circumvent the problem, Cao et al. (2020) limits the scope of languages to English only, which limits the applicability of their model. Wu et al. (2020) and Li and Lu (2023) limit the transformation to movement and standalone tests only, which limits the parsing performance. By leveraging LLMs for the transformation, our spanoverlap method can cover a diverse set of transformations while being applicable to many languages. Furthermore, the previous method has to perform the constituency test for every word sequence, incurring $O(n^2)$ language model evaluations for sentences with n words. Our method only generates a few dozen acceptable PAS-equivalent sentences for each target sentence, incurring only O(1) evaluations of the LLM. The low complexity allows for more efficient language model-based parsing. For example, our method takes 14 minutes to parse the development set of Penn Treebank (Marcus, Mitchell P. et al., 1999) whereas Li and Lu (2023)'s method takes about an hour.

Researchers have long pointed out that language models capture shallow syntax, such as subjectverb agreements (Hu et al., 2020) and phrase segmentations (Luo et al., 2019; Downey et al., 2022). However, the shallow syntax covers only a small subset of information that hierarchical constituent structures provide. For example, knowing "a beautiful New York City" as an NP does not provide any information about the NP's internal structure (i.e., "(a (beautiful ((New York) City)))"). Language model-based methods utilize the language model's ability to identify shallow syntax for reconstructing the hierarchical constituent structure. Our span-overlap method represents an improvement over previous language model-based methods, as discussed in the above paragraph. Our method exploits the fact that the constituent is a syntactic unit. Consequently, the constituent is more likely to be moved around as a whole piece, manifesting as a word sequence pattern in the PAS-equivalent sentences. As we will see in Section 5, the spanoverlap parser significantly outperforms existing parsers and a GPT-based parser in most languages.

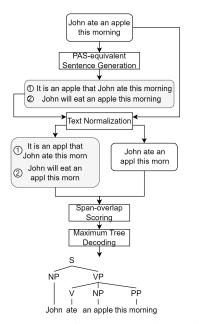


Figure 2: Overview of the span-overlap method. The grey box indicates the set of PAS-equivalent sentences.

Original Sentence		
John ate an apple this evening		
Instructions	PAS-equivalent Sentences	
Movement	This evening, John ate an apple.	
Question Conversion	Did John eat an apple this evening	
Tense Conversion	John will eat an apple this evening	
Clefting	It is John who ate an apple this evening	
Passivization	An apple has been eaten by John this evening	
Heavy NP Shift	John ate this evening an apple.	

Table 2: Example of PAS-equivalent sentences produced by the six instruction types.

4 Method

This section introduces the proposed span-overlap method as shown in Figure 2. Given a corpus $W = \{w_1, ..., w_n\}$, the span-overlap method performs parsing in four steps: (1) Generating a PASequivalent sentence set s_i for w_i ; (2) Normalizing w_i and the generated sentences in s_i ; (3) Measuring the frequency of $w_i^{l,r}$ in s_i , which we refer to as *span-overlap score*; (4) Performing maximum tree decoding using the span-overlap score.

Firstly, we generate a PAS-equivalent sentence set s_i for w_i using an instruction-following LLM (e.g., GPT-3.5). We instruct the LLM with six types of PAS-preserving instructions as shown in Table 2. The movement instruction contains four sub-instructions common in most languages (topicalization, preposition, postposition, and extraposition). The instruction models that constituents can be moved around as a syntactic unit. The question conversion instruction asks the LLM to convert w_i to a yes-no question or a wh-question. The tense conversion instruction asks the LLM to convert w_i to another tense. The instruction models the closer relationship between the verb and object via adding or removing auxiliaries between the verb and subject. The clefting instruction asks the LLM to construct a cleft sentence based on w_i , modeling subject and object extractions in embedded clauses. The passivization asks the LLM to convert w_i from an active voice to a passive voice. The languagespecific instruction contains three sub-instructions: scrambling, ba-construction, and heavy NP shift. We present the instruction configuration used for each language in Appendix A.2.

Secondly, we normalize words in w_i and s_i to reduce incorrect word sequence mismatches due to unmatching inflectional suffixes or misaligned tokenization settings. We perform stemming and contraction normalization in this step. The stemming removes the inflectional suffixes in a word (e.g., working \rightarrow work). The contraction normalization expands one contracted word to two separate words (e.g., didn't \rightarrow did n't), aligning with the treebank's tokenization.

Thirdly, we compute the span-overlap score as the frequency of the normalized $w_i^{l,r}$ in the normalized s_i (Equation 2). The span-overlap score is an exact matching score, requiring $w_i^{l,r}$ to be a substring of sentences in s_i . We also present results in appendix A.1 for a span-overlap variant using fuzzy matching scores.

$$score(w, i, j) := \frac{\sum_{\hat{w}_i \in s_i} \mathbb{1}(w^{l, r} \text{ is a substring in } \hat{w})}{|s_i|}$$
(2)

Lastly, we decode the constituent structure by finding a tree with maximum span-overlap scores. We apply the Viterbi algorithm (Cohen et al., 1971) for this purpose.

5 Experiment

5.1 Experimental Settings

We conduct experiments in 10 languages, namely English (Penn Treebank (PTB) (Marcus, Mitchell P. et al., 1999)), Chinese (Penn Chinese Treebank 5.1 (CTB) (Palmer, Martha et al., 2005)²), German, French, Hungarian, Swedish, Polish, Basque, Hebrew, and Korean (SPMRL (Seddah et al., 2013)). We apply the same training/development/testing split as Li and Lu (2023). We use the development section for analysis and the testing section for comparison with existing unsupervised parsers. As per

 $^{^2 {\}rm The} \ {\rm PTB}$ and CTB datasets are available under the LDC User Agreement for Non-Members license.

SPMRL	German	French	Hungarian	Swedish	Polish	Basque	Hebrew	Korean	Mean
GPT 3.5*	6.0 [32.6]	5.3 [42.1]	5.0 [31.2]	7.5 [39.3]	14.2 [43.1]	11.1 [27.6]	5.7 [39.7]	2.9 [28.5]	7.2 [35.5]
N-PCFG†	37.8	42.2	37.9	14.5	31.7	30.2	41.0	25.7	32.6
C-PCFG [†]	37.3	40.5	38.3	23.7	32.4	27.9	39.2	27.7	33.3
TN-PCFG†	47.1	39.1	43.1	40.0	48.6	36.0	39.2	35.4	40.8
MLM-IP‡	40.8	48.7	39.1	46.3	53.3	44.0	50.4	43.7	45.7
Span Overlap	49.58	48.51	48.17	51.22	61.65	49.79	43.83	48.13	50.11

Table 3: SF1 score on SPMRL's test set. The best results are highlighted in bold. †: Results from (Yang et al., 2021). ‡: Results from (Li and Lu, 2023). *: non-bracketed numbers are SF1 scores for the whole corpus, and bracketed numbers are SF1 scores for successfully parsed sentences.

previous research (Shen et al., 2018; Kim et al., 2019), we evaluate the parsing accuracy using the sentence-F1 (SF1) score on sentences of length \geq 2. We drop punctuations (e.g., comma and period) and trivial spans (i.e., span of size 1 and sentence level span) when computing the SF1 score.

We generate PAS-equivalent sentences using an instruction-following LLM GPT-3.5-turbo-0125. We employ English instructions for all languages but add a specific directive asking the LLM to generate native samples in non-English languages. We manually examined 100 samples in English and Chinese and found that most samples have PAS identical or similar to the original sentence. We refer the readers to Appendix A.3 for more details. We apply the snowball stemmer³ for English, French, German, Basque, Hungarian, and Swedish, and the stempelstemmer⁴ for Polish. We skip the stemming process for Chinese, Korean, and Hebrew. Chinese words do not take inflections. Hebrew and Korean do not have a readily available stemmer. We only normalize contractions in English and French, because the contraction rules in the two languages are simple and the contraction affects a large portion of the dataset. While not implementing the normalization may harm the parsing performance, the span-overlap parser achieves state-of-the-art level performance without the normalization in many languages.

We analyze the span-overlap score for two types of constituents: participant-denoting and eventdenoting constituents. We compare the score for phrase types with more than twenty occurrences. We normalize the phrase type annotation for three languages (namely, French, Polish, and Basque) whose annotation does not align with the PTB's annotation. In French, we merge Srel, Sint, and Ssub phrases into S, and VPpart and VPinf into VP. In Polish, we treat zdanie phrase as S, fwe as VP, and fno as NP (Woliński et al., 2018). In Basque, we treat SN phrase as NP and SP phrase as PP (de Ilarraza Sánchez et al., 2008).

	English	Chinese
GPT 3.5*	9.0 [50.3]	6.7 [34.9]
N-PCFG†	50.8 (50.8)	29.5 (34.7)
C-PCFG [†]	55.2 (52.6)	39.8 (37.3)
TN-PCFG†	57.7 (51.2)	39.2 (39.3)
MLM-IP‡	49.0 (46.4)	- (37.8)
Span Overlap	52.99	48.7

Table 4: SF1 score on the English (PTB) and the Chinese (CTB) test set. The best results are highlighted in bold. †: results from (Yang et al., 2021); ‡: results from (Li and Lu, 2023); -: result not reported. Numbers in parentheses () are our reproduction with the released code and data. Reproduction results for the PCFG-based methods are the average of four independent runs. *: non-bracketed numbers are for all sentences and numbers in square brackets [] are for successfully parsed sentences.

5.2 Comparison with the State-of-the-Art

Table 3 and Table 4 showcase the effectiveness and applicability of the word sequence pattern revealed in the PAS-equivalent sentence set. The two tables compare the span-overlap parser with three PCFG-based parsers (N-PCFG, C-PCFG (Kim et al., 2019), and TN-PCFG (Yang et al., 2021)) and the latest language model-based parser (MLM-IP (Li and Lu, 2023)). We also include a GPT-3.5 parser that outputs binary trees in the bracket format (e.g., "(I (like apples))"). We report two SF1 score is the SF1 score on all sentences in the corpus and the bracketed score is the SF1 score on sentences that the GPT-3.5 parser successfully parsed.

The span-overlap parser outperforms the best baseline parser in eight out of ten languages evaluated, despite it being a simple frequency-based method. Table 4 presents the comparison in English and Chinese. The span-overlap parser outperforms the MLM-IP parser by 3.99 and 10.9 SF1 scores in English and Chinese, respectively. The span-overlap parser outperforms all grammarbased parsers in Chinese by a margin of at least 8.9 SF1 score. In English, the span-overlap parser underperforms the C-PCFG and TN-PCFG parsers when using the reported accuracy but outperforms all grammar-based parsers when using our reproduced accuracy. Table 3 presents the comparison

³Available as a part of the NLTK package.

⁴Available as a part of the egothor project.

in the other eight languages. The span-overlap parser outperforms the MLM-IP parser, the best baseline parser, by 4.32 mean SF1 score. The span-overlap parser performs significantly better or comparable to the MLM-IP parser in all languages except Hebrew. Hebrew is a morphologically rich language for which we have no readily available stemmer to remove morphological features. The rich morphological feature obstructs the word-matching process in the span-overlap method, which leads to an underestimation of the word sequence frequency. Other morphologically rich languages (e.g., Swedish) do not suffer from the lack of stemmer, enjoying a significantly better performance. Overall, the parsing result establishes the span-overlap parser as a simple but competitive multilingual unsupervised constituency parser.

The span-overlap parser obliterates the GPT-3.5 parser in terms of parsing accuracy. The GPT-3.5 parser performs poorly at the corpus level, which agrees with Bai et al. (2023)'s result. The GPT-3.5 parser has the worst accuracy amongst all baseline parsers, due to the large number of sentences that the GPT-3.5 parser failed to parse. In our experiment, the GPT-3.5 parser successfully parses around 10% to 30% of the sentences in the corpus, which explains the large gap between the SF1 score for all sentences and the score for successfully parsed sentences. Most of the successfully parsed sentences are short sentences. The spanoverlap parser outperforms the GPT-3.5 parser in all languages when compared even using the SF1 score for successfully parsed sentences. The comparison is heavily in favor of the GPT-3.5 parser because the SF1 score tends to be higher for short sentences. The comparison suggests that the spanoverlap method recovers non-trivial constituent structures that the GPT-3.5 model cannot recover.

5.3 Participant-denoting Constituents are More Frequent than Event-denoting Constituents

In this section, we analyze the span-overlap score by phrase types. We observed a *multilingual* phenomenon: **participant-denoting constituents tend to have higher span-overlap scores (i.e., more frequent) than event-denoting constituents**. We focus on four participants-related constituents (i.e., Noun Phrases (NP), Prepositional Phrases (PP), Adpositional Phrases (AP), and Quantifier Phrases (QP)) and four event-denoting constituents (i.e., Declarative Clauses (S), Verb Phrases (VP), Inflectional Phrases (IP), and Complementizer Phrases (CP)). We also include data points for *ran-dom* word sequences with the same sequence length statistics as gold constituents (i.e., Each gold constituent has an equal-length random word sequence as its counterpart.).

We begin by observing the span-overlap score for the two constituent types in the English PTB dataset. Figure 3 shows the mean span-overlap score along with the score distribution for NP, PP, QP, S, and VP. The remaining AP, IP, and CP are not annotated in the PTB dataset and, therefore, cannot be shown in the figure. We observe that the three participant-denoting constituents (i.e., NP, PP, and QP) have higher mean scores than the two event-denoting constituents (i.e., S and VP). Interestingly, the mean score for the two event-denoting constituents is similar to that for the random word sequence. The picture becomes increasingly apparent in the score distribution figures. The spanoverlap scores for the participant-denoting constituents concentrate around the maximum value, whereas the scores for the event-denoting constituents concentrate around the minimum value. We can characterize the score concentration with skewness (Russo, 2020). A negative skewness value indicates more constituents with high spanoverlap scores than those with low scores. We conjecture that the participant-denoting constituents are more frequent than the event-denoting constituents in the PAS-equivalent sentence set.

Figure 4 confirms our conjecture, presenting the mean scores and skewness values in ten languages. Starting with English, we have two observations: (1) the participant-denoting constituents tend to have higher mean scores and lower skewness values than the event-denoting constituents for all sequence lengths; A statistics gap is present between the two constituent types in most languages, confirming our conjecture. (2) the random word sequences have mean scores and skewness values similar to the event-denoting constituents for short sequence lengths. The statistics gap between the random sequences and event-denoting constituents gradually enlarges as the sequence length goes longer, indicating a fundamental difference between the random sequences and event-denoting constituents. We can make similar observations in other languages, with some degree of fluctuations. For example, the separation between the two constituent types in Chinese is less pronounced than in other languages. VP in French, an event-denoting

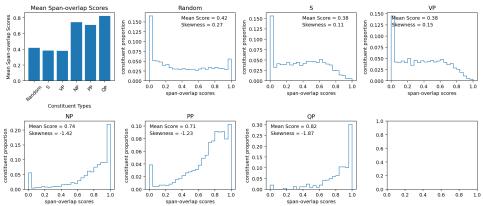


Figure 3: The mean span-overlap scores and their distributions for S, VP, NP, PP, QP, and Random in the PTB development set. The distribution is approximated with histograms.

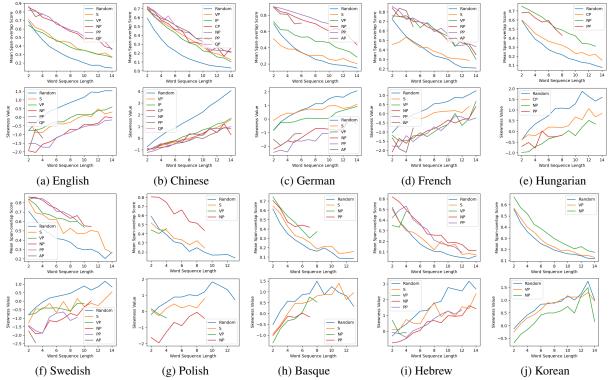


Figure 4: Mean and skewness values of span-overlap scores. The values are measured over development sets and are grouped by their sequence lengths.

constituent, is closer to participant-denoting constituents than to S, another event-denoting constituent. That being said, we can observe a general trend: the participant-denoting constituents have higher span-overlap scores than the event-denoting constituents.

This analysis, on the one hand, indicates the effectiveness of the span-overlap score in separating constituents and non-constituents. On the other hand, the analysis highlights the statistical difference between participant-denoting constituents, event-denoting constituents, and random sequences.

5.4 Span-overlap Score Distinguishes between Constituents and Non-constituents

This experiment provides additional evidence of the discriminative power of the span-overlap score. We compare the span-overlap score with random scores in terms of whether the score can identify the constituent in a set of mutually incompatible word sequences. The random score is uniformly sampled from [0, 1], the same range as the spanoverlap score. We measure the proportion of gold constituents to which the score assigns a higher value than all incompatible non-constituents. We refer to a non-constituent as incompatible with a gold constituent when the two sequences partially overlap (i.e., they cannot co-exist in the same tree).

Figure 5 plots the proportion by word sequence lengths. The span-overlap score distinguishes between constituents and non-constituents, identifying more constituents than the random score for all sequence lengths and in all languages. In languages other than Chinese and Korean, the proportion for the span-overlap score maintains at a high level,

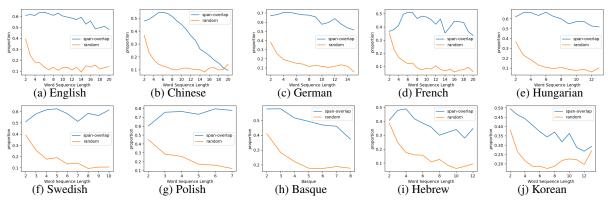


Figure 5: Proportion of gold constitue	

Ablation	English	Chinese	German	French	Hungarian	Swedish	Polish	Basque	Hebrew	Korean
Random	13.33	21.13	24.5	12.45	9.91	14.87	26.83	16.9	18.48	22.59
Right-branching	37.61	29.79	28.14	27.62	11.24	35.55	37.33	13.63	31.37	16.59
GPT-3.5*	7.7 [52.2]	7.3 [37.2]	7.2 [34.19]	4.8 [43.2]	2.6 [29.2]	6.2 [42.6]	11.7 [40.8]	8.6 [28.0]	7.3 [42.3]	2.3 [29.4]
Movement	53.08	44.39	48.55	48.55	34.68	48.63	59.77	42.5	42.59	40.5
Question Conversion	50.95	40.9	42.31	42.78	34.01	45.25	53.29	34.96	38.57	35.09
Tense Conversion	42.93	36.81	33.05	30.53	19.65	37.2	44.4	18.77	35.83	24.22
Clefting	50.21	0	0	0	0	0	0	0	0	0
Passivization	52.15	37.09	39.11	42.65	26.57	41.2	51.47	25.11	39.92	29.06
Language-Specific	0	35.95	43.22	0	29.73	0	50.59	34.29	37.13	36.23
Best Instruction Type	53.08	44.39	48.55	48.55	34.68	48.63	59.77	42.5	42.59	40.5
Full Instructions	53.98	48.53	50.47	49.26	43.48	49.44	60.15	45.43	43.28	50.15

Table 5: SF1 scores for span-overlap models with only one instruction type and with all 4 instruction types. Results are obtained using the development set. - indicates that the instruction is not applicable in the corresponding language. *: bracketed numbers are for all sentences and the non-bracketed numbers are for successfully parsed sentences.

indicating the span-overlap score's effectiveness in identifying constituents. The proportion in Chinese and Korean rapidly decreases so that the proportion is lower (Chinese) or similar to (Korean) the score for the random score. The problem might be related to the sample quality problem that we will discuss in Section 7. Overall, the span-overlap score exhibits a strong discriminative power, although the quality of the PAS-equivalent sentences limits such power.

5.5 Ablation of PAS-Preserving Instructions

Table 5 showcases the benefit of aggregating multiple PAS-preserving instructions. The table compares the span-overlap parser with only one instruction type and with all six instruction types. Even with a single instruction type, the span-overlap parser outperforms the random, right-branching, and GPT-3.5 parsers. This result suggests that the span-overlap method uncovers non-trivial constituent structures. The best parser with a single instruction type is always the one with the movement instruction. The phenomenon suggests a fundamental role of movable constituents in identifying constituent structures. Combining all instruction types sees significant improvements in parsing accuracy. The average performance gap is 3.09% SF1 score between the parser with all instruction types and the best parser with a single instruction type. This result indicates the benefit and necessity of aggregating multiple instructions in generating the

PAS-equivalent sentence set.

6 Conclusion

In this paper, we approached the unsupervised constituency parsing problem by exploiting word sequence patterns in a set of PAS-equivalent sentences. Firstly, we empirically verified a hypothesis: constituents correspond to word sequence patterns in the PAS-equivalent sentence set. We proposed a frequency-based method span-overlap to detect the word sequence pattern. The spanoverlap parser outperformed state-of-the-art parsers in eight out of ten languages evaluated and significantly outperformed a GPT-based parser in all languages. Further analysis confirmed that the spanoverlap parser can separate constituents from nonconstituents. These results verify the effectiveness and applicability of the word sequence pattern to unsupervised parsing, representing a significant advancement in unsupervised parsing technology. Additionally, our study uncovers a multilingual phenomenon: participant-denoting constituents are more frequent than event-denoting constituents. The phenomenon indicates a statistical difference between the two constituent types, laying the foundation for future labeled unsupervised parsing research. Finally, our ablation analysis shows a significant improvement by aggregating multiple PASpreserving transformations, indicating the necessity of the aggregation in comprehensively exposing the constituent structure.

7 Limitations

The span-overlap method employs a diverse but non-exhaustive set of instructions to generate PASequivalent sentences. We did not cover some PASpreserving transformations that are unique to some languages. For example, Korean and Chinese have a null subject transformation that can remove the subject from sentences. The span-overlap method may miss the word sequence pattern that those transformations cover. However, the objective of this paper is to demonstrate the utility of the word sequence pattern and verify that constituents correspond to word sequence patterns. We will leave the incorporation of more complex language-specific transformations to future works.

Additionally, the span-overlap method faces challenges with sample quality, particularly in non-English languages. Previous research (Rosól et al., 2023; Seghier, 2023) has pointed out that the GPT-3.5 model performs significantly better in English than in other languages. Similarly, we observed that English samples are of better quality than Chinese samples. We refer the readers to Appendix A.3 for more details. We also observed that using GPT-4 instead of GPT-3.5 can significantly improve the parsing accuracy in a preliminary experiment. These results suggest that the sample quality currently limits the span-overlap parser. That being said, the span-overlap parser's performance indicates the utility of the word sequence frequency estimated with low-quality samples. We expect the sample quality issue to be mitigated in the future with the rapid development of LLM technologies.

References

- Xuefeng Bai, Jialong Wu, Yulong Chen, Zhongqing Wang, and Yue Zhang. 2023. Constituency parsing using llms. *CoRR*, abs/2310.19462.
- Satanjeev Banerjee and Alon Lavie. 2005. METEOR: An automatic metric for MT evaluation with improved correlation with human judgments. In Proceedings of the ACL Workshop on Intrinsic and Extrinsic Evaluation Measures for Machine Translation and/or Summarization, pages 65–72, Ann Arbor, Michigan. Association for Computational Linguistics.
- Steven Cao, Nikita Kitaev, and Dan Klein. 2020. Unsupervised parsing via constituency tests. In Proceedings of the 2020 Conference on Empirical Methods in Natural Language Processing (EMNLP), pages

4798–4808, Online. Association for Computational Linguistics.

- Andrew Carnie. 2007. Syntax: A Generative Introduction. Blackwell, Malden, MA.
- Yew Ken Chia, Pengfei Hong, Lidong Bing, and Soujanya Poria. 2023. INSTRUCTEVAL: towards holistic evaluation of instruction-tuned large language models. *CoRR*, abs/2306.04757.
- A. Cohen, J. Heller, and A. Viterbi. 1971. A new coding technique for asynchronous multiple access communication. *IEEE Transactions on Communication Technology*, 19(5):849–855.
- Arantza Díaz de Ilarraza Sánchez, Enrique Fernández-Terrones, Izaskun Aldezabal, and María Jesús Aranzabe. 2008. From dependencies to constituents in the reference corpus for the processing of basque (EPEC). *Proces. del Leng. Natural*, 41.
- C.m. Downey, Fei Xia, Gina-Anne Levow, and Shane Steinert-Threlkeld. 2022. A masked segmental language model for unsupervised natural language segmentation. In *Proceedings of the 19th SIGMOR-PHON Workshop on Computational Research in Phonetics, Phonology, and Morphology*, pages 39–50, Seattle, Washington. Association for Computational Linguistics.
- Ralph W. Fasold and Jeff Connor-Linton. 2014. *An Introduction to Language and Linguistics*, 2 edition. Cambridge University Press.
- Richard Futrell, Ethan Wilcox, Takashi Morita, Peng Qian, Miguel Ballesteros, and Roger Levy. 2019. Neural language models as psycholinguistic subjects: Representations of syntactic state. In Proceedings of the 2019 Conference of the North American Chapter of the Association for Computational Linguistics: Human Language Technologies, Volume 1 (Long and Short Papers), pages 32–42, Minneapolis, Minnesota. Association for Computational Linguistics.
- Jennifer Hu, Jon Gauthier, Peng Qian, Ethan Wilcox, and Roger Levy. 2020. A systematic assessment of syntactic generalization in neural language models. In *Proceedings of the 58th Annual Meeting of the Association for Computational Linguistics*, pages 1725–1744, Online. Association for Computational Linguistics.
- Jie Huang and Kevin Chen-Chuan Chang. 2023. Towards reasoning in large language models: A survey. In *Findings of the Association for Computational Linguistics: ACL 2023*, pages 1049–1065, Toronto, Canada. Association for Computational Linguistics.
- Yoon Kim, Chris Dyer, and Alexander Rush. 2019. Compound probabilistic context-free grammars for grammar induction. In *Proceedings of the 57th Annual Meeting of the Association for Computational Linguistics*, pages 2369–2385, Florence, Italy. Association for Computational Linguistics.

- Dan Klein and Christopher D. Manning. 2002. A generative constituent-context model for improved grammar induction. In *Proceedings of the 40th Annual Meeting of the Association for Computational Linguistics*, pages 128–135, Philadelphia, Pennsylvania, USA. Association for Computational Linguistics.
- Jiaxi Li and Wei Lu. 2023. Contextual distortion reveals constituency: Masked language models are implicit parsers. In *Proceedings of the 61st Annual Meeting of the Association for Computational Linguistics* (Volume 1: Long Papers), pages 5208–5222, Toronto, Canada. Association for Computational Linguistics.
- Alisa Liu, Swabha Swayamdipta, Noah A. Smith, and Yejin Choi. 2022. WANLI: Worker and AI collaboration for natural language inference dataset creation. In *Findings of the Association for Computational Linguistics: EMNLP 2022*, pages 6826–6847, Abu Dhabi, United Arab Emirates. Association for Computational Linguistics.
- Hongyin Luo, Lan Jiang, Yonatan Belinkov, and James Glass. 2019. Improving neural language models by segmenting, attending, and predicting the future. In *Proceedings of the 57th Annual Meeting of the Association for Computational Linguistics*, pages 1483– 1493, Florence, Italy. Association for Computational Linguistics.
- Marcus, Mitchell P., Santorini, Beatrice, Mary Ann Marcinkiewicz, and Taylor, Ann. 1999. Treebank-3. Linguistic Data Consortium.
- Martha Palmer, Daniel Gildea, and Paul Kingsbury. 2005. The Proposition Bank: An annotated corpus of semantic roles. *Computational Linguistics*, 31(1):71–106.
- Palmer, Martha, Chiou, Fu-Dong, Xue, Nianwen, and Lee, Tsan-Kuang. 2005. Chinese treebank 5.0. Linguistic Data Consortium.
- Kishore Papineni, Salim Roukos, Todd Ward, and Wei-Jing Zhu. 2002. Bleu: a method for automatic evaluation of machine translation. In *Proceedings of the* 40th Annual Meeting of the Association for Computational Linguistics, pages 311–318, Philadelphia, Pennsylvania, USA. Association for Computational Linguistics.
- Ethan Perez, Sam Ringer, Kamile Lukosiute, Karina Nguyen, Edwin Chen, Scott Heiner, Craig Pettit, Catherine Olsson, Sandipan Kundu, Saurav Kadavath, Andy Jones, Anna Chen, Benjamin Mann, Brian Israel, Bryan Seethor, Cameron McKinnon, Christopher Olah, Da Yan, Daniela Amodei, Dario Amodei, Dawn Drain, Dustin Li, Eli Tran-Johnson, Guro Khundadze, Jackson Kernion, James Landis, Jamie Kerr, Jared Mueller, Jeeyoon Hyun, Joshua Landau, Kamal Ndousse, Landon Goldberg, Liane Lovitt, Martin Lucas, Michael Sellitto, Miranda Zhang, Neerav Kingsland, Nelson Elhage, Nicholas Joseph, Noemi Mercado, Nova DasSarma, Oliver

Rausch, Robin Larson, Sam McCandlish, Scott Johnston, Shauna Kravec, Sheer El Showk, Tamera Lanham, Timothy Telleen-Lawton, Tom Brown, Tom Henighan, Tristan Hume, Yuntao Bai, Zac Hatfield-Dodds, Jack Clark, Samuel R. Bowman, Amanda Askell, Roger Grosse, Danny Hernandez, Deep Ganguli, Evan Hubinger, Nicholas Schiefer, and Jared Kaplan. 2023. Discovering language model behaviors with model-written evaluations. In *Findings of the Association for Computational Linguistics: ACL* 2023, pages 13387–13434, Toronto, Canada. Association for Computational Linguistics.

- Maciej Rosól, Jakub S. Gąsior, Jonasz Łaba, Kacper Korzeniewski, and Marcel Młyńczak. 2023. Evaluation of the performance of gpt-3.5 and gpt-4 on the polish medical final examination. *Scientific Reports*, 13.
- Riccardo Russo. 2020. Statistics for the Behavioural Sciences: An Introduction to Frequentist and Bayesian Approaches. Routledge.
- Djamé Seddah, Reut Tsarfaty, Sandra Kübler, Marie Candito, Jinho D. Choi, Richárd Farkas, Jennifer Foster, Iakes Goenaga, Koldo Gojenola Galletebeitia, Yoav Goldberg, Spence Green, Nizar Habash, Marco Kuhlmann, Wolfgang Maier, Joakim Nivre, Adam Przepiórkowski, Ryan Roth, Wolfgang Seeker, Yannick Versley, Veronika Vincze, Marcin Woliński, Alina Wróblewska, and Eric Villemonte de la Clergerie. 2013. Overview of the SPMRL 2013 shared task: A cross-framework evaluation of parsing morphologically rich languages. In Proceedings of the Fourth Workshop on Statistical Parsing of Morphologically-Rich Languages, pages 146–182, Seattle, Washington, USA. Association for Computational Linguistics.
- Mohamed L. Seghier. 2023. Chatgpt: not all languages are equal. *Nature*, 615:216.
- Yikang Shen, Zhouhan Lin, Chin-Wei Huang, and Aaron C. Courville. 2018. Neural language modeling by jointly learning syntax and lexicon. In 6th International Conference on Learning Representations, ICLR 2018, Vancouver, BC, Canada, April 30 -May 3, 2018, Conference Track Proceedings. Open-Review.net.
- Marcin Woliński, Elżbieta Hajnicz, and Tomasz Bartosiak. 2018. A new version of the składnica treebank of Polish harmonised with the walenty valency dictionary. In *Proceedings of the Eleventh International Conference on Language Resources and Evaluation* (*LREC 2018*), Miyazaki, Japan. European Language Resources Association (ELRA).
- Zhiyong Wu, Yun Chen, Ben Kao, and Qun Liu. 2020. Perturbed masking: Parameter-free probing for analyzing and interpreting BERT. In *Proceedings of the* 58th Annual Meeting of the Association for Computational Linguistics, pages 4166–4176, Online. Association for Computational Linguistics.

- Linyi Yang, Yaoxian Song, Xuan Ren, Chenyang Lyu, Yidong Wang, Jingming Zhuo, Lingqiao Liu, Jindong Wang, Jennifer Foster, and Yue Zhang. 2023. Out-of-distribution generalization in natural language processing: Past, present, and future. In *Proceedings* of the 2023 Conference on Empirical Methods in Natural Language Processing, pages 4533–4559, Singapore. Association for Computational Linguistics.
- Songlin Yang, Yanpeng Zhao, and Kewei Tu. 2021. PCFGs can do better: Inducing probabilistic contextfree grammars with many symbols. In *Proceedings* of the 2021 Conference of the North American Chapter of the Association for Computational Linguistics: Human Language Technologies, pages 1487–1498, Online. Association for Computational Linguistics.
- Yanpeng Zhao and Ivan Titov. 2020. Visually grounded compound PCFGs. In *Proceedings of the 2020 Conference on Empirical Methods in Natural Language Processing (EMNLP)*, pages 4369–4379, Online. Association for Computational Linguistics.
- Jeffrey Zhou, Tianjian Lu, Swaroop Mishra, Siddhartha Brahma, Sujoy Basu, Yi Luan, Denny Zhou, and Le Hou. 2023. Instruction-following evaluation for large language models. *CoRR*, abs/2311.07911.

A Appendix

A.1 Span-overlap Scoring with Fuzzy Matching

The application of exact matching (i.e., the span needs to be a substring in PAS-equivalent sentences) requires further discussions. In a preliminary experiment, we found that variants utilizing fuzzy matching significantly underperform the variants utilizing exact matching. We experimented with two fuzzy matching variants, one based on the BLEU score (Papineni et al., 2002) and the other based on the METEOR score (Banerjee and Lavie, 2005). The two fuzzy matching scores allow the matching between two textually different word sequences that share the same meaning. For example, "give John a book" and "give a book to John".

$$score(w, i, j) := \frac{\sum_{\hat{w} \in s} \max_{p} f(w_{i:j}, \hat{w}_{p:p+j-i})}{|s|}$$
(3)

To introduce the fuzzy matching variants, we generalize Equation 2 as Equation 3. When the scoring function f is an indicator function, Equation 3 is the span-overlap score we introduced in the main text. In the BLEU or the METEOR scorebased variants, we employ the BLEU score or the

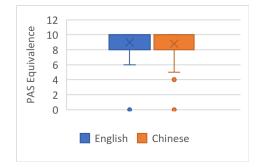


Figure 6: PAS-equivalence scores in English and Chinese

METEOR score for f, respectively. Table 7 compares the parsing accuracy of the two fuzzy matching variants against the exact matching variant on a 10-word subset of the development set of the PTB and the SPMRL German dataset. The 10word subset contains sentences of length ≤ 10 , as per previous research (Klein and Manning, 2002). The fuzzy matching variants fall behind the exact matching variant in parsing accuracy by a large margin. Upon further investigation, we found the fuzzy matching scores not only match "give John a book" with "give a book to John", but also match "give John a book" with "give John a book in". The former is a desirable match, but the latter is not. We believe that the exact matching is what empowers the span-overlap model as a strong and multilingually applicable unsupervised parsing model.

A.2 PAS-preserving Instructions

Table 6 shows the specific instruction we used in our experiment. To generate samples for non-English languages, we append an additional directive, "The generated sentences must be in <language>.", to the above instructions.

A.3 Examining Sample Qualities

We manually examined 100 random pairs of (target sentence, generated PAS-equivalent sentence) in English and Chinese. We rate each pair in the range of 0-10 by the PAS equivalence between the target sentence and the generated sentence. We rate 10 if the two sentences have the same PAS, 5 if half of the information from the target sentence is missing in the generated sentence, and 0 if the two sentences are completely irrelevant. We present some rating examples in Table 8.

We can make two observations from Figure 6: (1) Most generated sentences have a PAS that is reasonably similar to the PAS of the original sen-

	Prompts
	Generate diverse sentences by performing the topicalization transformation to the below sentence.
Movement	Generate diverse sentences by performing the preposing transformation to the below sentence.
Wovement	Generate diverse sentences by performing the postposing transformation to the below sentence.
	Generate diverse sentences by performing the extraposition transformation to the below sentence.
Question Conversion	Generate diverse sentences by converting the below sentence to a yes-no question.
Question Conversion	Generate diverse sentences by converting the below sentence to a wh-question.
Tense Changing	Generate diverse sentences by converting the below sentence to other tenses.
Passivization	Generate diverse sentences by passivizing the below sentence.
Clefting	Generate diverse sentences by converting the below sentence to a cleft sentence.
	Generate diverse sentences by performing the scrambling transformation to the below sentence.
Question Conversion	Generate diverse sentences by performing heavy NP shift.
	Generate diverse sentences by converting the below sentence into ones with ba-construction.

Table 6: Instructions used in generating PAS-equivalent sentences.

	METEOR	BLEU	EM
PTB-DEV-10	59.7	62.9	66.6
SPMRL-DE-DEV-10	63.7	64.4	67.9

Table 7: Sentence-F1 score on the 10-word subset of the PTB and SPMRL German development set.

tence; (2) English samples tend to have higher PASequivalence scores than Chinese samples. These observations, on the one hand, confirm the plausibility of generating PAS-equivalent sentences with the GPT-3.5 model. On the other hand, the observations indicate a limiting factor for the span-overlap method: the sample quality.

A.4 Applying PAS-equivalent Sentences to Grammar Induction

This section provides further evidence for the utility of the word sequence pattern in PAS-equivalent sentence sets. Table 9 compare three PCFG variants (N-PCFG, C-PCFG, and TN-PCFG) trained with two types of data, one using the English PTB training set only (w/o PAS) and the other using the PTB training set and the generated PASequivalent sentence set (w/ PAS). Incorporating the PAS-equivalent sentence set results in a significant improvement for the N-PCFG and TN-PCFG models. The margins between the w/o PAS and w/ PAS models are 8.5 and 6 mean SF1 scores for N-PCFG and TN-PCFG, respectively. The PASequivalent sentence set also results in a 0.75 mean SF1 improvement for the C-PCFG model. The result shows that the word sequence pattern is useful for identifying constituents. The word sequence pattern can be used by both our proposed spanoverlap method and grammar-based methods.

Original Sentence	Generated Sentence	Rating
	The child, lost in the park, found solace in a world filled with	
Idle Thought	color and wonder.	0
BANKERS ACCEPTANCES : 8.40 % 30 days ; 8.35 % 60 days ;	Among the options are bankers acceptances at 8.02% for 180 days,	
8.27 % 90 days ; 8.20 % 120 days ; 8.15 % 150 days ; 8.02 % 180 days .	catering to different investment durations.	6
They did n't panic during the first round of selling this morning .	They had not panicked during the first round of selling this morning.	10

Table 8: Examples of PAS-equivalence rating

	w/o PAS	w/ PAS
N-PCFG	48.5±1.73	57±2.94
C-PCFG	52.25±2.63	53±3.16
TN-PCFG	45.5±2.88	51.5±5.97

Table 9: SF1 comparison between PCFG models trained with the PTB training set only (w/o PAS) and the models trained with the PTB training set and the PAS-equivalent sentence set (w/ PAS).