# **Closed-Loop Open-Vocabulary Mobile Manipulation with GPT-4V**

Peiyuan Zhi<sup>1,\*</sup>, Zhiyuan Zhang<sup>1,2,\*</sup>, Muzhi Han<sup>3</sup>, Zeyu Zhang<sup>1</sup>, Zhitian Li<sup>1</sup>,

Ziyuan Jiao<sup>1</sup>, Baoxiong Jia<sup>1</sup>, Siyuan Huang <sup>1,†</sup>

https://come-robot.github.io

Abstract-Autonomous robot navigation and manipulation in open environments require reasoning and replanning with closed-loop feedback. We present COME-robot, the first closedloop framework utilizing the GPT-4V vision-language foundation model for open-ended reasoning and adaptive planning in real-world scenarios. We meticulously construct a library of action primitives for robot exploration, navigation, and manipulation, serving as callable execution modules for GPT-4V in task planning. On top of these modules, GPT-4V serves as the brain that can accomplish multimodal reasoning, generate action policy with code, verify the task progress, and provide feedback for replanning. Such design enables COME-robot to (i) actively perceive the environments, (ii) perform situated reasoning, and (iii) recover from failures. Through comprehensive experiments involving 8 challenging real-world tabletop and manipulation tasks, COME-robot demonstrates a significant improvement in task success rate ( $\sim 25\%$ ) compared to stateof-the-art baseline methods. We further conduct comprehensive analyses to elucidate how COME-robot's design facilitates failure recovery, free-form instruction following, and longhorizon task planning.

## I. INTRODUCTION

Developing autonomous robots capable of navigating and manipulating objects in unknown, real-world environments remains a long-standing challenge [1-4]. To effectively operate in long-horizon tasks, robotic systems must meet several critical requirements: (i) the ability to actively gather multimodal environment feedback using on-board sensors, (ii) the capability to robustly execute primitive actions such as exploration, navigation, and object manipulation, and (iii) the capacity for reasoning to interpret feedback from both environment perception and action execution, and adjust action plans accordingly. Such a closed-loop system plays a vital role in enabling robots to address issues of partial observability and recover from perception and execution failures inherent in complex, unstructured real-world environments. In the literature, traditional closed-loop replanning frameworks [5,6] typically depend on predefined symbolic logic for reasoning and replanning. These frameworks rely on specialized perception models to process raw observations (e.g., images or point clouds) into a form suitable for symbolic reasoning. Consequently, they encounter difficulties when confronted with open-ended, real-world scenarios that demand adaptation to unforeseen circumstances.

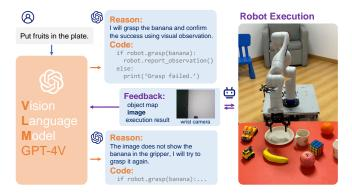


Fig. 1: A brief overview of COME-robot's workflow. Given a task instruction, COME-robot employs GPT-4V for reasoning and generates a code-based plan. Through feedback obtained from the robot's execution and interaction with the environment, it iteratively updates the subsequent plan or recovers from failures, ultimately accomplishing the given task.

Recent advances in large foundation models offer promising avenues for augmenting robot intelligence [7]. Large language models (LLMs) have demonstrated remarkable abilities to elucidate failures, propose corrections, and devise new plans based on textual environmental feedback [8-10]. Moreover, they can generate computer programs (*i.e.*, code) with modularized perception and execution API function calls to interface robots' task execution [11, 12]. Visionlanguage models (VLMs) further extend these capabilities by enabling open-vocabulary (*i.e.*, free-form instructions or descriptions of scenes and objects) understanding of raw visual observations from robot sensors [13, 14]. Previous works have successfully applied LLMs and VLMs in robot manipulation tasks within tabletop settings, guided by freeform natural language instructions [15, 16]. However, the applicability of this approach to more complex mobile manipulation setups, which entail exploration and navigation beyond fixed-arm manipulation, remains largely unexplored.

In this work, we address the challenge of Open-Vocabulary Mobile Manipulation (OVMM) [17], which features multistep mobile manipulation guided by free-form natural language instructions in open environments with only on-board sensing capabilities. Existing OVMM systems, such as OKrobot [4], rely on open-loop integration of cutting-edge perception and robotic modules, which often struggle to adapt to unexpected scenarios or execution failures. To address this limitation, we propose COME-robot (Closed-loop Open-vocabulary MobilE Manipulation), the first closedloop framework that integrates GPT-4V [18], a state-of-theart VLM, with a library of robust robotic primitive actions

<sup>\*</sup> Peiyuan Zhi and Zhiyuan Zhang contributed equally to this work.

<sup>&</sup>lt;sup>†</sup> Correspondin g author. Emails: syhuang@bigai.ai

<sup>&</sup>lt;sup>1</sup> State Key Laboratory of General Artificial Intelligence, Beijing Institute for General Artificial Intelligence (BIGAI). <sup>2</sup> Department of Automation, Tsinghua University. <sup>3</sup> University of California, Los Angeles.

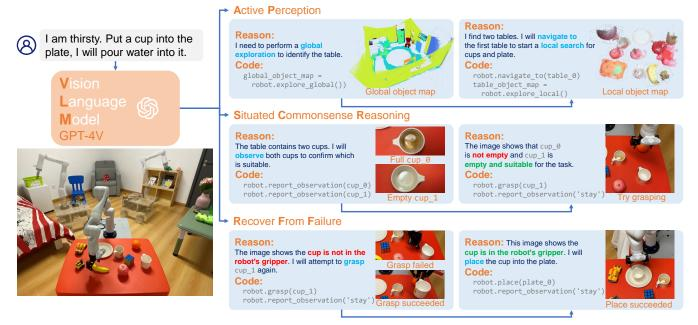


Fig. 2: The unique properties of COME-robot: Active Perception, Situated Commonsense Reasoning, and Recover from Failure. Actions to be executed as reasoned by GPT-4V are highlighted in blue, identified failures are highlighted in red, and outcomes verified after observation or recovery are highlighted in green.

for real-robot OVMM. The closed-loop capability of COMErobot hinges on two pivotal designs: (i) Actions as APIs, where we implement the primitive actions of the robot as Python API functions, yielding multi-modal feedback such as observed images and reconstructed object maps upon execution. (ii) GPT-4V as brain, where we exploit the advanced multi-modal reasoning capabilities of GPT-4V to interpret language instructions, environment perceptions, and execution feedback, to generate Python code to command the robot by invoking action API functions. The overall workflow of COME-robot is shown in Fig. 1. Taking a language task specification from a human user, COME-robot operates by (i) querying GPT-4V for reasoning and code generation that reflects the robots' plan, (ii) executing the code on the real robot to obtain feedback, which is provided to GPT-4V in the next query. This iterative process continues until the specified goal is achieved or until the program is manually terminated due to severe failures.

We conduct comprehensive real-robot experiments in a real-world bedroom to evaluate the effectiveness of COMErobot. We design a suite of 8 challenging OVMM tasks, with half of which entail manipulation around a table, while the other half further poses the challenge of navigating in the environment. We show with quantitative results that COME-robot significantly outperforms a powerful LLMbased baseline robot system [11] in all tasks. We further conduct detailed case studies for experiments encountering various types of failures to provide a holistic view of COMErobot's ability to recover from failures. Our observations highlight that the closed-loop mechanism enables unique properties of COME-robot, as also shown in Fig. 2 to (i) actively perceive the environment with GPT-4V calling the perception APIs; (ii) perform situated commonsense reasoning, where GPT-4V interprets ambiguous instructions

by grounding them in observed situations using its extensive commonsense knowledge; and (iii) recover from failures, where GPT-4V utilizes environment and execution feedback to detect, reason and rectify execution errors, ensuring robust robot manipulation performance.

In summary, the contribution of this paper is three-fold:

- We present COME-robot, the first closed-loop OVMM framework that leverages GPT-4V for open-ended reasoning and replanning in real-world environments.
- We devise an comprehensive library of action primitives for robot exploration, navigation, and manipulation, all implemented as Python API functions to provide multimodal feedback for closed-loop OVMM.
- 3) We conduct comprehensive experiments on a real robot, showcasing state-of-the-art quantitative results alongside illustrative qualitative examples. Additionally, we offer extensive discussions on emergent robot behaviors, such as failure recovery, exhibited by COME-robot.

## II. RELATED WORK

**Mobile manipulation** has long posed challenges in robotics research [19], requiring the integration of both mobile base navigation and robot arm manipulation. Such an integration introduces new complexities. First, navigating in an extended workspace demands a sophisticated understanding of large-scale scenes for task execution, achieved through active, task-driven exploration and mapping from partial observations. Prior work has explored frontier-based [20] and data-driven [21, 22] methods for scene exploration and object navigation. Efforts have also been made to build hierarchical scene representations [23–26] (*e.g.*, 3D scene graphs) for multi-resolution scene understanding. Second, many mobile manipulation tasks inherently involve planning long sequences of navigation and manipulation actions. Such

a problem is addressed through hierarchical planning methods like task and motion planning [27, 28] or hierarchical reinforcement learning [29, 30]. In this work, we address these challenges by developing a library of robust primitive actions for exploration, navigation, and pick-and-place, all following state-of-the-art practices.

Online replanning with closed-loop feedback is essential for long-term autonomous robot operation in the real world [31]. Traditional robot replanning methods have focused on real-time collision-free motion planning in dynamic and uncertain environments [32, 33]. In the context of long-horizon task and motion planning (TAMP), replanning has also been studied to recover from failure and handle partial observation [5,6]. However, these methods rely on hand-crafted modules and are less applicable to complex real-world settings. Recently, pre-trained foundation models [7] have significantly enhanced robots' abilities to understand raw observations (e.g., texts and images) and perform high-level reasoning and planning. Large Language Models (LLMs) have been particularly useful for reasoning and replanning based on textualized environment feedback [8-10, 34-36]. Vision Language Models (VLMs) [14] further integrate visual understanding into the reasoning and planning loop [15, 16, 37]. Specifically, VILA [15] and REPLAN [16] leverage GPT-4V [18] to perform robot reasoning and closedloop replanning directly on raw visual observations. In line with these works, we utilize GPT-4V for closed-loop reasoning and planning in mobile manipulation tasks that involve exploration, navigation, and manipulation.

Capabilities beyond reasoning and planning are enabled by LLMs and VLMs in robot agents. LLMs can generate computer programs to obtain observations and execute tasks by querying perception and action APIs [11, 12, 35]. Among them, Code-as-Policies [11] presents a signature approach that commands a robot with LLM-generated Python code. On the other hand, VLMs endow robots with open-vocabulary visual understanding, allowing them to interpret and respond to free-form human language instructions. HomeRobot [17] introduces the first benchmark for OVMM, where a mobile manipulator performs pick-and-place tasks with openvocabulary language instructions. OK-Robot [4] proposes a baseline system integrating state-of-the-art VLMs and robotic modules for the OVMM benchmark. In this work, we present COME-robot, which addresses OVMM tasks in a closed-loop manner by leveraging GPT-4V to iteratively generate code that invokes a library of primitive action APIs.

## III. METHOD

In this section, we introduce COME-robot that tackles the challenging OVMM task. The OVMM takes an openvocabulary language instruction from a human user as input, which specifies a mobile manipulation task, *e.g.*, "place all fruits on the plate". The robot is tasked to execute a sequence of exploration, navigation, and manipulation actions to achieve the task goal, given no prior knowledge of the environment. The COME-robot features implementing robot primitive actions as Python APIs, and using GPT-4V as the brain to perform reasoning and generate code to command the robot. We elaborate on our design of the action APIs in Sec. III-A, describe our prompt engineering to utilize GPT-4V for reasoning and replanning in Sec. III-B, and present the implementation details of API functions in Sec. III-C.

## A. Primitive Actions as APIs

We identify a library of primitive actions necessary for COME-robot to solve the OVMM task in the closed loop. We categorize them into two types of APIs and detail our design choice in the following. The full list of API functions can be found in Tab. I.

**Perception APIs:** Given the unknown and uncertain environment, COME-robot requires low-level primitives to explore the environment and draw visual observations for closed-loop operation. Specifically, robot navigation necessitates constructing a global object map of large furnitures (e.g., tables and beds). On the other hand, a local object map with finer granularity (*e.g.*, small objects on a tabletop) is required for manipulation. We design perception APIs explore\_global and explore\_local for constructing the global and local object map, respectively. To provide GPT-4V with visual feedback, we introduce an additional API report observation that captures a 2D image using the robot's wrist camera. This API function is vital for checking the progress and outcome of action execution and enabling open-ended scene understanding using GPT-4V.

**Execution APIs:** OVMM tasks require COME-robot to navigate and manipulate with respect to target locations or specific objects in the environment. For navigation, we define an API navigate that drives the robot to approach an object that appears in the global object map. In terms of manipulation, we design a grasp API that commands the robot to grasp an object based on observed object point cloud, and a place API that allows the robot to place the object in hand on a receptacle or at a certain location.

# B. Closed-loop Reasoning and Replanning with GPT-4V

Central to COME-robot's ability lies closed-loop reasoning and replanning with GPT-4V. Our intention is to have GT4-V to interpret feedback from primitive action APIs, and devise strategies and decisions with commonsense reasoning. To unleash the power of GPT-4V in reasoning, making highlevel plans, and generating codes, we design the system prompt incorporating the following aspects to elicit desired behaviors in real-robot planning:

- Role: A high-level description of the robot's role.
- *Feedback Handling*: Feedback handling guidelines for user queries and primitive action functions outputs.
- *Robot Setup*: Details about the robot's hardware capabilities, such as its arm, mobile base, and sensor suite.
- APIs: Detailed documentation of primitive action APIs.
- *Response Guidelines*: Instructions on Chain-of-Thought [38] reasoning and JSON format specifications.
- Tips: Useful tips for producing robust robot behaviors.

We provide a system prompt snapshot in Fig. 3. The system prompt and user query are fed into GPT-4V, which

Function	Input	Return Type	Description
explore_local	N/A	ObjectMap	Explores the local area in front and identifies objects. Return an object map containing the objects.
explore_global	N/A	ObjectMap	The robot moves around and constructs a global, room-level map of the environment for navigation planning. Return an object map.
report_observation	SceneObject   string	2D Image	Takes a photograph and returns it. If given a SceneObject instance, the photo is captured from a close-up position targeting the specified object. If given a string, "rest" leads the robot to capture the image from its resting pose, and "stay" leads it to take the picture at its current state.
navigate	SceneObject	Boolean	Moves the robot to a specified object and facing towards it. Return success/failure.
grasp	SceneObject	Boolean	Executes an attempt to grasp the specified object. Return success/failure.
place	SceneObject   location	Boolean	Places a grasped object at a specified location, or near an object. Return success/failure.

TABLE I: Primitive action APIs for COME-robot's interaction with the environment. All returned values serve as feedback.

**Task**: You operate as a brain for a robot that is specialized in planning within a novel scene. You will first receive a request from a user, then you use available APIs of the robot to perceive the environment, plan actions, execute actions and get feedback. You will change your plans if necessary.

#### Feedback handling:

Each step, the Python code generated by you will be executed on the robot, with the outputs returned back to you, including those from print and raised exceptions.

## Robot setup:

The robot has a movable base and... [details about robot hardware setup] Documentation:

*class* **Robot**, a robot that can move around and interact with the environment. Methods:

- explore global(self, )->ObjectMap:... [details]
- [more methods]
- class ObjectMap, an object map that contains some objects. Methods:
- \_\_getitem\_\_(self, key:str)->SceneObject:... [details and an example]
- [SceneObject documentation]

Response guidelines: You should always think step by step, first give some high-level thoughts and reason what to do next, then generate the concrete Python code. You should always response in JSON format, with a "reason" field and a "code" field. [more details about JSON format and an example]

Tips:

- You can use the robot's vision system to verify the grasping and placing results.
- Only navigate when necessary. If already positioned suitably, navigation is not needed.
- Perform tasks in a step-by-step manner, verifying each step before continuing to the next.
- [some more tips...]

## Fig. 3: A snapshot of COME-robot's system prompt.

generates Python code executed by the robot. Feedback from API execution is then relayed back to GPT-4V, informing its future reasoning and planning processes.

#### C. Implementation Details

**Real-robot Setup.** We use a mobile manipulator that comprises four major components: (i) A four-wheeled differential drive mobile base equipped with an RGB-D camera, a Lidar and an IMU unit; (ii) A 7-DoF Kinova Gen3 robot arm with a Robotiq parallel gripper and a RGB-D camera on its wrist; (iii) An onboard PC that directly interfaces the sensors and controls the robot, and communicates with a desktop server to send sensor observations and receive commands; and (iii) A remote desktop server that runs GPT-4V and other heavy perception modules. We use the ROS [39] framework for communication between the robot and computers.

**Global Exploration and Navigation.** We use the RTAB-Map [40] package to fuse IMU odometry, Lidar data, and RGB-D streams for localization. For the explore\_global API, we follow [22] to incrementally build a 2D obstacle map from RGB-D streams and adopt a frontier-based strategy to propose the next target location to visit. Then we employ a Fast Marching Method (FMM)based path planner [41] to navigate the mobile base to the given target location. As the robot explores the environment, we use Grounded SAM [42] to detect and segment objects on RGB images, and obtain per-frame object point clouds by cropping depth images with object masks. The per-frame results are then fused into a global object map following ConceptGraphs [24], which maintains the category, instance id and point cloud of objects. Note that we only keep large furniture objects in the global object map. For the navigate API for object navigation, we first calculate a target pose that faces the target object and within a short distance, and then navigate the robot to the target pose leveraging the same path planner as in global exploration.

Local Exploration and Manipulation. For the explore\_local API that explores a local region for manipulation, RGB-D images are captured from the robot arm's wrist camera to construct a local object map. Specifically, we select three camera poses based on manual-defined heuristics to ensure comprehensive coverage of objects in observations within the robot arm's workspace. Then we construct the local object map similar to explore\_global. For API grasp, we retrieve the target object's point cloud from the local object map and generate 6-DoF grasp poses using Contact-GraspNet [43]. After filtering to retain up to 20 high-confidence candidates, ideally favoring top-down grasps, we use the RRT [44]based motion planner from MoveIt [45] to calculate a collision-free trajectory for the robot arm to reach these poses, treating other object point clouds as obstacles. The grasping process repeats for all candidate poses until a complete grasp action (i.e., move to the grasp pose and close the gripper) is planned and executed, starting with the highest-confidence candidate. If no reachable grasp pose is found, the API call returns "False". For the place API, we similarly plan collision-free trajectories to position the gripper 15cm above the target, then execute the trajectory and release the gripper to place the object. The API function returns "False" if no feasible trajectory exists.

#### IV. EXPERIMENT

This section provides details on experiment task settings and the implementation details of baseline methods. We demonstrate the effectiveness of our system through thorough comparisons with baseline methods and highlight the significance of our design by systematically analyzing execution trials of COME-robot on these tasks.

## A. Experimental Setup

a) Baseline: We consider a recent method, Code as Policies (CaP) [11] as our baseline. CaP leverages LLM to generate code to command robots in complex tasks. As the original CaP method assumes a fully-observable tabletop environment, we augment CaP with our designed exploration and navigation API functions to build a strong baseline for comparison, referred as CaP\*.

**b) Task Design:** We meticulously design 8 challenging tasks with various horizons in a real-world room to evaluate COME-robot's capability for OVMM. The room contains diverse furniture, including several tables, a bed, a sofa, and various objects. We mainly consider two experimental settings, the tabletop (4 tasks) and the mobile manipulation (4 tasks). We design tasks that aim to verify different capabilities of the COME-robot framework. Specifically, the tabletop tasks are:

- A1 PLACE FRUIT: The table is initialized with several fruits, a plate, and other items. The task is to put fruits onto the plate with clear instructions to test the robots' *basic execution and instruction-following* ability.
- A2 FRUIT AMONG CUPS: The table is initialized with a fruit, several cups, and other items. The task is to place a fruit in the middle of all cups with instructions like "Put the fruit in the middle of the cups". This tests robots' *understanding of spatial concepts* in instructions.
- A3 PREPARE CUP: The table is initialized with an empty cup, a used cup, a plate, and other items. The task is to pick up the clean, unused cup and put it onto the plate. We provide indirect instructions like "Put a cup onto the plate, I will pour water into it.", requiring *commonsense reasoning* for identifying the targeting object.
- A4 TIDY TABLE: The table is cluttered with storage boxes and objects (*e.g.*, fruits, toys, *etc.*). The task is to place these objects into their corresponding storage boxes. We provide no direct instructions to robots, using instructions like "Can you help me tidy up the table?", to further test robots' *concept understanding and reasoning capability with free-form instructions*.

For mobile manipulation, we consider the following tasks:

- B1 MOVE TOY: The task is to move the toy from the table to the bed with clear instructions. This task tests the *basic mobile manipulation capabilities* of robots.
- B2 TRANSFER ALL TOYS: The task is to move scattered toys from different tables to the sofa, with instructions like "Place all toys on tables to the sofa.". This targets robots' *object search capability* in the environment.
- B3 MOVE CUP AND TOY: The task is to find a cup with specific visual attributes, place it on a plate, and move a toy to the bed, following instructions like "Put the blue cup on the plate and doll to the bed". This evaluates robots' ability in *sequential tasks and visual reasoning*.

B4 GATHER CUPS: The task is to get all water cups from multiple tables and place them on a single table without specifying which table, *i.e.*, using instructions like "Put cups onto the same table.". This assesses robots' ability to *make efficient plans* when selecting the target table.

c) Experiment Setting: For tabletop tasks, we conduct 10 experiment trials for each task. We adjust the scene configuration between trials by introducing variations of objects' types, their arrangements, and quantities on the table. For mobile manipulation tasks, we conduct 5 trials for each task. Similarly, we rearrange the location of objects and furniture in the room as variations between trials.

d) Metrics: We report the success rate (SR) of goal completion and the step-wise success rate (SSR) of action execution for all models. Each execution API call is considered one step (*i.e.*, excluding perception APIs like report\_observation), and we count the number of successful ones over all calls for SSR. Different planned paths and methods may require varying numbers of steps for the same task, especially considering COME-robot's replanning mechanism. Additionally, to unveil COME-robot's ability to recover from failure, we report the recovery rate (RR) of COME-robot by tallying all replanned executions and the successful ones within these executions.

# B. Experimental Results and Analyses

As shown in Tab. II and Tab. III, COME-robot achieves consistent and significant improvements in goal completion for both the tabletop and the mobile manipulation setting. Specifically, COME-robot achieves an overall success rate of 75% (30/40) on the tabletop setting, outperforming the CaP\* baseline (47.5%, 19/40) by 27.5%. Similarly, under the mobile manipulation setting, COME-robot achieves a success rate of 65%, significantly outperforming baseline (30%, 6/20) by 25%. Additionally, the ability of COME-robot to recover from failures significantly enhances its stepwise success rate by identifying the failure step and replanning, demonstrating a higher performance of 123/140 compared to CaP\*'s 98/138 and 101/122 compared to 76/125. This improvement also contributes to the higher overall success rate. These quantitative results validate that COME-robot, equipped with the ability to replan using closed-loop feedback, effectively identifies and corrects errors encountered during task execution. This capability facilitates task execution and goal achievements in challenging real-world tasks.

# C. Failure Recovery

As shown in Tab. II and Tab. III, we demonstrate the effectiveness of failure recovery from both the number of recovering steps and also the high recovery rate. In this section, we provide analysis to systematically categorize COME-robot's failure cases and highlight how COME-robot recovers from such failures utilizing the VLM feedback.

a) **Perceptual Failures:** Perception failures are primarily caused by errors in detection during exploration. COMErobot can use report\_observation function for close inspection and utilize visual feedback for solving the missed

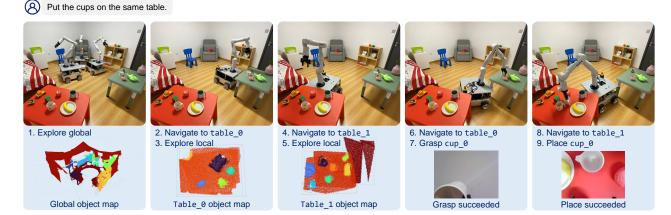


Fig. 4: A step-by-step visualization of COME-robot's task execution in GATHER CUPS. With the query "Put the cups on the same table." The robot builds a global object map and locates two tables. It then navigates to table\_0, explores locally and identifies one cup on the table. It continues to inspect table\_1 and identifies two cups. With situated commonsense reasoning, COME-robot decides to move the cup from table\_0 to table\_1 as it is more efficient. It thus navigates back to table\_0, grasps the cup, and verifies the success of grasp with the wrist camera. Finally, it navigates back to table\_1 to place the cup down. With the placement once again verified, the task is considered complete.

TABLE II: Quantitative results on tabletop manipulation.

T-1-1-4 T1-	CaP*		COME-robot		
Tabletop Task	SR	SSR	SR	SSR	RR
PLACE FRUIT	5 / 10	30 / 40	7 / 10	34 / 40	4/7
FRUIT AMONG CUPS	6 / 10	13 / 20	8 / 10	18 / 20	1/3
PREPARE CUP	4 / 10	12 / 20	8 / 10	17 / 20	7 / 10
TIDY TABLE	4 / 10	43 / 58	7 / 10	54 / 60	5/9
Total	19 / 40	98 / 138	30/40	123 / 140	17 / 29

TABLE III: Quantitative results on mobile manipulation.

Mobile Task	CaP*		COME-robot		
widdhe Task	SR	SSR	SR	SSR	RR
MOVE TOY	2/5	13 / 20	3/5	17 / 20	2/4
TRANSFER ALL TOYS	1/5	24 / 42	2/5	30 / 42	1/4
MOVE CUP AND TOY	1/5	17 / 30	4/5	27 / 30	4/5
GATHER CUPS	2/5	22 / 33	4 / 5	27 / 30	7 / 10
Total	6 / 20	76 / 125	13/20	101 / 122	14 / 23

or wrong detection problem. For missed detections, COMErobot directs perception modules to rebuild the local object scene graph and re-detect the missing object, achieving a 100% recover rate as shown in Tab. IV. For wrong detections, COME-robot utilizes GPT-4V to conduct a verification step for detected objects. For example, in case 3 of Fig. 5, when the explore\_local function detects multiple candidate cups, COME-robot verifies each cup with image observations and finds that cup\_0 is actually a doll that is wrongly detected as cup and not related to the task. Though this verification process can help mitigate the problem, it is still error-prone to incorrect predictions, leaving 6 falsely detected objects after verification, with three of which lead to task failure as shown in Tab. IV. Other errors stem from mistakes in visual analysis, which are due to the blurred images or issues inherent to the VLM. For instance, in case 1 of Fig. 5, when GPT-4V attempts to confirm the success of the placement, it only sees two cups because the image fails to capture the cups completely, leading to a misjudgment. However, COME-robot corrects this error by conducting another local exploration and discovering that there are actually three cups on the table.

**b) Execution Failures:** COME-robot's GPT-4V-based planning method may sometimes generate incorrect plans or invalid API calls, such as attempting to place an object without prior grasping or calling the navigation function with an object name instead of an object. For these errors, COME-robot verifies the generated plan and code, and triggers exceptions during execution, providing explicit feedback in-

dicating the missing step or wrong function call for GPT-4V to rectify the plan. For actual execution, the primary source of failed execution is caused by unsuccessful grasps. Grasping failures are primarily due to the impractical position the robot navigates to that significantly constrains its space for manipulation (*e.g.* corner of the table, or close to the wall). COME-robot can use the same feedback mechanism to identify and rectify execution missteps, such as failed grasps or placements, by executing corrective actions based on visual confirmations, thereby enhancing task success rates despite initial setbacks. The case 2 of Fig. 5 shows an example of recovering from grasp failure.

## D. Discussions

Is commonsense reasoning using LLMs enough for mobile manipulation with open-ended instructions? LLMs possess robust commonsense reasoning capabilities that allow robots to perform various generalized tasks based on high-level and abstract human instructions (*e.g.*, in the TIDY TABLE (A4) task). However, we argue that completing these tasks requires both the commonsense knowledge provided by LLMs and the ability to interactively explore and update scene information. Taking the PREPARE CUP (A3) task as an example, when multiple cups are detected, the robot must compare them to identify the most suitable one for the task. Crafting a plan solely based on the instruction becomes challenging without understanding the status of all cups.

Why is replanning with closed-loop feedback important in robot manipulation tasks? Compared to tabletop tasks,

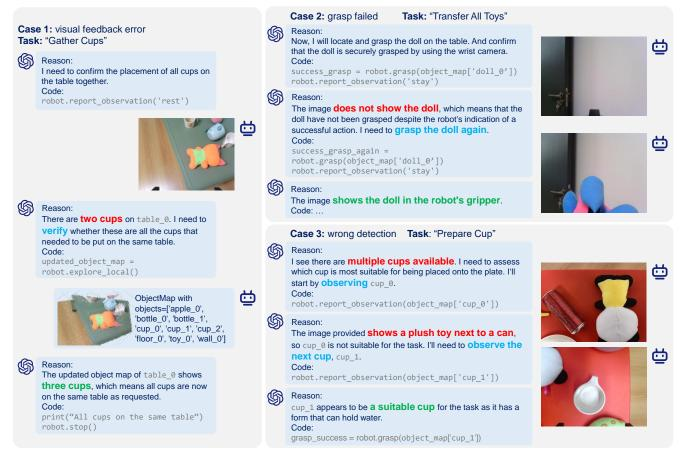


Fig. 5: Three examples of recovery from failures: Case 1 illustrates recovery from a visual feedback error with the VLM by updating the object map. Case 2 demonstrates recovering from a failed grasp attempt by trying again. Case 3 describes a scenario of false positive detection, and recover through visual feedback.

TABLE IV: **Statistics of COME-robot's failure and recovery.** We use "DF." to denote failures that lead to direct failure of the task, "R-RR." to denote the recovery rate of the re-planning steps.

Failure Type	Reason	DF.	R-RR.	Total
	false positive	3	5/5	5/8
Perception	missed detection	1	1/1	1/2
	visual feedback error	2	1/1	1/3
	API call error	3	5/5	5/8
Execution	grasp failed	1	17/23	17/24
Execution	place failed	3	3/3	3/6
	navigation failed	1	0/0	0/1
Total		14	31/38	31/52

mobile manipulation involves longer sequences, requiring the robot to first explore the room and then shuttle between furniture to complete cross-furniture manipulation tasks. As shown in Tab. III, mobile manipulation tasks require a significantly higher average execution step. Meanwhile, the long execution sequence unveils the effectiveness of replanning in COME-robot compared to CaP\* as long sequences increase the likelihood of execution failure (*e.g.*, in MOVE CUP AND TOY (B2) and TIDY TABLE (A4) tasks). Replanning with closed-loop feedback enables COME-robot to detect failures and attempt to recover from them, thereby increasing the success rate of actions and reducing the likelihood of task failure due to intermediate setbacks.

## V. CONCLUSION

In conclusion, we present COME-robot, a novel closedloop framework that integrates the vision-language model GPT-4V with a library of robust robotic primitives to enable open-vocabulary mobile manipulation in real-world environments. Through extensive real-robot experimental analyses, we showcase COME-robot's superior ability to interpret open-ended instructions, actively acquire and reason over multi-modal feedback, and adaptively recover from perception and execution failures. Leveraging GPT-4V's powerful reasoning capabilities, COME-robot achieves unprecedented flexibility and intelligence in handling challenging OVMM tasks. Our framework represents a significant step towards developing autonomous robots capable of operating effectively in complex, unstructured real-world settings. We believe the insights gained from this work will inspire future research on integrating foundation models with robotic systems to advance robot intelligence and autonomy.

#### REFERENCES

- U. Nehmzow and C. Owen, "Robot navigation in the real world:: Experiments with manchester's fortytwo in unmodified, large environments," *Robotics and Autonomous systems*, vol. 33, no. 4, pp. 223–242, 2000.
- [2] L. Petersson, P. Jensfelt, D. Tell, M. Strandberg, D. Kragic, and H. I. Christensen, "Systems integration for real-world manipulation tasks," in *International Conference on Robotics and Automation (ICRA)*, vol. 3, pp. 2500–2505, IEEE, 2002.

- [3] T. Gervet, S. Chintala, D. Batra, J. Malik, and D. S. Chaplot, "Navigating to objects in the real world," *Science Robotics*, vol. 8, no. 79, p. eadf6991, 2023.
- [4] P. Liu, Y. Orru, C. Paxton, N. M. M. Shafiullah, and L. Pinto, "Okrobot: What really matters in integrating open-knowledge models for robotics," arXiv preprint arXiv:2401.12202, 2024.
- [5] C. R. Garrett, C. Paxton, T. Lozano-Pérez, L. P. Kaelbling, and D. Fox, "Online replanning in belief space for partially observable task and motion problems," in *International Conference on Robotics* and Automation (ICRA), pp. 5678–5684, IEEE, 2020.
- [6] A. Curtis, X. Fang, L. P. Kaelbling, T. Lozano-Pérez, and C. R. Garrett, "Long-horizon manipulation of unknown objects via task and motion planning with estimated affordances," in *International Conference on Robotics and Automation (ICRA)*, pp. 1940–1946, IEEE, 2022.
- [7] R. Firoozi, J. Tucker, S. Tian, A. Majumdar, J. Sun, W. Liu, Y. Zhu, S. Song, A. Kapoor, K. Hausman, *et al.*, "Foundation models in robotics: Applications, challenges, and the future," *arXiv preprint arXiv:2312.07843*, 2023.
- [8] W. Huang, F. Xia, T. Xiao, H. Chan, J. Liang, P. Florence, A. Zeng, J. Tompson, I. Mordatch, Y. Chebotar, *et al.*, "Inner monologue: Embodied reasoning through planning with language models," *arXiv* preprint arXiv:2207.05608, 2022.
- [9] S. Yao, J. Zhao, D. Yu, N. Du, I. Shafran, K. R. Narasimhan, and Y. Cao, "React: Synergizing reasoning and acting in language models," in *International Conference on Learning Representations* (ICLR), 2022.
- [10] Z. Liu, A. Bahety, and S. Song, "Reflect: Summarizing robot experiences for failure explanation and correction," in *Conference on Robot Learning (CoRL)*, pp. 3468–3484, PMLR, 2023.
- [11] J. Liang, W. Huang, F. Xia, P. Xu, K. Hausman, B. Ichter, P. Florence, and A. Zeng, "Code as policies: Language model programs for embodied control," in *International Conference on Robotics and Automation* (ICRA), 2023.
- [12] I. Singh, V. Blukis, A. Mousavian, A. Goyal, D. Xu, J. Tremblay, D. Fox, J. Thomason, and A. Garg, "Progprompt: Generating situated robot task plans using large language models," in *International Conference on Robotics and Automation (ICRA)*, pp. 11523–11530, IEEE, 2023.
- [13] A. Radford, J. W. Kim, C. Hallacy, A. Ramesh, G. Goh, S. Agarwal, G. Sastry, A. Askell, P. Mishkin, J. Clark, *et al.*, "Learning transferable visual models from natural language supervision," in *International conference on machine learning*, pp. 8748–8763, PMLR, 2021.
- [14] Y. Du, Z. Liu, J. Li, and W. X. Zhao, "A survey of vision-language pre-trained models," arXiv preprint arXiv:2202.10936, 2022.
- [15] Y. Hu, F. Lin, T. Zhang, L. Yi, and Y. Gao, "Look before you leap: Unveiling the power of gpt-4v in robotic vision-language planning," arXiv preprint arXiv:2311.17842, 2023.
- [16] M. Skreta, Z. Zhou, J. L. Yuan, K. Darvish, A. Aspuru-Guzik, and A. Garg, "Replan: Robotic replanning with perception and language models," arXiv preprint arXiv:2401.04157, 2024.
- [17] S. Yenamandra, A. Ramachandran, K. Yadav, A. Wang, M. Khanna, T. Gervet, T.-Y. Yang, V. Jain, A. W. Clegg, J. Turner, *et al.*, "Homerobot: Open-vocabulary mobile manipulation," *arXiv preprint arXiv:2306.11565*, 2023.
- [18] OpenAI, "Gpt-4v(ision) system card." https://cdn.openai. com/papers/GPTV\_System\_Card.pdf, 2023.
- [19] O. Khatib, "Mobile manipulation: The robotic assistant," *Robotics and Autonomous Systems*, vol. 26, no. 2-3, pp. 175–183, 1999.
- [20] B. Yamauchi, "A frontier-based approach for autonomous exploration," in *International Symposium on Computational Intelligence in Robotics* and Automation', pp. 146–151, IEEE, 1997.
- [21] Y. Zhu, R. Mottaghi, E. Kolve, J. J. Lim, A. Gupta, L. Fei-Fei, and A. Farhadi, "Target-driven visual navigation in indoor scenes using deep reinforcement learning," in *International Conference on Robotics* and Automation (ICRA), pp. 3357–3364, IEEE, 2017.
- [22] M. Chang, T. Gervet, M. Khanna, S. Yenamandra, D. Shah, S. Y. Min, K. Shah, C. Paxton, S. Gupta, D. Batra, *et al.*, "Goat: Go to any thing," *arXiv preprint arXiv:2311.06430*, 2023.
- [23] A. Rosinol, A. Gupta, M. Abate, J. Shi, and L. Carlone, "3d dynamic scene graphs: Actionable spatial perception with places, objects, and humans," arXiv preprint arXiv:2002.06289, 2020.
- [24] Q. Gu, A. Kuwajerwala, S. Morin, K. M. Jatavallabhula, B. Sen, A. Agarwal, C. Rivera, W. Paul, K. Ellis, R. Chellappa, *et al.*, "Conceptgraphs: Open-vocabulary 3d scene graphs for perception and planning," *arXiv preprint arXiv:2309.16650*, 2023.
- [25] M. Han, Z. Zhang, Z. Jiao, X. Xie, Y. Zhu, S.-C. Zhu, and H. Liu, "Reconstructing interactive 3d scenes by panoptic mapping and cad

model alignments," in International Conference on Robotics and Automation (ICRA), pp. 12199–12206, IEEE, 2021.

- [26] M. Han, Z. Zhang, Z. Jiao, X. Xie, Y. Zhu, S.-C. Zhu, and H. Liu, "Scene reconstruction with functional objects for robot autonomy," *International Journal of Computer Vision (IJCV)*, vol. 130, no. 12, pp. 2940–2961, 2022.
- [27] J. Wolfe, B. Marthi, and S. Russell, "Combined task and motion planning for mobile manipulation," in *Proceedings of the International Conference on Automated Planning and Scheduling*, vol. 20, pp. 254– 257, 2010.
- [28] Z. Jiao, Z. Zeyu, W. Wang, D. Han, S.-C. Zhu, Y. Zhu, and H. Liu, "Efficient task planning for mobile manipulation: a virtual kinematic chain perspective," in *International Conference on Intelligent Robots* and Systems (IROS), 2021.
- [29] J. Gu, D. S. Chaplot, H. Su, and J. Malik, "Multi-skill mobile manipulation for object rearrangement," in *International Conference* on Learning Representations (ICLR), 2022.
- [30] N. Yokoyama, A. Clegg, J. Truong, E. Undersander, T.-Y. Yang, S. Arnaud, S. Ha, D. Batra, and A. Rai, "Asc: Adaptive skill coordination for robotic mobile manipulation," *IEEE Robotics and Automation Letters* (*RA-L*), vol. 9, no. 1, pp. 779–786, 2023.
- [31] L. Kunze, N. Hawes, T. Duckett, M. Hanheide, and T. Krajník, "Artificial intelligence for long-term robot autonomy: A survey," *IEEE Robotics and Automation Letters (RA-L)*, vol. 3, no. 4, pp. 4023–4030, 2018.
- [32] S. Koenig and M. Likhachev, "Fast replanning for navigation in unknown terrain," *Transactions on Robotics (T-RO)*, vol. 21, no. 3, pp. 354–363, 2005.
- [33] L. Baudouin, N. Perrin, T. Moulard, F. Lamiraux, O. Stasse, and E. Yoshida, "Real-time replanning using 3d environment for humanoid robot," in 2011 11th IEEE-RAS International Conference on Humanoid Robots, pp. 584–589, IEEE, 2011.
- [34] Z. Wang, S. Cai, G. Chen, A. Liu, X. Ma, and Y. Liang, "Describe, explain, plan and select: interactive planning with llms enables openworld multi-task agents," in *Advances in Neural Information Processing Systems (NeurIPS)*, 2023.
- [35] G. Wang, Y. Xie, Y. Jiang, A. Mandlekar, C. Xiao, Y. Zhu, L. Fan, and A. Anandkumar, "Voyager: An open-ended embodied agent with large language models," *arXiv preprint arXiv:2305.16291*, 2023.
- [36] Y. Ding, X. Zhang, S. Amiri, N. Cao, H. Yang, A. Kaminski, C. Esselink, and S. Zhang, "Integrating action knowledge and llms for task planning and situation handling in open worlds," *Autonomous Robots*, 2023.
- [37] Y. Guo, Y.-J. Wang, L. Zha, Z. Jiang, and J. Chen, "Doremi: Grounding language model by detecting and recovering from plan-execution misalignment," arXiv preprint arXiv:2307.00329, 2023.
- [38] J. Wei, X. Wang, D. Schuurmans, M. Bosma, b. ichter, F. Xia, E. Chi, Q. V. Le, and D. Zhou, "Chain-of-thought prompting elicits reasoning in large language models," in *Advances in Neural Information Processing Systems* (S. Koyejo, S. Mohamed, A. Agarwal, D. Belgrave, K. Cho, and A. Oh, eds.), vol. 35, pp. 24824–24837, Curran Associates, Inc., 2022.
- [39] M. Quigley, K. Conley, B. Gerkey, J. Faust, T. Foote, J. Leibs, R. Wheeler, A. Y. Ng, *et al.*, "Ros: an open-source robot operating system," in *ICRA workshop on open source software*, vol. 3, p. 5, Kobe, Japan, 2009.
- [40] M. Labbé and F. Michaud, "Rtab-map as an open-source lidar and visual simultaneous localization and mapping library for large-scale and long-term online operation," *Journal of field robotics*, vol. 36, no. 2, pp. 416–446, 2019.
- [41] J. A. Sethian, "A fast marching level set method for monotonically advancing fronts.," *proceedings of the National Academy of Sciences*, vol. 93, no. 4, pp. 1591–1595, 1996.
- [42] T. Ren, S. Liu, A. Zeng, J. Lin, K. Li, H. Cao, J. Chen, X. Huang, Y. Chen, F. Yan, *et al.*, "Grounded sam: Assembling open-world models for diverse visual tasks," *arXiv preprint arXiv:2401.14159*, 2024.
- [43] M. Sundermeyer, A. Mousavian, R. Triebel, and D. Fox, "Contactgraspnet: Efficient 6-dof grasp generation in cluttered scenes," in *International Conference on Robotics and Automation (ICRA)*, 2021.
- [44] S. M. LaValle, "Rapidly-exploring random trees: A new tool for path planning," tech. rep., Computer Science Dept., Iowa State Univ., Ames, IA, 1998. Unpublished.
- [45] D. Coleman, I. Sucan, S. Chitta, and N. Correll, "Reducing the barrier to entry of complex robotic software: a moveit! case study," arXiv preprint arXiv:1404.3785, 2014.