# CompGS: Efficient 3D Scene Representation via Compressed Gaussian Splatting

Xiangrui Liu<sup>1\*</sup> Xinju Wu<sup>1\*</sup> Pingping Zhang<sup>1</sup> Shiqi Wang<sup>1†</sup> Zhu Li<sup>2</sup> Sam Kwong<sup>3</sup>

<sup>1</sup> City University of Hong Kong <sup>2</sup> University of Missouri-Kansas City <sup>3</sup> Lingnan University

xiangrliu3-c@my.cityu.edu.hk, xinjuwu2-c@my.cityu.edu.hk, ppingyes@gmail.com, shiqwang@cityu.edu.hk, zhu.li@ieee.org, samkwong@ln.edu.hk

### Abstract

Gaussian splatting, renowned for its exceptional rendering quality and efficiency, has emerged as a prominent technique in 3D scene representation. However, the substantial data volume of Gaussian splatting impedes its practical utility in real-world applications. Herein, we propose an efficient 3D scene representation, named Compressed Gaussian Splatting (CompGS), which harnesses compact Gaussian primitives for faithful 3D scene modeling with a remarkably reduced data size. To ensure the compactness of Gaussian primitives, we devise a hybrid primitive structure that captures predictive relationships between each other. Then, we exploit a small set of anchor primitives for prediction, allowing the majority of primitives to be encapsulated into highly compact residual forms. Moreover, we develop a rate-constrained optimization scheme to eliminate redundancies within such hybrid primitives, steering our CompGS towards an optimal trade-off between bitrate consumption and representation efficacy. Experimental results show that the proposed CompGS significantly outperforms existing methods, achieving superior compactness in 3D scene representation without compromising model accuracy and rendering quality. Our code will be released on GitHub for further research.

### 1. Introduction

Gaussian splatting (3DGS) [17] has been proposed as an efficient technique for 3D scene representation. In contrast to the preceding implicit neural radiance fields [3, 28, 32], 3DGS [17] intricately depicts scenes by explicit primitives termed 3D Gaussians, and achieves fast rendering through a parallel splatting pipeline [44], thereby significantly prompting 3D reconstruction [7,13,26] and view syn-

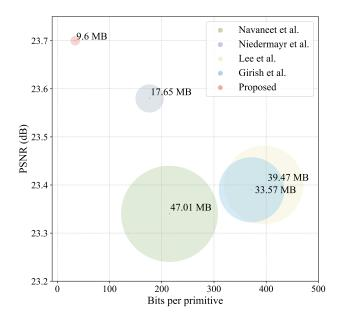


Figure 1. Comparison between the proposed method and concurrent Gaussian splatting compression methods [10,20,33,34] on the Tanks&Templates dataset [19]. Comparison metrics include rendering quality in terms of PSNR, model size and bits per primitive.

thesis [21, 39, 40]. Nevertheless, 3DGS [17] requires a considerable quantity of 3D Gaussians to ensure high-quality rendering, typically escalating to millions in realistic scenarios. Consequently, the substantial burden on storage and bandwidth hinders the practical applications of 3DGS [17], and necessitates the development of compression methodologies.

Recent works [9, 10, 20, 33, 34] have demonstrated preliminary progress in compressing 3DGS [17] by diminishing both quantity and volume of 3D Gaussians. Generally, these methods incorporate heuristic pruning strategies to remove 3D Gaussians with insignificant contributions to rendering quality. Additionally, vector quantization is commonly applied to the retained 3D Gaussians for fur-

<sup>\*</sup> Equal contribution.

<sup>&</sup>lt;sup>†</sup> Corresponding author.

ther size reduction, discretizing continuous attributes of 3D Gaussians into a finite set of codewords. However, extant methods fail to exploit the intrinsic characteristics within 3D Gaussians, leading to inferior compression efficacy, as shown in Figure 1. Specifically, these methods independently compress each 3D Gaussian and neglect the striking local similarities of 3D Gaussians evident in Figure 2, thereby inevitably leaving significant redundancies among these 3D Gaussians. Moreover, the optimization process in these methods solely centers on rendering distortion, which overlooks redundancies within attributes of each 3D Gaussian. Such drawbacks inherently hamper the compactness of 3D scene representations.

This paper proposes Compressed Gaussian Splatting (CompGS), a novel approach that leverages compact primitives for efficient 3D scene representation. Inspired by the correlations among 3D Gaussians depicted in Figure 2, we devise a hybrid primitive structure that establishes predictive relationships among primitives, to facilitate compact Gaussian representations for scenes. This structure employs a sparse set of anchor primitives with ample reference information for prediction. The remaining primitives, termed coupled primitives, are adeptly predicted by the anchor primitives, and merely contain succinct residual embeddings. Hence, this structure ensures that the majority of primitives are efficiently presented in residual forms, resulting in highly compact 3D scene representation. Furthermore, we devise a rate-constrained optimization scheme to improve the compactness of primitives within the proposed CompGS. Specifically, we establish a primitive rate model via entropy estimation, followed by the formulation of a rate-distortion loss to comprehensively characterize both rendering quality contributions and bitrate costs of primitives. By minimizing this loss, our primitives undergo end-to-end optimization for an optimal ratedistortion trade-off, ultimately yielding advanced compact representations of primitives. Owing to the proposed hybrid primitive structure and the rate-constrained optimization scheme, our CompGS achieves not only high-quality rendering but also compact representations compared to prior works [10, 20, 33, 34], as shown in Figure 1. In summary, our contributions can be listed as follows:

- We propose Compressed Gaussian Splatting (CompGS) for efficient 3D scene representation, which leverages compact primitives to proficiently characterize 3D scenes and achieves an impressive compression ratio up to 110× on prevalent datasets.
- We cultivate a hybrid primitive structure to facilitate compactness, wherein the majority of primitives are adeptly predicted by a limited number of anchor primitives, thus allowing compact residual representations.
- We devise a rate-constrained optimization scheme to

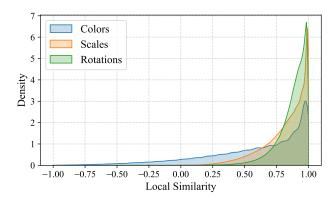


Figure 2. Illustration of local similarities of 3D Gaussians. The local similarity is measured by the average cosine distances between a 3D Gaussian and its 20 neighbors with minimal Euclidean distance.

further prompt the compactness of primitives via joint minimization of rendering distortion and bitrate costs, fostering an optimal trade-off between bitrate consumption and representation efficiency.

# 2. Related Work

#### 2.1. Gaussian Splatting Scene Representation

Kerbl et al. [17] recently proposed a promising technique for 3D scene representation, namely 3DGS. This method leverages explicit primitives to model 3D scenes and renders scenes by projecting these primitives onto target views. Specifically, 3DGS characterizes primitives by 3D Gaussians initialized from a sparse point cloud and then optimizes these 3D Gaussians to accurately represent a 3D scene. Each 3D Gaussian encompasses geometry attributes, i.e., location and covariance, to determine its spatial location and shape. Moreover, appearance attributes, including opacity and color, are involved in the 3D Gaussian to attain pixel intensities when projected to a specific view. Subsequently, the differentiable and highly parallel volume splatting pipeline [44] is incorporated to render view images by mapping 3D Gaussians to the specific view, followed by the optimization of 3D Gaussians via rendering distortion minimization. Meanwhile, an adaptive control strategy is devised to adjust the amount of 3D Gaussians, wherein insignificant 3D Gaussians are pruned while crucial ones are densified.

Several methods have been proposed thereafter to improve the rendering quality of 3DGS [17]. Specifically, Yu et al. [41] proposed to apply smoothing filtering to address the aliasing issue in splatting rendering. Hamdi et al. [11] improved 3D Gaussians by generalized exponential functions to facilitate the capability of high-frequency signal fitting. Cheng et al. [8] introduced GaussianPro to improve 3D scene modeling, in which a progressive propagation strategy is designed to effectively align 3D Gaussians with the surface structures of scenes. Huang et al. [15] devised to enhance rendering quality by compensating for projection approximation errors in splatting rendering. Lu et al. [27] developed a structured Gaussian splatting method named Scaffold-GS, in which anchor points are utilized to establish a hierarchical representation of 3D scenes.

However, the rendering benefits provided by Gaussian splatting techniques necessitate maintaining substantial 3D Gaussians, resulting in significant model sizes.

## 2.2. Compressed Gaussian Splatting

Several concurrent works [9, 10, 20, 33, 34] have preliminarily sought to compress models of 3DGS [17], relying on heuristic pruning strategies to reduce the number of 3D Gaussians and quantization to discretize attributes of 3D Gaussians into compact codewords. Specifically, Navaneet et al. [33] designed a Gaussian splatting compression framework named Compact3D. In this framework, Kmeans-based vector quantization is leveraged to quantize attributes of 3D Gaussians to discrete codewords, thereby reducing the model size of 3DGS [17]. Niedermayr et al. [34] proposed to involve sensitivities of 3D Gaussians during quantization to alleviate quantization distortion, and leveraged entropy coding to reduce statistical redundancies within codewords. Lee et al. [20] devised learnable masks to reduce the quantity of 3D Gaussians by eliminating non-essential ones, and introduced grid-based neural fields to compactly model appearance attributes of 3D Gaussians. Furthermore, Fan et al. [9] devised a Gaussian splatting compression framework named LightGaussian, wherein various technologies are combined to reduce model redundancies within 3DGS [17]. Notably, a distillation paradigm is designed to effectively diminish the size of color attributes within 3D Gaussians. Girish et al. [10] proposed to represent 3D Gaussians by compact latent embeddings and decode 3D Gaussian attributes from the embeddings.

However, these existing methods optimize 3D Gaussians merely by minimizing rendering distortion, and then independently compress each 3D Gaussian, thus leaving substantial redundancies within obtained 3D scene representations.

## 2.3. Video Coding

Video coding, an outstanding data compression research field, has witnessed remarkable advancements over the past decades and cultivated numerous invaluable coding technologies. The most advanced traditional video coding standard, versatile video coding (VVC) [6], employs a hybrid coding framework, capitalizing on predictive coding and rate-distortion optimization to effectively reduce redundancies within video sequences. Specifically, predictive coding is devised to harness correlations among pixels to perform prediction. Subsequently, only the residues between the original and predicted values are encoded, thereby reducing pixel redundancies and enhancing compression efficacy. Notably, VVC [6] employs affine transform [25] to improve prediction via modeling non-rigid motion between pixels. Furthermore, VVC [6] employs rate-distortion optimization to adaptively configure coding tools, hence achieving superior coding efficiency.

Recently, neural video coding has emerged as a competitive alternative to traditional video coding. These methods adhere to the hybrid coding paradigm, integrating neural networks for both prediction and subsequent residual coding. Meanwhile, end-to-end optimization is employed to optimize neural networks within compression frameworks via rate-distortion cost minimization. Within the neural video coding pipeline, entropy models, as a vital component of residual coding, are continuously improved to accurately estimate the probabilities of residues and, thus, the rates. Specifically, Ballé et al. [1] proposed a factorized entropy bottleneck that utilizes fully-connected layers to model the probability density function of the latent codes to be encoded. Subsequently, Ballé et al. [2] developed a conditional Gaussian entropy model, with hyper-priors extracted from latent codes, to parametrically model the probability distributions of the latent codes. Further improvements concentrate on augmenting prior information, including spatial context models [24, 29, 43], channel-wise context models [16, 30], and temporal context models [14, 22, 23].

In this paper, motivated by the advancements of video coding, we propose to employ the philosophy of both prediction and rate-distortion optimization to effectively eliminate redundancies within our primitives.

### 3. Methodology

### 3.1. Overview

As depicted in Figure 3, the proposed CompGS encompasses a hybrid primitive structure for compact 3D scene representation, involving anchor primitives to predict attributes of the remaining coupled primitives. Specifically, a limited number of anchor primitive  $\omega$  is embodied by geometry attributes (location  $\mu_{\omega}$  and covariance  $\Sigma_{\omega}$ ) and reference embeddings  $f_{\omega}$ . Then,  $\omega$  is associated with a set of K coupled primitives  $\{\gamma_1, \ldots, \gamma_K\}$ , and each coupled primitive  $\gamma_k$  only includes compact residual embeddings  $g_k$  to compensate for prediction errors. In the following inter-primitive prediction, the geometry attributes of  $\gamma_k$  are obtained by warping the corresponding anchor primitive  $\omega$ via affine transform, wherein affine parameters are adeptly predicted by  $f_{\omega}$  and  $g_k$ . Concurrently, the view-dependent

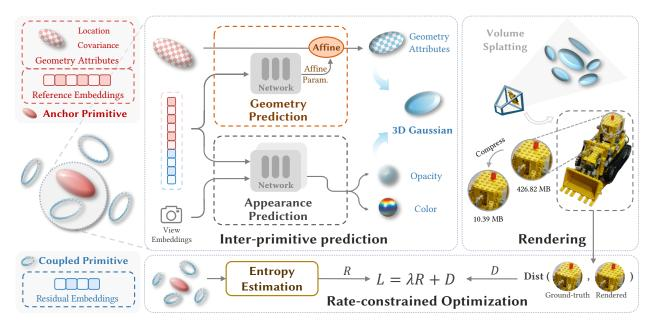


Figure 3. Overview of our proposed method.

appearance attributes of  $\gamma_k$ , i.e., color and opacity, are predicted using  $\{f_{\omega}, g_k\}$  and view embeddings [27]. Owing to the hybrid primitive structure, the proposed CompGS can compactly model 3D scenes by redundancy-eliminated primitives, with the majority of primitives presented in residual forms.

Once attaining geometry and appearance attributes, these coupled primitives can be utilized as 3D Gaussians to render view images via volume splatting [28]. In the subsequent rate-constrained optimization, rendering distortion D can be derived by calculating the quality degradation between the rendered and corresponding ground-truth images. Additionally, entropy estimation is exploited to model the bitrate of anchor primitives and associated coupled primitives. The derived bitrate R, along with the distortion D, are used to formulate the rate-distortion cost  $\mathcal{L}$ . Then, all primitives within the proposed CompGS are jointly optimized via rate-distortion cost minimization, which facilitates the primitive compactness and, thus, compression efficiency. The optimization process of our primitives can be formulated by

$$\mathbf{\Omega}^*, \mathbf{\Gamma}^* = \operatorname*{arg\,max}_{\mathbf{\Omega}, \mathbf{\Gamma}} \mathcal{L} = \operatorname*{arg\,max}_{\mathbf{\Omega}, \mathbf{\Gamma}} \lambda R + D, \qquad (1)$$

where  $\lambda$  denotes the Lagrange multiplier to control the trade-off between rate and distortion, and  $\{\Omega, \Gamma\}$  denote the set of anchor primitives and coupled primitives, respectively.

#### **3.2. Inter-primitive Prediction**

The inter-primitive prediction is proposed to derive the geometry and appearance attributes of coupled primitives

based on associated anchor primitives. As a result, coupled primitives only necessitate succinct residues, contributing to compact 3D scene representation. As shown in Figure 4, the proposed inter-primitive prediction takes an anchor primitive  $\omega$  and an associated coupled primitive  $\gamma_k$  as inputs, and predicts geometry and appearance attributes for  $\gamma_k$ , including location  $\mu_k$ , covariance  $\Sigma_k$ , opacity  $\alpha_k$ , and color  $c_k$ . Specifically, residual embeddings  $g_k$  of  $\gamma_k$  and reference embeddings  $f_{\omega}$  of  $\omega$  are first fused by channelwise concatenation, yielding prediction features  $h_k$ . Subsequently, the geometry attributes { $\mu_k, \Sigma_k$ } are generated by warping  $\omega$  using affine transform [25], with the affine parameters  $\beta_k$  derived from  $h_k$  via learnable linear layers. This process can be formulated as

$$\mu_k, \Sigma_k = \mathcal{A}(\mu_\omega, \Sigma_\omega | \beta_k), \tag{2}$$

where  $\mathcal{A}$  denotes the affine transform, and  $\{\mu_{\omega}, \Sigma_{\omega}\}$  denote location and covariance of the anchor primitive  $\omega$ , respectively. To improve the accuracy of geometry prediction,  $\beta_k$  is further decomposed into translation vector  $t_k$ , scaling matrix  $S_k$ , and rotation matrix  $R_k$ , which are predicted by neural networks, respectively, i.e.,

$$t_k = \phi(h_k), \quad S_k = \psi(h_k), \quad R_k = \varphi(h_k), \quad (3)$$

where  $\{\phi(\cdot), \psi(\cdot), \varphi(\cdot)\}$  denote the neural networks. Correspondingly, the affine process in Equation 2 can be further formulated as

$$\mu_k = \mu_{\omega} + t_k, \quad \Sigma_k = S_k R_k \Sigma_{\omega}. \tag{4}$$

Simultaneously, to model the view-dependent appearance attributes  $\alpha_k$  and  $c_k$ , view embeddings  $\epsilon$  are generated

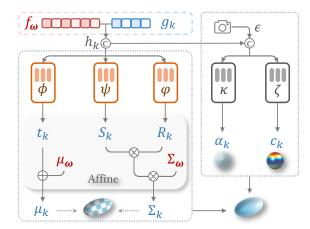


Figure 4. Illustration of the proposed inter-primitive prediction.

from camera poses and concatenated with prediction features  $h_k$ . Then, neural networks are employed to predict  $\alpha_k$ and  $c_k$  based on the concatenated features. This process can be formulated by

$$\alpha_k = \kappa(\epsilon \oplus h_k), \quad c_k = \zeta(\epsilon \oplus h_k), \tag{5}$$

where  $\oplus$  denotes the channel-wise concatenation and  $\{\kappa(\cdot), \zeta(\cdot)\}$  denote the neural networks for color and opacity prediction, respectively.

#### 3.3. Rate-constrained Optimization

The rate-constrained optimization scheme is devised to achieve compact primitive representation via joint minimization of bitrate consumption and rendering distortion. As shown in Figure 5, we establish the entropy estimation to effectively model the bitrate of both anchor and coupled primitives. Specifically, scalar quantization [1] is first applied to  $\{\Sigma_{\omega}, f_{\omega}\}$  of anchor primitive  $\omega$  and  $g_k$  of associated coupled primitive  $\gamma_k$ , i.e.,

$$\hat{\Sigma}_{\boldsymbol{\omega}} = \mathcal{Q}(\frac{\Sigma_{\boldsymbol{\omega}}}{s_{\Sigma}}), \quad \hat{f}_{\boldsymbol{\omega}} = \mathcal{Q}(\frac{f_{\boldsymbol{\omega}}}{s_{f}}), \quad \hat{g}_{k} = \mathcal{Q}(\frac{g_{k}}{s_{g}}), \quad (6)$$

where  $Q(\cdot)$  denotes the scalar quantization and  $\{s_{\Sigma}, s_f, s_g\}$  denote the corresponding quantization steps. However, the rounding operator within Q is not differentiable and breaks the back-propagation chain of optimization. Hence, quantization noises [1] are utilized to simulate the rounding operator, yielding differentiable approximations as

$$\tilde{\Sigma}_{\boldsymbol{\omega}} = \delta_{\Sigma} + \frac{\Sigma_{\boldsymbol{\omega}}}{s_{\Sigma}}, \ \tilde{f}_{\boldsymbol{\omega}} = \delta_f + \frac{f_{\boldsymbol{\omega}}}{s_f}, \ \tilde{g}_k = \delta_f + \frac{g_k}{s_g}, \quad (7)$$

where  $\{\delta_{\Sigma}, \delta_f, \delta_g\}$  denote the quantization noises obeying uniform distributions.

Subsequently, the probability distribution of  $f_{\omega}$  is estimated to calculate the corresponding bitrate. In this process,

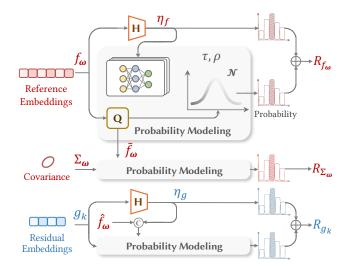


Figure 5. Illustration of the proposed entropy estimation.

the probability distribution  $p(\tilde{f}_{\omega})$  is parametrically formulated as a Gaussian distribution  $\mathcal{N}(\tau_f, \rho_f)$ , where the parameters  $\{\tau_f, \rho_f\}$  are predicted based on hyperpriors [2] extracted from  $f_{\omega}$ , i.e.,

$$p(f_{\omega}) = \mathcal{N}(\tau_f, \rho_f), \text{ with } \tau_f, \rho_f = \mathcal{E}_f(\eta_f),$$
 (8)

where  $\mathcal{E}_f$  denotes the parameter prediction network and  $\eta_f$  denotes the hyperpriors. Moreover, the probability of hyperpriors  $\eta_f$  is estimated by the factorized entropy bottleneck [1], and the bitrate of  $f_{\omega}$  can be calculated by

$$R_{f_{\boldsymbol{\omega}}} = \mathbb{E}_{\boldsymbol{\omega}} \left[ -\log p(\tilde{f}_{\boldsymbol{\omega}}) - \log p(\eta_f) \right], \qquad (9)$$

where  $p(\eta_f)$  denotes the estimated probability of hyperpriors  $\eta_f$ . Furthermore,  $\tilde{f}_{\omega}$  is used as contexts to model the probability distributions of  $\tilde{\Sigma}_{\omega}$  and  $\tilde{g}_k$ . Specifically, the probability distribution of  $\tilde{\Sigma}_{\omega}$  is modeled by Gaussian distribution with parameters { $\tau_{\Sigma}, \rho_{\Sigma}$ } predicted by  $\tilde{f}_{\omega}$ , i.e.,

$$p(\tilde{\Sigma}_{\omega}) = \mathcal{N}(\tau_{\Sigma}, \rho_{\Sigma}), \text{ with } \tau_{\Sigma}, \rho_{\Sigma} = \mathcal{E}_{\Sigma}(\tilde{f}_{\omega}),$$
 (10)

where  $p(\hat{\Sigma}_{\omega})$  denotes the estimated probability distribution and  $\mathcal{E}_{\Sigma}$  denotes the parameter prediction network for covariance. Meanwhile, considering the correlations between the  $f_{\omega}$  and  $g_k$ , the probability distribution of  $\tilde{g}_k$  is modeled via Gaussian distribution conditioned on  $\tilde{f}_{\omega}$  and extracted hyperpriors  $\eta_g$ , i.e.,

$$p(\tilde{g}_k) = \mathcal{N}(\tau_g, \rho_g), \text{ with } \tau_g, \rho_g = \mathcal{E}_g(\tilde{f}_{\omega} \oplus \eta_g), (11)$$

where  $p(\tilde{g}_k)$  denotes the estimated probability distribution.

Accordingly, the bitrate of  $\Sigma_{\omega}$  and  $g_k$  can be calculated by

$$R_{\Sigma_{\omega}} = \mathbb{E}_{\omega} \left[ -\log p(\tilde{\Sigma}_{\omega}) \right],$$
  

$$R_{g_k} = \mathbb{E}_{\gamma_k} \left[ -\log p(\tilde{g}_k) - \log p(\eta_g) \right],$$
(12)

Table 1. Performance comparison on the Tanks&Templates dataset [19].

Methods	PSNR (dB)	SSIM	LPIPS	Size (MB)
Kerbl et al. [17]	23.72	0.85	0.18	434.38
Navaneet et al. [33]	23.34	0.84	0.19	47.01
Niedermayr et al. [34]	23.58	0.85	0.19	17.65
Lee et al. [20]	23.40	0.84	0.20	39.47
Girish et al. [10]	23.39	0.84	0.20	33.57
	23.70	0.84	0.21	9.60
Proposed	23.39	0.83	0.22	7.27
	23.11	0.81	0.24	5.89

where  $p(\eta_g)$  denotes the probability of  $\eta_g$  estimated via the factorized entropy bottleneck [1]. Consequently, the bitrate consumption of the anchor primitive  $\omega$  and its associated K coupled primitives  $\{\gamma_1, \ldots, \gamma_K\}$  can be further calculated by

$$R_{\boldsymbol{\omega},\boldsymbol{\gamma}} = R_{f_{\boldsymbol{\omega}}} + R_{\Sigma_{\boldsymbol{\omega}}} + \sum_{k=1}^{K} R_{g_k}.$$
 (13)

Furthermore, to formulate the rate-distortion cost depicted in Equation 1, the rate item R is calculated by summing bitrate costs of all anchor and coupled primitives, and the distortion item D is provided by the rendering loss [17]. Then, the rate-distortion cost is used to perform end-to-end optimization of primitives and neural networks within the proposed method, thereby attaining high-quality rendering under compact representations.

### **3.4. Implementation Details**

In the proposed method, the dimension of reference embeddings is set to 32, and that of residual embeddings is set to 8. Neural networks used in both prediction and entropy estimation are implemented by two residual multilayer perceptrons. Quantization steps  $\{s_f, s_q\}$  are fixed to 1, whereas  $s_{\Sigma}$  is a learnable parameter with an initial value of 0.01. The Lagrange multiplier  $\lambda$  in Equation 1 is set to  $\{0.001, 0.005, 0.01\}$  to obtain multiple bitrate points. Moreover, the anchor primitives are initialized from sparse point clouds produced by voxel-downsampled SfM points [36], and each anchor primitive is associated with K = 10 coupled primitives. After the optimization, reference embeddings and covariance of anchor primitives, along with residual embeddings of coupled primitives, are compressed into bitstreams by arithmetic coding [31]. wherein the probability distributions are provided by the entropy estimation module. Additionally, point cloud codec G-PCC [37] is employed to compress locations of anchor primitives.

The proposed method is implemented based on Py-Torch [35] and CompressAI [5] libraries. Adam opti-

Table 2. Performance comparison on the Deep Blending dataset [12].

Methods	PSNR (dB)	SSIM	LPIPS	Size (MB)
Kerbl et al. [17]	29.54	0.91	0.24	665.99
Navaneet et al. [33] Niedermayr et al. [34] Lee et al. [20]	29.89 29.45 29.82	0.91 0.91 0.91	0.25 0.25 0.25	72.46 23.87 43.14
Girish et al. [10]	29.90	0.91	0.25	61.69
Proposed	29.69 29.40 29.30	0.90 0.90 0.90	0.28 0.29 0.29	8.77 6.82 6.03

Table 3. Performance comparison on the Mip-NeRF 360 dataset [4].

Methods	PSNR (dB)	SSIM	LPIPS	Size (MB)		
Kerbl et al. [17]	27.46	0.82	0.22	788.98		
Navaneet et al. [33]	27.04	0.81	0.23	86.10		
Niedermayr et al. [34]	27.12	0.80	0.23	28.61		
Lee et al. [20]	27.05	0.80	0.24	49.60		
Girish et al. [10]	27.04	0.80	0.24	65.09		
	27.26	0.80	0.24	16.50		
Proposed	26.78	0.79	0.26	11.02		
	26.37	0.78	0.28	8.83		

mizer [18] is used to optimize parameters of the proposed method, with a cosine annealing strategy for learning rate decay. Additionally, adaptive control [27] is applied to manage the number of anchor primitives, and the volume splatting [44] is implemented by custom CUDA kernels [17].

# 4. Experiments

#### 4.1. Experimental Settings

**Datasets.** To comprehensively evaluate the effectiveness of the proposed method, we conduct experiments on three prevailing view synthesis datasets, including Tanks&Templates [19], Deep Blending [12] and Mip-NeRF 360 [4]. These datasets comprise high-resolution multiview images collected from real-world scenes, characterized by unbounded environments and intricate objects. Furthermore, we conform to the experimental protocols in 3DGS [17] to ensure evaluation fairness. Specifically, the scenes specified by 3DGS [17] are involved in evaluations, and the sparse point clouds provided by 3DGS [17] are utilized to initialize our anchor primitives. Additionally, one view is selected from every eight views for testing, with the remaining views used for training.

**Comparison methods.** We employ 3DGS [17] as an anchor method and compare several concurrent compression

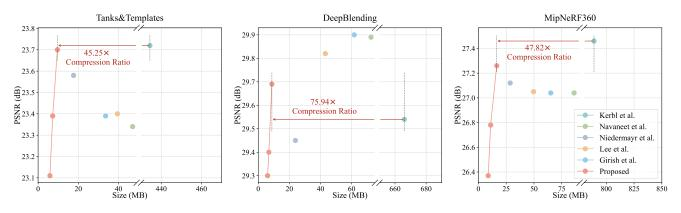


Figure 6. Rate-distortion curves of the proposed method and comparison methods [10, 17, 20, 33, 34].

methods [10, 20, 33, 34]. To retrain these models for fair comparison, we adhere to their default configurations as prescribed in corresponding papers. Notably, extant compression methods [10, 20, 33, 34] only provide the configuration for a single bitrate point. Moreover, each method undergoes five independent evaluations in a consistent environment to mitigate the effect of randomness, and the average results of the five experiments are reported. Additionally, the detailed results with respect to each scene are provided in the Appendix.

**Evaluation metrics.** We adopt PSNR, SSIM [38] and LPIPS [42] to evaluate the rendering quality, alongside model size, for assessing compression efficiency. Meanwhile, we use training, encoding, decoding, and view-average rendering time to quantitatively compare the computational complexity across various methods.

### 4.2. Experimental Results

**Qualitative Results.** The proposed method achieves the highest compression efficiency on the Tanks&Templates dataset [19], as illustrated in Table 1. Specifically, compared with 3DGS [17], our method achieves a significant compression ratio, ranging from  $45.25 \times to 73.75 \times$ , with a size reduction up to 428.49 MB. These results highlight the effectiveness of our proposed CompGS. Moreover, our method surpasses existing compression methods [10, 20, 33, 34], with the highest rendering quality, i.e., 23.70 dB, and the smallest bitstream size. This advancement stems from comprehensive utilization of the hybrid primitive structure and the rate-constrained optimization, which effectively facilitate compact representations of 3D scenes.

Table 2 shows the quantitative results on the Deep Blending dataset [12]. Compared with 3DGS [17], the proposed method achieves remarkable compression ratios, from  $75.94 \times$  to  $110.45 \times$ . Meanwhile, the proposed method realizes a 0.15 dB improvement in rendering quality at the highest bitrate point, potentially attributed to the integra-

tion of feature embeddings and neural networks. Furthermore, the proposed method achieves further bitrate savings compared to existing compression methods [10, 20, 33, 34]. Consistent results are observed on the Mip-NeRF 360 dataset [4], wherein our method considerably reduces the bitrate consumption, down from 788.98 MB to at most 16.50 MB, correspondingly, culminating in a compression ratio up to 89.35×. Additionally, our method demonstrates a remarkable improvement in bitrate consumption over existing methods [10, 20, 33, 34]. Notably, within the Stump scene of the Mip-NeRF 360 dataset [4], our method significantly reduces the model size from 1149.30 MB to 6.56 MB, achieving an extraordinary compression ratio of  $175.20 \times$ . This exceptional outcome demonstrates the effectiveness of the proposed method and its potential for practical implementation of Gaussian splatting schemes. Moreover, we present the rate-distortion curves to intuitively demonstrate the superiority of the proposed method. It can be observed from Figure 6 that our method achieves remarkable size reduction and competitive rendering quality as compared to other methods [10, 17, 20, 33, 34]. Detailed performance comparisons for each scene are provided in the Appendix to further substantiate the advancements realized by the proposed method.

**Qualitative Results**. Figure 7 illustrates the qualitative comparison of the proposed method and other compression methods [10, 20, 33, 34], with specific details zoomed in. It can be observed that the rendered images obtained by the proposed method exhibit clearer textures and edges.

#### 4.3. Ablation Studies

Effectiveness on hybrid primitive structure. The hybrid primitive structure is proposed to exploit a limited number of anchor primitives to proficiently predict attributes of the remaining coupled primitives, thus enabling an efficient representation of these coupled primitives by compact residual embeddings. To verify the effectiveness of the hybrid primitive structure, we incorporate it into the




Figure 7. Qualitative results of the proposed method compared to existing compression methods [10, 20, 33, 34].

Table 4. Ablation studies on the	Tanks&Templates dataset [19].
----------------------------------	-------------------------------

Hybrid Primitive	Rate-constrained	Train				Truck			
Structure	Optimization	PSNR (dB)	SSIM	LPIPS	Size (MB)	PSNR (dB)	SSIM	LPIPS	Size (MB)
×	×	22.02	0.81	0.21	257.44	25.41	0.88	0.15	611.31
$\checkmark$	×	22.15	0.81	0.23	48.58	25.20	0.86	0.19	30.38
$\checkmark$	$\checkmark$	22.12	0.80	0.23	8.60	25.28	0.87	0.18	10.61

baseline 3DGS [17], and the corresponding results on the Tanks&Templates dataset [19] are depicted in Table 4. It can be observed that the hybrid primitive structure greatly prompts the compactness of 3D scene representations, exemplified by a reduction of bitstream size from 257.44 MB to 48.58 MB for the *Train* scene and from 611.31 MB down to 30.38 MB for the *Truck* scene. This is because the devised hybrid primitive structure can effectively eliminate the redundancies among primitives, thus achieving compact 3D scene representation.

Furthermore, we provide bitstream analysis of our method on the *Train* scene in Figure 8. It can be observed that the bit consumption of coupled primitives is close to that of anchor primitives across multiple bitrate points, despite the significantly higher number of coupled primitives compared to anchor primitives. Notably, the average bit consumption of coupled primitives is demonstrably lower than that of anchor primitives, which benefits from the compact residual representation employed by the coupled primitives. These findings further underscore the superiority of the hybrid primitive structure in achieving compact 3D scene representation.

**Effectiveness on rate-constrained optimization.** The rate-constrained optimization is devised to effectively improve the compactness of our primitives via minimizing the rate-distortion loss. To evaluate its effectiveness, we incor-

porate it with the hybrid primitive structure, establishing the framework of our proposed method. As shown in Table 4, the employment of rate-constrained optimization leads to a further reduction of the bitstream size from 48.58 MB to 8.60 MB for the *Train* scene, equal to an additional bitrate reduction of 82.30%. On the *Truck* scene, a substantial decrease of 65.08% in bitrate is achieved. The observed bitrate efficiency can be attributed to the capacity of the proposed method to learn compact primitive representations through rate-constrained optimization.

Effectiveness of Residual embeddings. Recent work [27] introduces a primitive derivation paradigm, whereby anchor primitives are used to generate new primitives. To demonstrate our superiority over this paradigm, we devise a variant, named "w.o. Res. Embed.", which adheres to such primitive derivation paradigm [27] by removing the residual embeddings within coupled primitives. The experimental results on the Train scene of Tanks&Templates dataset [19], as shown in Table 5, reveal that, this variant fails to obtain satisfying rendering quality and inferiors to our method. This is because such indiscriminate derivation of coupled primitives can hardly capture unique characteristics of coupled primitives. In contrast, our method can effectively represent such characteristics by compact residual embeddings.

Proportion of coupled primitives. We conduct ab-

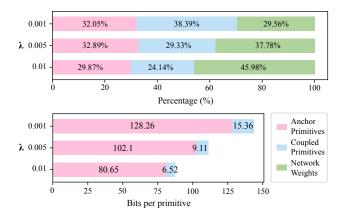


Figure 8. Bitstream analysis at multiple bitrate points. The upper figure illustrates the proportion of different components within bitstreams, and the bottom figure quantifies the bit consumption per anchor primitive and per coupled primitive.

Table 5. Ablation studies on the residual embeddings.

	PSNR (dB)	SSIM	LPIPS	Size (MB)
w.o. Res. Embed.	20.50	0.73	0.31	5.75
Proposed	21.49	0.78	0.26	5.51

lations on the *Train* scene from the Tanks&Templates dataset [19] to investigate the impact of the proportion of coupled primitives. Specifically, we adjust the proportion of coupled primitives by manipulating the number of coupled primitives K associated with each anchor primitive. As shown in Table 6, the case with K = 10 yields the best rendering quality, which prompts us to set K to 10 in our experiments. Besides, the increase of K from 10 to 15 leads to a rendering quality degradation of 0.22 dB. This might be because excessive coupled primitives could lead to an inaccurate prediction.

### 4.4. Complexity Analysis

Table 7 reports the complexity comparisons between the proposed method and existing compression methods [10,20, 33, 34] on the Tanks&Templates dataset [19]. In terms of training time, the proposed method requires an average of 37.83 minutes for training, which is shorter than the method proposed by Lee et al. [20] and longer than other methods. This might be attributed to that the proposed method needs to optimize both primitives and neural networks. Additionally, the encoding and decoding times of the proposed method are both less than 10 seconds, which illustrates the practicality of the proposed method for real-world applications. In line with comparison methods, the per-view rendering time of the proposed method averages 5.32 milliseconds, due to the utilization of highly-parallel splatting rendering algorithm [44].

Table 6. Ablation studies on the proportion of coupled primitives.

K	PSNR (dB)	SSIM	LPIPS	Size (MB)
5	22.04	0.80	0.24	7.87
10	22.12	0.80	0.23	8.60
15	21.90	0.80	0.24	8.28

Table 7. Complexity comparison on the Tanks&Templates dataset [19].

Methods	Train (min)	Enc-time (s)	Dec-time (s)	Render (ms)	
Navaneet et al. [33]	14.38	68.29	12.32	9.88	
Niedermayr et al. [34]	15.50	2.23	0.25	9.74	
Lee et al. [20]	44.70	1.96	0.18	6.60	
Girish et al. [10]	8.95	0.54	0.64	6.96	
Proposed	37.83	6.27	4.46	5.32	

### 5. Conclusion

This work proposes a novel 3D scene representation method, Compressed Gaussian Splatting (CompGS), which utilizes compact primitives for efficient 3D scene representation with remarkably reduced size. Herein, we tailor a hybrid primitive structure for compact scene modeling, wherein coupled primitives are proficiently predicted by a limited set of anchor primitives and thus, encapsulated into succinct residual embeddings. Meanwhile, we develop a rate-constrained optimization scheme to further improve the compactness of primitives. In this scheme, the primitive rate model is established via entropy estimation, and the rate-distortion cost is then formulated to optimize these primitives for an optimal trade-off between rendering efficacy and bitrate consumption. Incorporated with the hybrid primitive structure and rate-constrained optimization, our CompGS outperforms existing compression methods, achieving superior size reduction without compromising rendering quality.

#### References

- Johannes Ballé, Valero Laparra, and Eero P Simoncelli. Endto-end optimized image compression. In *Proceedings of the International Conference on Learning Representations*, pages 1–12, 2017.
- [2] Johannes Ballé, David Minnen, Saurabh Singh, Sung Jin Hwang, and Nick Johnston. Variational image compression with a scale hyperprior. In *Proceedings of the International Conference on Learning Representations*, pages 1–13, 2018.
- [3] Jonathan T Barron, Ben Mildenhall, Matthew Tancik, Peter Hedman, Ricardo Martin-Brualla, and Pratul P Srinivasan. Mip-nerf: A multiscale representation for anti-aliasing neural radiance fields. In *Proceedings of the IEEE/CVF Inter-*

national Conference on Computer Vision, pages 5855–5864, 2021.

- [4] Jonathan T Barron, Ben Mildenhall, Dor Verbin, Pratul P Srinivasan, and Peter Hedman. Mip-nerf 360: Unbounded anti-aliased neural radiance fields. In *Proceedings of the IEEE/CVF Conference on Computer Vision and Pattern Recognition*, pages 5470–5479, 2022.
- [5] Jean Bégaint, Fabien Racapé, Simon Feltman, and Akshay Pushparaja. Compressai: a pytorch library and evaluation platform for end-to-end compression research. arXiv preprint arXiv:2011.03029, pages 1–9, 2020.
- [6] Benjamin Bross, Ye-Kui Wang, Yan Ye, Shan Liu, Jianle Chen, Gary J Sullivan, and Jens-Rainer Ohm. Overview of the versatile video coding (vvc) standard and its applications. *IEEE Transactions on Circuits and Systems for Video Technology*, 31(10):3736–3764, 2021.
- [7] Duo Chen, Zixin Tang, and Yiguang Liu. Cyclical fusion: Accurate 3d reconstruction via cyclical monotonicity. In Proceedings of the ACM International Conference on Multimedia, pages 3955–3964, 2022.
- [8] Kai Cheng, Xiaoxiao Long, Kaizhi Yang, Yao Yao, Wei Yin, Yuexin Ma, Wenping Wang, and Xuejin Chen. Gaussianpro: 3d gaussian splatting with progressive propagation. arXiv preprint arXiv:2402.14650, pages 1–11, 2024.
- [9] Zhiwen Fan, Kevin Wang, Kairun Wen, Zehao Zhu, Dejia Xu, and Zhangyang Wang. Lightgaussian: Unbounded 3d gaussian compression with 15x reduction and 200+ fps. arXiv preprint arXiv:2311.17245, pages 1–16, 2023.
- [10] Sharath Girish, Kamal Gupta, and Abhinav Shrivastava. Eagles: Efficient accelerated 3d gaussians with lightweight encodings. arXiv preprint arXiv:2312.04564, pages 1–10, 2023.
- [11] Abdullah Hamdi, Luke Melas-Kyriazi, Guocheng Qian, Jinjie Mai, Ruoshi Liu, Carl Vondrick, Bernard Ghanem, and Andrea Vedaldi. Ges: Generalized exponential splatting for efficient radiance field rendering. arXiv preprint arXiv:2402.10128, 2024.
- [12] Peter Hedman, Julien Philip, True Price, Jan-Michael Frahm, George Drettakis, and Gabriel Brostow. Deep blending for free-viewpoint image-based rendering. ACM Transactions on Graphics, 37(6):1–15, 2018.
- [13] Zhihua Hu, Bo Duan, Yanfeng Zhang, Mingwei Sun, and Jingwei Huang. Mvlayoutnet: 3d layout reconstruction with multi-view panoramas. In *Proceedings of the ACM International Conference on Multimedia*, pages 1289–1298, 2022.
- [14] Zhihao Hu, Dong Xu, Guo Lu, Wei Jiang, Wei Wang, and Shan Liu. Fvc: An end-to-end framework towards deep video compression in feature space. *IEEE Transactions* on Pattern Analysis and Machine Intelligence, 45(4):4569– 4585, 2022.
- [15] Letian Huang, Jiayang Bai, Jie Guo, and Yanwen Guo. Gs++: Error analyzing and optimal gaussian splatting. arXiv preprint arXiv:2402.00752, pages 1–18, 2024.
- [16] Wei Jiang, Jiayu Yang, Yongqi Zhai, Peirong Ning, Feng Gao, and Ronggang Wang. Mlic: Multi-reference entropy model for learned image compression. In *Proceedings of the ACM International Conference on Multimedia*, pages 7618– 7627, 2023.

- [17] Bernhard Kerbl, Georgios Kopanas, Thomas Leimkühler, and George Drettakis. 3d gaussian splatting for real-time radiance field rendering. ACM Transactions on Graphics, 42(4):1–14, 2023.
- [18] Diederik P. Kingma and Jimmy Ba. Adam: A method for stochastic optimization. In *Proceedings of the International Conference on Learning Representations*, pages 1–11, 2015.
- [19] Arno Knapitsch, Jaesik Park, Qian-Yi Zhou, and Vladlen Koltun. Tanks and temples: Benchmarking large-scale scene reconstruction. ACM Transactions on Graphics, 36(4):1–13, 2017.
- [20] Joo Chan Lee, Daniel Rho, Xiangyu Sun, Jong Hwan Ko, and Eunbyung Park. Compact 3d gaussian representation for radiance field. arXiv preprint arXiv:2311.13681, pages 1– 10, 2023.
- [21] Deqi Li, Shi-Sheng Huang, Tianyu Shen, and Hua Huang. Dynamic view synthesis with spatio-temporal feature warping from sparse views. In *Proceedings of the ACM International Conference on Multimedia*, pages 1565–1576, 2023.
- [22] Jiahao Li, Bin Li, and Yan Lu. Deep contextual video compression. In Proceedings of the Advances in Neural Information Processing Systems, pages 18114–18125, 2021.
- [23] Jiahao Li, Bin Li, and Yan Lu. Hybrid spatial-temporal entropy modelling for neural video compression. In *Proceedings of the ACM International Conference on Multimedia*, pages 1503–1511, 2022.
- [24] Jiahao Li, Bin Li, and Yan Lu. Neural video compression with diverse contexts. In Proceedings of the IEEE/CVF Conference on Computer Vision and Pattern Recognition, pages 22616–22626, 2023.
- [25] Li Li, Houqiang Li, Dong Liu, Zhu Li, Haitao Yang, Sixin Lin, Huanbang Chen, and Feng Wu. An efficient fourparameter affine motion model for video coding. *IEEE Transactions on Circuits and Systems for Video Technology*, 28(8):1934–1948, 2017.
- [26] Zhiqian Lin, Jiangke Lin, Lincheng Li, Yi Yuan, and Zhengxia Zou. High-quality 3d face reconstruction with affine convolutional networks. In *Proceedings of the ACM International Conference on Multimedia*, pages 2495–2503, 2022.
- [27] Tao Lu, Mulin Yu, Linning Xu, Yuanbo Xiangli, Limin Wang, Dahua Lin, and Bo Dai. Scaffold-gs: Structured 3d gaussians for view-adaptive rendering. arXiv preprint arXiv:2312.00109, pages 1–11, 2023.
- [28] Ben Mildenhall, Pratul P Srinivasan, Matthew Tancik, Jonathan T Barron, Ravi Ramamoorthi, and Ren Ng. Nerf: Representing scenes as neural radiance fields for view synthesis. *Communications of the ACM*, 65(1):99–106, 2021.
- [29] David Minnen, Johannes Ballé, and George D Toderici. Joint autoregressive and hierarchical priors for learned image compression. In *Proceedings of the Advances in Neural Information Processing Systems*, pages 10771–10780, 2018.
- [30] David Minnen and Saurabh Singh. Channel-wise autoregressive entropy models for learned image compression. In *Proceedings of the IEEE International Conference on Image Processing*, pages 3339–3343, 2020.

- [31] Alistair Moffat, Radford M Neal, and Ian H Witten. Arithmetic coding revisited. ACM Transactions on Information Systems, 16(3):256–294, 1998.
- [32] Thomas Müller, Alex Evans, Christoph Schied, and Alexander Keller. Instant neural graphics primitives with a multiresolution hash encoding. ACM Transactions on Graphics, 41(4):1–15, 2022.
- [33] KL Navaneet, Kossar Pourahmadi Meibodi, Soroush Abbasi Koohpayegani, and Hamed Pirsiavash. Compact3d: Compressing gaussian splat radiance field models with vector quantization. arXiv preprint arXiv:2311.18159, pages 1–12, 2023.
- [34] Simon Niedermayr, Josef Stumpfegger, and Rüdiger Westermann. Compressed 3d gaussian splatting for accelerated novel view synthesis. arXiv preprint arXiv:2401.02436, pages 1–10, 2023.
- [35] Adam Paszke, Sam Gross, Francisco Massa, Adam Lerer, James Bradbury, Gregory Chanan, Trevor Killeen, Zeming Lin, Natalia Gimelshein, Luca Antiga, et al. Pytorch: An imperative style, high-performance deep learning library. In *Proceedings of the Advances in Neural Information Processing Systems*, pages 8026–8037, 2019.
- [36] Johannes L Schonberger and Jan-Michael Frahm. Structurefrom-motion revisited. In *Proceedings of the IEEE Conference on Computer Vision and Pattern Recognition*, pages 4104–4113, 2016.
- [37] Sebastian Schwarz, Marius Preda, Vittorio Baroncini, Madhukar Budagavi, Pablo Cesar, Philip A Chou, Robert A Cohen, Maja Krivokuća, Sébastien Lasserre, Zhu Li, et al. Emerging mpeg standards for point cloud compression. *IEEE Journal on Emerging and Selected Topics in Circuits and Systems*, 9(1):133–148, 2018.
- [38] Zhou Wang, Alan C Bovik, Hamid R Sheikh, and Eero P Simoncelli. Image quality assessment: From error visibility to structural similarity. *IEEE Transactions on Image Processing*, 13(4):600–612, 2004.
- [39] Wenpeng Xing and Jie Chen. Mvsplenoctree: Fast and generic reconstruction of radiance fields in plenoctree from multi-view stereo. In *Proceedings of the ACM International Conference on Multimedia*, pages 5114–5122, 2022.
- [40] Lior Yariv, Peter Hedman, Christian Reiser, Dor Verbin, Pratul P Srinivasan, Richard Szeliski, Jonathan T Barron, and Ben Mildenhall. Bakedsdf: Meshing neural sdfs for realtime view synthesis. In *Proceedings of the ACM SIGGRAPH*, pages 1–9, 2023.
- [41] Zehao Yu, Anpei Chen, Binbin Huang, Torsten Sattler, and Andreas Geiger. Mip-splatting: Alias-free 3d gaussian splatting. arXiv:2311.16493, pages 1–10, 2023.
- [42] Richard Zhang, Phillip Isola, Alexei A Efros, Eli Shechtman, and Oliver Wang. The unreasonable effectiveness of deep features as a perceptual metric. In *Proceedings of the IEEE Conference on Computer Vision and Pattern Recognition*, pages 586–595, 2018.
- [43] Zhaobin Zhang, Semih Esenlik, Yaojun Wu, Meng Wang, Kai Zhang, and Li Zhang. End-to-end learning-based image compression with a decoupled framework. *IEEE Transactions on Circuits and Systems for Video Technology*, pages 1–14, 2023.

[44] Matthias Zwicker, Hanspeter Pfister, Jeroen Van Baar, and Markus Gross. Ewa splatting. *IEEE Transactions on Visualization and Computer Graphics*, 8(3):223–238, 2002.

# A. Per-scene Results on Evaluation Datasets

We provide per-scene evaluation results between our method and comparison methods [10, 17, 20, 33, 34] on the three used datasets. We focus on scene-by-scene comparisons to evaluate the effectiveness of the proposed CompGS in various scenarios.

Specifically, Table 8 illustrates the comparison results on two scenes, namely *Train* and *Truck*. It can be observed that our method attains  $29.93 \times$  compression ratio on the *Train* scene, and achieves more than 37.59% size reduction as compared to the most advanced compression method [34]. Similarly, the proposed CompGS demonstrates superior compression performance on the *Truck* scene, attaining a compression ratio of  $57.62 \times$  while maintaining comparable rendering quality.

Additionally, Table 9 presents the results on the Deep Blending dataset [12]. For the *DrJohnson* scene, our approach successfully reduces the data size from 782.10 MB to 8.21 MB without compromising visual quality. Meanwhile, our method achieves significant compression advancements on the *Playroom* scene, exhibiting a compression ratio ranging from 76.91× to  $108.67\times$  and decreasing the data size to under 8 MB from the original 549.88 MB.

Moreover, Table 10 depicts the evaluation results on the Mip-NeRF 360 dataset [4]. Our framework achieves a remarkable average compression ratio of up to  $89.35 \times$ . Specifically, the proposed CompGS exhibits substantial bitrate reductions for scenes such as Bicycle and Garden, lowering the size from 1431.12 MB and 1383.79 MB to 21.74 MB and 28.66 MB, respectively, while preserving rendering quality. It is noteworthy that for the Stump scene, our proposed CompGS demonstrates exceptional performance with a compression ratio of  $175.20 \times$ . This might be attributed to the inherent local similarities within this particular scene. For the scenes that have smaller sizes such as the Room, Counter, and Bonsai scenes with sizes ranging from 285.04 MB to 366.62 MB, our method still achieves a compression ratio of 41.43×, 29.66×, and 25.25×, respectively.

The per-scene evaluation demonstrates the versatility and efficacy of the proposed CompGS across various scenes on the prevalent datasets [4, 12, 19]. Our method consistently achieves superior compression ratios compared to existing techniques [10, 17, 20, 33, 34], highlighting its potential for real-world applications.

Table 8. Per-scene Results on the Tanks&Templates dataset [19].

Methods		Train							
memous	PSNR (dB)	SSIM	LPIPS	Size (MB)					
Kerbl et al. [17]	22.02	0.81	0.21	257.44					
Navaneet et al. [33]	21.63	0.80	0.22	27.54					
Niedermayr et al. [34]	21.92	0.81	0.22	13.78					
Lee et al. [20]	21.69	0.80	0.24	37.38					
Girish et al. [10]	21.68	0.80	0.23	24.67					
	22.12	0.80	0.23	8.60					
Proposed	21.82	6.72							
	21.49	21.49 0.78 0.26							
Methods	Truck								
111011040	PSNR (dB)	SSIM	LPIPS	Size (MB)					
Kerbl et al. [17]	25.41	0.88 0.15		611.31					
Navaneet et al. [33]	25.04	0.88	0.16	66.48					
Niedermayr et al. [34]	25.24	0.88	0.15	21.51					
Lee et al. [20]	25.10	0.87	0.16	41.55					
Girish et al. [10]	25.10	0.87	0.17	42.46					
	25.28	0.87	0.18	10.61					
Proposed	24.97	0.86	0.20	7.82					
	24.72	0.85	0.21	6.27					

Table 9. Per-scene Results on the Deep Blending dataset [12].

Methods	DrJohnson							
Wiethous	PSNR (dB)	SSIM	LPIPS	Size (MB)				
Kerbl et al. [17]	29.14	0.90	0.24	782.10				
Navaneet et al. [33]	29.34	0.90	0.25	85.10				
Niedermayr et al. [34]	29.03	0.90	0.25	27.86				
Lee et al. [20]	29.26	0.90	0.25	48.11				
Girish et al. [10]	29.52	0.91	0.24	80.09				
	29.33	0.90	0.27	10.38				
Proposed	29.21	8.21						
	28.99	28.99 0.90 0.28						
Methods	Playroom							
	PSNR (dB)	SSIM	LPIPS	Size (MB)				
Kerbl et al. [17]	29.94	0.91	0.24	549.88				
Navaneet et al. [33]	30.43	0.91	0.24	59.82				
Niedermayr et al. [34]	29.86	0.91	0.25	19.88				
Lee et al. [20]	30.38	0.91	0.25	38.17				
Girish et al. [10]	30.27	0.91	0.25	43.28				
	30.04	0.90	0.29	7.15				
Proposed	29.59	0.89	0.30	5.43				
	29.61	0.89	0.31	5.06				

Methods		Bic	ycle			Flov	vers			Gai	den	
memous	PSNR (dB)	SSIM	LPIPS	Size (MB)	PSNR (dB)	SSIM	LPIPS	Size (MB)	PSNR (dB)	SSIM	LPIPS	Size (MB)
Kerbl et al. [17]	25.18	0.77	0.21	1431.12	21.55	0.61	0.34	858.08	27.39	0.87	0.11	1383.79
Navaneet et al. [33]	24.99	0.76	0.23	158.14	21.29	0.59	0.35	92.93	27.05	0.86	0.12	153.50
Niedermayr et al. [34]	24.99	0.75	0.23	46.77	21.27	0.59	0.35	31.19	26.98	0.85	0.14	46.63
Lee et al. [20]	24.82	0.74	0.25	64.32	21.07	0.57	0.38	51.23	26.89	0.84	0.14	63.41
Girish et al. [10]	24.80	0.74	0.25	102.32	21.11	0.58	0.37	63.83	26.81	0.84	0.15	76.21
	24.70	0.74	0.26	21.74	21.31	0.58	0.35	25.44	27.45	0.85	0.13	28.66
Proposed	24.42	0.72	0.28	15.05	21.18	0.57	0.37	17.27	27.07	0.84	0.15	17.73
	24.21	0.71	0.30	12.30	20.97	0.55	0.39	12.85	26.74	0.83	0.17	15.41
		Stu	mp			Tree	Hill			Ro	om	
	PSNR (dB)	SSIM	LPIPS	Size (MB)	PSNR (dB)	SSIM	LPIPS	Size (MB)	PSNR (dB)	SSIM	LPIPS	Size (MB)
Kerbl et al. [17]	26.56	0.77	0.22	1149.30	22.49	0.63	0.33	893.52	31.44	0.92	0.22	366.62
Navaneet et al. [33]	26.53	0.77	0.23	126.12	22.50	0.63	0.34	97.24	31.05	0.91	0.23	39.01
Niedermayr et al. [34]	26.31	0.76	0.25	39.88	22.45	0.62	0.35	33.24	31.15	0.91	0.23	14.67
Lee et al. [20]	26.28	0.76	0.26	56.63	22.59	0.63	0.34	61.29	30.76	0.91	0.23	34.26
Girish et al. [10]	26.44	0.76	0.24	104.52	22.56	0.63	0.35	78.21	31.52	0.92	0.23	36.13
	26.24	0.75	0.26	12.02	23.11	0.64	0.33	20.02	30.85	0.91	0.23	8.85
Proposed	26.05	0.74	0.28	8.23	23.05	0.64	0.35	12.63	30.14	0.90	0.25	6.76
	25.78	0.72	0.30	6.56	22.94	0.62	0.37	10.23	29.88	0.89	0.26	5.58
		Cou	nter		Kitchen			Bonsai				
	PSNR (dB)	SSIM	LPIPS	Size (MB)	PSNR (dB)	SSIM	LPIPS	Size (MB)	PSNR (dB)	SSIM	LPIPS	Size (MB)
Kerbl et al. [17]	28.99	0.91	0.20	285.04	31.34	0.93	0.13	426.82	32.16	0.94	0.20	297.50
Navaneet et al. [33]	28.24	0.90	0.22	30.48	30.53	0.92	0.14	45.82	31.21	0.93	0.22	31.65
Niedermayr et al. [34]	28.69	0.90	0.21	13.58	30.75	0.92	0.14	18.46	31.48	0.93	0.21	13.08
Lee et al. [20]	28.60	0.90	0.22	34.49	30.50	0.92	0.14	45.36	31.92	0.93	0.22	35.40
Girish et al. [10]	28.32	0.90	0.22	31.73	30.40	0.92	0.14	56.64	31.38	0.93	0.22	36.22
	29.09	0.90	0.22	9.61	30.82	0.92	0.15	10.39	31.80	0.93	0.22	11.78
Proposed	28.40	0.89	0.24	6.96	30.00	0.90	0.16	6.88	30.76	0.92	0.24	7.63
	27.73	0.87	0.26	5.41	29.29	0.89	0.18	5.55	29.79	0.91	0.26	5.56

Table 10. Per-scene Results on the Mip-NeRF 360 dataset [4].