Few-shot Name Entity Recognition on StackOverflow

Xinwei Chen

Department of Electronical and Computer Engineering University of Illinois at Urbana Champaign Urbana, USA xinweic2@illinois.edu

Jiangjian Guo Department of Computer Science and Engineering University of California San Diego La Jolla, US j9guo@ucsd.edu

Abstract—StackOverflow, with its vast question repository and limited labeled examples, raise an annotation challenge for us. We address this gap by proposing RoBERTa+MAML, a few-shot named entity recognition (NER) method leveraging meta-learning. Our approach, evaluated on the StackOverflow NER corpus (27 entity types), achieves a 5% F1 score improvement over the baseline. We improved the results further domain-specific phrase processing enhance results.

Index Terms—Name Entity Recognition, Meta Learning, Prompt Learning, Few-shot NER, StackOverflow, NLP

I. INTRODUCTION

The increasement of programming content on the internet presents challenges in understanding and extracting software related information. StackOverflow, as the largest programming forum, has over 15 million software related questions. To comprehend this vast corpus effectively, identifying named entities (NEs) is crucial. However, fully supervised learning for named entities recognition (NER) in domain-specific contexts demands extensive labeled data, which is resource-intensive. In response, we propose a few-shot learning approach for fine-grained NER, enabling effective entity recognition with minimal annotated training data. Our method can be applied to software domain tasks such as information retrieval, question answering, and article summarization.

ine-grained NER [1] means classifying entities into more specific classes. And sometimes, the structure of labeled data is heuristic. Therefore, it increases the difficulty of annotating entities. Given the high cost of manual labeling, few-shot learning emerges as a practical solution. By training models with minimal annotated examples, we achieve accurate and efficient fine-grained NER. In this paper, we present a study that investigates the Few-shot name entity reorganization in the software-related domain. We demonstrate the effectiveness of our method on the StackOverflow dataset [2]. We proposed a software-related Few-shot NER model that uses the attention network to extract corpus-level information from the code snippets and generate the very first results when identifying Kun Li

Department of Computer Science University of Illinois at Urbana Champaign Urbana, USA kunli3@illinois.edu

Tianyou Song Department of Computer Science Columbia University New York, USA tianyou.song@columbia.edu

20 types of software-related named entities. Our contributions include:

- We propose an entity label interpretation module with a few-shot instance for software-related entities
- On the StackOverflow dataset we generate the very first result

II. RELATED WORKS

Several studies have been done on the software knowledge base. For example, finding better quality measurement of a question in StackOverflow [3], finding related questions and answers in StackOverflow [4]. However, their research lacks NLP techniques for identifying software-related name entities with natural language corpus.

There also several works have been done in NER, [5], [6] studied information retrieval and ontology on a specific domain. [7] propose a domain portable zero-shot learning for NER in task-oriented agents. Recently, deep learning has become popular in NER, especially with self-supervised pre-trained language models (PLMs) such as BERT [8] and RoBERTa [9]. Despite PLMs, NER is a labor-intensive, time-consuming task, which requires domain knowledge experts to annotate a large corpus of domain labels as a train and test set to make the model well. Several studies have been done in Few-shot Fine-Grained NER. [10] develop an effective prompt-learning pipeline to predict the type of entities. Another method is using a type-based contextualized instance generator to enlarge the training set and use KL divergence to calculate the loss of newly generated instances [11]. [12] use a discovery algorithm that leverage relevance of the published works. [13], [14] use generative graph learning to find the relevance of entity. However, to our knowledge, no work has been done on software in-domain Few-shot Fine-Grained NER.

There is also a fine-grained NER corpus for the computer programming domain [2]. The goal of StackOverflow NER is to identify software in-domain name entities. They trained indomain Bert and combined it with contextual word embeddings and domain-specific embeddings.

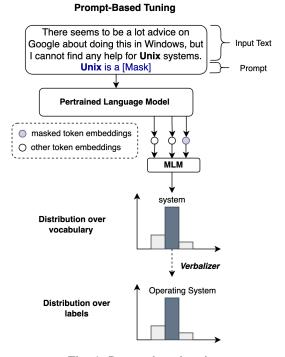


Fig. 1: Prompt based tuning

a) Prompt Learning: Prompt Learning transfers traditional NLP tasks into prediction problems. The model needs to predict information for unfilled slots. For few-shot entity typing tasks, [10], [11] add a prompt template containing the entity mentioned after the original sentence.

b) Meta Learning: : Meta-Learning describes as "learn to learn" While training good model requires abundant labeled data, for the in-domain task, annotations are limited. Metalearning method can enable model adaptation or generalization to noval tasks encountered during training. [15] applied metalearning to Few-Shot NER. They initialized entity detection models using model-agnostic meta-learning (MAML) and proposed MAML-ProtoNet for few-shot entity typing, bridging domain gaps.

III. METHOD

To our best knowledge, there is no few-shot entity typing research that has been done on this StackOverflowNER dataset. Tabassum explored the supervised method on this corpus [2]. However, there are several limitations. First, for in-domain tasks, it is labor-intensive, time-consuming, we usually need domain experts to do annotation. Second, it takes them more than 1 month to train in-domain BERT on 152 million sentences from StackOverflow. We explore two models to do few-shot learning on this corpus. The first one is the prompt-based finetuning model. Second one is to add a meta-learning method for domain-specific tasks.

A. Few-shot Entity Typing

In this section, we will define the problem of Few-shot Entity Typing, which means identifying the type of entities in the sentence with few-shot training data. The input is a sequence of text tokens, $\mathbf{x} = \{t_1, t_2, ..., \mathbf{m}, ..., t_T\}$, where $m = \{t_i, ..., t_j\}$ is an entity sequence contains (j - i + 1) tokens, T is the total number of tokens in the sentence. The output is the label of the entity type $y \in Y$, Y is the label set $\{y_1, ..., y_n\}$, indicating n categories. K-shot learning means there are K training examples for each category. We can denote the training dataset as Equation 1, where **m** is a [MASK].

$$\mathcal{D} = \{(x_i, \mathbf{m}_i, y_i)\}_{i=1}^{|\mathcal{Y}| \times K} \tag{1}$$

B. Prompt Based Fine-tuning

We choose the method proposed by Huang as our baseline model [11]. The framework of prompt based fine-tuning is shown in Figure 1. Traditional supervised learning trains a model by using given input x to predict the output y as P(y|x). For prompt learning, we need a template that owns unfilled information. We usually use [MASK] token to represent an unfilled slot. For example, a valid template can be as Equation 2,

$$T_c(\mathbf{x}, \mathbf{m}) = \mathbf{x} \tag{2}$$

After adding a template, the classification problem becomes a prediction problem. Input the sentence with the corresponding template into pre-trained language model encoder θ_0 such as RoBERTa. We can get the contextualized representation h_m for the [MASK] token as shown in Equation 3,

$$\mathbf{h} = f_{\theta_0(x)} \tag{3}$$

We need to choose what word can take replace of [MASK]token. By taking the contextualized representation h_m , the Masked Language Model head is able to get the probability distribution over the entire vocabulary \mathcal{V} . We can use the Softmax function to normalize the distribution of words. We can get the probability of a word by giving the contextualized representation h_m of [MASK] as shown in Equation 4,

$$p(w|\mathbf{h}) = Softmax(E\sigma(W_1\mathbf{h} + \mathbf{b}_1))$$
(4)

where $E \in \mathbb{R}^{|V| \times h}$ is the embedding matrix; $\sigma(\cdot)$ is the activation function; $W_1 \in \mathbb{R}^{h \times h}$ and $b_1 \in \mathbb{R}^h$ are from pre-trained Masked Language Model.

After getting the probability of each word w in the vocabulary \mathcal{V} . We use a verbalizer to map the prediction over vocabulary to the prediction over labels. We can compute the probability of each label given the probability of each word in the vocabulary as shown in Equation 5,

$$p(y|\mathbf{x}) = \frac{1}{|\mathcal{V}_y|} \sum_{w_i \in \mathcal{V}_y} \eta_i p(w_i|\mathbf{h})$$
(5)

We use KL-Divergence as our loss function. The training objective is minimizing the KL-Divergence loss as shown in 6,

$$D_{KL}(p(Y^{pre}|x)||p(Y^{target}|x))$$
(6)

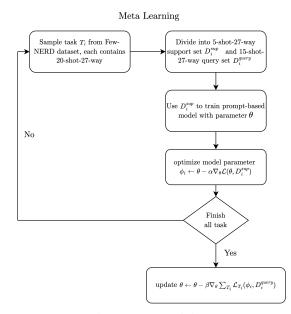


Fig. 2: Meta Training

where Y^{pre} is the distribution over labels, and Y^{target} is one-hot encoding of target label.

C. Model-Agnostic Meta-Learning

To improve the performance for the domain-specific task, we add a meta-learning module. The general philosophy of meta-learning is that the model is trained on multitasks to get better parameter initialization. Therefore, the model is able to make quick progress on new domain tasks. Therefore, we apply Model-Agnostic Meta-Learning (MAML) algorithm [16] in our task. The meta-learning procedure consists of two parts: meta-training on ξ_{train} and meta-testing on ξ_{test} . A common expression K-shot-N-way learning means there are N categories and each category contains K examples. For meta-learning, K should be the same in the meta-training task and meta-testing task. And for better generalization ability, N in the meta-training task should be the same or larger than that in the meta-testing task.

1) Meta-Training: In the meta-training phase, the model is trained in the general domain dataset. The process of meta-training is shown in Figure 2. Specifically, we finetune the model on N tasks. For each task, we sample (D_i^{sup}, D_i^{query}) from ξ_{train} and perform inner update as shown in Equation 7,

$$\phi_i \leftarrow \theta - \alpha \nabla_\theta \mathcal{L}(\theta, D_i^{sup}) \tag{7}$$

where α is the inner update learning rate

For better computing speed, we use a one-step gradient update. We then evaluate ϕ_i on the D_i^{query} and execute metaupdate by aggregating losses in all tasks as shown in Equation 8,

$$\sum_{T_i} \mathcal{L}_{T_i}(\phi_i, D_i^{query}) \tag{8}$$

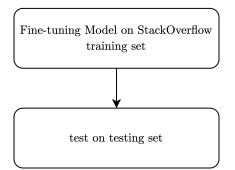


Fig. 3: Meta Testing

Input	Category
[JSP] code is .	Library
Thanks, [AJ]	User Name
This is my part of my [xml] file	File Type
Code to implement the [WindRose] :	Class Name
Ditto for JmenuBar, [JMenu].	Library Class
I am working on [SLES] 11 .	OS
Your [main] method then becomes	Function Name
Use [tab] during this process.	Keyboard IP

TABLE I: Dataset Example

and update the model parameter ∇_{θ} as the follow Equation 9,

$$\theta \leftarrow \theta - \beta \nabla_{\theta} \sum_{T_i} \mathcal{L}_{T_i}(\phi_i, D_i^{query})$$
 (9)

where β is the learning rate of meta-learning.

2) *Meta-Testing:* In meta-testing, we use an updated parameter to finetune the model on the StackOverflow training dataset and make a prediction on the testing dataset. The process of meta-testing is shown in Figure 3.

IV. EXPERIMENT

A. Dataset

In this task, we will use StackOverflow NER corpus [2], which contains more than 1,237 question-answer threads from StackOverflow 10-year archive with 27 types of entities. We are given code entities and natural language entities. Code entities include *Class, Variable, In Line Code, Function, Library, Value, Data Type*, and *HTML XML Tag.* Natural language entities include *Application, UI Element, Language, Data Structure, Algorithm, File Type, File Name, Version, Device, OS, Website*, and *User Name.* We also plan to use additional Github data which randomly sampled repositories from GitHub. An example of our dataset and entity labels is shown in table I.

B. Experiment Settings

Few-Shot Sampling. We conduct 5-shot learning on Stack-Overflow NER corpus by sampling 5 instances for the training set in each run of the experiment. We also did an experiment in which we manually select 5 instances over the entire training set to make the model prediction more accurate.

Model	Micro-F1	Macro-F1
RoBERTa	0.3091	0.2831
BertOverflow	N/A	N/A
RoBERTa+MAML	0.3578	0.3197

TABLE II: Performance comparision between baseline model RoBERTa and RoBERTa+MAML

Model	Micro-F1	Macro-F1
Original Input	0.3254	0.2986
Processed Input	0.3578	0.3197

TABLE III: Performance comparison between 5-shot training data processing and after-training data processing

Meta-Training Sampling. Few-NERD dataset contains 66 fine-grained entity types in the general domain. We perform meta-training phase in 40 tasks. For each task, we randomly sample 20-shot-27-way dataset from Few-NERD. And then we split it into 5-shot-27-way support set and 15-shot-27-way query set.

Hyperparameter Settings. We use the pre-trained RoBERTa-base model as the fundamental model. The max sequence length is 128; the inner batch size for fine-tuning is 8; the outer batch size for meta-updating is 32; the finetuning epoch number in meta-training is 1; the finetuning epoch number in meta-testing is 10; the maximum meta-learning step is 15; the learning rate for meta-learning is 5e-3; the inner finetuning learning rate is 1e-2. We trained the model on Google Colab GPU.

Evaluation Metrics. We apply the loose micro-F1 score (micro-F1) and loose macro-F1 score(macro-F1)

C. Results

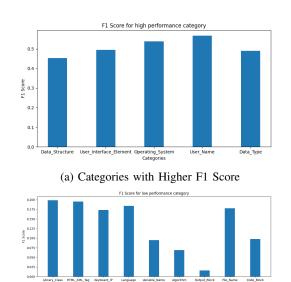
We applied RoBERTa and RoBERTa+MAML to the Stack-Overflow NER Corpus. For the training set, we randomly select five samples for each category from the StackOverFlow NER Corpus as the input data. As the result is shown in Table II, the Micro-F1 score of the baseline model RoBERTa is 0.3091 and the Macro-F1 score is 0.2837.

We also apply the same method for our RoBERTa+MAML model. The Micro-F1 score of the baseline model RoBERTa+MAML is 0.3578 and the Macro-F1 score is 0.3197. We observe a large increase in the Micro-F1 score by using the model with meta-learning.

As we can see in Figure (4a, 4b), *Data structure, User Interface Element, Operating System, User Name*, and *Data Types* are categories that RoBERTa+MAML can recognize better.

D. Case Study for 5-Shot Training Set

We notice that the F1 score of many categories (e.g. OS, Library Class, Function Name, Keyboard IP, Language, Variable Name, and Algorithm) are lower than usual. Those categories are difficult to recognize in the 5-shot domain-specific NER learning. After exploring our randomized training set, we found that the training set contains many duplicate entities and some of the entities are ambiguous.



(b) Categories with Lower F1 Score

Fig. 4: Different categories F1 Score

{"left context": ["wrap", "the"],
"mention": ["content"],
"right context": ["in", "a", "div", "like", "this", ":",
"entity type": ["/HTML XML TAG"]}

(a) Example for an appropriate training data

{"left context": ["you", "can", "do", "this", "by", "writing", "an", "inline"], "mention": ["style"], "right context": ["into", "your", "HTML", "markup", "."], "entity type": ["/HTML XML TAG"]}

(b) Example for an inappropriate training data

Fig. 5: Example between different training data

```
{"left context": ["wrap", "the"],
"mention": ["content"],
"right context": ["in", "a", "div", "like", "this", ":",
"entity type": ["/HTML XML TAG"]}
```

(a) Example for an appropriate training data

```
{"left context": ["you", "can", "do", "this", "by",
"writing", "an", "inline"],
"mention": ["style"],
"right context": ["into", "your", "HTML", "markup", "."],
"entity type": ["/HTML XML TAG"]}
```

(b) Example for an inappropriate training data

Fig. 6: Example between different training data

In order to avoid the negative impact of the 5-shot training dataset, we manually choose the meaningful and representative training data. We make each training data unique and representative.

We also apply the same method for our RoBERTa+MAML model. As shown in Table III, the Micro-F1 score is improved by around 3% and the Macro-F1 score is improved by around 2%.

This is an example shows that "content" is ambiguous (Figure

Data	Category
I have problem opening [CVS] from PHP code I attached my [YUV_420_888] to the problem How to open [XLSX] file locally How can I use the dll and the header file	File Type
It is a correct format I am using [windows] 10 I am making an [android] application	OS

TABLE IV: Samples for common patterns. We can use knowledge-based pattern extraction to handle certain categories, such as File types and OS.

Model	F1	Precision	Recall
RoBERTa+MAML	0.345	0.402	0.302
Knowledge Based Pattern Extraction	0.490	0.716	0.372

TABLEV:PerformancecomparisonbetweenROBERTa+MAMLandknowledge-basedpatternextraction

6a, 6b), which does not contain the generality in the 5-shot training data. Thus, we manually select the substitute training data in order to maximize the model's performance. According to the result, RoBERTa+MAML with manually selected training data outperforms the randomized training data. Thus, we adopt the manually selected training data for future work.

E. Case Study for Knowledge Based Pattern Extraction

We notice that certain categories are difficult to recognize but contain patterns. For example, most file types exist within the common file type collections. As shown in Table IV, we can perform a knowledge-based pattern extraction to extract certain categories. For example, we use regular expressions to extract common file name extensions, such as csv, jpg, and doc. As shown in Table V, the F1 score for the file type category is largely improved from 0.345 to 0.49. Precision and Recall scores arrive at 0.716 and 0.372. We can also apply knowledgebased pattern extraction to many other categories, which will greatly improve the overall prediction accuracy and F1 score.

V. CONCLUSION & FUTURE WORK

In our study, we focused on domain-specific NER within the computer programming domain. Leveraging RoBERTa + MAML on the 5-shot StackOverflow NER corpus, we observed substantial improvements over the baseline RoBERTa model. Meta-learning comes as a powerful tool for few-shot domainspecific NER tasks. Additionally, domain-specific phrase processing and knowledge-based pattern extraction further enhanced accuracy. We anticipate that meta-learning, domainspecific phrase processing, and knowledge-based patterns will benefit future software-related information extraction and question-answering tasks. To refine our approach, we aim to expand our dataset variety and explore additional sample support sets and query sets, thereby amplifying the impact of meta-learning.

REFERENCES

- K. Mai, T.-H. Pham, M. T. Nguyen, T. D. Nguyen, D. Bollegala, R. Sasano, and S. Sekine, "An empirical study on fine-grained named entity recognition," in *Proceedings of the 27th International Conference* on Computational Linguistics, 2018, pp. 711–722.
- [2] J. Tabassum, M. Maddela, W. Xu, and A. Ritter, "Code and named entity recognition in stackoverflow," 2020. [Online]. Available: https://arxiv.org/abs/2005.01634

- [3] S. Ravi, B. Pang, V. Rastogi, and R. Kumar, "Great question! question quality in community q&a," in *Eighth International AAAI Conference* on Weblogs and Social Media, 2014.
- [4] A. Shirani, B. Xu, D. Lo, T. Solorio, and A. Alipour, "Question relatedness on stack overflow: The task, dataset, and corpus-inspired models," 2019. [Online]. Available: https://arxiv.org/abs/1905.01966
- [5] P. Li, Y. Lin, and E. Schultz-Fellenz, "Contextual hourglass network for semantic segmentation of high resolution aerial imagery," *CoRR*, 2019. [Online]. Available: http://arxiv.org/abs/1810.12813
- [6] P. Li, M. Abouelenien, and R. Mihalcea, "Deception detection from linguistic and physiological data streams using bimodal convolutional neural networks," 2023.
- [7] H. Qun, L. Wenjing, and C. Zhangli, "B&anet: combining bidirectional lstm and self-attention for end-to-end learning of task-oriented dialogue system," *Speech Communication*, vol. 125, pp. 15–23, 2020.
- [8] J. Devlin, M.-W. Chang, K. Lee, and K. Toutanova, "Bert: Pre-training of deep bidirectional transformers for language understanding," *arXiv* preprint arXiv:1810.04805, 2018.
- [9] Y. Liu, M. Ott, N. Goyal, J. Du, M. Joshi, D. Chen, O. Levy, M. Lewis, L. Zettlemoyer, and V. Stoyanov, "Roberta: A robustly optimized bert pretraining approach," arXiv preprint arXiv:1907.11692, 2019.
- [10] N. Ding, Y. Chen, X. Han, G. Xu, P. Xie, H.-T. Zheng, Z. Liu, J. Li, and H.-G. Kim, "Prompt-learning for fine-grained entity typing," 2021. [Online]. Available: https://arxiv.org/abs/2108.10604
- [11] J. Huang, Y. Meng, and J. Han, "Few-shot fine-grained entity typing with automatic label interpretation and instance generation," 2022. [Online]. Available: https://arxiv.org/abs/2206.13746
- [12] X. Liu, R. Wang, D. Sun, J. Li, C. Youn, Y. Lyu, J. Zhan, D. Wu, X. Xu, M. Liu, X. Lei, Z. Xu, Y. Zhang, Z. Li, Q. Yang, and T. Abdelzaher, "Influence pathway discovery on social media," 2023.
- [13] Z. Zeng, R. Zhu, Y. Xia, H. Zeng, and H. Tong, "Generative graph dictionary learning," in *Proceedings of the 40th International Conference* on Machine Learning, ser. Proceedings of Machine Learning Research, A. Krause, E. Brunskill, K. Cho, B. Engelhardt, S. Sabato, and J. Scarlett, Eds., vol. 202. PMLR, 23–29 Jul 2023, pp. 40749–40769. [Online]. Available: https://proceedings.mlr.press/v202/zeng23c.html
- [14] Z. Zeng, S. Zhang, Y. Xia, and H. Tong, "Parrot: Position-aware regularized optimal transport for network alignment," in *Proceedings of the ACM Web Conference 2023*, ser. WWW '23. New York, NY, USA: Association for Computing Machinery, 2023, p. 372–382. [Online]. Available: https://doi.org/10.1145/3543507.3583357
- [15] T. Ma, H. Jiang, Q. Wu, T. Zhao, and C.-Y. Lin, "Decomposed meta-learning for few-shot named entity recognition," 2022. [Online]. Available: https://arxiv.org/abs/2204.05751
- [16] C. Finn, P. Abbeel, and S. Levine, "Model-agnostic meta-learning for fast adaptation of deep networks," in *International conference on machine learning*. PMLR, 2017, pp. 1126–1135.