Exploring Feedback Generation in Automated Skeletal Movement Assessment: A Comprehensive Overview

Tal Hakim SMARTSHOOTER

thakim.research@gmail.com

Abstract—The application of machine-learning solutions to movement assessment from skeleton videos has attracted significant research attention in recent years. This advancement has made rehabilitation at home more accessible, utilizing movement assessment algorithms that can operate on affordable equipment for human pose detection and analysis from 2D or 3D videos. While the primary objective of automatic assessment tasks is to score movements, the automatic generation of feedback highlighting key movement issues has the potential to significantly enhance and accelerate the rehabilitation process. While numerous research works exist in the field of automatic movement assessment, only a handful address feedback generation. In this study, we explain the types of feedback that can be generated, review existing solutions for automatic feedback generation, and discuss future research directions. To our knowledge, this is the first comprehensive review of feedback generation in skeletal movement assessment.

1 Introduction

Research into analyzing human movements through skeletal videos has seen significant growth in recent years [26]. Such analysis serves various purposes, including action recognition [43], person identification [32], prediction of medical conditions [38, 19], and movement assessment [48, 20, 9, 39, 11, 23]. Importantly, these analyses often play a crucial role in monitoring and supporting rehabilitation processes [10, 24, 31, 17, 18].

Performing medical assessments using AIbased systems offers the advantage of patients being able to conduct assessments in their own homes. Additionally, when monitoring the rehabilitation process, maintaining consistency in assessment criteria is facilitated, as scores are generated consistently by the same system. This stands in contrast to in-person assessments, where professionals, each with their own judgment emphases, may vary over time.

The primary drawback of automatic assessment at home lies in providing feedback and guidance for improvement. Similar to how loss-gradient guides iterative optimization algorithms by indicating direction, feedback plays a crucial role in guiding patients towards improved performance over time. In face-to-face assessments, professionals can offer direct guidance to patients between or even during performances. However, in an automatic assessment system, providing such guidance is not as straightforward or immediate. It may require the utilization of advanced machine-learning techniques and humancomputer interaction practices. While numerous research works exist in the field of automatic movement assessment, only a handful provide algorithms for feedback generation. This paper aims to address this gap by examining the nature and significance of feedback within the context of movement assessment. Specifically, we will explore the types of feedback that can be generated, discuss the approaches and challenges involved in feedback generation, and review existing solutions in this area.

2 Movement Assessment

Movement assessment, as one of the applications of movement analysis from skeletal videos, presents a relatively challenging task. Unlike action recognition, which typically involves classifying movements from a high-level temporal and skeletal perspective, movement assessment requires recognizing low-level details crucial for performance quality and closely attending to them at specific stages of movement progress [23]. Automatic movement assessment solutions find application across various domains, including rehabilitative medical assessments [50, 24, 18, 38, 31, 44, 5, 52, 6, 54, 36, 14, 33, 30, 45], gymnastics [47, 4, 28, 37], physical skills [16, 27, 53], and Olympic sports [34].

Fundamental components of general movement analysis solutions comprise skeleton detection, geometric normalization, and feature extraction. Movement assessment solutions typically incorporate temporal alignment and score prediction, treated as either classification or regression tasks [23]. Therefore, the primary objective of movement assessment solutions is to predict performance scores for specific movements on predefined scales, which can be continuous or discrete. Ground-truth for training the score prediction model is typically supplied by professionals. Some models are trained on samples with labels distributed across the entire score scale, while others are trained solely on proper performances [23].

Feedback generation, which holds the potential to accelerate movement learning and, consequently, the rehabilitation process [48, 20, 23, 11, 8], is occasionally addressed by studies focusing on movement assessment [3, 24, 31, 33, 47, 28, 35]. Feedback is sometimes equated with interpretability, which entails understanding why a specific outcome is observed how input changes will alter it [20]. In other cases, it is referred to as guidance [22]. As we discuss in this paper, the concept of feedback generation can be interpreted in multiple ways. Evaluating the quality of generated feedback can be challenging. From a data perspective, annotating training and test samples with their expected feedback may be considerably more complex than solely annotating them with their expected performance scores. Moreover, in certain scenarios, multiple feedback outputs may be deemed correct or partially correct, posing challenges for evaluation. In the subsequent sections of this paper, we delve deeper into feedback generation.

3 Feedback Generation

Defining "feedback" can be complex. In the context of movement assessment, it encompasses a wide array of response types, occurring during or after a performance. Feedback may consist of both basic and advanced guidance, conveyed verbally [3, 28, 33], textually [1, 24, 33, 31, 22], or visually [3, 1, 12, 47, 28, 40], and occasionally through physical means [21]. Table 1 provides a summary of feedback generation solutions, based on the criteria proposed in the following sections.

Scoring Model. The primary objective in movement assessment is score generation. Typically, scoring is accomplished through regression or classification machine-learning algorithms, trained with sample data to minimize prediction errors [23]. These algorithms often derive fea-

tures from various subsets of raw input parameters or other features, aiding in prediction accuracy. However, interpreting these features can be challenging, making it less immediate to identify performance errors and generate corresponding feedback. Alternatively, models that solely utilize raw input parameters may offer clearer interpretability, enabling a more straightforward identification of performance parameters contributing most to the score, which can then be translated into feedback [24]. Furthermore, such approaches may be more adaptive in assessing and providing feedback for new movement types without prior assumptions. In cases where this is not feasible, another statistical model may be necessary to predict or detect mistakes and translate them into feedback [31, 47].

Feedback Boundness and Order. According to [23], feedback can be categorized as either bound or unbound. Feedback is considered bound when it is limited to predefined mistakes that can be detected [31, 47]. Conversely, unbound feedback may encompass detected and interpreted mistakes in any provided parameter, translating them into text or visual representation [25]. Another parameter used to classify feedback types is the feedback order. First-order feedback mainly addresses mistakes related to a single parameter at a specific point in time. Second and thirdorder feedback may involve temporal and skeletal aggregations, resulting in more informative output, as illustrated in Figure 1. The advantage of bound feedback lies in the ability of the prediction model to be trained directly to predict higherorder feedback [31, 47]. In contrast, with unbound feedback, the aggregation step from firstorder feedback to higher-order feedback is not always straightforward [24]. Higher-order feedback may include guidelines for addressing mistakes, which may not necessarily be linked to the raw parameters representing the mistakes directly, thus requiring a system with access to prior knowledge. Recent advancements in Natural Lan-

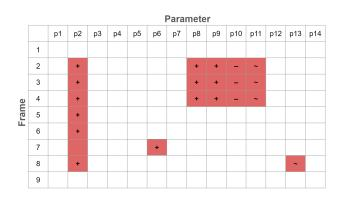


Figure 1: Aggregating first-order feedback. Each cell painted red with a sign represents a first-order deviation or first-order feedback. However, if a parameter deviates consecutively or nearly consecutively, temporal aggregation can introduce feedback of a higher order. Similarly, when parameters deviate simultaneously, skeletal aggregation can introduce feedback of an even higher order.

guage Processing (NLP), such as Large Language Models (LLMs) [51, 13], including tools like ChatGPT, may facilitate the development of new types of feedback.

Temporal Granularity. Generated feedback may comprise local mistakes detected along the temporal dimension or feedback labels referring to the entire movement, termed as temporally global feedback. The prediction of temporally global feedback can be achieved by employing a set of temporally global feedback label classifiers on a representation of the entire movement or by employing heuristics or temporal aggregations on locally detected mistakes. Temporally local mistakes, or feedback, can be predicted as either bound or unbound feedback. In the case of unbound feedback, unless aggregated over the entire temporal dimension, the feedback remains temporally local by definition, whereas for bound feedback, temporally local feedback can be predicted using either temporally sliding window classification or by expanding the set of feedback

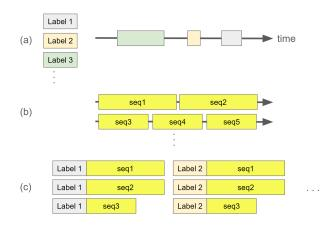


Figure 2: Different approaches to adding temporal notation to bound feedback labels. In (a) different feedback labels are detected along the movement time axis using sliding windows of different lengths. In (b) a set of time frames is defined to support temporally local feedback generation. In (c) Temporally local feedback labels are achieved using a Cartesian product of the sets of feedback labels and time frames.

labels to include temporal localization. This expansion can be achieved by multiplying the set of feedback labels by a set of time frames, as illustrated in Figure 2.

Offline/Online Feedback Generation Mode. In the domain of automatic movement assessment, movements are represented as sequences of skeleton poses, inherently possessing a temporal dimension. Recognizing the stages of movement progression during assessment, termed as temporal alignment, is crucial due to variations in movement progress across different performances [23]. Some studies employ online alignment techniques using tools like Hidden Markov Models (HMMs) [46, 12] and Recurrent Neural Networks (RNNs) [29, 5, 41, 42, 47], while others opt for offline methods such as Dynamic Time Warping (DTW) [7, 50, 15, 16, 53], piecewise warping between temporal points-of-interest [24], and DTAN [49, 31]. Offline temporal alignment poses a challenge for generating online feedback during performance analysis, as it only initiates after the entire performance has concluded. Conversely, online temporal alignment allows for ongoing analysis after each frame input, potentially enabling the production of online feedback. This capability holds promise in bridging one of the significant gaps between automatic and frontal assessments.

Feedback Modality. Creating textual or verbal feedback that is both intuitive and informative presents challenges, as discussed earlier. In contrast, visual feedback holds the potential to be more intuitive and informative, and sometimes even easier to generate. For instance, presenting multiple first-order unbound feedback labels simultaneously as an animation on a skeleton figure inherently incorporates skeletal and temporal aggregation, as illustrated in Figure 3. As previously discussed, several works have proposed solutions for visual feedback generation.

4 Evaluating Generated Feedback

Typically, evaluating a prediction task involves comparing it to a provided test dataset with labels, also known as ground-truth. With feedback varying in orders, whether bound or unbound, temporally global or local, online or offline, defining feedback ground-truth can vary, leading to multiple ways to assess the quality of generated feedback.

In predicting unbound feedback, the aggregation algorithms that elevate the feedback order may significantly influence the quality evaluation of the generated feedback. Similarly, heuristics and temporal aggregation algorithms that transform temporally local feedback labels into global ones may also play a crucial role in this evaluation.

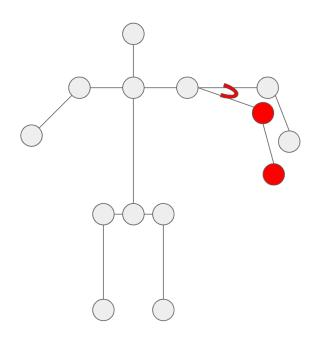


Figure 3: A proposed method for offering highly relevant and intuitive feedback by visualizing only the first-order deviations together. In this example, although the three reported deviations are first-order, which could be overwhelming in textual form, the visualization clearly indicates that the main issue is the right elbow being too low. In other words, skeletal aggregation occurs naturally through perception.

Bound Feedback Labels. In scenarios where feedback labels are bound, the evaluation task is relatively straightforward. In such cases, the ground-truth feedback labels belong to a predefined set of labels. If not all labels are temporally global, temporal notations must be included in the labels. As discussed in the previous section, implementing temporal notation for feedback labels can be achieved by either incorporating a temporal bounding box property or inherently including sufficient temporal information in the set of feedback labels. During evaluation, a predefined temporal Intersection over Union (IoU) threshold is used as a criterion to consider a generated feedback label as temporally correct. The primary advantage of using bound feedback labels lies in the annotation process, which only requires professionals to specify labels from a predefined set for each sample. However, in such cases, it may be necessary to train the feedback generation model on numerous samples of each feedback label to learn the association between movement features and ground-truth feedback labels.

Unbound Feedback Labels. Similar to generated unbound feedback, the ground-truth labels for unbound feedback may require inclusion of the set of deviated parameters, their corresponding types of deviations, and a temporal bounding box. When ground-truth feedback labels lack skeletal aggregation, each parameter and its deviation are denoted as separate feedback labels. Conversely, when feedback labels include skeletal aggregation, all involved parameters are encompassed within a single label. Unlike bound feedback labels, annotating unbound feedback labels can be an exhaustive task, as each parameter must be individually assessed by a professional, considering aggregations as well. However, these annotations may solely be utilized for feedback evaluation, as unbound feedback is typically generated from aggregated first-order deviations, which do not necessarily require training on feedback labels.

Skeletal IoU. Similar to how temporal IoU is employed as a metric for temporal localization, skeletal IoU should be utilized to assess the quality of generated unbound feedback. This involves evaluating the similarity between the predicted and ground-truth sets of involved parameters and their deviations. Specifically, this entails calculating a discrete IoU between two sets of deviated parameters, denoted as P and G, representing the predicted and ground-truth deviated parameters, respectively. Each deviated parameter consists of a tuple indicating the parameter identity and the deviation type. Essentially, this calculation represents the Jaccard similarity between the two sets,

$$J(P,G) = \frac{|P \cap G|}{|P \cup G|}.$$
(1)

Online-Feedback Evaluation. Evaluating feedback generated before a performance has been completed can be challenging from multiple From the ground-truth perspective, aspects. the feedback ground-truth for one performance could differ between considering the entire performance versus just a section of it. This limitation should be considered when defining the annotation format, potentially complicating the annotation process. From the evaluation perspective, a process should be established to assess the accuracy of all generated feedback collectively. For instance, this could involve calculating the mean accuracy of generated feedback across all frames where feedback was expected.

5 Discussion

In this review, we aimed to explore the definition of feedback within the context of automatic movement assessments, along with its various forms and the challenges associated with providing solutions for each. We have addressed several aspects in which solutions may vary, with particular emphasis on the concept of feedback boundness.

In terms of feedback boundness, bound feedback offers several advantages, including a relatively straightforward annotation process, the ability to utilize off-the-shelf machine learning tools such as classification and detection for building feedback solutions, and the inherent generation of high-order feedback as predefined labels. However, bound feedback is limited in its scope compared to unbound feedback, faces challenges in producing temporally local feedback, and may require a substantial number of annotated training samples for each feedback label. On the other hand, unbound feedback offers the advantage of greater flexibility, potentially supporting scenarios not initially considered during system design. Additionally, unbound feedback generation algorithms may not require training on feedback samples, as they are based on first-order deviations from a proper performance, inherently providing temporally local feedback. However, unbound feedback poses challenges in providing high-order feedback and may require exhaustive annotation of feedback labels not bound to a predefined dictionary for evaluation.

Another orthogonal aspect we have discussed is online versus offline feedback generation. While online feedback generation holds the potential to accelerate the rehabilitation process and enhance the overall experience, evaluating its accuracy may pose challenges, both in terms of annotation and providing a comprehensive accuracy metric.

Another aspect we have explored is the feedback modality. We have proposed that, especially in cases where feedback is unbound, generating textual feedback without overwhelming the recipient might be challenging. In contrast, when presented visually, even raw, first-order feedback may be interpreted more intuitively.

In upcoming studies focusing on feedback generation, adopting the terminology outlined in this paper can be beneficial. For instance, in a proposed solution generating bound feedback, it is beneficial to mention when the feedback labels are of high order and if a quantitative evaluation is included. Furthermore, acknowledging the need for numerous training samples for each feedback label can justify a relatively limited number of supported feedback labels. Similarly, in a proposed solution generating unbound feedback, it is valuable to underscore feedback versatility while mentioning the impracticality of annotating feedback labels, which could justify an inclusion of qualitative evaluation only.

Ref.	Year	Movement Domain	Modalities	Boundness, Order	Gen. Mode	Temp. Granul.	Evaluation Type
[3]	2015	Physical Rehabilitation	Visual, Verbal	Bound	Online	Local	N/A
[12]	2016	Gait	Visual	Unbound	Online	Local	Qualitative
[47]	2016	Powerlifting	Visual	Unbound	Online	Local	Quantitative(Q)
[1, 2]	2016-17	Stroke Rehabilitation	Text,Visual	Unbound (order=3)	Offline	Local,Global	Qualitative
[28]	2018	Squats and Tai Chi	Visual, Verbal	Unbound	Online	Local	N/A
[24, 25]	2019	Stroke Rehabilitation	Text	Unbound (order=2)	Offline	Local,Global	Qualitative
[33]	2020	Stroke Rehabilitation	Text, Verbal	Unbound (order=N/A)	Online	N/A	N/A
[31]	2023	Hip-Replacement Recovery	Text	Bound	Offline	Global	Quantitative
[40]	2023	Physical Rehabilitation	Visual	Unbound	Online	Local	Qualitative
[22]	2023	Physical Rehabilitation	Text	Unbound (order=1)	Offline	N/A	Quantitative(Q)

Table 1: Existing works dealing with feedback generation. In Evaluation Type, (Q) stands for quantized (bound) feedback labels. Feedback order is only reported for unbound feedback in textual modality.

6 Conclusions

In this work, we have emphasized the significance of feedback generation in automatic movement assessment solutions. We have explored various types of feedback that can be generated and discussed the associated challenges, including data annotation, algorithm development, and evaluation. Our aim is for the insights from this work to inform better design decisions in future systems, facilitate accessibility to feedback generation, and contribute to standardizing the terminology used in the literature.

Acknowledgement

I dedicate this work to our beloved dog, Benji, who sadly passed away on April 10, 2024, at the age of 16 years and 8 months, while this study was in progress. Benji had a pure soul and was a true friend, playing a significant role in our lives, particularly in mine. He was always by my side, providing companionship and support throughout much of my career journey. Unfortunately, during his final month, he battled heart and liver disease along with other health issues, compromising his quality of life. Despite our efforts to aid his recovery, it became evident that his suffering was too great, and we made the difficult decision to euthanize him. My dear Benji, losing you after all these years together has been so traumatic. The realization that you are no longer around and that I will never see you again is heartbreaking. I love you and I will never forget you. May your soul rest in peace.





References

[1] M. Antunes, R. Baptista, G. Demisse, D. Aouada, and B. Ottersten. Visual and human-interpretable feedback for assisting physical activity. In *Computer Vision–ECCV* 2016 Workshops: Amsterdam, The Netherlands, October 8-10 and 15-16, 2016, Proceedings, Part II 14, pages 115–129. Springer, 2016.

- [2] R. Baptista, M. Goncalves Almeida Antunes, D. Aouada, and B. Ottersten. Video-based feedback for assisting physical activity. In 12th International Joint Conference on Computer Vision, Imaging and Computer Graphics Theory and Applications (VISAPP), 2017.
- [3] F. Benettazzo, S. Iarlori, F. Ferracuti, A. Giantomassi, D. Ortenzi, A. Freddi, A. Monteriù, S. Innocenzi, M. Capecci, M. G. Ceravolo, et al. Low cost rgb-d vision based system to support motor disabilities rehabilitation at home. In *Ambient Assisted Living: Italian Forum 2014*, pages 449–461. Springer, 2015.
- [4] R. Bi, D. Gao, X. Zeng, and Q. Zhu. Lazier: A virtual fitness coach based on ai technology. In 2022 IEEE 5th International Conference on Information Systems and Computer Aided Education (ICISCAE), pages 207–212. IEEE, 2022.
- [5] L. Cao, C. Fan, H. Wang, and G. Zhang. A novel combination model of convolutional neural network and long short-term memory network for upper limb evaluation using kinect-based system. *IEEE Access*, 7:145227–145234, 2019.
- [6] M. Capecci, M. G. Ceravolo, F. Ferracuti, S. Iarlori, V. Kyrki, A. Monteriu, L. Romeo, and F. Verdini. A hidden semi-markov model based approach for rehabilitation exercise assessment. *Journal of biomedical informatics*, 78:1– 11, 2018.
- [7] A. A. Chaaraoui, J. R. Padilla-López, and F. Flórez-Revuelta. Abnormal gait detection with rgb-d devices using joint motion history features. In 2015 11th IEEE international conference and workshops on automatic face and gesture recognition (FG), volume 7, pages 1–6. IEEE, 2015.
- [8] B. Cunha, R. Ferreira, and A. S. Sousa. Homebased rehabilitation of the shoulder using aux-

iliary systems and artificial intelligence: an overview. *Sensors*, 23(16):7100, 2023.

- [9] A. Da Gama, P. Fallavollita, V. Teichrieb, and N. Navab. Motor rehabilitation using kinect: a systematic review. *Games for health journal*, 4(2):123–135, 2015.
- [10] S. Deb, M. F. Islam, S. Rahman, and S. Rahman. Graph convolutional networks for assessment of physical rehabilitation exercises. *IEEE Transactions on Neural Systems and Rehabilitation Engineering*, 30:410–419, 2022.
- [11] B. Debnath, M. O'brien, M. Yamaguchi, and A. Behera. A review of computer vision-based approaches for physical rehabilitation and assessment. *Multimedia Systems*, 28(1):209–239, 2022.
- [12] M. Devanne, H. Wannous, M. Daoudi, S. Berretti, A. Del Bimbo, and P. Pala. Learning shape variations of motion trajectories for gait analysis. In 2016 23rd International Conference on Pattern Recognition (ICPR), pages 895–900. IEEE, 2016.
- [13] J. Devlin, M.-W. Chang, K. Lee, and K. Toutanova. Bert: Pre-training of deep bidirectional transformers for language understanding. *arXiv preprint arXiv:1810.04805*, 2018.
- [14] L. Ding, H. Wang, C. Chen, J. Xu, and P. Zhou. Design of upper limb rehabilitation evaluation system based on deep learning. In *Third International Symposium on Computer Engineering and Intelligent Communications (ISCEIC 2022)*, volume 12462, pages 695–700. SPIE, 2023.
- [15] D. Dressler, P. Liapota, and W. Löwe. Datadriven human movement assessment. In Intelligent Decision Technologies 2019: Proceedings of the 11th KES International Conference on Intelligent Decision Technologies (KES-IDT 2019), Volume 2, pages 317–327. Springer, 2019.
- [16] D. Dressler, P. Liapota, and W. Löwe. Towards an automated assessment of musculoskeletal insufficiencies. In *Intelligent Decision Technolo-*

gies 2019: Proceedings of the 11th KES International Conference on Intelligent Decision Technologies (KES-IDT 2019), Volume 1, pages 251– 261. Springer, 2020.

- [17] N. Eichler, H. Hel-Or, I. Shimshoni, D. Itah, B. Gross, and S. Raz. 3d motion capture system for assessing patient motion during fugl-meyer stroke rehabilitation testing. *IET Computer Vision*, 12(7):963–975, 2018.
- [18] N. Eichler, H. Hel-Or, I. Shmishoni, D. Itah, B. Gross, and S. Raz. Non-invasive motion analysis for stroke rehabilitation using off the shelf 3d sensors. In 2018 International Joint Conference on Neural Networks (IJCNN), pages 1–8. IEEE, 2018.
- [19] N. Eichler, S. Raz, A. Toledano-Shubi, D. Livne, I. Shimshoni, and H. Hel-Or. Automatic and efficient fall risk assessment based on machine learning. *Sensors*, 22(4):1557, 2022.
- [20] F. Frangoudes, M. Matsangidou, E. C. Schiza, K. Neokleous, and C. S. Pattichis. Assessing human motion during exercise using machine learning: A literature review. *IEEE Access*, 10:86874– 86903, 2022.
- [21] D. Galeano, F. Brunetti, D. Torricelli, S. Piazza, J. L. Pons, et al. A tool for balance control training using muscle synergies and multimodal interfaces. *BioMed research international*, 2014, 2014.
- [22] B. Garg, A. Postlmayr, P. Cosman, and S. Dey. Short: Deep learning approach to skeletal performance evaluation of physical therapy exercises. In Proceedings of the 8th ACM/IEEE International Conference on Connected Health: Applications, Systems and Engineering Technologies, pages 168–172, 2023.
- [23] T. Hakim. A comprehensive review of skeletonbased movement assessment methods. arXiv preprint arXiv:2007.10737, 2020.
- [24] T. Hakim and I. Shimshoni. A-mal: Automatic motion assessment learning from properly performed motions in 3d skeleton videos. In *Pro-*

ceedings of the IEEE/CVF international conference on computer vision workshops, pages 0–0, 2019.

- [25] T. Hakim and I. Shimshoni. A-mal: Automatic movement assessment learning from properly performed movements in 3d skeleton videos. *arXiv preprint arXiv:1907.10004*, 2019.
- [26] F. Han, B. Reily, W. Hoff, and H. Zhang. Spacetime representation of people based on 3d skeletal data: A review. *Computer Vision and Image Understanding*, 158:85–105, 2017.
- [27] M.-C. Hu, C.-W. Chen, W.-H. Cheng, C.-H. Chang, J.-H. Lai, and J.-L. Wu. Real-time human movement retrieval and assessment with kinect sensor. *IEEE transactions on cybernetics*, 45(4):742–753, 2014.
- [28] F. Hülsmann, J. P. Göpfert, B. Hammer, S. Kopp, and M. Botsch. Classification of motor errors to provide real-time feedback for sports coaching in virtual reality—a case study in squats and tai chi pushes. *Computers & Graphics*, 76:47–59, 2018.
- [29] K. Jun, D.-W. Lee, K. Lee, S. Lee, and M. S. Kim. Feature extraction using an rnn autoencoder for skeleton-based abnormal gait recognition. *IEEE Access*, 8:19196–19207, 2020.
- [30] A. Kanade, M. Sharma, and M. Muniyandi. A robust and scalable attention guided deep learning framework for movement quality assessment. arXiv preprint arXiv:2204.07840, 2022.
- [31] A. Kryeem, S. Raz, D. Eluz, D. Itah, H. Hel-Or, and I. Shimshoni. Personalized monitoring in home healthcare: An assistive system for post hip replacement rehabilitation. In *Proceedings* of the IEEE/CVF International Conference on Computer Vision, pages 1868–1877, 2023.
- [32] I. Kviatkovsky, I. Shimshoni, and E. Rivlin. Person identification from action styles. In *Proceedings of the IEEE Conference on Computer Vision* and Pattern Recognition Workshops, pages 84– 92, 2015.

- [33] M. H. Lee, D. P. Siewiorek, A. Smailagic, A. Bernardino, and S. B. Badia. Towards personalized interaction and corrective feedback of a socially assistive robot for post-stroke rehabilitation therapy. In 2020 29th IEEE International Conference on Robot and Human Interactive Communication (RO-MAN), pages 1366– 1373. IEEE, 2020.
- [34] Q. Lei, H.-B. Zhang, J.-X. Du, T.-C. Hsiao, and C.-C. Chen. Learning effective skeletal representations on rgb video for fine-grained human action quality assessment. *Electronics*, 9(4):568, 2020.
- [35] D. Leightley, J. S. McPhee, and M. H. Yap. Automated analysis and quantification of human mobility using a depth sensor. *IEEE journal of biomedical and health informatics*, 21(4):939– 948, 2016.
- [36] Y. Liao, A. Vakanski, and M. Xian. A deep learning framework for assessing physical rehabilitation exercises. *IEEE Transactions on Neural Systems and Rehabilitation Engineering*, 28(2):468–477, 2020.
- [37] T.-Y. Lin, C.-H. Hsieh, and J.-D. Lee. A kinectbased system for physical rehabilitation: Utilizing tai chi exercises to improve movement disorders in patients with balance ability. In 2013 7th Asia Modelling Symposium, pages 149–153. IEEE, 2013.
- [38] A. Masalha, N. Eichler, S. Raz, A. Toledano-Shubi, D. Niv, I. Shimshoni, and H. Hel-Or. Predicting fall probability based on a validated balance scale. In *Proceedings of the IEEE/CVF Conference on Computer Vision and Pattern Recognition Workshops*, pages 302–303, 2020.
- [39] S. Maudsley-Barton, J. McPhee, A. Bukowski, D. Leightley, and M. H. Yap. A comparative study of the clinical use of motion analysis from kinect skeleton data. In 2017 IEEE International Conference on Systems, Man, and Cybernetics (SMC), pages 2808–2813. IEEE, 2017.
- [40] Y. Mourchid and R. Slama. D-stgcnt: A dense spatio-temporal graph conv-gru network based

on transformer for assessment of patient physical rehabilitation. *Computers in Biology and Medicine*, 165:107420, 2023.

- [41] T.-N. Nguyen, H.-H. Huynh, and J. Meunier. Estimating skeleton-based gait abnormality index by sparse deep auto-encoder. In 2018 IEEE Seventh International Conference on Communications and Electronics (ICCE), pages 311–315. IEEE, 2018.
- [42] T.-N. Nguyen, H.-H. Huynh, and J. Meunier. Skeleton-based gait index estimation with lstms. In 2018 IEEE/ACIS 17th International Conference on Computer and Information Science (ICIS), pages 468–473. IEEE, 2018.
- [43] E. Ohn-Bar and M. Trivedi. Joint angles similarities and hog2 for action recognition. In *Proceedings of the IEEE conference on computer vision* and pattern recognition workshops, pages 465– 470, 2013.
- [44] R. H. Osgouei, D. Soulsby, and F. Bello. An objective evaluation method for rehabilitation exergames. In 2018 IEEE Games, Entertainment, Media Conference (GEM), pages 28–34. IEEE, 2018.
- [45] R. H. Osgouei, D. Soulsby, F. Bello, et al. Rehabilitation exergames: Use of motion sensing and machine learning to quantify exercise performance in healthy volunteers. *JMIR Rehabilitation and Assistive Technologies*, 7(2):e17289, 2020.
- [46] A. T. Paiement, L. Tao, S. L. Hannuna, M. Camplani, D. Damen, and M. Mirmehdi. Online quality assessment of human movement from skeleton data. In *British Machine Vision Conference*, 2014.
- [47] G. I. Parisi, S. Magg, and S. Wermter. Human motion assessment in real time using recurrent self-organization. In 2016 25th IEEE international symposium on robot and human interactive communication (RO-MAN), pages 71–76. IEEE, 2016.

- [48] S. Sardari, S. Sharifzadeh, A. Daneshkhah, B. Nakisa, S. W. Loke, V. Palade, and M. J. Duncan. Artificial intelligence for skeletonbased physical rehabilitation action evaluation: A systematic review. *Computers in Biology and Medicine*, page 106835, 2023.
- [49] R. A. Shapira Weber, M. Eyal, N. Skafte, O. Shriki, and O. Freifeld. Diffeomorphic temporal alignment nets. *Advances in Neural Information Processing Systems*, 32, 2019.
- [50] C.-J. Su. Personal rehabilitation exercise assistant with kinect and dynamic time warping. *International Journal of Information and Education Technology*, 3(4):448–454, 2013.
- [51] A. Vaswani, N. Shazeer, N. Parmar, J. Uszkoreit, L. Jones, A. N. Gomez, Ł. Kaiser, and I. Polosukhin. Attention is all you need. *Advances in neural information processing systems*, 30, 2017.
- [52] C. Williams, A. Vakanski, S. Lee, and D. Paul. Assessment of physical rehabilitation movements through dimensionality reduction and statistical modeling. *Medical engineering & physics*, 74:13–22, 2019.
- [53] X. Yu and S. Xiong. A dynamic time warping based algorithm to evaluate kinect-enabled home-based physical rehabilitation exercises for older people. *Sensors*, 19(13):2882, 2019.
- [54] W. Zhang, C. Su, and C. He. Rehabilitation exercise recognition and evaluation based on smart sensors with deep learning framework. *IEEE Access*, 8:77561–77571, 2020.