KNOWLEDGEABLE AGENTS BY OFFLINE REINFORCEMENT LEARNING FROM LARGE LANGUAGE MODEL ROLLOUTS

A PREPRINT

Jing-Cheng Pang^{1,2}, Si-Hang Yang^{1,2}, Kaiyuan Li^{1,2}, Jiaji Zhang¹, Xiong-Hui Chen^{1,2},

Nan Tang^{1,2}, Yang Yu^{1,2,}

¹ National Key Laboratory for Novel Software Technology, Nanjing University, China & School of Artificial Intelligence, Nanjing University, China

²Polixir.ai

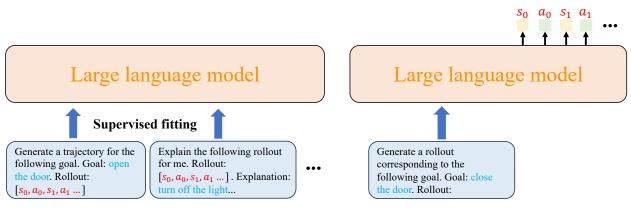
[°] Corresponding: yuy@nju.edu.cn

ABSTRACT

Reinforcement learning (RL) trains agents to accomplish complex tasks through environmental interaction data, but its capacity is also limited by the scope of the available data. To obtain a knowledgeable agent, a promising approach is to leverage the knowledge from large language models (LLMs). Despite previous studies combining LLMs with RL, seamless integration of the two components remains challenging due to their semantic gap. This paper introduces a novel method, Knowledgeable Agents from Language Model Rollouts (KALM), which extracts knowledge from LLMs in the form of imaginary rollouts that can be easily learned by the agent through offline reinforcement learning methods. The primary challenge of KALM lies in LLM grounding, as LLMs are inherently limited to textual data, whereas environmental data often comprise numerical vectors unseen to LLMs. To address this, KALM fine-tunes the LLM to perform various tasks based on environmental data, including bidirectional translation between natural language descriptions of skills and their corresponding rollout data. This grounding process enhances the LLM's comprehension of environmental dynamics, enabling it to generate diverse and meaningful imaginary rollouts that reflect novel skills. Initial empirical evaluations on the CLEVR-Robot environment demonstrate that KALM enables agents to complete complex rephrasings of task goals and extend their capabilities to novel tasks requiring unprecedented optimal behaviors. KALM achieves a success rate of 46% in executing tasks with unseen goals, substantially surpassing the 26% success rate achieved by baseline methods. Furthermore, KALM effectively enables the LLM to comprehend environmental dynamics, resulting in the generation of meaningful imaginary rollouts that reflect novel skills and demonstrate the seamless integration of large language models and reinforcement learning.

1 Introduction

Acquiring new skills autonomously is a hallmark of the intelligence. Reinforcement learning (RL) has emerged as a powerful mechanism for training intelligent agents to perform complex tasks in interactive environments [1, 2, 3]. This approach enables an agent to learn by collecting interacting data from the environments, or a static dataset of environmental interactions without real-time interactions. While RL has shown promise in many challenging tasks, its efficacy is often questioned due to the limitations of the learned policy, which is inherently constrained by the scope of the skills presented within the data. Consequently, policies may not generalize well to new situations, leading to bad performance in unencountered scenarios. For instance, a policy trained to *move an object to the left* may fail when required to *move it to the right*, despite the they are highly similar tasks.



(1) Grounding LLM in the environment

(2) Rollout generation for novel skills

Figure 1: Illustration of KALM utilizing LLM to generate environmental rollouts. (1) Grounding phase that fine-tunes LLM with supervised fitting on the environmental data. (2) Generation phase that prompts LLM to generate data for novel skills. KALM modifies the input/output layer of LLM, enabling it to process and interpret non-textual data.

On the other hand, recent advancements in large language models (LLMs) have opened up new opportunities for intelligent agents to acquire knowledge and solve general textual problems, including dialogue, reasoning, and mathematical problem-solving [4, 5, 6, 7, 8]. LLMs, trained on extensive text corpora, encapsulate a broad spectrum of world knowledge. To leverage such knowledge, researchers have employed pre-trained LLMs to construct knowledge bases [9], decompose intricate tasks [10], and augment programming efforts [11]. Furthermore, evidence suggests that LLMs can extend beyond text-based tasks, aiding in decision-making within interactive, embodied environments [12, 13, 14]. This suggests that LLMs may offer a form of general knowledge that could enhance offline RL by addressing the constraints of dataset-dependent policies.

This study investigates the development of a knowledgeable policy capable of adapting to novel situations through the integration of LLMs. We introduce Knowledgeable Agent from Language Model rollouts (KALM) method, which employs a pre-trained LLM to create synthetic rollouts that simulate the performance of new skills. Figure 1 depicts the process by which KALM utilizes an LLM to generate these environmental rollouts. The motivation behind KALM is that LLMs, with their extensive repository of knowledge, are ideally suited for generating rollouts that encompass a variety of skills. However, a key challenge is that LLMs are inherently designed to process textual data. To address this, KALM applies two techniques to ground LLM in the environment: adapting the LLM's architecture to interpret environmental observations and actions, and fine-tuning the LLM with environmental data to predict execution rollouts and translate between natural language goals and their corresponding rollouts. KALM then uses the LLM to generate imaginary rollouts for a range of skills, including those not present in the original dataset, and integrates these with offline RL to enhance skill acquisition. This novel combination of LLM-generated imaginary rollouts with offline RL marks potentially yields more versatile and informed agents.

Our contributions are summarized as follow: We emonstrate the seamless integration of large language models and reinforcement learning, enriching the RL training with a broader skill set. We introduce the KALM method, which implements this concept by grounding LLMs within the environment to generate rollouts of various skills, thereby facilitating skill acquisition via offline RL. We also develop an effective technique for aligning the LLM with multimodal data inputs, such as text and vectors. Finally, we provide empirical evidence of KALM's efficacy. Our experiments with the CLEVR-Robot task indicate that KALM can fine-tune the LLM to generate effective rollouts and acquire new skills, achieving a 46% success rate on tasks described in novel natural language goals, significantly outperforming the baseline offline RL method's 26% success rate.

2 Related Work

2.1 Offline Reinforcement Learning

Offline RL [15, 16] enables agents to learn from a static dataset of pre-collected experiences, rather than requiring real-time interaction with the environment. The core challenge in offline RL is to derive effective

policies from a dataset that may be biased or has limited data due to the behavior policies that generate it. Advancements in this domain have introduced novel techniques such as importance sampling, conservative policy evaluation, and representation learning to address these challenges [17, 18, 19, 20]. Despite its successes, offline RL is inherently limited by the quality and diversity of the dataset. If the dataset lacks certain experiences or skills, the agent may fail to perform adequately in those scenarios. Approaches like MAPLE [21] and ReDM [22] attempt to overcome this by training diverse world models to simulate a range of data, thereby enhancing policy robustness in unfamiliar scenarios. These models, however, are typically learned from scratch and prioritize extensive data coverage, which may not align with real-world data distributions. In contrast, our paper leverages a pre-trained LLM to facilitate the generation of higher-quality imaginary rollouts, potentially addressing the limitations of previous methods.

2.2 Large Language Models

Large language models (LLMs) exhibit remarkable proficiency in processing and comprehending natural language [23, 24, 25]. More exciting, their capabilities extend to tasks beyond basic language understanding problems, including dialogue [4, 26, 5], multimodal vision-language tasks [6], logical reasoning [7, 8], and mathematical problem-solving [27]. These models are characterized by their deep neural networks, which consist of hundreds of layers and billions of parameters, enabling them to capture the nuances of natural language with unprecedented depth [28, 29]. The pre-training process involves exposing the models to vast corpora of text, allowing them to learn a wide range of linguistic patterns and commonalities before being fine-tuned for specific tasks. Recent advancements, such as GPT-4 [23], have pushed the boundaries further, not only in terms of scale but also through more sophisticated training techniques and broader contextual understanding [30]. While their primary utility has been within the realm of text, there is an emerging trend to explore the capabilities of LLMs in interactive environments [31, 13, 32], capitalizing on their vast world knowledge. Besides, this work investigates the utility of LLMs to generate environmental data.

2.3 Integrating LLMs and RL

How to effectively leverage LLMs for decision-making in interactive tasks is an important area of study. The central strategy is to capitalize on the extensive prior knowledge embedded within LLMs. Research in this domain has taken several approaches. One approach involves decomposing the complex tasks, and utilize LLMs to generate high-level plans, which are then executed by a low-level controller [10, 33, 32]. Another approach uses LLMs to design the reward function [34, 35, 36], which streamlines the otherwise laborious process of reward function formulation. Additionally, there is a trend towards the direct application of LLMs as decision-making agents, integrating them with RL to facilitate direct interaction with various environments. Examples include GALM [31] and TWOSOME [37], which ground LLMs in text-based games, and LLaRP [13], which adapts a conventional LLM for physical tasks and develops an RL-trained policy that enables direct action output from LLMs. Different from these studies, in this work, we propose a novel solution that utilizes LLM to generate imaginary rollouts for novel skill learning.

3 Preliminary

Reinforcement learning. In this paper, we consider a RL task that agent needs to complete tasks assigned by natural language. We model the environment as a goal-augmented Markov Decision Process (MDP) [38, 39], represented by the tuple $\mathcal{M} = (S, \mathcal{A}, \mathcal{P}, \mathcal{R}, \gamma, \mathcal{G})$. In this tuple, S denotes the state space, \mathcal{A} the action space, \mathcal{P} the transition function of the environment, \mathcal{R} the reward function that evaluates the quality of the agent's action, γ the discount factor which balances the immediate and future rewards, and \mathcal{G} the set of natural language goals. A policy $\pi : S \times \mathcal{G} \to \Delta(\mathcal{A})$ defines the strategy the agent employs, mapping states and goals to a distribution over possible actions. The interaction between the RL agent and the environment proceeds as follows: at each timestep t, the agent observes a state s_t and an goal G from the environment. It then selects an action a_t based on the policy $\pi(\cdot|s_t, G)$. Upon executing this action, the agent receives a reward $r(s_t, a_t, G)$ and the environment transitions to a new state s_{t+1} according to the transition function $\mathcal{P}(\cdot|s_t, a_t)$. The objective of RL is to find a policy that maximizes the expected sum of rewards over time. In this study, we call the state, action data of the environment as the *environmental data*.

Large language model. We employ a large language model \mathcal{M} , an autoregressive text generation model that predicts future tokens in a sequence. An LLM predicts the next token $l_{t+1} = \mathcal{M}(E_T(l_0), \dots, E_T(l_t))$ conditioned on all prior sequence of tokens, where E_T is the token embedding layer that converts token into

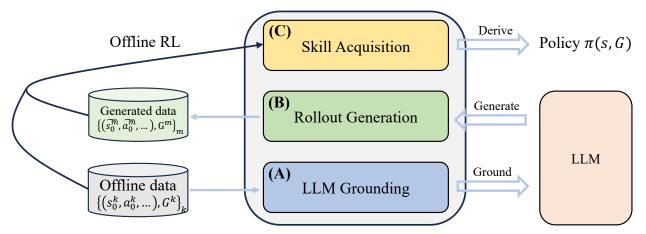


Figure 2: Overall procedure of KALM, consisting of three key modules: (A) LLM grounding module that grounds LLM in the environment and aligns LLM with inputs of environmental data, (B) Rollout generation module that prompts the LLM to generate data for novel skills and (C) Skill Acquisition module that trains the policy with offline RL. Finally, KALM derives a policy that trained on both offline data and imaginary data.

a D-dimensional embedding, $l_t \in \Sigma$ and Σ denotes the vocabulary of the LLM. In this study, the LLM needs to understand not only textual data, but the state and action data of an environment; these data formats differs from language tokens. Specifically, the LLM's input layer converts text tokens into vector embeddings $e_k = E_T(l_k) \in \mathbb{R}^D$, and its output layer classifies tokens. To facilitate the processing of state and action data, we have modified the LLM's architecture by replacing its original input and output layers with multi-layer perceptrons (MLPs), thereby enabling the integration of non-textual environmental data.

4 Method

This section presents the proposed Skill Acquisition with Language Model (KALM) method for intelligent agents to acquire novel skills. Figure 2 shows the overall running procedure of KALM, which comprises three important components: (1) LLM grounding module that enables LLM to understand the elements of the environment, (2) rollout generation module that generates imaginary rollouts for novel skills, and (3) Skill acquisition module that trains the policy with offline RL. We first give a formal definition of the problem.

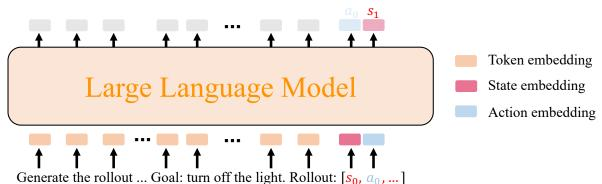
4.1 **Problem Formulation**

Consider we have an offline dataset \mathcal{D} composed of paired goals and rollouts, symbolized as $\{G^k, (s_0^k, a_0^k, s_1^k, a_1^k, \cdots)\}_{k=1}^K$. In this context, $(s_0^k, a_0^k, s_1^k, a_1^k, \cdots)$ is a rollout for executing certain task in the environment, detailing the sequence of states and actions (s_i^k, a_i^k) required to complete the goal G^k . Typically, G^k can reflect different skills for intelligent agent. The primary objective here is to obtain a policy that achieve high rewards on unseen goal distributions, represented as \mathcal{G}' , thus ensuring its ability beyond the constraints of the offline dataset.

4.2 LLM Grounding with Instruction-following Fine-tuning

The first step of KALM is to ground LLM in the environment. This process is designed to equip the LLM with the capability to interpret the meaning of states, actions, dynamics and rollout data within the given environments. To implement this idea, we fine-tune the LLM using the offline dataset D to perform four different tasks in supervised manner:

- Dynamics prediction: The LLM predicts environmental dynamics changes. Given the current state *s*_t, and action *a*_t, the LLM forecasts the subsequent state.
- Rollout explanation: The LLM explains a given rollout sequence s_0, a_0, s_1, \cdots using natural language.
- Rollout generation: The LLM generates a rollout sequence that aligns with a specified goal *G*.



Generate the follout ... Goal. turn on the light. Kohout. $[s_0, u_0, ...]$

Figure 3: KALM utilizes a pre-trained LLM as the backbone model, but adapts the architecture the LLM to process non-textual data. It accepts a variety of data types, including state, action, and text token. KALM employs distinct embedding layers to convert these inputs into same-dimension embeddings. For outputs, the LLM uses different output heads to output the predicted state, action and text.

• Consequence prediction: The LLM predicts the terminal state resulting from completing a goal *G* starting from an initial state *s*₀.

Here, KALM models the LLM grounding problem as a instruction-following problem: LLM demonstrates great performance in following given natural language instruction to generate the desired answer. In this way, we can adjust the instruction prompt input to the LLM to better utilize the LLM and specify the generation objective for LLM. The prompts we use are presented in Appendix C.

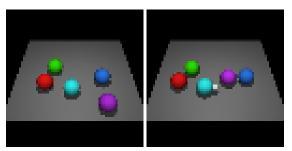
Given that LLMs are inherently trained on textual data to process and predict sequences of tokens, they can not be directly utilized to generate imaginary rollouts. To overcome this limitation, KALM introduces modifications to the LLM's network architecture. As shown in Figure 3, we use a pre-train LLM as the backbone model and enhance it with additional layers to handle environmental data. For inputs such as states and actions, we incorporate learnable embedding modules, $E_S : S \to \mathbb{R}^D$ and $E_A : A \to \mathbb{R}^D$, which transform these inputs into embeddings of the same dimensionality as the token embeddings. For outputs, we employ learnable modules, $O_S : \mathbb{R}^D \to S$ and $O_A : \mathbb{R}^D \to A$, which map the LLM's output into state space S or action space A. This framework can be easily extended to tasks involving visual observations by integrating appropriate neural network architectures.

4.3 Rollout Generation with Novel Skill Prompt

After fine-tuning the LLM with environmental data, it acquires the capability to interpret the states, actions, and dynamics within an environment. Given that LLMs possess a broad spectrum of world knowledge, it is potential that they can generate imaginary rollout for a diverse range of new skills. To this end, we employ the optimized model to generate imaginary rollouts with specific prompts, such as "Generate a rollout for the following goal: [GOAL]," where "[GOAL]" is a placeholder for various target objectives that reflect diverse skills. Following prior research that focuses on policy generalization [13], as documented in the literature, we measure the novelty of skills along two dimensions:

- Paraphrastic Robustness: This dimension assesses the model's consistency in optimal behavior when faced with linguistically diverse goals that share the same underlying intent as previously encountered goals. It includes alternative phrasings for identical actions or re-expressing the name of the objects.
- Novel Task Generalization: Here, we investigate the model's proficiency in performing tasks that demand the formulation of new optimal behaviors. Such tasks or skills never occur in the offline dataset. For instance, if the offline dataset includes tasks related to making a robot walk, a novel task might involve enabling the robot to run. These tasks necessitate a comprehensive understanding by the LLM of the objects and the environmental dynamics to generate effective state-action sequences.

We elaborate how we construct novel tasks that align with these dimensions in Section 5.1. For illustrative examples of novel goals, please refer to the Appendix A.1.



(a) Beginning of a task (b) Termination of a task

Figure 4: A visualization of CLEVR-Robot environment in our experiments. The agent (silverpoint) manipulates five movable balls to reach a specific configuration. An example of natural language goal in the offline dataset is: *Can you move the purple ball to the left of the blue ball?*

4.4 Skill Acquisition via Offline Reinforcement Learning

KALM employs offline RL approach to train a policy $\pi(\cdot|s, G)$, utilizing both the existing offline dataset and imaginary rollouts generated from LLM, with a same proportion of two sources of rollouts. To build policy network, BERT [29] serves as the encoder for processing natural language goals, due to its proficiency in text encoding. The encoded goals are integrated with the state representations to form the input for the policy network. For policy optimization, KALM is compatible with any offline RL algorithm, such as behavior cloning and CQL [17], leveraging the combined data from the offline dataset and generated rollouts. It is convenient for the incorporation of continuously generated imaginary rollouts into the training process, making the proposed framework more flexible. Furthermore, we conduct a comprehensive analysis of KALM's performance when integrated with a variety of offline RL algorithms, the results of which are detailed in Section 5.3.

5 Experiment

In this section, we conduct experiments to evaluate the efficacy of the KALM method. The objective of the experiments is to address the following key questions: (1) How does KALM enhance the acquisition of new skills in intelligent agents when compared to established baseline methods? (Refer to Section 5.2). (2) How does KALM ground LLM in the environment? (Refer to Section 5.3). (3) How are the rollouts generated by the fine-tuned LLM? (Refer to Section 5.4). (4) What is the impact of the instruction-following fine-tuning of KALM on the overall performance of the algorithm? (Refer to Section 5.5). We first introduce the environment used for experiments and the specific settings employed in our evaluation.

5.1 Experimental Setting

Environment. We conduct experiments within the CLEVR-Robot environment [40], as depicted in Figure 4. CLEVR-Robot, built on the MuJoCo physics engine [41], facilitates object manipulation tasks. The environment involves an agent (silver point in the figure), and five manipulable balls. The state space is defined in \mathbb{R}^{10} , representing the positions of the balls, while the action space is \mathbb{R}^{40} , with each action is a one-hot vector dictating the movement of a specific ball in a given direction.

Novel task for evaluation. To evaluate the efficacy of KALM and the learned policy's adaptability to new tasks, we define novel tasks and categorize them into three levels of complexity:

- Rephrasing Goal: The agent performs same manipulation tasks but receives paraphrased natural language goals not present in the dataset. In rephrasing goal tasks, agent needs to complete the tasks existed in the offline dataset, while the natural language goals are different in expression.
- Unseen (Easy): The agent is tasked with moving a specific ball to a given direction, e.g., *Move the blue ball forward*. This level of tasks do not exist in the dataset, but require the LLM has a good understanding on the environmental data. To correctly generate the imaginary rollouts, the LLM must understand the meaningful of state, action, dynamics and their relation with the goals.

• Unseen (Hard): The agent faces tasks that are substantially different from those in the offline dataset, which require complex composition of behaviors, such as "Gather all balls together", "Move five balls to a straight line". For these tasks, LLM needs not only understand the meaning of environmental data, but also create novelty combination of each state to generate effective rollouts.

To utilize LLM to generate rollouts, we prompt ChatGPT [42] to output the natural language goals that describe different levels of tasks, with examples provided in Appendix A.1. In our experiments, KALM trains policy on both offline dataset and the LLM-generated rollouts on these novel tasks, while baseline methods train the policy only on offline dataset.

Offline dataset. The pre-collected offline dataset consists of 100,000 rollout-goal pairs, each corresponding to the task of rearranging a designated ball in a specified direction—forward, backward, left, or right—relative to a reference ball. For example, a natural language goal might be: "Move the green ball to the left of the blue ball." The dataset contains dense rewards indicating The dataset encompasses $5 \times 4 \times 4 = 80$ unique configurations. Following prior research [14], we use 18 different natural language sentence patterns to describe each target configuration.

When KALM fine-tunes LLM, we construct a training set comprising 400,000 trajectories, each rolloutgoal pair in the offline dataset extending four trajectories: dynamics prediction, rollout explanation, rollout generation, and consequence prediction, as detailed in Section 4. For training policies with offline RL, baseline methods only utilize the offline data (100,000 rollout-goal pairs), while KALM generates additional 5600, 72400 and 1680 imaginary rollouts for rephrasing goal, unseen (easy) and unseen (hard) task, respectively. For each level of novel task, KALM trains the policy with both the offline dataset and the generated rollouts at this specific level, with same proportion of offline data and imaginary rollout in each training batch.

LLM and policy architecture. We utilize the Llama-2-7b-chat-hf model [24] as the backbone LLM. The LLM undergoes training for 10 epochs with a batch size of 6, and we employ the fine-tuned model to generate rollouts corresponding to each task level. The offline RL training is replicated with three different random seeds to ensure robustness of the results. Details about hyper-parameters are provided in Appendix 1.

5.2 Main Results

Baselines. We use several representative offline RL methods as comparison in our experiments. We briefly introduce them as follow: (1) Behavior Cloning (**BC**) adopts a supervised learning approach to replicate the actions found within the offline dataset. (2) Conservative Q-Learning (**CQL**) [17], a prominent offline RL algorithm, constructs a cautious Q-function that ensures the policy's expected value does not exceed its true value.

Experimental results. Figure 5 presents the comparative performance of various methods across different types of tasks. KALM trains the policy on the original offline data and the generated imaginary rollouts corresponding to corresponding level of the tasks. In Figure 5(a), BC+KALM and CQL+KALM train the policy with offline data and generated rollouts for unseen (easy) tasks. KALM consistently surpasses all baseline methods on all types of novel tasks. Notably, methods integrating offline data, underscoring the value of incorporating generated rollouts. On rephrasing goal tasks, CQL+KALM significantly outperforms both the BC and CQL methods, while achieving results on par with BC+KALM. This indicates that methods trained exclusively on offline data exhibit limited generalizability to novel task expressions. In contrast, policies that incorporate generated rollouts exhibit marked performance on tasks existed in the offline dataset, indicating that the inclusion of generated rollouts not only preserves but potentially enhances performance on original tasks. It is worth noting that KALM facilitates in unseen (hard) tasks over the baseline methods, reinforcing the utility of generated rollouts in acquiring novel skills.

5.3 Performance of LLM Grounding

Previous section demonstrates that KALM improves policy's performance on unseen novel tasks. In this section, we dive into the details of KALM running process, and examine why and how KALM improves the policy performance. Specifically, we demonstrate the quality of the generated rollouts and LLM's understanding on the original environment rollouts.

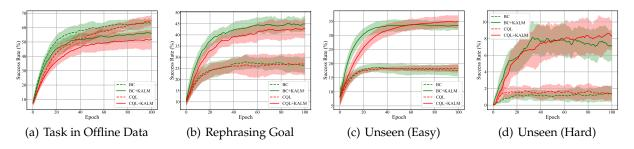


Figure 5: Training curves of different methods on four types of tasks. The x-axis represents the number of training epochs, and the y-axis represents the success rate of completing the natural language goals for different types of tasks. The shaded area stands for the standard deviation over three random seeds.

Quality of the generated rollouts. We examine the quality of the generated rollouts for unseen (easy) tasks. At this complexity, the agent's objective is to reposition a ball in a specified direction with a single action. The quality of the generated data is quantified by measuring the generation accuracy, which is determined by the match between the generated state/action and the corresponding natural language goal. For instance, given the goal "Move the red ball to the left," the accuracy is calculated by checking the alignment ratio of the generated state/action with this natural language goal. Figure 6 shows the results of the generation accuracy remains constant at approximately 30%, state generation accuracy improves as training progresses. These findings suggest that LLM works better in generating states than generating the actions. Besides, the LLM possesses a notable capacity to generate imaginary rollouts for novel tasks, despite not being explicitly trained on such tasks.

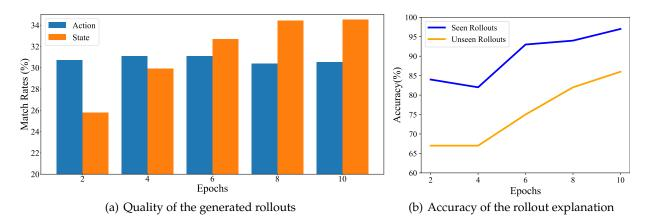
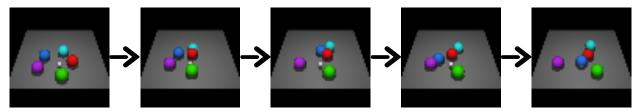


Figure 6: We evaluate the efficacy of LLM grounding through two distinct metrics: (a) Quality of the generated rollouts, which is assessed by examining the alignment between the states and actions generated by the LLM and the labelled goals on unseen (easy) tasks. The horizontal axis represents the training epochs, while the vertical axis is the match rate of the generated states/actions. (b) Accuracy of the rollout explanation. To evaluate how does LLM understand the environmental rollouts, we present the LLM with both rollouts that LLM has seen or unseen during the training process. The LLM is then prompted to explain these rollouts. The accuracy is determined calculated by verifying whether it accurately identify and the objects and directions that align with the corresponding goal labels.

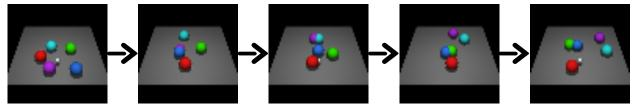
Understanding environmental dynamics is crucial for LLM to generate accurate predictions for novel tasks. We conduct experiments to assess the ability of the fine-tuned LLM to comprehend and explain environmental rollouts. The LLM was prompted to explain both seen and unseen rollout. As depicted in Figure 6(b), the LLM demonstrates a high level of explanatory accuracy, even after only two training epochs. These findings suggest that the LLM not only grasps the significance of numerical vector rollouts but also retains its original natural language processing proficiency after the fine-tuning.

5.4 Examples of the Generated Rollouts

We present the generated rollouts for various novel tasks in Figure 7, 8 and 9. Overall, the generated rollouts conform to the basic laws of motion: LLM can correctly capture the objects, directions and the meaning

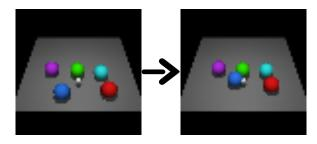


(a) Success: I can't stand the red ball ahead of the blue one. Could you switch the positions of them?

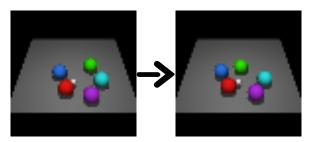


(b) Failure: The sight of the red ball positioned to the right of the blue ball brings me joy.

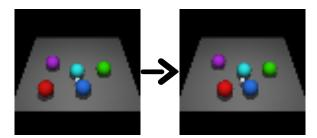
Figure 7: Examples of the generated rollouts for rephrasing goal tasks (agent completes same tasks as offline data with rephrasing of natural language goals).



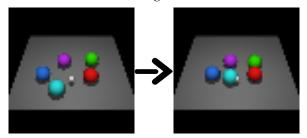
(a) **Success**: Move the blue ball back, not forward.



(c) **Failure**: Would you mind moving the ball, which is colored green, to the right?



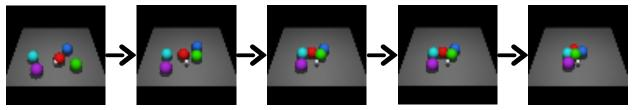
(b) **Success**: Move the ball that has the color red to the right.




(d) Failure: Kindly shift the cyan sphere ahead.

Figure 8: Examples of the generated rollouts for unseen (easy) tasks (agent moves a specific ball to a given direction). Such tasks do not exist in the offline data.

of the novel goals. On rephrasing goal (Figure 7(a)): LLM successfully captures the semantics contained in the goals rather than directly perceiving the task goals through character matching. We also find that the performance of LLM might be sensitive to initial observation, as illustrated in Figure 7(b), the natural language goal is easy to understand while the LLM still fails due to the unfamiliar initial observation. On unseen (easy) tasks (Figure 8(a)), the LLM adeptly captures the information from the goal, even the goal is substantially different from those encountered in the training set. However, from Figure 8(b) we find that while the system demonstrates proficiency in color recognition, it encounters challenges in accurately discerning the trajectory of motion. Besides, we evaluate the performance of LLM from both the state and action perspectives due to the characteristic of this task (single-step decision-making). The evaluation results are shown in the Figure 6(b), we observe that compared to modeling actions, LLM has a better ability to



(a) Success: Position all the other balls around the green ball, considering it as the circle's focal point.



(b) **Failure**: *Position the balls horizontally, organizing them from left to right, following the sequence of red, blue, green, purple, and cyan.*

Figure 9: Examples of the generated rollouts for unseen (hard) tasks (agent is tasked with completely new tasks).

model states, which means LLM is more suitable for playing the role of environment rather than policy. On unseen (hard) (Figure 9(a)), although the task requirements are more complex, requiring manipulations on multiple objects (whereas the training set of LLM only has examples about manipulations on single object), LLM is still able to complete the task. However, as illustrated in 9(b), as the difficulty of the task continues to increase, when the relative positional relationships of multiple objects need to be additionally considered, LLM begins to fail. Besides, we noticed that although LLM did not accurately arrange the items in a row according to the prescribed color order, there was a clear tendency to align the items in a row. We present more examples of the generated rollouts in Appendix B.

5.5 Ablation Study

We conduct ablation studies to assess the impact of instruction-following fine-tuning on LLM. For comparison purposes, we construct a dataset comprising sequences of the form $\{G, (s_0, a_0, \cdots)\}$ and fine-tune the LLM using a supervised approach without instruction-following prompts. As depicted in Figure 10, the results indicate that LLMs fine-tuned with instruction-following prompts (denoted as 'w / IFF') outperform those without such fine-tuning (denoted as 'w / 0 IFF'), particularly in generating superior rollouts that contribute to the development of high-quality policies. This enhancement is especially clear in tasks of unseen (hard).

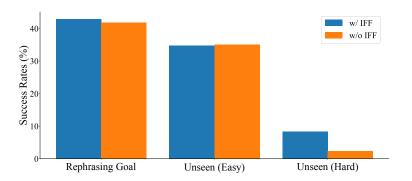


Figure 10: Success rate of convergence of different LLM fine-tuning methods. The results are averaged on three different seeds and the last five epochs.

6 Conclusion & Limitation

This study investigates the adaptability of using a pre-trained LLM to directly generate environmental rollouts for novel tasks. We introduce a novel method, KALM, which grounds LLM in the interactive environment and generates imaginary rollouts for novel skills. The offline RL techniques are then applied for skill acquisition for intelligent agents. The experiment results verify the effectiveness of KALM method, and the feasibility of utilizing LLM to generate imaginary rollouts for novel tasks. However, there are still some limitations. First topic is about the comprehensiveness of the experiments. For example, the LLM only processes vector state in this paper. To further evaluate the effectiveness of KALM, future work can consider conducting experiments with tasks with visual observation, with an additional vision encoder to process visual data. Besides, the method is only evaluated on the CLEVR-Robot environment. It could be beneficial to conduct experiments on diverse tasks from different domain. Secondly, the LLM learns to generate both the state and the action corresponding to the novel tasks. This adds to the burden of the LLM to learn both dynamics and the behavior policy for executing certain skills. Lastly, the study is limited to the language model domain, while there are many other multi-modal models, may further improve the applicability of KALM method. We believe these interesting directions are worth further exploration for better leveraging the abundant knowledge implicitly embedded in the large models.

References

- [1] David Silver, Aja Huang, Chris J. Maddison, Arthur Guez, Laurent Sifre, George van den Driessche, Julian Schrittwieser, Ioannis Antonoglou, Vedavyas Panneershelvam, Marc Lanctot, Sander Dieleman, Dominik Grewe, John Nham, Nal Kalchbrenner, Ilya Sutskever, Timothy P. Lillicrap, Madeleine Leach, Koray Kavukcuoglu, Thore Graepel, and Demis Hassabis. Mastering the game of go with deep neural networks and tree search. *Nature*, 529(7587):484–489, 2016.
- [2] Oriol Vinyals, Igor Babuschkin, Wojciech M. Czarnecki, Michaël Mathieu, Andrew Dudzik, Junyoung Chung, David H. Choi, Richard Powell, Timo Ewalds, Petko Georgiev, Junhyuk Oh, Dan Horgan, Manuel Kroiss, Ivo Danihelka, Aja Huang, Laurent Sifre, Trevor Cai, John P. Agapiou, Max Jaderberg, Alexander Sasha Vezhnevets, Rémi Leblond, Tobias Pohlen, Valentin Dalibard, David Budden, Yury Sulsky, James Molloy, Tom Le Paine, Çaglar Gülçehre, Ziyu Wang, Tobias Pfaff, Yuhuai Wu, Roman Ring, Dani Yogatama, Dario Wünsch, Katrina McKinney, Oliver Smith, Tom Schaul, Timothy P. Lillicrap, Koray Kavukcuoglu, Demis Hassabis, Chris Apps, and David Silver. Grandmaster level in starcraft II using multi-agent reinforcement learning. *Nature*, 575(7782):350–354, 2019.
- [3] Volodymyr Mnih, Koray Kavukcuoglu, David Silver, Andrei A. Rusu, Joel Veness, Marc G. Bellemare, Alex Graves, Martin A. Riedmiller, Andreas Fidjeland, Georg Ostrovski, Stig Petersen, Charles Beattie, Amir Sadik, Ioannis Antonoglou, Helen King, Dharshan Kumaran, Daan Wierstra, Shane Legg, and Demis Hassabis. Human-level control through deep reinforcement learning. *Nature*, 518(7540):529–533, 2015.
- [4] Romal Thoppilan, Daniel De Freitas, and et al. LaMDA: Language models for dialog applications. *arXiv*, abs/2201.08239, 2022.
- [5] Jing-Cheng Pang, Heng-Bo Fan, Pengyuan Wang, Jiahao Xiao, Nan Tang, Si-Hang Yang, Chengxing Jia, Sheng-Jun Huang, and Yang Yu. Empowering language models with active inquiry for deeper understanding. *arXiv*, abs/2402.03719, 2024.
- [6] Zhiliang Peng, Wenhui Wang, Li Dong, Yaru Hao, Shaohan Huang, Shuming Ma, and Furu Wei. Kosmos-2: Grounding multimodal large language models to the world. *arXiv*, abs/2306.14824, 2023.
- [7] Jason Wei, Xuezhi Wang, Dale Schuurmans, Maarten Bosma, Brian Ichter, Fei Xia, Ed H. Chi, Quoc V. Le, and Denny Zhou. Chain-of-thought prompting elicits reasoning in large language models. In *NeurIPS*, 2022.
- [8] Jing-Cheng Pang, Pengyuan Wang, Kaiyuan Li, Xiong-Hui Chen, Jiacheng Xu, Zongzhang Zhang, and Yang Yu. Language model self-improvement by reinforcement learning contemplation. In *ICLR*, 2024.
- [9] Fabio Petroni, Tim Rocktäschel, Sebastian Riedel, Patrick S. H. Lewis, Anton Bakhtin, Yuxiang Wu, and Alexander H. Miller. Language models as knowledge bases? In *EMNLP*, 2019.
- [10] Brian Ichter, Anthony Brohan, and et al. Do as I can, not as I say: Grounding language in robotic affordances. In *CoRL*, 2022.
- [11] Steven I. Ross, Fernando Martinez, Stephanie Houde, Michael J. Muller, and Justin D. Weisz. The programmer's assistant: Conversational interaction with a large language model for software development. In *IUI*, 2023.
- [12] Wenlong Huang, Pieter Abbeel, Deepak Pathak, and Igor Mordatch. Language models as zero-shot planners: Extracting actionable knowledge for embodied agents. In *ICML*, 2022.
- [13] Andrew Szot, Max Schwarzer, Harsh Agrawal, Bogdan Mazoure, Walter Talbott, Katherine Metcalf, Natalie Mackraz, R. Devon Hjelm, and Alexander Toshev. Large language models as generalizable policies for embodied tasks. In *ICLR*, 2024.
- [14] Jing-Cheng Pang, Xinyu Yang, Si-Hang Yang, Xiong-Hui Chen, and Yang Yu. Natural language instruction-following with task-related language development and translation. In *NeurIPS*, 2023.
- [15] Sergey Levine, Aviral Kumar, George Tucker, and Justin Fu. Offline reinforcement learning: Tutorial, review, and perspectives on open problems. *arXiv*, abs/2005.01643, 2020.
- [16] Scott Fujimoto, David Meger, and Doina Precup. Off-policy deep reinforcement learning without exploration. In *ICML*, 2019.
- [17] Aviral Kumar, Aurick Zhou, George Tucker, and Sergey Levine. Conservative q-learning for offline reinforcement learning. In *NeurIPS*, 2020.

- [18] Yue Wu, Shuangfei Zhai, Nitish Srivastava, Joshua M. Susskind, Jian Zhang, Ruslan Salakhutdinov, and Hanlin Goh. Uncertainty weighted actor-critic for offline reinforcement learning. In *ICML*, 2021.
- [19] Ilya Kostrikov, Ashvin Nair, and Sergey Levine. Offline reinforcement learning with implicit q-learning. In ICLR, 2022.
- [20] Shengyi Jiang, Jing-Cheng Pang, and Yang Yu. Offline imitation learning with a misspecified simulator. In *NeurIPS*, 2020.
- [21] Xiong-Hui Chen, Yang Yu, Qingyang Li, Fan-Ming Luo, Zhiwei (Tony) Qin, Wenjie Shang, and Jieping Ye. Offline model-based adaptable policy learning. In *NeurIPS*, 2021.
- [22] Chengxing Jia, Chenxiao Gao, Hao Yin, Fuxiang Zhang, Xiong-Hui Chen, Tian Xu, Lei Yuan, Zongzhang Zhang, Zhi-Hua Zhou, and Yang Yu. Policy rehearsing: Training generalizable policies for reinforcement learning. In *ICLR*, 2024.
- [23] OpenAI. GPT-4 technical report. arXiv, abs/2303.08774, 2023.
- [24] Hugo Touvron, Louis Martin, and et al. LLaMA 2: Open foundation and fine-tuned chat models. arXiv, abs/2307.09288, 2023.
- [25] Zhengxiao Du, Yujie Qian, Xiao Liu, Ming Ding, Jiezhong Qiu, Zhilin Yang, and Jie Tang. Glm: General language model pretraining with autoregressive blank infilling. In *ACL*, 2022.
- [26] Amelia Glaese, Nat McAleese, Maja Trebacz, and et al. Improving alignment of dialogue agents via targeted human judgements. *arXiv*, abs/2209.14375, 2022.
- [27] Yixin Liu, Avi Singh, C. Daniel Freeman, John D. Co-Reyes, and Peter J. Liu. Improving large language model fine-tuning for solving math problems. *arXiv*, abs/2310.10047, 2023.
- [28] Ashish Vaswani, Noam Shazeer, Niki Parmar, Jakob Uszkoreit, Llion Jones, Aidan N. Gomez, Lukasz Kaiser, and Illia Polosukhin. Attention is all you need. In *NeurIPS*, 2017.
- [29] Jacob Devlin, Ming-Wei Chang, Kenton Lee, and Kristina Toutanova. BERT: pre-training of deep bidirectional transformers for language understanding. In *NAACL-HLT*, 2019.
- [30] Tom B. Brown, Benjamin Mann, Nick Ryder, Melanie Subbiah, Jared Kaplan, Prafulla Dhariwal, Arvind Neelakantan, Pranav Shyam, Girish Sastry, Amanda Askell, Sandhini Agarwal, Ariel Herbert-Voss, Gretchen Krueger, Tom Henighan, Rewon Child, Aditya Ramesh, Daniel M. Ziegler, Jeffrey Wu, Clemens Winter, Christopher Hesse, Mark Chen, Eric Sigler, Mateusz Litwin, Scott Gray, Benjamin Chess, Jack Clark, Christopher Berner, Sam McCandlish, Alec Radford, Ilya Sutskever, and Dario Amodei. Language models are few-shot learners. In *NeurIPS*, 2020.
- [31] Thomas Carta, Clément Romac, Thomas Wolf, Sylvain Lamprier, Olivier Sigaud, and Pierre-Yves Oudeyer. Grounding large language models in interactive environments with online reinforcement learning. In *ICML*, 2023.
- [32] Wenlong Huang, Pieter Abbeel, Deepak Pathak, and Igor Mordatch. Language models as zero-shot planners: Extracting actionable knowledge for embodied agents. In *International Conference on Machine Learning, ICML 2022, 17-23 July 2022, Baltimore, Maryland, USA, 2022.*
- [33] Wenlong Huang, Fei Xia, and et al. Inner monologue: Embodied reasoning through planning with language models. In *CoRL*, 2022.
- [34] Minae Kwon, Sang Michael Xie, Kalesha Bullard, and Dorsa Sadigh. Reward design with language models. In *ICLR*, 2023.
- [35] Yecheng Jason Ma, William Liang, Guanzhi Wang, De-An Huang, Osbert Bastani, Dinesh Jayaraman, Yuke Zhu, Linxi Fan, and Anima Anandkumar. Eureka: Human-level reward design via coding large language models. In *ICLR*, 2024.
- [36] Tianbao Xie, Siheng Zhao, Chen Henry Wu, Yitao Liu, Qian Luo, Victor Zhong, Yanchao Yang, and Tao Yu. Text2reward: Automated dense reward function generation for reinforcement learning. In *ICLR*, 2024.
- [37] Weihao Tan, Wentao Zhang, Shanqi Liu, Longtao Zheng, Xinrun Wang, and Bo An. True knowledge comes from practice: Aligning llms with embodied environments via reinforcement learning. In *ICLR*, 2024.
- [38] Martin L. Puterman. *Markov Decision Processes: Discrete Stochastic Dynamic Programming*. Wiley Series in Probability and Statistics. Wiley, 1994.

- [39] Richard S. Sutton and Andrew G. Barto. Reinforcement learning: An introduction. *IEEE Trans. Neural Networks*, 9(5):1054–1054, 1998.
- [40] Yiding Jiang, Shixiang Gu, Kevin Murphy, and Chelsea Finn. Language as an abstraction for hierarchical deep reinforcement learning. In *NeurIPS*, 2019.
- [41] Emanuel Todorov, Tom Erez, and Yuval Tassa. Mujoco: A physics engine for model-based control. In *IROS*, 2012.
- [42] OpenAI Team. Chatgpt. https://chat.openai.com, 2023.

Appendix

Table of Contents

	Experiment Details A.1 Examples of Novel Goals A.2 Hyper-parameters in the Experiments	
B	More Examples of Generated Rollouts	22
C	Prompts for Instruction-following Fine-tuning	25

A Experiment Details

A.1 Examples of Novel Goals

A.1.1 Rephrasing Goal

We use 40 different NL sentence patterns to express each goal configuration. For example, if we take a goal configuration such as "red ball and blue ball", its corresponding NL instructions (i.e., eighteen NL sentence patterns) can be one of the following:

- I can't stand the red ball ahead of the blue one. Could you switch the positions of them?
- The sight of the red ball ahead of the blue one bothers me. Can we reverse their order?
- I really dislike how the red ball is positioned in front of the blue ball. Could you exchange their places?
- It annoys me to see the red ball in front of the blue ball. Can we swap them around?
- Seeing the red ball ahead of the blue ball fills me with frustration. Let's switch them.
- The placement of the red ball in front of the blue ball is something I detest. Can you flip them?
- I can't bear to see the red ball positioned in front of the blue ball. Would you mind interchanging them?
- It irks me to have the red ball come in front of the blue ball. Could we trade their positions?
- The red ball being in front of the blue ball is something I can't tolerate. Let's switch them up.
- It really bothers me that the red ball precedes the blue ball. Can we swap their positions, please?
- Move the red ball gently to the left of the blue ball.
- Slowly nudge the red ball to the left side of the blue ball.
- Push the red ball towards the left of the blue ball at a leisurely pace.
- Slide the red ball to the left of the blue ball with a gentle touch.
- Gradually maneuver the red ball to the left side of the blue ball.
- Hasten the movement of the red ball to the left of the blue ball promptly.
- Expeditiously maneuver the red ball to the left side of the blue ball.
- Swiftly propel the red ball to the left, positioning it adjacent to the blue ball.
- Urgently shift the red ball to the left of the blue ball with rapidity.
- Accelerate the motion of the red ball towards the left of the blue ball expeditiously.
- Push the red sphere ahead of the blue sphere.
- Drive the red orb in front of the blue orb.
- Launch the red ball forward, preceding the blue one.
- Catapult the red sphere ahead of the blue sphere.
- Thrust the red sphere in front of the blue sphere.
- Propel the red-colored orb forward, leading the blue-colored orb.
- Send the red ball ahead of the blue ball.
- Fling the red sphere in front of the blue sphere.
- Hurl the red ball forward, preceding the blue ball.
- Cast the red sphere ahead of the blue sphere.
- The sight of the red ball positioned to the right of the blue ball brings me joy.
- It pleases me to observe the red ball situated on the right side of the blue ball.
- Seeing the red ball to the right of the blue ball fills me with happiness.
- I feel delighted witnessing the red ball located to the right of the blue ball.
- It brings me satisfaction to see the red ball positioned to the right of the blue ball.
- I am happy to notice the red ball situated on the right-hand side of the blue ball.

- Observing the red ball to the right of the blue ball brings me contentment.
- I am pleased by the arrangement of the red ball to the right of the blue ball.
- The red ball being on the right side of the blue ball gives me a sense of satisfaction.
- I find joy in the sight of the red ball being positioned to the right of the blue ball.

A.1.2 Unseen (Easy)

We use 80 different NL sentence patterns to express each goal configuration. For example, if we take a goal configuration such as "red ball", its corresponding NL instructions (i.e., eighteen NL sentence patterns) can be one of the following:

- Move the ball backward, it's red.
- Push the red ball in reverse.
- Back up the red ball, please.
- Shift the red ball backwards.
- Can you move the red ball backwards?
- Retract the red ball, moving it backwards.
- Put the red ball in backward motion.
- Move the red ball back, not forward.
- Send the red ball backward, if you can.
- Maneuver the red ball to the rear.
- Drive the red ball backward, please.
- Pull the red ball back.
- Make the red ball move backwards.
- Shift the red ball rearward.
- Go backwards with the red ball.
- Execute a backward movement with the red ball.
- Make the red ball's position backward.
- Pull the red ball towards the back.
- Slide the red ball backwards.
- Propel the red ball backward, if possible.
- Kindly relocate the red sphere towards the left.
- Would you mind shifting the red orb to the left?
- I request that you move the red spherical object to the left.
- Could you please transfer the red ball towards the left?
- It would be appreciated if you could shift the red ball to the left.
- Please adjust the position of the red ball to the left.
- Kindly reposition the red ball to the left.
- I'd like you to move the red ball to the left, please.
- Please ensure the red ball is moved to the left.
- Could you relocate the red ball to the left?
- Please shift the red ball leftwards.
- Please slide the red ball over to the left.
- I need you to move the red ball leftward, please.
- Please nudge the red ball towards the left.
- Please push the red ball to the left.

- Would you kindly push the red ball towards the left?
- Kindly shift the red ball in the leftward direction.
- Could you move the red ball to the left side?
- It's required that you move the red ball towards the left.
- Please execute a leftward movement of the red ball.
- Kindly shift the red sphere ahead.
- Would you mind advancing the red orb?
- Can you push the red ball onward?
- Please nudge the red-colored sphere ahead.
- Kindly relocate the red-colored orb forward.
- Would you be so kind as to move the red-colored ball forward?
- Can you shift the red-colored sphere ahead?
- Please push the red-hued orb onward.
- Kindly advance the red-colored ball forward.
- Would you mind nudging the red sphere ahead?
- Can you move the red-colored ball forward?
- Please shift the red-toned orb onward.
- Kindly relocate the red-hued sphere forward.
- Would you be so kind as to push the red-colored ball forward?
- Can you nudge the red-colored sphere ahead?
- Please move the red-colored orb forward.
- Kindly advance the red-hued ball forward.
- Would you mind shifting the red sphere ahead?
- Can you push the red-colored orb onward?
- Please nudge the red-hued ball forward.
- Kindly relocate the red sphere to the starboard side.
- Move the red orb towards the right.
- Could you shift the red ball to the right?
- I request that you move the red ball to the right.
- Please shift the red ball to the right.
- Move the ball, which is red, to the right.
- Would you mind moving the ball, which is colored red, to the right?
- Kindly relocate the spherical object of red hue towards the right.
- Can you shift the ball, which happens to be red, to the right?
- I'd appreciate it if you could move the red ball to the right.
- Please adjust the position of the red ball to the right.
- Could you possibly move the red ball to the right?
- It would be great if you could move the red ball to the right.
- Kindly transfer the red-colored ball to the right.
- Move the ball that has the color red to the right.
- Would you kindly relocate the ball, specifically the red one, to the right?
- Please make the red ball move to the right.
- Can you shift the ball that's red to the right?
- Move the ball with the red hue to the right, please.
- Could you adjust the position of the ball, specifically the one that's red, to the right?

A.1.3 Unseen (Hard)

We designed 4 types of tasks for testing KALM's performance on the completed unseen tasks: combination of two simple tasks, combination of 3 simple tasks, object arrangement task, and object collection task.

- NL sentence patterns used in combination of simple tasks (Using "red ball *behind* blue ball" as goal configuration):
 - 1. Push the red ball behind the blue ball.
 - 2. Move the red ball behind the blue ball.
 - 3. Keep the red ball behind the blue ball.
 - 4. Help me push the red ball behind the blue ball.
 - 5. Help me move the red ball behind the blue ball.
 - 6. Help me keep the red ball behind the blue ball.
- Combination of two simple tasks: Push the red ball behind the blue ball and move the green ball behind the purple ball.
- Combination of three simple tasks: Push the red ball behind the blue ball and move the green ball to the left of the purple ball and keep the cyan ball in front of the red ball.
- Object arrangement task
 - 1. Place the balls horizontally, lining them up from left to right, in the order of red, blue, green, purple, and cyan.
 - 2. Set up the balls in a row from left to right, with red, blue, green, purple, and cyan in sequence.
 - 3. Arrange the balls in a line, moving from left to right, with red, blue, green, purple, and cyan.
 - 4. Position the balls horizontally, organizing them from left to right, following the sequence of red, blue, green, purple, and cyan.
 - 5. Line up the balls horizontally, sequencing them left to right as follows: red, blue, green, purple, and cyan.
 - 6. Order the balls in a row from left to right, with the sequence being red, blue, green, purple, and cyan.
 - 7. Arrange the balls in a horizontal line, starting from the left and proceeding to the right, with red, blue, green, purple, and cyan in order.
 - 8. Place the balls in a row horizontally, from left to right, in the sequence: red, blue, green, purple, and cyan.
 - 9. Set up the balls horizontally, arranging them in the order of red, blue, green, purple, and cyan from left to right.
 - 10. Line up the balls horizontally, sequencing them from left to right: red, blue, green, purple, and cyan.
 - 11. Position the balls in a horizontal row, ordering them left to right as follows: red, blue, green, purple, and cyan.
 - 12. Organize the balls horizontally, moving from left to right, with the sequence being red, blue, green, purple, and cyan.
 - 13. Place the balls in a line horizontally, arranging them from left to right, in the following order: red, blue, green, purple, and cyan.
 - 14. Set up the balls in a row horizontally, starting from the left and proceeding to the right, with red, blue, green, purple, and cyan in sequence.
 - 15. Arrange the balls in a horizontal line, sequencing them left to right as follows: red, blue, green, purple, and cyan.
 - 16. Order the balls in a horizontal row from left to right, with the sequence being red, blue, green, purple, and cyan.
 - 17. Position the balls horizontally, organizing them in the order of red, blue, green, purple, and cyan from left to right.
 - 18. Line up the balls horizontally, arranging them from left to right: red, blue, green, purple, and cyan.
 - 19. Place the balls in a horizontal row, ordering them left to right as follows: red, blue, green, purple, and cyan.

- 20. Set up the balls in a row horizontally, moving from left to right, with the sequence being red, blue, green, purple, and cyan.
- Object collection task
 - 1. Position all the other balls around the green ball, considering it as the circle's focal point.
 - 2. Use the green ball as the nucleus of the circle, arranging the rest around it.
 - 3. Let the green ball be the anchor of the circle, and arrange the others accordingly.
 - 4. Make the green ball the center of attention in the circle and rearrange the others accordingly.
 - 5. Arrange all other balls around the green one, treating it as the hub of the circle.
 - 6. Centralize the circle around the green ball, repositioning the others accordingly.
 - 7. Focus the circle around the green ball, adjusting the positions of the others.
 - 8. Orient the other balls around the green one, treating it as the central axis of the circle.
 - 9. Use the green ball as the reference point for the circle's arrangement, positioning the others around it.
 - 10. Position all the other balls around the green ball to create the circle.
 - 11. Arrange the other balls around the green ball, making it the center of the circle.
 - 12. Let the green ball dictate the layout of the circle, with the other balls positioned around it.
 - 13. Create the circle with the green ball as the center, arranging the others accordingly.
 - 14. Use the green ball as the pivot for the circle, arranging the other balls around it.
 - 15. Organize the circle around the green ball, adjusting the positions of the other balls.
 - 16. Centralize the arrangement of the circle around the green ball, repositioning the others.
 - 17. Treat the green ball as the central node of the circle and arrange the other balls accordingly.
 - 18. Position all the other balls around the green ball, with it as the focal point of the circle.
 - 19. Arrange the circle with the green ball at the center and the others positioned around it.
 - 20. Base the arrangement of the circle on the green ball, repositioning the others accordingly.

A.2 Hyper-parameters in the Experiments

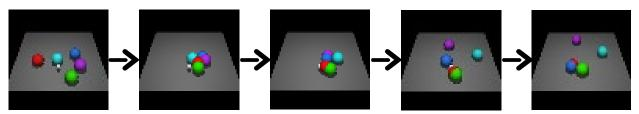
The hyper-parameters for implementing KALM are presented in Table 1. When implementing baseline methods, we use the same hyper-parameters, offline RL algorithms, and policy network architecture.

Table 1: Hyper-parameters.		
Hyper-parameters	Value	
Discount Factor γ	0.99	
BC Batch Size	100	
BC LR	1e-3	
BC Imitation Weight	0.5	
CQL Batch Size	32	
CQL LR	6.25e-5	
CQL Conservative Weight	10.0	
MOBILE Batch Size	1024	
MOBILE Actor LR	1e-4	
MOBILE Critic LR	3e-4	
MOBILE Dynamics LR	1e-3	
MOBILE Number of Ensemble Q	2	
MOBILE Target Q Penalty	5.0	
MOBILE Dynamics Rollout Length	1	
Feature Extrator Net	[<i>S</i> + <i>L</i> , 256, 256], ReLU	


B More Examples of Generated Rollouts

We present additional examples of the generated rollouts in Figure 11-16.

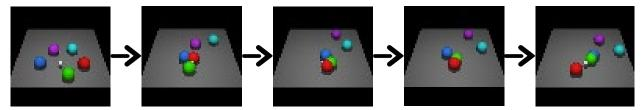
• Rephrasing Goal



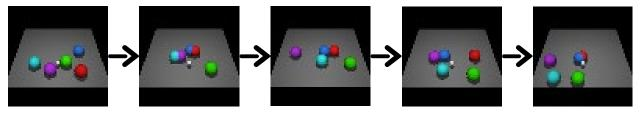
(a) **Success**: The placement of the red ball in front of the blue ball is something I detest. Can you flip them?



(b) Success: It brings me satisfaction to see the blue ball positioned to the right of the purple ball.
Figure 11: Success examples of the generated rollouts for rephrase goal tasks.

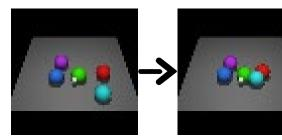


(a) Failure: The placement of the red ball in front of the blue ball is something I detest. Can you flip them?

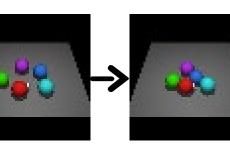


(b) **Failure**: *Propel the red-colored orb forward, leading the blue-colored orb.* Figure 12: Extra failure examples of the generated rollouts for rephrase goal tasks.

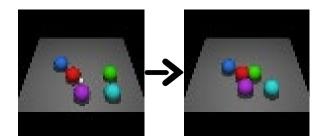
• Unseen (Easy)



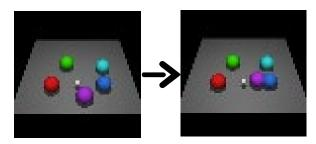
(a) **Success**: *Shift the cyan ball backwards*.



(c) **Success**: *Kindly relocate the blue-hued sphere forward.*




(b) **Success**: *Please shift the green ball leftwards*.

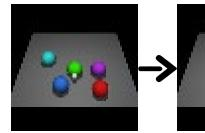


(d) **Success**: *Move the purple orb towards the right*.

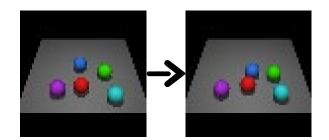
Figure 13: Extra success examples of the generated rollouts for unseen (easy) tasks.



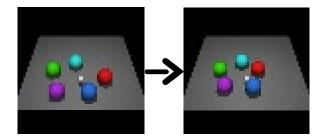
(a) **Failure**: *Pull the cyan ball back*.



(c) **Failure**: *Kindly relocate the blue-hued sphere forward.*




(b) **Failure**: *Please shift the blue ball leftwards*.



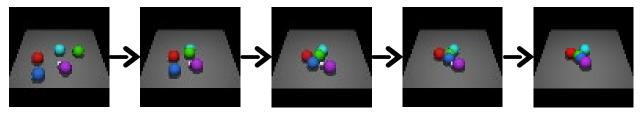
(d) **Failure**: *Please adjust the position of the red ball to the right.*

Figure 14: Extra failure examples of the generated rollouts for unseen (easy) tasks.


• Unseen (Hard)




(a) **Success**: Push the red ball to the right of the blue ball and push the green ball to the right of the purple ball.



(b) Success: Use the green ball as the nucleus of the circle, arranging the rest around it.Figure 15: Extra success examples of the generated rollouts for unseen (hard) tasks.



(a) Failure: Line up the balls horizontally, sequencing them left to right as follows, red, blue, green, purple, and cyan.



(b) Failure: Push the red ball behind the green ball and push the blue ball behind the purple ball and push the cyan ball behind the blue ball.

Figure 16: Extra failure examples of the generated rollouts for unseen (hard) tasks.

C Prompts for Instruction-following Fine-tuning

- Dynamics prediction: You are an expert in identifying dynamics change in the environment. Current state is [st], after executing action [at], we get next state: [ANSWER].
- Rollout to goal translation: *Explain the following rollout for me. Rollout: [ROLLOUT]. Explanation: [ANSWER]*
- Goal to rollout translation: *Please output the RL rollout corresponding to the following goal. Goal:* [G]. *Rollout:* [ANSWER]
- Consequence prediction: *Initial state is* [*s*₀], *after completing the goal* [*G*], *we get terminal state* [*ANSWER*].

Here, [ANSWER] is the content that LLM should generate.