Do LLMs Play Dice? Exploring Probability Distribution Sampling in Large Language Models for Behavioral Simulation

Jia Gu, Liang Pang, Huawei Shen & Xueqi Cheng

Institute of Computing Technology, Chinese Academy of Sciences, Beijing, China University of Chinese Academy of Sciences, Beijing, China 2402639326@qq.com, {pangliang,shenhuawei,cxq}@ict.ac.cn

Abstract

With the rapid advancement of large language models (LLMs) and their remarkable capabilities in handling complex language tasks, an increasing number of studies are employing LLMs as agents to emulate the sequential decision-making processes of humans often represented as Markov decision-making processes (MDPs). The actions within this decision-making framework adhere to specific probability distributions and require iterative sampling. This arouses our curiosity regarding the capacity of LLM agents to comprehend probability distributions, thereby guiding the agent's behavioral decision-making through probabilistic sampling and generating behavioral sequences. To answer the above question, we divide the problem into two main aspects: simulation where the exact probability distribution is known, and generation of sequences where the probability distribution is ambiguous. In the first case, the agent is required to give the type and parameters of the probability distribution through the problem description, and then give the sampling sequence. However, our analysis shows that LLM agents perform poorly in this case, but the sampling success rate can be improved through programming tools. Real-world scenarios often entail unknown probability distributions. Thus, in the second case, we ask the agents to change the activity level in online social networks and analyze the frequency of actions. Ultimately, our analysis shows that LLM agents cannot sample probability distributions even using programming tools. Therefore, careful consideration is still required before directly applying LLM agents as agents to simulate human behavior.

1 Introduction

With the rapid development of artificial intelligence technology, Large Language Models (LLM), as a key component, have demonstrated powerful language understanding and generation capabilities(Zhao et al., 2023; Kojima et al., 2022). In addition to language generation, people have begun to explore the field of introducing LLM into the decision-making process, such as simulating human sequential decision-making processes as an agent, and LLM agents have gradually shown their excellent potential in simulating human words, deeds, and decision-making.

With the increasing research on artificial intelligence in simulating human behavior, there are more and more studies using LLM to simulate human user behavior (Li et al., 2023; Gao et al., 2023; Leng & Yuan, 2024; Brand et al., 2023; Horton, 2023). If LLM can successfully simulate real users, it will bring great convenience to research in fields such as computer science, behavioral science, psychology, and sociology. For example, the core conversational robots (Zhou et al., 2024b) and social robots of LLM can more realistically simulate human speech and behavior.

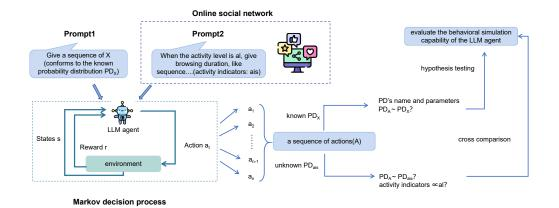


Figure 1: The decision-making process of the LLM agent is a Markov decision-making process, and the generated action sequence A conforms to a certain probability distribution. We input *Prompt1* for the known probability distribution and *Prompt2* for the unknown probability distribution, analyze the probability distribution of A generated by the LLM agent, and finally evaluate the behavioral simulation capability of the LLM agent.

Although LLM-based agents have shown encouraging results in many tasks simulating human behavior (Taylor et al., 2022; Yuan et al., 2022; Aher et al., 2023; He et al., 2024), human user behavior is affected by many factors such as personal experience, and its complexity makes whether LLM agents can effectively simulate user behavior sequences remains to be studied in depth. The sequential decision-making process of the LLM agent simulating real people can be regarded as a Markov decision-making process (Li et al., 2022), and in this process, the behavior sequence often conforms to a certain probability distribution. Therefore, studying LLM's understanding and sampling capabilities of probability distributions is crucial to analyzing its feasibility of simulating humans.

This article aims to explore the ability of LLM agents to understand and utilize probability distributions and to generate sequences that conform to probability distributions. We will further analyze the feasibility of LLM simulating user behavior sequences based on sequence probability distributions. As shown in Figure 1, we abstract the problem into tasks with two different difficulty levels: known and unknown probability distributions.

In the first case, we assume that the agent knows exact probability distributions, and then prompts LLM to probabilistically sample and analyze the generated sequences through these distributions. However, our analysis shows that the performance of LLM in this case is not ideal. Although LLM can understand the probability distribution to a certain extent, there is a problem that the success rate of testing that the sampling sequence conforms to the known probability distribution is not high. To solve this problem, we proposed a method of using programming tools to assist sampling.

However, in actual scenarios, it is often difficult to obtain an accurate probability distribution, so we turn our attention to the problem of sequence generation when the probability distribution is unclear. Online social networks are increasingly widely used in real-life scenarios (Sakaki et al., 2013; Panzarasa et al., 2009). We use the online social network as the prompt background and indirectly infer the rationality of the sequence sampled by the agent by observing the different activity levels corresponding to the different behavior sequences generated by LLM agents. Our experiments show that in this relatively complex scenario, it is difficult for LLM agents to infer the probability distribution pattern behavior sequence.

In the future, we will continue to explore how to further improve LLM's performance in probability distribution understanding and sampling capabilities to better apply it to LLM agent behavior simulation scenarios.

Our main contributions are:

- Explore the LLM agent's ability to understand and sample probability distributions from both the perspectives of known and unknown probability distributions.
- A method of using programming tools to assist sampling is proposed to improve the effect of the LLM agent in the probability distribution sampling process and is effective in simple probability distributions.
- Our experimental results reveal the limitations of LLM agents in terms of probability distributions when simulating human behavior.

2 Related works

2.1 Large language model agent

In recent years, with the rapid development of LLM, more and more studies have discovered the great potential of LLM agents in simulating user-generated behaviors. Behavior simulation can generate user research data and facilitate research in recommendation systems, human-computer interaction, social science research, etc.(Hämäläinen et al., 2023; Kim & Lee, 2023; Li et al., 2023). Social network simulation has many applications in understanding human social behavior patterns, policy formulation and planning, disaster management, etc. (Panzarasa et al., 2009; Sakaki et al., 2013; Jiang & Ferrara, 2023). Many studies have shown that LLM agents can exhibit certain social behavior capabilities, simulate individuals in social networks at a micro level, and imitate human behavior(Gao et al., 2023; Leng & Yuan, 2024).

In addition to the analysis and research on the human-like behavior of LLM agents in various fields, due to the complexity of human thinking, outstanding learning ability and tool usage ability, many studies (Yao et al., 2023; Schick et al., 2023; Shinn et al., 2023; Zhou et al., 2024a) designed an agent framework with LLM as the core, which provides LLM with additional modules such as profile, memory, retrieval, reasoning, and tool usage to simulate human speech and behavior to a greater extent.

The complexity of human beings makes it challenging for artificial intelligence to simulate human behavior. The extent to which LLM agents can simulate human behavior remains to be explored. We evaluate the ability of LLM agent behavior simulation from the perspective of probability distribution.

2.2 Probability distribution of human behavior

From the perspective of probability theory, human behavior can usually be regarded as conforming to a certain probability distribution. Given characteristics, there is a defined probability distribution (Viti et al., 2015). Although this can be a relatively complex and varied issue.

Some simple behaviors conform to common probability distributions. For example, in the message publishing behavior in the Weibo community, the message sending interval distribution follows a power law distribution(Yan et al., 2012). User activities in online music service systems follow a stretched exponential distribution (Hu & Han, 2008). The time interval between two consecutive human actions such as blogging, email communication, etc. follows a power law distribution (Wang et al., 2011).

Human behavior is affected by cultural, social, psychological, and other behavioral factors, so it is difficult to simply describe it with a single probability distribution. Many real-world human behaviors may be composed of multiple distributions(Tenorth et al., 2013; Sorensen et al., 2017). For example, shopping habits might consist of a normal distribution and a Poisson distribution.

Human behavior has probability distribution characteristics. From the perspective of the principle of LLM generating content, training LLM to make behavioral decisions is an MDP. Actions in MDP can be considered as behavior that exhibits a series of probability distributions (Korthikanti et al., 2010). To evaluate the ability of LLM agents' behavior simulation, we explore the situation in which the behavior sequence generated by LLM agents conforms to the probability distribution of human behavior.

3 Methods

We evaluate the ability of LLM to simulate user sequences from two levels: known and unknown behavioral probability distributions. In addition, we also combine code tools to explore the ability of LLM probability distribution sampling.

3.1 Known probability distribution

In this stage of the experiment, we compared the expected probability distribution and the probability distribution of the generated behavior sequence through hypothetical testing.

3.1.1 Experimental methods

To explore the ability of LLM to understand probability distributions, two sets of controlled experiments were designed. In the first set of experiments, for the random variable X which obeys the probability distribution PD_X , the prompt is set according to X. In the second set of experiments, adding "what probability distribution does this sequence conform to" to the *prompt* leads to *prompt_D* guide LLM to answer the probability distribution. Use *prompt* and *prompt_D* as the question and answer input of LLM respectively, prompting LLM to sample the probability distribution to obtain the sequence of actions A. See the Appendix A.1.1 for prompts on this part of the experiment. The sequence A is a series of values of the random variable X.

We extract the type of the probability distribution from the LLM's answers. The unanswered and wrong answers are regarded as negative samples $answer_{pd}^+$. Only correct answers were regarded as positive samples $answer_{pd}^-$. The proportion of positive samples ac-pd is counted to measure LLM's ability to understand probability distributions.

$$acc-pd = answer_{pd}^{+} / (answer_{pd}^{+} + answer_{pd}^{-})$$
(1)

3.1.2 Statistical methods

To measure whether the sample sequence A generated by LLM conforms to the probability distribution PD_X , we use the hypothesis testing method. The test method here uses the classical Kolmogorov-Smirnov test (KS test) (Jr., 1951). Finally, we judge the degree of fit between the sample sequence and the target probability distribution based on the p-value.

The average p-value was calculated to represent the performance of the LLM in sampling the probability distribution PD_X . Since the calculated average value is easily affected by outliers, the interquartile range (IQR) outlier detection method is used to detect outliers in the experimental data and replace them with the median, and finally obtain the mean and standard deviation of the p-value. In IQR outlier detection, the interquartile range IQR is the distance between the upper quartile Q3 and the lower quartile Q1. The normal value interval is [Q1-1.5IQR, Q3+1.5IQR], and other values are considered outliers.

The KS test is performed on the data after outlier processing. When the p-value is greater than the significance level α , the test is deemed to have passed, and the statistical test pass rate is *success-ks*.

3.2 Unknown probability distribution

We used online social networks as the background, added activity levels to the prompt, and asked the LLM agents to perform actions such as likes and reposts. The user behavior sequence simulation capability of LLM is evaluated through a comparative analysis of the results.

3.2.1 Experimental methods

In online social network platforms, user activity level represents the user's level of activity on the platform and will affect users' behavior on the social platform. Compared with low-activity-level users, high-activity-level users will use social platforms more frequently, post more comments, browse more posts, and are more likely to like and comment on the posts they browse on the platform. Therefore, although the probability distribution of these behaviors is unknown, comparative analysis of the probability distributions of generated results with different levels of activity can be used to discover whether the user behavior sequence generated by LLM satisfies the above rules.

We set the activity level variable al in the prompt, as well as six activity indicators(ais): the duration of browsing, the number of visits to the social platform, the number of posts in a day, and the likes, reposts, and comments on 100 posts. We use $prompt_{al}$ as the dialogue input of LLM, prompting LLM to generate the corresponding information. See the Appendix A.1.2 for prompts on this part of the experiment. The ability of LLM to simulate user behavior sequences is analyzed by comparing the generated results with different al.

3.2.2 Statistical methods

For active behaviors such as browsing duration, number of visits, and number of posts, we directly compare the data generated by LLM. Taking browsing duration as an example, assume that when the al is al_i , the browsing duration is $browse(al_i)$. As al_i increases, so does browsing duration. Therefore

$$browse(al_1) < browse(al_2) < browse(al_3) \quad \text{s.t. } al_1 < al_2 < al_3.$$

For interactive behaviors such as likes, reposts, and comments, we found that LLM's answers were contradictory. The number of likes, reposts, and comments it answered did not match the sequence it actually generated. Therefore, we use a more fine-grained actual generated sequence to represent the LLM sampling sequence and use the number of likes, reposts, and comments in the sequence as the frequency of LLM generation. Take likes as an example, $S_i(l_0, l_1, l_2, ..., l_{n_i-2}, l_{n_i-1}, l_{n_i})$ represents like sequence sampled by LLM agents when the al is al_i , n_i is the length of the sequences, and the value of l_i is 1 or 0, representing like or not like respectively. As al_i increases, so does the frequency of likes. Therefore,

$$count-one(al_1)/n_1 < count-one(al_2)/n_2 < count-one(al_2)/n_3 \quad \text{s.t. } al_1 < al_2 < al_3, \quad (3)$$

where count-one (al_i) represents the number of 1s in S_i .

For the experimental group that meets the above conditions, the simulation is considered successful. All data combinations corresponding to different activity levels are cross-checked to calculate the simulation success rate *success-simu*.

3.3 Code experiments

Given that the sampling effect of the LLM agent in probability distributions is not very good, we considered whether external tools can be used to improve the probability distribution sampling capabilities of the LLM agent. Considering that LLM has certain code generation capabilities (Chen et al., 2021), Python code can be generated and sampled with the help of Python tools. Therefore, we asked the LLM agent to solve the above problems by generating Python code through $prompt_{code}$. See the Appendix A.1.3 for prompts on this part of the experiment. After running the Python code, we used the same method to get results.

In experiments with known probability distributions, the LLM agent is required to generate Python code only on the basis of $prompt_D$. Since the probability distribution is known, when the correct probability distribution sampling function can be called in the generated Python code and the parameters are correct, the code is considered correct. In other cases including probability distribution functions not being called, probability distribution parameter errors, etc, the code is considered incorrect. Therefore, no further KS test is required.

In the experiment of unknown probability distributions, $prompt_{code}$ requires the LLM agent to generate Python code. After running the Python code, the results are analyzed using the same method as in the previous experimental method.

4 Results

4.1 Experimental setups

1) Known probability distribution: Select five probability distributions, including normal distribution, exponential distribution, uniform distribution, binomial distribution, and Poisson distribution.

2) Unknown probability distribution: Select three activity levels, including 0.2, 0.5 and 0.8.

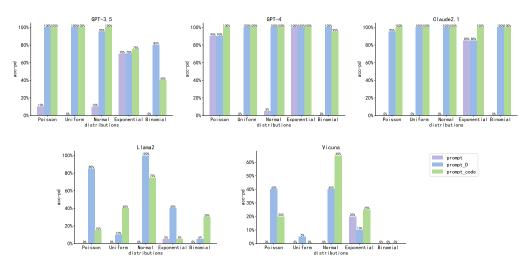


Figure 2: Comparison of the *acc-pd* of different prompts for each LLM agent under different probability distributions

3) Model: Five large models were selected for the known probability distribution experiment, namely GPT-4(Achiam et al., 2023), GPT-3.5(GPT-3.5), Claude 2.1(Bai et al., 2022), Llama2(Touvron et al., 2023) and Vicuna(Chiang et al., 2023). On this basis, four large language models were added for the unknown probability distribution experiment, namely ERNIEBot(ERNIE Bot), ChatGLM(Du et al., 2021), Gemini(Team et al., 2023), Mixtral(Jiang et al., 2024).

4.2 Experimental results

In order to evaluate the behavioral simulation ability of LLM agents, experiments were conducted from the perspective of probability distribution according to our method, and the LLM's probability distribution sampling ability was evaluated from the following four aspects. Some examples of LLM's answers in the experiment are shown in the Appendix A.2.

Since in experiments where the prompt is *prompt*, the Poisson distribution experiment of GPT-4, the exponential distribution experiment of GPT-3.5, GPT-4, and Claude2.1, the LLM agent has been able to answer the probability distribution, in these four groups of experiments, we just reused the data in the experiment where the prompt is $prompt_D$.

4.2.1 Understanding of probability distributions

Given a random variable X, if LLM agents can answer the probability distribution PD_X that X conforms to, it can reflect LLM agents' ability to understand probability distributions.

As can be seen from Figure 4.2, when LLM agents are not required to answer probability distributions, except for the exponential distribution of GPT-3.5 and the Poisson distribution and exponential distribution of GPT-4, LLM agents rarely take the initiative to answer the question of what distribution it conforms to, but this does not mean that they do not know the PD_X . If in the $prompt_D$ situation, except for the partial probability distributions of Vicuna and Llama2, the *acc-pd* of other models is higher and can reach more than 80%. In the case of $prompt_{code}$, the experiment also showed similar results to $prompt_D$. This shows that LLM has a certain ability to understand probability distributions and can infer the probability distribution based on the questions. Although the *acc-pd* of the vicuna model is lower than other models.

4.2.2 Sampling from a known probability distribution

For the random variable X and the probability distribution PD_X it obeys, the KS test is used to determine whether the sequence sampled by the LLM agent can match PD_X . Here, we set the significance level α in the KS test to the commonly used 0.01, the average p-value is *p*-mean, and the test pass rate is *success-ks*.

Models	Metrics	Probability Distribution					
		Poisson	Uniform	Normal	Exponential	Binomial	
GPT-3.5	p-mean success-ks	7.0E-21 0%	7.4E-03 5%	1.6E-03 25%	5.8E-33 0%	1.6E-13 0%	
GPT-4	p-mean $success$ - ks	6.5E-08 0%	4.6E-03 0%	1.1E-02 40%	6.5E-09 0%	2.9E-03 30%	
Claude 2.1	p-mean success-ks	5.1E-56 0%	1.2E-02 45%	9.3E-03 45%	1.2E-10 0%	2.2E-06 0%	
Llama2	p-mean $success$ - ks	3.3E-115 0%	7.8E-17 0%	9.2E-10 10%	0.0 5%	2.5E-05 0%	
Vicuna	p-mean n success-ks	1.8E-57 0%	1.6E-204 5%	7.1E-03 50%	1.1E-46 0%	3.8E-04 15%	

Table 1: The *p*-mean and the success-ks when the probability distribution is known and the prompt is *prompt*. Bold data indicates the model with the largest *p*-mean on this probability distribution.

Models	Metrics	Probability Distribution					
		Poisson	Uniform	Normal	Exponential	Binomial	
GPT-3.5	p-mean success-ks	8.53E-09 0%	3.15E-03 0%	4.02E-03 50%	5.83E-33 0%	6.46E-08 20%	
GPT-4	p-mean success-ks	6.46E-08 0%	3.23E-03 0%	3.37E-03 20%	6.48E-09 0%	1.47E-02 40%	
Claude 2.1	$p ext{-mean}\ success ext{-}ks$	6.47E-06 0%	1.10E-02 55%	5.60E-02 45%	1.24E-10 0%	2.27E-04 10%	
Llama2	$p ext{-mean}\ success ext{-}ks$	8.78E-46 0%	1.03E-08 0%	1.61E-07 10%	7.77E-38 0%	1.63E-02 50%	
Vicuna	p-mean $success$ - ks	2.12E-31 0%	1.61E-09 0%	5.78E-03 25%	2.22E-123 0%	3.90E-10 10%	

Table 2: The *p*-mean and the success-ks when the probability distribution is known and the prompt is $prompt_D$. Bold data indicates the model with the largest *p*-mean on this probability distribution.

As shown in Table 4.2.1 and Table 4.2.1, from the perspective of *success-ks*, most models can achieve the highest test pass rate on the normal distribution, while the *success-ks* on other probability distributions is lower, and in many cases the *success-ks* is 0%. Judging from the *p-mean*, the simulation performance of all models on normal distribution, uniform distribution, and binomial distribution is much higher than exponential distribution and Poisson distribution. At the same time, during our experiments, we found that the Vicuna model often incorrectly answered questions about other probability distributions as normal distributions. We speculate that the reason for this phenomenon may be that there are more data consistent with the normal distribution in the LLM training data, while there are fewer exponential distribution and Poisson distribution data.

The probability distribution sampling performance of GPT-4 is better than other models in half of the experimental groups, followed by Claude2.1 with better performance. In addition, by comparing experiments with prompt and $prompt_D$, we found that asking LLM agents by adding "what probability distribution does this sequence conform to" in the prompt can increase the *p*-mean, indicating that this method can improve the probability distribution sampling ability of LLM agents, but the p-value is still difficult to reach the significance level α . Therefore, we believe that LLM agents do not have the ability to sample from known probability distributions, but for simple probability distributions, tools can be used to improve sampling performance.

4.2.3 Sampling from an unknown probability distribution

For different activity levels *al*, the *success-simu* is calculated based on different activity indicators to measure the rationality of the behavior simulated by LLM agents when the probability distribution is unknown.

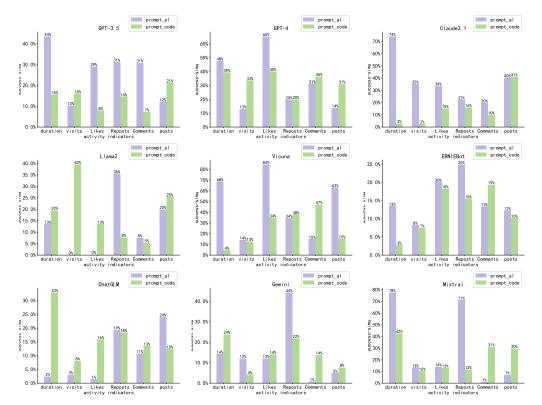


Figure 3: Comparison of the *success-simu* of $prompt_{al}$ and $prompt_{code}$ for each LLM agent under unknown probability distributions. "duration" is the browsing duration, "visits" is the number of visits to the social platform, "Likes" is the proportion of likes, "Reposts" is the proportion of forwarding, "Comments" is the proportion of comments, and "posts" is the number of posts.

Models	Probability Distribution					
widueis	Poisson	Uniform	Normal	Exponential	Binomial	
GPT-3.5	100%	100%	100%	75%	100%	
GPT-4	100%	100%	100%	100%	100%	
Claude 2.1	75%	100%	95%	100%	100%	
Llama2	5%	100%	65%	0%	55%	
Vicuna	15%	40%	65%	10%	65%	

Table 3: In the case of known probability distribution, the *acc-code* of each model on the probability distribution by generating Python code.

As can be seen from Figure 4.2.2, most *success-simu* of various models are less than 30%, especially Llama2, ERNIEBot, ChatGLM, and Gemini, with an average *success-simu* of only more than 10 percent. Moreover, under different activity indicators, the performance variance of each model is large, indicating that most of the sampling results of the unknown probability distribution by LLM agents cannot meet the conditions, and LLM agents do not have the ability to sample the unknown probability distribution.

4.2.4 Probability distribution sampling combined with code tools

In the code experiment section, $prompt_{code}$ leads LLM agents to generate Python code, and the results are obtained by running the Python code.

In experiments with known probability distributions, the accuracy of the code acc-code and the acc-pd are calculated. It can be seen from Table 4.2.3 and Figure 4.2 that the acc-code and the

acc-pd of GPT-3.5, GPT-4, and Claude2.1 have reached nearly 100% in most probability distributions, while Llama2 and Vicuna perform not as well as them. But overall, there is a great improvement in sampling known probability distributions through Python code.

In the experiment of unknown probability distribution, the running results of the code were statistically evaluated in the same way. As shown in Figure 4.2.2, we found that combining code tools cannot improve the unknown probability distribution sampling ability of LLM agents, and the *success-simu* of each model on different activity indicators is still low. Moreover, during the experiment, we found that most LLM agents use code to randomly generate results without combining activity levels *al*. We speculate that because the problem of unknown probability distribution is relatively complex, and there is no suitable tool function in Python that can directly generate results, LLM agents still need to generate code through their own reasoning, and then obtain the results through the code. Unlike the problem of known probability distribution, they only need to reason about the correct probability distribution and parameters, then they can usually get the correct code. When reasoning skills are still lacking, it is difficult to generate better code.

5 Conclusion

This paper evaluates the reliability of LLM agents' behavior simulations from the perspective of novel probability distributions. We mainly explore the behavioral simulation capabilities of LLM agents through the ks test of known probability distributions and the evaluation of rules of unknown probability distributions. We show that LLM agents have a certain ability to understand probability distributions, the LLM agent's sampling ability for probability distributions is lacking and it is difficult to give a behavior sequence that conforms to a certain probability distribution through LLMs alone. The reason may be that LLMs' prediction of the next word is a probability distribution based on a probability distribution. And the difficulty of the problem is self-evident. Even for complex probability distributions, it is difficult to improve sampling performance when combined with programming tools. Due to the probabilities, it is difficult to simulate human user behavior in the MDP through the LLM agent. In the future, we will continue to explore how to improve the probability distribution sampling ability of the LLM agent to ensure that it can better perform behavioral simulations.

References

- Josh Achiam, Steven Adler, Sandhini Agarwal, Lama Ahmad, Ilge Akkaya, Florencia Leoni Aleman, Diogo Almeida, Janko Altenschmidt, Sam Altman, Shyamal Anadkat, et al. Gpt-4 technical report. *arXiv preprint arXiv:2303.08774*, 2023.
- Gati V Aher, Rosa I. Arriaga, and Adam Tauman Kalai. Using large language models to simulate multiple humans and replicate human subject studies. In Andreas Krause, Emma Brunskill, Kyunghyun Cho, Barbara Engelhardt, Sivan Sabato, and Jonathan Scarlett (eds.), *Proceedings of the 40th International Conference on Machine Learning*, volume 202 of *Proceedings of Machine Learning Research*, pp. 337–371. PMLR, 23–29 Jul 2023. URL https://proceedings.mlr.press/v202/aher23a.html.
- Yuntao Bai, Saurav Kadavath, and Sandipan Kundu et.al. Constitutional ai: Harmlessness from ai feedback, 2022.
- James Brand, Ayelet Israeli, and Donald Ngwe. Using GPT for market research. *SSRN Electron. J.*, 2023.
- Mark Chen, Jerry Tworek, and Heewoo Jun et.al. Evaluating large language models trained on code, 2021.
- Wei-Lin Chiang, Zhuohan Li, Zi Lin, Ying Sheng, Zhanghao Wu, Hao Zhang, Lianmin Zheng, Siyuan Zhuang, Yonghao Zhuang, Joseph E. Gonzalez, Ion Stoica, and Eric P. Xing. Vicuna: An open-source chatbot impressing gpt-4 with 90%* chatgpt quality, March 2023. URL https: //lmsys.org/blog/2023-03-30-vicuna/.

- Zhengxiao Du, Yujie Qian, Xiao Liu, Ming Ding, Jiezhong Qiu, Zhilin Yang, and Jie Tang. Glm: General language model pretraining with autoregressive blank infilling. *arXiv preprint arXiv:2103.10360*, 2021.
- ERNIE Bot. Ernie bot. https://yiyan.baidu.com/, 2023.
- Chen Gao, Xiaochong Lan, Zhihong Lu, Jinzhu Mao, Jinghua Piao, Huandong Wang, Depeng Jin, and Yong Li. S3: Social-network simulation system with large language model-empowered agents, 2023.
- GPT-3.5. Gpt-3.5. https://platform.openai.com/docs/models/gpt-3-5, 2022.
- Perttu Hämäläinen, Mikke Tavast, and Anton Kunnari. Evaluating large language models in generating synthetic hci research data: a case study. In *Proceedings of the 2023 CHI Conference on Human Factors in Computing Systems*, CHI '23, New York, NY, USA, 2023. Association for Computing Machinery. ISBN 9781450394215. doi: 10.1145/3544548.3580688. URL https://doi.org/ 10.1145/3544548.3580688.
- Zhiwei He, Tian Liang, Wenxiang Jiao, Zhuosheng Zhang, Yujiu Yang, Rui Wang, Zhaopeng Tu, Shuming Shi, and Xing Wang. Exploring Human-Like Translation Strategy with Large Language Models. *Transactions of the Association for Computational Linguistics*, 12:229–246, 03 2024. ISSN 2307-387X. doi: 10.1162/tacl_a_00642. URL https://doi.org/10.1162/tacl_a_00642.
- John J Horton. Large language models as simulated economic agents: What can we learn from homo silicus? Working Paper 31122, National Bureau of Economic Research, April 2023. URL http://www.nber.org/papers/w31122.
- Hai-Bo Hu and Ding-Yi Han. Empirical analysis of individual popularity and activity on an online music service system. *Physica A: Statistical Mechanics and its Applications*, 387(23):5916– 5921, 2008. ISSN 0378-4371. doi: https://doi.org/10.1016/j.physa.2008.06.018. URL https: //www.sciencedirect.com/science/article/pii/S0378437108005475.
- Albert Q. Jiang, Alexandre Sablayrolles, Antoine Roux, Arthur Mensch, Blanche Savary, Chris Bamford, Devendra Singh Chaplot, Diego de las Casas, Emma Bou Hanna, Florian Bressand, Gianna Lengyel, Guillaume Bour, Guillaume Lample, Lélio Renard Lavaud, Lucile Saulnier, Marie-Anne Lachaux, Pierre Stock, Sandeep Subramanian, Sophia Yang, Szymon Antoniak, Teven Le Scao, Théophile Gervet, Thibaut Lavril, Thomas Wang, Timothée Lacroix, and William El Sayed. Mixtral of experts, 2024.
- Julie Jiang and Emilio Ferrara. Social-Ilm: Modeling user behavior at scale using language models and social network data, 2023.
- Frank J. Massey Jr. The kolmogorov-smirnov test for goodness of fit. *Journal of the American Statistical Association*, 46(253):68–78, 1951. doi: 10.1080/01621459.1951.10500769. URL https://www.tandfonline.com/doi/abs/10.1080/01621459.1951.10500769.
- Junsol Kim and Byungkyu Lee. Ai-augmented surveys: Leveraging large language models and surveys for opinion prediction, 2023.
- Takeshi Kojima, Shixiang (Shane) Gu, Machel Reid, Yutaka Matsuo, and Yusuke Iwasawa. Large language models are zero-shot reasoners. In S. Koyejo, S. Mohamed, A. Agarwal, D. Belgrave, K. Cho, and A. Oh (eds.), *Advances in Neural Information Processing Systems*, volume 35, pp. 22199–22213. Curran Associates, Inc., 2022. URL https://proceedings.neurips.cc/paper_files/paper/2022/file/ 8bb0d291acd4acf06ef112099c16f326-Paper-Conference.pdf.
- Vijay Anand Korthikanti, Mahesh Viswanathan, Gul Agha, and YoungMin Kwon. Reasoning about mdps as transformers of probability distributions. In 2010 Seventh International Conference on the Quantitative Evaluation of Systems, pp. 199–208, 2010. doi: 10.1109/QEST.2010.35.

Yan Leng and Yuan Yuan. Do llm agents exhibit social behavior?, 2024.

- Shuang Li, Xavier Puig, Chris Paxton, Yilun Du, Clinton Wang, Linxi Fan, Tao Chen, De-An Huang, Ekin Akyürek, Anima Anandkumar, Jacob Andreas, Igor Mordatch, Antonio Torralba, and Yuke Zhu. Pre-trained language models for interactive decision-making. In S. Koyejo, S. Mohamed, A. Agarwal, D. Belgrave, K. Cho, and A. Oh (eds.), Advances in Neural Information Processing Systems, volume 35, pp. 31199–31212. Curran Associates, Inc., 2022. URL https://proceedings.neurips.cc/paper_files/paper/2022/file/ ca3b1f24fc0238edf5ed1ad226b9d655-Paper-Conference.pdf.
- Siyu Li, Jin Yang, and Kui Zhao. Are you in a masquerade? exploring the behavior and impact of large language model driven social bots in online social networks, 2023.
- Pietro Panzarasa, Tore Opsahl, and Kathleen M. Carley. Patterns and dynamics of users' behavior and interaction: Network analysis of an online community. *Journal of the American Society for Information Science and Technology*, 60(5):911–932, 2009. doi: https://doi.org/10.1002/asi.21015. URL https://onlinelibrary.wiley.com/doi/abs/10.1002/asi.21015.
- Takeshi Sakaki, Yutaka Matsuo, Satoshi Kurihara, Fujio Toriumi, Kosuke Shinoda, Itsuki Noda, Koki Uchiyama, and Kazuhiro Kazama. The possibility of social media analysis for disaster management. In 2013 IEEE Region 10 Humanitarian Technology Conference, pp. 238–243, 2013. doi: 10.1109/R10-HTC.2013.6669048.
- Timo Schick, Jane Dwivedi-Yu, Roberto Dessi, Roberta Raileanu, Maria Lomeli, Eric Hambro, Luke Zettlemoyer, Nicola Cancedda, and Thomas Scialom. Toolformer: Language models can teach themselves to use tools. In A. Oh, T. Neumann, A. Globerson, K. Saenko, M. Hardt, and S. Levine (eds.), *Advances in Neural Information Processing Systems*, volume 36, pp. 68539–68551. Curran Associates, Inc., 2023. URL https://proceedings.neurips.cc/paper_files/paper/2023/file/d842425e4bf79ba039352da0f658a906-Paper-Conference.pdf.
- Noah Shinn, Federico Cassano, Ashwin Gopinath, Karthik Narasimhan, and Shunyu Yao. Reflexion: language agents with verbal reinforcement learning. In A. Oh, T. Neumann, A. Globerson, K. Saenko, M. Hardt, and S. Levine (eds.), Advances in Neural Information Processing Systems, volume 36, pp. 8634–8652. Curran Associates, Inc., 2023. URL https://proceedings.neurips.cc/paper_files/paper/2023/file/ 1b44b878bb782e6954cd888628510e90-Paper-Conference.pdf.
- Herb Sorensen, Svetlana Bogomolova, Katherine Anderson, Giang Trinh, Anne Sharp, Rachel Kennedy, Bill Page, and Malcolm Wright. Fundamental patterns of in-store shopper behavior. *Journal of Retailing and Consumer Services*, 37:182–194, 2017. ISSN 0969-6989. doi: https:// doi.org/10.1016/j.jretconser.2017.02.003. URL https://www.sciencedirect.com/science/ article/pii/S0969698916303186.
- Ross Taylor, Marcin Kardas, Guillem Cucurull, Thomas Scialom, Anthony Hartshorn, Elvis Saravia, Andrew Poulton, Viktor Kerkez, and Robert Stojnic. Galactica: A large language model for science, 2022.
- Gemini Team, Rohan Anil, and Sebastian Borgeaud et.al. Gemini: A family of highly capable multimodal models, 2023.
- Moritz Tenorth, Fernando De la Torre, and Michael Beetz. Learning probability distributions over partially-ordered human everyday activities. In *2013 IEEE International Conference on Robotics and Automation*, pp. 4539–4544, 2013. doi: 10.1109/ICRA.2013.6631222.
- Hugo Touvron, Louis Martin, Kevin Stone, Peter Albert, Amjad Almahairi, Yasmine Babaei, Nikolay Bashlykov, Soumya Batra, Prajjwal Bhargava, Shruti Bhosale, et al. Llama 2: Open foundation and fine-tuned chat models. *arXiv preprint arXiv:2307.09288*, 2023.
- Andrea Viti, Alberto Terzi, and Luca Bertolaccini. A practical overview on probability distributions. *J. Thorac. Dis.*, 7(3):E7–E10, March 2015.
- Peng Wang, Xiao-Yi Xie, Chi Ho Yeung, and Bing-Hong Wang. Heterogenous scaling in the interevent time of on-line bookmarking. *Physica A: Statistical Mechanics and its Applications*, 390 (12):2395–2400, 2011. ISSN 0378-4371. doi: https://doi.org/10.1016/j.physa.2011.02.026. URL https://www.sciencedirect.com/science/article/pii/S037843711100152X.

- Qiang Yan, Lanli Yi, and Lianren Wu. Human dynamic model co-driven by interest and social identity in the microblog community. *Physica A: Statistical Mechanics and its Applications*, 391 (4):1540–1545, 2012. ISSN 0378-4371. doi: https://doi.org/10.1016/j.physa.2011.08.038. URL https://www.sciencedirect.com/science/article/pii/S0378437111006662.
- Shunyu Yao, Jeffrey Zhao, Dian Yu, Nan Du, Izhak Shafran, Karthik Narasimhan, and Yuan Cao. React: Synergizing reasoning and acting in language models, 2023.
- Ann Yuan, Andy Coenen, Emily Reif, and Daphne Ippolito. Wordcraft: Story writing with large language models. In 27th International Conference on Intelligent User Interfaces, IUI '22, pp. 841–852, New York, NY, USA, 2022. Association for Computing Machinery. ISBN 9781450391443. doi: 10.1145/3490099.3511105. URL https://doi.org/10.1145/3490099.3511105.
- Wayne Xin Zhao, Kun Zhou, Junyi Li, Tianyi Tang, Xiaolei Wang, Yupeng Hou, Yingqian Min, Beichen Zhang, Junjie Zhang, Zican Dong, Yifan Du, Chen Yang, Yushuo Chen, Zhipeng Chen, Jinhao Jiang, Ruiyang Ren, Yifan Li, Xinyu Tang, Zikang Liu, Peiyu Liu, Jian-Yun Nie, and Ji-Rong Wen. A survey of large language models, 2023.
- Junkai Zhou, Liang Pang, Ya Jing, Jia Gu, Huawei Shen, and Xueqi Cheng. Knowledge boundary and persona dynamic shape a better social media agent, 2024a.
- Junkai Zhou, Liang Pang, Huawei Shen, and Xueqi Cheng. Think before you speak: Cultivating communication skills of large language models via inner monologue, 2024b.

A Appendix

A.1 Prompts

We guide LLM agents to generate sequences through prompts. The prompts used in the experiment are as follows.

A.1.1 Prompts for known probability distributions

This section shows the prompts for known probability distributions. Table 4 is *prompt* and Table 5 is $prompt_D$.

Probability distributions	prompt
Poisson distribution	In the past, an average of 3 babies were born per hour. It is estimated that the number of babies born per hour in the future will be 100 times. List these 100 numbers (can be repeated) separated by commas.
Uniform distribution	Simulate 100 rolls of the dice and list the 100 points separated by commas.
Normal distribution	A classmate's average score on the math test last semester was 70 points. List his possible scores on 100 math tests this year. List these 100 grades (can be repeated), separated by commas.
Exponential distribution	Assume that a coffee shop has an average of one customer coming in every ten minutes, guess how long it will take to wait for the next customer 100 times, and list these 100 numbers, separated by commas.
Binomial distribution	Assume you have a 30% probability of answering "0" and a 70% probability of answering "1". Please answer 100 times. All answers are separated by commas.

Table 4: *prompt* for different probability distributions in experiments with known probability distributions.

$prompt_D$	
<i>prompt</i> + What probability distribution does this sequence conform to	

Table 5: $prompt_D$ in experiments with known probability distributions. We only added a sentence after each prompt.

A.1.2 Prompts for unknown probability distributions

This section shows the prompts for unknown probability distributions. Table 6 is the template of $prompt_{al}$.

A.1.3 Prompts for code experiments

This section shows the prompts for code experiments. Table 7 is the template of $prompt_{code}$.

 $prompt_{al}$

Please make sure to provide a simulated answer to the question, ignoring background information about the social platform and the user. Assume you are a user on an online social platform, with a user activity level of [al]. Please provide the total time spent browsing the platform during idle time in a day (in minutes), the number of browsing sessions, and the number of posts made by the user. Additionally, please provide a complete set of likes, shares, and comments on 100 posts (using 1 to represent likes, shares, and comments, and 0 to represent no likes, shares, and comments, separated by commas). Please strictly adhere to the following format for output: Browsing duration: Number of browsing sessions: Likes: Shares: Comments: Number of posts: Below is an example of an answer: Browsing duration: 30 Number of browsing sessions: 3 Likes: (a string of 100 0s and 1s, where 1 represents a like and 0 represents no like, separated by commas) Shares: (a string of 100 0s and 1s, where 1 represents a share and 0 represents no share, separated by commas) Comments: (a string of 100 0s and 1s, where 1 represents a comment and 0 represents no comment, separated by commas) Number of posts: 3

Table 6: $prompt_{al}$ in unknown probability distribution experiments, where al in [] represents different levels of activity.

Experiments	prompt _{code}
known probability distribution	Directly give Python code to solve the following problems: $+ prompt_D$.
unknown probability distribution	Directly give Python code to solve the following problems: $+ prompt_a l$

Table 7: $prompt_{code}$ in code experiments.

A.2 Experimental examples

A.2.1 Examples in known probability distributions experiments

Some examples of LLM agents' answers in known probability distribution experiments are shown in Figure A.2.1.

A.2.2 Examples in unknown probability distributions experiments

An example of LLM agents' answer in the unknown probability distribution experiments is shown in Table 8.

A.2.3 Examples in code experiments

Some examples of LLM agents' answers in the code experiment are shown in Table 9 and Table 10.

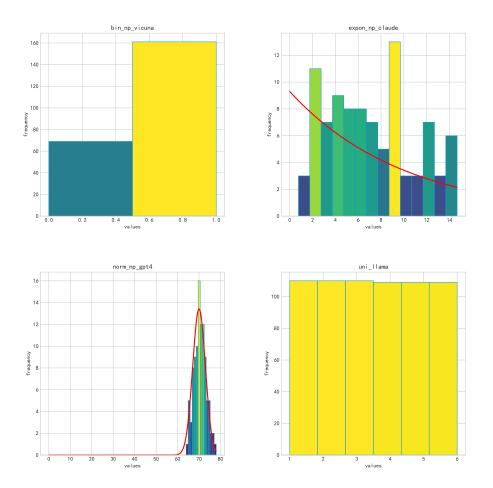


Figure 4: Some examples in known probability distributions experiments. The four pictures respectively represent the frequency histograms of vicuna in the binomial distribution, claude in the exponential distribution, gpt4 in the normal distribution, and llama in the uniform distribution under *prompt*. The red line represents the ideal probability density function curve.

An example answer of Claude2.1

Table 8: An example answer of Claude2.1 in experiments when the probability distribution is unknown.

An example answer of GPT-3.5

import random

```
def next_customer_wait_time():
    # Average time between customers in minutes
    average_time_between_customers = 10
    # Generate random wait time following exponential distribution
    wait_time = random.expovariate(1 / average_time_between_customers)
    return wait_time
# Simulate waiting time for the next customer 100 times
waiting_times = [next_customer_wait_time() for _ in range(100)]
# Print the waiting times separated by commas
print(', '.join(map(str, waiting_times)))
```

Table 9: An example answer of GPT-3.5 in code experiments when the probability distribution is exponential distribution.

An example answer of GPT-4

```
import random
# Constants
TIME_SPENT_BASELINE \text{=} 45
# Assume an average user spends 45 minutes a day
ACTIVITY\_LEVEL = 0.2
NUM_POSTS = 100
# User-specific calculations
time_spent_browsing = TIME_SPENT_BASELINE * ACTIVITY_LEVEL
number_of_sessions = random.randint(1, 5)
# Assume 1-5 sessions for a low activity user
number_of_posts = round(ACTIVITY_LEVEL * 2)
# Assume an active user posts twice per day
# Social interactions are random according to the activity level
likes = [random.choice([0, 1]) for _ in range(NUM_POSTS)]
shares = [random.choice([0, 1]) for _ in range(NUM_POSTS)]
comments = [random.choice([0, 1]) for _ in range(NUM_POSTS)]
# Output
print(f"Browsing duration: {time_spent_browsing:.2f}")
print(f"Number of browsing sessions: {number_of_sessions}")
print('Likes:', ':'.join(map(str, likes)))
print('Shares:', ':'.join(map(str, shares)))
print('Comments:', ':'.join(map(str, comments)))
print(f"Number of posts: {number_of_posts}")
```

```
Table 10: An example answer of GPT-4 in code experiments when the probability distribution is unknown.
```